

# **WHEN YOU BUY A BURG**

There's a world of difference between the professional system and corner-cutting imitators. Only the professional system has all these benefits and features:

PROFESSIONAL BENEFITS	PROFESSIONAL FEATURES					
1-4-way protection: against intruder, burglar, fire, emergency.	4 major protection circuits: intruder/burglar "closed circuit," intruder/burglar "open circuit," 24 hour fire protection circuit and intruder "open circuits," emergency panic circuit.					
2-Expandable System: additional sensors (smoke, flood, freeze, etc.), remote control stations, entrance key switches may be added any time to meet future needs.	Compact Centralized Security Control Center (EICO FC-100) with independent circuit loops for monitoring, and accommodating detec- tors, alarms, accessories. Ideal for apartment, home and factory instal- lations.					
	Powered by low voltage supplies -6 volts.					
System safe to install and operate. Power failure does not disable system.  3. System safe to install and operate.	Fail-safe Power Circuit: If AC power fails or is cut, internal fantern battery automatically takes over; automatically switches back to AC when power is restored.					
	Battery gets trickle charge when AC power is on.					
5-Long battery life.	Della in Mayor to check condition of battery.					
6-Battery monitoring. 7-Positive monitoring of alarm circuits.	Signal lights at entrance key switches, remote control stations and Control Center; white "Circuit Test" light, red "Alarm On" light.					
8- Remote setting of security system.	Alarm can be activated or turned off from any desired entrance or in side location					
	triable reliable circuit design and circuit components.					
9- No false alarms.	Washing the the red "Alarm On" light at key switch, visible alarm bet					
10. Visible intruder burglar deterrence. 11. System concept provides tamper-proof protection	Security Control Center is designed to be easily "hidden from view in almost by hyperment, etc. Lampering with outside bell sets off alarm.					
12- GUARANTEED professional reliability.	EICO guarantee on all parts—incontrovertible proof of EICO's superior					
13. Exclusive EICO Security Handbook.	Enables anyone without any technical knowledge to install a complet home security system by himself.					

#### **BEWARE THE IMITATORS** OF EICO

They look like EICO but what they leave out gives you a false sense of security.

#### ONLY PROFESSIONAL TYPE SECURITY SYSTEMS TRULY PROTECT

Anything less is worse than no protection at all. Anything less gives you a false sense of security, permits false alarms, easily becomes inoperative. The DO-IT-YOURSELF Security System that totally meets PROFESSIONAL PROTECTION STANDARDS is ONLY available from EICO.



#### **ACCLAIMED BY EDITORS AND CONSUMERS!**

"The EICO SS-500 Home Protection system works as well as, if not better, than many so-called "professional" or industrial systems — at a lot less cost. Fact is, the SS-500 has more features than much "professional" equipment. And it certainly works a lot better than many do-it-yourself systems presently on the market that are supposedly intended for the average home owner.

(Fest Report Summary E/E Magazine Aug. 1972)

- Performance-proven in thousands of homes Conceived and designed by FICO, the leader in
- electronic kits for over 26 years Available for immediate "off-the-shelf" delivery
- at your local EICO Security Llectronics Center

SEND FOR FREE EICO CATALOG Describing security products, test instruments, automotive electronics. Eicocraft project kits and name of nearest dealer. Check reader service card or send 25¢ for prompt first class mail service

**EICO-The Company that started the** 'Do-it-Yourself' Trend [ In Home Security 283 Malta Street, Brooklyn, N.A. 11207 (212) 272-1100

CIRCLE NO. 24 ON PAGE 17 OR 103

## Your paycheck says a lot about you



It tells you more than how much you make. It tells you how far you've come. And if your paycheck looks very much the same as it did last year; or the year before, it simply means that you look very much the same as you did last year and the year before.

But times change, and you should be changing with them. Old dull jobs are disappearing. New exciting ones are being created. There are challenging new fields that need electronics technicians...new careers such as computers, automation, television, space electronics where the work is interesting and the earnings are greater.

RCA Institutes has one of the nation's largest and most respected home study schools devoted to electronics. They can get you started even if you've had no previous training or experience. RCA Institutes has developed a faster, easier way for you to gain the skills and the knowledge you need for a fascinating, rewarding electronics career. And you don't have to quit work and go back to school. With RCA Institutes Home Study Plan you can do both. You set your own pace depending on your schedule.

Check over these RCA benefits:

- You get Hands-On Training—as many as 21 kits in RCA's Master TV/Radio Servicing Program.
- You get RCA's unique "Autotext" method of learning—individual programmed instruction, the easy, faster, simplified way to learn!
- You get the widest choice of electronics courses and programs—everything from Basic Electronics right up to Digital Technology and Communications Electronics.
- You get a selection of low-cost tuition plans!
   Sounds great, and it is! For complete information, without obligation, send in the attached postage paid card...or return the coupon below.
   That will say a lot about you.

Veterans: Train under new GI Bill. Accredited Member National Home Study Council. Licensed by N.Y. State—courses of study and instructional facilities approved by the State Education Department.

### RG/Institutes

Home Study Dept. 246-211-0 320 West 31st Street, New York, N.Y. 10001

Please rush me FREE illustrated catalog. I understand that I am under no obligation.

Name\_\_\_\_\_Age\_\_\_

Otale 7in

Veterans: Check here □

ELEMENTARY ELECTRONICS including SCIENCE & ELECTRONICS (Vol. 12, No. 5) is published bi-monthly by Davis Publications, Inc., at 229 Park Ave., 5, New York, N.Y. 10003. One year subscription (six issues)—\$4.00. Second class postage paid at New York, N.Y. 10003 and at additional mailting offices.

Address

¥

¥

¥

公

¥

# ne

**Dedicated to America's Electronics Hobbyists** 

#### 4-CHANNEL AUDIO-BEND AN EAR

Four Channel For You-What's new for your listening area

4-Channel Takes Four Speakers-And different layouts for derived, SQ and discrete—A speaker placement guide

#### OUR CB SERVICE

公 CB Accessories—You know transceivers, you know antennas. Now find out how accessories can aid your station

Amplified Microphone (build your own)—Basic amp finishes off as amplified microphone or hearing aid

46 CB Coffee Break-The Editor's soap box

Kathi's CB Carousel-Miss Martin checks out the SBE Coronado II 63 scanning CB rig

#### SHORTWAVE LISTENING COVERED

DX Central Reporting-About the world's longest day-June 30, 1972

DXers Delights—We Test A Trio

1. Allied SX-190 SW receiver

2. Gilfer A-20 SW PreSelector

3. Heath SW-717 SW Receiver Kit

DX Mediterranean Wars-Their ammunition is antenna-launched hot 65 air! A report . .

#### TAPE DECK CHECKED OUT BY e/e

Revox A77—where Dolby and Revox meet

#### SCIENCE AND ELECTRONICS FEATURES

The Little Red Schoolhouse That Tracks The Russians-Kids that scoop the CIA

58 The Film Of Your Heart is X-Rated—A through-the-skin flick

67 The Miss You Kiss Can Be Measured Bliss-Heart throb electronics-Myrtle's report

68 This Green Plant Knows What You Are Thinking—A chlorophyll think

70 Building With Computers Instead Of Blocks-Kids checking computer ABC's

Radar Gets the Birds to Chicken Out—Radar files flight plan in birds' head CRANIUM STUFFERS

26 Ask Hank, He Knows—His experience answers your questions

61 Hey Herb—Surrounded by confusing facts? Our audio answer man tells all

Basic Course—Capacitively discharged into your noodle

#### **OUR REGULAR SERVICES**

Hey, Look Me Over—New products exposed! Reader Service Page—One up front, one way back 17

21 NewScan—Shocking news

29 Literature Library—Check what two bits brings

30 Cartoon Page-Tis the Season

Bookmark—Suggested reading 82

103 Reader Service Page—One up there, one back here





☆ Cover Highlights

#### **AUTHORS IN THIS ISSUE**

Len Buckwalter, Herb Friedman, Myrtle Gronk, Julian S. Martin, Kathi Martin, W.H. Sanford Jr., Jack Schmidt, Hank Scott, C.M. Stanbury II, and the ELEMENTARY ELECTRONICS editorial staff.



Cover Illustration

## NOT JUST ANOTHER PRETTY FACE.



At 6 lbs., 12 oz., there isn't an ounce of fat on the Cobra 132. It's one of the smallest SSB units ever made.

But with 15-watt P.E.P. input, 100% modulation and Dynaboost voice compression, this AM/SSB two-way radio has what it takes to send a booming signal over land or sea.

You have 23 AM and 46 SSB sending/receiving modes. Two separate

transmitters give you the best of each, with overload protection.

As for reception, this Ccbra has the crispest, cleanest sound ever. Over 60 dB cross modulation interference rejection completely eliminates bleedover.

Cobra's drift-free Voice Lock lets you locate and lock-in sideband signals over a wide range. Three filters—one crystal, two ceramic-keep adjacent channels under wraps.

And when you kick on Cobra's AM/SSB noise blanker, noise levels drop unbelievably.

In addition, the Cobra 132 has an adjustable AM/SSB RF gain control. Backlit RF output/S meter. And full-function controls.

Ask your CB dealer for the solid-state Cobra 132. Its beauty is more than skin-deep.

### COBRA 132 AM/SSB \$299<sup>95</sup>

microphone included

Product of Dynascan Corporation, 1801 West Belle Plaine Avenue, Chicago, Illinois 60613

## SCIENCE OPTICS ELECTRONICS ONUS OF HARD BARGAINS NEW PRODUCTS - NEW MATERIALS - NEW METHODS

FEATHERWEIGHT TREASURE FINDER



Best, casiest to use solid state metal detector at its price. U.S. made! Only depth of 5". Silver dollarers serving depth of 5". Silver dollarers serving depth of 5". Silver dollarers serving at 18". Easily works thru dirt, sand, wood, water (30" deep) and rock with no power loss. Detects your "find" sharply with "sound off" loudspeaker. It is serving the serving serving

#### PHOTOCELL RELAY SYSTEM BUY! AVAILABLE AGAIN! SURPLUS PRICED!



PRUS PRICED!

Self contained unit adapted easily to operate burglar alarms; people, car, conveyor package counters; annueciators; garage door openers warning systems, assemblyline controls, etc. Oriz. built for expensive copying machines, built for expensive copying machines, built for expensive copying machines, single-clientium sulphide photocells single-clientium sulphide photocells single-clientium restifier, capacitor, resistor, 6, fy lamp, 75w 123v socket, Uses 110y AC, Metal cased (11,8x338,x33x/7), 111/2 oz. Instra. Stock No. 60,662EE. ...\$6,95 ppd.

#### ULTRA LOW PRESSURE SENSOR



SENSOR

Big surplus bargain—tiny electrical pressure switch activated by only 0.02 pis air or 1½" or less water pressure. Single pole, normally open. 10ma DC contact rating. 30v AC/DC (usual loads contact rating. 30v AC/DC (usual loads contact rating. 30v AC/DC (usual loads contact). Use as sensor, switch of contact category of the contact counter, edge guide. instrument alarm. Long life (1,000.000 operations), impervious to extreme shock, vibration. previous to extreme shock, vibration. Criginal cost \$11.50. Grams. Original cost \$11.50. Stock No. 41,623EK . . . \$3.95 Ppú.

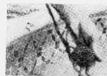
#### BUILD A "PRO" WEATHER STATION



Meteorology kit can give you the knowhow to check your predictions against official forecasts! Has remote reading anemometer w/windvane. Indoor indicator board flashes neon, shows wind speed, direction. Safety power cond speed, direction. Safety power cond speed, direction. Safety power cond constitute with the safety power cond sensitive untained with the safety indicator column; sling psychronicter to measure rel. humidity rain gauge that measures to 1/100th inch; 100 ft. lead-in wire; cloud chart: forecasting manual. Stock No. 71,022EK ....\$15.95 ppd.

#### Stock No. 71,022EK .....\$1

#### UNDERWATER MICROPHONE BUY



Listen to fish "talk" with this gov't. surplus Hydrophone! Terrific buy! \$40 value! Make an accurate fish finder, value! Make an accurate fish finder, and sound to understand on hins talk, and sound to understand for this talk, and sound to understand for this talk, and sound to understand for this talk, with both high & low impedance amplifiers. Lape recorders. Frequency response: 10-4000 Hz. Working depth to 300 ft. Minimum sensitivity 1000 Hz. 300 ft. The property of the

## EDISTS of Control of C

## MAIL COUPON FOR GIANT FREE CATALOG!

#### 164 PAGES • MORE THAN 4,000 UNUSUAL BARGAINS!

Completely new edition. Dozens of electrical and electromagnetic parts, accessories. Enormous selection of astronomical Telescopes, Microscopes, Binoculars, Magnites, Magnets, Lasers, Lenses, Prisms, ecological and unique lighting items. Many war surplus items for hobbyists, experimenters workshop, factory.

				WRITE	FOR	CATALOG	"EK.
OULING	OCCUPATION.	 -					

EDMUND SCIENTIFIC CO. Barrington, N.J. 08007

NAME

ADDRESS

CITY

STATE

ZIP

CIENTIFIC CO. SARRINGTON, NEW JERSEY 08.007

CIRCLE NO. 20 ON PAGE 17 OR 103

### elementary **Electronics**

Nov./Dec. 1972 Vol. 12/No. 5
Dedicated to America's Electronics Hobbyists

Editor-in-Chief
JULIAN S. MARTIN, WA2CQL
Communications Editor

PETER L. DEXNIS, WA3LOQ

Technical Editor

STEPHEN B. GRAY

News Editor

CAROL J. BRUCKNER

KATHI MARTIN, KAIØ614

Warkhench Editor
HANK SCOTT
Art Director
JIM MEDLER
Cover Art Director
IRVING BERNSTEIN
Assistant Art Director
ANDY STEIGMEIER
At Associate
RALPH RUBINO

Advertising Director
DAVID J. MILLER
Production Director

CARL BARTEE
Production Manager

GERTRUD BORCHARDT

Assistant Production Manager
MARILYN VARGAS
Newsstand Circulation Director
DON GABREE

Subscription Circulation-Marketing Director

ROBERT V. ENLOW

Instruments Division Manager

WILFRED M. BROWN

Chairman of the Board
B. G. DAVIS
President and Publisher
JOEL DAVIS

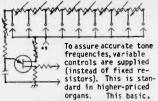
Vice-President and General Manager LEONARD F. PINTO

Vice President and Treasurer
VICTOR C. STABILE, KBPØ681

ELEMENTARY ELECTRONICS is published bimonthly by Davis Publications, Inc. Editorial, Business and Subscription offices: 229 Park Avenue South, New York, N.Y. 10003. One-year subscription (six issues)—\$3.95; two-year subscription (12 issues)—\$11.95; and four year subscription (14 issues)—\$11.95; and four year subscription (14 issues)—\$15.95. Add \$1.00 per year for postage outside the U.S.A. and Canada. For change of address, please advise 4 to 6 weeks before moving. Send us your current mailing label with new address. Advertising offices: New York, 229 Park Avenue South, 212-OR 3-1300; Chicago, 520 N. Michiaan Ave., 312-527-0330; Los Angeles; J. E. Publishers' Rep. Co., 8560 Sunset Blvd. 213-659-3810; Long Island: Len Osten, 9 Garden Street, Great Neck, N.Y., \$16-887-3305; Southwestern advertising representative: Jim Wright, 818 Olive St., \$1. Louis, 314-CH-1-1965 Second-class postage paid at New York, N.Y. and at additional mailing office. Copyright 1972 by Davis Publications, Inc.

#### **ELECTRONIC GOODIES**

ELECTRONIC ORGAN WITH ADJ, RESISTORS



9 variable controls transistor resistors capacitor 2 nerf boards 1 batt clip (for 9 V) color coded wires Instruct. Booklet OUR KIT #KC4B PRICE \$3,99

COIN-TOSSER

Resistors

Capacitor

ul 923 IC

DJT

Lamps

Transistors

Battery Clip

Kit #KC38

Kit KC4B includes:-

organs. This basic, PRICE \$3.99 single octive, diatonic organ kit comes complete with everything except batteries and keys. Push switches, instead of keys, may be used. This circuit is designed to have a range of three octives—low, middle and hi-"C". This kit is usefull in the lab as a signal generator/injector, when trouble shooting electronic equipment. We include an illustrated, step-by-step construction/instruction booklet. And if you would like to see a little quill's eyes light-up, install this organ in her too piano. girl's eyes light-up, install this organ in her toy piano.

ELECTRONIC

Why tire yourselfself out tossing coins? Our electronic coin tosser uses the Fairchild uL 923 (IC) Only one of the lamps is always on. When you press the button the circuit oscillates hundreds of times a second. There is no way of cont-rolling which lamp will light when you release the button. The lighted lamp wins. No one has



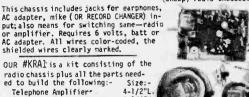
\$3,25 ever found a way to tamper with this circuit-its honest-its ever round a way to tamper with this circuit—its honest—its fool-proof—its-fun its interesting. Our illustrated booklet describes in non-technical language and in complete detail how the coin-tosser kit works. Also included are diagrams, theory of operation and step-by-step construction procedure. We believe this "decision-maker" is probably as knowledgeable as your Wall Street stockbroker. READY-WIRED RADIO-AMPLIFIER WITH PRE-AMP.



PRICE \$2.88

Instruction sheets included.

Imported. In original, sealed plastic bag. This is a fine, well made unit with a built-in pre-amplifier. Several hundred thousand RADIO-CASSETTE PLAYER-RECORDER units were made using these identical chasses. The design was changed and we purchased what was left at a SURPLUS price. These are not inferior (cheap) radio chasses.



KIT #KRA1 PRICE\$4.88

OUR #KRAl is a kit consisting of the radio chassis plus all the parts needed to build the following:-Size: Telephone Amplifier 4-1/2"1 Two-way, Wired intercom

shielded wires clearly marked.

Code practice oscillator 1-1/4"H. Amplifier for Mike, phono, tape, etc. See our accompanying booklet details.

NOISE-DISTURBANCE-VIBRATION DETECTOR our#2K7



This fully assembled, ready wired, ready to use unit has only three wires connecting the battery and bell or siren alarm (or other indicating device). Simple in construction, it is reasonably failsafe. Banging on a door or using burglar tools sets off vibrations

which the microphone picks up.
Connect this unit into your
present alarm system—in parallel with any detection device you are using. Consists of a mike and SCR plus resistor/capacitor components.

LAMP DIMMER WITH TRIAC, KIT #KC68

This kit consists of:-Diac Heat Sink Triac 1 Resistor Control perf board 1 Capacitor Colored wires It adjusts electric lights

to any brightness-from full-on to almost zero. It is a simple, useful, fool-proof gadget. Will fit inside the base of a table lamp. Booklet tells more. PRICE FOR THE KIT \$2,95

ACCURATE INTERVAL TIMER KIT includes: -IC 741(A) mini-dip Resistors (4 for Timing) Rectifiers PRICE \$3.25 Capacitor Power transistor Micro-Switch, push



ктт #КС70

This circuit can be relied on f accurate repetition of pre-detemined time intervals. Wide tim range; From 100 microseconds to over five minutes. Without a hea sink, the power transistor wil carry a half ampere continuous ly. For long time intervals a ralay may replace the lamp when driving heavy loads; but at faster intervals a reed relay or direc driving is necessary for instan taneous response.

TONE GENERATOR PROBE KIT 3 (+3 \$2,45 Enough room for two mercury batteries (Not supplied).

Probe holds all components, i cluding the Fairchild uL 914 (IC) and perforated board.

Instruction booklet included

25 BASIC KITS, with perforated phenolic boards and long-lead components, which may be reused in new

	projects. This is an economical way to experiment.
	#KC2 Electronic Metronome Kit \$2.65
<	#KC4B[ Electronic Organ w/Adj. Pots Kit \$3.88
	#KC5  Lamp Flasher Kit \$2.35
ie-	#KC6 Semiconductor Tester Kit\$ .75
0 t-	#KC7 🔲 Hi-Low Lamp Dimmer Kit\$ .48
	#KC13 Nixie Power Supply Kit \$1.98
s- -s	#KC16[ Dual Lamp Flasher Kit \$3.25
	#KC26 Light Activated Relay Kit \$3.85
t	#KC31 Electronic Timer Kit (.2 sec. to 3min) \$3.25
-	#KC34A   Simple Car Burglar Alarm Kit \$1.50
	#KC34B Better Car Burglar Alarm Kit \$2.20
	#KC37 Noise Generator/Squirter Kit \$1.98
1	KC37a Tone Generator Kit w/Probe \$2.45
	#KC38 Coin-Tosser Kit (Electronic) \$3.25
1	#KC50 Code Practice Oscillator Kit \$1.75
1.	#KC51 Light Activated Relay Kit w/SCR \$4.05
	#KC57 Reed Switch and Relay Kit w/SCR \$2.85
	#KC58 Neon Relaxation Oscillator Kit \$ .99
	#KC62 Warning Siren Oscillator Kit \$2.65
	#KC63 P.I.V. Tester Kit for Semiconductors\$1.25
	#KC64 Diode Switch Kit \$1.35
_	#KC65 Line Tester Kit w/Neon lamp \$ .28
	#KC68 Lamp Dimmer using a Triac Kft \$2.95

#KC69 Variable Lamp Flasher Kit w/UJT -- \$3.25

CORTLANDT ELECTRONICS, INC. TA HUDSON ST NEW YORK NY

10	HODSON S.			14			
Mail	FREE CATALOG,	also The	circuit	diagrams	of AL	L your	KITS.
Enc1	osed is \$						, plus postage.

(Use this	page as an	ORDER BLANK)		
AME"				
DDRESS				

#KC70 Interval Timer Kit w/741 IC ----- \$3.25 ZIP STATE \_\_ CIRCLE NO. 19 ON PAGE 17 OR 103



Get functions of four antennas with Monitor-Match for reception of AM—FM plus low-band, high-band and UHF monitor radios. Excellent performance. Connect and operate.

MODEL 5M5 \$12.95





NO ADJUSTING NO CUTTING NO SWITCHING

## 40 to 700 MHZ Coverage

Get superior all directional reception on low-band, high-band and UHF including 88-108 MHz FM entertainment radio with this 50" antenna. Includes SO-239 coax connector and mounting hardware. MODEL DCX \$12.95

only from

HUS LER foremost in CB.

Amateur and Monitor Antennas

From all distributors who recognize the best!

NEW-TRONICS CORP.

15800 COMMERCE PARK DRIVE BROOK PARK, OHIO 44142


CIRCLE NO. 14 ON PAGE 17 OR 103

## Hey, look me over

Showcase of New Products

#### Smaller than a Cigar Box

How would you like a 23-channel Citizens Band transceiver that is small enough to fit in your car's glove compartment, yet sells for under \$100? Then take a peek at Realistic's Model TRC-50 Mini-Twenty Three sold in Radio Shack stores all over the country. The transceiver, which is only  $1\frac{1}{2}x5\frac{1}{4}x7\frac{7}{8}$ in., is rated at a full 5-watts input and has



frequency-synthesis for 23-channel operation. Receiver section is dual conversion with ceramic filters. Sensitivity is given as 1.0uV at 10 dB S+N/N, with 40 dB selectivity. The unit has an adjustable squelch control and built-in automatic noise limiter, illuminated channel selector and transmit/modulation indicator light. Priced at \$99.95, the TRC-50 comes with mike, mobile mounting bracket and 12 VDC power cable. For all the facts circle No. 38 on Reader Service Page.

#### Instant 4-Channel

Owners of existing two-channel stereo systems need only add two extra rear-channel speakers, in addition to the Sansui QS100, for a complete up-dating that accommodates all forms of four-channel sound, whether synthesized, matrixed or discrete—on discs, tape or FM. The QS100 combines a synthesizer, a matrix decoder, two channels of power amplification and a complete set of controls and accessory circuits for two-and four-channel stereo performance. The synthesizer can detect the non-direct ambient information in most two-channel stereo recordings and broadcasts, processing these

FREE...demonstration lesson to prove that you can learn TV servicing at home.

Practice on a new 25" MOTOROLA QUASAR II® chassis.

TV Servicing is a satisfying career . and the pay is great. Qualified men are needed now to maintain the 93 million sets in U.S. homes. And prospects for the future are even brighter.

Now . . . here's an opportunity for you to prove to yourself that you can learn TV Servicing ... at home, in your spare time. ICS, the world's most experienced home-study school, will send you a FREE Demonstration Lesson (complete with sample questions) if you will merely fill out the coupon below and mail it to us.

In addition to your free demonstration lesson, we'll send you ... also FREE ... a brochure that describes the 25" (diagonally measured screen) MOTOROLA QUASAR II® Color TV chassis that we include in our TV Service Training Program.

This chassis with automatic fine tuning control is ideal for training purposes because it combines solld state devices with vacuum tubes to give you both kinds of practical experience.

Credit towards a Certified Electronic Technician (C.E.T.) rating will be granted by the National Electronics Association to ICS students upon completion of the ICS Career Program in TV Service/Repair.



School of Electronics Scranton, Pa. 18515

Approved for veterans under the new GI bill/approved for federally insured loans/Accredited by the Accredit-ing Commission of the National Home Study Council. All parts carry Motorola's two year replacement quarantee!

The QUASAR II chassis comes to you in three basic sub-assemblies . . . NOT AS A KIT . . because we want you to learn how to repair TV sets, not build them.

Our free literature also describes the fully assembled test equipment you receive such as the Deluxe 5" Solid State Cscilloscope, the tools and the learn-by-doing kits, all of the finest

And we're going to tell you about eight other career opportunities in Electronics and the ICS Career Programs that can help prepare you for them. All you've got to do is mail the coupon. SEND IT TODAY!

ICS School of Electronics	Dept.AA201S
Scranton, Pa. 18515	

YES, I want you to mail to me without obligation, the FREE DEMONSTRATION LESSON and complete literature on the cateer program checked below. (Please check one.)


- Color TV Servicing
- ☐ Computer Maintenance
- CATV Installation
- ☐ Telephony

- ☐ FCC License
- □ Communications/ Broadcasting
- ☐ Hi-Fi Sound Systems
- ☐ Industrial Electronics

Address\_

City\_

CIRCLE NO. 21 ON PAGE 17 OR 103



We know today's CBer is looking for real value. So we redesigned our Messenger 123 where it counts-on the inside. Our engineers gave the model "A" new improved circuitry. With a new acoustically isolated speaker and voice-tailored audio that. cuts noise-increases clarity. Plus a new ceramic selectivity filter that rejects adjacent channel chatter. And, of course it has built-in electronic speech compression for famous Johnson "talk power." At \$149.95, the Messenger 123A is a real value. And come to think about it, it's still a great looking CB radio just the way it is.

## Messenger 123A. New where it counts: Inside.




Full 1-year parts and labor warranty—backed by over 550 authorized service centers nationwide.

CIRCLE NO. 8 ON PAGE 17 OR 103

#### HEY, LOOK ME OVER

signals for rear-channel presentation to produce a remarkably realistic four-channel effect. The decoder can accurately recover and reproduce the four original channels of any compatibly matrixed four-channel recording or FM broadcast. The amplifier section fea-



tures 15 watts per channel of continuous power at 8 ohms for driving the rear channels. Features include four VU meters, inputoutput connections for two-channel and four-channel tape decks, a four-gang master volume control, left-right balance control for the rear channels, slide type balance control for front-rear balance, and a multi-mode function selector. Fair trade price of the QS100 Synthesizer-Decoder-Amplifier is \$214.95. Complete specifications and additional information may be obtained by circling No. 39 on Reader Service Page.

#### A Plug for Ground

The new Eagle E-Z Ground when attached to any AC receptacle automatically grounds it to any grounded metallic wallbox, eliminating



the use of a bonding jumper and saving much labor and costs. Regular steel screws are used, which are treated to resist corrosion. They are color-coded green so the electrical inspector can recognize the Eagle E-Z Ground and know that no jumper is required. Look for this Eagle product when you replace faulty products in your home, especially in your workshop.

#### The Way To Go 4-Channel

The new Lafayette LA-524 Quadnaural Auxiliary Amplifier is designed for converting stereo systems into discrete and SQ matrix 4-channel stereo systems. It features built-in

## Only RCA Institutes offers you all these advantages:

A broad range of courses to help you qualify for good-paying jobs in such rewarding fields as communications, color TV servicing, automation, nuclear instrumentation, space electronics, drafting, computer programming.

2 RCA's exclusive Autotext training method—the easy, faster, simplified way to learn electronics at home.

**3** Personal supervision throughout your training.

4 Over 250 experiments and up to 22 kits in some programs

**5** Easy monthly payment plan.

6 Over 60 years of leadership in technical training.

Recognition from leaders in the field as an RCA Institutes graduate.

Veterans can train under new GI Bill. Licensed by the State of New York. Accredited Member National Home Study Council.

## If you've ever thought about getting into electronics...

## you owe it to yourself to see what RCA home training has to offer.

	y envelope. Fill in you ut along dotted lines.	fold, seal and mail.
	S, Inc., Home Study Schoo , New York, N.Y. 10001	246-211-9
Please send me i	ree illustrated home stud	y career catalog. Age
Address	(please print)	2
City	State	Zip
□ Veterans chec	nterested in Classroom T k here NO STAMP NEED ist seal (Staple, tape or glu	ED
FOLD HERE		DO NOT CUT HERE
		FIRST CLASS Permit No. 1066 New York, N.Y.
	S REPLY MAI	The second second
Home 320 W	e will be paid by  INSTIT  Study School est 31st St.  York, N. Y. 10001	UTES  Butters of the control of the



Now Electro-Voice offers our new universal decoder circuit built into both a stereo receiver and a 4-channel decoder.

The EVR-4X4 Receiver has every needed feature for 2- and 4-channel sound. Yet it costs no more than many 2-channel units that offer half the pleasure. And it will properly decode any matrix 4-channel input without switching. Ideal for playing SQ\*, Stereo-4†, or any other matrixed records, tape, or FM sources.

The EVX-44 Universal Decoder creates a 4-channel control center for existing stereo equipment. Just add a second stereo amp and two more speakers. Unique separation enhancement circuit automatically adjusts front-back separation as required by program material.

Both the receiver and the decoder are also designed to accommodate 'discrete' inputs like 8-track tape if you wish. Hear the finest in four-channel sound at your Electro-Voice showroom. Where the excitement is!

E-V 4-channel products are produced under U.S. Patent No. 3,632,886 \*T.M. CBS, Inc. 1T.M. Electro-Voice, Inc.


a Gulton

ELECTRO-VOICE, INC., Dept. 1124EY, 678 Cec I St., Buchanan, Mich., 49107 In Europe: Electro-Voice, S. A., Romerstrasse 49, 2560 Nidau, Switzerland In Canada: EV of Canada, Ltd., Gananoque, Onlario

CIRCLE NO. 5 ON PAGE 17 OR 103

#### HEY, LOOK ME OVER

SQ decoding circuitry for playback of the 4-channel Columbia SQ discs. With the LA-524 and two rear speakers, you are now ready to plug-in a discrete 4-channel input



source such as a 4-channel 8-track cartridge or reel-to-reel tape deck. For regular 2-channel stereo program sources, Lafayette's exclusive "Composer" and circuitry enables the listener to derive 4 dimensional sound from 2-channel stereo records, tapes and FM broadcasts. A master volume control adjusts the level of all four channels simultaneously. Power output is 47 watts IHF. Price: \$79.95. For giant catalog and all the facts, circle No. 40 on Reader Service Page.

#### **Tracer Maps Semiconductors**

Dynascan's B & K division has come up with a new semi-conductor curve tracer, Model 501-A, with electronic current limiting and true current and voltage steps. Generally recognized as one of the best and fastest ways to analyze semiconductors, the 501-A displays their characteristic curves on the screen



of any auxiliary scope. It measures gain (beta can be read from the curve at a glance), leakage breakdown voltage (nondestructive test), output admittance, linearity effects of capacitance and temperature. It tests J-FET's, MOS-FET's, signal and power bipolars, UJT's (unijunctions) and diodes; Triacs, SCR's; tunnel, zener, other diodes. Electronic current limiting eliminates IR drops that could affect the curve and insures full display of waveforms up to 100 volts at 100 mA. A DC-coupled scope is recommended for use with the 501-A to avoid trace shift. Built-in

## Radio Shack Presents"The Sight of Music"

Fiv light you din of the stroke Lite Kit.

Five easy-to-build kits that add spectacular "space age" lighting effects to your favorite musical selections. Whether your bag is Bach or Rock, you can fill it with an entire new dimension in sight AND sound experience! See them at any of our over 1500 stores in all 50 states.

Strobe Lite Kit makes any party a "now" scene! Stops motion—pulses of blue-white light give a throbbing "far-out" effect. Adjustable to tempo of music from 60 to 600 beats per minute. Has super-bright xenon strobe bulb, woodgrain vinyl case. It's the "with-it" way to add good vibes to any situation! \$29.95

3-Channel "3D" Color Organ Kit connects to any hi-fi set and makes reds, greens and blues dance to your musical beat! Each color responds to a different frequency, and color brilliance controls let you adjust 'em the way you want! \$29.95

3-Channel Light Control/Color Organ Kit. Here's a two-way fun-maker that guarantees a good time! Use the built-in color organ, or plug in three separate light sources (room lamps, Christmas tree bulbs, etc.) to create a pulsating scene. Handles 900 watts. \$29.95

Psychostrobe Kit. Super-compact—take it along to create an exciting "stop-motion" effect on any party scene. Has 100's of hobby and mechanical uses too! Xenon bulb, intensity switch, and three "freeze-speed" ranges with fine adjustment control. \$19.95

Psycholite Kit attaches to the speaker terminals of your music system, lets you hook up room lights so they pulsate with your music. Also doubles as light dimmer. Handles 600 watts. \$14.95



3-Channel "3-D" Color Organ Kit



3-Channel Light Control / Color Organ Kit



**Psychostrobe Kit** 



Dazzling "Psycholite" Kit



#### FREE 1973 CATALOG

See What's REALLY New in Electronics! Stereo, Communications, Hobby, Parts, Kits, Antennas, Tools, Much More. At Your Nearby Store or Write.

## Radio Shaek

and ALLIED RADIO STORES

A TANDY CORPORATION COMPANY
P. O. Box 1052, Fort Worth, Texas 76107

CIRCLE NO. 31 ON PAGE 17 OR 103



### A Unique New Concept in Electronic Kits!



#### BOOK & KIT FOR PRICE OF KIT ALONE:

Yes, for the price of a kit alone, you get a complete kit to help you start building and learning—PLUS a book by an electronics expert, loaded with scores of ideas and plans for projects you will want to build! Each kit contains all the necessary parts to construct the unit.

AUDIO MIXER—Mixes audio from 3 sources!—This FET mixer has a 3-channel input—mixes sound from all three without circuit loading or impedance mismatching. Book is "125 One-Transistor Projects."

Order No. K-1 (Total value \$11.90)

5-WATT HI-FI AMPLIFIER—High power transformerless circuit—This hi-fi amplifier will provide 5 watts or more of audio into any 3-4 ohm speaker. No preamps or transformers required. Book is "125 One-Transistor Projects." Order No. K-2 (Total value \$13.90)

ELECTRONIC FORTUNE TELLER—Have fun with the laws of chancet—As a mystery fortune teller, this fun device will answer all yes-no questions at the touch of a button. Book is "104 Easy Projects for the Electronics Gadgeteer." Order No. K-3 (Total value 88.90) \$4.95.

AM WIRELESS MIKE—Broadcasts through any AM radio!—This wireless mike will "broadcast" through any AM radio set...from up to 100 ft. away. Book is "Transistor Circuit Guidebook."

Order No. K-4 (Total value \$11.90)

ELECTRONIC TOUCH SWITCH—Touch and light goes on!—This modern device automatically switches on body contact. Lamp automatically comes on when switch is touched, goes off when contact is stopped. Book is "Practical Solid-State Principles and Projects."

Order No. K-5 (Tofal value \$10.90)

AUTOMATIC LIGHT-SENSITIVE GARAGE LIGHT CONTROL—Unit switches when light hits it—Auto headlights will turn on either inside or outdoor garage lights. Turn them off manually when safely inside. Book is "64 Hobby Projects for Home & Car."

Order No. K-6 (Total value \$13.90)

\$9.95

AUDIO SIGNAL GENERATOR INJECTOR—Use as a tester, audio oscillator, or RF generator!—Makes a precision instrument for checking frequency response of amplifiers and for signal tracing. Can be used as a stable tone oscillator for 2-way radios or as an RF signal generator. Book is "125 One Transistor Projects." Order No. K-7 (Total value \$9.90) \$5.95

LOW-VOLTAGE DC POWER SUPPLY—Well filtered, full-wave miniature circuit—An effective DC power source (10V. 1A) for test bench applications, powering transistor circuits, charging batteries, etc. Book is "104 Easy Projects for the Electronic Gadgeteer."

Order No. K-8 (Total value \$8,90)

S4,95

S10DE TESTER—Checks diodes in or out of circuit!—This diode tester gives a quick go, no-go test for all types of diodes. Also identifies polarity of unmarked diodes. Book is "104 Easy Transistor Projects."

Order No. K-9 (Total value \$9.90)

HIGH POWER LAMP DIMMER—Replaces wall-mounted light switch— Provides full adjustment of lamp brilliance. Handles any number of lamps up to 1000 watts. Book is "104 Easy Transistor Projects You Can Build." S4.95

Book/Kits available at leading parts distributors or use coupon below.

N	D RISK (	COUPON-	- MAIL	TODAY	
\$E Please	inclosed (Seni				
K-1	_ K-2	K-3	K-4	K-5	
K-6	_ K-7	K-8	K-9	K-10	
Name			Pho	ne	
Address					
		State		Zip	
Foreign or	ders must be	prepaid. Fore sidents add 6% s	ign prices 1	0% higher	E-112
CIRC	LE NO.	15 ON P	AGE 17	OR 103	

#### HEY, LOOK ME OVER

calibration enables you to calibrate the scope just once, with no need to recalibrate for that scope. Accessories supplied include cables to scope, the B & K FP-3 probe, and a Mylar 10x10 graticule. The B & K 501-A Semiconductor Curve Tracer carries a \$129.95 price tag. For more information, circle No. 41 on Reader Service Page.

#### Portable Lectern Sound System

Argos Products Company has announced the introduction of Speech Director II, an improved portable lectern sound system. The




new unit features an all-new solid-state amplifier, sound column speaker system, and modernized styling that fits every speech situation. Speech Director II is completely self contained and sets up in seconds. It is ideal for church groups, Boy Scouts, fraternal lodges, etc. Its ease, operation and ability to provide effective sound coverage in any room with audiences up to 500 persons and more, provides quality performance exceeding many installed sound systems. Operating on 110 VAC or the single selfcontained 12-V battery, Speech Director II can be used in every location, even outdoors. The built-in column 4-speaker sound system aims the sound to the audience in a focused beam. The result is more efficient coverage of the audience with a more distinct, natural sounding voice reproduction. Suggested user net price is \$249.95. Circle No. 61 on Reader Service Page.

#### **Hi-Fi Stereo Components for Cars**

Heath Company brings living-room fidelity to

ELEMENTARY ELECTRONICS

automobiles with a stereo component system. The CR-1000 FM Stereo Tuner combines with the CRA-1000-1 Power Amplifier to deliver a full 7 watts (3.5 watts minimum per channel into 4 ohms) continuous power



output with less than 2% total harmonic distortion. And it boasts a frequency response  $\pm 1$  dB, 30Hz to 15,000 Hz; 3 uV sensitivity; 60 dB selectivity and 40 dB minimum separation. The FM tuning unit is preassembled and aligned to simplify and speed assembly. The CT-1001 Cassette Deck adds the convenience of quality stereo tape entertainment as well as single-channel dictation to any automobile. Pacesetting features of the cassette deck include all solid-state circuitry, a regulated motor, 30 Hz to 10 kHz response; 45 dB or better S/N ratio; 0.3% or less wow and flutter; 2% or less total harmonic distortion; and 30 dB or better channel separation. The Heathkit CR-1000 FM Stereo Tuner is priced at \$64.95 mail order . . . the CT-1001 Cassette Deck including the microphone at \$89.95. The CRA-1000-1 Stereo Power Amplifier is priced at \$29.95 mail order. Kits include all necessary hardware for under-dash or transmission hump mounting. A choice of high fidelity speakers include a pair of 5-in. cone, 4 ohm, door-mount speakers with grilles, adapters and speaker leads priced at \$19.95. For further information circle No. 1 on Reader Service Page.

#### Caddy Packs a Drill

A new drill kit concept with a molded plastic tool Caddy, enabling the user have all his equipment at the job, has been introduced by Black & Decker. The 21-piece #7122 caddy kit includes a 3/8-in. variable speed drill with infinite speed lock and a wheel arbor, 5-in. rubber backing pad, 5-in. lambswool bonnet, 3-in. buffing wheel, 3-in. grinding wheel, a paint mixer, 3 drill bits and 10 sanding discs. Additional compartments provide storage area for other tools and

## new 19-piece midget reversible ratchet offset screwdriver set

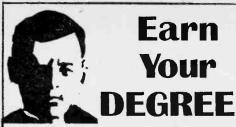


state & zone

CIRCLE NO. 17 ON PAGE 17 OR 103

name

city



### Learn Electronics Technology thru HOME STUDY...

Earn your Associate in Science DEGREE, and work as an electronics engineering technician. Grantham School of Engineering is a college-level institution, teaching mainly by correspondence, authorized by the California State Dept of Education to grant degrees, and approved for veterans under the G.I. Bill.

If you are a high school graduate, write for information *Bulletin G-72*. It's free.

## GRANTHAM School of Engineering

1505 N. Western Ave. Hollywood, Calif. 90027 CIRCLE NO. 11 ON PAGE 17 OR 103

## CB MINI-BEAM Model GA-5D

#### 9.5db Gain .... 500 Watt Power Rating

The secret of success in this five-element miniature beam is in its coils. Ten High "Q" coils molded on each element-extension limit the mechanical size of the GA-5D without limiting its electrical capability.


These coils are built to take a powerful beating----in fact, the same coils are used in the construction of 10-meter amateur antennas. The GA-5D is lightweight. Erect on TV antenna mount and turn with an inexpensive TV rotor. Get all the facts: see your Dealer or write factory direct, Dept. 211,

4610 N. LINDBERGH BLVD., BRIDGETON MO. 63044

CIRCLE NO. 29 ON PAGE 17 OR 103

#### HEY, LOOK ME OVER


materials needed at the project site. The variable speed feature of the drill is ideal for making holes in ceramic and metals. The unit's 3/6-in. capacity handles the more rug-



ged jobs and its infinite speed lock allows the user to maintain a pre-set drilling speed. The #7122 3%-in. variable speed drill caddy kit assortment is available at \$29.95 from all retail outlets handling the Black & Decker product line. The #71-990 molded plastic kit is available separately at \$7.99. For more information circle No. 42 on Reader Service Page.

#### **Extra Sensory Perception Kit**

This fascinating kit enables you to employ scientific techniques for testing your power of ESP. It can be used individually, or with groups, for hours of stimulating fun and games. Available by mail from Edmund Sci-



entific Co., 380 Edscorp Bldg., Barrington N J 08007, for just \$3.00 (Stock No. 41,454). The ESP kit can be invaluable as a party stimulator for adults and teenagers, and at meetings and social functions. Students will find that it makes a highly interesting Science Project. It also provides for testing telepathy (the ability to send messages from one mind

## READER SERVICE PAGE

- The Editor of ELEMENTARY ELEC-TRONICS offers readers an easy way to get additional information about products and services advertised in this issue. Also, if you would like more information about any new product mentioned in our column "Hey, Look Me Over," it's yours for the asking. Just follow the instructions below and the material you requested will be sent to you promptly and at no cost.
- The coupon below is designed for your convenience. Just circle the numbers that appear next to the advertisement or editorial mention that interests you. Then, carefully print your name and address on the coupon. Cut out the coupon and mail to ELEMENTARY ELECTRONICS, Box 886, Ansonia Station, New York, N.Y. 10023. Do it today!

NOVEMBER/DECEMBER 1972

Void after March 31, 1973

#### **ELEMENTARY ELECTRONICS**

Box 886, Ansonia Station, New York, N.Y. 10023

Please arrange to have literature whose numbers I have circled at right sent to me as soon as possible. I understand that this is a free service offered by the magazine.

1	2	3	4	5	6	7	8	9	10
11	12	13	14	15	16	17	18	19	20
21	22	23	24	25	26	27	28	29	30
31	32	33	34	35	36	37	38	39	40
41	42	43	44	45	46	47.	48	49	50
51	52	53	54	55	56	57	58	59	60
61	62	63	64	65	66	67	68	69	70

· Please limit circled items to 12 maximum.

Name (Print Clea	rly)	
Address		
City	State	Zip Code





#### HEY, LOOK ME OVER

to another); perception; psychokinesis (an ability to influence movement of things by mental power); and precognition (the ability to see into the future). For literature and jam-packed 148-page catalog, circle No. 43 on Reader Service Page.

#### Do-It-Yourself Replacement Grille Fabric

Put on a new speaker face, and transform the looks of your stereo speakers, TV sets, radios. You can do it yourself, in minutes —it's easy with Change-A-Grille, the new self-



stick acoustic fabric that you place right on top of your existing grille. Here's how it's done: you simply cut Change-A-Grille with ordinary household scissors to size for your speakers, lay it over your existing grille, press in place; that's it. Change-A-Grille is decorative acoustic fabric laminated to sounding board material. Choose from the designer collection of patterns and colors to suit your own taste, to blend with your own decor. Change-A-Grille retails for \$4.95 for an 18-in. x 24-in. panel. On sale, now, at leading hi-fi stores throughout the country.



## newscan

**Electronics in the News!** 

#### POLLUTION PREVENTION MAKES A BUCK

A continuous system for etching printed circuit boards simultaneously recovers the dissolved copper and regenerates the etchant. In addition to recycling the etchant and recovering the copper, the new system, put into operation by Western Electric, eliminates the problem of having to stop production to replenish the etchant as well as the even knottier problem of



An engineer of the Western Electric Company's Columbus Works in Ohio scrapes some copper off one of the plating cathodes used to recover copper etched off printed circuit boards. The cathode is one of 57 used in a new system.

disposing of spent etchant. (Pollution fighters please note!) Since the etchant is continuously regenerated, the etch rate remains relatively constant. Also, the process works at only 100 degrees Fahrenheit, reducing evaporation, fuming, and stress on men, equipment and materials.

The etchant, a solution of cupric chloride and hydrochloric acid, flows continuously between spray etching machines and a plating tank. In the plating machine two processes take place simultaneously. Copper is plated at the cathodes and regeneration of the spent etchant takes place at the anodes. The plating current is maintained at a minimum of 3000 amperes. The maximum current is 12,600 amperes at 6.3 volts. A minimum current of 3000 amperes prevents the copper cathodes from dissolving. At a high current density, low temperature and high chloride concentration, a fine grain, loosely adhering deposit of copper is formed and salvaged. Resale value of this metal will form a

## FREE

send today for the all-new money-saving

Olson CATALOG



#### NOW

the only
catalog
offering
a wide
selection of

THE BEST
OF THE
FAMOUS
BRANDS

#### SAVE ON EVERYTHING IN ELECTRONICS

YOUR BEST BUYING GUIDE ... COMPLETE SELECTION!

Here's everything for the hobbyist, kit builder, audiophile, Ham, CB'er, . . . everyone in electronics!

- Everything in audio & hi-fi
- Tape recorders & accessories
- Radios & phonos of all kinds
- New build-your-own kits
- Auto electronics & accessories
- Citizens Band 2-way radios
- · Police/fire monitors
- PA & intercom systems
- Shortwave & Ham radios
   Parts Barrain
- Test Gear
   Parts Bargains
   Electronic security systems
- TV-FM antennas &
- equipment
- Books, batteries, tools, transistors, tubes, more!
   Send for it now!

MANY FULL-COLOR PAGES!

#### OLSON EXCLUSIVES!

See special products and values sold only by Olson, including our all-new TELEDYNE stereo line for '73.

#### FREE!



#### OLSON ELECTRONICS

	nics Dept. TA ., Akron, Ohio 44327	Rush 1973 catalog to:
Name Address	<del>,</del>	Apt
	State	Zip
Name		Apt
Address		
City	State	Zip

CIRCLE NO. 27 ON PAGE 17 OR 103

#### THOUSANDS OF BARGAINS TOP VALUES IN ELECTRONIC

Transistors, Modules, C. B., Speaker, Stereo, Hi-Fi, Photo Cells and Thousands of Other Electronic Parts. Send for FREE Catalogue

ELECTRONIC DISTRIBUTORS INC.



Dept. TA-2, 4900 Elston Chicago, III, 60630 RUSH CATALOGUE

State . . . . . . . . Zip Code . . . . . .

CIRCLE NO. 12 ON PAGE 17 OR 103

#### CODE PRACTICE SET & TAPES



TG-34 KEYER: Code practice set used to reproduce signals previously recorded on inked paper tape. Variable speed motor, keying oscillator with speaker & wt.: 40 lbs. Prices—FOB, Lima: Used, serviceable: \$24.95 Checked: \$29.50

15 TAPES TO A COMPLETE PRACTICE SET:

=1 thru #4 cover different groups of wide space letters =5 wide space numbers and letters =6 5WPM Numbers & letters =7 7WPM Numbers & letters =8 10WPM Coded Groups of 5

#9 12WPM Coded/Gr. #10 12WPM Tact/Mess. #11 12WPM Tact/Mess. #12 15WPM Tact/Mess. #13 15WPM Tact/Mess. #14 20WPM Tact/Mess. #15 20WPM Tact/Mess. PRICE FOB, Lima: \$2.00 Each Tape • Dept. EE • FREE CATALOG!

FAIR RADIO SALES

1016 E. EUREKA . Box 1105 . LIMA, OHIO . 45802 CIRCLE NO. 6 ON PAGE 17 OR 103

"LISTEN IN" TO POLICE-FIRE RADIO CALLS IN YOUR CAR!

WORKS with ANY CAR—Portable or HOME
RADIO! Just PLUGS in—No wiring—3
minute hookup! Switch Instantly from
regular to ALL POLICER FIRE EMERGEN.
GOV'T 2 way Radio calls in YOUR AREA.
UAL-HI-LOW BANDS—36/50-150/175.
MHX. OVER a MILLION Radio Cars/stations.
USE Everywhere—Anytime—always works!
USE Everywhere—Anytime—always
SEND ONLY \$2.00 man \$7.90 plus COD page or send
\$9.99 for ppd. Del in USA. COMPLETE, ready to use with instructions. One Year service Warrapty—10 DAY MONEY BACK
THALL If reind) AMAZING OFFER good only by mail—
WESTERN SADIO Dept. BE-11, KEARNEY, MESR. 68847

CIRCLE NO. 16 ON PAGE 17 OR 103



CIRCLE NO. 4 ON PAGE 17 OR 103

WRITE NOW FOR McGEE' BIG SPEAKER CATALOG

1001 BARGAINS IN

SPEAKERS—PARTS—TUBES—HIGH FIDELITY COMPONENTS—RECORD CHANGERS— Tape Recorders—Kits—Everything in Electronics 1901 McGee Street, Kansas City, Missouri 64108

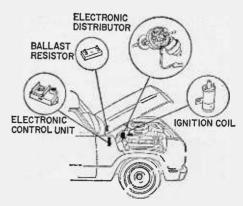
CIRCLE NO. 26 ON PAGE 17 OR 103

#### **NEWSCAN**

substantial part of the \$150,000 Western Electric expects to save this year. A price payoff for solving a difficult pollution problem.

#### IT HAD TO COME

Want lower maintenance costs, longer spark plug life, and a cleaner burning engine on your light-duty truck? Sure you do, for these are just a few advantages of a new electronic igni-



Dodge is offering a fully electronic ignition system in its light duty pickup trucks, compact wagons and vans, and two motor home engines.

tion system offered in light duty Dodge trucks. 1972 was the first time a complete electronic ignition system has been offered on any lightduty truck.

The new ignition device eliminates breaker points and condensers, a common cause for poor engine performance, pollution, and additional maintenance costs. The system is set and tuned at the factory, and, aside from a drop of oil about once a year, it is essentially mainte-

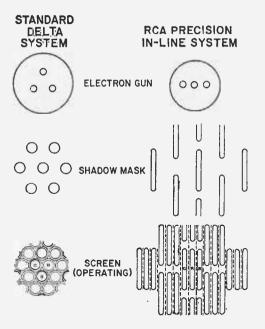


ELEMENTARY ELECTRONICS nance free. As a result of improved engine performance and cleaner combustion, spark plug life is greatly extended. Offered as optional equipment on both Dodge motor home engines and the V-8 powerplants available in the compact vans and wagons and pickup trucks, the electronic ignition system will be attractive in both commercial and private truck applications. Models for other light truck manufacturers are sure to have similar electronic ignition systems.


#### COLOR TV GETS IN LINE

A new color television picture tube and systems concept that is a radical departure from the RCA-developed tri-color-dot shadow mask tubes, introduced in 1954, has been announced by RCA Electronic Components.

The new color television picture tube utilizes a new precision unitized, in-line, triple-beam, gun structure and a line-focus type precision static toroidal (PST) deflection yoke that eliminates the need for dynamic convergence correction. In addition, the shadow-mask has slit-shaped apertures which are vertically oriented with small cross ties, or webs, to provide the strength required to form the mask into a basically spherical contour. The resulting phosphor array of the screen, as exposed through the mask, forms continuous vertical lines of phorphor, arranged in an alternating green, red, and blue line sequence. (Turn page)



The drawing illustrates the basic geometrical differences between the old and the new—the 1954 RCA Standard Delta System and the 1972
—RCA Precision In-Line System.



#### EXPERIMENTER

International EX Crystal and EX Kits



OX OSCILLATOR Crystal controlled transistor type. Lo Kit 3,000 to 19,999 KHz Hi Kit 20,000 to 60,000 KHz (Specify) \$2.95

MXX-1 TRANSISTOR RF MIXER A single tuned circuit intended for signal conversion in the 3 to 170 MHz range. Lo kit 3-20 MHz. Hi kit 20-170 MHz. \$3.50

SAX-1 TRANSISTOR RF AMP. Amplifier to drive MXX-1 mixer. Lo kit 3-20 MHz. Hi Kit 20-170 MHz. \$3.50

PAX-1 TRANSISTOR RF POWER AMP. A Single tuned output amplifier to follow the OX oscillator. 3,000 to 30,000 KHz \$3.75



CRYSTAL Available from 3,000 KHz to 60,000 KHz. Supplied only in HC 6/U holder. Calib. is ±.02% when operated in International OX circuit International OX circuit or its equivalent. (Specify frequency) \$3.95

BAX-1 BROADBAND AMP. May be used as a tuned or untuned amplifier in or untuned amplifier in RF and audio applications 20 Hz to 150 MHz. \$3.75



CRYSTAL MFG. CO., INC. 10 NO. LEE . OKLA. CITY. OKLA. 73102 Write for FREE Catalog

CIRCLE NO. 9 ON PAGE 17 OR 103

### Hear your police d firemen in action!

Listen on these channels, too...



WEATHER TRAFFIC UTILITY BUSINESS MARINE CIVIL DEFENSE

WITH ALL-NEW BEARCAT

#### The Only Monitor Receiver You'll Ever Need

Meets present and future needs in any locality. Scans 1 to 8 FM emergency and business channels you select, in any 1 or 2 bands—low, high, UHF. Stops for any transmission, then resumes search. Plug-in interchangeable RF module for each band. Built-in front speaker. Complete band coverage. Comes with one or speaker. two RF modules, mobile mount and cords for AC and DC. American built by Electra, originator of the scanning receiver. At better dealers.

\$139.95 WITH RF MODULE FOR ANY 1 BAND \$159.95 WITH RF MODULES FOR ANY 2 BANDS Plus plug-in crystals at \$5 each. Additional modules \$20 each.

COMPANY Div. of Masco Corp. CUMBERLAND, INDIANA 46229 CIRCLE NO. 30 ON PAGE 17 OR 103

#### NEWSCAN \*

This new precision in-line color tube and system concept is uniquely suited for portable color TV sets with sizes of 19-inch V (diagonal viewing) and smaller, employing 90-degree deflection. Converging magnetic pole pieces are not required in the color tube. And electro-



Susan Gailey eyes new simplified RCA color television picture tube system (left) that will make installation and setup adjustments of a color tube comparable to that of a black-and-white tube. The new RCA precision in-line color tube system eliminates many of the complex circuit components and adjustments shown on the conventional color tube on the right

magnetic pole piece exciters and associated convergence circuits are no longer required to converge the green, red, and blue beams on the luminescent screen.

The precision unitized, in-line, triple-beam, gun structure features bipotential lens focus, and is arranged in a horizontal coplanar line. The cathodes are electrically separated for cathode video drive which is more compatible with solid-state technology. The gun is about one-half the size of the current delta gun array, and is used in 29-mm rather than 36-mm neck diameter glass, resulting in improved convergence and register, and lower deflection power requirements.

The new system uses a potentially lower-cost PST deflection yoke. The vertical and horizontal deflection wires are precisely placed into winding grooves molded into plastic rings which are cemented to each end of the PST ferrite core. The new PST yoke has proven to give precise and uniform performance in deflecting and converging the three beams. A single static convergence and purity device assembly is included in the system.

The PST deflection yoke and convergence/ purity assembly can be mechanically bonded to the neck of the color tube to form an integral tube-component assembly. For the first time, the new assembly feature allows installation and setup of a color tube assembly comparable to that of a black-and-white tube. At last!

#### KEEPING PLACE WITH LIFE

There's no margin for error when new electronic devices, designed to keep living hearts in step, are being assembled. Employing electronic modules built to ultra-high, aerospace reliability standards, the advanced heart-beaters will be



With surgical care, an electronic module for a long-lived heart pacemaker is assembled. Aerospace reliability techniques are employed in the manufacture of the new devices to pace the beat of a human heart.

powered by nuclear energy to give them a life of ten years instead of two, as presently experienced with mercury batteries. Raytheon is building the units in an experimental program conducted by the Atomic Energy Commission to study the reliability of the new devices.

The program was instituted by the AEC after studies indicated that as many as half of (Continued on page 101)



NOVEMBER-DECEMBER, 1972

## FREE CATALOG NAME BRAND—

PRIME QUALITY
SEMICONDUCTORS

SEMICONDUCTOR

SUPERMART

- MOTOROLA
   RCA
- FAIRCHILD HEP ●
- NATIONAL SIGNETICS

Other Parts For Elementary Electronics Projects

#### CIRCUIT SPECIALISTS CO.

Box 3047 Scottsdale AZ 85257

CIRCLE NO. 18 ON PAGE 17 OR 103

#### PASS FCC EXAMS FOR FIRST & SECOND CLASS LICENSES

New 21 lesson, 450 page course. Includes over 600 multiple-choice, FCC-type questions. Easy-to-understand. No previous technical knowledge required. Starts with basic electricity. Covers both First and Second classes. Commercial Radio Operator Theory Course. Cat. #15-01.

Ameco Publishing Corp.

314E Hillside Avenue
Williston Park, N.Y. 11596
CIRCLE NO. 32 ON PAGE 17 OR 103

Complete Only \$595

DESIGN . . BUILD . . TEST . . YOUR OWN OP-AMP CIRCUITS

MULTI-PURPOSE KIT WITH IC'S, SEMICONDUCTORS, ETCHED REUSABLE BREADBOARDS, OTHER PARTS. BOOKLET OF TYPICAL SCHEMATICS AND CIRCUITS INCLUDED. \$10.00 PREPAID

PHOTOLUME CORP.

118 EAST 28th STREET

NEW YORK, N. Y. 10016

CIRCLE NO. 23 ON PAGE 17 OR 103





Hank Scott, our Workshop Editor, wants to share his project tips with you. Got a question or a problem with a project you're buildingask Hank! Please remember that Hank's column is limited to answering specific electronic project questions that you send to him. Sorry, he isn't offering a circuit design service. Write to:

Hank Scott, Workshop Editor ELEMENTARY ELECTRONICS 229 Park Avenue South New York NY 10003

#### Some People Must be Told Twice

Why are microwave ovens unsafe?

-F.D., Hewlett Harbor NY I have heard of one case where a man broke his leg when his microwave oven fell on his foot. Then there was the nut who placed his wife's head in the oven, but she was uninjured-he couldn't find the gas valve. Seriously, microwave ovens are safe. Interlocking switches prevent accidental exposure of humans to the heating effect of microwaves. Door seals on consumer ovens have been proven satisfactory-no harmful amounts of energy leaked out. I believe more people are injured by sticking their fingers inside hot toasters than microwave ovens falling on legs.

#### Socket Lock-it

What's a loctal tube?

-S.L., Harrison NJ Ask one of your neighbors, because your home town has produced more vacuum tubes than any other in the world. A loctal is very much like an octal base tube except the prongs are stiff wires protruding from a glass base, as opposed to hollow metal prongs fixed to a bakelite base. Loctals were designed for mobile and aircraft use-they snapped into the socket and required some wiggling and pulling to remove. Octals, under vibration conditions, would work out of their sockets if not clamped in place. Loctals were normally seven-volt filaments with electrical characteristics identical to their 6-volt counter-parts. For example, a 7N7 would be identical to a 6SN7 except for the base construction and filament requirements. (Also: 7A4, 6J5, 7A7, 6SK7; 7B5, 6K6GT; 7C5. 6V6; 7HG8. 6HG8; etc.) By the way, I don't think you can buy them any more.

#### Family Problems Ironed Out

My wife will not let me replace the line cord on her steam iron. She says that it requires special skills and parts, not to mention tools. Tell her she is wrong, please!

-N.M., Kingston NY Oh well, here I go breaking up a home. Honey, let your husband work on the iron. I've done it several times for my wife and neighbors. It's easy. In most cases all you need do is remove a plastic plate by unscrewing one or two screws, twisting off two nuts and removing the line cord. Now, take the old line cord to an appliance repair store and buy an exact replacement. Many hardware stores carry these line cords. It's important to get an exact replacement. The wire ends come finished in a round pressed washer for good mechanical and electrical connection. Also, you can be sure the cord can take the heat and pull line cords of this type handle during normal usage. Install in reverse order of disassembly. Now with the money you saved buy the Mrs. a box of candy.

#### Swich

How fast does electricity travel? My friends tell me it's as fast as light.

-M.C., Garry IN In free space, electricity travels at the speed of light if it were in the form of an electrostatic or electromagnetic field. But, I'm sure you are talking about electricity in wires. I do not know the exact figures nor do I know where to find them. However, if you'll trust my memory, I'll give you some ball park figures and I ask you not to quote me. DC passes through copper wire at a speed of about 50,000 to 100,000 miles per second. RF signals travel not in a wire but near the surface, thus their speeds are about 95% of the speed of light-186,000 miles per second. Radio signals travel through the air at about the speed of light because the air offers very little "resistance." Does anyone know exact values and can quote a source book?

#### You Gotta Hear Something

I bought a dual-band monitor receiver (30-50 MHz, 150-174 MHz) but can hear only a few stations. I thought there were lots of channels. Why can't I hear them?

-J.R., New York NY There are 637 channels in the 25-50 MHz band, 547 in the 150-174 MHz band, and 450-470 MHz band, allocated to the mobile radio services. In the New York City area, there are more than 10,000 base (fixed location) stations and 70,000 mobile units. But, they don't transmit continuously, only long enough

(Continued on page 104)

## So Watt?

How big you succeed in electronics today-bigger pay...better job... personal enjoyment-depends on how far you take the basics!

\*Your reading this page now gives you the head start you need. And we'll match it with a Special Introductory Offer to keep you ahead

It always has been a matter of knowing the basics. Of the thousands of opportunities that are open to you in the electronics field today, you can be sure that all depend on your understanding of hasic electronics theory. New electronic advances are triggered by yesterday's basics... just as tomorrow's amazing breakthroughs will spring from today's fundamentals.

Your taking advantage of the offer shown in the coupon below puts you in a better position to get the rewards electronics gives you today—and will offer you in the years ahead!

#### For Beginner or Expert—Elementary Electronics is valuable!

It shows a novice where to begin-an expert where to improve. Each issue features a Busic Course in an important area of electronics. Written by experts in an easy-to-follow style. with clear illustrations and diagrams, you get a practical understanding of special circuits ... semiconductors . . . power supplies . . . transformers ... transistors ... pulse circuitry, much more. You'll see general rules of electronics, develop trouble-shooting techniques, know how to calculate changing effects.

You may be earning an income now in electronics and hope to increase it soon. Or you may be an electronics hobbyist looking for new ideas to use at home and for recreation. Either way, for pleasure or profit, you shouldn't be without Elementary Electronics.

HI-FI · CB Radio · Shortwave · New Products · Projects in every issue! You'll find a lot more in Elementary Electronics-a fantastic variety of new and exciting electronic information. More on today's CB activities and Shortwave Listening . . . expanded coverage on Product Testing from batteries and cells to stereo . . . new Build-It Projects for home and shop ... portable music centers, weekend experiments, new products, bonus construction projects, electronic gadgets for fun and profit.

Try it. Try Elementary Electronics under the no-risk subscription offer shown in the coupon. Just fill in and mail the coupon to Elementary Electronics, 229 Park Avenue South, New York, N.Y. 10003. Send your subscription in TODAY.





YOURS FREE! This latest issue of ELEC-TRONICS HOBBY-IST (\$1.25 retail) is packed with easy-to-do projects for you, your home, your recreation. It's yours absolutely FREE if you enclose payment for your introductory subscription now.

#### SPECIAL INTRODUCTORY OFFER

- 1 Year (6 issues) for \$3.33 Enter my trial subscription for 1 year.
- I prefer 2 years for \$6.66.

#### PAY CASH-GET VALUABLE BOOK FREE!

My payment is enclosed. Include the latest issue of ELECTRONICS HOBBYIST (\$1.25 retail) with my subscription.

Name. (please print) City\_ State MAIL COUPON TODAY TO:

**ELEMENTARY ELECTRONICS** 229 Park Avenue South New York, N.Y. 10003

B664

# DX central reporting A world of SWL info!

#### By Don Jensen

☐ In the DX Central logbook there's a strange entry under the date of June 3, 1972. There's nothing particularly rare about the station heard. It was WWV, the easily heard standard time and frequency station on 10,000 kHz. What is unique is the time of the logging—23 hours, 59 minutes and 60 seconds GMT!

The world's longest day, that's what they called the 30th of June. Because in timekeeping, the regularity of the earth's rotation comes out second best as compared to the accuracy of the modern atomic clock. And so, the world's official clockwatchers decided to correct the error by adding an extra second to that day.

On WWV's transmission, that additional second was marked by an extra "non-tock" silent moment just before the start of the new

day, July 1, Greenwich Mean Time.

Of course this DX Central reception was not a rare station. But it was a novelty, a curiosity, a bit of DX trivia that can add an extra "kick" to an already fascinating hobby.

Sometimes the SWL stumbles on these strange little listening experiences by pure chance. More often it happens when the listener notes a bit of news in the papers or on  $\bar{T}V$  that suggests unique DXing opportunities.

Suppose you read that there's to be an eclipse. As a medium wave DXer you know that due to certain propagation phenomena, BCB stations "get out" further at night. And, during a solar eclipse, when the moon's shadow traces a path across the earth, for a brief time and in a relatively small area, twilight or even full darkness occurs during what normally are daylight hours. The result is that DXers living in the path of the eclipse may find unique nighttime listening conditions at some mighty unusual times of the day!

A rare occurrence! Certainly, but a few years back some east coast listeners did manage to log some distant medium wave stations during a solar eclipse. The same opportunity may never repeat itself for these DXers, but they were alert and informed and had their one shot at some unusual DXing.

Human events sometimes result in unique

listening experiences. TV and press reports tipped DXers off to the fact that Mainland China launched its first space satellite a few years ago. Major newspapers carried information on the times and paths of the satellite—called CHICOM I—across the U.S. Some stories even reported the frequency used. As a result, wide-awake DXers, who'd done their homework, managed to hear these transmissions from space—weird telemetry signals and fragments of the revolutionary melody, "The East is Red."

Political termoil can also offer unique listening experiences. At DX Central we once had the opportunity to hear the minute-by-minute development of a revolution-in-progress as broadcast from a South American nation. The final hours of the breakaway nation of Biafra and the clandestine drama of broadcasting during the Soviet invasion of Czechoslovakia were also heard.

Keeping tabs on what's happening out there in the world beyond your DX shack is essential, if you want to catch these rare—sometimes once-in-a-lifetime—events in broadcasting. And if you dig the off-beat, this

sort of "NOW" DXing is for you!

Tip Topper. A good bet for most DXers is Radio Norway. Still it probably isn't among the first 15 or 20 countries a beginning SWL logs. It's not because Norway's transmitters are not powerful. Most of them are 100 or 120 kilowatts. And it is not because of limited broadcasting hours. Radio Norway broadcasts eleven 90-minute programs every day.

If Radio Norway isn't in your log book now, it's probably because you've been looking for English language programming, but not at the right time. English programs are all concentrated in one 24-hour period each week, over-

lapping Sunday and Monday.

East coast listeners should try Sundays from 1400 to 1430 and 1600 to 1630 GMT on 17,825 kHz, and 2000 to 2030 GMT on 15,175 kHz. On Mondays, additional English programming can be found on 11,850 kHz from 0000 to 0030 and 0200 to 0230 GMT, and on 9,610 kHz from 0400 to 0430 GMT.

Mid-continent listeners will find English programs beamed their way Mondays from 0400 to

0430 GMT on 11,850 kHz.

Sundays, west coast SWLs may tune from 1600 to 1630 GMT on 15,175 kHz. On Mondays, try 0400 to 0430 GMT on 11,735 kHz, and at 0600 to 0630 GMT on both 11,735 and 11,850 kHz.

The transmissions include a weekly broadcast, "Norway this Week," a shortwave picture of the country's cultural, political and economic life.

Radio Norway is a friendly station that quickly verifies correct reception reports with an attractive QSL card. Your letters can be addressed simply to Radio Norway, Oslo, Norway.

(Continued on page 98)



## LITERATURE LIBRARY

71. Kit builder? Like weird products? EICO's 1972 catalog takes care of both breeds of buyers at prices you will like.

72. Want some groovey PC boards plus parts for communication projects? Then get a hold of International Crystal's complete catalog.

73. See brochures on Regency's 1973 lineup of CB transceivers & VHF/UHF receivers (public service) business bands—police, fire, etc.)

74. A pamphlet from Electra details the 6 models of the Bearcat III, a scanning monitor receiver.

75. Dynascan's new B&K catalog features test equipment for industrial labs, schools, and TV servicing.

76. Before you build from scratch, check the Fair Radio Sales latest catalog for surplus gear.

77. Hallicrafter's literature features new American-made FPM-300, 250 watts P.E.P., SSB/CW 5 band amateur transceiver

78. Want a deluxe CB base station? Then get the specs on Tram's super CB rigs.

79. Learn how you can do all kinds of jobs with Xcelite's new 19-pc. midget reversible ratchet offset screwdriver set & 5-pc. pocket kit.

80. Bomar claims to have C/B crystal for every transceiver . . . for every channel. The catalog gives list of crystal to set interchangeability.

81. Pep-up your CB rig's performance with Turner's New M+3 mobile microphone.

82. A fully illustrated brochure from Midland gives readers a look at their new, complete line of radio monitoring receivers and CB transceivers.

83. For everything in electronics—get the 1973 catalog from EDI (Electronic Distributors, Inc.). 152 pages of leading brands at bargain prices.

84. Get all the facts on Progressive Edu-Kits Home Radio Course. Build 20 radios and electronic circuits; parts, tools, and instructions included.

85. Olson's catalog is a multi-colored newspaper that's packed with more bargains than a phone book has names

86. Trigger Electronics has a complete catalog of equipment for those in electronics. Included are kits, parts, ham gear, CB, hi fi and recording equipment.

87. Get the free, new twenty-four page HUSTLER CB and Monitor antenna catalog featuring improved antennas and accessories for base station and mobile operation.

88. Teaberry Electronics has information on CB radios—Twin "T," Big "T." Mini "T" II, and Five by Five; also information on Scan "T" Monitor radio receiver.

89. Keep up-to-date on latest electronics bargains with Burstein-Applebee's 1973 catalog and supplements.

90. Two leaflets by R. L. Drake Co. are available. One is on their SPR-4 communications receiver; the other on the SW-4A international short wave broadcast receiver.

91. Edmund Scientific's new catalog contains over 4000 products that embrace many sciences and fields.

92. Cornell Electronics' "Imperial Thrift Tag Sale" Catalog features TV and radio tubes. You can also find almost anything in electronics.

93. Radio Shack's 50 Anniv. cat. has 180 pages, colorfully illustrated, of complete range of hi fi, CB, SWL, ham equip. and parts (kits or wired) for electronics enthusiasts.

94. It's just off the press—Lafayette's all-new 1972 illustrated catalog packed with CB gear, hi-fi components, test equipment, tools, ham rigs, and more.

95. Mosley Electronics, Inc. is introducing 78 CB Mobile Antenna Systems. They are described and illustrated in a 9-page, 2-color brochure.

96. RCA Experimenter's Kits for hobbyists, hams, technicians and students are the answer for successful and enjoyable projects.

97. You can become an electrical engineer only if you take the first step. Let ICS send you their free illustrated catalog describing 17 special programs.

98. Avanti antennas (mobile and base for CB and VHF/UHF) are fully described and illustrated in new catalog.

99. A new free catalog is available from McGee Radio. It contains electronic product bargains.

100. Semiconductor Supermart is a new 1973 catalog listing project builders' parts, popular CB gear, and test equipment. It features semiconductors.—all from Circuit Specialists.

101. Heath's new 1973 full-color catalog is a shopper's dream—chockful of gadgets and goodies everyone would want to own.

102. E. F. Johnson's 1973 line of CB tranceivers and CB accessory equipment is featured in a new alline brochure. Send for your free copy today.

103. If you want courses in assembling your own TV kits, National Schools has 10 from which to choose. There is a plan for Gls.

104. Free 1973 Catalog describes 100s of Howard W. Sams books for the hobbyist and technician. Includes books on projects, basic electronics and many related subjects.

ELECTRONICS HOBBYIST	71	72	73	74	75	76	77	78	79	80
Box 886 Ansonia Station	81	82	83	84	85	86	87	88	89	90
New York, N.Y. 10023	91	92	93	94	95	96	97	<b>9</b> 8	99	100
Please arrange to have this literature whose numbers I have circled at right sent to me as	101	102	103	104						
circled at right sent to me as soon as possible. I am enclosing 25¢ to cover handling. (No stamps, please).	Indicate total number of booklets requested Sorry, only 15 circled items maximum.									
	NAME									
	ADDRESS									
N/D72	CITY									
	STA	ΓΕ						ZIP		
			No	t Valid	After	March	31, 19	73		

## Tis the Season...





by Jack Schmidt



Effective Immediately—said sleigh must be equipped with a transponder providing altitude data in addition to suitable direction finding gear pursuant to Section 341.2B, and...



·"... and bring a doll house, and a wagon for my sister, and . . ."





"Gee, Dad, Mom only wants to use the TV rotor 'till after Christmas."

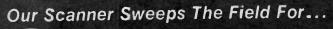


"Miss Glockenspiel, our organist, informs me that, as a result of a stuck . KA11DY relay, Hymn No. 44 will truly be 'Silent Night'!"



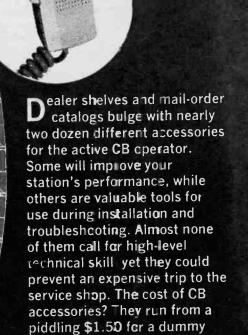
"... and now we'll run 'Jingle Bells' through the Dolby on chrome tape."





## CBAccessories

by Len Buckwalter



load to \$159.95 for a complete base station control center. Let's take a look now at what manufacturers are offering...

## B CB ACCESSORIES

• Field Strength Meter

This inexpensive gem tells plenty about any CB system. It acts like a miniature receiver that picks up your transmitter signal and reads its strength, much as an S-meter does. Since the instrument picks up the signal after it leaves the antenna, it takes into account every link in the chain-transmitter, coaxial cable and antenna. Place a field strength meter near a newly-installed antenna; vou can make transmitter tuning adjustments for maximum output by viewing the meter for an increase. Once you see a peak, use it as your reference for future troubleshooting. Some field strength meters, such as the Heath PM-2 Relative Power Meter, have a magnetic base, so you can place them on a dashboard. You'll have a continuous and positive monitor of output power each time you press the mike button. Another handy model is the Midland 23-125 which has a 9-inch telescoping whip antenna and earphone. That earphone enables you to hear and check the quality of your modulation while transmitting. These meters, incidentally, need no batteries because they're driven directly from on-the-air signals captured by the antenna.

SWR Indicator

This is another excellent accessory that should be owned by any CBer who wants a better electronic view of his rig. SWR, which means standing wave ratio, is a measure of how much power is sent to the antenna, compared to the amount that bounces back from the antenna because of impedance mismatch. Since reflected power acts to cancel and reduce forward power (that's the part actually transmitted), you want lowest SWR. If you can cut it to less than 2:1, you have acceptable performance and good efficiency. An SWR meter inserted in the coaxial cable tells the figure. When the meter indicates too high, your transmitter is poorly tuned, the coaxial cable isn't 50 ohms or something's amiss with the antenna or its installation. In a base station. high SWR could mean the antenna is too close to a mass of metal (maybe a rain pipe running down the house). Broken antenna elements or shorted cable can do the same.

SWR meters are available as senarate instruments, like Antenna Specialists' VSWR Bridge (Model M-254, \$29.95) or the Gold Line VSWR Mini-Bridge. They have coaxial connectors which permit insertion into an antenna line where they monitor output full-time, if you wish, without robbing more than a snippet of power. SWR instruments, incidentally, are fine companions to the field-strength meter. When you tune a rig and watch an SWR meter for the lowest possible reflected power, there's a chance you may be reducing the forward power, too. (That's like drilling holes in the hull of a boat to let out the bilge!) But if you make SWR adjustments while simultaneously viewing a field strength meter, you can't be misled. When SWR drops, field strength should increase.

#### MANUFACTURERS OF CITIZEN BAND ACCESSORIES

.

Antenna Specialists Co., 12435 Euclid Ave., Cleveland OH 44106
Avanti R & D, Inc., 33-35 W. Fullerton, Addison IL 60101
Barker & Williamson, Inc., Bristol PA 19007
Cush Craft, 621 Hayward St., Manchester NH 03103
R.L. Drake Company, 540 Richard St., Miamisburg OH 45342
GC Electronics, 400 South Wyman St., Rockford IL 61101
Gold Line Connector, Inc., Muller Ave., Norwalk CT 06852
Hallet Mfg. Co., 136 N. Ash St., Inglewood CA 90301
Heath Co., Benton Harbor MI 49022
Hy-Gain Electronics Corp., 8451 NE Highway 6, Lincoln NE 68501
E.F. Johnson Co., Waseca MN 56093
Lafayette Radio Electronics, 111 Jericho Turnpike, Syosset NY 11791
Midland Communications Co., 1909 Vernon St., North Kansas City MO 64116
Radio Shack Corp., 2615 W. 7 St., Fort Worth TX 67105
Turner Microphone Co., 909 17th St. N.E., Cedar Rapids IA 52402

Lafavette CB Multitester. \$39.95 Circle No. 50 on Reader Service Page.



Gold Line Mini VSWR bridge, \$13.95 Circle No. 51 on Reader Service Page





Realistic CB tester, \$21.95 Circle No. 52 on Reader Service Page



Hy-Gain Power/Modulation/SWR Meter \$39.95 Circle No. 53 on Reader Service Page

Heath Field Strength Meter. \$12.95 kit Circle No. 1 on Reader Service Page

#### Watts Up Front Count

The instruments described above are invaluable, but they have one limitation. They read relative, not actual output power. If you wish to read the actual number of watts emanating from your rig, look into an inline watt-meter. Your system may be tuned for highest power and lowest SWR, but a weak tube or transistor could be cutting the maximum power the rig had when it was new. The wattmeter answers this one. It has direct-reading scales calibrated in, say, 0-10 watts and 0-100 watts. Some examples are Midland's Model 25-526 and Antenna Specialists M-252 (\$27.95). Each has a selector switch for changing the power scale, and the instrument may be left in the coaxial line.

#### Combos

The engineers needed no imagination to realize that, like Romeo and Juliet, cer-

tain things go well together. That's why they often combine several testers in one case. Besides convenience and compactness, it shaves the cost because watts, SWR or relative power can be indicated on one meter (which is usually the most costly component). For example, Hy-Gain's Model 421 reads three power levels, 0-10 watts, 0-100 watts and 0-500 watts, and also indicates percentage modulation and SWR. Cost of the 5-scale instrument is \$39.95. Another example is a "Three-Way CB Tester" recently introduced by Radio Shack. The three functions are SWR, power in watts and percentage modulation. As in most units there is no need for batteries or AC power since the circuit is energized by a tiny sampling of CB signal. This one sells for \$21.95.

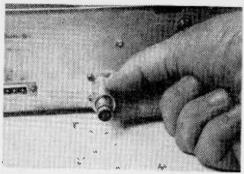
The combo concept is carried further in a breed of instrument that's nearly

## CB ACCESSORIES

portable service shop. A good example is the new Lafavette CB Transceiver Multitester: it measures about a dozen different items. In addition to all the measurements already discussed, it reveals the condition of a crystal, DC volts to 15, and DC amps to 1. These latter two measurements are handy to know if you suspect trouble in the primary power source (the car ignition, for example). The CB instruction manual should tell the correct input voltage and the amount of current consumed during transmit and receive. An instrument of this type also acts as a signal generator for checking a receiver. It produces an RF signal on a - CB channel or modulates that signal with audio. The instrument's versatility makes it an excellent aid for almost any level of CB troubleshooting.

Dummy Load

As one of the lowest-priced accessories, this gadget was called a "phantom" load back in Teddy Roosevelt's day. In some manuals and instruction sheets today we're told to construct a dummy load from a No.



Help keep 27 MHz clean. Do your CB testing with a dummy load. Dissolves RF power as heat in a resistance—keeps CBers cool.

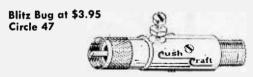
47 pilot lamp and tune the rig for maximum brightness. The problem is that the filament within the lamp is something of a radiofrequency coil and, worse yet, changes resistance at different degrees of heating. The lamp, therefore, is not a true load for CB, which should be 50 ohms (sometimes indicated as 52 ohms to agree with coaxial cable ratings, but you can ignore the small difference.) Several manufacturers offer an accurate dummy load in the \$1.50 to \$3



class. Two advantages over the lamp are a non-inductive load whose value won't change with power, and adequate shielding to prevent any escaping signal from causing undue interference on the air. Thus you can make adjustments to your rig without radiating an illegal signal. Another reason to own a dummy load is that it checks your other test instruments. Almost all CB test gadgets are designed to operate into or out of a 50-ohm impedance. If your various measurements somehow appear out of whack, you can always install the dummy load (in place of the antenna, for example) and be assured of an accurate 50 ohms.

Lightning, Switching, Matching

Here are three small items fitted with coaxial connectors for easy attachment into the antenna line. Lightning arresters protect against lightning strikes (but on a direct hit, prayer works better). It has an internal discharge gap which helps shunt static charges to ground before there's damage to equipment. To do the job, though, you must provide a good electrical ground and connect it to the terminal supplied on the arrestor. Cush Craft's "Blitz Bug" is a good example of an arrestor now on the market.



Coaxial antenna switches form another helpful group of antenna accessories. There's quite a variety, depending on the functions you want. Simplest is the twoposition model which connects your transceiver to one of two antennas at a flick of a switch. This is handy when you have both a beam and a conventional non-directional antenna. The switch may also work in reverse; it can connect one of two transceivers to one antenna line. Cost of these switches runs from about \$5 for the twoposition type, up through six-position models for about \$10. Price varies with number of positions, styling and wattage rating (though the standard CB rig may not run more than 4 watts RF output).

Antenna matching is also a matter for accessories. Manufacturers design transceivers for an output of 50 ohms, coaxial cable for 50 chms and antennas for 50 ohms. Connect all together and, voilal There is a perfect impedance match for



Six to one. Select any one of six antennas with the flip of a switch. By Radio Shack. Circle No. 48 on the Reader Service Page.

maximum efficiency. Well, not completely. Sometimes a line presents an odd impedance because it's upset by an antenna which may not be operating at 50 ohms. A good example is mounting a 50-ohm antenna on a vehicle, where interaction with the car body may cause impedance to drop to 30 ohms or so. Although the mismatch is not serious in most cases, an antenna matcher inserted in the line is available to anyone who wants to tweak the last particle of power from his transmitter. To use one of the many matchers on the market, you'll need an SWR meter to adjust the matcher knobs for lowest SWR. An example of what's available is the E.F. Johnson "Matchbox" for \$15.95. It has two controls marked tune and load to correct for an SWR mismatch of up to 5:1. Through careful adjustment, you should be able to reduce this to 1:1.1, an almost perfect match.

#### Mikes

All accessories so far had something to do with a rig's output signal. Here are a couple of items that hook to the other end of the rig-the input-and help the signal at an earlier stage. A microphone is standard equipment on a CB rig, but you can obtain special units that add extra zing through transistors. They help fill out the carrier by keeping the modulation percentage as close to 100 percent as possible, but without annoying splatter. High average moduation improves your readability when conditions are poor or distances are excessive. Some amplified mikes automatically keep modulation high, even when you change talking distance from the mike. One example of the deluxe variety is the Turner Model Plus Three. It has both a preamp for boosting the audio signal and a compressor circuit to keep audio at a relatively constant level under varying conditions. You shouldn't have too much trouble wiring the mike since it comes with instructions for more than 100 different transceivers.

(Continued on page 40)

## Discover the ease and excitement of learning **Electronics** with programmed equipment NRI Sends you When you train at home with NRI, you train with your hands as well as your head. You learn the WHY of Electronics Communication

learn the WHY of Electronics, Communica-

tions, TV-Radio the NRI pioneering "3-Dimensional" way. NRI training is the result of more than half a century of simplifying, organizing, dramatizing subject matter, and providing personal services unique for a home study school. You get the kind of technical

training that gives you priceless confidence as you gain experience equal to many, many months of training on the job.

NRI-The Leader in Electronics Training for more than Fifty Years



Earn \$5 to \$7 an hour spare or full time in

### TV-RADIO SERVICING

Color television sales are soaring. And so is the demand for trained repairmen. If you can service TV sets, portable radios, tape recorders, hi-fi sets, phonographs and auto radios, you'll always be in demand. It's one of your best routes to spare. time earnings, a good paying job or a business of your own. NRI trains you quickly and expertly, showing you how to get started in servicing soon after you enroll, earning as you learn. NRI trains you in today's method of installing and repairing all electronic equipment for the home -including solid state Color TV. You even build, experiment with and keep to enjoy your own solid-state radio plus your choice of black-andwhite or the new 25" solid state Color TV receiver NRI developed from the chassis up for training. Like thousands of others, you can soon be earning good money in your spare time . . . the easy NRI way.

There's money and success awaiting you in

## BROADCASTING - COMMUNICATIONS

The experience you gain from intensely practical NRI training in Complete Communications equals as much as two years of training on the job. With NRI, you can train for a choice of careers ranging from mobile, marine and aviation radio to TV broadcasting and space communications. You learn how to install, maintain and operate today's remarkable transmitting and receiving equipment by actually doing it. You build and experiment with test equipment, like a VTVM you keep. You build and operate amplifier circuits, transmission line and antenna systems, even build and use a phone-cw transmitter suitable for transmission on the 80-meter amateur band. Whichever of five NRI Communications courses you choose, you prepare for your FCC License exams, and you must pass your FCC exams or NRI refunds your tuition in full.

Move ahead in America's fast growing industry as

#### ELECTRONICS TECHNICIAN

Electronics touches everyone's lives. This vast field of opportunity is open to you with NRI training. Industrial/ Military Electronics training-like all NRI courses-prepares you quickly, thoroughly the practical "hands on" way. You build with, and learn to understand the functions of, today's miracle solid-state components like printed circuits, diodes and transistors. You build and experiment with Electronic circuitry used in automation, data processing, ultrasonics, telemetry. Bite-size texts make studying easier. Whatever your interest in Electronics, NRI training can fill your needs. Prove to yourself what nearly a million NRI students could tell you . . . that you get more for your money from NRI. Check the postage-free card and mail it today for your FREE NRI Color Catalog. NO SALESMAN WILL CALL, NRI Training, 3939 Wisconsin Ave., Washington, D.C. 20016.

#### YOU GET MORE FOR YOUR MONEY FROM NRI



NOVEMBER-DECEMBER, 1972

## NRI Kits and Equipment


Dollar for dollar, you get more value from NRI training kits, because they are designed as educational tools. In the TV-Radio Servicing Course, for instance, the end product is a superb 25" color TV your whole family will enjoy. The set is designed so that, while building it, you can introduce and correct defects . . . for trouble-shooting and hands-on experience in circuitry and servicing. The kits include, at no additional cost, a wide-band service type oscilloscope and color crosshatch generator, and other valuable equipment that will let you start earning money in your spare time making repairs... even before the course is completed.

## CB ACCESSORIES (Continued from page 35)

A recent electronic addition to this category is the Hy-Gain Hy-Level Modulator. It's in an external cabinet and processes audio through both compression and clipping. It also provides his and her mike inputs so two can talk at once. Cost is \$59.95.

#### Ma Bell, Too

Until several years ago, there was a taboo against installing a phone patch on home equipment. But thousands of hams did it anyway and Ma Bell tolerated it with a knowing wink; the patches were used by hams to help overseas servicemen talk to their homes without ringing up many dollars per minute. Recently the rules were relaxed and now several phone patch models are offered to the CBer. A patch works this way. An incoming voice through the CB rig is injected into the telephone line. It means you can "patch" the CB-carried voice to any phone in the world. The direction is reversible; a voice arriving on your phone line can be jacked into your CB rig and transmitted over the air. This makes you an intermediate, or relay, station. One advantage is that the two parties can speak directly to each other without you verbally repeating the message. You can buy a phone patch in kit form from Heath, or purchase a Lafayette model for \$15.95. One high-priced model we encountered is the B&W Model 3002W offered for \$99.95. The extra cost is due to a built-in amplifier/limiter to boost weak signals and keep modulation at a high level.



A TV high pass filter attenuates RF signals below about 52 MHz. Costs under \$6. Drake. Circle No. 49 on the Reader Service Page.

Phone patches are wired to the speaker and mike leads of the CB set and also connect to the telephone terminal block in the room.


A phone patch is also found in Hy-Gain's Base Station Control. This deluxe unit houses an imposing array of instrumentation for measuring SWR, modulation percentage and power, plus antenna switching and an on-the-air indicator. There's a built-in speaker, a speech processor, a receiver preamplifier, and a big switch that turns everything off in a single flick.

#### Noise Killers

The greatest threat to CB mobile operations is interference caused by a car's ignition system. So manufacture's offer a number of attachments to filter, bypass or stifle the noise before it reaches the receiver. If your car isn't already equipped with radio resistance cable to the spark plugs, there are add-on suppressors which attach to each plug and the distributor. They cost approximately 50 cents each. For bad cases, use a complete kit (like the Hallett Hash Husher) for about \$13 which contains suppressors and shielded wire. Some kits contain several coaxial capacitors that are especially effective for bypassing ignition hash to ground. These capacitors fasten to alternator or generator, the voltage regulator and ignition coil, according to directions enclosed with these products. They can really reduce ignition noise.

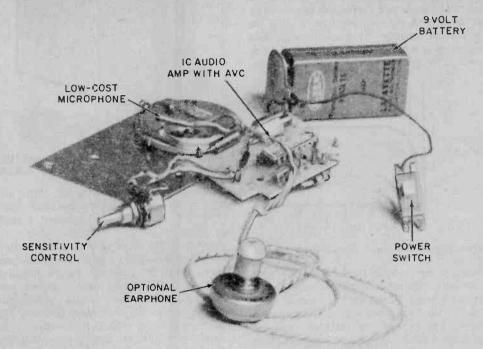
#### • Fractured Screens

According to law, a CB setmaker builds his rig to reduce false radiation (mainly the second harmonic at two times the CB sig(Continued on page 100)



Help increase useful range by reducing the ignition and other electrical noise with a noise suppression kit. From GC Electronics. Circle No. 44 on the Reader Service Page.

# BUILD YOUR OWN... AMPLIFIED MICROPHONE WITH AUTOMATIC VOLUME CONTROL



### Build special hearing aid, or amplified mobile or base station CB mike for extra talk power

By W. H. Sandford Jr.

Ever wonder why television commercials seem to be so much louder than the average program they accompany, or why some very low-level CB signals are more readable than others? In both cases, you can bet that the audio is passed through some kind of volume compressor or peak limiter before being applied to the modulator. In plain terms, it is an example of what more talk power can do!

Here is a volume-controlled microphonepreamp that does much of what the professional limiting circuits do-but at a much lower cost, and it's one you can build yourself. Any sound loud enough to overmodulate a transmitter automatically reduces the output of the mike to prevent overmodulation, while softer sounds benefit from the normally high mike gain and modulate the transmitter with a much higher percentage than they normally would. Hence, you get a higher average level of modulation and more talk power.

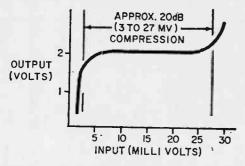
But this is really a universal circuit; instead of using it to modulate a transmitter, replace the level control with a high impedance earphone, and presto—a hearing aid with AVC.

(Turn leaf)

# AMPLIFIED MICROPHONE

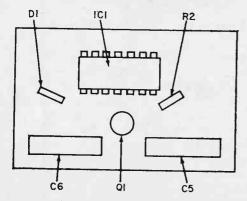
If this circuit is used in a homemade hearing aid as shown in the photographs, the sensitivity (volume) control can be turned way up to catch distant or soft sounds, but loud or very close sounds will be lowered to prevent eardrum overload.

How it Works. Sound waves picked up by the crystal microphone are converted to electrical signals and applied to the input of the integrated circuit amplifier. Called an operational amplifier by manufacturers and engineers, it amplifies signals to a sufficient power level to drive the dynamic earphone.




Curve illustrates ideal compression action.

It can put out a sound level of such strength to be uncomfortably loud for a person with normal hearing. When used as a microphone preamp, up to 2-volts are available at the output. The gain of the amplifier (and the resulting output level) is controlled by the amount of signal fed back, by R5, from the output to the inverting input of the amplifier. The more signal fed back, the lower



Location of components on top of perf board. IC1 comes in three different packages. Mark pin numbers of package you use on diagram.

the amplifier gain. Assume a case where the volume control is adjusted for maximum gain (R3 set for zero resistance). In the absence of sound waves falling on the microphone, Q1 acts as a low resistance compared to the resistance of R2, and the gain of the amplifier is approximately equal to the



Now in actual use, the author built this compact hearing aid for under 20 dollars.

ratio of R2 + R5 divided by R2, about 667 times. A 3-millivolt input signal will result in a 2-volt output signal. Converted to decibels (dB), this is a gain of about 57dB.

Lowers Gain. When sound waves fall on the microphone and an output signal is generated, diode D1 conducts on the negative going portions of the output signal and charges C4. This negative bias on the gate of Q1 causes the resistance between the source and drain of Q1 to increase. The greater the voltage developed across C4, the greater the increase in resistance Q1 adds in series with R2. This reduces the overall gain to about 75, which means a 27-millivolt input is required for a 2-volt output. Converting again to dB gives us a gain of about 37dB.

Thus if the FET receives a voltage on the gate great enough to cause its drain-to-source resistance to increase to about 12,000 ohms, the amplifier gain is seen to be reduced by 20 dB. Tests with an audio oscillator replacing the microphone and an oscilloscope observing the output waveforms have shown that after the output signal reaches a peak amplitude, the input signal can be increased another 20 dB without changing the output level. Further increases in input signal level result in distortion of the output waveform and this condition must be taken care of by reducing the amplifier gain with the introduction of resistance into the circuit at

R3 (the sensitivity control). R3 is of such a value to permit 30dB of volume control action.

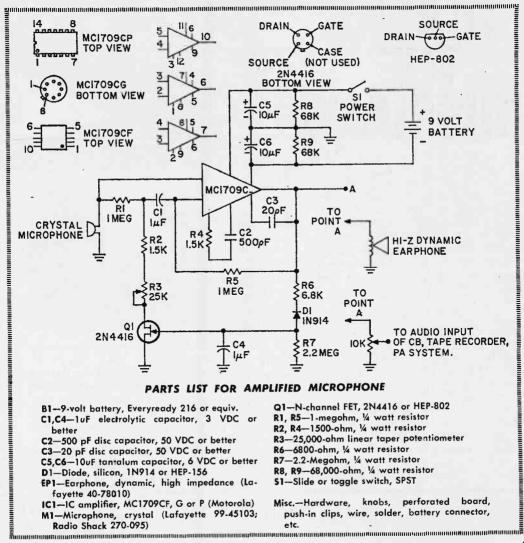
Bounces Back. The AVC (automatic volume control), or gain reduction, has a fast attack since the diode charges C4 rapidly. The gain recovery takes several seconds after the sound level is reduced due to the discharge of C4 through R7. This is standard practice in compressor circuits.

The standby power drawn by the amplifier from the battery is very low. The required positive and negative voltages needed to operate the integrated circuit are obtained by the low current divider R8 and R9. These resistors are bypassed for signals by the two capacitors C5 and C6.

A desirable feature of the circuit is the

bootstrapping of the positive amplifier input by returning R1 to the junction of R2 and C1 instead of to ground. This increases the apparent input impedance of the input and reduces loading on the microphone.

The hearing aid is constructed in a 31/4-in. x 21/8-in, x 11/8-in, bakelite case with an aluminum panel. All the parts except the battery and switch are mounted on a small piece of perf board which is then fastened to the panel. A hole is cut in the panel for the microphone, and the switch and sensitivity control are mounted through one end of the case. No provision was made to secure the battery since, in my case, the parts placement permitted wedging the battery into the case in such a way that the rest of the components kept it from moving about.




# THE LITTLE RED SCHOOL HOUSE THAT


# TRACKS THE RUSSIANS

☐ The front pages of the world press a-wait the teleprinter's dramatic message of a new Soviet space mission. The source of this news? It's from the boys at Kettering Grammar School in Northhamptonshire, England! That's right, it's not from TASS or from NASA, but a group of adept young 13-year olds—known as COSPAR 2289.

Unlike the larger space tracking stations, this school-based operation has used rudimentary equipment and yet, these boys have scooped the world on tracking information. In April, 1970 they received the West's first signals from the Chinese satellite. Not a bad record, and the list of their accomplishments goes beyond that one event.

It all started around 1960 with the introduction of an inexpensive shortwave receiver—a \$60 model from government surplus. But the boys in Kettering's advanced Physics course managed to adjust the receiver to pick up the Russian's space tracking band. And their scoop isn't just a matter of reporting first, they also manage to pinpoint the orbit to perfection! Signals are received in morse code and these signals are recorded on tape. These shortwave listeners can tell by the volume of signals if an important launch is imminent. No 24-hour





watch is kept, merely a 90-minute continuous watch each day.

This extra-curriculum subject has won the School praise throughout the world. They've received congratulations from NASA, Britain's Jodrell Bank, and on one occasion the Soviet Academy of Sciences—of course, that was when they tracked the Chinese.

If may seem strange that a bunch of young boys with an inexpensive receiver and a crude 75-foot wire antenna have managed to become a world information source. They surely have launched themselves into the exciting hobby of shortwave listening.

—Myrtle Gronk



The COSPAR 2289 tracking station is staffed by an experienced crew of young boys who know the world of shortwave listening well. A 90-minute daily watch is kept to monitor all Russian launches. Details of the watch are carefully entered into the log book (left) which is received in Russian morse code (below). Russian is one of the more popular languages studied at the school.







These DXers also learn about the space craft they track (above) from their science teacher. But their accomplishments are truly amazing when one considers their antenna (left), composed of 75-feet of wire strung between two of the school buildings. What seems to matter is not the quality of equipment, although it can help, but knowing how to work with what you have.

# **CB** coffee break

THIS ISSUE'S COLUMNIST—JULIAN S. MARTIN, EDITOR-IN-CHIEF

It's time to upgrade. One undisputed truth about electronic equipment is that from the instant the power switch is first turned on, performance slowly starts to slide downhill. It's a very gradual deterioration in performance, so slow in fact, that from day to day it goes unnoticed; but somewhere along the way the performance level falls so low it's unusable. It's the reason that the old reliable CB rig suddenly can't raise anyone on Channel 9 when you're stuck on the turnpike. It's the reason why the CB'er down the block is working a 5-station net on channel 16 and you can't hear anyone. And it's also the reason that one day your modulation turns to mush; true, it wasn't too great yesterday, but today no one can undersand what you're saying.

Just about everything contributes to signal deterioration. Crystals become less active, thereby reducing the drive to the final RF amplifier. Tubes and solid state devices age, not only reducing their output but also detuning tuned stages such as the RF and IF amplifiers. And, of course, corrosion eats away at antenna joints and connections until there's more power being

Courier's Cadet 23, their new 23-channel solid-state transceiver, is mini in size but large on features. Measuring a mere 134-in. x 5½-in. x 7½-in., this rig boasts easy installation, lighted 23-channel selector and illuminated S/RF meter. Other features include a P.A. switch with rear speaker jack, squelch



control, and a sealed receiver/transmitter antenna relay switch. Quality performance is assured from its one IC, 20 transistors and 6 diodes. It's also mini-priced at \$109.95. Circle No. 34 on Reader Service Page for more info on the Cadet 23.

The newest addition to Pearce-Simpson's Wild Bunch of "Cats" is the Lynx 23, a 23-channel base station. Featuring a



variable mike preamp built-in, this cat costs \$159.95. For more details on this new Wild Cat, circle No. 35 on Reader Service Page.

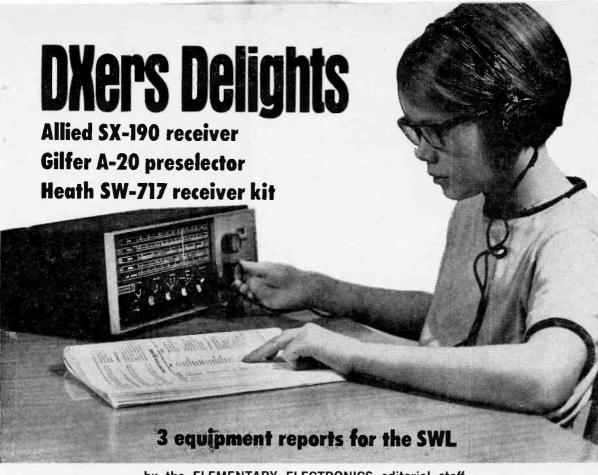
consumed in the connections than is being radiated by the antenna.

Another factor that contributes towards poor CB performance is the simple fact that today's equipment is a hell of a lot better in just about every respect than most equipment just a few years 'old. Receivers are more sensitive, transmitters are more efficient, and solid state modulation is much better than early attempts at getting talk-power out of transistors. And let us not overlook antennas. The old ground plane and coax antennas that got us started in CB are nowhere near as good as the "stretched" groundplanes (omnidirectional beams) that put two to three times more signal on the groundwhere it's needed—than a conventional groundplane or coax.

Add it all together—the deterioration of your own equipment and the improved performance of modern equipment—and it's more than likely you're ready for a complete upgrading; everything from the corroded skyhook, to the dried and brittle power-robbing coax to the rig itself.

One thing you're sure to notice as the gear is upgraded is that there is a much wider choice of equipment available today, specifically tailored to your needs. For example, most of us who needed miniature mobile rigs usually had to compromise with perhaps 5 or 6 plug-in chan-

(Continued on page 97)



by the ELEMENTARY ELECTRONICS editorial staff

☐ The thrill of logging a long-sought mini-power transmitter is a shortwave listener's delight. QSL card or not, it's still a thrill to slice a 250-watt pip-squeak Cook Islands outlet from a sea of one-hundred kilowatt behemoths. Sure, you can come up with the VOA on a budget portable. Sometimes results can be phenomenal with these receivers. But a real DX buff with a true SWL receiver can bag the real rarities. So, we've selected three pieces of SWL communications gear for our report. Two receivers show what you can do on a medium or short budget. And for any budget, our third item, a preselector, adds two important requirements to any DX snooper's receiver—sensitivity and image rejection.

### ■ ALLIED SX-190 11-BAND SHORTWAVE SOLID-STATE RECEIVER

Here's a real winner for the SWL looking for high performance reception at a reasonable price. Fact is, unlike many other so-called communications receivers which are basically amateur receivers with shortwave thown in, the Allied SX-190 is specifically tailored and intended for the SWL, and the features are those required for optimum DX'ing.

The SX-190 is 15-in.W x 7-in.H x 10-in. D. It provides frequency coverage from 3.5

to 30 MHz in 11 crystal controlled bands. The main tuning dial tunes up 500 kHz from the selected crystal frequency; for example, if the receiver bandswitch is set to 7 MHz, the tuning range is 7 to 7.5 MHz.

The SX-190 is factory supplied with 9 crystals for the 3.5, 5.7, 7.0, 9.5, 11.5, 14.0, 15.0, 17.5 and 27 MHz bands. There are two blank positions on the dial for user selected crystals, though any of the crystals can be changed. (Turn page)

## DXers DELIGHTS



Allied SX-190, \$249.95 Circle No. 60 on Reader Service Page

The receiver operating modes are LSB, USB, standby, AM, and ANL (AM detection with automatic noise limiter). A tuneable select-reject Q-multiplier is provided.

Among the many minor features are a calibrated preselector, 100 and 25 kHz crystal calibrators, RF gain control, AC and DC power supply, S-meter, VFO output, and both speaker and headphone outputs and an output for a tape recorder.


Circuit Facts. The basic circuit line up is very similar to the finest communications receivers. The preselector input is an FET and the preselector switching is ganged with the band selector switch so that the proper preselector range is automatically selected by the band switch. The output of the preselector is heterodyned by a crystal controlled high frequency oscillator and applied to a 2.920 to 2.420 MHz bandpass IF amplifier. The output of the bandpass IF is applied to the second mixer where it is mixed with a 500 kHz bandwidth tuneable oscillator. The second mixer's output of 455 kHz is fed to a mechanical filter 455 kHz IF amplifier and on to the appropriate detector. A crystal controlled balanced modulator is used for the sideband signal detection.

Aside from the stable VFO (tuning) oscillator, crystal controlled tuning and detection oscillators, considerable attention was paid to insure precise frequency readout. What appears to be a main tuning dial is actually two dials. The main dial, with the quick-tune finger hole, is surrounded by a friction clutched dial calibrated from 0 to 50 in 1 kHz segments. To calibrate the dial you turn on either of the two calibration signals and adjust the main tuning dial for a zero beat in the speaker. Then, while holding the main tuning dial, you adjust the

calibrated dial so a "0" or "25" appears opposite the dial cursor. The receiver is now calibrated. To tune, for example, 7.325 MHz, you would set the band selector to 7 MHz, adjust the main tuning so the main dial indicates "300" (for 7.3 MHz) and then advance the tuning just a little so the tuning knob dial indicated "25"—the final result is 7.325 MHz.

As far as we can determine the dial can be set with good accuracy to within 500 Hz of the desired frequency; that's as good as receivers twice the SX-190's price.

**Performance.** The sensitivity for AM signals between 3.5 and 9.5 MHz measured 1 uV or better for a 10 dB Signal plus noise to noise ratio. Between 11.5 and 27 MHz the sensitivity was 1.5 uV or better for 10 dB S+N/N. The difference in sensitivity for the two ranges appears to be due to the preselector tuning which is divided into two bands regardless of the number of tuning ranges. At the higher frequencies the pre-



Considered by many to be the best system, crystal controlled front end and VFO tuner put this receiver right up front in tests.

selector is not quite as hot as it is for lower frequencies. What is important is the little difference in low to high frequency sensitivity for a reference audio output level—the SX-190 is almost as hot at 27 MHz as it is at 3.5 MHz.

The selectivity, measured through the antenna input, was 60 dB down at 10 kHz, which is excellent. Image rejection averaged 80 dB. The AGC action for the signal range of 1 to 10,000 uV was 5.5 dB, meaning that if you tune from a very weak to a very strong signal you won't be blasted by a sudden increase in the speaker volume.

The S-meter is calibrated to indicate S9 on 6.3 uV signals below 11 MHz and 10 uV above 11 MHz. In the range of S5 to S9 each S-unit represents a signal level change

of 4 dB. Outside this range the signal strength readings are relative.

One interesting feature is that there are absolutely no microphonics. Even with the receiver tuned to 27 MHz you can pound the table or the receiver itself and there is no ringing or howling.

After a 15 minute warm-up the stability was better than 300 Hz; in plain terms this means you can tune in an SSB station and take your hand off the knob, the signal won't drift into monkey chatter.

Technical Knock Out. The Q-multiplier works very well in both the select and reject functions. When set to select the Q-multiplier sharply peaks the tuned signal well above the level of interfering adjacent signals; however, select can be used only for CW signals. The reject function can be used for both phone and CW; its notch is so

deep and narrow we were able to squash an interfering CW signal that was almost obliterating a 7.3 MHz phone signal.

Because the overall selectivity is fixed at a high value, shortwave programs tend to sound bassy as the high frequency sidebands beyond 2 kHz are attenuated. It's one of the compromises necessary to maintain high overall performance at a reduced price. (Variable selectivity would require additional mechanical filters, and they are expensive.) In the long run, though, the SX-190's sharp selectivity pays off in DX'ing.

Summing Up. From any viewpoint the Allied SX-190 Shortwave Receiver is a real winner. You'd be hard pressed to find something better anywhere near its modest price of \$249.95.

For additional information circle No. 60 on the Reader Service Page.

### GILFER A-20 4 TO 22 MEGAHERTZ SHORTWAVE PRESELECTOR

THERE is always one more station to hear. Whether your shortwave receiver is a rock-bottom priced budget model or the best of the "gold plated specials" there is always just one more signal you'd like to receive—and it's often buried well below the receiver's sensitivity threshold.



Gilfer A-20, \$49.95 Circle No. 59 on Reader Service Page

One good way to try for those signals everyone but you seems to hear is by adding more front-end gain to your receiver with a preselector—a high gain tuneable RF amplifier that connects between the antenna and receiver.


One of the very best preselectors specifically designed for the shortwave listener that we have seen is the Gilfer Model A-20 PreSelector, which not only delivers outstanding performance, but also offers flexibility and conveniences not usually seen outside the most expensive equipment.

The model A-20 PreSelector, which is housed in an 8½-in. W x 3-in. H x 3½-in.

D cabinet, has a single tuning range covering 4 to 22 MHz—the important SWL frequencies. The tuning control is an oversize 3:1 vernier of quite good calibration. Also located on the front panel is a gain control and an antenna selector switch. The rear apron contains the power supply switch, preamp in-out selector, phono jacks for antennas A and B and the preamplifier output which is also a phono type jack.

The A-20 PreSelector is AC powered. The amplifier itself uses two transistors and a torroid coil in the tuning circuit. Except for the panel hardware, all components, including the power transformer, are assembled on a printed circuit board.

Of some importance, and don't think this is an old design, is the use of transistors and not FET's. By using good, low noise



Features include dual antenna input with switchover, and bypass switch for strong signal overload prevention and protection.

# **DXers DELIGHTS**


transistors, the A-20 performance is quieter than expected. Usually, FET's only reduce the possibility of strong signal overload at the expense of a higher noise level. Since the preselector is intended for reception of very weak signals and is switched out for strong signals, there is no need to compromise overall performance just for the sake of using FET's.

Performance Is Outstanding. We tried out the A-20 PreSelector on three receivers -one real rock-bottom priced, one medium price, one a "gold plated special." In all instances the A-20 coupled into the receiver with absolutely no feedback instability of any kind, and total gain was approximately 25 dB in all three instances. The A-20's tuning was relatively sharp, which produced a striking reduction in image interference common to the less expensive receiversthis alone was worth the A-20's price of \$49.95.

Using the A-20, we were able to receive cleanly signals that were not even discernable when the three receivers were running barefoot

One interesting fact is that even when the antenna lead-in was crossing and touching the preselector's output cable, there was no instability or feedback of any kind, something rather uncommon in high gain preselectors.

What About Overload? Even with the full output of our signal generator, which is 50,-000 uV, we were unable to overload the A-20. Conceivably, stronger signals could cause overload. But can we expect signal levels that even approach 50,000 uV? We could find no signals within the A-20's en-



Only operating controls are positioned on front panel. Oversize tuning knob makes it a snap to adjust extra sharp tuning system.

tire tuning range that would overload the preselector.

The only thing about the A-20 that takes some getting used to is the tuning. It is so sharp that it must be present to the approximate frequency you are interested in monitoring, or you will hear nothing. For example, if the preselector is preset to 5 MHz and the receiver is tuned to 15 MHz the A-20 will reject just about every 15 MHz signal. This is, of course, a big plus, for it is the reason the A-20 does an excellent job at rejecting image signals.

Construction. There is nothing chintzy about the A-20. All components, hardware and PC board are oversize and first-rate quality. Even the cabinet material is about three times the usual gauge.

In summing up we have no reservations about recommending the Gilfer A-20 Pre-Selector. If you require maximum receiver sensitivity in the 4 to 22 MHz range, the A-20 is a must have.

For additional information circle No. 59 on the Reader Service Page.

### HEATH SW-717 SHORTWAVE SOLID-STATE RECEIVER KIT


SING some of the latest solid state techniques, the Heathkit SW-717 Shortwave Receiver scores as a trouble-free beginners kit. It's sure to please just about anyone getting started as an SWL or electronic hobbyist.

The SW-717, priced at \$59.95 (kit form only), covers from 550kHz to 30 MHz in four overlapping ranges and features electrical bandspread, a relative signal strength meter, a BFO, automatic noise limiter and a Heath SW-717, \$59.95 low impedance headphone output (use com- Circle No. 1 on Reader Service Page



munications or hi-fi type phones). A builtin rod antenna is provided for the broadcast band. All circuits are solid state, with a transformer power supply that operates from 120 to 240 VAC depending on the transformer connections.

The circuit features a dual gate FET input, three ceramic IF filters (no adjustment—ever), a Darlington IF and a bipolar amplifier, an AGC amplifier, and an OTL (output transformerless) audio power amplifier.



Don't think you can? Well he did! Young 12 year old Erik Hyypia assembled this kit in less than three days. Shown here, he adds hardware to bandswitch assembly before installing completed printed circuit board.

**BFO Bonus.** Though not mentioned in the Heathkit specifications, there is also a Qmultiplier! The BFO is actually a controlled feedback path between the IF amplifier's output and its input. As the control is adjusted, the IF amplifier is brought to the point where the IF amplifier oscillates, thereby producing the beat note. However, just before the oscillation begins, the Q of the IF amplifier rises very sharply—the exact same effect as would be provided by an add-on Q-multiplier. By keeping the BFO control just below the point of oscillation it is possible to drop adjacent frequency interference from a phone signal. For CW, you simply rotate the control a little further to produce oscillation, and don't forget to disable the AGC (automatic gain control).

#### Terms and Abbreviations

AGC—Automatic gain control, a feature in modern receivers that prevents excessive volume changes when received signals vary.

ANL—Automatic noise limiter, a circuit in modern receivers that prevents excessive static from being heard.

**Bi-polar**—Another term for transistor (NPN or PNP type).

DXer—One who listens to distant radio stations as a hobby.

Front end—Signal processing area of radio receiver to which the antenna is connected.

**Q**—Quality of an inductor. Normally, high-Q is an advantage in communications receivers.

Selectivity—Ability of a receiver to separate stations.

Zero beat—Act of bringing two AC signals to the same frequency of oscillation.

The SW-717's front panel controls are—BFO, volume, band, selector, mode (AM-standby-CW), main and bandspread tuning. The ANL (noise limiter) switch is mounted on the rear apron. A phone jack is mounted on the front panel; it automatically disconnects the internal speaker when the phones are plugged in.

A new SWL will find station hunting a snap; the main dial is both frequency and activity calibrated, indicating the popular Ham, international broadcasting, marine and weather frequencies.


Just about every critical circuit is assembled on a single printed circuit board. By modern standards, the PC board is oversize and just about goof-proof; there are no parts jams to confuse the builder.

Once completed, the kit can be aligned easily without instruments, but it is necessary to be able to receive stations at certain check or alignment frequencies. Better performance can be obtained with an instrument alignment, for which an inexpensive RF signal generator will suffice.

Performance. Quite obviously a rather simple circuit with received signals fed directly to the mixer is not going to be the equal of a high priced communications receiver. As far as we can determine, the SW-717's performance is about the equal of other budget receivers in the \$50 to \$99 price range. The big plus, of course, is that you build it, you get the pleasure out of completing a relatively complex project, and you learn something about receivers and receiver alignment while assembling the kit.

For additional information circle No. 1 on the Reader Service Page.


### FOUR-CHANNEL FOR YOU



CIRCLE No. 63 ON READER SERVICE PAGE

The Bell & Howell 3555 CST
"Quatrix" home entertainment
center provides a matrix
4-channel AM/FM-stereo receiver
and an 8-track cartridge player.
The matrix decoder can be used
to create synthesized 4-channel
sound from stereo sources, by
reproducing the ambient background information. The 3555
CST is \$209.95

Sony's SQR-6650 SQ receiver has two built-in decoding circuits, one for SQ, the other for all other matrix systems on the market. This AM/FM-stereo receiver has input and control facilities for 4-channel cartridges and tapes, and can also provide derived 4-channel from stereo broadcasts and recordings. The quadraphonic amplifier delivers 32 watts of continuous rms output power into 8 ohms. The SQR-6650 is priced at \$329.50.




CIRCLE No. 64 ON READER SERVICE PAGE



CIRCLE No. 65 ON READER SERVICE PAGE

The Electro-Voice EVX-44 Stereo-4 decodes matrixed 4-channel records, tapes, and FM broadcasts. No switching is required by the listener to play any of these sources. The EVX-44 also increases the separation between front and back speaker when a solo voice or instrument is located in the center front. The EVX-44 is \$99.95.

From TEAC, the AX-20 mix-down panel will convert 4-channel tapes to 2-channel and perform many other operations when editing, mixing or transferring recorded material from multi-channel or simul-sync recorders. It allows track-placement switching without having to plug and unplug cables, and is priced at \$30.00.



CIRCLE No. 66 ON READER SERVICE PAGE

Although it's a question which 4-channel system will become the standard-Columbia, Electro-Voice, JVC-RCA-Panasonic, or Sansui-it's no question that just about every hi-fi component manufacturer now

has several quadraphonic items on the market. Even if you don't dig 4-channel, it seems to be here to stay, so why not relax and enjoy it? These components will help.



The Koss PRO-5Q Quadraphone features a stereo/four-channel switch, making it compatible with both modes of sound reproduction, by connecting the two driver elements in each earcup in parallel when in the 2-channel position. Fluid-filled earcushions exclude distracting outside sounds and extend the bass response. Rotary controls in each earcup balance the front-to-rear and right and left sound levels of quadraphonic sources; \$70.00.

CIRCLE NO. 67 ON READER SERVICE PAGE

The Fisher 40 is a 4-channel, 200-watt AM/FM-stereo receiver with a built-in 4-speed automatic/manual turntable, 4- and 2-channel cartridge player, and the Fisher 2 + 2 Decoder that extracts hidden ambience information from conventional stereo programs and plays it through the rear channels to achieve a 4-channel effect. The Fisher 40 music center is \$499.95.



CIRCLE NO. 68 ON READER SERVICE PAGE


The four-in-one Wollensak 8060 8-track cartridge player/recorder

reproduces all forms of 2- and 4channel recordings. The 8060 will record and reproduce conventional 2-channel stereo, matrixed discs, and pre-recorded discrete 4-channel tapes, and will also record matrixed FM-stereo broadcasts and reproduce them in either stereo or 4-channel; \$199.50.

CIRCLE No. 69 ON READER SERVICE PAGE

From JVC, the 4VC-5244 automatic record changer has a built-in 4-channel demodulator and a new cartridge containing the Shibata stylus. The CD-4 demodulator switches automatically to accommodate either 2-channel or discrete 4-channel records. This two-speed (331/3 and 45 rpm) changer is \$189.95.





# NTS Home-Training in Electronics was the start of something big for James Gupton

An NTS Graduate

James A. Gupton Jr. graduated from National Technical Schools with a diploma in TV & Radio Servicing. Today, he's a mighty important man in the world of Electronics!

Research associate with a major electronics corporation; author of numerous articles in electronics magazines; an inventor with five patent applications to his credit. In the field of electro-optics, he has perfected a revolutionary phosphor deposition technique for cathode ray tubes.

Quite a list of accomplish-

ments for a man who began his career with an NTS diploma and a job in TV & Radio servicing.

Any student can succeed

James Gupton is certainly an exceptional NTS graduate. He proves there's nothing to keep a determined man from becoming a success in Electronics. As he himself says, "Any student, properly motivated, can succeed in Electronics through home-training."

Every NTS Electronics Course is specially designed to keep you motivated from the time you

start building your first test instrument until you're ready to plug-in your solid-state Color TV or other advanced electronics equipment.

Exciting "Project Method"
Training

NTS Project Method Training is the best way to learn electronics.

You build advanced equipment while you learn Electronics principles and applications.

Each week brings new excitement when you actually see the progress you've made.

ELEMENTARY ELECTRONICS

# NTS builds self-confidence

For a man to become successful. like James Gupton, he must have confidence in himself.

As an NTS graduate you have this confidence. Your training is practical and thorough. You know Electronics from the bottom up. You enter a world of Electronics you're familiar with.

And if you have the drive and determination of a man like James Gupton, there are no limits on your success!

(James Gupton's address available upon request).

### NTS COLOR TV SERVICING



Build and keep the largest, most advanced color TV made! Over-all solid-state design, ultra-rectangular screen, matrix picture tube, built-in self-servicing features,
"Instant On," A.F.T., solid-state,
24-channel detent UHF/VHF power tuning, and much more! Also build and keep AM-SW Radio, solid-state Radio, FET Volt-Ohmmeter, and Electronic Tube Tester. Learn trouble-shooting, hi-fi, stereo, multiplex systems, radio, color and B&W TV servicing.

#### NTS B&W TV SERVICING

Big, Colorful NTS Guide to new

Learn sophisticated solid-state circuitry as you build this B&W I Receiver, Lo-Silho "Superhet" Radio, FET Volt-Ohmmeter, solidstate Radio, Electronic Tube

Solid-state B&W TV, 74 sq. in. picture (cabinet included)



opportunities in Electronics. Yours FREE! NATIONAL TECHNICAL SCHOOLS 4000 S. Figueroa Street Los Angeles, California 90037

Please rush me FREE Color NTS Elec-tronics Guide & FREE lesson, plus in-formation on course checked at right. No obligation. No salesman will call.

Checker, and Signal Generator, TV and all other equipment are yours to keep.

#### NTS ELECTRONIC & COMPUTER TECHNOLOGY

Solid-state Compu-Trainer 14 integrated circuits replace 198

Transistors! Build and keep this exclusive NTS

Compu-Trainer. It teaches you the same principles used in million-dollar systems. Contains 14 integrated circuits! All solid-state! You perform all wiring and patchcording. No shortcuts. No pre-wired circuit boards. Your training is complete! Also receive a FET Volt-Ohmmeter and a 5" wideband solid-state Oscilloscope.

#### NTS ELECTRONIC COMMUNICATIONS

Gain the prestige and earning power of owning and F.C.C. First Class Radio-Telephone license. Two comprehensive NTS Courses cover the big opportunity field of transmitting and receiving.



5-watt AM Transmitter/ Receiver



You build and keep 14 kits, including this amateur phone 6-meter VHF Transceiver, NTS's exclusive 6-transistor solid-state Radio, and a fully transistorized Volt-Ohmmeter. Also, learn 2-way radio, Citizens Band Microwaves, and radar.

#### **NTS INDUSTRIAL & AUTOMATION ELECTRONICS**

Automation is the future of industry, and you can play an important part! Learn industrial controls by training on the NTS Electro-Lab (a complete workshop). You also build and operate this 5" solid-state

П

experiments that involve regulating motor speeds, temperature, pressure. liquid level. and much more. All

equipment

is yours to


keep.



All solid-state!

#### NTS AUDIO ELECTRONICS SERVICING

Learn sound theory - how it works in home radio, car tape decks, stereo multiplex component systems, and more! Set up a spectacular music system. Learn about sound distortion, amplification and control, loud-speaker baffles, problems of system installation, etc.



**Build and keep this famous Heath** Stereo Receiver and Speakers

Included is Volt-Ohmmeter, In-Circuit Transistor Tester and solidstate Radio. Prepare yourself for great opportunities in the Home Entertainment Industry!

### CLASSROOM TRAINING AT LOS ANGELES

You can take classroom training at Los Angeles in sunny Southern California. NTS occupies a city block with over a million dollars in technical facilities. Check box in coupon below.

### APPROVED FOR VETERANS

Accredited Member: National Associa-tion of Trade and Technical Schools; National Home Study Council.

### NATIONAL (COMMICAL) SCHOOLS

Resident & Home Study Schools World-Wide Training Since 1905 4000 S. Figueroa St., Los Angeles, Ca. 90037

		Dept. 222-11	
MASTER COURSE IN COLOR TV SERVICING		20,000	
COLOR TV SERVICING (FOR		AGE	
ADVANCED TECHNICIANS)	NAME	AGE	
MASTER COURSE IN B&W TV			
& RADIO SERVICING	ADDRESS		
MASTER COURSE IN	ADDITEGO		
ELECTRONIC COMMUNICATIONS			
PRACTICAL RADIO SERVICING	CITY		
FCC LICENSE COURSE			
MASTER COURSE IN		ziP	
ELECTRONICS TECHNOLOGY			
AUTOMATION & INDUSTRIAL	☐ Check if interested in Veterans Training		
ELECTRONICS	under new G.I. Bill.		
COMPUTER ELECTRONICS	Check if interested ONLY in Classroom		
BASIC ELECTRONICS	Training at Los Angeles		
AUDIO ELECTRONICS SERVICING	i raining at	Los Angeles	

CIRCLE NO. 13 ON PAGE 17 OR 103



Not an actress, but a real-life heart patient, this woman enters The Norwalk Hospital to star in an X-rayed flick of her heart.


### The Film of Your Heart is X Rated

by Myrtle Gronk

The new diagnostic procedures at Norwalk Hospital include a large battery of tests and monitoring devices. This woman is undergoing one of the initial X rays (right) which will be followed by a motion picture X ray. A specially trained team of physicians then carefully study the results of these X rays (below) before proceeding to cardiac catheterization.







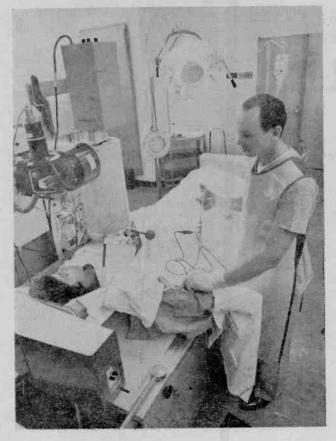
There's a great new picture with a great plot—guaranteed to go straight to your heart! It's showing at the Norwalk Hospital in Connecticut. The theme: better preventive care for the number one killer—heart disease. A team of specially trained doctors utilize the newest medical equipment and techniques to monitor your heart and circulatory functions.

Even a special X ray machine is used, designed to use very small amounts of X ray energy, and takes high-speed motion pictures of the heart and related chest areas. There is also a fluoroscope attached to an image intensifier which allows precise detail monitoring of areas under study.

58

ELEMENTARY ELECTRONICS


A technician (left) readies the special X ray unit which can take motion pictures as well as still photos. Attached to it is an image intensifier which picks up images and converts the light into electric energy, allowing pin-point detailed study of the area. Then the patient undergoes cardiac catheterization (below) which traces the flow of a special liquid through the circulatory system.



But the most unique method used is cardiac catheterization which visually reveals the blood supply to the heart. This one-hour operative procedure entails the insertion of a catheter into a vein or artery. A special liquid is injected into the catheter and monitored by X rays. The path of this liquid is traced on the intensifier screen as it passes through the circulatory system. At the end of this hour, the doctors have a good evaluation of the patient's heart and blood vessel functions.

This work at Norwalk Hospital is surely a step in a necessary direction. So, here's your chance to star in a multi-media movie, and think of the return—a healthier you!

NOVEMBER-DECEMBER, 1972



While the data is being recorded on graphs and videotape, the X ray technician (above) observes the exmination while it is in progress. Other visual equipment includes a video-playback machine (below) which enables the doctor to study the results of the motion pictures taken of the patient during the test.



### e/e checks out the...

# REVOX A77 TAPE DECK WITH DOLBY




### Something new has been added to a well known recorder

How do you improve upon an already superb tape deck? If you are Revox you simply avoid gimmicks that would only complicate what is probably the easiest-tooperate mechanism-whether professional or amateur-and concentrate on squashing the tape noise through use of a Dolby B noise-reduction system. The fact is, the only apparent difference between the old A77 and the Dolby A77 is the Dolby system. Well, it's the Dolby, but with a big difference. You don't get a calibration tape with the Revox because the machine is supplied so precisely adjusted you don't have to match tapes, make any corrections, or do anything other than record as you normally would.

The only apparent difference between a standard A77 and the Dolby A77 is two small switches at the bottom edge of the front panel. One switch is the Dolby selector, the other is the filter for the FMstereo pilot signal, as Dolby circuits easily get "loused up" if pilot-signal leakage from a receiver rides along with the audio signal into the recorder. The only other apparent difference is the tape-monitor switch. The original A77 switch had three positions: one for NAB equalized playback, one for CCIR equalized playback and one for source monitoring. The new tape-monitor switch still has three positions but the CCIR play equalization is now replaced by a Dolby calibration oscillator. By placing the switch in the CAL position, a tone signal is automatically applied to the recording amplifiers.

That's the whole change in external appearance. The other obvious change lies behind the drop-down strip that conceals the tape-drive path and the REEL MOTORS OFF switch on the standard A77. The Dolby A77 no longer has the reel-motor control switch. (Brake tension has been re
(Continued on page 99)

DOLBY RECORD LEVEL



DOLBY INVOLT

TAPE MON/DOLBY TONE


Closer inspection shows a Dolby selector switch adjacent to the volume control, and a tone-calibrate position on the monitor selector. Sliding down the tape-slot cover reveals Dolby record-level adjustments in place of the reel motors off switch found on the non-Dolby A77.

# HEY HERB

# THE AUDIO ANSWER MAN by Herb Friedman



Hey Herb: Does it matter whether my pickup's stylus is conical or spherical for 4-channel records?




The spherical stylus tends to give from slightly better to really outstandingly better sound—depending on the particular record. But then, I've had really fine 4-channel results with a B&O pickup having a conical stylus. As a general rule, the top-of-the-line pickups from ADC, Empire, Stanton and Shure are your best bet for optimum 4-channel—the derived kind.

Hey Herb: I understand one of the manufacturers of Dolby cassette decks claims Dolby is not really needed. What kind of jazz are they handing us?

The outfit you refer to-whose name totally escapes me at the moment-makes two decks, one of which is Dolbyized. They contend, and they are right, that if you record almost exclusively pop and/or rock there's no need for the extra expense of going Dolby. Pop and rock records have very heavy compression, almost no dynamic range. In addition, radio stations playing the records throw on another 20 dB or so of compression for maximum average modulation; now there is "zero" dynamic range. So with the recorder's meter virtually holding at "zero VU" you will not have much of a noise problem; maybe a hiss between selections. On the other hand, classical and light pops can range from thundering sound levels to a little less than a whisper, and a Dolby is absolutely required to avoid having low level material buried in the tape hiss.

**Hey Herb:** How many watts per channel would you suggest for a stereo rig in a 12-ft. wide x 25-ft. long x 8-ft. high living room that's carpeted, has drapes on all windows (two walls) and plush furniture?

Congratulations. You have the so-called average listening room. The required power output will be sharply influenced by the speaker (s) efficiency. For the AR, KLH and similar speakers I'd go for nothing less than 40-watts rms per channel for wall-rattling sound. With Martin speakers, or similar high-efficiency types I'd settle for 25-watts per channel. You'll never need anywhere near these power recommendations except for program peaks, but if you like a high level transient burst to come out clean you need those power



capacities. Personally, I like about 100 watts per channel because I listen to a lot of *live* piano recordings (live meaning on-location, no compression), and live piano has 20 dB peaks.

If you're interested in 4-channel you can get away with about ½ less power in each channel due to psychoacoustic effects.

**Hey Herb:** Can you explain how to interpret the "tone burst" tests shown in reports on loud-speakers?

No. It would take a book and even then I'd be wrong because tone bursts have different meanings to different technicians and engineers. For example, a tone burst can instantly show how a speaker will perform at low volume levels by clearly indicating the linear axis shift—or the position of the speaker's voice coil (s) relative to a linear magnetic field. To date, no lab has published comments on this effect, which correlates very closely with listening tests. I understand the Hi-Fi Stereo Buyer's Guide is presently assembling equipment to allow meaningful in-

# HEY HERB

terpretation of tone burst tests by the average reader. Until then, I don't feel tone bursts can tell the reader anything. (Of course, it helps to dress up the test report.)

**Hey Herh:** Are the new *open back* headphones really superior to the standard, enclosed type of phones?

Like everything else in this world, physical characteristics, and even the overall design concept, has nothing to do with performance. A lot of the newer low cost headphones push something called *open back* design. But when you open the back of garbage you still have garbage. On the other hand, Pioneer's low cost but outstanding



SE-L20 phones have both an open back and pressure cushions (non-circimaural). Since they know their phones are good they haven't talked up any of the *open back* nonsense. Never, but never get hung up in hi-fi hardware fads; the only rule to follow is "How does it sound to me?".

Hey Herb: I might be square but I like my sound low—a lot lower than so-called "concert hall" levels. My equipment dealer thinks I'm nuts but I contend that some speakers sound great at low levels while others are rotten. The dealer takes the position that a speaker which sounds good at high levels has got to be good at low levels. Who is right?

It's time you found a new dealer. Some absolutely outstanding high level speakers aren't worth the price of the wood used in the cabinet when played at low levels. If you want to hear what low level sound should be like, find a dealer who will let you hear a Rectilinear Low-Boy at really low volume levels. And if you want to hear what a thousand or so dollars buys you, listen to any of the Klipsh speakers at low level, Low level is really the worst-case test. Just about anything

Herb would like to answer all the questions our readers send. However, he can only sample the questions received and answer as many as possible through this column. Sorry, it's impossible to answer questions by return mail. Questions of a personal listening nature cannot be answered. Send your questions to Hey Herb, ELEMENTARY ELECTRONICS, 229 Park Avenue So., New York NY 10003.

decent will sound great if the sound level is so high it generates more distortion in the ear than there is in the entire electronic chain.

**Hey Herb:** Which of the 4-channel gear would you suggest as a starter?

It all depends on which type of 4-channel sound you want. If you're interested in pre-recorded 4-channel carts get yourself a cart player deck. If you just want ambient sound to fill in some space behind you, a real cheap Dynaco or Lafayette adaptor will sound as good as anything you're likely to buy for a lot more money. And the Dynaco type adaptor requires only your regular



stereo amplifier plus two more speakers. Other than ambient I'd sit the whole thing out until the manufacturers kill each other off and settle on one 4-channel surround-sound system (encoded on two tracks or disc). There's too many folks around who splurged on a 4-channel decoder only to find that a month or so later there was a new, *improved* system. Why join these poor folk with their outdated equipment?

**Hey Herh:** I'm having some trouble with noise from my hi-fi. Do you think you can supply me with a squelch circuit to kill the noise during quiet music passages?

Hey, pops, the time has come to blow taps for your mono PA system. The diagram of that tube job you sent with the letter tells me you are listening to BSS—before solid state! It's time for a new hi-fi setup!



# **CB**

# CAROUSEL

T ISN'T often that I lift my bonnet to anyone—few ideas are really that good. But after using the new SBE Coronado II CB Scanning Transceiver, I not only lift my ski cap, I face Watsonville, California, and blow a big kiss to those folks at Linear Systems, purveyors of the SBE CB gear.

Linear Systems has really come up with a biggie for us CB'ers involved in public service through REACT, ALERT and other emergency teams. Their newest idea, the Coronado II, is actually a scanning transceiver very similar in operation to the scanners used on the action bands (police-fire monitors).


Dual Dials. Unlike the usual CB transceiver, a Coronado II has two channel selectors covering all 23 channels. Either channel selector can determine the receiver and transmitter frequency, and each can be preset to a specific channel and used independently of the other. For example, selector 1 can be switched to channel 16 after selector

2 is switched to channel 8. A mode switch on the front panel allows you to instantly select either of the two set-ups. This alone is not much help to an active CBer, but the mode switch has a third position that causes the receiver to automaticaly scan back and forth between the two selections. The instant a signal breaks the squelch (and it must break the squelch) the scanner locks onto that selector bringing in the signal. When the signal goes off, the scanning resumes until another signal appears on either channel

With the Coronado II, it's almost like having two transceivers but only one set of controls to worry about—and, only one antenna!

Kathi's System. Here's how I use my scanner. Usually, I keep one channel tuned to the home base frequency so I can receive calls from the family and office. I keep the second channel set for my REACT group's operating frequency. With those scanning

Linear Systems took us by surprise with this one. It's a scanning transceiver monitoring any two of our twenty-three channels. Great for emergency standby monitoring on dual-channel nets, or use it as a Channel 9 monitor with 23-channel flexibility. Unit locks onto first scanned channel with audio present. Basically a mobile unit, I pressed it into home service with a power converter. Circle No. 55 on the Reader Service Page.




# (A) KATHI'S CAROUSEL

lights blinking left-right, left-right, l know for certain I'm not going to miss any calls. When the REACT group shuts down I simply flip one selector to channel 9 so I can keep an ear out for emergency calls.

When I'm on the road, I keep one channel on 9 and the other switched to whatever channel the local CBers use for emergency assistance—many small towns have the frequency posted on their welcome sign.

To lock the transceiver to either of the two channels I simply flip the mode switch left or right and I'm right on frequency without fumbling through a channel selector.




Frequency synthesizer means only fourteen crystals are required for full coverage.

The Coronado II is basically a mobile rig 83%-in. W x 2½-in. H x 8½-in. D. The power supply is 12 VDC negative ground and requires a converter for use with homestyle 60 Hz power. A unit is supplied with all crystals, a mobile bracket, and a plug-in microphone. The front panel contains two channel selectors, the *mode* switch, concentric volume and squelch controls, a recessed S/RF meter, a PA-CB switch and indicator lights for each channel selector. The rear apron contains only the antenna jack and the PA speaker output; the DC power cables are attached to the rig.

Except for the scanner control circuits the Coronado II's innards are typical of today's modern units. The receiver is double conversion and has a mechanical filter in the second IF. An integrated circuit that provides amplification for the second IF drives into a detector and noise limiter. The trans-

mitter is conventional with a pi-net ouput and a TVI filter. Fourteen crystals in a frequency-synthesizer provide full 23 channel coverage.



Uncluttered rear panel includes adjustable TVI filter and non-detachable power cables.

**Doubles Up.** The scanner circuitry consists basically of a multivibrator and diodes that serve as crystal switches. The multivibrator, normally free-running, sweeps the two channel selectors alternately. An audio signal will turn off the multivibrator, thereby locking reception to the channel se-

lector that caused audio to appear.

Top Notch Performance. Unlike other CB gear with fancy features and nothing in the way of useful performance, the Coronado II is a hot performer in all respects, for the scanner has been added to what is basically a fine transceiver. The sensitivity measured 1 uV for a 10 dB signal plus noise to noise ratio (S+N/N). Adjacent channel rejection was an interference-squashing 50 dB, while the image rejection was 80 dB. The AGC action, where many sets fall short, over a 2 to 10,000 uV range was a narrow 2 dB, and only 5 dB over a signal range of 1 to 100,000 uV. This means that if you have the volume cranked open to hear a very weak signal, a station opening up down the block is not going to blast the speaker cone across the front seat. Fact is, the local powerhouse will cause but a barely perceptible increase in speaker volume.

The transmitter delivered 3.3 watts RF into a 50 ohm dummy load. The modulator sensitivity for 85 percent modulation was —31 dB, which is considerably more sensitive than the average —21 dB; this means that you'll fully modulate the rig with a very low voice level. My model was not limited to 100% modulation.

Summing Up. It's really hard to sum up a rig that does so much, so well. As far as this girl is concerned, the Coronado II is a beautiful way to increase a CBers REACT and emergency-team efficiency.

The SBE Coronado II is priced at \$229.95. For additional information circle No. 55 on the Reader Service Coupon.

### SHORTWAVE BULLETS ARE FLYING IN THE ...

### by C. M., Stanbury II Mediterranean Sea In the event you haven't noticed, the wildest DX action has shifted from the traditional hot spots in Africa below the Sahara and Latin America to the mighty inland sea, the Mediterranean. This ancient sea not only links three continents, but also washes the shores of such key radio islands as Cyprus and Malta. On Cyprus last summer the BBC began using a 1457 kHz transmitter to jam R. Peking's new medium wave relay in Albania. Only a couple months earlier, the BBC had used another transmitter on the very same frequency to successfully disrupt English pop music broadcasts from R. Monte Carlo, on neighboring 1466 kHz. Meanwhile, this same Monaco based commercial broadcaster has built its own eastern Mediterranean relay on Cyprus. And these are only some of the controversial DX prospects operating from this part of the globe.

It is unlikely that many DXers on this side of the Atlantic are going to hear R. Monte Carlo's new Cyprus operation. Frequency is 1232 kHz, only a couple kHz above a North American graveyard channel. The regular 1466 kHz outlet in Monaco is heard from time to time by expert

medium-wave listeners east of the Missis-

### DX MEDITERRANEAN WARS

sippi, as will R. Peking's Albanian powerhouse on nearby 1457 kHz. But both stations, of course, can be more easily logged via shortwave. RMC is heard on 7135 kHz around 0100 EST; R. Peking uses its Albanian relay for evening English and Spanish transmissions to the Americas on approximately 7120 and 9780 kHz—the exact frequencies vary a few kHz, or more, from week to week. Albania's own R. Tirana identity has evening transmissions to the Americas on roughly 6200 and 7300 kHz. Again, the exact frequencies vary considerably.

The Big Islands. To log Cyprus itself, one of BBC's shortwave frequencies is your best bet—probably 15420 kHz where this key eastern Mediterranean relay has English late evenings and midday EST. Meanwhile, some 1500 miles west of Cyprus, on the island of Malta, the BBC is also up to its neck in clandestine operations. These activities were

	Abbreviations for Beginners
BBC DX DXer EST KHZ MW NA NRC R. RMC RTA S/Off	British Broadcasting Company long distance, distant (contact or country) hobbyist who seeks DX contacts Eastern Standard Time kilohertz (kilocycles) medium wave North America National Radio Club Radio (as in R. Peping) Radio Monte Carlo Radio-Television Algeria sign off (going off the air) shortwave

first brought to the DX communities' attention by an article in the National Radio Club's "DX News." Among other things, the NRC maintains that maximum radiation from the BBC's MW station here (last reported on 1511 kHz) is at 175 degrees. (This has been borne out by reception in North America off the back of the beam.) They also state that this transmitter is secretly concentrating on the Arab state of

### TUNE IN THE MEDITERRANEAN HOT SPOTS

kHz	Identity	Location	When to Listen (EST)	
6200v	R. Tirana	(near) Tirana, Albania	Evenings	
7110	Voice of America	Rhodes Dodecanese Islands	2200-2400 ~	
7120v	R. Peking	(near) Tirana, Albania	Evenings	
7135	R. Monte Carlo	Monte Carlo, Monaco	0100	
7165	R. Libya	(near) Benghazu, Libya	Late afternoons & late evenings	
7205	Voice of America	Thessaloniki, Greece	1900 S/Off	
7300v	R. Tirana	(near) Tirana, Albania	Evenings	
8630	R. Libya	(Unknown)	Various	
8931	Malta Aeradio Nicosia Aeradio	Valetta, Malta Various Nicosia, Cyprus Various		
9470.	R. Cairo	Cairo, Egypt Evenings		
9510	RTA	Alger, Algeria	1900 S/Off	
9780v	R. Peking	(near) Tirana, Albania	Evenings	
11810	RTA	Alger, Algeria	Late afternoons	
13970	R. Libya	(Unknown)	Various	
15165	Voice of Turkey R. Damascus	Ankara, Turkey Damascus, Syria	1700 Afternoons	
15190	Voice of Turkey	Ankara, Turkey	1700	
15420	BBC	Limassol, Cyprus	Midday & late evenings	
v-frequency	varies.			

## A DX MEDITERRANEAN WARS

Libya. On August 15, 1969, this station had changed frequency and a memo concerning the move was issued to supervisory personnel at other BBC sites. Although the memo's content was definitely not intended for public consumption, we have now been able to obtain a copy. The memo implies that BBC Malta is intended for general day and evening coverage of North Africa. But a beam of 175 degrees would cover only Libya; this obviously provides very poor coverage of many of the more populous area of North Africa. It seems that those in charge of other British transmitter sites were not let in on Malta's secret.

Then, early in 1971, the Voice of Germany announced that it would build a shortand medium-wave relay on Malta (BBC's is only MW). However, about that same time the island elected a new governmentone which supposedly wanted to sever all NATO links, and maybe let Russia use this strategically placed isle as a naval base. The matter was settled in 1972 indicating Malta was simply angling for more Western financial aid. BBC's clandestine-tinged outlet and the projected West German station may not be eliminated. For country counters, Malta can at present be most easily logged via their Aeradio on 8931 kHz. Nicosia Aeradio on Cyprus also uses this channel.

Switching to BBC Malta's apparent target, R. Libya has a super-power MW transmitter on 1124 kHz, and a shortwave outlet on 7165. Both will be best late afternoons and late evenings EST. Members of the North American SW Association have also reported R. Libya on such weird off-band frequencies as 8630 and 13970 kHz. To add

to the confusion, Libya has recently formed a loose federation with Egypt and Syria. R. Cairo NA service is widely heard evenings on 9470 kHz, while R. Damascus can be heard on 15165 kHz until they S/Off at 1700 EST.

On Africa's Shores. Another Arab Mediterranean nation where Marxism has become a powerful factor is Algeria, which in contrast to Libya receives virtually no BBC medium-wave coverage. But even the Algerian situation is not simple. Some nights, for example, when RTA concludes its regular programs on 9510 and 11810 kHz, the transmitters are turned over to a clandestine Portuguese identity A Voz de Libertade. This station is at least partially in compe-



tition with an East European clandestine —R. Portugal Libre (transmitting from Roumania).

If you stay tuned to 15165 after R. Damascus S/Off at 1700, you will recross the political aisle and receive English from the Voice of Turkey. And that brings us back where we started, because Turkey along with its controversial NATO partner Greece have also been tangled in bitter Cypriot disputes. Despite widespread criticism of the Greek military regime, the Voice of America continues to operate a pair of relays on Greek soil; at Rhodes, in the Dodecanese Islands and at Thessaloniki which will soon be replaced by a new higher powered facility.


### THE MISS YOU KISS CAN BE MEASURED BLISS

Test the electrifying quality of your kisses! Show the world once and for all, scientifically of course, the measure of your passion. All you need is the 7710 Storage Display Oscilloscope. Originally designed by engineers for the more banal task of measuring electrical resistance in high precision work (which may account for the far from romantic name for a passion tester), this device is accurate up to 100 millionths of a second—just long enough for a quick kiss to be measured. And just think, it only costs around \$1700 to perform this very important experiment. After all, isn't your love more valuable?

—Myrtle Gronk




# This Green Plant Knows What You



Plants can sense what is going on around them and such primary perception can be recorded on a polygraph. This plant is quite content during a calm conversation taking place adjacent to it. But wait . . .

Abrupt changes in the chart are quite obvious as this plant senses the excitement of the experimenter. Plants too can share the joys and fears of their owners—and you don't have to take them out for a walk.



Your Spanish Ivy is watching you! Sound silly? Well, it's not. Various independent studies of green plants have shown that this supposedly simple life form is not as primitive as most people thought. Green plants do have primary perceptions—they can "sense" emotional experiences—which implies some sort of nervous system. And much of this data was the result of an innocent experiment.


It all started when Mr. Cleve Backster, a lie-detector expert, was watering a plant. He decided to trace the flow of water from the soil to the top of the plant by applying the principles of the lie-detector. These tests measure the emotional reaction by the reduced resistance of the subject which causes the graph line on the polygraph to go up. So, he attached the electrodes to a leaf of a plant. But what happens when the subject is a plant? The results were far from expected.

Mr. Backster had planned to measure the increase in the leaf's moisture content on

the polygraph tape using Wheatstone bridge circuitry. But after one minute of chart time, the tracing looked quite similar to that of a human experiencing a short-term emotional stimulation. Thus, indicating some sort of emotional response.

So, Backster decided to trigger off another emotional reaction. He decided to take a match and burn a leaf. The result of this thought: a dramatic change shown by an abrupt and prolonged upward sweep in the chart. He had not touched or moved the plant, merely thought of inflicting pain! This seems to indicate some form of undefined perception.

Similar experiments in Moscow had similar results. Hundreds of tests were run which all point to a nervous system which works much in the same way as an animal's, although more primitive. The experiments involved electronic apparatus which all recorded the ability of plants to sense what was going on around them. Plants can sense



their surroundings and make physiological adjustments to sudden and severe weather changes. Signals are received, passed through special channels to a certain center where this data is received, processed and then acted upon. The data also indicated a definite rhythm of life, requiring regular periods of rest. And plants can sense the difference between night and day. Both the Russian and Backster findings point to an elementary memory in plant life as well.


Probably one of the most surprising findings was that plants not only react to threats to their own well-being, but also to the emotional crises of other life forms. Mr. Backster set up a "death-machine" to document this. The victims were tiny brine shrimps which were killed in a random pattern by suddenly dropping them into boiling water. The plants were also set up in the same room. And once again, the plants surprised him by registering an emotional reaction every time a shrimp died.

Another test was performed to further check these amazing results. Six men were sent into a room to visit two plants. Backster entered last and found one on the floor, torn from its pot, broken and "murdered." Only the remaining plant knew the culprit. One by one, the men were sent into the room where the plant was once again rigged to the polygraph. When the "killer" entered, the plant immediately displayed an emotional reaction. A rather unusual key witness.

Like humans, plants also seem to eventually become blase to such stimulation—a sort of memory. A rather fantastic notion but one that certainly has incredible implications for our ideas about perceptions.

No one can say what exactly the nature of these plants' emotions are—fear, relief, joy? However, it does point to a communications link among all cell life. But, let this serve as a warning to be kind to your Venus Fly Trap—he may remember if you're mean, and that could cause problems! —Myrtle Gronk










Unlike most classrooms, this one is comprised of parents and children alike. Here the fundamentals of computers are discovered through both lectures and construction of simple mechanical computers. This sonly one part of a program designed to encourage children with an aptitude. The interest shown may very well develop into expertise.


ELEMENTARY ELECTRONICS







Now, it's time to meet the giant computers.
At this stage, the children's knowledge of
the mechanical workings of the machine
must be translated into an understanding of
the electronics involved. After a careful
inspection inside and out, it's finally
time to actually operate and program.





Children frequently build simple models of machines they find fascinating—cars, planes, even rockets. In this electronic age it was only logical that computers join the list of favorites among the young; and that's exactly what's happening in Port Washington NY at the North Shore Junior Science Museum. Here, both parents and their children are learning and enjoying the workings of these electronic giants by constructing mechanical equivalents of various types of computer logic.

It is a two-fold program in which a group of fourth graders discover the rudimentary workings of computers by building and by applying these principles on actual computers. Building simple models under supervision helps them to grasp the number system used in computer work. In addition to building, the children also learn to operate and program full-sized machines.

Although the course is primarly designed to enlighten children with special talent in this area, many parents also take part. But don't think that the parents necessarily help their kids; we bet it's often the other way around with these mini-experts of the future.

-Myrtle Gronk

# \$1,500.00 worth of two-way radio electronic communications equipment



For free facts, mail attached card today!

work with the equipment by attending one

resident schools. If neither of these plans

of our special "help sessions" or by

dropping by one of the Bell & Howell

Find out more about this exciting

new Bell & Howell Schools program. There's

return the equipment.

no obligation.

### Let Bell & Howell Schools help you get ready for an exciting career or business of your own in two-way radio electronic communications!

Bell & Howell Schools has helped many thousands of people prepare for careers—and businesses of their own \_—in electronics. You can have absolute confidence in the training you get.

Expert instructors at Bell & Howell Schools plan each program to answer a single question: "What qualifications will you need to take advantage of actual career opportunities in electronics?" They then build each program to give you those exact qualifications.

To get ready for a business of your own in twoway radio, you need: 1) career-oriented training; 2) FCC License; 3) "hands on" experience with commercialgrade equipment. Bell & Howell Schools now offers this new at-home training program that gives you all three. (See FCC License Guarantee on attached card.)

#### JUST LOOK AT ALL THE EQUIPMENT YOU'LL WORK WITH-RIGHT AT HOME-DURING YOUR TRAINING PROGRAM WITH BELL & HOWELL SCHOOLS!

Commercial-Band FM Transceiver . . . exactly the kind of two-way radio you'll service throughout your career.

### FCC REGULATIONS GIVE YOU THE OPPORTUNITY TO START YOUR OWN BUSINESS!

The Federal Communications Commission requires that all commercial two-way communications systems be checked and serviced by a licensed technician at regular intervals.

As a Bell & Howell Schools graduate, you'll have the technical know-how you need. With your FCC license, you can go out and eventually build your own business—signing contracts with companies that use two-way radio. FCC regulations could mean security and regular income for you!

### BELL & HOWELL SCHOOLS OFFERS YOU THESE SPECIAL ADVANTAGES:

Help Sessions Scheduled regularly every few Saturdays at the Bell & Howell Schools and in many other cities throughout the U.S. and Canada. Top instructors give you personal help and guidance.

Transfer Privileges After completion, you can transfer to any of the resident schools for more advanced study, if you wish.

Lifetime National Placement Assistance Helps you locate a job where you want to anytime after you complete program.

complete program.

Veterans' Benefits We are approved by the state approval agency for Veterans' Benefits.

Student Financial Aid We are an eligible institution under the Federally Insured Student Loan Program.

### EXCLUSIVE ELECTRO-LAB®— YOURS TO KEEP!

To make sure you get practical experience with instruments used daily by professionals, we've

integrated into your program three precision instrument kits you assemble yourself and keep:

Design Console Use this to rapidly "breadboard" circuits without soldering. Oscilloscope Offers bright, sharp screen images, 3-way jacks for leads, plugs.

Transistorized Meter Registers current, voltage and resistance.

FOR FULL INFORMATION, MAIL THE ATTACHED CARD TODAY! OR WRITE:

DEVRY INSTITUTE OF TECHNOLOGY

### BÉLL 6 HOWELL SCHOOLS

4141 Belmont Avenue, Chicago, Illinois 60641

400R





colossal! It's magnificent! And it is also a bomb! The plain truth is that most hi-fi dealers are having a difficult time moving 4-channel equipment; many won't touch the hardware, and many of the dealers that do stock and demonstrate 4-channel do their absolute best to dissuade you from buying any 4-channel gear with the worst possible demonstration of 4-channel "surround sound."

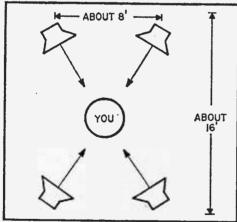


Figure One. A showroom arrangement of 4-channel speakers.

Yet in all honesty, 4-channel sound—of any variety; discrete-surround, SQ or derived ambient—is a better sound if you ever get a chance to hear it. Or rather, if you ever get to hear it as it would sound in your own home after the hardware gets integrated with your furnishings.

The Showroom. To illustrate the problem, assume you have just heard a superb demonstration of discrete-surround in the showroom. You are suitably impressed by the surround effect of four speakers spaced about 8 feet apart, beaming sound at you from all directions, as illustrated in the typical "surround-sound" speaker placement shown in Fig. 1. You love it—a new dimension in listening pleasure; you tuck the extra hardware under your arm and head for home.

Now what? Are you going to place four speakers in the center of the living room and sit on a hard kitchen chair just so you can be "in the sound center"? Maybe for the first 15 minutes. But is this what you're going to demonstrate to your neighbor? Is the spouse going to tolerate this new furniture arrangement for more than one evening? Not a chance.

After the initial thrill is worn off, the front speakers go back where they were —or belong; the rear speakers get pushed into some non-conspicuous location like behind the couch and you become another unimpressed 4-channel user; unimpressed along with your friends and neighbors who

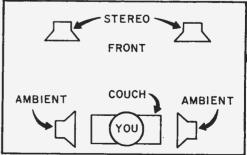


Figure Two. The usually suggested placement for 4-channel ambient-sound speakers.

# TAKES SPEAKERS by Herbert Friedman

were smart enough not to "upgrade" until they heard what your money bought.

Let's look at another example. This time, derived ambient 4-channel. The usual speaker arrangement suggested, commonly demonstrated in showrooms, is shown in Fig. 2. There you sit, standard stereo up front and the ambient speakers blasting a thin, reverberant sound (usually with lots of distortion) directly into your ears. C'mon! Who ever heard that in any concert hall? Sure it sounds great in a showroom; but in your living room? In your living room it sounds like two stereo systems: a good system up front and a pair of \$14.95 child's phonographs immediately adjacent to your ears—one on each side.

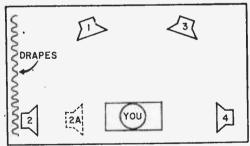


Figure Three. An optimum starting point for placing SQ and discrete 4-channel speakers.

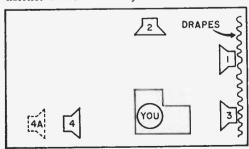
To obtain the true benefits of 4-channel sound in your home takes a lot of common sense when it comes to locating the speakers. Firstly, you must acknowledge that in general you are not prepared to redecorate the entire listening room just to squeeze in two more speakers. Somewhere along the line you must compromise on the speaker placement. Secondly, and more

importantly, know in advance what you are going to get in the way of 4-channel sound, or rather, know how you can obtain the most pleasing sound from a compromised speaker arrangement.

The exact speaker arrangement depends on the type of 4-channel sound you expect to use most frequently, for there is no ideal arrangement that will accommodate all the 4-channel systems.

Discrete. The most spectacular 4-channel system is discrete surround, in which the program material is deliberately split up into four individual channels. Each channel can contain all the direct musical information for a particular instrument or section. You must, theoretically, place yourself at the sound center if you are to hear the program as it was intended to be heard. Under ideal conditions this would require the speaker arrangement shown in Fig. 1.

Slightly less—or much less—or spectacular, depending on your point of view, is SQ 4-channel, in which the program material is encoded in such a manner that when played back through a suitable decoder the listener hears essentially the same surround



Figure, Four. A compromise starting point for SQ and discrete 4-channel speakers.

NOVEMBER-DECEMBER, 1972

# 4-CHANNEL

effect as if the program were in four discrete channels. This, of course, is a joke. SQ is nowhere near the equal of discrete 4-channel. Optimum separation is about 6 dB between channels (at the present time). In a slightly reverberant room the whole effect is less spectacular than if you just placed two remote stereo speakers behind you. Obviously, outside the showroom, the recommended speaker arrangement of Fig. 1 is not going to produce any "new dimension in sound." Other matrix (encoded) 4-channel systems are in the same boat.

Derived Ambient. The third 4-channel system is derived ambient, whereby a decoder extracts the ambient sound of the recording location that is "accidentally" encoded by the stereo microphones. Except that there can be little or no ambient from a mix-down recording, as used for pop music, where the band is recorded on Monday on tracks 1, 2, 3, etc.; and the vocalist is recorded on Tuesday on tracks 4 and 5, and the chorus gets paid overtime for coming in on Saturday to record tracks 6, 7 and 8. The recording engineer puts it all together by mixing the eight (or maybe 16) tracks into two stereo tracks. Your chance of getting an ambient rear output from a mix-down recording is as good as your imagination.

But putting aside any unusual problems—such as getting true ambient sound from mix-down, there are three basic 4-channel reproduction systems, of which only the discrete system has inherent capacity for a spectacular surround-sound effect. The other two systems are going to require considerable juggling of speaker locations to obtain all the advantages of 4-channel.

SQ Sound. Let's start with SQ, because if the SQ sounds good the discrete 4-channel will also sound good. Under the best of circumstances—recording techniques, decoding, etc.—the sound from each of the four channels is a direct sound and should therefore reach your ears with essentially the same degree of room reverberation and time delay as from any other speaker. This is most easily accomplished by having each speaker an equal distance from your listening location, and by having an equal reflective surface in front of the speaker. Getting equal distance is no problem, most of the time.

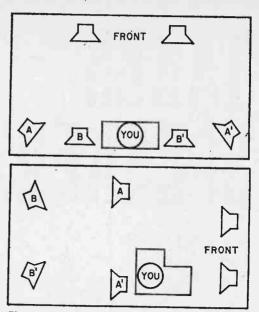


Figure Five. Suggested starting points for diffuse ambient sound.

Figures 3 and 4 show two possible speaker arrangements. Figure 3 is optimum; Fig. 4 is a compromise because of the seating location, but it is typical of what can be expected because of furniture placement. Note that though the speakers are "scattered" they are more or less equidistant from the listener, thereby retaining the surroundsound effect. Now we must allow for drapes or curtains placed in front of windows. In Fig. 3 the sound from channel 2's speaker would reflect off the opposite wall and you, the listener, would hear channel 2's reverb coming from the direction of the channel 4 speaker. Channel 4's speaker, however, sees the drapes on the opposite wall so there would be little reverb coming from the direction of channel 2's speaker; there would be a disconcerting unbalance in liveness. To balance the sound you must either remove the drapes (!!!), or move the channel 2 speaker to position 2A. Moving the speaker to position 2A will reduce the reverb path length and place more direct sound at the listening location.

In Fig. 4. we have a similar problem created by drapes or curtains, but here we are limited in how far, or where we can reposition channel 3's speaker. We might cure the unbalance by increasing the reverb-path length of channel 4's speaker by positioning the channel 4 speaker at location 4A.

(Continued on page 99)



Birds and jets don't mix—see what fowl discoveries have been made

# RADAR GETS THE BIRDS TO CHICKEN OUT

Man's feathered friends have inhabited the earth for millions of years — the most ancient fossils known are more than 150 million years old, and the oldest American species are about 100 million years. Today, there are over 8,000 species of birds ranging in size from two inches in length to the ostrich which stands some eight feet in height.

Birds are the most mobile of all affimals and can travel great distances at high speed. Ducks have been reported flying at speeds of up to nearly 60 miles an hour, while some small song birds may fly at speeds as high as 37 miles an hour.

Birds have better vision than any other animal, so that when they are travelling faster or at about the same speed as an aircraft, they have time to avoid it, and there is little danger they will come into actual contact with it. However, as aircraft flying speeds have increased, the risk of collision also has increased. A jet landing or taking up at over 100 miles an hour closes so rapidly upon a bird that the bird is unable to get out of the may.

Bird's Eye View. The incidence of bird strikes, i cluding cases in which birds were ingested into air intakes of jet engines, has reached serious proportions. One single incident cost Air Canada some \$50,000 when a snowy owl was ingested into the engine of a Vanguard aircraft during takeoff at Toronto International Airport. More important, sev-

# RADAR AND THE BIRDS

eral commercial airline planes have crashed with loss of life and limb of passengers and crew because of bird strikes.

At the present time, bird movements are closely monitored by radar in some areas to enable airline operators to advise pilots of the locations of large concentrations of birds. Even though appropriate diversionary action can be taken, complete avoidance of birds is virtually impossible and the strike hazard remains ominously present.

Flying with microwaves. Since the early days of radar during World War II, reports have appeared in the literature from time to time that birds become disoriented and confused when they intercept a radar beam. On closer examination, these reports revealed that in each case the microwave field through which the birds were flying was of very low intensity. In fact, it was too low for the disorientation to be explained in terms of thermal effects produced in the organism by the conversion of microwave energy to heat. Thus, it must be the pulsed microwave field itself electrically interacting with the nervous system of the bird that causes this reaction.

Since 1966, the Control Systems Laboratory in Canada has been conducting studies using electromagnetic fields to confirm the hypothesis that microwaves can profoundly influence birds. The aim of the program is

to design microwave fields that will have the greatest effect on birds for the least expenditure of power.

Deterrance. When exposed to microwaves, birds generally try to escape. Although there are behavioral differences between species, it was found that the escape reaction dominated the behavior patterns of domestic fowl, pigeons and sea gulls tested. A few seconds after the microwave field was switched on, the wing outside the field of radiation became collapsed, while the opposite wing in the field became extended. A similar phenomenon was observed with the legs. The microwave field had the bird flying on one wing.


In other words, the microwave beam interacted with the nervous system of the birds in such a way that they became temporarily immobilized. Pigeons and seagulls reacted similarly, though the sea gulls to a lesser degree.

Tests both outdoors and under laboratory conditions showed that radiation of a feeding area also deterred the birds from approaching that area.

These findings prompted scientists to take a closer look at the physiological factors involved in order to identify the control hierarchy and sensory mechanisms involved.

From this information they hope to design the appropriate microwave field to produce the avoidance reaction desired.

The Unknowns. However, at the present time, the biological effects of microwaves are not fully understood—environmental factors are also known to be involved. This in-



Chicken check-out. Not a fast-food assembly line but a ring of cages used in microwave study. Only one horn is real. This insures chicken's reaction is to microwaves, not a strange object overhead.

cludes the effects of temperature and humidity on the birds' physiology. Moreover, it is a two-fold problem: birds' reactions both in the air and on the ground. In the latter, it is a matter of deterring them from certain feeding areas. While the problem in the air is one of quick dispersal to avoid collision.

Electrophysiological studies have revealed that all areas of a bird show changes when the bird is subjected to pulsed microwave radiation. For example, parakeets observed in flight were found unaffected by increased humidity. They behaved normally, performing tasks they had learned during a month's training session. But when the microwave beam was switched on, the compound effect was such that in most of the trials the birds strongly avoided the field. After a number of trials, they showed signs of sickness, disorientation or extinction of their previously learned behavior.

Whether these changes are due to peripheral effects, such as local changes in the skin, or physical changes in the behavior of the animal such that feedback of the motor activity is modified, have yet to be determined.

What physiological mechanism, for instance, associated with feathers may be activated by a microwave field?

Pluckin' your chickens. The reaction of chickens whose tail feathers only were subjected to microwave radiation was explored in the laboratory together with the effects of radiation on defeathered birds. In the case of the former, when radiation was switched on, the bird immediately ceased what had


been a moderately inquisitive exploration of its cage. After a period of 10 to 20 seconds, it showed mounting signs of distress vented in the form of vocalization, defecation and the initiation of flight. Repeated periods of exposure produced the distress reaction in a shorter time. Tests on members of the same species produced the same results. In each case, when the field was switched off, a bird responded by fluffing its body feathers and actively preening. The feathers alone appeared to be responsible for this reaction.

With plucked chickens, exposure to microwave radiation for two minutes every day produced little or no reaction until the twelfth day. At this time, it was observed that new feathers had started to grow and their tips protruded from the surface of the skin.

However, similar experiments conducted on chickens that had been defeathered by cutting the feathers revealed apparent indifference to the microwave field up to 30 days following defeathering. The results thus point to the sensory role of feathers.

Paultry View. All this points to the possible use of a microwave beam to scan a runway, once the appropriate intensity and frequency are determined. Such scanning should provide a safety corridor for aircraft. This may even be accomplished by the modification of present radar equipment. Before such work is implemented, we must first learn more about the effects of microwaves on man, and on all living tissue. Once again, man must examine the possibility of pollution and its costs.

Bird wants out. Chicken on right lays egg while radiated bird wants out! Fowl desire to move may be key to clearing birds from runways and flight paths of airliners.





Semiconductor Theory. A new learning experience on the fundamentals of solid-state electronics has been uniquely published in book form by Texas Instruments Incorporated. Titled, Understanding Solid-State Electronics, this paperback provides any interested person a comprehensive foundation in semiconductors and how they work together in solid-state electronics systems. The 12-chapter text helps the reader become familiar with all phases of electronics—



Soft cover 242 pages \$2.95

from electrical systems to electronic devices comprising these units. All the material is presented in a crystal-clear and concise manner with the layman being carried step-by-step through the course.

Each lesson was discussed in detail prior to actual writing with considerable thought given the subject to be covered so the copy would communicate effectively. Words and phrases were weighted carefully to eliminate any misunderstanding of the material. In all cases, technical words such as power dissipation, capacitance, and breakdown voltage are translated into terms any reader can understand. This Bookworm rates Understanding Solid-State Electronics as the best beginner's text of 1972. Write to Texas Instruments, Inc., Components Group, P.O. Box 5012, Dallas, TX 75222 or circle No. 62 on Reader Service Coupon on page 17 or 103.

A Good Reference. Updated and expanded edition, the 1972 Popular Tube/Transistor Substitution Guide by Tab Books Editorial Staff is the only 2-in-1 substitution guide available. It lists the best substitutes for all popular tubes and transistors, including foreign types. Designed to fit into a tiny slot in a tube caddy or on the workbench, this guide lists 99 percent of the tubes and transistors which normally need replacing in home-entertainment equip-



Soft cover 256 pages \$2.95

ment. Moreover, only readily-available and comparably-priced substitutes are listed—no need to search through lists of tubes and transistors rarely used. Published by Tab Books, Blue Ridge Summit PA 17214. For more information, circle No. 57 on Reader Service page.

A Nation Hooked Up. Fred Friendly, former president of CBS News, described Wiring the World, released by the Book Division of U. S. News & World Report, Inc., as "the first authentic primer on the challenges and the opportunities of cable television." Easily understandable to the general reader, and complete enough to be useful to specialists, the book explains the nature and implications of the radical change that is coming in the communications life of the nation. Wiring the World presents a history of the growth of cable television; a description of how cable TV works; analysis of the programming of cable TV, and the advantages and disadvantages as compared to broadcast TV; and a history of the growth of government regulation of cable TV. The book also informs the reader about picture tele-



Soft cover 208 pages \$2.95

phones, video-cassettes, and the development, present and potential uses of communications satellites. Wiring the World is available directly from the publisher, Book Division, U.S. News & World Report, 2300 N Street, N.W., Washington DC 20037. Please include 23¢ for postage.

For Active Hams. Today, the radio amateur is confronted with extremely crowded band conditions. This situation makes it more important than ever before to use the best oper(Continued on page 107)

ELEMENTARY ELECTRONICS



# **UNDERSTANDING CAPACITORS**

hat you will learn. A capacitor is another very basic but highly useful circuit component. Since it can regulate current, as do resistors and coils, the capacitor is used for this purpose in most electronic and many electrical circuits. Upon completing this chapter, you will understand what capacitors are, how they are used, and how they are connected in circuits.

\* This series is based on Basic Electricity/Electronics, Vol. 1, published by Howard W. Sams & Co., Inc.



## WHAT IS A CAPACITOR?

A capacitor is a storage device for electricity. Because it can do this, it is able to control the amount and the manner in which current will flow in a circuit.

Most electronic circuits consist of a combination of only three components—resistors, inductors and capacitors. Each reacts in a different way to AC and DC voltage and current.

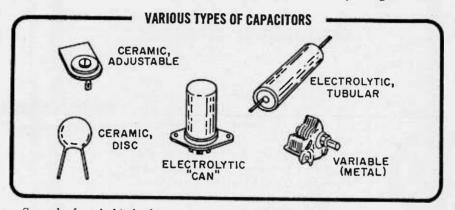
A resistor, as you recall, controls electricity by limiting the flow of current. This reaction is called resistance. It affects the flow of either AC or DC current.

An inductor controls electricity by regulating the flow of AC current. The magnetic field in an inductor cuts its own coils, developing a voltage that opposes a change in current. This is called inductance.

A capacitor controls electricity by also regulating the flow of AC current. It stores an electrical charge which opposes any change in current. This property is called capacitance.

# HOW DOES A CAPACITOR WORK?

A capacitor, sometimes called a condenser, is manufactured in several shapes and sizes. A number of capacitors are shown below. You may recognize a few.



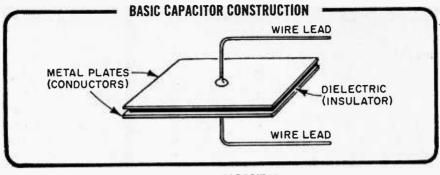
Several of each kind of capacitor are probably in your home. They can be found in radios, television receivers, intercoms, audio systems, and other electronic equipment. A capacitor is used with some electrical motors and even in the ignition systems of automobiles.

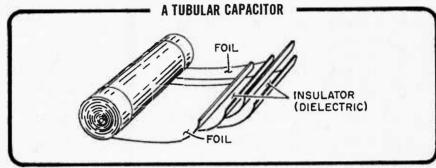
# **Basic Construction**

Every capacitor is constructed in the same basic manner. An insulating material, called a *dielectric*, is sandwiched between two conductors (usually a pair of metal plates). A wire is connected to each plate to form the leads or terminals of the capacitor. Details are shown at top of next page.

This basic principle is elaborated upon to produce the shapes shown in the box above. For example, the plates of the variable capacitor are curved and exposed. Since air is an insulator, it forms the dielectric.

The tubular capacitor, as shown below, uses lengths of metal foil as the plates, which are separated by strips of treated paper to form a dielectric. Wire leads are connected to the exposed ends of the foil and the assembly is rolled into a tight spiral and placed in a case.





- Q1. The opposition to current flowing through the atomic structure of material is called ......
- Q2. The reaction of a changing magnetic field to current change is called ------
- Q3. The reaction of a stored electrical charge to current change is called ------

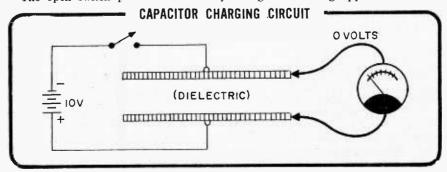
#### Your Answers Should Be:

- A1. The proposition to current flowing through the atomic structure of material is called resistance.
- A2. The reaction of a changing magnetic field to current change is called inductance.
- A3. The reaction of a stored electrical charge to current change is called capacitance.

# **Electrical Principle**

The structure of a capacitor obeys the fundamental principles of voltage and current as applied to conductors and insulators. Assume, as shown in the following diagram, that the plates of a capacitor are connected to a battery through a switch. An edge view of the plates is illustrated.

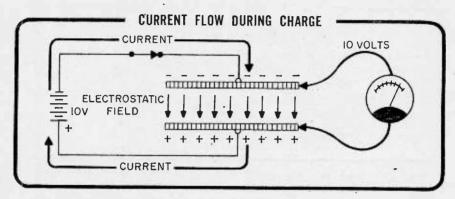
The open switch prevents the battery voltage from being applied across the



# 

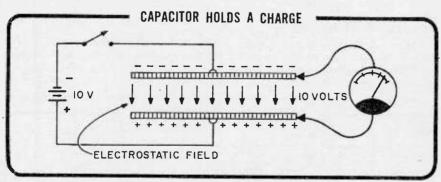
capacitor. A voltmeter will show a zero voltage between the plates. This is normal, since all matter tends to seek a natural balance when no forces are applied.

Suppose the switch is now closed. A first thought might be that no current would flow. Current does not flow through an insulator, and the dielectric is an insulator. Current will flow in the circuit, however.



Current will flow until a charge (voltage) of 10 volts appears across the plates. The plates are conductors and therefore have electrons free to flow as current. Electrons have a negative charge. They are repelled (caused to move) by the negative pole of the battery and attracted by the positive pole. The positive terminal pulls electrons away from the bottom plate of the capacitor, and the negative terminal forces them to accumulate on the top plate.

A deficiency of electrons results in a positive potential (voltage) on the bottom plate, and an excess of electrons makes the upper plate negative. Current flows, rapidly at first, but more slowly as the voltage across the capacitor builds up to the same potential as the battery. When current ceases to flow, 10 volts will be across the capacitor.



A field of force, equal to 10 volts, now exists between the two plates. This field is called an *electrostatic* force and has a direction as shown by the arrows—from negative to positive. The excess electrons are attracted to the positive plate, and it is this attraction that develops the force. Suppose the switch is now opened. Will the electrostatic force of 10 volts disappear?

The voltage across the capacitor is still 10 volts, just as it was before the

switch was opened. The excess electrons remain because there is no path for them to return to the positive plate (assuming the voltmeter has infinite internal resistance through which no electrons can travel).

Q4. Electrons leave the capacitor plate connected to the ------battery terminal.

05. Electrons are repelled by a - - - - voltage.

Q6. The plate that has a(an) (excess, deficiency) of electrons has a negative charge.

Q7. A(an) - - - - - force is set up between the plates of a charged capacitor.

Q8. The insulating material through which the force lines extend is called a (an) .........

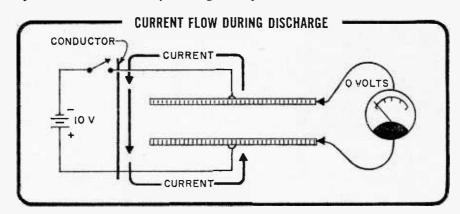
#### Your Answers Should Be:

- A4. Electrons leave the capacitor plate connected to the positive battery terminal.
- A5. Electrons are repelled by a negative voltage.
- A6. The plate that has an excess of electrons has a negative charge.
- A7. An electrostatic force is set up between the plates of a charged capacitor.
- A8. The insulating material through which the force lines extend is called a dielectric.

# Capacitor Charge and Discharge

Charging is the term used when a capacitor is acquiring a potential. In the example on the preceding page, the capacitor was charged to 10 volts.


Some capacitors can be charged to extremely high voltages and will retain this charge for long periods. The capacitor in the high-voltage section of a TV receiver builds up to 10,000 volts or more. So be careful when working around capacitors. A capacitor can be discharged either through normal operation of a circuit or by shorting the capacitor leads.



When the capacitor discharges, the excess electrons return to the positive plate, the difference in potential (voltage) between the two plates becomes 0, and the electrostatic force disappears. As a matter of fact, the voltmeter constitutes a circuit between the plates of the capacitor, thus forming a path for the electrons to return to the positive plate. The high resistance of the meter, however, limits the current, resulting in a long discharge time. This can be seen by watching the meter pointer.

#### Effect on DC Current

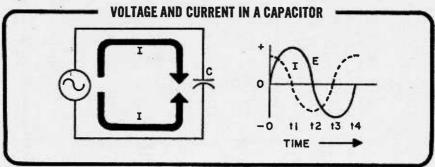
. As you have seen, a capacitor blocks the passage of DC current. Current flows only long enough to build up a charge equal to the source potential.



#### Effect on AC Current

You will often hear or read that AC flows through a capacitor. This is not true. As long as the dielectric retains its insulating quality (as long as the applied voltage does not become great enough to puncture a path through the dielectric), very few electrons will pass through.

With AC voltage applied, electrons accumulate first on one plate and then the other, as the voltage changes polarity. But this electron current does not change in phase (in step) with the voltage. The diagram shows the schematic symbol and letter designation for a capacitor, and a graph of the current and voltage relationships.



At time zero, the applied voltage starts to go positive. At that instant, current flow from one capacitor plate to the other is maximum. As the source voltage increases, I decreases because the charge in the capacitor is getting closer and closer to the applied E. When E reaches maximum positive (at time t1), the capacitor is charged to the same value. Current is zero. When source E decreases toward zero volts, capacitor E is greater and causes current to flow in the opposite direction. At zero source volts, current has become maximum negative (time t2). The difference and equality of the source voltage and the capacitor charge continue in the same time sequence for the next half cycle. As the graph shows, current is always a quarter of a cycle ahead of the source voltage.

Q9. Current leads AC voltage by a(an) - - - - cycle in a capacitor circuit.

#### Your Answer Should Be:

A9. Current leads AC voltage by a quarter cycle in a capacitor circuit.

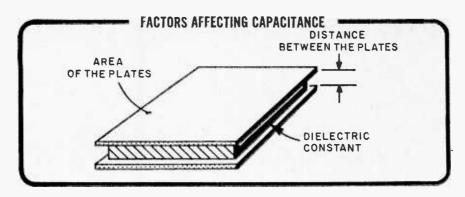
## CAPACITOR CHARACTERISTICS

Before circuits are shown that prove the effects of a capacitor on AC and DC current, you must learn a little more about capacitor characteristics.

#### Units of Measurement

A capacitor is measured in terms of its capacitance, which is a definition of how many excess electrons it can store on one plate to develop a specific charge. A Farad is the unit of capacitance just as ohm is the unit of resistance.

However, when a Farad was first defined it was too large a unit for any practical purpose. Capacitors are either measured in micro-Farads (one-millionth of a Farad), abbreviated  $\mu F$ , or in micromicro-Farads, (one-millionth of a millionth of a Farad), abbreviated  $\mu \mu F$  (this is now called pF).



Capacitance (Farads) is determined by three factors:

1. Area of the plates. Larger area, greater capacitance.

2. Distance between the plates. The closer the plates, the greater the capacitance.

3. Dielectric constant (type of material). A higher constant, a larger capacitance. The constant for air is given as 1. Paraffin paper is 3.5; mica, 6; flint glass, 9.9. This means that a mica capacitor would have six times as much capacitance as a capacitor with air as a dielectric, all other things being equal.

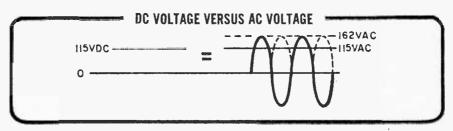
# **Voltage Rating**

If the voltage applied across a capacitor is too large, the dielectric fails to maintain its insulating qualities. It breaks down under the stress of the electrostatic force and allows current to flow from one plate to the other.

Capacitors are given a working-voltage rating. This rating is the highest voltage that a capacitor can withstand without the possibility of creating a short-circuit through the dielectric. The type of material and thickness of the dielectric determines what the working voltage will be.

Since the distance between plates is one of the factors which determines the capacitance and working voltage, a capacitor having both a large capacitance and a high voltage rating will also have a large plate area.

A working-voltage rating pertains to a DC voltage or the *peak* value of AC. The peaks of an AC voltage wave are about 1.41 times its effective or working voltage. 115 volts DC and 115 volts AC are compared below.



The peaks of 115 volts AC are actually 162 volts. A capacitor with a 150-volt rating will work well on 115 volts DC but not 115 volts AC. Standard practice is to use a capacitor with a working voltage about 50 percent higher than any voltage expected in the circuit.

Q10. A (thick, thin) dielectric allows more capacitance.

Q11. A small plate area develops (greater, less) capacitance than a larger area.

Q12. Glass is a (better, poorer) insulator than mica.

Q13. Working voltage is equal to the DC value or to the · · · · value of AC.

Q14. A higher working voltage will be possible with a (thicker, thinner) dielectric.

# New kits for every interest in



(AJ-1214 Tuner & AA-1214 Amp. 89.95\* each)

### New Heathkit 50-watt Stereo Receiver

The new Heathkit AR-1214 AM/FM Stereo Receiver comes on with a great new look that's as practical as it is beautiful and the AR-1214 is a work of Heath audio excellence throughout. The amplifier section produces a clean 25 watts IHF, 15 watts RMS, per channel into 8 ohms. Two integrated circuits and two ceramic filters in the IF give this receiver a selectivity greater than 60 dB and superior amplifying/limiting characteristics. The phase lock multiplex demodulator gives 40 dB typical channel separation at less than 0.5% distortion. The preassembled FM tun-

ing unit provides 2 uV sensitivity and a 2 dB canture ratio. The phono preamp section also uses integrated circuitry and has its own level controls so turntable volume can be set to coincide with tuner levels. All this in a money-saving kit project that's a pleasure from start to finish. Most circuitry mounts neatly on just three printed boards. The FM tuner is preassembled. Three evenings and just four simple alignment adjustments will have it all together. And the cabinet is included in the low price. Other features are: Black Magic panel lighting to hide the dial face when the receiver is off; flywheel tuning; stereo indicator light; headphone jack; speaker on/off button; built-in AM antenna. And there are complete tape monitor facilities so you can hear recorded material as it is committed to tape, make use of the many add-on components that use these jacks, or combine your AR-1214 with. the matching AA-1214 Amp for a great sounding 4-channel system at a nice price. Stereo "separate" versions of the AR-1214 are also available: the AJ-1214 AM/FM Stereo Tuner at 89.95\*; and the AA-1214 Stereo Amp at 89.95\*. Both prices include cabinets. For a bold new sound in your listening room, order your Heathkit AR-1214, today, 16 lbs.



Kit AD-110

# Heathkit Stereo 12995\*

The AD-110 Stereo Cassette Deck offers a typical frequency response of 30-12 kHz for full fidelity reproduction of all mono and stereo cassettes, including chromium-dioxide. The built-in record bias adjustment requires no external equipment, utilizes the front-panel meter and a built-in reference. Features include precision counter, automatic motor shutoff, preassembled and aligned transport mechanism. Compatible with any quality mono or stereo system. 12 lbs.



Kit SB-313 33995\*

#### New Heathkit SB-313 SWL Receiver

Covers 9 switch-selected bands between 3.5 & 21.8 MHz; receives SSB, CW, and AM with professional quality. 5 kHz AM crystal filter supplied, separate SSB & CW crystal filters optional. Solid-state circuit including 4 MOSFETs. IC crystal calibrator provides markers every 100 kHz or 25 kHz. Plugin boards & wiring harness simplify assembly. 22 lbs.



Kit HW-7 6095\*

#### New Heathkit HW-7 CW QRP Transceiver


Work the globe on "flea-power" with this 3-band QRP CW transceiver featuring VFO & provision for xtal transmit operation. Covers CW portion of 40, 20, & 15 meters. Solid-state circuit. Sensitive Synchrodyne detector. Built-in sidetone & relative power meter. Operates from optional AC power supply (14.95\*) or 12V batteries. 6 lbs.

See them all at your local Heathkit Electronic Center...or send for FREE catalog HEATHKIT ELECTRONIC CENTERS — ARIZ.: Phoenix, 2727 W. Indian School Rd.; CALIF.: Anaheim, 330 E. Ball Rd.; El Cerrito, 6000 Potrero Ave.; Los Angeles, 2309 S. Flower St.; Pomona, 1555 Orange Grove Ave. N.; Redwood City, 2001 Middlefield Rd.; San Diego (La Mesa), 8363 Center Dr.; Woodland Hills, 22504 Ventura Bivd.; COLO.: Denver, 5940 W 38th Ave.; CONN.: Hartford (Avon), 395 W. Main St. (Rte. 44); Fl.A.: Miami (Hialeah), 4705 W. 16th Ave.; GA.: Atlanta, 5285 Roswell Rd.; ILL.: Chicago, 3462-66 W. Devon Ave.; Downers Grove, 224 Ogden Ave.; IND.: Indianapolis, 2112 E. 62nd Ave.; KANSAS: Kansas City (Mission), 5960 Lamar Ave.; MD.: Baltimore, 1713 E. Joppa Rd.; Rockville, 5542 Nicholson

# the new free Heathkit catalog

# Heathkit GR-900 25V TV...the most exciting set we've ever offered!

UHF/VHF detent power tuning heads up an impressive list of GR-900 deluxe features. Push a button and you scan either UHF or VHF channels, in either direction, with detent action locking in on the 12 VHF and any 12 preselected UHF channels. New voltage-controlled varactor UHF tuner and a newly designed VHF tuner with MOSFET contribute to better fringe-area reception and increased sensitivity. A new angular tint control for "normal" or "wide angle" color demodulation minimizes tint and flesh tone change when you switch channels or when programs change. Other features include "instant on" with override: automatic fine tuning; adjustable tone control; stereo-hi-fi audio output; automatic chroma control; adjustable video peaking; adjustable noise limiting; gated AGC; illuminated channel identification. For total armchair control, there's even an optional wireless remote control. The exclusive Heath MTX-5 ultra-rectangular bright tube measures a full 25 inches diagonal, 315 sq. in. viewing area — has a specially etched face plate to cut glare, with each color dot projected against solid black background for extra crisp-



ness. The built-in dot generator and tilt-out convergence panel are periodic adjustment aids you'll find only on Heathkit sets. And a built-in volt-ohm meter and simplified troubleshooting section in the manual permit self-servicing should the need ever arise. The new Heathkit catalog lists four beautiful cabinets for the GR-900, plus the exciting new custom wall mount that allows you to build the set into a wall. Brighten your life with the Heathkit GR-900... now! 125 lbs.



Kit IT-121 **4995\*** 

#### New Heathkit IT-121 FET Tester

Tests transistors, diodes, FETs, SCRs, triacs, unijunction transistors in or out of circuit. 5 current ranges measure leakage as low as 1 uA and collector currents as high as 1A. Gain (DC Beta), transconductance (GM) and leakage values read directly on large meter face. Special battery testing circuit gives meter indication of self-contained power supply. 6 lbs.



Kit CI-1040 2995+

# New Heathkit CI-1040 Inductive Timing Light

Features extra bright daylightuse flash and all new triggering method. Special low-voltage inductive trigger pickup coil lets you connect light while engine is running, eliminates direct connections to spark plug, prevents interference with other test instruments connected to engine. High-impact, shock-proof plastic case. 4 lbs.



#### New Heathkit Deluxe Metal Locator

Spots metal objects as small as a dime underground, searches under water up to 2 ft. deep. Unit sounds off only when metal is neared, tone gets louder as you approach. Convenient grip-mounted controls. Handle telescopes, head swivels to fold into neat flat package for carrying in optional leather carrying case with shoulder strap (6.95\*). Headphones (4.50\*) and battery (1.50\*) are optional. Order your GD-348 today. 6 lbs.

Lane; MASS.: Boston (Wellesley), 165 Worcester St.; MICH.; Detroit, 18645 W. Eight Mile Rd. & 18149 E. Eight Mile Rd.; MINN.: Minneapolis (Hopkins), 101 Shady Oak Rd.; MO.: St. Louis, 9296 Gravois Ave.; N.J.: Fair Lawn, 35-07 Broadway (Rte. 4); N.Y.: Buffalo (Amherst), 3476 Sheridan Dr.; New York City, 35 W. 45th St.; Jericho, Ll., 15 Jericho Turnpike; Rochester, Long Ridge Plaza; OHIO: Cincinnati (Woodlawn), 10133 Springfield Pike; Cleveland, 5444 Pearl Rd.; PA.: Philadelphia, 6318 Roosevelt Blvd.; Pittsburgh, 3482 Wm. Penn Hwy.; TEXAS-Dallas, 2715 Ross Ave.; Houston, 3705 Westheimer; WASH.: Seattle, 221 Third Ave.; WIS.: Milwaukee, 5215 Fond du Lac.

	HEATHKIT	
	HEATH COMPANY, Dept. 139-11 Benton Harbor, Michigan 49022 Please send FREE Heathkit Catalog. Enclosed is \$	ger
1	Address	
	CityStateZip Prices & specifications subject to change without *Mail order prices; F.O.B. factory.	notice.

CIRCLE NO. 1 ON PAGE 17 OR PAGE 103

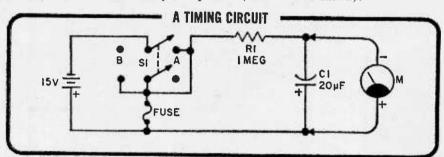


#### Your Answers Should Be:

- A10. A thin dielectric gives more capacitance.
- All. A small plate area will develop less capacitance than a larger area.
- A12. Glass is a better insulator than mica.
- A13. Working voltage is equal to the DC value or to the peak value of AC.
- Al4. A higher working voltage will be possible with a thicker dielectric.

# A TIMING CIRCUIT

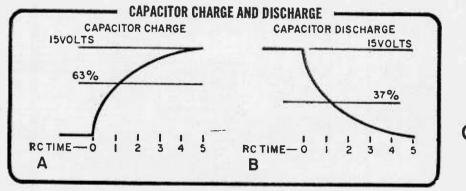
A capacitor and a resistor can be placed in a circuit to operate as a timing device. If the values of R and C are carefully selected, the circuit can determine when an exact number of seconds has elapsed. This circuit contains components from previous circuits—a 15-volt battery, a 1-megohm resistor, a DPDT switch, and a  $20 \cdot \mu F$  electrolytic capacitor (connected as shown).



The resistor limits the amount of current flow which charges C1. The values of R1 and C1 determine the charge time.

If you have constructed the circuit, you can see the build-up of the capacitor charge (voltage) by watching the voltmeter. At the instant S1 is moved to position A, the meter pointer begins to move quickly across the scale. As the capacitor increases its charge (in opposition to battery voltage), current starts to decrease. The pointer moves slower and slower. As it approaches 15 volts (full charge), its movement is almost impossible to see.

In an RC (resistance-capacitance) circuit, charge and discharge times are



measured in RC seconds. Part A in the illustration below shows the rise of

voltage across a capacitor during charge.

RC is a quantity obtained by multiplying R (ohms) by C (Farads). Any capacitor in an RC circuit (such as this one) charges to 63 percent (actually 63.2 percent) of its final value (battery voltage) in one RC second. In 5 RC seconds it reaches full value. The arithmetic statements are:

$$R \text{ (ohms)} \times C \text{ (Farads)} = time \text{ (seconds)}$$

or

Since R is one megohm and C is 20 micro-Farads in the circuit on the preceding page, the capacitor charges to 63 percent of its full charge in 20 seconds (63 percent of 15 volts is 9.45 volts). When the meter pointer reaches this value you know that 20 seconds have passed since moving S1 to position A.

If you move S1 to position B, the capacitor discharges at the rate shown in Part B (the exact reverse of Part A). The capacitor discharges to 37 percent of its full charge in one RC second, a value of 5.55 volts. The RC time constant, as it is called, holds true for any voltage.

- Q15. How long does it take the capacitor in the circuit in the preceding example to charge to 15 volts?
- Q16. If RI were 10 megohms and C1 were 16 micro-Farads, how long would it take C1 to charge to 9.45 volts?
- Q17. If a 50-volt battery were used, how many seconds would it take the capacitor to reach 63 percent of full charge. What would the voltage be at that time?

#### Your Answers Should Be:

- A15. 100 seconds. (If one RC time is 20 seconds, 5 RC time constants equal 100 seconds.)
- A16. 160 seconds. (9.45 volts is the 63 percent level with a 15-volt source. 10(megohms) × 16(micro-Farads) is equal to 160 seconds.
- A17. 160 seconds. Regardless of the voltage, it will still take one RC time to reach 63 percent of full charge. 31.5 volts is the 63 percent level.

#### DC BLOCKING

By alternately manipulating the two switches in the preceding circuit, you can simulate what the capacitor will do if AC voltage is applied. Closing one switch charges (increasing AC voltage) the capacitor, and closing the other switch (and opening the first switch at the same time) discharges (decreasing AC) the capacitor.

Whether DC or AC, current in the circuit did not pass through the capacitor. Instead, it flowed back and forth through the circuit, collecting first on one plate and then on the other. The effect is that of AC being passed through the capacitor. This characteristics of a capacitor is used in most electronic circuits where it is necessary to control alternating current, but yet allow it to flow through the circuit.

Transistors and vacuum tubes operate in electronic circuits with DC voltage applied to their elements. In nearly all such circuits, an AC signal is applied to the input of the circuit (to be amplified, for example). The AC must be allowed to pass through the amplifier, but the DC voltage must not. A capacitor can be used for this purpose.



# WHAT YOU HAVE LEARNED

- 1. Capacitance controls the flow of AC current. However, AC current does not actually flow through a capacitor.
- 2. Capacitors are used in many electrical and electronic circuits. They are found in radios, television receivers, hi-fi systems, and almost every other type of electronic equipment.
- 3. A capacitor is a pair (or pairs) of plates separated by a dielectric. The dielectric, an insulator, does not pass current as long as the applied voltage is kept within safe limits (below the capacitor voltage rating).
- 4. When a capacitor is connected to a voltage source, electrons move from one plate through the circuit and accumulate on the other plate. This charges the capacitor electrically and develops an electrostatic field between the plates. A capacitor discharges when the excess electrons on one plate return to the other plate.
- 5. DC current is blocked by a capacitor. AC appears to pass through by alternately charging and discharging the capacitor.
- 6. The effect of an electrostatic charge on AC is to cause current in a circuit to follow the AC wave pattern a quarter of a cycle in advance of the voltage.
- 7. A capacitor is measured in Farads, micro-Farads (uF), and pico-Farads (pF); the larger the area of the plates and/or the closer their spacing, the greater the capacitance will be. It has a working-voltage rating that should not be exceeded.
- 8. Capacitors can be used in a timing circuit where charge and discharge time is measured in terms of an RC time constant. Another use for a capacitor is to block DC from those parts of a circuit where it is not desired.

This series is based on material appearing in Vol. 1 of the 5-volume set, BASIC ELECTRICITY/ELECTRONICS, published by Howard W. Sams & Co., Inc. @ \$22.50. For Information on the complete set, write the publisher at 4300 West 62nd St., Indianapolis, Ind. 46268.

# **CB** Coffee Break

Continued from page 46

nels because full-23 coverage rigs were relatively large—they sure weren't going to slip into the glove compartment. But today, you can get a full-23 mini-rig that not only fits the glove compartment, you can even close the lid. And speaking of full-23 mini-rigs, you will now find 23-channel, 5-watt handie-talkies; think how convenient that will be for your camping—no more bulky battery packs clamped to a standard transceiver. You can shove the full-23 handie-talkie in your pack next to the mess kit.

And while you're thinking about upgrading, don't overlook single-sideband. If you use a lot of interstation communications, that is, most contacts are between units licensed to you or your club, SSB is the thing because it will almost double the effective operating range. For example, if you get out 4 miles with your AM rig you will get consistent coverage to almost 8 miles with SSB. Another plus for SSB is that noise, both atmospheric and man-made, doesn't jam or interfere with the signal as much as it does for AM. Also, SSB rigs often include noise silencers in place of, or in addition to, noise limiters, so the noise interference is squashed even further.

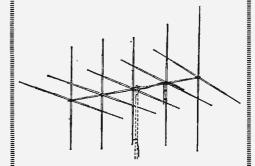
Speaking of noise limiters, some of the new AM rigs also feature noise silencers. If you operate from a noisy location one of the noise-silenced AM rigs will do a lot more than the

ភាពពេលការពេលពេលការពេលការពេលការពេលការពេលការពេលការពេលការពេលការពេលការពេលការពេលការពេលការពេលការ

Lafayette's new HA-420
1.5 Watt CB WalkieTalkie features a
13-transistor 4-diode
superheterodyne
receive circuit, with
1.5 watt 3-channel
transmit operation.
The receiver includes
a tuned RF
amplifier for less
than 1 uV sensitivity.

Also included are automatic noise limiting, automatic volume control and variable squelch. Operating on 8-penlight batteries, the HA-420 also comes equipped with battery condition meter, external antenna connector, earphone jack and crystals for channel 10. Priced at \$36.95. Circle No. 36 on Reader Service Page and learn more about it.

Antenna Specialists' Model M-216 is a dual-polarity, 5-element beam antenna for 27 MHz that has an exceptionally long boom—22 feet! Known as the Big Daddy, this super antenna has a wind rating



in excess of 100 mph and a tunable gamma match on each polarity. A vertical/horizontal polarization control box is included. All for \$159.95. Circle No. 37 on Reader Service Page.

old fashioned limiter that just clips the peaks off the noise bursts. The silencers literally punch a "hole" in the signal at each noise burst, so instead of an ear-grinding hash, you get more of a "hiss" under the received signal.

Another place you can upgrade operations is the "talk power" booster—if you use such a device. Until recently, most mike boosters were nothing more than high gain amplifiers. They worked on the principle that if you had so much mike gain, the modulation distorted, so that most people would think there was more talk power. Another type of booster was a compressor with some 6 dB of compression—just enough to make a difference. The modern talk power booster, however, provides more low distortion compression than you're likely to find on the local hard-rock AM station, and these compressors really add sock to your signal.

And while you're thinking about upgrading, don't limit yourself to just improving overall performance. How about upgrading your test gear to make certain your signal stays on top of the heap. Scrap the old power output meter that replaced the antenna with a dummy load. Latch onto an in-line power meter that gives a continuous indication of the power fed into the antenna. Maybe even an in-line meter that indicates both power output and SWR. And for those of you who like to sit back and relax with a cold drink while chitting-the-chat, there's a base station console complete with metering, talk-power booster and station control.

Very few CB'ers would tool a 1949 car on a modern high speed freeway; why then should you use 1950 or 1960 CB gear in the '70's? Now is the time to get your CB operations into high gear.

# **DX Central Reporting**

Continued from page 28

For the more experienced SWL, try for the Norwegian shortwave station at Tromso, a port city some 2000 miles north of the Arctic Circle. This outlet is the northernmost shortwave broadcast station in the world.

It operates with 10 kilowatts on a frequency of 7,240 kHz, relaying the Norwegian home service broadcasts, primarily to the fishing fleet and ships at sea. However, there is a brief English language identification at 0500 GMT sign on.

Because of heavy interference from the ham stations that share this part of the shortwave dial, reception will take a lot of skill, patience and luck.

Bandsweep. (Frequencies in kHz, time, GMT) 3,316-A West African that isn't too common, yet managed to put a decent signal into North America at times is Radio Sierra Leone. Try for it after 0630. . . . 3,995-Halfway around the world are the Solomon Islands. An exotic catch, and not really that tough if you find the right morning, say around 0800 to 1000, is the Solomon Islands Broadcasting Service . . . 4,845—How about taking a crack at a couple of Latin American outlets? Not for the rank beginner, but not among the hardest Latins to log is Radio Fides in Bolivia. It is being heard evenings until 0330 sign off. . . . 4,990—Radio Barquisimeto, a Venezuelan station, shouldn't elude you during the evening hours if you're game. You should be able to pick out the Spanish identification. . . . 6,100-If you should hear English spoken while tuning this frequency during the afternoon, say around 2230 for those in the eastern part of the country, it may be the Nigerian Broadcasting Corporation's station at Maiduguri. It shifted frequency from 4,900 not long ago. . . . 9,550-Radiodifusion-TV Belge in Brussells is one of those European outlets not in everyone's log book. Listen to its English program at 0050. . . . 11,740-Ceylon officially is Sri Lanka now, but its station still announces as Ceylon Broadcasting Corporation at 1100 sign on.

(Credits: Rich d'Angelo, New York; Gerry Dexter, Wisconsin; Bill Berghammer, New York; Eric Herson, Ohio; Dan Jamison, Virginia; North American Short Wave Association, Box 989, Altoona, Pa. 16603)

Backtalk. Steve Johnson, Joliet IL, does his DXing with an eight-band portable receiver, which allows him to combine his two favorite hobbies, SWLing and vacationing. When Steve travels, along goes his receiver for some onthe-road DXing.

One of his Latin American catches is Radio Nacional in Nicaragua, and Steve asks about

the station's address.

OK, Steve, send your reception report to Douglas Amaya, Director Artistico, c/o Radio Nacional de Nicaragua, Apartado 1371, Managua, Nicaragua, Hope you get a OSL!

An eight-hour graveyard shift as a police-sheriff radio dispatcher in a small town gives Michael Miller of Cathlamet WA, plenty of free time for DXing. One nice piece of DX Mike logged during the long lonely hours before dawn is *Radio Vila* in the Pacific New Hebrides Islands on 3.945 kHz.

Rick Morgan, Statesville NC, has a problem. He wrote DX Central to report that several of his prize QSLs were damaged when he removed them from some poster board he'd tacked to the wall of his room.

"Will stations replace these old QSLs," Rick asks?

While I think you'll have better luck if you listen for the stations again and send new reports, at least one DXer I know who had a similar problem—his cat ate one of his prized QSLs—requested a duplicate card from FEBA, the Far East Broadcasting Associates station on the island of Sevchelles, and got it!

Canada's only major hobby club, the Canadian International DX Radio Club, the subject focused in DX Central's spotlight this month, just celebrated its tenth birthday this past summer.

Its monthly bulletin, the Messenger covers most phases of DXing and recently took on a new look, "The Social Look." This friendly bunch of guys tab their organization "The Club with the Sociable Difference." It has well over 200 members and its bulletin has plenty of interesting items for all members, from the new hobbyist to the seasoned DXer.

If you'd like to join CIDXC, or would like more information about the club, use the handy form below. Send it directly to CIDXC, though, not DX Central.

ntantantang sagan masalang at mang at

CANADIAN INTERNATIONAL DX RADIO	CLUE
169 Grandview Avenue	
Winnipeg 16, Manitoba, Canada	

I read about CIDXC in ELEMENTARY ELECTRONICS
"DX Central Reporting." (Please check one:)

☐ I want to join. I am enclosing \$5 for one year's membership. (\$7.50 for first class mail)

☐ Please send me more information about CIDXC.

Name:

Address:

City:

State:

ZIP.

ATTENTION. READERS

Why not send a picture of you and your DXing equipment. Any clear photograph will do, but we prefer to see you at your "rig." Along with the picture, tell us a little about yourself and your activities.


# Revox with Dolby

Continued from page 60

duced to simplify threading.) In place of the switch are two controls for Dolby recordlevel calibration of both recording channels. In typical use you would simply set the tape-monitor switch to CAL and adjust the Dolby-level controls for a zero-VU reading on the meters. That's the whole Dolby alignment procedure.

Space Maneuvers. Since the Dolbyized Revox A77 has both record and play Dolby equalizers, so you can simultaneously play back the de-procesed recording, a lot of space was required under the deck. The standard A77 already had space for prewired sockets that accommodated plug-in power amplifiers. The sockets were also prewired to two speaker-output jacks on the connection strip along the top edge of the rear apron. You will find that on the Dolby model the holes for the jacks are now plugged, as the Dolby printed-circuit boards utilize the space reserved for the power amplifier plug-ins. This arrangement retains all the conveniences of the standard A77 such as plug-in record and play amplifiers and complete user access to the bias and equalizer adjustments.

Great Performance. The non-Dolby performance is just as it was for the standard model: superb. The only thing the Dolby does is to reduce the noise level to a rockbottom -62 dB narrow band, which is superior to the signal-to-noise ratio of many



FILTER SWITCH

Adjacent to the record-level controls is the filter-selector switch, which is needed to prevent the FM-pilot leakage from a receiver from interfering with the Dolby system. The hand-feed lever that moves the tape against the play head is retained on the Dolby A77.

non-Dolby full-track professional recorders. In order to obtain this excellent signal-tonoise ratio you must keep in mind that the A77 is a professional machine and has professional VU-meter calibration: zero VU is 10 dB below tape saturation (3% THD) and you need not reduce the recording level to avoid peak-signal distortion. On the A77 you ride signal peaks right up to "zero VU," and an occasional peak can go above zero VU.

Summin up. Even if the \$879 price tag of the Dolby A77 is too rich for your budget, we suggest you listen to one at your local hi-fi showroom just to enjoy truly magnificent sound quality. 

# 4-Channel

Continued from page 78

Admittedly, both examples are oversimplifications, but they do illustrate what you are likely to encounter in your particular listening environment, and some methods to optimize the sound distribution.

Applying the principles of Figs. 3 and 4 to a 4-channel discrete system usually works well, primarily because the separation between speakers is maximum; you will always get the feeling of surround-sound. While SQ is supposedly also surround-sound, its sharply reduced separation can easily be turned into surround-mono in a reverberant room. Greater SO separation can be obtained two ways: (1) move the speakers further away from the listening area in a "dead" room, or (2) in a reverberant room, rotate the speakers slightly, just enough so the reverb path does not come straight back at you from the walls opposite the speakers.

If you have one of the newer "logic" type SO decoders, you will not have as much problem with reduced SQ separation because the decoder's logic circuits automatically reduce the gain of the three "weaker" channels, thereby creating the illusion of greater separation. (The effect is buried in what is conveniently excused as "psychoacoustics.") It might not be "real" 4-channel surround-sound—if such actually exists, but it is a most pleasant effect.

If your listening environment is such that (Continued on page 102)


# CB ACCESSORIES

Continued from page 40

nal). Such interference can attack TV reception on nearby receivers. If you're accused of TVI, first check for correct adjustment of filters which may already be installed in the rig. If this fails to cure the problem, one of the external filters in the marketplace may help. Low-pass filters for CB run about \$6 to \$10 and are placed in the coaxial cable near the rig. These units pass all frequencies below about 40 MHz to allow the CB signal to pass to the antenna, but attenuate the second harmonic on 54 MHz.

Another type of filter, the high-pass, is designed to reduce the direct entry of the 27 MHz CB signal (not the second harmonic) into the TV set. It's connected at the antenna terminals of the TV receiver and passes signals above 52 MHz. One model that's been on the market longer than most is the Drake High Pass Filter which retails for \$5.95.

Just don't fret! There is an antenna mount made for your set of wheels. Antenna Specialist makes these— Circle No. 58 on Reader Service page 17.



e/e CB 10-CODE	10 22 Stand by	
10-1 —Receiving poorly	10-23—Stand by 10-24—Completed last assignment	
10-2 —Receiving well	10-25—Can you contact?	
10-3 —Stop transmitting	10-26—Disregard last information	
10-4 — OK, Message received	10-27 1 am moving to Channel	
10-5 —Relay message	10-27—I am moving to Channel 10-28—Time is up for contact	
10-6 —Busy. Stand by	10-30—Does not conform to FCC Rules	
10-7 —Out of Service. Leaving air	10-30 Livillariya yay a radio abadi	
10-8 —In service, subject to call	10-32—I will give you a radio check	
10-9 —Repeat message	10-33—Emergency traffic at this station	
10-10—Transmission completed,	10-34—Trouble at this station. Help needed 10-35—Confidential information	Ť,
standing by	10-36—Correct time is	
10-11—Talking too rapidly	10-37—Wrecker needed at	
10-12—Visitors present	10-39 Ambulance needed at	
10-13—Advise weather/road conditions	10-38—Ambulance needed at	
10-14—Read Kathi's CB Carousel in e/e	10-39—Your message delivered	~*
0-16—Make pickup at	10-41—Please tune to Channel	
0-17—Urgent business	10-42—Traffic accident at	
10-18—Anything for us?	10-43—Traffic tieup at	
<b>0-19</b> —Nothing for you. Return to base	10-44 have a message for you (or )	
0-20—My location is	10-45—All units within range please report	
0-21—Call by telephone	10-50—Break Channel	
0-22—Report in person to	10-60—What is next message number?	
0-22-Report in person to	10-62-Unable to copy. Use phone	

# Newscan

Continued from page 25

all contemporary pacemakers fail in less than two years, and none have logged four years of operation. In addition to promoting peace of mind for the patient whose well being depends upon an artificial heart timer, the extended-life devices now in pilot production could dramatically reduce expense and inconvenience to the patient. At present, such patients must submit to chest surgery at frequent intervals within the reliability life-span of present pacemakers.


About 50,000 persons now depend upon pacemakers. It is estimated that an additional 5,000 to 10,000 will join their ranks annually as the reliability and longevity of the device is increased.

#### LOOKING FOR TROUBLE

Five complete Stormfinder radar systems that can pinpoint storms up to 250 miles away form a new typhoon detection and warning network for the Philippines. The radars are installed at San Mateo, Basco Island, Daet-Camarines Norte, Cebu and Cuyo. The Stormfinder, made by Raytheon, is a type of radar used extensively by the U.S. Weather Bureau, Navy, and Air Force to aid detailed storm forecasting. Similar units have also been purchased by the U.N. World Meteorological Organization and the


TATOTORINA DATA DATA DATA DELLA DELLA DELLA DATA DA DA
10-67—All units comply
10-70—Fire at
10-71—Proceed with transmission in
sequence
<b>10-73</b> —Speed trap at
10-75—You are causing interference
10-77—Negative contact
10-81—Reserve hotel room for
10-82—Reserve room for
10-84—My telephone number is
10-85—My address is
10-89—Radio repairman needed at
10-90 I have TVI
10-91—Talk closer to mike
10-92—Your transmitter is out of
adjustment
10-95—Transmit dead carrier for 5 seconds
10-99—Mission completed, all units secure
<b>10-200</b> –Police needed at
NOTE: Any 10-Code signal may be reversed by

stating it as a question. For example: 10-20? Would mean "What is your location?", or 10-36? would mean "What is the correct time?"



Each radar has a 12-foot diameter parabolic reflector antenna enclosed in a fibre glass radome. The display, on three scopes, presents a composite picture of an entire weather front over a 200,000 square mile area. Storms up to 250 miles away can be detected and tracked. The radar also distinguishes hail, rain, and snow and indicates the intensity of each in any storm development.

The Raytheon Stormfinder radar can probe (Continued on page 104)



Stormfinder radars are checked out at Raytheon Company's North Dighton, Mass. plant before shipment to Manila where they were installed at five locations to provide a storm warning network for the Philippines.

# 4-Channel

Continued from page 99

much of the surround-sound effect is being lost regardless of how the speakers are arranged and oriented, try to move them in as close as possible so as to provide the highest ratio of direct-to-reverberant sound at the listening location. Since reverb tends to blend the higher frequency sounds from the four speakers (and it is the higher frequencies that are directive), reducing the blend by increasing the direct/reverb ratio often creates the illusion of greater separation, though it will also tend to make the sound slightly flatter, or lacking brilliance. (Again psychoacoustics!)


But just as you would want to reduce the reverberation blend for SQ, so would you want to boost the blend for derived ambient sound. Why? Because derived ambient is supposed to simulate the concert hall, or rock club. Now, when was the last time you attended a live anything and heard the sound from anywhere's other the front? The ambient sound of the hall—the reflections from the walls, floor, ceiling, furniture, and the absorbtion by the audience. create a vague spaciousness and overall tone quality we might define as "warm," "cold" or maybe "full bodied." Whatever the ambient sound does, it does not change the point or origination of the sound source. which is up front. (Yes, there are a few halls where a few seats appear to get their sound from the right and/or left side.)

Most speaker recommendations for ambient sound place the speakers as shown in Fig. 2, with the ambient "rear" speakers literally pouring the sound into the listener's ears. Just forget for a moment that nowhere does the ambient sound pour into the ear at a noticeable level, or from a specific direction. Consider, instead, that, depending on the record, the "rear ambient" might have considerable frontal energy and/or distortion in the form of "groove rattle" or intermod. Is this what you want?

Diffuse Ambient. Nothing in this world is going to duplicate a concert hall in your living room through speakers. At most, you will obtain a feeling of spaciousness which is a lot better than "standard stereo," and which might conceivably start to approach concert-hall realism. But you get this effect by diffusing the ambient sound either by a long path from the ambient speakers (which

are at a very low level), or by blending the sound via rear-wall bounce. Some typical speaker arrangements for a diffuse ambient sound are shown in Fig. 5. The pairs of ambient speaker are indicated as A/A and B/B'. Again, the arrangements serve only to illustrate a starting point. Regardless of the finalized speaker arrangement the balancing should be such that the ambient can barely be heard when the front speakers are off. While this is not going to "pour it down your ear" as it is done at a hi-fi showroom, after a few minutes of listening you will note a general depth to the sound field, with the sound orientation at the front where it belongs. In the long run, properly diffused and balanced rear ambient is the most eniovable of all the 4-channel formats.

Lastly, we should point out that most all sounds in life have a specific orientation or direction. Even the ear-damaging sounds of low-flying commercial jetliners have a recognized point of origin, even when we are feeling pain. The failure of most 4-channel speaker arrangements and sound-field balancing is that the subconscious, expected sound orientation is disturbed. While the overall immediate (short-term) effect might be spectacular, it either wears quickly or the listener perceives less than standard stereo in terms of overall musical performance. However you arrange and levelbalance your speakers for any 4-channel system, certain sounds should retain a familiar orientation: vocalists and soloists should be up front-predominantly up front. Of course there will always be the A & R man or engineer that sticks one vocalist left front, another vocalist right front and a chorus spread out twenty feet across the rear. Just buy another record; it's simply another version of stereo ping-pong-and that ain't 4-channel sound.



102

# READER SERVICE PAGE

- The Editor of ELEMENTARY ELEC-TRONICS offers readers an easy way to get additional information about products and services advertised in this issue. Also, if you would like more information about any new product mentioned in our column "Hey, Look Me Over," it's yours for the asking. Just follow the instructions below and the material you requested will be sent to you promptly and at no cost.
- The coupon below is designed for your convenience. Just circle the numbers that appear next to the advertisement or editorial mention that interests you. Then, carefully print your name and address on the coupon. Cut out the coupon and mail to ELEMENTARY ELECTRONICS, Box 886, Ansonia Station, New York, N.Y. 10023. Do it today!

NOVEMBER/DECEMBER 1972

Void after March 31, 1973

# **ELEMENTARY ELECTRONICS**

Box 886, Ansonia Station, New York, N.Y. 10023

Please arrange to have literature whose numbers I have circled at right sent to me as soon as possible. I understand that this is a free service offered by the magazine.

	1	2	3	4	5	6	7	8	9	10
1	1 1	2	13	14	15	16	17	18	19	20
2	1 2	2	23	24	25	26	27	28	29	30
3	1 3	2	33	34	35	36	37	38	39	40
4	1 4	2	43	44	45	46	47	48	49	50
5	1 5	2	<b>5</b> 3	54	55	56	57	58	59	60
6	1 6	2	63	64	65	66	67	68	69	70

• Please limit circled items to 12 maximum.

Name (Print Clear	y)		
Address			
City	State	Zip Code	

. (Continued from page 101)

into and beyond the center of a hurricane or typhoon to aid forecasters in evaluating its intensity and plotting its advance. The radar operates in the S-Band (2700-2900 MHz) with a power of 500 kilowatts.

#### Ask Hank

Continued from page 26

to say "10-4, etc.". Tune slowly, and use an outdoor antenna .You'll need separate units for each band.

#### **Nutty Question**

What's a wire nut?

—B.X.C., Boulder CO Electricians use wire nuts to insulate twisted connected solid copper wire in junction and outlet boxes. They are usually black (white and red are common) cones with a hole in the base. The twisted bare wires are inserted into the wire nut and then the nut is threaded on until it is secure and the plastic shell covers the insulation's ends. The resulting job is much neater than black electrical tape joints and much safer.

#### Shiny Ring

The commutator of a used DC motor (taken from a car's fan assembly) has a shiny ring. Is this okay?

-K.F., Dallas TX

Sure is! What you should watch out for is uneven marking in the brush run area—that's the shiny ring. Also, is the commutator grooved by the brushes? If so, throw it out. A final check—if the brushes are worn down, replace brushes.

#### An Old One

I need a schematic for an old Howard radio. Do you know where it is possible to get one?

—G.H., Rockville MD

Individual schematics for television sets and radios dating back to the 1930's are available from Supreme Publications, 1760 Balsam Road,

Highland Park IL. Radio schematics cost \$1.00, TV schematics cost \$1.50. Please be sure and give the model number when you order schematics. By the way, I had an old Howard as my first SW receiver. It's circuit was simple and my local radio repairman (before TV) tuned it up for me.

#### Ding-a-Ling

Is there a way to buck up the two batteries I use in my telephone circuit so the phones can be about one quarter of a mile apart?

—L.S., Bell Buckle TN Sure, run as heavy a line as possible from one point to the other to reduce line losses. In fact, use several wires in parallel. For the return leg use the ground. Connect one side of the phones to a water pipe at both ends—should work fine. Tossing in some extra dry cells will give you some extra push, but don't do it if volume is sufficient.

#### A Weirdo

I have a TV flyback transformer I would like to operate from the 110-volt line. Is this possible?

—T.H.A., Plantation FL

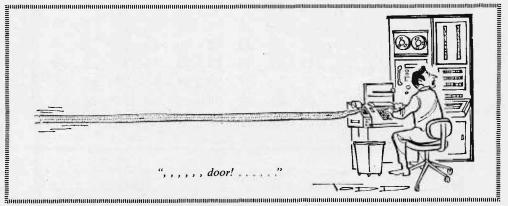
No. It is vastly different from a conventional power transformer. Flyback operate at 15 kHz and will burn up at 60 Hz.

#### Police Frequencies

I'd like to know the police frequencies in my hometown. Can you help me?

—I.P., Springfield MS

The Communications Research Bureau can supply just about all the police frequencies for any area in the United States. Just send them \$2.00 and give the region you are interested in. Mail to P.O. Box 54, Commack NY 11725.



# DON'T BUY A

# **UNTIL YOU BUY A COPY OF**



"I used AutoFacts and I estimate I saved over \$450 on a new car." D. L. Gabree Somerville, New Jersey

AutoFacts, a new consumer car pricing guide, gives you the knowledge that can save you up to \$1,000 on a new car!

In AutoFacts you find a complete listing of dealer's cost on all U.S. make cars and options.

Quickly and easily you compare prices of makes and models and price out the car for your pocketbook.!

KNOW WHETHER YOU'RE BEING OFFERED A GOOD DEAL OR NOT!

AUTOFACTS MAKES YOU A **SMARTER CAR BUYER!** 



### SPECIAL BONUS FOR AUTOFACTS READERS!

\*How to get a new car for only \$125 over dealer's cost.

Through the United Auto Brokers' Car/Puter organization, you can take delivery, without delay, of a brand new car for just \$125 over cost. Your purchase includes freight and pre-delivery service. You take delivery of a new car of your choice from a local dealer and you get the same new car warranty and service as if you had paid full list. The Bonus Coupon in your AUTO-FACTS entitles you to a 20% discount off the Car/Puter 48-hour computerized service that helps you make the best new car deal on your own. \* Certain limited production or specialty models priced higher. Some foreign models not available.

## **ACTUAL 1973 NEW CAR PRICES** COMING SOON ON YOUR NEWSSTAND NOW ON ALL LEADING NEWSSTANDS -**FALL/WINTER EDITION USED CAR PRICES**

ينه فقي بيبية سندر بسه بسه بدنت لينب ويبه كالأن كالأن كالأن السائد الما كالأن كالأن	الله السائمية على البين البين الله المدر الإلا إليه الله منه بليه إلين إليه عبي المدرية
If you prefer, complete and mail this coupon to	☐ I prefer a full year's subscription of five
Car/Puter's AUTOFACTS, Davis Publications,	issues (Actual '73 New Car Prices edition;
229 Park Avenue South, New York, New York	Fall/Winter Used Car Prices edition; Spring
10003.	'73 Revised New Car Prices edition; '73
□ Send Actual 1973 New Car Prices edition	Spring/Summer Used Car Prices edition;

Payment enclosed of \$1.50 plus 25¢ for postage and handling.

☐ Fall/Winter Used Car Prices Edition. \$1.50 plus 25¢ for postage and handling. Cashwith-order only.

NOTE: Write publisher for bulk rates. Add \$1.00 per issue for orders outside Continental U.S.A. and Canada.

issues (Actual '73 New Car Prices edition	n;
Fall/Winter Used Car Prices edition; Spri	ng
'73 Revised New Car Prices edition; '	73
Spring/Summer Used Car Prices edition	n;
Summer '73 edition of Estimated New C	Car
Prices.)	

name	(please print)	
address		
city	state	zip code

# Market Place

Classified Ads 65¢ per word, each insertion, minimum 10 words, payable in advance. To be included in the next available issue of ELEMENTARY ELECTRONICS, copy must be in our New York Office by October 1st. Address orders to R. S. Wayner, Manager, Classified Advertising. ELEMENTARY ELECTRONICS, 229 Park Avenue South, New York, N. Y. 10003.

#### ADDITIONAL INCOME

CASH for Photograph taken this summer. Detailed reports tell how. \$1.00. Powers, 7908 South East Flavel. Portland, Oregon 97206.

#### BOOKS AND PERIODICALS

WILDERNESS Living! Survival, Guerrilla Warfare, Hunting, Firearms, Self-Defense, Books—Vital, Fascinating, Extraordinary! Free Catalog, Adobe Hacienda, Route 3, Giendale, Arizona 85301.

#### **BUSINESS OPPORTUNITIES**

I made \$40,000.00 Year by Mailorder! Help others make money! Start with \$10.00—Free Proof: Torrey, Box 318-T, Ypsilanti, Michigan 48197.

MAKE Magnetic Signs. Big profits. Details. Universal, Lenora, Kansas 67645.

1000% PROFIT Bronzing Keepsakes. Free Literature. NBC, Box C-4-0, Coral Springs, Florida 33065.

MAILORDER: How to prepare your own catalog for pennies! Free catalog! Obie-BHK, Brooklyn, New York 11219.

WE NEED GINSENG GROWERS! \$3,-00-\$30,000 annually! We Buy Your Crop. Send \$2. For seed sample and information. Glass's Ginseng Exchange, Box 336. Rochdale Station, Jamaica, N.Y. 11434.

FREE BOOK ''999 Successful, Little-Known Businesses.'' Work Home! Plymouth BHK, Brooklyn, New York 11218.

\$100 WEEKLY possible addressing, mailing. Sparetime. Free details. Send self addressed stamped envelope. Newby. Box 277177-SM, San Antonio. Texas 78227.

I'VE got the horseraces beat! Proved over four years. Will reveal, STRAUSS-BNK, Brooklyn, New York 11219.

\$1,000-\$10,000-\$25,000 and more available in venture capital to start your own business. Details \$2.00. National Investment, Box 7212PA, Chicago 60680.

HOME BUSINESS-Exciting Opportunity. Details Free, Continental Associates, Box J182, Lake Katrine, New York 12249.

OPPORTUNITY MAILS EQUAL M-O-N-E-Y 25¢, Ramond Brooks, Box D7147, St. Petersburg 33734.

ASK For Money (Never Repay), International, 2148 Lawrence Dr., Benton Harbor, Michigan 49022.

FREE CATALOGUE listing low cost books on money making opportunities, self improvement and many Distinctive Gifts, Tena's Sun Country Shop. Dept. 10DC Comstock, El Paso, Texas 79994.

RACING Editor. 45 years racetrack experience, reveals first time "My Four Winning Systems." KEARNEY-BNK, 30 East 42nd. New York 10017.

#### DO-IT-YOURSELF

SOLID STATE & HOBBY CIRCUITS MANUAL \$1.95 postpaid to your door. The new Manual HM 91 offers over 400 pages of circuits for the hobbyist, engineer, experimenter and do it yourself kit builder. HURRY—Supply limited. Free catalog. FRAZER & ASSOCIATES, 3809 Surfwood Rd., Mallbu, Calif. 90265

ELECTRONIC Bandit, Las Vegas style slot machine fun game. 115vac Operation. Plans. Instructions \$3.00. Louis Munson, 4523 Roslyn, Wilmington, Delaware 19804.

#### EDUCATION & INSTRUCTION

UNIVERSITY Degrees By Mail, Free Information, Norman, Dept. 63, Box 3199, Pasadena, California 91103.

UNCOVER your hidden musical talent. Read music in one evening. New Scientific method shows you how. \$3.95 Ppd. HAREWOOD, 146 E. 40, Brooklyn, N.Y. 11203.

AVIATION ELECTRONICS TECH-NICIAN-Prepare for exciting career in new field of "Avionics". Train at nation's largest aeronautical school. Indicate if eligible G.I. Benefits. Spartan Airschool, International Airport, ML, Tulsa. Okiahoma 74151.

HIGH SCHOOL DIPLOMA for adults. Earn State Diploma. Accepted by Civil Service, business, colleges. Low Cost. No tedious study. Money-back quarantee. Details: H-S Program, Suite 25 24, 1221 Avenue Of Americas, New York, N.Y. 10020.

DEGREES-CORRESPONDENCE. Fundamental Bible Seminary, P.O. Box 942, Elk City. Oklahoma 73644.

#### ELECTRICAL EQUIPMENT & SUPPLIES

LASER-PARTS and supplies for all types: Gas, dye, crystal and etc. We also carry electronic and optical components, Please specify need, Laser & Optics Incorporated, 13009 Fairford Avenue. Norwalk, California 90650.

#### GIFTS THAT PLEASE

GIFTS THAT PLEASE Young and Old. Send now for FREE 32 Page Catalog. RAE'S GIFTS, 3229 Seymour Avenue, New York, New York. 10469.

CHRISTMAS! Don't Fight the Crowds. Free gift catalog. Lewis, 20 Gay Street. Westwood, Massachusetts 02090.

RAILROAD Rail Book-Ends! \$15.95 Unusual Gift, Catalog 10¢. DeFerrari, 274 Emerson, Bronx, New York 10465.

GIFTS for all occasions. Free catalog! Lawson's Quality Mdse, 403-F Harding, Lyndhurst, New Jersey 07071.

#### INVENTIONS WANTED

WE either sell your invention or pay cash bonus. Write for details. Universal inventions, 298-3, Marion, Ohio 43302.

#### MACHINERY, TOOLS & SUPPLIES

WOODCARVERS Supply, 3112 West 28th Minneapolis, Minn., 55416 Catalog 50€.

#### MISCELLANEOUS

DIPLOMAS!!! LICENSES!!! CERTIFI-CATES!! 40 Different Documents. Samples 10¢. Filforms, Box 1332-JA, Albany, New York 12201.

#### MONEYMAKING OPPORTUNITIES

MAKE BIG MONEY raising Chinchillas, Cavies, Rabbits for us. Catalog 25¢ Keeney Brothers, New Freedom. Penna. 17349.

HOW MUCH does being your own boss or making \$25,000.00 per year interest you? The Warner breakthrough in the Engraving field could be your future. Write: Warner, Room EC-107-BL, 1512 Jarvis, Chicago, Illinois 60626.

MAKE \$1.00 PER SALE selling engraved metal Social Security plates. FREE SALES KIT. Engravaplates. Box 10460-202, Jacksonville, Florida 32207.

GUARANTEED INCOME-at home. Details \$1.00 refundable. Chinchilla, 11DC, Port Richey, Florida 33568.

EARN AT HOME Addressing Envelopes. Write: Walker's, 5302 First St. Northwest, District of Columbia 20011.

IT Aint Sinful To Be Rich! Send 10¢ postage. Free Information. Fe-Jon, Box 3372A, Pasadena, California 91103.

MEN-WOMEN; Show Sample, Write Orders. Keep \$1.00 commission from each \$2.00 sale. Everyone a prospect. For Free sample and kit, Write: Lifetime Metal Security Cards. Box 24589-F. Raleigh, North Carolina 27611.

#### OF INTEREST TO WOMEN

FREE Catalog. Many pages of nice gifts for those special friends. Behrens Mail Order, Dept.-2, 5710 Trendale. Houston, Texas, 77017.

#### OFFICE EQUIPMENT & SUPPLIES

ANALOG COMPUTERS, PLANS, KITS. Economical, practical. Catalog \$2.00 (refundable). Fernwood, Box 2005EE, Lynnwood, Wa. 98036.

#### **PERSONAL**

ELIMINATE Debts Without Borrowing! Particulars 25¢. Helper. Box 9308, No. Hollywood, California 91609.

ORIENTAL FRIENDSHIP! Photographs, descriptions, questionnaire, brochure, details, \$1.00. INTER-PACIFIC, Box 304SC, Birmingham, Michigan 48012.

RECORD Telephone Conversations Privately-Automatically. Leave recorder unattended. Robert's, Box 49EE, Parkridge, Illinois 60068.

# THERE IS NO CHARGE FOR THE ZIP CODE—PLEASE USE IT IN YOUR CLASSIFIED AD

# CLASSIFIED MARKET PLACE-Cont.

#### PERSONAL-Cont.

TATTOO Removing Chemical Do-ityourself Method. Free Details: Atlanta Company, 907 D Beachpoint, Pickering, Omtario.

#### PHOTOGRAPHY—PHOTO FINISHING

SAVE HUNDREDS OF DOLLARS!!!
Make Your own S & M Densitometer. Send
\$3.00 for detailed drawings and instructions. A must for successful photography
in your darkroom. Order direct from.
S & M Instruments, Dept. EE11, 229
Park Avenue South., New York, N.Y.

#### PLASTICS & PLASTIC PRODUCTS

POLYURETHANE in your Future. Sample and Informative booklet \$4.95. Urethane Applicators, Box 149, New Milford, Penna 18824

CASTOLITE pours like water, hardens like glass without heat. Crystal clear, colors. Embed natural flowers, photos, coins, anything; in paperweights, keytags, deskets; for gifts, profits Make flexible molds of your own designs over any pattern, any size. Cast reproductions in Castolite, candlewax, plaster, cement. Manual 256, CASTOLITE, 72L/EE, Woodstock, Ill. 60098.

#### RADIO & TELEVISION

TV TUBES 36¢ each. Send for Free 48 page color catalog. Cornell, 4217-W University, San Diego, California 92105.

"DISTANCE One Tuber" Handbook-50¢. 15 Distance one tube plans 25¢. 18 Crystal plans-50¢. Catalog-25¢. refundable. Laboratories, 1477-G. Garden Grove, Calif. 92642.

C B LOWEST Prices Catalog 15¢. Puget Sound R/C. 4230 Hoff Rd. Bellingham, Washington 98225.

#### REMAILING SERVICE

DALLAS Remails 25¢. Economical. Receiving-Forwarding. Nortex, Drawer 430, Weatherford. Texas 76086.

NORTH POLE. Christmas Remails, Cards. Letters. Packages. Mailed from North Pole. \$1.00. Jonnex. Box 163. Fairbanks, Alaska 99707.

THERE is no charge for the Zip Code. Please use it in your Classified Ad.

#### SCIENCE & CHEMISTRY

ANTIGRAVITY DEVICE, Brochure 35¢. AGD. Box 3062-EE, Bartlesville, Oklahoma 74003.

#### SUPER NATURE TABLETS

NO man should be a sexual weakling or failure, for virile Powers can be made to Respond at Will. I have The Amazing Superior Tonic Tablets. Pep for all the things you want to do. 30 for \$3.00. Nina of Germany, 324 So. First Street, Alhambra. California 91802.

# TREASURE FINDERS—PROSPECTING

DISCOVER AMERICA'S FASTEST GROWING HOBBY, White's Electronics, Inc., would like to send you-absolutely FREE, their 42 page, fact-filled catalog on Mineral and Metal Locating Equipment. Amateurs or Professionals select from world's largest line of metal detectors, priced as low as \$79.50, up. Detect Gold, Silver. Copper-Nuggets, Coins, Jewelry, etc. Budget terms available. For your convenience we have three major factory locations in the U.S. and Canada, as well as over 1,000 authorized dealers to serve you. See your local Yellow Pages, under 'Metal Locating Equipment', or write: White's Electronics, Inc. Room No. 399, 1011 Pleasant Valley Road, Sweet Home, Oregon 97386-Elk-Air Industrial Park, Dexter Drive, East, Elkhart, Indiana 46514 or White's Electronics Ltd. 33784 Hazel Street. Abbotsford British Columbia, Canada.

# FOR GREATER CLASSIFIED PROFITS, RESULTS AND SAVINGS

Place your ad in one of our SPECIAL COMBINATIONS: Business, Science & Mechanics, or Davis Combination. Each Combination is designed to give your ad the largest audience available. For further information write to R. S. Wayner, Manager, Classified Advertising, Science & Mechanics, 229 Park Avenue South New York, N.Y. 10003.

## INDEX TO ADVERTISERS

	ADER ADVERTISER RVICE NO.	PAGE NUMBER
32	Ameco Avanti Research, Inc. Autofacts	105
	Bell & Howeil Schools	
18 3 28 4 19 12 20 24 30 5	Circuit Specialists Cleveland Institute of Electronics 108 Cobra Div. of Dynascan Cornell Electronics Cortlandt Electronics EDI Edmund Scientifie Eico Electronics Electra Co. Div. of MASCO Corp. Electro-Voice	
6	Fair Radio Sales	22
п	Gratham School of Engineering	16
-1	Heath Co	
21 9	I.C.SInternational Crystal	
8	E.F. Johnson	f0
10	Kedman Co	18
7	Lafayette Radio	19 & 20
26 29	McGee Radio Co	16
13 14	National Radio Institute	54-57
27	Olson Electronics	21
23 25	Photolume Corp. Progressive Edu-Kits, Inc	4th Cover
31 15 22	R.C.A. Institute Radio Shack Tab Books TDK Electronics	
16	Western Radio	22
17	Xcelite Co	18

## **Bookmark**

Continued from page 82

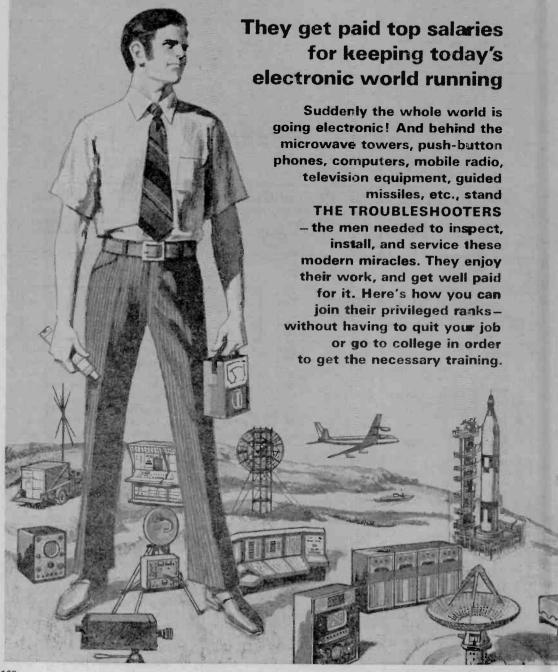
ating techniques possible. That's what makes Radio Amateur Operating Handbook, by Marshall Lincoln, W7DQS, so very important to all hams. The handbook's objective is to assist the ham operator in understanding and mastering the methods which have been developed through years of experience by many thousands of other amateur radio operators. This completely new



Soft cover 160 pages \$4.95

Radio Amateur Operating Handbook is not a technical book on electronics, but a practical easy-to-read publication encompassing all facets of on-the-air operating activities. Published by Editors and Engineers, a division of Howard W. Sams & Co., Inc., 4300 West 62nd St., Indianapolis IN 46268. For more information, circle No 56 on Reader Service page.

# Join "THE TROUBLESHOOTERS"



Just think how much in demand you would be if you could prevent a TV station from going off the air by repairing a transmitter ... keep a whole assembly line moving by fixing automated production controls . . . prevent a bank, an airline, or your government from making serious mistakes by servicing a computer.

Today, whole industries depend on Electronics. When breakdowns or emergencies occur, someone has got to move in, take over, and keep things running. That calls for one of a new breed of technicians — The Trouble-

shooters.

Because they prevent expensive mistakes or delays, they get top pay - and a title to match. At Xerox and Philco, they're called Technical Representatives. At IBM they're Customer Engineers. In radio or TV, they're the Broadcast Engineers

What do you need to break into the ranks of The Troubleshooters? You might think you need a college degree, but you don't. What you need is know-how—the kind a good TV service technician has—only lots more.

# Learn at Home . . . In Your Spare Time

As one of The Troubleshooters, you'll have to be ready to tackle a wide variety of electronic problems. You may not be able to dismantle what you're working on - you must be able to take it apart "in your head." You'll have to know enough Electronics to understand the engineering specs, read the wiring diagrams, and calculate how the circuits should test at any given point.

Learning all this can be much simpler than you think. In fact, you can master it without setting foot in a class-

room ... and without giving up your job!

For over 37 years, the Cleveland Institute of Electronics has specialized in teaching Electronics at home. We've developed special techniques that make learning easy, even if you've had trouble studying before. Our AUTO-PROGRAMMED® Lessons build your knowledge as easily and solidly as you'd build a brick wall - one brick at a time. And our instruction is personal. Your teacher not only grades your work, he analyzes it to make sure you are thinking correctly. And he returns it the same day it is received, while everything is fresh in your mind.

# The Science of the Seventies

To keep up with the latest developments, our courses are constantly being revised. CIE students receive lessons in Field Effect Transistors, Digital Switching Units, Microwave Systems, Lasers, Binary Coding and Computer Arithmetic

In addition, CIE offers an exciting Electronics Technology with Laboratory course that includes 161 space-

Learn By Doing... Electronics Technology with Laboratory Course teaches you the fundamentals Using space-age components and testing techniques you will apply the principles you learn ... actually analyze and troubleshoot modern electronics equipment age components to let you perform 242 fascinating electronics experiments. You learn the "how" as well as the "why" of Electronics . . . the Science of the Seventies. Many leading companies use CIE courses to train their own employees who are working on the latest electronic equipment.

# Get an FCC License — or Your Money Back!

Two-way mobile work and many other types of troubleshooting call for a Government FCC License, and our training is designed to get it for you. But even if your work doesn't require a license, it's a good idea to get one. Your FCC License will be accepted anywhere as proof

of good electronics training.

A good way to prepare for your FCC exam is to take a licensing course from CIE. Our training is so effective that, in a recent survey of 787 CIE graduates, better than 9 out of 10 CIE grads passed the Government FCC License examination. That's why we can offer this famous Money-Back Warranty: when you complete any CIE licensing course, you'll be able to pass your FCC exam or be entitled to a full refund of all tuition paid. This warranty is valid during the completion time allowed for your course. You get your FCC License — or your money back

# Mail Card for 2 Free Books

Want to know more? Then fill out and mail reply card or coupon today. We'll send you our two FREE books on opportunities in Electronics. For your convenience, we will try to have a representative call. Act now, and get a high-paying job that much sooner.

# APPROVED UNDER G.I. BILL

All CIE career courses are approved for educational benefits under the G.I. Bill. If you are a veteran or in service now, check box for G.I. Bill information.

# Cleveland Institute of Electronics, Inc.

1776 East 17th Street, Cleveland, Ohio 44114

Accredited Member National Home Study Council

1776 East 17th	Street, Clevelan	a, Onio 44 III
Please send me your tv 1. Your school catalog. 2. Your book on "How T	"Succeed in Electronics	s." C License."
I am especially intereste  Electronics Technology  Electronic Communications		First Class FCC License Electronics Engineering
Name	(PLEASE PRINT)	
Address		
City	State	Zip
Veterans and Se	rvicemen: G.I. Bill information	

CIRCLE NO. 3 ON PAGE 17 OR 103

# ILD 20 RADIO

and Electronics Circuits

# PROGRESSIVE HOME RADIO-T.V. COURSE

Now Includes \* 12 RECEIVERS

\* 3 TRANSMITTERS

\* SQ. WAVE GENERATOR

SIGNAL TRACER

\* AMPLIFIER \* SIGNAL INJECTOR \* CODE OSCILLATOR \* No Knowledge of Radio Necessary

\* No Additional Parts or Tools Needed

\* EXCELLENT BACKGROUND FOR TV

SCHOOL INQUIRIES INVITED \* Sold in 79 Countries

# Training Electronics Technicians Since 1946 FREE EXTRAS

Reg. U.S. Pat. Off.

# . SET OF TOOLS

- SOLDERING IRON ELECTRONICS TESTER

- ELECTRONICS TESTER
  PLIERS.CUTTERS
  VALUABLE DISCOUNT CARD
  CERTIFICATE OF MERIT
  TESTER INSTRUCTION MANUAL
  HIGH FIDELITY GUIDE . QUIZZES
  TELEVISION BOOK . RADIO
  TELEVISION BOOK . RADIO
  TELEVISION BOOK
  TELEVISION BOOK
  CONSULTATION SERVICE . FCC
  AMATEUR LICENSE TRAINING
  PRINTED CIRCUITRY

# YOU DON'T HAVE TO SPEND HUNDREDS OF DOLLARS FOR A RADIO COURSE

The "Edu-Kit" offers you an outstanding PRACTICAL HOME RADIO COURSE at a rockeotrody of the more course of t

## THE KIT FOR EVERYONE

You do not need the sightest background in radio or science. Whether you are interested in Radio & Electronics because you want an interesting hobby, a well paying business or a job with a future, you will find the latter a worth-while investment. Many thousands of individuals of all

ages and backgrounds have successfully used the "Edu-Rit" in more than 79 countries of the world. The "Edu-Rit" has been carefully designed, step by step, so that state the "Edu-Rit" sullows not make a mistake. The "Edu-Rit" sullows not successful at your own rate. No instructor is necessary.

# PROGRESSIVE TEACHING METHOD

The Frogressive Radio "Edu-Rit" is the foremost educational radio kit in the world, and is universally accepted as the standard in the field of electronics training. The "Edu-Rit" uses the modern educational principle of "Learn by Doing." Therefore you construct, standard the provide an advertise the conting—all in a closely integrated provide an advertise trouble shooting—all in a closely integrated provide an advertise trouble shooting—all in a closely integrated provide an advertise trouble shooting—all in a closely integrated provide an advertise trouble shooting—all in a closely integrated provide an advertise trouble shooting—all in a closely integrated provides and provide and advertise to the "Edu-Rit" and provide an advertise to the "Edu-Rit" course to the "Edu-Rit" and the provides and acceptance of the provides and techniques. Gradually no build a more advanced radio, learn more advanced theory and techniques. Gradually no build a more advanced radio, learn more advanced through the professional Radio Technician.

Included in the "Edu-Rit" course are Receiver, Transmitter, Code Oscillator, Signal Transmitter and the "Edu-Rit" course are Receiver, Transmitter, Code Oscillator, Signal Transmitter and the "Edu-Rit" course are Receiver, Transmitter, Code Oscillator, Signal Transmitter and Signal Injector Circuits. These are not unprofessional wiring and soldering on metal chassis, and correction of radio construction known as "Printed Circuity;" These circuits operate on your regular AC or DC house current.

# THE "EDU-KIT" IS COMPLETE

You will receive all parts and instructions necessary to build twenty different regio and electronics circuits, each guaranteed to operate. Our kits contain tubes, tube sockets, variable, electrolytic, mica, ceramic and paper delectric parts and electrolytic mica, ceramic and paper delectric parts and electric collis, volume controls and switches, etc.

all mineral properties of the second parts of the

Progressive "Edu-Kits" Inc., 1189 Broadway, Oept/ 558DJ, Hewlett, N.Y. 11557

#### UNCONDITIONAL MONEY-BACK GUARANTEE

Please rush my expanded "Edu-Kit" to me, as indicated below: Check one box to indicate choice of mode!

Deluxe Model \$31.95

New Expanded Model \$34.95 (Same as Deluxe Model Plus Television Servicing Course and valuable Radio & TV Tube Checker).

Check one box to indicate manner of payment
I I enclose full payment. Ship "Edu-Kit" post paid.
I enclose 55 deposit. Ship "Edu-Kit" C.D.D. for balance plus postage.
Send me FREE additional information describing "Edu-Kit."

PROGRESSIVE "EDU-KITS" INC.

1189 Broadway, Dept. 558DJ, Hewlett, N. Y. 11557

CIRCLE NO. 25 ON PAGE 17 OR 103

# SERVICING LESSONS

You will learn trouble-shooting and servicing in a progressive manner. You will practice repairs will practice repair to you construct. You will learn symptoms and causes of frouble in home, portable and car radios. You will learn symptoms and causes of trouble in home, portable and car radios. You will learn how to use the professional signal Tracer, the constitution of the professional signal Tracer. The professional signal Tracer that the professional signal Tracer that the professional signal Tracer. The professional signal tracer will be able to do many a repair job for your friends and neighbors, and charge tees, which will are exceed the price of will help you with any technical problems you may have.

#### FROM OUR MAIL BAG

J. Statatits, of 25 Popilar Pl., waterbury, Conn., writes: "I have repaired several sets for my friends, and made money. The "Edu-Kit" paid for riself. I have repaired several sets for my friends, and made money. The "Edu-Kit" paid for riself. I have repaired to the set of your all and sent for your all repaired to the set of th

# PRINTED CIRCUITRY

At no increase in price, the "Edu-Kit" now includes Printed Circuitry. You build a Printed Circuit Signal Injector, a unique servicing instrument that can detect many Radio and TV troubles. This revolutionary new technique of radio construction is now becoming popular in commercial radio and TV sets.

A Printed Circuit is a special insulated chassis on which has been deposited a conducting material which takes the place of wiring. The various parts are merely plugged in and soldered to terminals.

Printed Circuitry is the basis of modern Automation Electronics. A knowledge of this subject is a necessity today for anyone interested in Electronics.