# ELECTRONICS& CONTROLL CONTROLL

June 1984 85p.

Multi-standard modem

**Emulators** 



DEFENCE SCIENTIFIC ESTABLISHMENT

3 SEP 1984

## Mireless World



TIN PTH

January 11 identification learning identifica



**Computer cassette recorder** 

**Cellular radio** 

 Australia
 A\$
 3.00
 Norway
 Nkr
 29.2

 Denmark
 DKr
 34.50
 Singapore
 M\$
 5.5

 Germany
 Dm
 7.00
 Spain
 Pts
 340.0

 Greece
 Dra
 220.00
 Switzerland
 SFr
 7.0

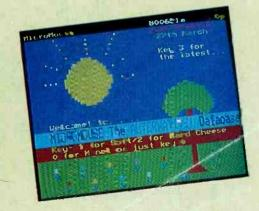
 Holland
 DFL
 8.50
 U.S.A.
 \$
 3.7

DEFENCE SCIENTIFIC ESTABLISHMENT

23 AUG 1984

PACE Commstar (EX A Hood 1983 O):0

(B) Copy to buffer (C) Load Buffer (C) Courset buffer (C) Save buffer (C) U) Wipe buffer (C) Wipe buffer (









The new microprocessor controlled EP8000 Emulator Programmer will program and emulate all EPROMs up to 8k x 8 sizes, and can be extended to program other devices such as 16k x 8 EPROMs, Bipolar PROMs, single chip microprocessors with external modules.

Personality cards and hardware changes are not required as the machine configures itself for the different devices.

The EP4000 with 4k x 8 static RAM is still available with EPROM programming and emulation capacity up to 4k x 8 sizes.

● EP8000 8k x 8 Emulator Programmer – £695 + £12 delivery ● BSC8 Buffered emulation cable – £49 ● SA27128 Programming adaptor – £69 ● SA25128 Programming adaptor – £69 ● EP4000 4k x 8 Emulator Programmer – £545 + £12 de-

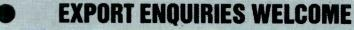
#### **FEATURES**

- Software personality programming/emulation of all EPROMs up to 8k x 8 bytes including 2704, 2708, 2716(3), 2508, 2758A, 2758B, 2516, 2716, 2532, 2732, 2732A, 68732-0, 68732-1, 68766, 68764, 2564, 2764. Programs 25128, 27128 with adaptors.
- No personality cards/characterisers required.
- Use as stand alone programmer, slave programmer, or EPROM development system.
- Checks for misplaced and reversed insertion, and shorts on data lines.
- Memory mapped video output allows full use of powerful editing facilities.
- Built-in LED display for field use.
- Powerful editing facilities include: Block/Byte move, insert, delete, match, highlight, etc.
- Comprehensive input/output RS232C serial port, parallel port, cassette, printer O/P, DMA.
- Extra 1k x 8 scratchpad RAM for block moving.

livery ● BSC4 Buffered emulation cable – £39 ● BP4 (TEXAS) Bipolar PROM Module – £190 ● Prinz video monitor – £99 ● UV141 EPROM Eraser with timer – £78 ● GP100A 80 column printer – £225 ● GR1 Centronics interface – £65

VAT should be added to all prices

#### DISTRIBUTORS REQUIRED •



**GP Industrial Electronics Ltd.** 

Tel: Plymouth (0752) 332961

Telex: 42513

Unit E, Huxley Close, Newnham Industrial Estate, Plymouth PL7 4JN

## Trackdown SWITCHMODE power supply

.Barlec-Richfield and SGS have the solution

#### SWITCHING REGULATOR



Available ex-stock

Cost effective

Short circuit protected

 Output over voltage protection

5.1v to 40v output

4A output current

Up to 160w output power

Programmable current limiter

Soft start

Reset output

● Precise (± 2%) onchip reference

Very few components

Switching frequency to 200kHz

Very high efficiency (up to 90%)

Thermal shutdown

 Remote inhibit and sync input

 Control circuit for crowbar SCR

For complementary evaluation kit please write to Barlec-Richfield on your company headed paper. CIRCLE 22 FOR FURTHER DETAILS.

Phone: 0403 51881

Telex: 877222



Barlec-Richfield Ltd. Foundry Lane, Horsham, West Sussex RH13 5PX A member of the IBR Electronics Group (11)



## **'OROIDA**

The toroidal transformer is now accepted as the standard in industry, overtaking the obsolete laminated type. Industry has been quick to recognise the advantages toroidals offer in size, weight, lower radiated field and, thanks to I.L.P., PRICE,

Our large standard range is complemented by our SPECIAL DESIGN section which can offer a prototype service within 14 DAYS together with a short lead time on quantity orders which can be programmed to your requirements with no price penalty.

STEEL DISHED WASHER		
OUTER INSULATION		
SECONDARY WINDING		NEOPRENE WASHERS
PRIMARY WINDING	END CAPS	CORE
225 VA 110 x 45mm 2.2Kg	500 VA 140 x 60mm 4Kg	Why a Toroid?

15 VA 62 × 34mm 0.35Kg Regulation 19%			
SERIES S	Volts	RMS Current	
0x010 0x011 0x012 0x013 0x014 0x015 0x016 0x017	18+18 22+22 25+25	1 25 0 83 0 63 0 50 0 42 0 34 0 30 0 25	
(encase	d in ABS 30 VA	plastic)	
70 x 30 Re	mm gulation 1	0.45Kg 8%	
1x010 1x011 1x012 1x013 1x014 1x015 1x016 1x017	18+18 22+22	2 50 1 66 1 25 1 00 0 83 0 68 0 60 0 50	

80 x 35	mm	0.9Kg
	gulation 13	
2x010	6+6	4 16
2x011	9+9	2 7 7
2×012	12+12	208
2x013	15+15	166
2x014	18+18	1 38
2×015	22 + 22	1 13
2x016	25+25	1 90
2x017	30 + 30	0.83
2x028		0 45
2x029	220	0 22
2×030	240	0 20
	80 VA	
90 x 3	0mm	1Kg
Re	gulation 12	2%
3x010	6+6	6 64
3x011	9+9	4 44
	12+12	3 33
3×013		2 66
	18+18	2 22
	22+22	1 81
2+016	25 + 25	1.60

	120 VA		
90 x 4	0mm	1.2Kg	11
Re	gulation 17	%	
4x010	6+6	10 00	6x
4x011	9+9	6 66	6x1
4x012	12+12	5 00	6x
4x013	15+15	4 00	6x
4×0.14	18+18	3 33	6×
4x015	22+22	2 72	6×
4×016	25+25	2 40	6x
4x017	30 + 30	2 00	6x
4×018	35+35	1.71	6x
4×028	110	1 09	6x
4×029	220	0 54	6×
4x030	240	0 50	6x1
	160 VA		6x1
110 x 4		1.8Kg	}
	egulation 8		11
5x011	9+9	8 89	ļ
5x012	12+12	6 66	7 x
5x013	15±15	5 33	7 x
5x014	18418	4 44	7 x
5×015	22+22	3 63	7 x
5x016	25 - 25	3 20	7 x
5×017	30 + 30	2 66	7 x
5x018	35 • 35	2 28	7 x1
5×026	40 - 40	2 00	7 x
5x028	110	1 45	7 x
5x029 5x030	220	0.72	7 x l

120 VA 90 x 40mm

R	egulation 7	%
6x012	12+12	9 38
6x013	15+15	7 50
6x014	18+18	6 2 5
6x015	22+22	5.11
6×016	25+25	4 50
6×017	30+30	3 75
6x018	35+35	3 2 1
6x026	40-40	2.81
6x025	45+45	2 50
6x033	50+50	2 25
6×028	110	2 04
6x029	220	1 02
6x030		0 93
	300 VA	
	0mm	2.6Kg
R	egulation 6	1%
7x013	15+15	10 00
7x014	18 + 18	8 33
7x015	22+22	6 82
7x016	25+25	6 00
7x017	30+30	5 00
7x018	35+35	4 28
7x026	40+40	
7x025	45+45	3 33
7x025 7x033	45+45 50+50	3 33 3 00
7x025 7x033 7x028	45+45 50+50 110	3 33 3 00 2 72
7x025 7x033	45+45 50+50	3 75 3 33 3 00 2 72 1 36 1 25

		END CAPS
	500 VA 50mm gulation 4	4Kg 1%
8×018 8×026 8×025	25+25 30+30 35+35 40+40 45+45 50+50 55+55 110 220 240	10 00 8 33 7 14 6 25 5 55 5 00 4 54 4 54 2 27 2 08
	625 VA 75mm egulation	5Kg 1%
9x018 9x026 9x025 9x033 9x042	30+30 35+35 40+40 45+45 50+50 55+55 110 220 240	10 41 8 92 7 81 6 94 6 25 5 68 5 68 2 84 2 60

Why a Toroid?
<ul> <li>Smaller size &amp; weight to meet</li> </ul>
modern 'slimline' requirements.
<ul> <li>Low electrically induced</li> </ul>
noise demanded by compact
equipment.
<ul> <li>High efficiency enabling</li> </ul>

conservative rating whilst maintaining size advantages.

\* Lower operating temperature.

Why ILP?

\* Ex-stock delivery for small quantities.
\* Gold service available. 21 days

manufacture for urgent deliveries. 5 year no quibble guarantee.

Realistic delivery for volume orders.
\* No price penalty for call off

Prices including P&P and VAT

VA	Size	£	VA	Size	£
15	0	7.43	160	5	12.90
30	1	8.08	225	6	16.30
50	2	10.10	300	7	18.55
80	3	10.81	500	8	25 73
120	4	11.73	625	9	31.63

For 110V primary insert "O" in place of "X" in type number. For 220V primary (Europe) insert "1" in place of "X" in type number. For 240V primary (UK) insert "2" in place of "X" in type number. IMPORTANT: Regulation - All voltages quoted are FULL LOAD. Please add regulation figure to secondary voltage to obtain off load voltage.

cheques or postal orders payable to ILP Electronics Ltd.

Trade - We will open your credit account ...ue — we will open your credit acco immediately upon receipt of your first order.










Post to: ILP Electronics Ltd., Dept. 3

Graham Bell House, Roper Close, Canterbury, Kent. CT2 7EP Tel: (0227) 54778 Telex: 965780

CIRCLE 38 FOR FURTHER DETAILS.



## Wireless World

over 70 years in independent electronics publishing

June 1984

Volume 90 number 1581

#### **FEATURES**

21

#### Micro-controlled cassette recorder

by A. J. Ewins
Solenoid-operated
mechanism allows control
of the cassette recorder by
microcomputer

27

### Fibre optic communications

by Brett Wilson Three-part series with a look at optical sources, detectors and receivers

31

#### **Cellular radio**

Extending the telephone network to mobile subscribers.

34

#### Information society

by A. E. Cawkell
The growth of
infrastructures and the
politics of
communications.

39

#### SC84 microcomputer

by John Adams Input/output interface provides control for any floppy-disc drive, three parallel ports, RS232 serial port and more.

45

## Multi-standard modem

by Richard Lambley
First part of constructional
details for the WW
single-chip design.

51

#### In-circuit emulation

by John Ferguson A short explanation of the techniques of emulation.

**57** 

#### Improving colour tv decoding

by D. C. A. Read Performance and setting up of filters used in David Read's add-on enhancement board.

**73** 

#### Speech recognition

by Tom Ivall
A report on two meetings
in which man/machine
verbal communication was
discussed.

#### **REGULARS**

6

#### Comment

Basic leap-frog, telephone hang-up, alternative energy

7

#### News

Alvey contracts, adaptive delta modulation for tv sound, optical data storage

15

#### Communications

Stereo on tv, digital distortion, multipath and data, Báird, cable 30

#### Events

Conferences, exhibitions and seminars

51

#### Circuit ideas

Multichannel a.d.c., proportional temperature controller, power up/down reset

69

#### Letters

Mail order problems, amateurs problems, relativity problems, Mr Armer's problem

76

Literature received

82

#### **New products**

6809 industrial controller, video synchronizer, 68008 emulator



Front cover illustrates some communications software and pages from Prestel, one of the databases which can be accessed through our modem design.

#### **NEXT MONTH**

Graphics display and up to 32 lines of 96 characters are provided by the v.d.u. circuit of John Adam's microcomputer.

Two-metre transceivers for the radio amateur: as May's RAE candidates await their pass slips, a survey of equipment for this popular band for the beginner.

Timebase correction for C-format vtrs is explained in the second installment of John Watkinson's four-part series on variable speed video.

Multi-standard modem: details of the interface to the telephone line. plus suggestions for software and some databases to dial up.

Current issue price 85p, back issues (if available) £1.06, at Retail and Trade Counter, Units 1 & 2, Bankside Industrial Centre, Hopton Street, London SE1. Available on microfilm; please contact editor. By post, current issue £1.30, back issues (if available) £1.40, order and payments to EEP Sundry Sales Dept., Quadrant House, The Quadrant, Sutton, Surrey SM2 5AS. Tel.: 01-661 3378.

Editorial & Advertising offices: Quadrant House, The Quadrant, Sutton, Surrey SM25AS

Telephones: Editorial 01-661 3614. Advertising 01-661 3130. See leader page. Telex: 892084 BISPRS G (EEP) Subscription rates: 1 years £15 UK and £19 outside UK

Student rates: 1 year £10 UK and £12.70 outside UK.

Distribution: Quadrant House, The Quadrant, Sutton. Surrey SM2 5AS. Telephone 01-661 3248

Subscriptions: Oakfield House, Perrymount Road, Haywards heath, Sussex RH16 3DH. Telephone: 04444 459188. Please notify a change of address. USA: \$49.40 surface mail, \$102.60 airmail. Business Press International (USA). Subscriptions Office, 205 E. 42nd Street, NY 10017.

USA mailing agents: Expediters of the Printed World Ltd, 527 Madison Avenue, Suite 1217, New York, NY 10022, 2nd class postage paid at New York

© Business Press International Ltd 1984. ISBN 0043 6062.

Editor PHILIP DARRINGTON 01-661 3128

Deputy Editor GEOFFREY SHORTER, B.Sc. 01-661 8639

**Technical Editor** MARTIN ECCLES 01-661 8638

**Projects Editor** RICHARD LAMBLEY 01-661 3039

**News Editor** DAVID SCOBIE 01-661 8632

**Drawing Office Manager** ROGER GOODMAN 01-661 8690

Technical Illustrator BETTY PALMER

**Advertisement Manager** BOB NIBBS, A.C.I.I. 01-661 3130

MICHAEL DOWNING 01-6618640

**ASHLEY WALLIS** 01-661 8641

Northern Sales HARRY AIKEN 061-872 8861

Midland Sales BASIL McGOWAN 021-356 4838

**Classified Manager BRIAN DURRENT** 01-661 3106

IAN FAUX 01-661 3033

Production **BRIAN BANNISTER** (Make-up and copy) 01-661 8648

**Publishing Director DAVID MONTGOMERY** 01-661 3241

International Agents and the Advertisers Index appear at the back of this issue.

## Cirkit.A new name

This year Ambit will stop being Ambit. And become Cirkit.

Cirkit is more than just a change of name. It means a better service for you. Faster delivery.

A bigger range of the best and latest products with well over 10,000 different items available.

Everything for the home and industrial user.

A whole new Cirkit range of constructional kits, graded for the student, expert and enthusiast.

Modules to build for everyone.

Cirkit is a go ahead company that believes in giving service to its customers.

There's a technically skilled staff to help you.

We keep in touch with the manufacturers and we know what's going on.

As soon as new products are available, Cirkit has them.

Cirkit means a bigger catalogue. A better company to deal with.

And a wider than ever range of products that's growing all the time.

For you, Cirkit means a bigger stock and better service.


For further information send for our latest catalogue or visit one of our three outlets at: 200 North Service Road, Brentwood, Essex, CM14 4SG; 53 Burrfields Road, Portsmouth, Hampshire, PO3 5EB; Park Lane, Broxbourne, Hertfordshire, EN10 7NO.

To: Cirkit Holdings PLC, Park Lane, Broxbourne, Hertfordshire.
I enclose 80p. Please send me your latest catalogue and 3×£1 discount vouchers!
Name
Address
Telephone
Area of Special Interest



#### **Computer Products**

A complete range from Connectors to Board Level product



C12 Computer Cassette	21-00012	0.55
BBC to Centronics Printer	03-10019	7.25
BBC to 25 way D Male	03-10021	4.50
25 way D Socket	10-25200	1.90
25 way D Plug	10-25100	1.30
Cover for 25 way D	10-25322	0.93
20 up Eprom Eraser	40-82100	31.25
Z80 A Industrial Controller	40-82000	49.95
6802 Industrial Controller	40-68020	49.95
6502 Industrial Controller	40-65020	49.95
Z8 Basic/Debug Controller	41-00904	50.00

#### **Nicad Batteries & Chargers**

Minimum life 600 (300 PP3 size) full charge/discharge cycles. Batteries must be charged from a constant current source only. All batteries are supplied only with a residual charge and should be charged before used.

				1-9	10-49
AA	1.2V	500mAH	01-12004	0.80	0.74
,C,	1.2V	2.2AH	01-12024	2.35	1.99
.D.	1.2V	4.0AH	01-12044	3.05	2.85
PP3	8.4V	110mAH	01-84054	3.70	3.50
CH1/2	2 PP3 Cha	rger 11mA fo	r 16 hours		
			01-00159		4.30
CH8/F	X Multi-pi	urpose Charg	er		
			01-02204		9.40

Will recharge AA, C, D and PP3 size cells with automatic voltage selection. Will recharge following combination:  $6\times D$ ,  $6\times AA$ ,  $6\times C$ ,  $2\times PP3$ ,  $2\times D+2\times C$ ,  $2\times D+2\times AA$ ,  $2\times D+1\times PP3$ ,  $2\times C+2\times AA$ ,  $2\times C+1\times PP3$ ,  $2\times AA+1\times PP3$ . Battery Adaptor 01-12001 0.96

Sold in pairs: one to convert AA size to C size and one to convert C to D size. Both may be used together to convert an AA to D size.

Semiconductors							
Linear .	Linear IC's						
LM301AN	DIL version	61-03011	0.44				
LM308CN	DIL version	61-03081	0.65				
LM311CN	Popular comparator	61-00311	0.46				
LM324	Low power quad op amp	61-03240	0.67				
LM33/9N	Low power quad comparator	61-03390	0.68				
LM346	Programmable quad op amp	61-00346	3.72				
LF347	Quad Bi-FET op amp	61-00347	1.82				
LM348	Quad 741 type op amp	61-03480	1.26				
LF351	Bi-FET op amp	61-03510	0.49				
LF353	Dual version of LF351	61-03530	0.76				
LM380N	IW AF power amp	61-00380	1.00				
NESSSN	Multi-purpose low cost timer	61-05550	0.45				

## for a better service.

NE556N	Dual version of the 555	61-05560	0.50
uA741CN	DIL low cost op amp	61-07411	0.22
uA747CN	Dual 741 op amp	61-07470	0.70
uA748CN	741 with external frequency		
	comp	61-04780	0.40
HA1388	18W PA from 14V	61-01388	2.75
TDA2002	8W into 2 ohms power amp	61-02002	1.25
ULN2283	1W max. 3-12V power amp	61-02283	1.00
MC3357	Low power NBFM IF system		
	and detector	61-03357	2.85
ULN3859	Low current dual conversion		
	NBFM IF and detector	61-03859	2.95
LM3900	Quad norton amp	61-39000	0.60
LM3909N	8-pin DIL LED flasher	61-39090	0.68
KB4445	Radio control 4 channel encoder and RF	61-04445	1.29
KB4446	Radio control 4 channel receiver and decoder	61-04446	2.75
ICM7555	Low power CMOS version of timer	61-75550	0.98
ICL8038CC	Versatile AF signal generator with sine/square/triangle		
	OPs	61-08038	4.50
TK10170	5 channel version of KB4445	61-10170	1.87
HA12002	Protection monitor system for amps, PSUx, TXs etc	61-12002	1.22
HA12017	83dB S/N phono preamp 0.001% THD	61-12017	0.80
	300 baud MODEM controller (Eduro/US specs)	61-14412	6.85



Microp	rocessor & Memorie	25	
Z80A	Popular and powerful 8-bit CPU	26-18400	3.40
Z80AP10	2 port parallel input/output	26-18420	2.95
Z80A CTC	4 channel counter/timer	26-18430	2.90
Z8671	Z8 Micro comp. and Basic	26-08671	17.50
6116-3	16K (2kx8) CMOS RAM 200nS	26-36116	6.68
Z6132-6	32K (4kx8) quas. RAM 350nS	26-06132	15.00
4116-2	16K (16kx1) 150nS	26-24116	1.59
2764	64K (8kx8) 450nS	26-02764	9.50
2732	32K (4kx8) 450nS	26-02732	5.70
Voltage	Regulators		,
7805	5V 1A positive	27-78052	0.40
7812	12V 1A positive	27-78122	0.40
7815	15V 1A positive	27-78152	0.40
7905	5V 1A negative	27-79052	0.49
7912	12V 1A negative	27-79122	0.49
7915	15V 1A negative	27-79152	0.49
Transite	ors		
BC182	General purpose	58-00182	0.10
BC212	General purpose	58-00212	0.10
BC237	Plastic BC107	58-00237	0.08
BC238	Plastic BC108	58-00238	0.08
BC239	Plastic BC109	58-00239	0.08
BC307	Complement to BC237	58-00307	0.08
BC308	Complement to BC238	58-00308	0.08

BC309	Complement to BC239	58-00309	0.08
BC327	Driver/power stage	58-00327	0.13
BC337	Driver/power stage	58-00337	0.13
MPSA13	NPN Darlington	58-04013	0.30
MPSA63	PNP Complement to		
	MPSA13	58-04063	0.30
J310	JFET for HF-VHF	59-02310	0.69
J176	JFET analogue switch	59-02176	0.65
3SK51	Dual gate MOSFET-VHF amp	60-04051	0.60
3SK88	Dual gate MOSFET-Ultra lo		
	noise	60-04088	0.99
TIP31A	Output stage	58-15031	0.35
TIP32A	Complement to TIP31A	58-15032	0.35
VN66AF	VMOS Power FET	60-02066	0.95
ZTX3866	E-line version 2N3866	58-03866	0.45
IN4001	Rectifier diode	12-40016	0.06
IN4002	Rectifier diode	12-40026	0.07
IN4148	General purpose silicon	12-41486	0.05
Silicon	Controlled Rectifier	s	

Silicon	Controllea Rectil	iers	
BRY55-100	0 100V .8A	52-55100	0.50
C106DI	400V 4.0A	52-00106	0.70
C122D1	400V 8.0A	52-00122	1.45
_			

<i>3mm</i> .	Diameter LEDs		
V178P	Red	15-01780	0.15
V179P	Green	15-01790	0.16
V180P	Yellow	15-01800	0.18
<i>-</i>	D: 1 ED:		

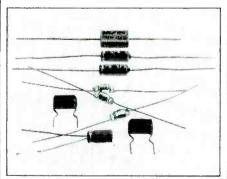
əmm L	nameter LEDs		
CQY40L	Red	15-10400	0.12
CQY72L	Green	15-10720	0.15
CQY74L	Yellow	15-10740	0.15
Infra-F	Red LEDs		

27177 04 2			
CQY99	Emitter	15-10990	0.56
BPW41	Detector	15-30410	1.51
Tri Col	our LED		

15-05180 0.60

Orange-Green-Yellow

#### **Capacitors**



#### Aluminium Electrolytics Radial PCB Mounting

			Pack of 4
10u	16V	05-1060	6 0.24
47u	16V	05-4760	6 0.28
47u	25V	05-4760	7 0.28
470u	6.3V	05-4770	5 0.36
470u	16V	05-4770	6 0.48
		_	

#### Tantalum Beads

			Eacn
luf	35V	05-10501	0.18
10uf	16V	05-10601	0.28
47uf	6.3V	05-47601	0.45
47uf	16V	05-47602	0.92

#### Monolithic Capacitors


		Pack of
ln .	04-10204	0.39
10n	04-10304	0.42
100n	04-10404	0.45

#### Low Voltage Disc Cermaic

		Pack of 5
ln	04-10203	0.20
10n	04-10303	0.20
Polyester (C280)		

		Pack of 3
10n	04-10305	0.18
47n	04-47305	0.24
100n	04-10405	0.24
470n	04-47405	0.51
luF	04-10505	0.66

#### **R F Components**



#### **Filters** CFU/LFB CFW/LFH SERIES

Miniature 455kHz filters, I/P and O/P impedance 2K.

l		-6dBW	-40dBW		
	LFB6/CFU455H	6kHz	18kHz	16-45512	1.95
	LFB12/CFU455F	12kHz	26kHz	16-45515	1.95
	LFH6S/ CFW455HT,	6kHz	14kHz	16-45525	2.45
	LFG12S/ CFW455FT	12kHz	22kHz	16-45528	2.45
	CFM2455A Mecha	nical IF Filte	rs for		
	455kHz			19-45530	0.77
	Crystal Filte	ers 2 Pole	Types		
	10M15A	10.7 Centre	Freq.	20-10152	2.10
	10MO8AA	10 695 Cent	re Fred	20-11152	3 49

#### **Inductors**

We offer the complete Toko range of fixed and variable inductors. Over 500 coils from audio to V.H.F. See catalogue for details.

#### Soldering Irons (Antex)

CS240	Iron 240VAC 17 Watts	54-22300	5.20
XS-240	Iron 25W 240V High heat capacity	54-22500	5.40
SK6	Presentation pack of one XS-240 with ST4 stand	<b>54-</b> 22510	7.20
MLXS	Handy 12V 15W soldering iron complete with	F4.00004	<b>.</b>
	crocodile clips and solder	54-20004	5.60

Please add 15% VAT to all advertised prices and 60p post and packing. Minimum order value \$2 please. We reserve the right to vary prices in accordance with market fluctuation.













































## **Basic leap-frog**

There is evidence that universities running courses for electronic engineers are playing leap-frog.

Circuit design does not seem to be considered a vital part of the curriculum. perhaps because many of the circuit functions that used to be taught are now contained in integrated circuits. The effect of this, in recent times, is that new graduates are somewhat diffident in the basics of circuit design, though fully proficient in the development of i.cs. "They all know how to shuffle little black bugs around on a board, but ask them to design a feedback amplifier and they want to go home" is how one manufacturer describes a recent influx of design staff.

Clearly, education and

training must move with the times, but such a policy of leap-frogging the basics of design to concentrate on using modules of other people's design does appear to be a little short-sighted. There is obviously a lower level of complexity below which one simply buys and fits - no one wants to make resistors and capacitors — but, since i.cs now constitute the largest part of most designs, it surely makes sense to know enough circuit design to understand how they work. Not to do so is not to be an electronic engineer at all. It has always been the case in the past that an engineer should be familiar with the design and construction of components such as inductors and

transformers, delay lines, power supplies and thermonic devices, even though they were usually bought 'off the peg' and fitted. Nothing has changed — but i.cs are commonly connected together to form a highly complicated piece of equipment, the designer having only a hazy notion of what the individual components are doing. Time in a university course is limited, and our industry has evolved so rapidly that a great deal of new technology must now be taught, but even so, to gloss over the rudiments of any subject is a practice fraught with danger. We may still see a generation of highly skilled designers who are unable to design.

## **Telephone hang-up**

The home computer magazines are calling 1984 the year of the modem. As an entertainment medium. The modem has a lot to recommend it — certainly when you compare it with the handful of games cassettes you might get for the same money. So it's a pity that the majority of modems available to the impecunions home user are (how can I put it?) illegal. Illegal to use, anyway.

The problem is that anything you connect to a telephone line has by law to be scrutinised by the British Approval Board for Telecommunications — Babtee to its intimats. But getting a device approved by BABT is a slow business, and not a course to embark upon unless you have kilopounds to spare. All right for commercial manufacturers, perhaps, but how about the poor home constructor?

BABT cannot vet a construction kit, still less a paper design. So anyone who wants to build our multi-standard modem may face the icy blast of official disapproval — along with all the other people using bootleg modems.

Most of these illicit modems are undoubtedly perfectly sanitary from a technical point of view. And BT's chances of catching people using them can hardly be very great. BT, who are probably more concerned about the menace of improted cordless telephones, may even be happy to take the extra revenue.

Nobody stands to gain from doing damage to the telephone

network, least of all the modem users themselves. So who are they harming? In some countries the telephone authorities can provide simple isolators for connecting subscribers' equipment to their lines. Would it be such a sacrifice to allow that in Britain?

## **Alternative energy**

Did you know that on the larger wind generators, it's predicted that a broken blade could fly through the air for up to 2km? Imagine the devastation should such an object hit an unsuspecting bus queue from the back.

We're about to set up a campaign against these lethal devices before it's too late; electronic safety measures are fine but they can't hold back a broken blade once it has set off at around Mach 0.9. Current propaganda has convinced us that nuclear power stations are the only option for alternative energy, especially the extra safe ones that we use in the UK. The only slight reservation we still

have is about the possible leakage of one of the massive chlorine tanks used for water purification, but we haven't found any figures on this subject yet, so our money is on nuclear energy.

After all, even when the dead weight of Britain's industry has been cleared — iron foundries, heavy engineering and the like — we'll still need a lot of electricity to power the computers used by the millions of retrained workers. And workers not prepared to retrain will have lots of spare time in which they'll be using their electric-powered microwave ovens and dish washers. That is, when they realise that fish and chips with v.a.t. are a little over the top.

### £10million Alvey contracts

Two contracts worth £10million in the Alvey Programme of advanced information technology placed last month are the first major contracts in the five year £350million collaborative project. Alvey (WW page 31 December 1982) was given the go-ahead a year ago and under it the Government will fund 50% of industrial costs and 100% of university costs. The first for what is called an "integrated project support environment', is a multi-language advanced software tool that aims to support developers of real-time distributed computing systems at the centre of large complex systems such as industrial process control, avionics, and advanced communication systems. The £3.6 million project, called Aspect, is a 'first-generation' IPSE led by Systems Designers who will use their IPSE 'Perspective' that supports production of Pascal programs for embedded applications, University of York who developed an Ada compiler, MARI with the 'Newcastle Connection' software for linking distributed Unix machines, as well as ICL with Perq expertise and GEC, with Series 63 computers. (A second generation

IPSE will support distributed software development, and a third generation will contain knowledge-based tools to give 'intelligent' support to software developers, otherwise called an 'information systems factory'.)

Announcing the contract Kenneth Baker, minister for information technology, said Aspect will play a vital role in increasing productivity throughout the software engineering community: "The Alvey Programme aims to turn writing software from a craft into an engineering discipline" he said.

A consortium led by ICL has been awarded the second contract, worth £6.5 million over five years, for a large scale demonstrator project to evaluate the role of new computing technologies in the formulation, interpretation and application of complex policies and rules. A team of DHSS officials will work with the consortium of ICL, Logica, Imperial College, Universities of Lancaster and Surrey. The project will cover investigations of intelligent knowledge-based systems and man-machine interfaces, as well as software engineering techniques.

## **Efp conferences**

Electronics for Peace is organising three regional Saturday conferences this summer for electronics and computing engineers to meet and discuss the wider social and military implications of the electronics industry.

The dates and places are Saturday June 2nd, Sheffield Saturday June 9th, Bristol Saturday June 16th, London. Details from Efp, 151 Courthouse Road, Maidenhead, Berks, or tel. (evenings) 0892-46354 or 0628-20225.

## For Ambit read Cirkit

Following rapidly on the report that Ambit, the component distributors, were to move to Broxbourne, was another report that they have been sold to A.F. Bulgin & Co. Bulgin are to combine this company with others (Solent Component Supplies, Broxlea Ltd and Projex Distribution) into a single company to be known as Cirkit. The new company will retain the

policy of Ambit of selling components in small quantities to the home constructor as well as in bulk to industry. The catalogues of all the different companies listing over 10 000 different products are to be combined into a single consolidated catalogue later in the year. Cirkit commences from May 1st.

trading from Broxbourne, Herts,



### Pointing a satellite Ways of improving the

orientation of satellites in space are to be investigated by Marconi Space and Defence on behalf of the European Space Agency. The study is to concentrate on the problems presented by large, flexible solar power panels which are to be used on the very large telecommunications satellites. Large satellites with high output powers need to be manoeuvered with a high degree of accuracy to ensure that their communications antennae are correctly oriented with respect to Earth receivers; even a tenth of a degree error in the direction of a communications beam can mean a serious loss of data. In addition some satellites use very narrow beams, making the need for accuracy even more important. Greater precision has been achieved already in smaller craft where the solar energy panels are attached to the body of the craft. In the large craft however, the panels tend to flex under the impulses generated by correction thruster rockets. The flexing can introduce unwanted movement in the craft and further compensation is required, which in the extreme case can lead to a 'hunting' effect; wasteful in fuel and reducing the life of the satellite. The study is to take a mathematical approach to the problem. There is an algebraic theorem by Sturm, proposed in 1836, which may be used to calculate a correctly timed sequence of thruster commands. The commands should correct the pointing of the craft and take into account the vibration of any

flexible parts at the same time.

The research programme will

also look at the modes of vibration of such flexible structures by using a single sensor, typically a gyroscope, attached to the spacecraft. By adopting these techinques it should be possible to improve the accuracy of pointing the satellite from the present 0.15° to better than 0.05°

## deliveries record

More than 4½ million television sets were delivered to the trade in 1983, a record for the industry according to BREMA, and nearly 17% higher than the previous year. The trend toward portables increasing their share continued, with the small screen segment taking 36%, an increase of 16%. Both teletext and small-screen monochrome deliveries were 12% up on 1982. Surprisingly however deliveries of video recorders and of music centres, the other two main categories that Brema analyse, have levelled off and show no growth over the previous year. For video this was in some measure due to rising prices of the more 'sophisticated' machines coming onto the market, say Brema, together with a run-down of stocks in the wake of uncertainties relating to format trends and the level of Japanese imports following the recent MITI and EEC agreement.

## Adaptive delta modulation for tv sound

With an eve to satellite and cable reception for ty sound, Dolby Laboratories have developed a digital encode-decode system that could also be used for terrestrial broadcasting of stereophonic tv. The new digital audio system - shown at Eurocast, Basel, in May — has already been licensed to General Instrument in the USA for use in its satellite tv plans. Under the terms of the licensing agreement, General Instrument will build subscriber decoders and Dolby will manufacture encoders for use at the up-link satellite station or at the cable system head-end.

The specifications of the process, a form of adaptive delta modulation, are comparable to those of the Compact Disc: 'The high cost of the CD process and of other promised home digital home media may well impede the growth of consumer acceptance of digital audio' say Dolby Labs. The Dolby/GI pact they say will allow tv audio to be the first to deliver digital audio quality to the regular consumer.

Dolby aimed at a narrow bandwidth, around 200 to 350kbit/s, the exact rate being chosen to suit the transmission system, and chose delta modulation rather than p.c.m.

because of superior performance at low data rates and lower sensitivity to errors. No precision components are needed in the decoder, the performance and bandwidth advantages being gained by placing more complex circuitry in the transmission encoders. The system is said to be particularly useful for electronic delivery systems such as cable tv, satellite-delivered programmes and d.b.s. audio systems, where minimal error correction will lead to cheaper decoder designs.

Dolby Laboratories must be hoping to have more luck in interesting the BBC in this development than they did with the analogue Dolby f.m. scheme; the BBC have said they are now considering a digital system for stereophonic television.

### 934MHz Club UK

A club for users of 934MHz Citizens' Band has been formed to encourage and further the use of this band and to represent users to the official bodies concerned with radio communications. There will be a quarterly magazine to keep members informed of news and events with details of new equipment, letters and technical queries. Projected is a National QSL bureau for use by members, with club log books and QSL cards. The club organizers have already written to those users that they know of and have had a good response but they are aware that there is a large number of users that they haven't contacted but who might like to join. Details from the Honorary Secretary, 934MHz Club UK, Glenys Anthony, PO Box 424, Chelmsford, Essex CM6 3UR.

### **New Research Head at BBC**

Bruce Moffat has been appointed the new Head of BBC Engineering Research Department, where he has spent most of his working career. He has undertaken investigations into the causes and prevention of head clogging in video tape recorders, and into the possible techniques for digital television recording. As Head of the baseband systems section he worked on the development of multi-channel digital audio

transmission systems and near-instantaneous digital companding, the forerunner of Nicam, accepted by the CCIR as part of a system for satellite broadcasting. On transferring to the storage and recording section he managed many projects including real-time digital audio signal processing, which has made feasible the development of a digital sound mixing desk. Another project was digital multi-image storing and

animation. As head of the studio group he became responsible for the workings of several sections. Dr. Moffat has written or contributed to numerous papers, mostly on digital audio and video techinques. He also serves as chairman of the UK CCIR working group on high-definition tv.

### 6809 newsletter

First issue of the 6809 User Group Newsletter (March-April) is priced at 75 pence but subsequent issues will cost 50p, according to its editor Paul Hills, and includes a free 6809 instruction card, "After long pauses and polite arguments" says Paul "we exist" and although only a small group he believes '6809' will stay alive because for every reader 90% of it is relevant. "Looking through another newsletter, I found only one out of 13 articles that were relevant to my interests." The first issue contains articles on an assembly course for upgrading from 6502, software for 6809 based microcomputer with normal memory-mapped screen, interfacing 76489 sound generator, and is available from Paul Hills at 28 Woburn Road, Launceston, Cornwall.

#### Electronics consultancy John Woodgate, B.Sc (Eng), A.M.L.E.L., with over 25 years


A.M.I.E.E., with over 25 years of product design and marketing experience, has left ITT Consumer Products (UK) as products manager to set up his own consultancy J.M. Woodgate & Associates. Currently specializing in standards advice, he is chairman of two BSI committees on electronic equipment for domestic and educational use, as well as being involved with international standards work. J.M. Woodgate also offer prototype design and evaluation of audio and video equipment, display equipment for exhibitions and consultancy in marketing. 3 Bramfield Road East, Rayleigh, Essex SS6 8RG.

## **Optical data storage**

Two agreements have been signed for the development of laser-read disc systems for the storage of computer data. The first is between Philips and the US Computer manufacturer, Control Data. They plan to extend their existing co-operation in optical disc storage development to also include the design, manufacture and marketing of optical recording peripherals and associated media for use with computers. The discs are likely to be only written on once to give a permanent record of up to a billion characters. The reading process will be similar to that used in Laservision and compact discs. The jointly owned

company is to be known as Optical Storage International (OSI).

With a slight rearrangement of the initials we get OIS, Optical Information Systems, another joint company this time formed by an agreement between Acorn Computers and BSR International. They too intend to develop a new digital, optical data storage. BSR is to provide the high volume manufacturing facilities while Acorn uses their computer technology know-how. Their first joint product will be a compact laser disc drive with significantly greater storage capacity, and faster access time than presently available with conventional floppy discs.



## FANCY A BURN-UP?

#### FAST PROGRAMMING

When manufacturers' recommended Fast Programming Algorithms can be used. GANG-OF-EIGHT IS FIVE TIMES AS FAST AS A STANDARD PROGRAMMER. This means you can program a set of 27128's in 2 minutes — not 14 minutes. Or 2764's in 1.25 minutes instead of 7 minutes.

GANG-OF-EIGHT will program all single-rail devices from 2716 to 27256 with FAST or NORMAL algorithms. All possible levels of programming voltage are covered — even the latest 10.5 and 12.5 volt levels.

#### FAST THROUGHPUT

GANG-OF-EIGHT has SINGLE-KEY OPERATION, which makes life very easy for the operator. It always performs VERIFY and BLANK-CHECK operations automatically: it won't let you program the same EPROMS twice, or program EPROMS which are not blank. In the FAST programming mode, GANG-OF-EIGHT can produce several times the output of a standard programmer.

#### FAST DELIVERY

At the time of writing, DATAMAN has more than enough stock to meet the expected demand for GANG-OF-EIGHT. If you want confirmation before sending your cheque, please telephone us with an order number and a GANG-OF-EIGHT will be packed and set aside for you.

#### FAST MONEY BACK GUARANTEE

Part of our value-for-money deal is the REFUND GUARANTEE: if you don't want your GANG-OF-EIGHT you can return it within a fortnight and we'll send your money back immediately, less the cost of postage. We realise that this is like operating a free hire service, but we believe that most engineers are straight. We will be most surprised if we get any GANG-OF-EIGHTS back.

#### **FEATURES**

- \* CONVERSATIONAL LIQUID CRYSTAL DISPLAY
- ★ NINE INDUSTRY STANDARD TEXTOOL ZIF SOCKETS
- ★ SWITCH-SELECTION OF EPROM TYPE (NO MODULES TO BUY)
- ★ PROGRAMS ALL SINGLE RAIL EPROMS INCLUDING 27256
- ★ USER CAN CHOOSE NORMAL OR FAST PROGRAMMING ALGORITHM
- ★ SINGLE KEY OPERATION
- ★ WORKS FASTER THAN STANDARD PROGRAMMER
- ★ INTELLIGENT OPERATION TRAPS OPERATOR ERRORS
- ★ SAFETY FEATURES BUILT-IN
- ★ LOW-COST DESIGN

GANG-OF-EIGHT, including instruction card, power supply and carriage £395 + VAT (= £454.25)



Lombard House, Cornwall Road, Dorchester, Dorset, United Kingdom Telephone: Dorchester (0305) 68066. Telex: 418442

CIRCLE 27 FOR FURTHER DETAILS.

### LINSLEY-HOOD **300 SERIES AMPLIFIERS**



#### **LINSLEY-HOOD 100-WATT MOSFET POWER AMPLIFIER**

The very latest amplifier design, published in "Wireless World" by the renowned John Linsley-Hood. This may now be taken as the standard by which the rest are judged! Our kir, approved by the designer, has massive heat sinks and power supply and includes all components needed to build. Case size 41zmm wide, 254mm deep and 145mm high. Automatic switched speaker protection is included as standard. Cost of all parts is over £120. Our complete stereo kit price £105.50.

#### **SOLENOID CONTROLLED HI FI/DIGITAL CASSETTE MECHANISM**



Front loading deck with full solenoid control of all functions including optional read in fast wind modes. 12 volt operation. Fitted 3-digit memory counter and Hall IC Motion Sensor. Standard erase and stereo RIP Heads. Cheapest price ever for all these features. Only \$138.00 plus VAT. Full technical specification

LINSLEY-HOOD CASSETTE RECORDER CIRCUITS
Complete record and replay circuits for very high quality low noise stereo cassette recorder. Circuits are optimised for our HS16 Super Quality Sendust Alloy Head. Switched bias and equalisation to cater for chrome and feric tapes. Very easy to assemble on plug- in PCBs. Complete with full instructions. Complete Stereo Record/Play Kit £2.30 each Reprints of original Articles 75p. No VAT.

STUART TAPE RECORDER CIRCUITS
Complete stereo record, replay and bias system for reel-toreel recorders. These circuits will give studio quality with a
good tape deck. Separate sections for record and replay give
optimum performance and allow a third head monitoring system to be used where the deck has this fitted. Standard 250mV
input and output levels. Full details are in our lists.
Reprint of Original Articles.

ALPS FF317U FM FRONT END

Beautiful, precision made High Quality variable capacitor tuned FM Front End with Dual-gate MosFer. The tuning capacitor also has 2-AM Gangs and built in 3:1 reduction gear. Covers full FM range of 87 to 109MHz. Supply needed is 12V at only 30mA Max. Inputs are provided for AGC and AFC signals. These have recently been on special offer from another supplier at £4 plus VAT. OUR PRICE IS ONLY £3:99 INCLUDING VAT AND POSTAGE1 Circuit if required 35p.

COMPLETE STEREO TUNER MODULE

Three band LW/MW/FM Stereo Tuner fully assembled on PCB 165 x 85mm. Supplied with Ferrite rod aerial and band switch fully wired. Facility provided to drive tuning meter and stereo LED. Only needs 12 v DC supply. FM sensitivity. 2.5uV. Price only £7.99 inc. VAT and post.

HALF HEIGHT 51/4" FLOPPY DISK



Latest MPU controlled 80 Track Drives, support single or double density. Fully compatible with Teac, Shugart and many other full and half height drives.

80 Track Single side.

80 Track Double side.

£225

ull manual for each type £14.50. No VAT

#### HIGH CHALITY REPLACEMENT CASSETTE HEADS





Do your tapes lack treble? A worn head could be the problem. Fitting one of our replacement heads could restore performance to better than new! Standard mountings make fitting easy and our TC1 Test Cassette helps you set the azimuth spot-on. We are the actual importers which means you get the benefit of lower prices for prime parts. Compare us with other suppliers and see! The following is a list of our most popular heads, all are suitable for use on Dolby machines and are ex-stock.

for use on Dolby machines and are existed.

HC20 Permalloy Stereo Head. This is the standard head fitted as

E5.11 original equipment on most decks . £5.11
HM90 High Beta Permalloy Head. A hard-wearing, higher performance head with metal capability. £8.06
HS16 Sendust Alloy Super Head. the best head we can find.
Longer life than Permalloy, higher output than Ferrite, fantastic frequency response. £9.91

HQ551 4-Track Head for auto-reverse or quadrophonic use. Full specification record and playback head. £9,73: Please consult our list for technical data on these and other Special Purpose Heads.

#### HART TRIPLE-PURPOSE TEST **CASSETTE TC1**

One inexpensive test cassette enables you to set up VU level, head azimuth and tape speed. Invaluable when fitting new heads. Only £4.66 plus VAT and 50p postage.

Curved Pole Type for inaccessible heads....

COMPONENTS

We now list a wide range of individual components many of which are not available elsewhere. Send for your copy of our latest list which also gives further information on our Kits.

Please add part cost of post, packing and insurance as follows:

INLAND
Orders up to £10 - 50p
Orders £10 to £49 - £1
Orders over £50 - £1.50

OVERSEAS Please send sufficient to cover

Surface or Air Post as required

**ALL PRICES EXCLUDE VAT UNLESS STATED** 

Personal callers are always very welcome but please note that we are closed all day Saturday

(0691) 652894

## OSWES

**DC-AC INVERTERS** 



Valradio Transvertors are being used all over the world for standby AC purposes, vital services, mobile. field and industrial applications including computers, video TV, Hi-fi, alarms and many other types of equipment.

SINE/SQUARE WAVE INVERTERS 30 to 1000 watts, 50 (or 60) HZ, 115/230V, single phase AC. From 12, 24, 48, 110 or 220 Volts DC.

We also manufacture Frequency Changers, Power Supplies, Standby Systems and No-Break Systems, and we are always happy to quote for your special requirements

Please send for full details to:

#### Valradio POWER LIMITED

AK INTERNATIONAL BUILDING, LAWRENCE ESTATE, GREEN LANE, HOUNSLOW, MIDDX TW4 6DU, ENGLAND. Tel: 01-570 5622

CIRCLE 9 FOR FURTHER DETAILS.

**Electronic** Corporation

**TERMALINE**® RF Coaxial Load Resistors

IRULINE® Directional Wattmeters

**TENULINE**<sup>®</sup> Attenuators and accessories from stock



The exclusive UK representative for Bird Electronic

2/3 Kildare Close, Eastcote, Ruislip Middlesex HA4 9UR Tel: 01-868 1188 Tlx: 8812727

#### CIRCLE 43 FOR FURTHER DETAILS.

Lynwood GD1 VDUs: Intelligent Green micro controlled, RS232, printer port, 101 key k/b. Full Video enhancements......ONLY £149+£15P&P(S/H)

Burroughs MT686/7/TD710: Intelligent Green 12" VDU with 3 micros and 64K store. RS232. Programmable. . . Only £199 new or £149 S/H + £15 P&P

Videcom Apollo VDUs: Stylish 15' Green ZB0 controlled VDU with printer port and lots of very advanced features. Only £399 new or £249 S/H£15 P&P

Centronics 306 Line printers: Professional fast (120 cps), superb quality 80 column printer. Parallel i/f..... ONLY £99 + £15.00 P&P

business software
Diablo 630 Daisywheel printer. OEMi/f
Diablo Hitype 2 Daisywheel, Tractor unit.
Calcomp 565 Drum Plotter, 10thou steps. ONLY £450 + £10 P&P

Callers welcome by appointment

BECKENHAM PERIPHERALS LTD 01-778 3600 124 Lennard Road, Beckenham Kent BR3 1QP


SAE for LIST and enquiries

EL.

CIRCLE 15 FOR FURTHER DETAILS.

**ELECTRONICS & WIRELESS WORLD JUNE 1984** 

## 



ADC System Reading rate CMRR DC CMRR 50 Hz AC SMRR 50 Hz ± 1% Ranging Range Selection

Data hold Overload Underload: (dB) Crest Factor Overload High voltage >110 V Beeper Function Max V x Hz product Reference Conditions Rated range of use Specified range of use Storage range Calibration Interval Power supply Battery life

Safety Guarantee Period Accessories supplied

Dimensions I x b x h

:LCD, 12 cm tall with range and message characters :Delta modulation with auto zeroing, 11,000 counts : 2.5 measurements/sec

:>100 dB

:>80 dB

>60 dB

:Fully Auto ranging except 100 Mohm

: Auto range up at 110% fs : Auto range down at 10% fs

:Manual ranging by UP/DOWN keys :By PM 9267 probe

Indicated by OL on display :Indicated by UL on display

:Indicated by ↑ on display :Indicated by ← on display

:Selectable on > 100% Vdc or < 1% ohms

:23°C±1°C Humidity 20-80% Dew point 28°C

: - 10°C to +55°C :0°C to +45°C : - 40°C to +70°C

: 1 vear

4 x R14 type batteries or PM 9218 power supply

:For PM 2518 X/01 >400 hrs. :For PM 2518 X/11 >200 hrs.

Class II according to IEC 348/VDE 0411

1 year

:Set of PM 9266 safety measuring leads and probes,

operating manual and spare fuses : 170 x 55 x 118 mm

:0.7 kg

INTRODUCE THE

eration

Electronic Brokers bring you the PM2518X - an exciting new development in electronic test and measuring. The PM2518X is a hand held digital multimeter with accuracy and performance equal to more expensive bench models.

An outstanding feature is the Electro Luminescent Display which automatically switches itself on in the dark — invaluable when taking readings in dimly lit areas.

The PM2518X also offers autoranging, 20 amp current range, true RMS measurements on AC voltage/current, extended 4 digit capability, dB/relative reference, and much, much more.

Contact Electronic Brokers today for the full facts on this amazing new multimeter.

Complete with Batteries.

Also available without Luminescent Display at £165 + VAT.

Electronic Brokers Ltd., 61/65 Kings Cross Road, London WC1X 9LN. Tel: 01-833 1166. Telex 298694

Electronic Brokers |

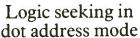
A copy of our trading conditions can be supplied on re

## COLOURIET

Virtually silent

7 COLOUR INK JET PRINTER

Logic seeking in





Centronics parallel interface with full Viewdata and free BBC Micro dump listing.

#### also: prints OVERHEAD TRANSPARENCIES

Options available

- Buffered RS232/Viewdata interface
- Apple II & IIe interface
- IBM pc dump

Specifications:

1280 dots/line in double res. mode 37cps in full colour

Friction feed roll paper and single sheet feed A4

Ink cartridges 4 million character life

INTEGREX LIMIT

COLOURJET

Portwood Industrial Estate, Church Gresley **Burton-on-Trent, Staffs DE11 9PT** Burton-on-Trent (0283) 215432. Telex: 377106





## Sowter Transformers

With 42 years' experience in the design and manufacture of several hundred thousand transformers

#### **AUDIO FREQUENCY** TRANSFORMERS OF EVERY TYPE

YOU NAME IT!

WE MAKE IT!

**OUR RANGE INCLUDES:** 

Microphone transformers (all types), Microphone Splitter/Combiner transformers, Input and Output transformers, Direct Injection transformers for Guitars, Multi-Secondary output transformers, Bridging transformers, Line transformers, Line transformers to G.P.O. Isolating Test Specification, Tapped impedance matching transformers, Gramophone Pickup transformers, Audio Mixing Desk transformers (all types), Miniature transformers, Microminiature transformers for PCB mounting, Experimental transformers, Ultra low frequency transformers, Ultra linear and other transformers for Transistor and Valve Amplifiers up to 500 watts, Inductive Loop transformers. Smoothing Chokes, Filter, Inductors, Amplifier to 100 volt line transformers (from a few watts up to 1,000 watts), 100 volt line transformers to speakers, Speaker matching volt line transformers to speakers, Speaker matching

transformers (all powers), Column Loudspeaker transformers up to 300 watts or more.

We can design for RECORDING QUALITY, STUDIO QUALITY, HI-FI QUALITY OR P.A. QUALITY, OUR PRICES ARE HIGHLY COMPETITIVE AND WE SUPPLY LARGE OR SMALL QUANTITIES AND EVEN SINGLE TRANSFORMERS. Many standard types are in stock and normal despatch times are short and sensible. OUR CLIENTS COVER A LARGE NUMBER OF BROADCASTING AUTHORITIES, MIXING DESK MANUFACTURERS, RECORDING STUDIOS, HI-FI ENTHUSIASTS, BAND GROUPS AND PUBLIC ADDRESS FIRMS. Export is a speciality and we have overseas clients in the COMMONWEALTH, EEC, USA, MIDDLE EAST, etc. Send for our questionnaire which, when completed, enables us to post quotations by return. transformers (all powers), Column Loudspeaker trans-

**Manufacturers and Designers** 

E. A. SOWTER LTD. (Established 1941), Reg. No. England 303990 The Boat Yard, Cullingham Road, Ipswich, IP1 2EG, Suffolk, P.O. Box 36, Ipswich, IP1 2EL, England Phone: 0473 52794 & 0473 219390 : Telex: 987703G SOWTER



Philips PM3207 15MHz Oscilloscope £325

Compact, portable, lightweight oscilloscope designed for field and workshop use. 15MHz bandwidth with 5mV sensitivity. TV and auto triggering from either channel, with adjustable level. Add and invert facilities and X-Y mode. Large screen with internal graticule.



Philips PM3217 50MHz
Oscilloscope 1850
High 2mV sensitivity, dual trace, 8 x 10cm display
with small spot size, high light output and illuminated
graticule, auto trigger mode, TV triggering on line and
frame. Full X-Y display facilities. Comprehensive
second time base facility. Compact dimensions and

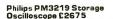
low weight.
Philips PM 3215 Single time base £695



Hamen HM103 10MHz Oscilloscope £158

This small oscilloscope has been designed specifically for field service personnel and advanced electronic hobbyists. Single trace, 10MHz bandwidth with 2mV sensitivity, TV and auto triggening with adjustable level. Internal graticule and in-built component tester.

Hameg HM203-4 20MHz Oscilloscope £264
Designed for general purpose applications in industry and education. Versatile triggering performance to at least 40MHz. Dual trace X-Y operation, TV triggering, add and invert mode and component tester make the price/performance parts of this species make the price/performance. ratio of this scope most attractive



Uscilloscope £2675
Provides comprehensive, cost effective storage of single-shot transients and low frequency events. Variable persistence and variable storage. Auto erase between 1 and 10 seconds, and read button facility. Auto store up to 1 minute, up to 24 hours in 'baby sit' mode. 2mV sensitivity at 50MHz



ameg HM204 20MHz Oscilloscope £365

Hameg HM204 20MHz Uscilloscope £355 High performance scope with peak value triggering up to 50MHz. Versatile triggering facilities and variable hold off control. Dual trace, delayed sweep mode, Z modulation, X-Y operation, internal illuminated graticule and component tester complete the historia prostitions of the state of the attractive specification.



Philips PM3256 75MHz Oscilloscope £1245

Tough, light-weight ruggedised unit, with shoulder strap, that can be used in harsh service environments. Fast trigger circuits to over novironments. Fast trigger circuits to over 100MHz. TTL triggering is standard. Trigger view third channel and full X-Y display. Dual trace with 2mV sensitivity and delayed time base. Philips PM 3254 Single time base £1145



Hameg HM605 60MHz Oscilloscope £487
Outstanding performance with versatile triggering to 80MHz. Sensitivity 1mV to 30MHz and 2mV above. Bright display from 14kV CRT. Switchable 1kHz/1MHz probe calibrator. Oual trace, delayed sweep. X-Y operation, Z modulation, internal illuminated graticule and component tester.

Philips PM3267 100MHz Oscilloscope £1250 Versatile and economic instrument designed for advanced electronic environments. Separate main and delayed time base controls with comprehensive triggering facilities and trigger view third channel. Dual trace, 2mV sensitivity full X-Y display, Z modulation and internal illuminated graticule.



Hameg HM705 70MHz Oscilloscope £588
General purpose scope with multitude of operating modes and trigger facilities. Extremely bright and well defined displays, with 8 x 10 cm. screen and internal illuminated graticule. TV triggering, Z modulation, X-Y dispaly facilities and sweep delay mode. Dual trace




ADD 15% VAT TO ALL PRICES Carriage and Packing extra

Electronic Brokers Ltd., 61/65 Kings Cross Road, London WC1X 9LN. Tel 01-833 1166. Telex 298694

Electronic Brokers

## In-circuit emulation at a price you can afford





## small systems engineering limited

2-4 Canfield Place, London NW6 3BT. Telephone: 328 7145 Telex 264538

## E232-48 Stand-alone Emulator for the 8048 microprocessor family

The E232-48 emulates the 8048,8049,8050 microcomputers at their maximum rated speeds. It also provides tools for development, debugging and analysing software and hardware of an MCS-48 microcomputer based system,

- Connects via a switch configurable universal RS232 link.
- Up to eight emulators may be linked together allowing multiprocessor system emulation.
- Debugging facilities include
   Dissassembler, In-line assembly,
   hardware break points, single stepping,
   scope triggers, external break input and
   an array of Display/Substitute/Fill
   commands for Program, internal and
   external memory. I/O ports, registers
   and flags. E232-48 £1995 S100 version
   £1100

#### **Avocet Cross assemblers:**

Fast, reliable and user-proven

Cross-	Target	CP/M-80	CP/M-86 MSDOS	
assembler	microprocessor		PCDOS	
XASM05	6805	£145	£195	
XASM09	6809	£145	£195	
XASM18	1802	£145	£195	
XASM48	8048/8041	£145	£195	
XASM51	8051	£145	£195	
XASM65	6502	£145	£195	
XASM68	6800/01	£145	£195	
XASMZ8	Z8	£145	£195	
XASMF8	F8/3870	£145	£225	
XASM400	COP400	£145 -		
XASM75	NEC7500	£390		
XASMZ80	Z80	N/A	£195	
XASM85	8085			
XASM68K	68000	C	oming soon	

#### CIRCLE 41 FOR FURTHER DETAILS.



CIRCLE 55 FOR FURTHER DETAILS.

Actiff 0.99 62770 AA119 0.99 62771 AA139 0.99 62772 AC107 0.28 60115 AC126 0.17 80124 AC127 0.18 10124 AC127 0.23 80131 AC128K 0.23 80131 AC128K 0.23 80132 AC142K 0.23 80132 AC142K 0.23 80132 AC142K 0.23 80132 AC142K 0.20 80138 AC187 0.20 80138	0.16 BU115 1.00 0.16 BU205 0.70 0.16 BU205 0.70 0.50 BU208 0.70 0.50 BU208 0.80 0.25 BU208 0.85 0.20 BU208 0.85 0.85 0.85 0.85 0.85 0.85 0.85 0.85	TBA530 0.75 TBA540 0.75 TBA540 0.75 TBA560 9.70 TBA560 9.70 TBA560 9.70 TBA560 9.70 TBA620 0.35 TBA220 0.80 TBA990 0.80 TCA500 0.80	2N.3771 0.85 2N.3772 0.90 2N.3773 1.00 2N.4031 0.25 2N.4035 0.25 2N.4035 0.25 2N.4043 0.76 2N.4443 0.76 2N.4443 0.76 2N.4443 0.76 2N.4445 0.76 2N.4445 0.76 2N.4445 0.76 2N.4445 0.76 2N.4445 0.76 2N.4445 0.76 2N.4445 0.76 2N.4445 0.40 2N.6109 0.40 3N.126 0.55 3N.133 0.65 3N.126 0.55 3N.126 0.55 3N.143 0.65	JAPAMESE TRAMSISTORS 2SA73 0.30 2SA104 0.32 2SA196 0.32 2SA196 0.32 2SA203 0.30 7SB554 0.25 2SA273 0.30 2SB37 1.20 2SB37 0.32 2SB37 1.20 2SB37	PCC85 0.42 PCF80 0.55 PCF8001 1.10 PCF8002 0.57 PCF8002 0.57 PCF8002 0.57 PCH200 1.00 PCL81 0.54 PCL85 0.55 PCL85 0.55 PC	LED 3mm PELOW 0.10 LED 3mm GREEN 0.10 LED 5mm RED 0.05 LED 5mm GREEN 0.10 LED 5mm GREEN 0.10 LED 5mm GREEN 0.10 SERVELOW 0.10 SERVELOW 0.10 GREEN 0.10
A0162 0.22 80179 AF124 0.25 B0181 AF125 0.25 B0201 AF126 0.25 B0202 AF127 0.25 B0203 AF139 0.22 B0204 AF239 0.22 B0204 AF239 0.22 B0202 A113 0.88 B0232 A5215 1.00 B0237 A5217 1.00 B0237 A5217 1.00 B0238	0.35 8Y196 0.20 0.45 8Y206 0.11 0.38 8Y207 0.11 0.38 8Y223 0.72 0.42 8YX10 0.15 0.42 0.31 CA270 0.45 0.31 CA3086 0.25 0.31 CA3089 1.50 0.21 CA3240 0.90 0.24 C1060 0.23	TDA2593 0.80 TDA2690 0.70 TIP29 0.15 TIP29A 0.22 TIP29C 0.25 TIP30 0.16 TIP31A 0.24 TIP32 0.24 TIP32 0.24 TIP32 0.24 TIP32 0.50	IN.4004 0.04 IN.4006 0.04 IN.4006 0.04 IN.4007 0.06 IN.4148 0.02 IN.5401 0.10 IN.5402 0.10 IN.5402 0.11 IN.5403 0.11 IN.5404 0.11 IN.5405 0.12	2SC2078 1.20 2SC2122A 2.06 2SC2952 0.37 2SD234 0.37 2SK135 4.60 MB3712 1.50 TA7205 1.50 UPC575 1.00	2ENERS 400MV BZY 88 Range 2V7 to 39V0 060 13W Zeners BZX61 Range 2V7 to 39V0 120	RECTIFIERS 1A/50V 0.16 1A/100V 0.18 1A/200V 0.19 1A/400V 0.21 1A/600V 0.23 1A/800V 0.23 2A/100V 0.35 2A/400V 0.36 2A/400V 0.42 2A/600V 0.58
AU110 1.10 50.437 AV102 1.80 80.535 AV106 1.80 80.535 BA145 0.10 80.537 BA148 0.10 80.537 BA148 0.10 80.537 BA154 0.06 80.045 BA157 0.12 8F180 B8101 0.13 8F181 88103 0.16 8F183 881058 0.16 8F184 881058 0.16 8F184	0.28 MC1327 0.70 0.38 ML2500 1.00 0.38 ML2501 1.10 0.40 ML2955 0.55 0.40 ML3000 1.15 0.60 MJ223A 0.30 0.16 ML2340 0.25 0.20 ML2550 0.30 0.20 ML2525S 0.36	TIP34 0.50 TIP41A 0.22 TIP41A 0.22 TIP42A 0.25 TIP42A 0.25 TIP42A 0.25 TIP47 0.40 TIP48 0.40 TIP10 0.47 TIP110 0.55 TIP117 0.55 TIP117 0.56	N.5407 0.13 IN.5408 0.13 VOLTAGE REGULATORS 7803 0.35 7812 0.35 7818 0.35 7824 0.35 7905 0.35	ICS   SOCKETS   8 pin   0.06   14 pin   0.08   16 pin   0.19   18 pin   0.12   20 pin   0.14   22 pin   0.18   24 pin   0.18   28 pin   0.20   40 pin   0.25	MEMORIES 2114 2.00 2716 3.00 2532 4.00 2732 4.00 27764 7.00 4116 0.75 6116 6.00 LM324 0.30 LM380 0.50 LM381 1.00 LM798 Di0330	23/300V 8.86 3A/400V 8.86 3A/400V 9.78 6A/200V 1.00 6A/400V 0.80 25A/100V 1.60 ELECTROLYTIC 4700UF-16V CAN 0.20
SC1097   0.07   SF194   SC1098   0.07   SF195   SC1091   0.07   SF195   SC1091   0.07   SF195   SC1091   0.07   SF195   SC1091   0.01   SF295   SC1091   0.19   SF295   SC1091   0.19   SF295   SC1091   0.19   SF295   SC1091   0.05   SF395   SC1091   0.05   SF395   SC1091   0.05   SF395   SC1091   0.05   SF395   SC1092   0.05   SF395   SC10	0.05	TIP121 0.46 TIP122 0.47 TIP125 0.47 TIP125 0.47 TIP126 0.56 TIP127 0.56 TIP127 0.56 TIP127 0.56 TIP128 0.33 TIP395 0.34 TIS90 0.15 TIS91 0.15 TIP127 0.46 TI	1902 U.33 1902 U.33 1915 U.40 1918 U.40 1918 U.40 198105 2.8 198115 0.28 19415 0.28 19415 0.28 19416 0.28 19417 1.5 19418 0.5 19418 0.5	VALVES DY87 0.53 DY87 0.59 DY802 0.45 EC623 0.49 EC623 0.40 EC623 0.40 EC623 0.40 EC633 0.40 EC648 0.57 EC182 0.57 EC182 0.57 EC182 0.57 EC183 0.57 EC184 0.52 EC184 0.52 EC184 0.53 EF85 0.49 EF85	LM723 0.32 LM724 0.081 LM741 0.081 LM741 0.081 LM740 0.45 LM7900 0.25 LM3900 0.25 LM3900 0.25 RSSSS 0.45 RSSS 0.45 RSS 0.45	TRIPLERS LP1195 (4000Ser) 2.25
BC2141	9.25 SN/6013N 1.44 SN/6013N 1.54 SN/6013N 1.54 SN/6013N 1.55 SN/6013N 1.	All brand- Ring GI 9 & 12	Quotations of Please all new Compor g for items no THE BROA EMBLEY, M ephone: 01	ders accepte iven for Larg ow 7 days for lents. All valu it listed. We s  DATA ADWAY, PI IIDDLESEX	e Quantities delivery les are new al tock 3,000 ite  LTE RESTON RC , ENGLANI & 904 1115.	nd boxed ms OAD

CIRCLE 36 FOR FURTHER DETAILS.

#### Stereo on tv

Some ten years ago, American television engineers put 'stereo sound' at the top of those developments they expected to see introduced during the next decade. Sure enough, Japan has had some stereo tv for several years, the Federal Republic of Germany for rather fewer, using its own two-carrier system; the BBC has been experimenting with several systems, including digital stereo test transmissions from Wenvoe and Crystal Palace. British hopes are also pinned on the multiplexed digital sound and data channels of the C-MAC/packet satellite transmission system that can provide up to about eight mono or four high-quality stereo channels per transmission. In the USA, the industry (EIA) has been attempting to evaluate three different systems for several years and has picked a Zenith f.m. system using a 31kHz subcarrier and with a 78kHz sub-carrier possible as a bilingual

EIA also favours the use of dbx noise reduction to provide amplitude companding to reduce the dynamic range during transmission. It is claimed that suitable stereo decoding could be provided for \$25 (plus the cost of the extra audio amplifier/loudspeaker unless used with an existing external amplifier). Stereo tv sets for this system are likely to appear in prototype form at the Chicago Consumer Electronics Show this June.

Broadcasters have been concerned that, as for medium-wave a.m. — stereo, the FCC would leave the systems decision to the marketplace. In fact, FCC has refused to come out in favour of a single system but has announced that it will enforce interference protection for Zenith-dbx transmissions which, in effect, prevents rival systems using the subcarrier frequency, and makes Zenith-dbx virtually the American standard. So it is the green light for Zenith-dbx but still leaving at least three other systems in contention in Europe. Meanwhile v.c.r.-type stereo tv sets are being marketed in the UK, including those with pseudo-stereo circuitry for use on mono television broadcasts. Some broadcasters have been recording at least some

programmes in stereo for several years, aided by the stereo tracks of the lin "A" format.

While some programmes, such as stage opera, are a natural for stereo, this is not true of many others, where we are used to sudden changes in camera angles, etc. There are still some people who argue that you need a much wider and larger screen before stereo is effective — but the experience with simulcasts has shown that this does not deter enthusiasts for a wider "sound stage".

#### **Digital distortions**

Chris Dillon, a lecturer in electronics at The Open University, agrees with some of the speakers at the research meeting organized last year by The Royal Society (Communications Commentary, October 1983) that the impact of digital techniques is tending to distort the whole emphasis of formal electronic engineering training with many young engineers and others believing that "everything will be digital once the speed limitations of digital integrated circuits have been overcome." The result is that industry is finding it extremely difficult to recruit enough competent analogue engineers. As one recruiter put it: "They can all connect matchboxes together but we can't find enough people who understand how a simple emitter-follower works". In his own field of crystal filter design, manufacturers are facing a chronic shortage of design engineers, Chris Dillon believes. One also hears of trainee r.f. engineers being tempted into industry even before completing their training as broadcast field engineers.

The basic problem is partly that many of those who make decisions in government and education are profoundly dazzled by the euphoria surrounding "new technology" and "information technology" and fail to appreciate the skills really required from electronics engineers now and in the future.

The way in which British and European firms are losing out in fields in which they were formerly up with the leaders was all too evident at a recent Royal Television Society meeting on electronic cameras. Although the

world's first "automatic" camera was the Marconi Mark VIII a decade ago, a succession of speakers described recently installed computerized cameras in re-equipped British tv studios. All the cameras actually installed during the past two or three years appeared to be of American or Japanese manufacture.

## NAB more technical

The character of the large annual shindig of the American National Association of Broadcasters (this year at Las Vegas, April 28 to May 2) appears to be changing. The 'international' aspects are increasingly being emphasized and this year an extra full day of technical sessions on the Saturday was inserted into the programme as a sign that NAB is expanding beyond a trade show to the level of a full-blown technical conference. This year's technical talking points were multichannel tv sound; solid-state (c.c.d.) cameras; analogue "component" recording and cartridge machines; high-efficiency and computerized directional m.f. aerials; and the use of microprocessors in transmitters.

The United States Information Agency is seeking a large increase in funds for the financial year next September with plans to spend a billion dollars over the next five years to modernize 'Voice of America" equipment. USIA is currently busy establishing a "Worldnet" of tv circuits based on satellites; Euronet linking Washington with European capitals became operational last October and has been followed by Arnet for South America. During 1985, tv circuits will be leased for up to three hours, five days a week, to the Pacific, Africa and the Middle East.

## Multipath and radiodata

For many sub-carriers on v.h.f./f.m. broadcasts in the USA have been used to carry a second mono channel in the system known as SCA (subsidiary communications authorization), or often called storecasting since its original use

was to provide uninterrupted background music in department stores. More recently it has been deregulated by the FCC to permit its use for many applications, including a further sub-carrier that can be used for radiopaging.

SCA has always been frowned upon in Europe on the grounds that in some circumstances, particularly under multipath conditions, the quality of the main stereo channel can be degraded by cross-talk. However, over the past few years, European broadcasters have been developing a radiodata system to carry identification, switching and information data signals, but not a mono audio channel, on v.h.f. broadcasts. There have been several field trials in various countries including Sweden, whose system has come near to acceptance by EBU, and has recently been undergoing further field trials by the BBC at Wrotham, Kent.

The level of the data signals, it was thought, would be low enough to avoid interference with the stereo signal signal even under bad multipath conditions. This does not seem to have proved the case since there have been a few, but very vocal, complaints from listeners. Wrotham now uses 'mixed' polarization which, in some terrains, can increase the amount of multipath. Now the EBU and BBC will have to decide whether the complaints are few enough to be ignored - or whether once again it is a question of back to the drawing board. Multiplexing works well when the radio path is good — but can prove a real problem in some circumstances. Even supersonic control signals can present difficulties.

#### **Baird in history**

One of the very few surviving 30-line televisors, made for the Baird company by Plessey around 1930, has been carefully restored by Ian Moth of Plessey Radar and loaned for exhibition at the Arreton Wireless Museum on the Isle of Wight, run by Douglas Byrne, G3KPO.

As a historical curiousity, 30-line televisors deserve to be carefully preserved. But I have been surprised to find how furiously a number of people still resent any suggestion that Baird's low-definition tv system was barely "true television"

#### **COMMUNICATIONS COMMENTARY**

since, even in its final broadcast form, it contained no real sync. signals. The televisors, by the time they reached the market, included a phonic wheel system that had to depend upon the black edge of the picture, as a crude and most uncertain form of synchronization. The instructions recommended running the motor for some 15 minutes before attempting to lock the picture! There were no sync. pulses and these would have been virtually impossible to transmit on medium waves.

Logie Baird does deserve a firm place in the history of television but primarily for the interest he stirred up that led so quickly to the development of high-definition tv on v.h.f. In 1959, Peter Eckersley, who as first chief engineer of the BBC recognized the futility of the Baird 30-line system, wrote in Wireless World: "Baird stood above his contemporaries in imagination, but, as events proved, below them in knowledge...I was truly sorry for him. He was 'fooled to the top of his bent; told by a sensation-seeking press that he was the world's greatest technical genius, dazzled by the prospect of millions of money....how fatal to hopes are the brute facts of physics."

Yet there are still those who believe that he was the sole inventor of television and refuse to question the way in which his early demonstrations were 'contrived' (to quote Frank Haynes) or to realise that much of what was published about them was more a tribute to Baird's imagination than his actual results, innovative experimenter though he undoubtedly was. It is essentially a sad story but not one that should be buried in myths.

#### Amateur Radio

#### Cable woes

The problems experienced by radio amateurs in the Milton Keynes area due to radiation of signals from the BT cable tv system within the amateur 144MHz band has proved harder to overcome than originally

appeared. Despite additional filtering interference to local amateurs continued and has led to the offending channel being taken out of service.

In the USA it is not only radio amateurs who are affected by wide-band cable distribution. During 1983, the FCC fined cable systems a total of more than \$200,000 for violations of the rules under which channels within the aeronautical bands can be used; this is permitted subject to prior clearance and a specified maximum level of signal leakage. It would appear that some cable operators have infringed both these conditions, and a number have been ordered to cease using these frequencies.

Meanwhile throughout the world, the list of consumer appliances, car electronics etc. that have proved to be either susceptible to local transmitters or alternatively to radiate r.f. interference or electrical noise continues to grow. Electronic telephone handsets with i.c. amplifiers; cordless telephones; smoke detectors; v.c.r. machines; microwave ovens; microprocessor controls; home computers, etc., etc. Yet many of the problems could have been avoided if the designers had paid more attention to basic questions of electromagnetic compatibility and had some screening, by-pass capacitors, r.f. chokes, etc.

#### 40 years on

With the approach of the 40th anniversary of D-Day, June 6, 1944, several groups of amateurs are planning to participate in events designed to mark that event. The G-QRP Club, for instance, is organizing a contest in which its members will design and construct a modern 'suitcase' two-way h.f. set in recognition of the role played by such sets in 1944, including the use of the B2 by the Jedburgh and SAS groups who dropped by parachute into Normandy.

Sid Hall, G3BR (53 New Street Hill, Bromley, Kent) has been compiling lists of the radio amateurs who joined the Civilian Wireless Reserve in 1938-39 and subsequently served at the outbreak of war in the RAF in the W/T Emergency Fitting Parties, or with the Wireless Intelligence Screen which included the "Early Birds" who reached France on September 5, 1939. He has

traced no less than 120 former C.W.R. members, most of them still active radio amateurs. Some 50 have joined in the s.s.b. nets he runs on 3760kHz at 10a.m. local time on the first Monday of each month or on the second Mondays on about 7050kHz.

The Emergency Fitting
Parties, whose commanding
officer was (the Rev.) H.A.M.
Whyte, now VE3BWY but a
leading pre-war dx operator as
G6WY, absorbed more of the
C.W.R. members than the Y
service and were formed to install
emergency radio equipment at
RAF airfields. Some units helped
install early radar equipment and
also later helped jam and disrupt
the German navigational aids.

#### Silent Uosat

Following a perfect launch on March 1, beacon signals from Surrey University's Uosat-2 satellite were well received on 145.825MHz during the first three orbits, but then ceased. It was thought that a 30-day switching sequence written into the software would bring the satellite back under control. Up to the time of writing, however, this has not happened and hopes are fading.

The RSGB has expressed concern that the intermediate frequencies being proposed for 12GHz DBS receivers could prove vulnerable to interference from strong local signals from transmitters working in either the 1.3GHz or 144MHz bands.

#### Here and there

The Chinese Radio Sports Association has now applied to join the IARU as a further move towards restarting normal amateur radio in that country. In view of the continued use of frequencies in the 'exclusive' amateur band between 7000 and 7100kHz by Chinese external-broadcast transmitters. as noted by R. E. Knowles, ZL1BAD, in the March 'Letters' (my earlier report of the apparent reduction of this nuisance proved short-lived although spring 1983 did see a noticeable improvement in Europe) not every society may feel inclined to vote the Chinese in; others may hope that the Chinese could exert more influence on their broadcasting authorities from within IARU. A

headquarters station, BY1PK, in Peking became active in March 1982 after 16 years of no amateur radio in China. But very few other stations have yet been permitted.

The British Amateur Radio Teleprinter Group has launched an ambitious new quarterly magazine called 'Datacom' replacing the former BARTG Newsletter. The first issue, which runs to 108 pages, includes a special feature on 'packet radio' and also information on the r.t.t.y. repeater located at Cambridge. Editor is Ian Wade, G3NRW, but for membership details contact John Beedie, G6MOK, 161 Tudor Road, Hayes, Middlesex (01-561 0010)

June mobile rallies include: June 3 Spalding (Springfields, Spalding), Welsh mobile rally at Barry Leisure Centre, Holton Road, Barry and RAIBC Picnic, Broadlands, Romsey, Hants; June 10 Elvaston Castle Country Park, 5 miles south-east of Derby; June 17 RNARS rally at HMS Mercury, near Petersfield, Hants and Denby Dale rally at Shelley High School, nr Skelmanthorpe, Huddersfield; June 24 Longleat rally at Longleat Park, Warminster.

A former Californian radio amateur, Richard Burton, is serving an 18-month prison sentence for continuing to operate his transmitter after his licence had been cancelled by the FCC for repeated use of obscene language.

At the Amberley Chalk Pits Museum and open-air industrial history centre, near Arundel, Ron Ham has recently completed the assembly of a "vintage amateur radio shack" in tribute to old-time radio amateurs including G2YL, G6YL and G2NM.

The RSGB National VHF Convention held at Esher at the end of March was attended by over 2500 people, considerably more than in 1983.

PAT HAWKER, G3VA

Electronic Brokers are Europe's largest specialists in quality second user test equipment, computers and associated peripherals. All second users test equipment offered by Electronic Brokers is calibrated to meet the original manufacturer's sales specifications and guaranteed for 12 months. Our latest catalogue contains full details of our extensive inventory. Contact us for your free copy now.

#### **BRYANS** SOUTHERN XY/T Recorder 25000

THESE UNITS ARE UNUSED A4 Size.

X-Y Ranges: 1mV to 1V Per CM. Slew Speed: 49 CM/Second Timebase: 0.1 to 10 SEC/CM. Price: £750

Save: 388 On New price.




#### TEKTRONIX Logic Analyser 7D01 with DF1.

16 Stored Channels, up to 1024 words deep. State and timing with up to 100MHz sample rate Price: £2,000

Save £4,558 On New Price

Illustrated with 7603 Mainframe (Extra)



#### TEKTRONIX Portable Data Analyser 308

For Timing, State, Serial and Signature Analysis 8 Data Lines. 20MHz Price: £2,100

AS NEW

Save: 1,027 On New price.



#### RACAL-DANA Counter/Timer 9514

0.100MHz Counter 100nS to 10<sup>9</sup> Sec Period

Superb Condition Price: £850



#### ANALYSERS

1611A Logic Analyser . £3,000.00 1615A Logic Analyser 20MHz Clock £3,750.00 3556A Spectrum Analyser Plug In 20Hz-300KHz £2,250.00

Tektronix
DAS 9103 Logic Analyser 660MHz 

492 (opt 01, 08) Spectrum Analyser
50KHz-21GHz
50KHz-21GHz
50KHz-21GHz
50KHz-21GHz
50KHz
5

Sample Rate. £1,500.00 7D02/01 Logic Analyser. £3,950.00

**OSCILLOSCOPES** 

Hewlett Packard 1332A High Quality CRT Display 9.6 x 11.9cm. £1,250.00 9.6 x 11.9cm. £1,250.00 1715A 200MHz Dual Trace Oscilloscope £2,450.00 1740A 100MHz Dual Trace Oscilloscope £1,450.00 1744A 100MHz Variable Persistance Storage £3,000.00 1809A 100MHz 4 Channel Plug in 22,000.00

Philips PM3232 Dual Bean 10MHz. . £495.00 PM3244 50MHz 4 channe £1,500.00 Tektronix 212 500KHz Dual Trace

£3,300.00 Portable. 475 200MHz Dual Trace

Portable. 7104 1GHz Oscilloscope Mainframe £16,500.00 7313 100MHz Storage Mainfr

7313 100MHz Storage Meinframe £2,225,00
7603 100MHz Mainframe £1,950.00
7704A Scope DC-200MHz Mainframe £2,850.00
7834 400MHz Storage Oscilloscope Mainframe £9,850.00

Mainframe. £9, 7904 500MHz Oscilloscope Ma £5,950.00 POA C12 Camera

Teleguipment CT71 Curve Tracer. £550.00 SIGNAL SOURCES

Bruel & Kjaer 1023 Sine Generator with Lin-Log Sweep 22,075.00 E H Labs 1398 Pulse Gen £950.00  86240B Sweeper Plug In 2-8.4GH. £4,200.00 £2,750.00 .4-100MH<sup>2</sup> £3,000.00

**Tektronix** 284 70pS Pulse Generator £950.00

TEKTRONIX PLUG INS We stock a complete range of Pli Ins for use with 7000 and 5000 series Mainframes.

TEKTRONIX TM500 SERIES We stock a very wide range of these versatile modular equipments

MISCELLANEOUS

Model 8 Multimeters. . . . 7 Electricians Multimeter Bruel & Kiaer 00.083 00.633 2209 Sound Level Meter 1613 Filter £850.00 £400.00

1613 Filter. £400.00
Bryans Southern
25000 XY/T Recorder. £750.00
26001 A4 with 2 x 26116 Amplifiers and 26201 Timebase. £1,400.00
As above but with 26202 Power Unit instead of Timebase. £1,250.00
29300 XY/T Recorder £1,000.00

Fluke 887AB AC/DC Differential Voltmeter £1,950.00

893A AC/DC Differential Voltmeter 3010A Logic Tester in As New condition £8,000.00 \$8,000.00 \$0.10A-01.31½ digit DMM with built in battery pack. £150.00 \$0.50A.41½ Digit DMM. £200.00 \$3.18 Diff V'Meter. £1,000.00 \$2020A-3-6 Printer £500.00 \$9.21A DMM. £695.00

Hewlett Packard 427A AC/DC Voltmeter £495.00 461A Amp 20/40DB 1KHz-150MHz -150MHz £120.00 £725.00 £100.00 £850.00 467A Amplifier £725.00 3476B 3.5 Digit DMM £100.00 3556A Psophometer £850.00 5552A Trans Test Set £1,500.00 4815A Vector Impedance Meter £3,850.00

5300B+5306A DMM/Counter £1,000.00

Marconi 2438 520MHz Counter/ Timer. TF1313A LCR Bridge. TF2603 RF Millivoltmeter. £795.00 £775.00 £750.00

Racal 9514 Counter/Timer IEEE 9919 1.1GHz Counter £850.00 £525.00

9919 1.1GHz Counter. £525.00
Tektronix
106 Square Wave Generator 1nS
risetime 10Hz-1MHz without
accessories. £175.00
1503 TDR £3,000.00
2701 Step Attenuator 50Ω 0.79dB in
1dB steps. DC to 2GHz £295.00

WE NOW STOCK A RANGE OF HEWLETT PACKARD COMPUTERS AND CALCULATORS.

ADD 15% VAT TO ALL PRICES

Carriage and Packing extra

Trading Conditions Available on request

## Electronic Brokers |

**Electronic Brokers Ltd., 61/65 Kings Cross Road.** London WC1X 9LN. Tel:01-278 3461, Telex 298694

(FI FCTRONICS) LTD. 9-10 Chapel Street, Marylebone London NW1 5DN 21-23 Bell Street, London, NW1 01-262 5125 & 01-723 7851



CREDIT CARDS **ACCEPTED FOR** TELEPHONE **ORDERS** 



We are stockists of the complete range of "DOUGLAS" transformers Please ring or send S.A.E. for details.

#### MARCONI TF 1370

Wide range Oscillator sine/square, 10 c/s to 10 meg. Very nice condition £160 inc. VAT and carriage.

#### OLIVETTI TE3000

TELEPRINTERS
With stand. Only £99 inc. VAT Ring for carriage details

WODEN HEAVY DUTY TRANSFORMER Pri 220-240V Sec 2.5V 35A 4-5-6.3V 12A. Both secs 10KVAC WKG £30 inc. carriage and VAT

#### **NEW TRANSFORMER** BARGAINS

By famous makers
No. 1. Pri 115-230V Sec 21V 3A +
40V 300 M/A £5.25
No. 2 Pri 220-240V Sec 17.5V 1A 3
times £5.75
No. 3. Pri 220-240V Sec 29-28-27-0-
27-28-29V 0.3A £4.00
No. 4. Pri 220-240V Sec 6.3V 5ACT
6.3V 2ACT£5.00
No. 5. Pri 220-240V Sec 40V 3A
£6.25

All prices inc. VAT and carriage

#### CONSTANT VOLTAGE TRANSFORMERS

Go	uld Advance				
Typ 24	0V output ± 1%				
150W	£15.00 carr £2.95				
250W	£39.50 carr £3.75				
500W	£85.00 carr £7.50				
3000W	£295.00 carr £20.00				
All prices inc. VAT					

PAPER BLOCK CAPAC	ITORS
8MFD 2500V WKG DC	£6.50
10MFD 350V WKG DC	£15.00
8 MFD 400V WKG DC	£2.50
4 MFD 1000V WKG DC	£2.00
1 MFD 1000V WKG DC	£1.25
All prices inc VAT and ea	rringa

FANS
MUFFIN 41/2" 110V£4.00
WOODS 6" and 8" 240V£9.50
Tangential Blowers 240V approx
3"x15" vent. Very powerful. £11.
All actions the MAT and acceptant

#### AUTO STEPDOWN TRANSFORMERS FOR AMERICAN EQUIPMENT

240/110 Volts. 80-2250 watts. Regular stock line. Types 80-1500 watts are fully shrouded. Fitted with American two or three pin socket outlets and 3 core 240 mains lead. Types 1750 and 2250 watts are steel cased with two American sock outlets. Neon indicator, three core mains lead and carrying handle. Send SAE fo price list and further details. American sockets, plugs, adaptors also available.

#### **AVOMETERS**

We have in stock a limited quantity of exce nt quality AVOs

VO 8 £59.95 inc. VAT. AVO 7 £37.50 inc VAT. VO MINOR £20 inc. VAT. Callers only, or ring

#### **MEGGERS**

Special offer!! 250V and 500V metrohms at give-away prices. Buy now while stocks last. £35 + VAT. Callers only or ring for special delivery.

#### DISC DRIVES

DISC DRIVES

Disc drives by magnetic peripherals including 8" floppy disc single sided, without control card. Circuit diagram can be obtained from manufacturer. Excellent value at £27.50 inc. VAT and carriage.

#### SWITCH MODE POWER SUPPLIES

By Gould Advance
5V 40 amp £35. 5V 20 amp £25. 10.5V 20 amp
£30. Inc. VAT and carriage.

#### HIGH GRADE LT TRANSFORMERS

ALL PRIMARIES 240v
OPEN FRAME TOP PANEL CONNECTIONS OPEN FHAME TOP PANEL CONNECTIONS No 1 tapped 2-3-4-5-67-8-9-10-11-12-13-14-15v 8A £10. No 2 12v 8A £7.50. No 3 tapped 13-12-10-8v 81/2A £9. No 4 Sec 6.3v 2A 6.3v 2A and 32-0-32v 280 m/a £4.75. No 5 Sec 37v 1.5A, 15v 12A, 9v 50 m/a £3.95. No 6 Sec 14v 2A £3.95. No 7 Sec 27.5-0-27.5v 1.2A and 7-0-7v 750 m/a £3.50. All prices include postage

#### PARMEKO LT TRANSFORMERS

Open frame type top panel connections, prices include postage and VAT No 1 12-18-32V 2A (DC rating) and 12-18-32V No 1 12-18-32 VA (DC rating) and 12-18-32 VA (DC) 62 No 2 12-18-32 V 1A (DC) and 12-18-32 V4A £5. No 3 12-18-32 V V2A (DC) and 12-18-32 V 100 m/a £3.95. No 4 12-18-32 V M (DC) and 12-18-32 V M (DC) £50. No 5 32 V 100 m/a (DC) and 32V 25 m/a DC £2.50.

#### SPECIAL OFFER!!! SERVALCO SERVOMOTORS

We have a limited amount of printed circuit motors in first-class condition. Spec: 60V DC 5.5 Amps continuous torque 140 oz in 34" dia output shaft. Overall dimensions 2½" x 7½", rpm 2350. £29.95 inc VAT and carr.

INSTRUMENT CASE BARGAINI
FANTASTIC OFFER
Stylish aluminium case in dark blue finish
with integral carrying handles and movable
front legs for till facility. Fitted with IEC mains
socket and 20mm fuse carrier. Comes complete with mains lead with 13 amp plug and
IEC plug. Size: 20×28×33cm. £13.50 inc. VAT
and carr.

SPECIAL OFFER. CLAUDE LYONS VOLTAGE STABILISER. Input 210-270V a.c. Output 240V a.c. ± .5%III Rated at 2.9kVA. Ideal for stabi-

lising computer supplies £195 inc. VAT. Carriage £12 Hurry – only a few left

#### GOULD ADVANCE P.S.U.s. 13.8V 30amp d.c supplies. Great for linearst!! ONLY £65 inc VAT. Carriage £3. Limited offer 12" BLACK AND WHITE MONITORS

Made by leading USA firm, will handle 80 columns, suitable for most makes of computers. £28.50 inc VAT. Callers only.

HIGH POWER ISOLATION TRANSFORMER, FANTASTIC OFFERII 240V input, 240V output at hefty 90 amps!! deal for large electronic workshop, computer room or recording studio, one only so don't delay. ONLY E250 inc. VAT, Ring for delivery details

#### HENGSTLER

w voltage resettable counters, 52 ohms 6-DC 6 digit. Compact size. Only £3.25 inc

E.H.T. TRANSFORMERS
High-grade E.H.T. Tranny, PRI 240V, sec.
10.000V, 18 M/A. Probably used for boiler ignition but with 101 other uses!!! £5 inc. carr. & VAT

#### PARMEKO OP TRANSFORMERS

Pri 6000 or 8000 $\Omega$  or CT Sec 3.75 or 15 $\Omega$  Ser/Par for EL84×2 12.5W £4.50, Pri 5000 for EL84 3W Sec £3.75 or 15 $\Omega$  Ser/Par £2.50, Pri 30.45-60-90 to 1 also 90TOI for push/pull Sec 3.75 $\Omega$ £2. All prices include postage and VAT.

	AC V	VKG C	APACIT	ORS	
MFD	AC wkg	Price	MFD	AC wkg	Price
0.25	1500v	£1.50	5	360v	£1.75
0.75	440v	£1.00	5	440v	£2.00
	400v	£1.50	4	600v	€2.00
2.5	360v	£1.50	6	300v	€2.00
2.7	700v	£1.75	8.4	250v	£1.50
	All price	e includa	noctana	TAVAne	

#### ELECTROLYTIC CAPACITORS

22,000 63V DC wkg. 33,000 40V DC wkg. 3,000 50V DC wkg. 20,000 45V DC wkg. 6,500 50V DC wkg. All £4 each inc VAT and carr

PA	RMEKO	HT CHOKES	
10H 250m/a	£5.95	20H 75m/a	£3.50
5H 250m/a	£5.50	10H 75m/a	€2.95
5H 180m/a	£4.75	7.5H 60m/a	€2.50
2.5H 500m/a	£5.95	15H 120m/a	£3.95
2.5H 250m/a	£5.50	50H 10m/a	€2.50
20H 120m/a	£4.75	25H 60m/a	€2.75
All pri	ces include	postage and VAT	

HEAVY-DUTY L.T. CHOKES C core type 10 m/h 25 amps £10 carr, £3. VAI

#### SPECIAL OFFER HIGH-GRADE ISOLATION TRANSFORMERS

Open frame terminal block connections 29.50, carr. £4, VAT £5.02. Pri 240V, Sec 40V, 250 watts, open frame type tag connec-ions, £10, P&P £2, VAT £1.80. Pri 100-110-200-210-220-230-240-250V, Sec 220-230-240V 600W, can be used in reversed open frame type terminal block connections, £15, carr. F2 80. VAT £2.67

#### PARMEKO NEON TRANSFORMERS

'RI tapped 200-220-230-240-250V, Size 7000\ 55 M/A. Totally enclosed in wall mounting

55 M/A. Totally enclosed in wall mounting steel case. Size 912x8 12x4 1zin.

£17.50 inc. VAT and carriage
PRI tapped 200-220-240-250V. Size 5000V
20 M/A. Totally enclosed in wall mounting steel case. Size 7x6x5in. £12.50 inc. VAT and carriage

#### COMPUTER GRADE LT TRANSFORMERS BY FAMOUS MAKERS ALL PRIMARIES 220-240V

#### PRICES INCLUDE POSTAGE AND VAT

No 1 Sec 43V 3A £6.95. No 2 Sec 40V 3A £6.95. No 3 Sec 65V 1A and 18-24V 1/2A £5.95. No 4 Sec 25V 2A £4.50. No 5 Sec 24V 2A £4.50. No 6 Sec 25V 24 £4.50. No 5 Sec 24V 2A £4.50. No 6 Sec 27.5-0.275. Van d7-0-7V 0.75 £52.5. No 7 Sec 13-0-13 A and 12V A £ No 8 Sec 60V 1/2A £4.95. No 10 Sec 60V 1/2A £4.95. No 10 Sec 40V 1/2A £4.50. No 10 Sec 10-7-0-7-10V 1/2A and 29-21-0-21-29V 3/70 m/a, core £4.25. No 11 Sec 55V 1/2A £3.75. No 12 Sec 24V 3/4 and 110V 1/2A £7.95. No 13 Sec 26V 1/2A and 24V 1/2A £5.50. No 14 Sec 36V 1/2A £7.95. No 15 Sec 36V 1/2A £7.95. No 14 Sec 36V 1/2A £7.95. No 15 Sec 36V 1/2A £7.95. No 14 Sec 36V 1/2A £7.95. No 15 Sec 36V 1/2A £7.95. No 14 Sec 36V 1/2A £7.95. No 15 Sec 36V 1/2A £7.95. No 14 Sec 36V 1/2A £7.95. No 15 Sec 36V 1/2A £7.95. No 14 Sec 36V 1 <sup>1</sup>/<sub>2</sub>A £3.50. No 15 Sec 20V 2A £3.75. No 16 Sec 12-25V 2A £3.75. No 17 Sec 24-0-24V 1A and 6.3V 1A £4.95. No 18 Sec 24V 4A £5.50. No 19 c 12-15 20-24-30V 1A £4.75. No 20 Sec 4.5V

#### PARMEKO HT TRANSFORMERS ALL PRIMARIES 220-240V

ALL PRIMARIES 220-240V POTTEO TYPES

No 1 Sec 500-0-500V 120 m/a 6 3V 5A 6.3V 3A 5V 3A 68.50, inc postage and VAT. No 2 Sec 300-0-300V 60 m/a 6 3V 2 A CT 6.3V 1A £6.50 inc postage and VAT. No 3 400-0-400V 180 m/a £6.50 inc postage and VAT. No 4 Sec 400-0-400V 150 m/a and 150-0-150V 20 m/a £6.50 inc postage and VAT. No 5 Sec 350-325-350V 120 m/a £6.50 inc postage and VAT. Po 5 Sec 350-325-0-325-350V 120 m/a £6.50 inc postage and VAT. Pri 230-250V 350V 120 m/a £6.50 inc postage and VAT. Pri 230-250V, Sec tapped 190-210V 24 m/a 6V 1A £3.95 inc postage and VAT. Pri 220-240V Sec 300V 200 m/a 30V 100 m/a 6.3V 5A half shrouded, sub chassis mounting £6.50 inc shrouded, sub chassis mounting £6.50 inc postage and VAT. Pri 220-240V Sec 370-390 410V 6 m/a £2.75 inc postage and VAT

#### CIRCLE 40 FOR FURTHER DETAILS.

V	ΔΙ	VES	Minimu		*SPE			VES VA	
V		- V L J	Order £	1	QUAL	_[] Y		ICLUDE	
A1065	1.40	EF89 1.60	PFL200 1.10	Z801U	3.75	6BW6	6.20	6Y6G	0.90
A2293	8.80	EF91 1.50	2.80*	Z803U	16.00	6BW7	1.80	6Z4	0.70
A2900	13.75	EF92 2.90	PL36 1.10	Z900T	2.45	6C4	0.50	9D6	2.90
AR8	0.75	EF95 0.65	PL81 0.85	1A3	1.40	6C6	0.55	11E2	19.50
ARP3	0.70	EF96 0.60	PL82 0.70	114	0.50	6CH6	8.20	12A6	1.00
ATP4	0.60	EF183 0.80	PL83 0.60	1R5	0.80	6CL6	2.75	12AT6	0.70
B12H	3.90	EF184 0.80	PL84 0.95	154	0.45	6CW4	8.50	12AT7	0.85
CY31	1.40	EF812 0.75	PL504 1.00	155	0.45	6CX8	3.80	12AU7	0.60
DAF96	0.70	EFL200 1.85	PL508 2.40	114	0.45	6CY5	1.15	12AV6	0.95
DET22	28.50	EH90 0.85	PL509 5.80	1U4	98.0	6D6	0.70	12AX7	0.65
DF96	0.70	EL32 1.10	PL519 5.80	1X2B	1.40	6F6	1.60	12BA6	0.90 1.25
DH76	0.75	EL34 1.80	PL802(SE) 2.95	2X2A	2.50	6F6GB	1.10	12BE6 12BH7	1.25
DL92	0.60	3.50°	PY80 0.70	3A4	0.70	6F7 6F8G	2.80 0.85	2 30	/2.95*
■DY86/87	0.65	EL37 5.20	PY81/800 0.85	3AT2	2.40	6F12	1.50	12E1	18.95
DY802	0.70	EL82 0.70	PY82 0.65	3B28	12.00	6F14	1.15	12J5GT	0.55
E92CC	2.80	EL84 0.80	PY88 0.60	000	19.50*	6F15	1.30	12K7GT	0.70
E180F	7.70	EL86 0.95	PY500A 2.10	3D6	0.50	6F17	3.20	12K8GT	0.80
E182CC	6.25	EL90 1.00	QQV03/10 3.20	3E29	19.00	6F23	0.75	12Q7GT	0.60
EA76	2.25	EL91 4.20	7.50*	354	0.60	6F24	1.75	12SC7	0.65
EABC80	0.80	EL95 0.80	QQV03-20A	4B32 5B4GY	18.25 1.80	6F33	10.50	12SH7	0.65
EB91	0.60	EL504 1.70	21.50			6FH8	17.80	12SJ7	0.70
EBC33	1.15	EL509 3.95	QQV03-25A	5U4G	0.75 0.75	6GA8	1.95	12507	1,45
EBC90	0.90	EL519 6.90	36.50	5V4G 5Y3GT	0.75	6GH8A	1.95	12SQ7GT	0.85
EBF80	0.60	EL821 8.20	QQV06/40A	5Z3	1.50	6H6	1.60	12Y4	0.70
EBF83	0.60	EL822 9.95	19.50/36.50* QV03-12 4.20	5Z4G	0.75	6JU6	5.85	13D3	2.80
EBF89	0.80	ELL80(SE) 2.80 EM80 0.85	SP61 1.80	5Z4GT	1.05	6J4	1.35	13D5	0.90
EC52	0.65	EM80 0.85 EM87 1.30	TT21 23.00	6/30L2	0.90	6J4WA	2.00	19AQ5	0.85
EC91 EC92	4.40 0.85	EY51 0.95	TT22 23.00	6AB7	0.70	6J5	2.30	19G3	11.50
ECC81	0.85	EY81 0.65	UABC80 0.75	6AC7	1.15	6J5GT	0.90	19G6	8.50
ECC82	0.60	EY86/87 0.60	UAF42 1.20	6AG5	0.60	6J6	0.65	19H5	39.55
ECC83	0.65	EY88 0.65	UBF80 0.70	6AH6	1.15	6J6W	0.90	20D1	0.80
ECC84	0.60	EZ80 0.70	UBF89 0.70	6AK5	0.65	6JE6C	4.85	20E1	1.30
ECC85	0.60	EZ81 0.70	UCC84 0.85	6AK8	0.60	6JS6C	4.85	20P1	0.65
ECC88	0.80	GM4 5.90	UCC85 0.70	6AL5	0.60	6K7	0.80	25L6GT	0.95
ECC189	0.95	GY501 1.30	UCF80 1.30	6AL5W	0.85	6KD6	4.50	25Z4G	0.75
ECC804	0.90	GZ32 1.05	UCH42 1.65	6AM5	4.20	6L6M	2.80	35W4	0.80
ECF80	0.85	GZ33 4.20	UCH81 0.75	6AM6	1.50	6L6GC	3.70	85A2 1.4	
ECF82	0.65	GZ34 2.75	UCL82 0.95	6AN8A	2.50	6L6GT	1.80 0.70	807 1.60 81319.32	12.4U
ECF801	1.05	GZ37 3.95	UF41 1.35	6AQ4	3.40	6L18		8298	24.00
ECH34	2.25	KT66 10.95	UF80 0.95	6AQ5	1.00	6LD20 6LQ6	0.70 4.85	832A	8.90
ECH42	1.20	KT88 10.50	UF85 0.95	6AQ5W	1.80	6Q7G	1.30	866A	3.80
ECH81	0.70	13.80°	UL84 0.95	6AS6	1.15	6SA7	1.80	866E	6.25
ECH84	0.80	ML4 2.80	UM80 0.90	6AT6	0.90	6SG7	1.50	931A	19.80
ECL80	0.70	ML6 2.80	UM84 0.70	6AU6	0.60	6SJ7	1.50	954	1.20
ECL82	0.75	N78 9.90	UY82 0.70	6AV6	0.85	6SK7	1,40	955	1.20
ECL85	0.80	OA2 0.70	UY85 0.85	6AX4GT		6SL7GT	0.85	956	1.20
ECL86	0.90	OB2 0.80	VR105/30 1.25	6AX5GT		6SN7GT	0.80	5763	4.80
EF37A	2.15	PCL82 0.95	VR150/30 1.35	68A60.7		6SQ7	0.95	6060	1.95
EF39	1.50	PCL84 0.90	X66 0.95	68E6 0.6		6SR7	4.60	6080	5.30
EF80	0.65	PCL805/85 0.95	X61M 1.70	6BG6G	1.60	6V6G	1.50	6146	6.80
EF83	1.75	PD500/5104.30	Z759 19.00	6BJ6	1.30	6V6GT	0.95	6146B	6.80
EF85	0.60		Z749 0.75	6BQ7A	0.85	6X4	0.95	6360	2.85
EF86	0.75		Z800U 3.45	6BR7	4.80	6X5GT	0.65	6550	8.05
MAL	VEC	AND TOAK	CICTORC	FIEL	D TEI	<b>FPHO</b>	JES 1	TYPE "	.J"

#### VALVES AND TRANSISTORS retail 749 3934, trade and export 743 0899. FIELD TELEPHONE, CABLE TYPE D10

HARNESS "A" & "B" CONTROL UNITS "A" "R" "J1" "J2." Microphones No 5, 6, 7 connectors, frames, carrier sets, etc.

PRICES MAY VARY

Tropical, in metal cases.

10-line MAGNETO SWITCH-BOARD. Can work with every

**PRICES MAY VARY** 

POSTAGE: £1-£3 45p; £3-£5 55p; £5-£10 60p; £10-£15 80p; £15-£20 100p

COLOMOR (ELECTRONICS LTD.) 170 Goldhawk Rd, London W12 Tel. 01-743 0899 or 01-749 3934. Open Monday to Friday 9 a.m.-5.30 p.m.

#### TOROIDAL — TRANSFORMERS

We are now able to offer a range of high quality Toroidal transformers at very competitive prices: 30VA £6.27, 50VA £7.73, 80VA £8.51 120VA £9.33, 160VA £11.43, 300VA £15.27

Prices include P&P and VAT

Available in the following voltages: 6-0-6, 9-0-9, 12-0-12, 15-0-15, 18-0-18, 22-0-22, 25-0-25, 30-0-30, 35-0-35, 40-0-40, 45-0-0-40 45, 50-0-50.

Qty. discount 50 plus 10%, 100 plus 20%.

#### TRADE ENQUIRIES WELCOME

AIRLINK TRANSFORMERS LTD 28 Bullfields, Sawbridgeworth, Herts. Tel: 0279-724425

CIRCLE 37 FOR FURTHER DETAILS.

#### **ELECTRONICS C.A.D.**

"ANALYSER"

PERFORMANCE ANALYSIS of LINEAR CIRCUITS using the BBC MODEL B SPECTRUM AND NEWBRAIN MICRO'S.

Simulates Resistors, Capacitors, Inductors, Transformers, Bipolar and Field effect Transistors, and Operational Amplifiers in any circuit configuration.

Performs FREQUENCY RESPONSE ANALYSIS on Circuits with up to 16 Nodes and 60 Components, for Phase and Gain/Loss, Input Impedance and Output Impedance.

ideal for the analysis of ACTIVE and PASSIVE FILTERS, AUDIO, WIDEBAND and R.F. AMPLIFIERS, LINEAR INTEGRATED CIRCUITS etc., etc. "ANALYSER" can greatly reduce or even eliminate the need to breadboard new designs

USED BY INDUSTRIAL AND UNIVERSITY R&D DEPARTMENTS WORLD WIDE. LOW COST ... VERY EASY TO USE.


For further details write or phone NUMBER ONE SYSTEMS

DEPARTMENT WW 9A CROWN STREET, ST IVES HUNTINGDON CAMBS, UK, PE17 4EB TEL: 0480 61778 TELEX: 32339

AME/LRC

#### CIRCLE 23 FOR FURTHER DETAILS.

ELECTRONICS & WIRELESS WORLD JUNE 1984





DIACRO **SPATULA** 



British Patents applied for

#### No other cleaner has all these advantages:-

- 1. Only 100% pure, natural diamond grains are utilised.
- Blades are treated with hard chrome to reinforce the setting of the diamond grains, to obviate loosening or breakaway during use. This process also prevents clogging of the diamonded surface by residues resulting from use.
- 3. All diamonded blades are rectified to ensure an absolutely smooth surface by eliminating diamond grains which may rise above the surface. This eliminates all excessive scratching during dise.
- All diamond grains are rigidly calibrated to ensure a perfectly uniform grain size of either 200, 300 or 400.
- The chrome gives a very weak co-efficient of friction and the rigidity of the hylon handle is calculated to permit proper utilisation and yet pliant enough to avoid undue pressures on highly delicate relays
- Grain size 200. thickness 55/100 mm., both faces diamonded. For quick cleaning of industrial relays and switching equipment, etc.
   Grain size 300, thickness 55/100mm. both faces diamonded. For smaller equipments, like
- telephone relays, computer relays, etc.
  Grain size 400, thickness 25/100 mm., one face diamonded. For sensitive relays and tiny
  contacts. Two close contacts facing each other can be individually cleaned, because only one

Sole Distributors for the United Kingdom SPECIAL PRODUCTS (DISTRIBUTORS) LTD 81 Piccadilly, London W1V 0HL. Phone: 01-629 9556 blied to the M.O.D., U.K.A.E.A., C.E.G.B. British Rail and other Public Authori also major industrial and electronic users throughout the United Kingdom.

CIRCLE 46 FOR FURTHER DETAILS.

ELECTRONICS & WIRELESS WORLD JUNE 1984

a selection from our huge stocks. All items reconditioned unless otherwise stated.

Visit us at DEXPO® Europe 84

Kensington Exhibition Centre London May 30-June 1, 1984

BOOTH No. 2

### DEC 11/70 SYSTEMS

11/70 CPU Dual Rack Cabinet 1MB MDS Memory 2 x RM03 Disk Drives DH11AD Multiplexor LA120 Console

£55.000

#### **DEC 11/34** SYSTEMS

11/34A CPU Chassis 256KB MOS. Cabinet 2 x RKO7 Disk Drives DZ11A Multiplexor V1100 Console

£10,250

#### **DEC 11/23 SYSTEMS**

11/23AB CPU 5 ¼" Chassis 12BKB MOS Memory DLV11J 4-line Interface RXV21 Dual Floppy Disk Drive

Cabinet VT100 Console.

£5.795

£3,500

### DEC 11/03 SYSTEMS

11/03N CPU 5 1/4" Chassis 64KB MDS Memory DLV11 Serial Interface RXV11 Dual Floppy Disk Drive LA36 Console.

#### **DEC DISK DRIVES**

RK05F 5MB fixed.	£695
RK05J 2.5MB.	£975
RK06 14MB.	. £/JU
RKU7 28MB	£1,200
RLV22 RL02 and $11/23 + ctl$ NEW	£4,500
RM02 67MB	£5,750
RM05 256MB.	E14,500
RX11	£995
RXV11	£995
Range of Controllers also available	

#### DEC MEMORY

POP11 MJ11BM 32KW Core MK11CE 512KB MOS. MM11DP 16KW Core €600 £2,500 MS11KE 32KW MOS £195 MS11LB 128KW MOS MS11LO 256KB MOS £500 £975 £925 MS11MB 256KB MOS LSI

MSV11DD 64KB. MSV11LF 128KB. MSV11LK 256KB. £750 £1,395 MSV11PL 512KB

DEC MULTIPLEXORS £1,800 £995 DZ11A 8-line Master. DZ11B 8-line Extender £2,750 DZ11E 16-line

#### **DEC TERMINAL OFFER**

£295

Fully Reconditioned Units covered by 90 days parts & labour warranty

LA36 30cps KSR Terminal Tractor feed unit

with integral stand (with 20mA I/F).



VT100 VDU Terminal Price: from £695 Extra Cost Ontions available:

£112 VT1XXAA (20mA). VT1XXAB (AV). VT1XXAC (Printer Port). £75 £125

**LOW COST VDUS** £325 Hazeltine 1500

£325 Newbury 7009 TEKTRONIX GRAPHICS £950 606R Monitor £1,275 4006 Terminal 4010/1 Terminal £1,500 £7,250 £1,995 4015/1 Terminal 4027A Colour Terminal. 4052 Desktop Computer £10,500 4114 Terminal. from £1,995 £225 4662 Plotter

## SPECIAL PUR

#### DIABLO HYT **Model 1345**

45 character-per-second letter quality printer with microprocessor control and solid die-cast aluminium frame. Receive-only bidirectional model with 12-bit parallel input and variable 10/12 pitch printing. Fully reconditioned and covered by our 90 day parts and labour warranty. **OUR SPECIAL PRICE** 

ONLY £395 inclusive of integral desk unit.




A copy of our Trading Conditions can be supplied on request

ADD 15% VAT TO ALL PRICES Carriage and Packing extra

Electronic Brokers Ltd., 61/65 Kings Cross Road,

Electronic Brokers

CIRCLE 204 FOR FURTHER DETAILS.



# Micro-controlled cassette recorder

Solenoid-operated cassette mechanism allows control of functions by push-button or microcomputer. Software to be described enables recorder to SAVE or LOAD automatically.

As a storage medium for microcomputer programs, the cassette tape-recorder is probably still the most widely used device, in spite of the falling prices of disc drives. Unless you are a Sinclair Spectrum owner, with a Microdrive, the cost of disc drives and controlling electronics is still very high. The storage capacity of a cassette tape is impressive; a C60 tape can store up to 750Kbytes of data when recorded at a rate of 2400 baud - 1.5Mbyte, if twinchannel recording is possible. However, cassette recorders cannot be used in an automatic SAVE and LOAD mode unless all the functions of the deck can be controlled by the microcomputer.

For some time now, Hart Electronics have been selling an entirely solenoid-controlled cassette deck of excellent quality. This series of articles describes the design of controlling electronics for this deck, enabling it to be operated by electrical push-buttons or direct from the 8-bit parallel output port of a microcomputer. Additionally, there is a design for a highly reliable f.s.k. system of electronics that enables the data from the microcomputer's serial line output (RS232 or t.t.l. level) to be recorded at a rate of 2400 baud. An electronic counter, clocked by the cassette deck's motion sensor, can be 'read' and 'reset' by the microcomputer via an additional 8-bit I/O port. This enables the tape to be wound or rewound to any desired position for the automatic SAVEing and LOADing of programs. The record/playback electronics are briefly discussed, since they are based on Linsley Hood's excellent design of a few years ago.\*

Finally, examples of controlling software, developed on the author's UK101 microcomputer (a 6502 based machine) will be presented in a following article to illustrate how the various functions of the cassette deck may be automatically controlled. The program structure for the entirely automatic control of the cassette deck for SAVEing and LOADing of programs will also be discussed.

A block circuit diagram of the overall system is shown in Fig.1.

#### **Control electronics**

The solenoid-controlled cassette deck used in this design is the SF925F. Apart from its ability to be controlled electrically, it has all the usual specifications of a first-class cassette-deck mechanism: in particular a 12 volt motor with built-in electronic speed control and a wow and flutter figure of less than 0.08% weighted r.m.s. (0.2% DIN, r+p). Features which are specifically related to the design of the control electronics are micro switches to sense cassette-inplace and record prevention tab; a 3-digit memory counter with rotating magnet and Hall effect i.c. for motion sensing; and three solenoids which need an initial voltage of 16-24V, with a hold voltage of 7-10V. Current consumption per solenoid is 300mA at

Of the three solenoids, there are two main ones; one to control the fast forward, FF, function and one to control the rewind, R/W. The third allows the record/play-

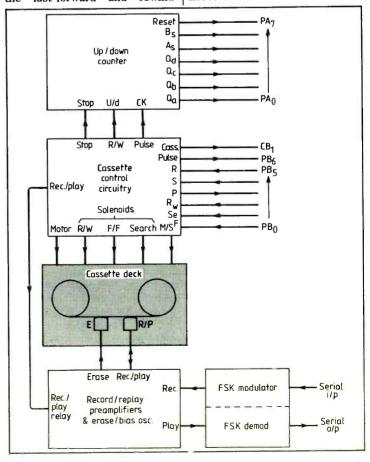
\*Wireless World, May, June, August, 1976. Reprinted in High-fidelity Designs, Vol. 2.

by A. J. Ewins

during fast forward or backward winding. This is called the 'search' mode and the solenoid is referred to as the 'search' solenoid. For correct operation the deck, motor and solenoids must be operated in a particular sequence. For the record/playback sequence it is essential that the motor is switched on first and allowed to run up to speed before energizing the relevant solenoids. Although not essential in the fast-forward and rewind

back head to be lightly engaged

Fig. 1. Block diagram of cassette recorder for data or program storage. Cassette deck is SF925F from Hart Electronics.



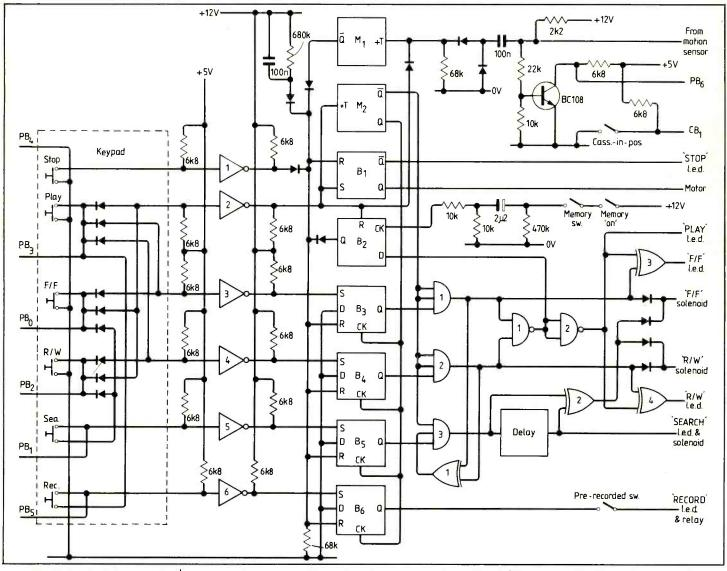


Fig.2. Control circuitry for either push-button or computer-controlled operation.

sequences it is good practice to do so. Assuming then that the motor is switched on first, the usual type functions are performed in the following ways:

- 1. Fast forward energize the FF solenoid.
- 2. Rewind energize the R/W solenoid.
- 3. Play/record energize the FF and R/W solenoids simultaneously. (For this function the momentum of the motor is used to assist the raising of the head/pinch-roller plate.)
- 4. Fast forward search energize FF and R/W solenoids simultaneously and after a short delay (0.5s) energize the 'search' solenoid and de-energize the R/W solenoid.
- 5. Rewind search as for F/F/S above, but in this case, after the short delay, energize the 'search' solenoid and de-energize the FF solenoid. (N.b., in this mode and the preceding one, the energizing of the 'search' solenoid may be carried out simultaneously with

the de-energizing of the R/W or FF solenoids; the slightly 'slugged' response of the de-energized solenoids will ensure that they drop out after the 'search' solenoid has energized.)

It is possible to switch from one function to another directly, provided that the previous function is cancelled first.

The circuit of the control electronics required to perform all the above functions in the correct sequence of motor and solenoids is shown in Fig.2. It has been designed to be controlled by either push-button switches via diode-Or logic or by the correct selection of logic input lines from the 8-bit I/O port of a microcomputer. It is, of course, perfectly possible to control the energizing of the motor and solenoids in the correct order directly from the I/O lines of a micro, letting the software within the computer determine the necessary sequence of events. The author chose to design the control circuitry specifically to allow manual operation so that the cassette deck could be operated in 'stand alone' mode and to allow its control to be overridden during software development.

To understand the operation of the control circuitry, consider its control via the six push-button switches. All the logic control elements are contained in c.mos digital i.cs, except for the six inverting input buffers, which are contained in a low powered t.t.l. logic circuit type 74L05. These act as interfaces between the 12V logic levels of the control circuitry and the 5V t.t.l. levels from a microcomputer. The outputs of the six inverters are open-collectors, so 6k8 resistors are used as pull-ups to the 12V line. The inputs to the six inverters are normally open-circuit, and they are also pulled-up via 6k8 resistors, this time to the 5V rail. With the inputs to the six inverters at the logic 1 level, their outputs are at logic 0 and no functions will be operating. The 100nF capacitor

**ELECTRONICS & WIRELESS WORLD JUNE 1984** 

in parallel with the 680k resistor and connected between the 12V rail and the reset, R, input of flipflops B1 and B3 to B6 via a silicon diode ensure that all functions are held off during power-up.

Suppose that the fast-forward function is selected by pressing the FF push-button. The inputs to inverters 2 and 3 will be grounded via the keypad diode-Or logic. Their outputs will thus go high to logic 1. A high on the set, S, input of B1 sets its Q output high and its  $\overline{Q}$  output low. The motor is thus switched on and the stop led off. Simultaneously, a high on the set, S, input of B3 sets its Qoutput high. However, at the same time, the monostable, M2, has been triggered by the output of inverter 2 so that its  $\overline{Q}$  output goes low. The output from And 1 thus stays low until Q of M2 goes high. When it does so, after the monostable, M2, delay period of about half-a-second, the FF solenoid is energized and the cassette deck goes into the fast-forward function. The Q output of M2, which goes high when M2 is triggered, is used to clock all four flipflops, B3 to B6, resetting to zero (via the logic 0 on their D inputs) all those whose set inputs are not simultaneously high. In this manner previous functions are automatically cancelled before the new one is selected.

The successful operation of any function depends on the operation of the push-buttons being momentary. This is because of the mode of operation of the motion sensing circuitry and the monostable. M1. When the cassette deck is running with a cassette in position, the output from the motion sensor is a train of positive pulses. This train of pulses is fed to the trigger input, +T, of M1 via the 100nF capacitor and associated diodes and 68k resistor. The monostable, M1, is operated in a retriggerable mode so that its Q output will remain low so long as it is continuously triggered. In the event of tape motion ceasing, the pulse train to the trigger input of M1 will also cease and its Q output will eventually go high (after a delay of about 2s). When it does, flipflops B1 and B3 to B6 are reset and the function in operation is cancelled. Prior to the operation of any function the Qoutput of M1 is always high. For a function to operate it is therefore necessary to trigger the Q output of M1 low at the same time the function is selected. This is achieved by the diode link from the output of inverter 2 to the +T input of M1. If a push-button such as FF is held pressed, the output of inverter 2 remains high and so does the +T input of M1. M1 cannot be retriggered whilst +T remains high. Thus, at the end of the period of M1's temporary state, Q of M1 will again go high, cancelling the selected function. Thus no function button should be held pressed for more than about 2 seconds. It is perfectly natural to push-buttons operate the momentarily and this feature is of no consequence; in fact it can be used to cancel a function wrongly selected.

tions by resetting flip-flops B1 and B3 to B6. The Search functions are selected by pressing the Search button together with the desired FF or R/W button. The Search button only functions when pressed with FF or R/W; not on its own or with any other button. If all three buttons are pressed together the Play function results. When the search function is selected, the Q output of B5 is set high. A high output from And 3 occurs only after the usual delay period and only if the output from And 1 or And 2 is high; not if neither And 1 nor And 2 is high, nor if both are high. This logic is determined by the

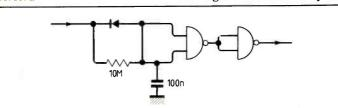


Fig.3. Delay circuit to energize search solenoid.

Selection and operation of the rewind function is carried out in a similar manner to the fast-forward function by pressing the R/W button. In this case the R/W solenoid is energized via inverter 4, flip-flop B4, and And 2. The play function selection may also be readily understood as pressing the Play button merely energizes both FF and R/W solenoids simultaneously, after the motor run-up delay period of half a second. The record function is selected by pressing both Play and Record buttons together. The Record button is linked to the Play button such that Record will only operate with the Play button and no other. The record function operates exactly as for Play but with the addition of energizing a record relay via logic signals from inverter 6 and flip-flop B6. No delay is imposed between pressing Record/Play and the operation of the record relay. This gives the Record electronics of the cassette deck time to settle before recording actually begins. The 'pre-recorded' tab microswitch is wired in series with the Q output of B6 and the record relay driver transistor, thus preventing a cassette from being recorded that has had its pre-recorded tab removed.

The remaining functions not so far described, and involving a little more circuit sophistication, are those of the fast-forward and rewind search modes. The Stop function, it is hoped, speaks for itself and merely cancels all func-

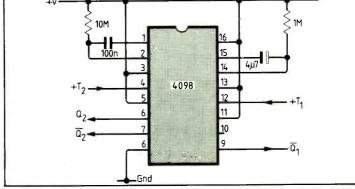


Fig.4. Circuit of delay flip-flops M1 and M2.

exclusive-Or gate, XOR 1, and its output to the input of And 3. A high output from And 3 immediately operates both R/W and FF solenoids via XOR 2 and the two silicon diodes. After a delay of about half-a-second the output from the delay circuit goes high, energizing the search solenoid. As both inputs to XOR 2 are now high, its output goes low. Either the R/W or FF solenoid will thus drop out, the other remaining energized by the high on the output of And 1 or And 2, depending on which search function was selected.

The cassette deck counter is fitted with a 'memory' function, which is simply a switch closure associated with the 000 count. When a part of the tape is found to which the operator may wish to return at a later time, the counter is simply reset. Winding forward or back to this 000 count position results in the memory switch contacts closing. To stop the R/W or FF functions when this condition is reached, the flip-flop B2 is

#### CASSETTE RECORDER

included. The 2µ2 capacitor, diode and 470k and 10k resistors debounce the memory switch contacts, so that reliable operation of the memory switch is achieved. When the memory switch contacts close, B2 is clocked. If the D input is high, then the Q output will go high, resetting flip-flops B3 to B6 and B1, cancelling the selected function. The D input is taken from the output of Nand 1, so that it is high for all functions except Play or Record. The memory function thus operates only when in the FF, R/W or two search modes.

In addition to operating the

computer. The cassette-inposition microswitch is also connected to a 6k8 resistor from the 5V line to provide a logic signal that can be read by the microcomputer. The delay circuit, shown in Fig.3, is made up from the two remaining 2 i.p. Nand gates of a quad i.c., type 4093, which has Schmitt trigger inputs. Figure 4 shows the detailed circuit of the two monostables, M1 and M2, using an i.c. type 4098 or 4538. The motion sensor of the cassette deck mechanism is a Hall-effect i.c. There are three connections to it; two are the supply rails, 0 and +12V and the third is the outnoids and capacitors is also connected, via diodes, to a 10V peak, unsmoothed, d.c. supply. Thus, at the instant of energizing, the initial voltage across a solenoid will be nearly 20V, and will fall to a 'holding'voltage of about 10V provided by the 10V unsmoothed d.c. supply. Since the voltage drop across a 220 ohm resistor is about 11V (when its solenoid is energized) it must be capable of dissipating (112/220) watts, i.e. just over 0.5W. 1 watt resistors should therefore be used. The value of the 220 ohm resistors is chosen to be low enough for the 2200µF capacitors to charge to a

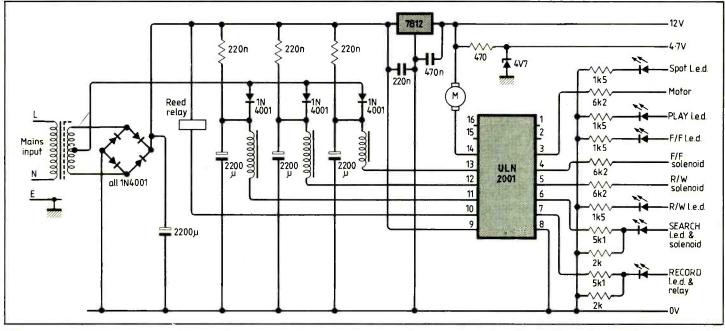


Fig. 5. Power supply for control required solenoids for a particular circuitry. function, the control circuitry

function, the control circuitry provides logic signals to illuminate a number of leds to show the function in operation. The operation of the stop, search and record leds is straightforward and needs no further explanation. However, it is necessary to decode the FF and R/W logic signals to provide led indications for the FF, R/W and Play functions. The play led is illuminated when both FF and R/W solenoids are energized by a signal provided by Nand 1's output inverted by Nand 2. The FF led needs to be illuminated when the FF solenoid is energized, but not when FF and R/W solenoids are energized; XOR 3 provides this signal. In a similar manner XOR 4 provides the signal for the R/W led.

The BC108 transistor and associated resistors converts the train of pulses from the motion sensor (at a 12V signal level) to a 5V level suitable for reading from the 8-bit I/O port of the micro-

put to the control circuitry. The i.c. was found to operate better with the addition of the 2k2 pull-up resistor as shown in Fig. 2. Connection details to the i.c. are supplied with the deck.

To drive the motor and solenoids of the cassette deck and the record relay from the logic signals of the control circuitry, it is obviously necessary to provide suitable driver stages. A suitable circuit is shown in Fig. 5, together with a power supply to drive the cassette deck, control circuitry solenoids. The ULN2001, contains seven stages of Darlington transistors capable of sinking up to 500mA each. It is therefore capable of driving the solenoids, motor and relay directly. 'B' type c.mos devices are quite capable of delivering up to 10mA at a supply voltage of 12V.

To achieve a high switch-on voltage for the solenoids, 2200 µF capacitors are charged from a 20V supply through 220 ohm resistors. The supply side of the sole-

high voltage during the period of M2's 0.5 second delay. Thus no problems should occur when switching from one function to another when both use the same solenoid.

The motor of the cassette deck requires a stabilized voltage of 12V, which is supplied by the 1 amp regulator i.c., type 7812, fed from the 20V unregulated, d.c. supply. The c.mos logic circuitry is also supplied by this 12V source.

Flip-flops, B1 to B6, are all halves of dual, D-type flip-flop i.c., type 4013. Thus three such i.cs are required. The three triple i.p. And gates are all contained in an i.c., type 4073. The four, 2 i.p. exclusive-Or gates are all contained in the 4070. Finally, the two, 2 i.p. Nand gates are the other half of a quad, 2 i.p. Nand gate i.c., type 4093, the first half being used by the delay circuit.

In the next part of the article, the f.s.k. modulator/demodulator, will be described.

#### \* BETTER VALUE MAIL ORDER SUPPLIES FOR YOUR MICRO\*

#### TDK DISKS



High grade flexible disks from one of the world's most famous suppliers. 5%" and 8" disks, in boxes of 10.

#### 5.25" DISKETTES

48 TPI suitable for 35 or 40 track operation 96 TPI suitable for 77 or 80 track operation.

#### 8" DISKETTES

F1-S128	S/S, S/D	€27.60
F1-H32	S/S, S/D	£27.60
F2D-S1024	D/S, D/D	£40.10

#### DATALIFE DISKS



From Verbatim, the world's leading diskette manufacturer. Full 5 year warranty All mindsks are certified for double density recording, and are fitted with hub ring reinforcement as standard.

#### 5.25" DISKETTES

MD525	S/S, D/D, 48 TPI	£18.25
MD550	D/S, D/D, 48 TPI	£27.15
MD577	S/S, D/D, 96 TPI	£25.55
MD557	D/S, D/D, 96 TPI	€34.20

48 TPI suitable for 35 or 40 track operation. 96 TPI suitable for 77 or 80 track operation. 10 and 16 hard sectored versions available at same prices.

#### 8" DISKETTES

FD34-9000	S/S, S/D	€26.10
FD34-8000	S/\$, D/D	£26.60
DD34-4001	D/S, D/D	€30.95
32 hard secto	red versions ava	allable at same

#### **XIDEX DISKS**



The new premier quality standard, against which all other manufacturers will have to be judged. All products certified for double density recording. Now with a lifetime warranty, Unreservedly recommended. Prices per box of 10 disks.

#### 5.25" DISKETTES

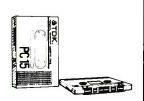
0.20 0.01		
5012-1000	S/S, D/D, 48 TPI	£19.55
5022-1000	D/S, D/D, 48 TPI	€27.55
5012-2000	S/S, D/D, 96 TPI	€27.75
5022-2000	D/S, D/D, 96 TPI	£35.80
49 TOLeuitobi	o for 3E or 40 track o	noration

48 TPI suitable for 35 or 40 track operation, 96 TPI suitable for 77 or 80 track operation. 10 and 16 hard sectored versions available at same prices.

#### 8" DISKETTES

8012-1000	S/S, D/D	€26.40
8022-1000	D/S, D/D	£31.90
32 hard secto	red versions ava	ilable at same
prices.		

#### TDK CASSETTES



You know the name and the quality's the same. 15-minute computer grade cassettes for optimum performance in all standard microcomputer cassette drives. In boxes of

TOK PC15

€5.90

#### **DISK DRIVE HEAD CLEANING**



Helps to protect your valuable data, and minimise expensive downtime and repair costs. Consists of a flexible jacket, which receives a pre-saturated cleaning disk. Each disk is sealed within a foll sachet to ensure that it contains the right quantity of cleaning fluid when used. After use the disk is disposed of, and the jacket is kept for future use.

Suitable for single or dual head drives. Please specify 8" or 5.25" disks.

STARTER KIT

(contains jacket and two cleaning disks)

£7.70

REPLACEMENT CLEANING KITS £14.80 (pack of 10)

#### DISKETTE **STORAGE** BOXES



Protect your diskettes and valuable data from external contamination. Lockable, portable and secure. Two part box made from anti-static ABS plastic. Price includes dividers and index labels. Capacity 80 disks.

A5 Storage box (for 8" disks) £32.00 A6 Storage box (for 5.25" disks £22.00

Product

TOTAL VALUE OF CHEQUE PAYABLE TO DISKPOST

#### **CTI - CP80 PRINTER**



Price

£ FREE

£.

Friction and tractor feed as standard

Biological services as standard 80 c.p.s.
Bi-directional logic seeking frue descenders.
Sub and superscripts.
Italic printing and auto underlining.
Condensed, emphasised, expanded and double strike printing (can be mixed in a line).

line). Parallel interface fitted as standard. 12 month warranty.

Print sample available on request.

Optional RS-232 interface €40.00

Special VIC20/VIC 64 interface £46.00

#### **PRINTER STAND**



Suitable for use with dot matrix printers. Lifts printer sufficiently to enable continuous stationery to self-stack. Painted steel unit. Dimensions: 39cm wide

x 28cm deep x 10cm high

Comes as package which also contains:---

200 sheets continuous stationery. 1 x 9½ " binder. 1 x highlighter pen. choice of rubber feet/sticky pads.

PRINTER STAND €19.95

#### **COMPUTER FURNITURE**



Suitable for use with all leading personal computers. Features a top shelf for monitor/ printer, lower shelf for books, paper and general storage, large desk top surface at keyboard height: attractive teak finish, and castors for mobility.

U.K. Manufacture. Comes in flat pack for self assembly – full instructions provided.

A further range of more sophisticated units is available – please ask for details.

#### To: DISKPOST, FREEPOST, WEST MOLESEY, SURREY, All prices inclusive of delivery and insurance on British KT8 0QF. Tel: 01-941 4066

Sub Total

V.A.T.

Delivery/Insurance

If you are unable to raise cheques without an invoice, please post or telephone your order to us. We will then forward a pro-forma invoice, for your accounts department to pay against.

YOUR NAME.

**ADDRESS** 

Please charge to my Visa/Mastercharge/American Express/Diners Club account.

My card number is ....











Credit Card Orders

We welcome Visa, (Barclaycard), Mastercharge, (Access), Diners Club and American Express. There is no credit card surcharge. Either write your card number on your order, or telephone your order to our sales office. WW6

#### **\* NEW 1984 PRICES**

Company Orders

Qtv

DISKPOST\* is the mail order division of the BFI Electronics Group Europe's largest independent diskette supplier.

FREEPOST West Molesey Surrey KT8 0QF. Tel: 01-941-4066

CIRCLE 28 FOR FURTHER DETAILS.

## OUT OF PHASE?

## Find out with the Farnell PM1 phasemeter

- \* Low cost
- Simple to operate (no controls)
- Accepts wide range of inputs (no attenuator
- Auto display of leading or lagging phase



The Farnell PM1 is a mains operated analogue phasemeter which will register 0 to 180° phase difference and will indicate whether the difference is leading or lagging.

The instrument has many general applications in testing, calibration and research. The wide input frequency range makes it useful for audio work, stereo broadcast measurements, setting up microphones, aligning record/playback heads on tape recorders, and other possible applications include work on servomechanisms, synchro-resolvers, sinecosine generators, network analysis, Nyquist diagrams and filter plotting.

Leaflet available from:



Farnell Instruments Limited, Sandbeck Way, Wetherby, West Yorkshire LS22 4DH Telephone: 0937 61961 Telex: 557294

CIRCLE 017 FOR FURTHER DETAILS.

Pye Base Statlon Type F30 AM High Band & Low Band from Pye Base Station Type F401 AM High Band

Marconi Modulation Meter Type TF 2201 A         £330           Marconi RMS AC/DC Voltmeter Type TF 2607         £185           Marconi RF Power Meter Type 16 7024/4         £195           Marconi BF Power Meter Type 16 7024/4         £195           Marconi UHF Attenuator Type 17 266         £100           Wavetek LF Generator Type         £300           Solartron DVM Type 1420 2         £65           Hewlett Packard Power Supply 0 -40v & 30amp         Lype 62688           Schomandl Modulator Type MAF BN B41962         £650           Schoolmandl Synthesizer Type ND 100M         £1200           Rohde & Schwarz Decade Signal Generator         £120           Rohde & Schwarz Sweep Signal Generator         £010           0.3 - 500 Mhz Type SMDV BN 41104         £1200           Rohde & Schwarz Sweep Signal Generator 50Khz - 12Mhz Type BN42021         £75           Rhode & Schwarz Frequency Indicator Type BN47051         £75           Rhode & Schwarz Frequency Indicator Type BN47051         £50           Marconi AM Signal Generator 10 - 500Mhz Type BN41001         £125           Rhode & Schwarz Group Delay Measuring EquipmentIndicator         £50           Marconi AM Signal Generator 10 - 310Mnz Type         £155           Marconi AM Signal Generator 10 - 500Mhz Type BN4101         £65           Marconi Stand	•		
Marconi RMS AC/DC Voltmeter Type TF 2607         £ 185.           Marconi RF Power Meter Type 0A 7024/4         £ 195.           Marconi UHF Attenuator Type TF 2168         £ 100.           Wavetek LF Generator Type         £ 380.           Solartron DVM Type 1420 2         £ 65.           Hewlett Packard Power Supply         0-40 € 30amp.           Type 62688         £ 450.           Schomandl Modulator Type MAF BN B41962         £ 650.           Schoolmandl Synthesizer Type ND 100M         £ 1200.           Rohde & Schwarz Oecade Signal Generator         £ 1200.           0.3 - 500 Mhz Type SMD 8 M 1104         £ 1200.           Rohde & Schwarz Sweep Signal Generator 50Khz - 12Mhz Type BN4222/2.         £ 75.           Rohde & Schwarz Power Signal Generator 0.1 - 30Mhz Type BN41001         £ 50.           Rhode & Schwarz Frequency Indicator Type BN47051         £ 50.           Rhode & Schwarz Frequency Indicator Type BN47051         £ 50.           Marconi AM Signal Generator 10 - 500Mhz Type         £ 125.           Marconi AM Signal Generator 10 - 500Mhz Type         £ 125.           Marconi AM Signal Generator 10 - 500Mhz Type         £ 125.           Marconi AM Signal Generator Type FF 195A/5         £ 230.           Marconi AM FM Signal Generator Type FF 1964B/5M         £ 125.           Marcon		Marconi Modulation Meter Type TF2301A	6330
Marconi RF Power Meter Type 0A 7024/4         £ 195           Marconi UHF Attenuator Type TF 2168         £ 100           Wavetek LF Generator Type         £ 380           Solartron DVM Type 1420 2         £ 65           Hewiett Packard Power Supply 0-40v & 30 amp.         £ 50           Type 62688         £ 450           Schomandl Modulator Type MAFBN B41962         £ 650           Schoolmandl Synthesizer Type ND 100M         £ 1200           Rohde & Schwarz Decade Signal Generator         £ 1200           0.3 - 500 Mhz Type SMD V BN 41104         £ 1200           Rohde & Schwarz Weep Signal Generator 50Khz - 12Mhz Type         £ 75           Rhode & Schwarz Power Signal Generator 0.1 - 30Mhz Type BN41001         £ 25           Rhode & Schwarz Frequency Indicator Type BN47051         £ 50           Rhode & Schwarz Froup Delay Measuring EquipmentIndicator         £ 50           Rhode & Schwarz Froup Gelay Measuring EquipmentIndicator         £ 50           Rhode & Schwarz Froup Gelay Measuring EquipmentIndicator         £ 50           Rhode & Schwarz Froup Gelay Measuring EquipmentIndicator         £ 50           Rhode & Schwarz Group Gelay Measuring EquipmentIndicator         £ 50           Rhode & Schwarz Group Generator 1 5 pe 500Mhz Type         £ 85           Rhotoni AM Signal Generator 1 5 hz 2 40Mhz         £ 85			
Marconi UHF Attenuator Type TF2168         £ 100           Wavetek LF Generator Type         £ 380           Solartron DVM Type 1420 2         £ 65           Hewlett Packard Power Supply 0-40v			
Wavetek LF Generator Type   \$2380			
Solartron DVM Type 1420 2			
Hewlett Packard Power Supply 0-40v		Wavelek Lr Generator type	£380.
Sybe 6268B   C450		Solartron DVM Type 1420.2	£65.
Schomandl Modulator Type MAF BN B41962			
Schoolmandl Synthesizer Type ND 100M		Type 6268B	£450.
Schoolmandl Synthesizer Type ND 100M		Schomandl Modulator Type MAF RN R41962	¢650
Rohde & Schwarz Decade Signal Generator   0.3 - 500 Mhz Type SMD V BN 41104.   1200.		Schoolmand Swothesizer Tyne ND 100M	21200
0.3-500 Mhz Type SMDV BN 41104.   \$1200.		Robde & Schwarz Decade Signal Generator	1200.
Rohde & Schwarz Sweep Signal Generator 50Khz - 12Mhz   Type BN4242/2   Fig. 10   Fig		0.3 -500 Mbz Tuno CMDV DALASIOA	1200
BN4242/2   C75   Rhode & Schwarz Power Signal Generator 0.1 - 30Mhz Type BN41001   £125,      Rhode & Schwarz Frequency Indicator Type BN47051   £50,      Rhode & Schwarz Frequency Indicator Type BN47051   £50,      Rhode & Schwarz Frequency Indicator Type BN47051   £50,      Rhode & Schwarz Group Detay Measuring Equipment Indicator   £50,      Rhode & Schwarz Group Detay Measuring Equipment Indicator   £50,      Rhode & Schwarz Group Detay Measuring Equipment Indicator   £50,      Rharconi AM Signal Generator 10 - 310Mhz Type			
Rohde & Schwarz Power Signal Generator 0.1 - 30Mhz Type BN41001   £125.		Rohde & Schwarz Sweep Signal Generator 50Khz - 12Mhz	Type
Rhode & Schwarz Frequency Indicator Type BN47051   CSO.			
Rhode & Schwarz Frequency Indicator Type BN47051   CSO.		Rohde & Schwarz Power Signal Generator 0.1 - 30Mhz Type BN41001.	£125.
Rhode & Schwarg Group Defay Measurin's Equipment Indicator		Rhode & Schwarz Frequency Indicator Type BN47051	650
Marconi AM         Signal         Generator         10         500Mhz         Type           FF 801B		Bhode & Schwarz Group Delay Measuring Equipment Indicator	€50
TF801B		Marconi AM Signal Generator 10 - 500Mbz Type	200.
FB01A/1		TEROIR	C125
FB01A/1		Marcani AM Signal Congretor 10 210Mby Tune	LIZJ.
Vipe   Foot		TEROTACI	COL
Vipe   Foot		Marcani Standard Signal Conceptor 15 Kby 44014by	
Vipe   Foot		Transfer Standard Signal deliciator (SKI)2 - 440WII2	004
Marconi AM/FM Signal Generator Type FF 995A/5         £230           Marconi VHF Signal Generator Type FF 1064B/5M         £125           Marconi VHF Signal Generator Type FF 1065         £85           Pye Modulation Meter 68 - 510Mhz Type MM1         £60           Airmec Sweep Signal Generator 20Hz - 200Khz         Type 352           Marconil Universal Bridge Type TF 868B         £110           Marconil Universal Bridge Type TF 1313         £220           Tektronix Oscilloscope Type 647         £250           Tektronix Oscilloscope Type 647         £250           EMI Wide Band Amplifier Plug-in Type 7/1         £25           Advance Oscilloscope Type OS25A Twin Beam 3Mhz         £125           Advance Oscilloscope Type OS25A Twin Beam 3Mhz         £125		type iroo/	185.
Marconi VHF Signal Generator Type TF 1064B/5M         £ 125           Marconi Tx & Rx Output Test Set Type TF 1065         £ 85           Pye Modulation Meter 68 - 5:10Mhr Type MM1         £ 60           Airmer Sweep Signal Generator 20Hz         200Khz           Type 352         £ 45           Marconi Universal Bridge Type TF 668B         £ 110           Marconi Universal Bridge Type TF 668B         £ 120           Marconi Universal Bridge Type TF 1313         £ 220           Letkronix Oscilloscope Type 647         £ 250           Tektronix Oscilloscope Type 647 ALess Plugins         £ 196           EMI Wide Band Amplifier Plug-in Type 7/1         £ 25           Advance Oscilloscope Type 0525A Twin Beam 3Mhz         £ 125           Advance Oscilloscope Type 0525A Twin Beam 3Mhz         £ 125			
Marconi Tx & Rx Output Test Set Type TF 1065         £85.           Pye Modulation Meter 68 - 510MR Type MM1         £60.           Airmec Sweep Signal Generator 20Hz - 200Khz         £60.           Type 352         £45.           Marconi Universal Bridge Type TF 868B         £110.           Marconi Universal Bridge Type TF 1313         £220.           Tektronix Oscilloscope Type 647         £250.           Tektronix Oscilloscope Type 647A AL ess Plugins         £196.           EMI Wide Band Amplifier Plug-in Type 7/1         £25.           Advance Oscilloscope Type 0525A Twin Beam 3Mhz         £125.           Advance Visilloscope Type 0525A Twin Beam 3Mhz         £125.			
Pye Modulation Meler 68 - 510Mhz Type MM1         660.           Armec Sweep Signal Generator 20Hz - 200Khz         205           Type 352         £45.           Marconi Universal Bridge Type TF868B         £110.           Marconi Universal Bridge Type TF1313         £220.           Zektronix Oscilloscope Type 647         £250.           Tektronix Oscilloscope Type 647.         £250.           EMI Wide Band Amplifler Plug-in Type 7/1         £25.           Advance Oscilloscope Type 0525A Twin Beam 3Mhz         £125.           Advance Oscilloscope Type 0525A Twin Beam 3Mhz         £125.			
Aírmec Sweep Signal Generator 20Hz - 200Khz         245.           Type 352         £45.           Marconi Universal Bridge Type TF 868B         £110.           Marconi Universal Bridge Type TF 1313         £220.           Tektronix Oscilloscope Type 647         £250.           Tektronix Oscilloscope Type R647 A Less Plug ins         £196.           EMI Wide Band Amplifier Plug-in Type 7/1         £25.           Advance Oscilloscope Type OS15A LP Tube 3Mhz         £85.           Advance Oscilloscope Type OS25A Twin Beam 3Mhz         £125.			
Type 352			£60.
Marconi Universal Bridge Type TF 868B         £110           Marconi Universal Bridge Type TF 1313         £220           Tektronix Oscilloscope Type 647         £250           Tektronix Oscilloscope Type 647 AL Less Plug ins         £196           EMI Wide Band Amplifier Plug -in Type 7/1         £25           Advance Oscilloscope Type OSEA Twin Beam 3Mhz         £85           Advance Oscilloscope Type OSESA Twin Beam 3Mhz         £125		Airmec Sweep Signal Generator 20Hz - 200Khz	
Marconi Universal Bridge Type TF 1313         £220           Tektronix Oscilloscope Type 647         £250           Tektronix Oscilloscope Type 8647 A Less Plug ins         £196           EMI Wide Band Amplifier Plug-in Type 7/1         £25           Advance Oscilloscope Type OS15A LP Tube 3Mhz         £85           Advance Oscilloscope Type OS25A Twin Beam 3Mhz         £125		Type 352	£45.
Tektronix Oscilloscope Type 647         £250           Tektronix Oscilloscope Type R647 ALess Plug ins         £196           EMI Wide Band Amplifier Plug-in Type 7/1         £25           Advance Oscilloscope Type OSEA Twin Beam 3Mhz         £125           Advance Oscilloscope Type OSEA Twin Beam 3Mhz         £125		Marconi Universal Bridge Type TF 868B	£110.
Tektronix Oscilloscope Type 647         £250           Tektronix Oscilloscope Type R647 ALess Plug ins         £196           EMI Wide Band Amplifier Plug-in Type 7/1         £25           Advance Oscilloscope Type OSEA Twin Beam 3Mhz         £125           Advance Oscilloscope Type OSEA Twin Beam 3Mhz         £125			
Tektronix Oscilloscope Type R647 A Less Plug ins         £196           EMI Wide Band Amplitier Plug-in Type 7/1         £25           Advance Oscilloscope Type OS15A LP Tube 3Mhz         £85           Advance Oscilloscope Type OS25A Twin Beam 3Mhz         £125			
EMI Wide Band Amplifier Plug-in Type 7/1         £25.           Advance Oscilloscope Type OS15A L P Tube 3Mhz         £85.           Advance Oscilloscope Type OS25A Twin Beam 3Mhz         £125.		Teldronix Oscilloscone Type R647A1 ecs Plumins	C106
Advance Oscilloscope Type OS15A LP Tube 3Mhz . £85. Advance Oscilloscope Type OS25A Twin Beam 3Mhz . £125.			
Advance Oscilloscope Type OS25A Twin Beam 3Mhz. £125.		Advance Occillaceane Type OC15A   DTube 2Mby	COE.
Tektronix Oscitioscope Type 502 £85.		Advance Oscillacenta Type OS (5A Twin Boom 2Mb)	C105.
TERRITORIX OSCINIOSCOPE TYPE DOZ		Toldronia Occidensana Tuna 502	1.125.
		TERRITORIX OSCINOSCOPE TYPE SUZ	FR2

Pye Base Station Ty	00 517 50	l Miah D	and		£250
Pye Reporter Type I	MEG AM H	inh Rar	nd & Low Band		£90
Pye Europa Type Mi	F5 FM Hia	h Band	id d con ballo		570
Pye Europa Type MI	F5UUHF				. £70
Pye Olympic Type N	1201 AM F	High Ba	nd		. £65
Pye Motofone Type	MF5 AM F	ligh Ba	nd & Low Band		. £45
Pye Westminster Ty	/pe₩30 L	ow Ban	d		£25
Pye Pocketphone Ty					
Burndept UHF Porta	ible Type	BE 471	with manual		£125
WANTEO	Second	Hand	Radiotelephone	Equipment.	
Pye Bantam Battery	Charner				C1/
Rank Telecoms Bat					
Pye pocketphone P					
ITT Starphone Batte					
Tektronix Hard Cop	v Unit Typ	e 4601			£12!
Advance Pulse Gen	erator Typ	e PG 50	002		£B:
Siemens Milliwattn	neter 50ol	hm 500	mW0-12.4Ghz		. £9
Gaumont - Kalee F	lutter Me	ter			. £40
Siemens Transistor					
Avo Valve Characte	ristic Met	<b>er</b> Type	3		. £4(
Airmec Wave Analy					
Sullivan RC Oscillat					
MESL Sweep Oscill	ator Type	M1000	8-12Ghz		£125
Electrohome 9" Vid	eo Monito	rmetal	case		£50
Aztec 20" Video Moi					
ITT 20" & 24" Video					
General Radio Micr	owave Os	cillator	Type 1360B 1 7 - 4.	1 Ghz	.£125
Wayne Kerr Compo	nentBridg	e lype	B521		€45
Marconi Dscillator					
Wandel & Golterma	uu re set t	neter I)	/pe ir PM 43 10Kh;	7-14MftZ	. £60

Servomex AC Voltage Stabiliser Type AC2 240 vac 9amp £45.
Servomex AC Voltage Stabiliser Type AC7 240 vac 40amp £95.
Hewlett Packard Sweep Generator Type 692D 1.8 - 4.2 Ghz £300.
Tektronix Plug in Power Unit Type 133 with Type O Plug in £85.
Tektronix Storage Display Unit Type 611 £120
Tektronix Oscilloscope Type 515A
Tektronix Plug in Type CA £25.
Schomandl Frequency Meter Type FD1 30 - 900 Mhz
Rohde & Schwarz AF Wave Analyzer Type BN48302
Rohde & Schwarz UHF Test Receiver Type BN 1523 280-940 Mhz £75.
Airmec Modulation Meter Type 210 3-300 Mhz £95.
Marconi Carrier Deviation Meter Type TF 791 D 4-1024Mhz£125.
Marconi FM Signal Generator Type TF 1066B/1 10-470Mhz £280.
Marconi AM Signal Generator Type TF 144H/4S 10Khz - 72Mhz £125.
Marconi Out of Limits Indicator Type TF 2404
UCC Micro — Film Reader Cassette Type £35.
Marconi Transmission Line Test Set Type TF 1267
Marconi Variable Attenuator 750hm Type TF 1073A/2S £20.
60 amp Alternator & Generator Noise Filter £1.00 each.
Instrument Fans 4 1/2" × 4 1/2" 240 vac £3 each, 110 vac £1.50 each.
Garrard Car Cassette Player Mechanisms, Stereo Head £2.50.
Tektronix Oscilloscope Probes £10 each.
Pye Pocketphone Rx Ni-Cad Batteries
Mullard Vari-cap TV Tuners Type ELC 2003 Ex. Brand New Sets £3.50.
Pye Cambridge/Vanguard 18 Way Control Leads £4.00.
Sony 1/2" Video Tape 5" Reels
BNC Plugs 75 ohm
IC Test Clips 28 pin & 40 pin . £2.00 each.
Circulators 590 - 720 Mhz 'N' sockets £25.
Transistors Type 2N3055
Transformers 30 volt @ 1 amp. £1.00.
Transformers 36 volt @ 1.5 amp £1.00.
Transformers 600 - 0 - 600 @ 250mA plus 460 - 0 - 460 @ 230mA £10.00.
'Variacs' 2 amp, 5 amp, 8 amp, 15 amp, 20 amp, 25 amp.
Loudspeakers Richard Allan Type CP12, 12" 15 ohm
Capacitors 16 mfd 6.5kv £25 each, 0.33 mfd 10kv £4 00 each.

#### **PYE POCKETFONE PF1 UHF RECEIVER**

440-470 MHz, Single Channel, int. speaker and aerial. Supplied complete with rechargeable battery and service manual, £6 each plus £1 p.p. plus V.A.T.

#### **BREAKING TEK 545A SCOPES**

FOR SPARES
CRT type T543 P2 £12 each. Mains
Transformers T601 £15. High Volume
Transformer T801 with valves £25. Also
Switches, Knobs, Fans, Capacitors and

#### **RADIOSONDE RS21 METEOROLOGICAL BALLOON** TRANSMITTER

with Water Activated Battery, contains all-weather sensors, fully solid state, £5 each plus £1 p.p. plus V.A.T.

P. & P. or Carriage and V.A.T. at 15% on total must be added to all orders.

Callers very welcome, strictly be-tween 9 a.m. and 1 p.m and 2 and 5 p.m. Monday to Friday inc. Barclaycard and Access taken Official orders welcome www



**5 STATION ROAD, LITTLEPORT, CAMBS CB6 1QE** PHONE: ELY (0353) 860185



CIRCLE 45 FOR FURTHER DETAILS.

# Fibre optic communications

#### Part 2 — optical sources, detectors and receivers

This second article looks at the different types of optical sources and detectors available and clarifies the best combinations for different types of system.

Optical sources for fibre transmission systems must be compatible with the fibre characteristics. They should be small, reliable, inexpensive and efficient in the conversion of electrical input power to optical power coupled into the fibre. In addition it must be possible to modulate them at high data rates, preferrably directly. Two main candidates have emerged; light emitting diodes and injection laser diodes. Both devices operate in a forward-biased mode (low voltage, high current) and emit light as a result of hole-electron combination at the p-n junction. Direct modulation is possible for both l.e.ds and i.l.ds by varying the drive current, although there are certain complications for i.l.ds at very high data rates.

The early infra-red gallium arsenide l.e.ds operating at 0.9µm are no longer used since their emission is too near to an OH water absorption peak to result in reliable low-loss transhave mission. They been replaced by aluminium-gallium arsenide types with an output wavelength of 0.85 µm. Because of the broad spectral width of l.e.ds (50-100nm being typical) and non-coherence they are best suited for applications in multimode fibre systems.

Longer wavelength operation at the 1.3µm dispersion minimum for optical fibres is made possible by InGaAsP heterostructure materials, allowing the use of l.e.ds in up-graded communciation links. However, they have only recently become commercially available at the longer wavelength, in contrast to the 0.85µm AlGaAs l.e.ds that have been on the market for several years. The reliability of l.e.ds is extremely good with mean lifetimes in excess of 109 hours being

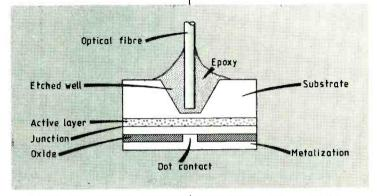
predicted from accelerated ageing tests.

The Burrus-type geometry has been the basic design over several years for the surfaceemitting 1.e.ds specifically intended for coupling to optical fibres, Fig. 1. It is characterized by small contact area and an etched well for butt coupling to a fibre end. It is important that the etched well in the Burrus-fabricated l.e.d. does not reach down to the thin active layer or surface contamination can drastically reduce the servicable life of the device. A small emitting area is obtained by localizing the drive current by etching only a small contact on the underside of the

Depending on the core size and numerical aperture of the fibre used it is practical to launch optical powers of around 50 to 100μW into a fibre, although 25 uW at an l.e.d. drive current of 100mA is more typical. Up to 300 uW can be attained with specially optimized fibres. The Burrus l.e.d. can be supplied with the attached fibre pigtail ready terminated in an SMA-style connector or left bare where direct low-loss fusion splices are intended. A variation on the basic Burrus design is to locate a truncated glass microsphere lens in the etched well for increased optical coupling efficiency.

Mainly because of the lower current densities encountered, l.e.ds are more reliable than injection laser diodes and do not need output stabilization since their output power varies little with temperature. Direct drive current modulation up to about 150MHz is obtainable, higher in specially optimized devices, but at the expense of available optical power<sup>1</sup>. Linear intensity modulation can be used for l.e.ds in an analogue system because their input/output characteristics is substantially linear up to about 80% of their maximum light output, Fig. 3(a).

by Brett Wilson

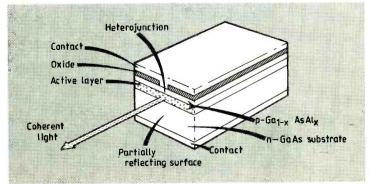


A new edge-emitting type of l.e.d. can ultimately couple more power into a fibre by virtue of a narrower light confinement angle, leading to better coupling efficiencies. In addition, it exhibits a narrower spectral width than the surface-emitting type of l.e.d., resulting in a greater maximum bandwidth-distance product through the restrictions of fibre material wavelength dispersion (discussed in Part 1).

The injection laser diode (i.l.d.) also relies on heterojunctions to confine injected carriers to the diode active layer with the attendent refractive-index steps forming a waveguide to confine light to the same active region. Fig. 2. Partially reflecting surfaces at the light emission faces are formed by the refractiveindex difference between diode material and air. There are several alternative ways of producing confinement in the lateral direction, the earliest of which was the oxide-defined stripe of Fig. 2. When the injected current

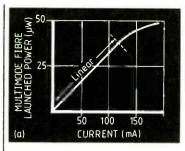
Fig. 1. The most successful general-purpose l.e.d. for optical fibres in produced by permanently bonding a fibre 'pigtail' into the l.e.d. itself.

Fig. 2 An injection laser diode must have some method of containing the light within a narrow portion of the active layer between the end mirrors.



ELECTRONICS & WIRELESS WORLD JUNE 1984

Fig. 3. Injection lasers can launch more power into a fibre than an l.e.d. but their non-linear behavious requires more complex drive circuits.



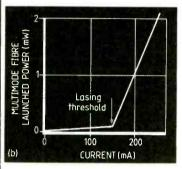
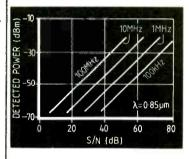


Fig. 4. For a given wavelength and data rate there is a linear relationship between received power and signal to noise ratio.



density is sufficiently high to cause the necessary population inversion, gain rather than loss occurs in the active layer and coherent oscillations are produced in one or more cavity modes.

Early i.l.d. lifetimes were very short, but have been improved to around 10<sup>6</sup> hours by paying close attention to processing and coating the mirror facets, along with the provision of adequate heat-sinking<sup>2</sup>. Again AlGaAs formulations are used to produce continuous infra-red light at around 0.85µm but with a much narrower spectral width, typically 2nm. Unlike l.e.ds, laser diode

Fig. 5. A p-i-n diode photodetector operates by converting photons into electron-hole pairs in a region of low electric field gradient.

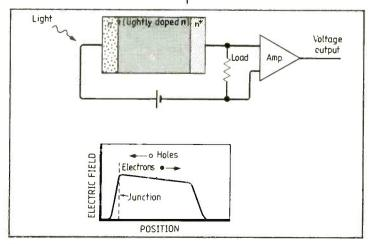


exhibit a threshold effect below which coherent light is not emitted. Injection lasers used with first-generation fibre optic systems usually exhibit a threshold around 150mA and are able to couple perhaps as much as 2mW of light into the fibre for an extra 100mA drive current, Fig. 3. The higher coupling efficiency is simply a result of the much narrower light confinement angle of the i.l.d. interfacing more effectively to the requirements of an optical fibre. For a similar drive power an i.l.d. can launch about 10 to 20dB more light power than an l.e.d. into a fibre.

The main research interest has now shifted to i.l.ds fabricated from InGaAsP that emit at longer wavelengths (1.3µm), where the dispersion minimum of fibres allows a very high potential bandwidth-distance product. Various configurations are currently being tried to obtain the lowest lasing threshold and highest optical powers. The stripe geometry and the newer buried heterostructure devices, both emitting at 1.3 µm, are commercially available and are currently used in the more demanding roles

Multimode rather than monomode operation is most common for i.l.ds with useful output powers in the 2 to 10mW range. In fact, multimode lasers are preferred as sources for multimode fibres to reduce modal noise. Single-mode lasers are obviously required for ultra-high bit-rate systems using narrow monomode fibres. Unfortunately the lasing threshold of InGaAsP lasers is strongly temperature sensitive (much more so than the 0.85 µm AlGaAs types) and, in common with most lasers, they tend to break into multimode operation when modulated rapidly. The effect is reduced by biasing the laser to just below its temperature-sensitive threshold, but at the expense of increased drive circuit complexity. Recently, stable single-mode operation in an InGaAsP laser has been demonstrated using a distributed feedback technique to enable modulation up to around 1GHz.

The decision to use an l.e.d. or an i.l.d. source will be made on grounds of intended repeater spacing, maximum modulation rate and system cost and reliability. Light emitting diodes are used almost exclusively in shorthaul low-to-medium data rate systems, with i.l.ds being chosen

for the long-haul high data-rate links. Single-mode i.l.ds would be used for the most demanding monomode fibre applications. There is however an overlapping range of distances and modulation rates in the middle ground where 1.3µm l.e.ds and i.l.ds compete, and the final choice in this area is often determined by reliability and commercial factors.

#### **Optical detectors**

An optical detector is essentially a photon to electron converter. The converson is a statistical process and even with a noiseless amplifier connected to the detector there is a theoretical lower limit on detection sensitivity for specified error rates.

The consequence of this fundamental statistical sensitivity can be seen at work when considering detection of digital information with specified error rates. Information is transmitted in the form 'marks' and 'spaces' and reaches the detector as pulses of energy E or 0. If no electrons are emitted from the photon detector in the appropriate time slot the assumption is that a space was received. Even if only one electron is emitted it must be assumed that a mark was since our idealized intended detector produces no electrons in the absence of an optical input pulse. However, even in the presence of a pulse of energy E it is still possible for the detector to emit no electrons at all and hence make an error by misdetecting a mark as a space. From the Poisson distribution that governs the behaviour of the detector it can be shown4 that even a perfect photodetector must sense at least 21 photons for there to be a 10-9 probability of misinterpretation. (10-9 is a common value for an acceptable bit-error rate in digital communication systems.) This lower limit on the sensitivity of a binary digital receiver is usually referred to as the quantum limit and is a convenient measure against which real digital detectors can be judged.

There is also a quantum limit for analogue systems, this time relating detector sensitivity to output signal to noise ratio, even assuming noiseless electronics. It turns out that the minimum detected optical pulse power is given by twice the product of the signal to noise ratio, the bandwidth and the photon energy. Fig.

4 illustrates this relationship for different bandwidths at the optical wavelength of 0.85μm. This again is the quantum limit and real detectors, and receivers fall short of this limit.

The p-i-n diode, Fig. 5, is the simplest optical detector suitable for fibre optic systems. It is composed of an n<sup>+</sup> substrate, a lightly doped intrinsic n-region i, and a thin p-zone. Operated with a reverse bias, mobile carriers to leave the p-n junction producing a zone of moderate electric field on both sides of the junction into the i-region. Because it is only lightly doped this field extends deeply. Incident light power is mainly absorbed in the i-region (the p-region is extremely thin), causing electron-hole pairs to be generated. These carriers are separated by the influence of the electric field in the i-region and represent a reverse diode current that can be amplified.

For detectors operating at wavelengths shorter than 1μm the p-i-n diode material is silicon but at longer wavelengths, the popular 1.3 µm window for example, other materials must be used because the quantum efficiency of silicon drops rapidly at around 1µm: it becomes transparent and fails to convert photons to electrons. Germanium is often used beyond 1 µm, with complex materials such as InGaAs becoming increasingly popular. Unfortunately there is presently a penalty to be paid in the size of the residual dark current (<nA for Si, maybe 5nA for InGaAs) currently setting a higher practical limit on the minimum incident optical power which the longer wavelength devices can be used to detect.

The second popular type of photodetector, the avalanche photodetector (a.p.d.) shown in Fig. 6, has the advantage of internally multiplying the primary detected photocurrent by an avalanche process, thus increasing the signal detection sensitivity. However, because the avalanche multiplication is statistical in nature some excess noise is generated.

The fabrication of an a.p.d., Fig. 6, is very similar to the p-i-n diode just discussed except that the high electric field region in the p-type zone produces the desired avalanche process to amplify the primary signal current. The signal multiplication of the a.p.d. depends on the applied reverse bias voltage and the temperature.

In contrast to p-i-n diodes where reverse bias voltages of around 10-20V are typical, an a.p.d. may require up to several hundred volts to produce an avalanche gain of 100. High performance systems normally require that the gain of the a.p.d. is temperature stabilized and will probably include a measure of automatic gain control operating via the reverse bias voltage.

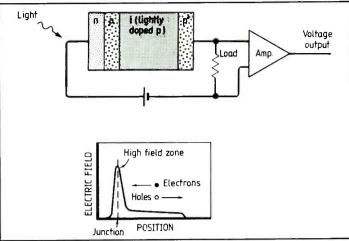
The frequency response of p-i-n and a.p.ds is similar, with transition times across the lightly doped intrinsic region less than 1ns, making them both usuable up to around 1GHz. The main advantage of a.p.ds over p-i-n diodes is simply greater gain-bandwidth product due to the inbuilt gain, permitting lower detected optical powers for the same error rate or signal-to-noise ratio.

Again silicon is the usual material for short wavelengths (<1μm), with Ge, InGaAsP and AlGaAsP becoming popular at the longer wavelengths around 1.3μm. Ultimately germanium will be superseded by the newer materials due to its poorer dark current (≈500nA) and high excess noise.

#### **Practical optical receivers**

Because of the very small output signal available from a photodetector noise in the preamplifier input stage is a serious problem. For a real receiver this results in the required number of detected photons per data bit being much higher than the quantum limit of 21 photons for a  $10^{-9}$  error rate. Typical figures at  $1.3\mu m$  are around 400 photons per bit with an a.p.d. and 1000 photons per bit with a p-i-n diode when both are used with optimized receiver preamplifiers at 100Mbit per second. That this ratio is not as large as might be expected, considering the inbuilt gain of the a.p.d., is mainly due to the higher dark current and the fact that the avalanche process itself contributes a certain amount of excess noise.

The most popular form of optical receiver front end is the simple trans-impedance amplifier configuration, Fig. 7(a), where the output voltage is given by the product of the input (photodetector) current and the feedback impedance. This approach to front-end design has supplanted the earlier high impedance integrating amplifier, (b), that suffered from problems of complex equalization



to retrieve the pulse shape. But careful choice of values of feedback resistance for the transimpedance amplifier is still because of relative noise contributions and restricted phase margins arising from stray capacitance in the feedback loop. In general, an upper limit of around 5MΩ at low data rates (<1Mbit/s) decreasing to perhaps 10kΩ at 500Mbit/s is commonly encountered. Lower values also help to maintain receiver dynamic range. Calculations for optimum receiver sensitivity usually point to the importance of a restricted bandwidth to reduce various noise contributions, often resulting in the upper -3dB point being significantly less than the data rate used5.

The transistor used as the first active device in the preamplifier obviously plays a major part in the performance of the receiver. It is here that rapid developments are occuring and most performance figures are soon improved on.

Gallium arsenide m.o.s. fets and silicon bipolar microwave transistors have probably been the most effective combination with the p-i-n photodiodes, although the silicon short-channel m.o.s. fet is showing promise. At lower data rates (<10Mbit/s) a silicon junction f.e.t. has a superior performance because it does not suffer from the 1/f noise associated with GaAs and Si f.e.ts. Silicon

Fig. 6. High field gradient in an avalanche photodetector causes the photo-electrons to multiply by an avalanche process.

Fig. 7. Transimpdeance amplifier is replacing the high impedance integrating amplifier as the preferred optical receiver preamp configuration.

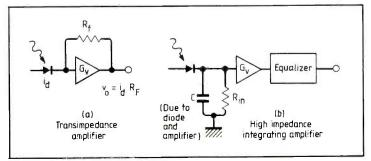
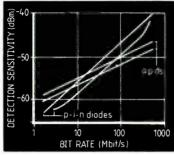


Fig. 8. Choice between a p-i-n and a.p.d. detector for optimum receiver sensitivity depends on data rate.



devices posses the advantage over GaAs ones in that they can be integrated into a preamplifier chip with present silicon technology

Performance zones of 1.3µm play better sensitivities of their lower dark current.

At the longer wavelengths where experience of the technology is still limited no clear optimum choice has emerged that can satisfy all of the requirements for inexpensive fast and sensitive optical receivers.

Recent research<sup>6</sup> has been stitransmission and receiver local oscillators, ruling iour of lasers under direct frequency modulation is compliin their early stages for application of coherent transmission to fibre optic systems.

To be continued

receivers based around p-i-n diodes and a.p.ds, followed by the best choice of the devices discussed above, are shown in Fig. 8. Even taking into account their higher dark current and excess noise a.p.ds will provide around 5dB higher sensitivity than the InGaAs p-i-n diode for data rates beyond about 100Mbit/s. At lower data rates p-i-n diodes dis-

mulated in the area of coherent detection because of the promise of detection sensitivities approaching the quantum limit without using a high performance a.p.d receiver. For these techniques of phase shift keying and frequency shift keying stabilized monochromatic sources with a high spectral purity are needed as transmitters and out the use of l.e.ds. To achieve the best performance the carrier source and the local oscillator laser must operate in a single mode with their frequencies maintained to within a small fraction of the data rate. The behavcated and investigations are still

#### May 16 to 18 Communications 84

Telecommunications, radio and information technology. Exhibition and conference at the Metropole Hotel and NEC. Birmingham. Industrial and Trade Fairs Ltd. Telephone: 021 705 6707.

#### May 21 to 24 **European Telemetry** Conference and Exhibition

Kongresshalle, Boblingen, Network Events Ltd, Tel: 0280 815226

#### May 22 to 25 Communicasia 84 and Infotechasia

3rd Asian international electronic communications show and conference. World Trade Centre. Singapore. Overseas Exhibition Services Ltd. Tel: 01-486 1951.

### Underwater Navigation

IEE (and others) colloquim. At the IEE, Savey Place, London WC2R OBL. Tel: 01 240 1871, Ext. 222

#### May 27 to 30 CETEX 84.

Consumer electronics Trade exhibtion. Earls Court. Montbuild Ltd, Tel: 01-486 1951.

#### May 31 to June 1 Videodisc and Digital Optical **Disc Conference**

Cunard International Hotel. London. Meckler Communications. Tel: 01-240 0856.

#### June 5 to 7 Scotelex 84

Scottish electronics exhibition and conference. Royal Highland Exhibiton Halls, Ingliston, Edinburgh. Institution of Electronics, Tel: 0706 43661.

#### June 5 to 7 Software 84

Professional and business software exhibition. Earls Court. London Reed Exhibitions, Tel: 01-643 8040.

#### June 6 to 7 Interconnection 84

Conference and exhibition Hilton Hotel, Park Lane, London. Benn Electronics Publications, Tel: 0582 417438.

#### June 12 to 14 **IBM** Computer User Show

Conference and exhibition. Wembley Conference Centre. London. Online Conferences Ltd, Tel: 01-868 4466.

#### June 19 to 22 Promecon C&I

Control and instrumentation exhibition and conference. Olympia, London. Asten Associates. Tel: 01-773 0938.

#### June 22 to 24 Training for the Television

Industry Royal Television Society conference at the College of Ripon & York St John, Ripon, Yorks. Royal Television Society, Tel: 01-387 1970.

#### June 26 to 29 Transborder Dataflow

Second international conference to be held in Rome. Intergovernmental Bureau for Informatics, PO Box 10253, 00144 Rome, Italy.

#### July 3 to 5 Networks 84

European computer communications conference and exhibition. Wembley Conference Centre, London, On Tipe Conferences Ltd. Tel: 01-868 4466.

#### **July 10 to 12** Cable 84

International conference and exhibition. Wernbley Conference Centre, London. Or line Conferences Ltd Tel: 01-868 4466.

#### **July 10 to 12 Development of Flexible Automation Systems**

First international conference. IEE, Savoy Place, London WC2. Tel: 01-240 1871 Ext. 272 & 282.

#### July 15 to 17

Trade fair and congress for entertainment technology. AMK Berlin. Postfach 191740, Messdamm 22, D-1000 Berlin 19, Germany.

REFERENCES

1. T. P. Lee and A. G. Dentai, "Power and modulation bandwidth of GaAs-AlGaAs high radiance l.e. ds for optical communica-tion systems", *IEEE Journal of Quantum* Electronics, vol.QE-14, 1978, pp.150-9

2. A. A. Bergh, J. A. Copeland and R. W. Dixon, "Optical sources for fibre transmission systems", *Proceedings IEEE*, vol.68, 1980, pp.1240-7.

3. K. Sakai, K. Utaka, S. Akiba and Y. Matshushima, "1.5µm range InGaAsP/InP distributed feedback lasers", *IEEE Journal of Quantum Electronics*, vol.QE-18, 1982,

4. S. D. Personick, "Receiver design for optical fibre systems", *Proceedings IEEE*, vol.65, 1977, pp.1670-8.

5. K. Ogawa, "Considerations for optical receiver design", *IEEE Journal on selected areas in Communications*, vol.SAC-1, 1983, pp.524-32.

6. Y. Yamamoto and T. Kimura, "Coherent optical transmission systems", *IEEE Journal of Quantum Electronics*, vol.QE-17, 1981, pp. 919-35.

# Developments in cellular radio

Cellular radio-telephone systems are now in service or are being installed in many countries, Britain included: Richard Lambley reports on the current scene with particular reference to Europe

Cellular radio systems have their roots in the late 1960s when proposals for such a service were made in the US by Bell Laboratories and others. Two systems were subsequently licensed by the FCC to undergo field trials: the Advanced Mobile Telephone System (AMPS) in Chicago and the American Radio Telephone Service (ARTS) in Washington DC.

Installed by Motorola using Dynatac equipment, ARTS currently serves an area some 80 miles long extending from the Northern Virginia suburbs of Washington to the city of Baltimore in Maryland. Initially the area was divided into eight cells with between three and 16 channels allocated to each one. The base stations, with an e.r.p. of 100 watts covered a radius of about 11 miles with large overlaps. In the final designs for the Washington area, aerial height was reduced from 150 to 60-70 metres above sea-level to reduce interference. Landlines have been used to link the base stations, but microwave links are to replace them.

to replace them.

Unlike the Chicago system,
ARTS was designed to serve portable units as well as car telephones, and special attention was given to the problem of providing good performance inside buildings. A form of diversity reception was adopted with six-sector base station receivers and 17dB-gain aerials: the two best aerials are combined in the i.f. section to reduce fading and multipath distortion.

Another problem occurred at first during hand-off between adjacent cells, when fluttering signal strengths were liable to cause repeated switching back and forth. To help counteract such disturbances the control computer now waits 15 seconds

before handing back.

Despite a few difficulties with adjacent channel selectivity,

ARTS has worked well. According to Andrew Lamothe, former technical director of Cellular Radio Corporation, customers make more calls than other radio telephone users and talk for longer: 260 to 280 minutes per month as against 60 or 70. This he attributes to the greater clarity and reliability of the cellular service. Subscribers are willing to use it for important business calls, including long-distance and international calls, as well as just for ringing in to their offices.

ARTS was awarded a full operating licence in December 1983. It now has over 1000 subscribers, new ones being added at a rate of 30 a day in spite of heavy call charges and the high cost of the equipment. Mr Lamothe quotes prices in the region of \$2400-\$2700 plus taxes, aerials and installation.

By the end of 1984, cellular radio networks are expected to be in service in 24 US cities, some of which will have more than one system. Specifications of the subscriber's equipment for ARTS and AMPS have been standardized by the FCC so that the same telephones should be usable on any network in the US.

#### Canada

Canada's Department of Communications policy is to encourage growth of the service on a competitive basis with a minimum of regulation. Two contrasting cellular radio systems have been licensed, and the first to enter service is Aurora, an automatic roaming radio system from Novatel Communications Ltd.

Instead of the large central switching centres favoured by other systems for linking cellsites to the public telephone network, Aurora is based on distributed switching nodes with interconnections at local telephone exchanges. This avoids the expense of installing dedicated

trunk cables and greatly reduces starting up cost. Aurora is therefore suited to serving rural areas as well as big cities. Aurora has a central control point (the master mobile centre), but it has no real-time control over the operation of the network: its functions are connected mainly with administration and maintenance.

What is cellular radio?

Cellular radio provides a way of satisfying the large demand for mobile communications by extending the public automatic telephone network to users on the move.

To achieve this goal with conventional mobile radio technology would mean an unacceptably large bandwidth requirement. A base-station serving mobile users in a city of moderate size might have to handle thousands of calls at once during busy times. Further, the number of radio channels available would have to be twice the number of telephone calls in progress, as telephone users expect full duplex communication — push-to-talk operation would not

gress, as telephone users expect full duplex communication — push-to-talk operation would not be acceptable in a public service. By dividing the territory to be covered by the radio system into smaller units or cells, each one served by its own low-power base station, a cellular network can handle the same traffic with far fewer radio channels. The frequencies used in each cell can be re-used in other cells at a distance. In effect, a cellular system has solved the problem of frequency availability by trading it for a high degree of complexity in its network of base stations and switching centres. A large demand for channels in any particular area — a city-centre, for example — can be satisfied by dividing it into sub-cells (cell-splitting) and serving each sub-cell from a base station of even lower power.

However, in practice there is a lower limit to cell size and thus to the traffic capacity of the system. Although a cell could be set up to cover an area as small as, say, an

hotel or even an airport departure lounge, there would be a risk that a well-sited caller within that building might unwittingly access distant base stations as well as the local one.

Source: 'International Develop-

ments in Cellular Radio', a seminar sponsored by the Mobile Radio Users' Association (London, Februrary 1984).

To be attractive to the potential subscriber, a cellular radio telephone must feel just like an ordinary wired telephone. The user, whether in a car or on foot, must be able to dial outgoing calls direct and to receive incoming dialled calls too. Most cellular systems offer the full range of services available on the public network and often more.

As neither party to a call can be expected to know precisely where the mobile user is, the call must be routed through the appropriate base station automatically. Moreover, the mobile user is liable to wander out of one cell and into another as the call progresses. To cope with this, the system must reroute the call through the new base station, switching the call to new radio channels without interrupting it. This procedure, known in the jargon as 'hand-off', is one of the distinguishing features of cellular systems.

The cellular radio systems now in service are expensive to the user both in call charges and in the price of the mobile equipment. The cost of establishing a network is heavy, and it may seem unlikely that cellular radio will replace the ordinary wired telephone, at least in urban areas. But to business users who can justify it, cellular radio offers some attractive prospects: the 'carry anywhere' pocket telephone, for example.

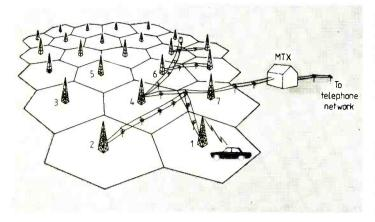


Fig. 1. Typical layout of a cellular radio network. A minimum of seven frequency groups is required, but the same frequencies can be re-used in other cell clusters.

The system began field trials in Alberta in 1981 and entered commercial service in mid-1983. By the end of the year it is expected to cover three quarters of the province using 123 cell sites. The frequencies used are in the 400MHz region.

Canada's other cellular system, now being installed in Montreal and Toronto, will be ready for business in September. This 800MHz system has a centralized architecture, with a 'mobile telephone exchange' acting as a control and switching node to connect mobile subscribers to the public switched telephone network.

Problems have been encountered with wired links in the system: among them echo, noise and signal loss. According to Bell Canada, echo-cancellation equipment is now included to improve transmission performance with the aim of providing a sound quality not worse than on the ordinary telephone network.

The service is designed to emulate the public facilities such as call forwarding and conference calls. Services are available to roaming subscribers as well.

#### **United Kingdom**

The system adopted for use in Britain, TACS, is modelled on the Chicago AMPS. Two companies have been licensed to provide a service: Racal Millicom and Telecom-Securior Cellular Radio. As it stands, AMPS is unsuitable for direct application in Britain because of differing frequency

Some cellular radio systems compared

TACS FCC NMT NTT C-syste					C-system
	(UK)	(USA)		(Japan)	o oyotem
Frequency (MHz)	860-960	825-890	450-470 (860-960)	900	450 (900)
Channel spacing (kHz)	25	30	25	25	
Duplex spacing (MHz)	45	45	10 (45)	55	
Signalling (kbit/s)	8	10	1.2	0 · 3	5 · 28
Signalling channel Scrambling	separate no	spearate no	combined no	separate no	both yes

(Main source: Ericsson)

allocations and channel spacings in the two sides of the Atlantic. In addition, there is a need for a nationwide roaming capacity, a facility not required in the US. The British network also has to allow for inter-systems roaming, so that a Telecom-Securior subscriber can wander into Racal's areas and vice versa.

TACS (it stands for 'total access communications system') is due to begin operations in 1985. It will use the band 890-960MHz (there is a gap in the middle for c.b.) with a channel spacing of 25kHz: this implies tighter filtering and narrower frequency deviation than in the American 30kHz systems. John Carrington, chief executive of Telecom-Securior Cellular Radio Ltd expects an initial demand for between 10 000 and 25 000 mobile sets when the trial service begins later this year, using equipment already ordered. These would be available through independent retailers who would 'front' the system on behalf of TSCR. Cellular radio, he says, would not be suitable for private mobile radio users such as taxi fleets, who already had an effective system, though it would have to compete with p.m.r. on price.

#### **West Germany**

A more technically complex cellular system is the C-900 system of Siemens. A C-system is already operation in Germany on 450MHz and will enter full public service in October. The network of 35 base stations is to be expanded rapidly to 95, covering about 70% of the Federal Republic. The system should have a capacity of over 100 000 subscribers: but the 900MHz version now being planned is expected to be able to handle more than two million. The system has many advanced features designed to secure efficiency of spectrum use, freedom from interference and privacy.

A critical problem in mobile radio is in defining cell boundaries. The limits marked by fieldstrength distribution and signal quality are not always ideal from the point of view of traffic management. To get round this, the C-system can adjust cell boundaries dynamically, spreading the traffic load over adjacent cells. In this mode, adjoining base stations compare the signals from each mobile and so measure its position. Having done this they can force hand-off from one cell to another on the criterion of distance alone, even though signal quality is still perfectly satis-

factory. Another special feature of the -system is mutual power control of both the mobile and the base

station. When the two are close together, power is reduced to minimize interference elsewhere. The system also offers intra-cell hand-off; calls may be switched automatically to alternative frequencies if co-channel interference occurs.

Signalling in the C-system is more complicated than in other cellular systems. Each base station identifies all the mobiles within its area by interrogating them automatically over a data The network channel. then knows whether an individual subscriber is available and where he is to be found. When the mobile subscriber is called, or when he initiates a call, a suitable pair of speech channels is allocated by the computer and the connection made. This procedure avoids ineffective use of radio channels by assigning them only when both parties are ready to speak: according to Siemens it saves about 30% of channel capacity.

To make features such as intra-cell hand-off possible, data communications are maintained even during the call. The speech is time compressed, each 12.5ms segment being squeezed into 10ms to make room for a 5.28kbit/s f.s.k. data burst.

A dynamic four-band scrambling procedure is applied to the speech signals, with 256 possible key combinations. The correct key is selected automatically when the call is set up and different keys are used for subsequent calls.

System architecture is decentralized, and the modular switching equipment can be expanded to match traffic requirements. C-900 is due to be introduced in match Germany in 1987.

#### Scandinavia

If you disregard a small system installed by Cable and Wireless in Qatar in 1978, the cellular network longest established in public service is the Nordic Mobile Telephone System (NMT). Opened in Sweden in 1981 this 450MHz network now covers large parts of Sweden, Norway, Finland and Denmark, and in January this year was serving over 75 000 subscribers. The system is also in operation in Spain, Tunisia and Saudi Arabia, and has lately been selected by the Netherlands, Austria and Ireland.

Each cluster of base stations is linked to a 'mobile telephone exchange' (MTX), a standard AXE-10 digital exchange, which provides interfacing with the public switched telephone network. One channel at each base station is designated a calling channel; and when someone dials the number of mobile subscriber, a calling signal is broad-cast over all the calling channels in the traffic area. When the in the traffic area. When the mobile detects this call, it returns an acknowledgement on the same frequency. Speech channels are then assigned by the MTX.

When the mobile subscriber initiates a call, the equipment hunts for a clear traffic channel on which to call the base station. On receiving the signal the MTX checks the number dialled and the category of the subscriber and sets up the call.

Transmission quality of every call is monitored by means of a 4kHz pilot tone which is added to the speech channel by the base station and looped back by the mobile. If reception deteriorates the mobile transmits a hand-off request to the MTX, which then attempts to find a more suitable routing for the call. Adjacent base make field-strength stations measurements on the traffic channel, and if one of them is able to offer better transmission quality, and has a free channel available, the call is switched over.

Each mobile is registered on one particular MTX, the 'home exchange'. If it moves into the area of another MTX, any calls are automatically re-routed. The system permits subscribers to roam without restriction throughout the four Nordic countries, though at the behest of the PTT authorities 'country' switches are fitted to the mobile sets.

A practical problem with any cellular radio system is the question of call charges. A subscriber dialling a mobile user has no way of knowing in advance whether the recipient of the call is in the next street or in another country. The Scandinavian countries have taken what seems a reasonable line by charging a flat rate corresponding to an ordinary mediumdistance call.

NMT's 180-channel allocation was thought very generous at the time the network was being planned, according to Christina Callmer of Ericsson Radio Systems. However, fully capacity is likely to be reached much sooner than had been expected and plans for a 900 MHz version were now being finalized.

#### France

The move towards cellular radio has taken France in a rather different direction, Matra Radiocommunications is now installing a national radiotelephone network which combines a public telephone service with private business communications.

The RTA system is founded upon cellular principles, but seems to place more restrictions on the user than other systems. Subscribers can access only the repeater stations with which they are registered. There is a threetier service: access to one station only, up to ten stations (which need not be adjacent) or, for certain users, nationwide coverage.

RTA offers business users the option of a private communication system using push-to-talk simplex operation; this is available as well as or instead of the ordinary car telephone service. These closed user groups use the same technical facilities as the public service.

As with some other cellular systems. RTA can give certain users priority when there is a queue of cells waiting to be set up. At busy times repeater stations may invoke an automatic time limit facility which informs users that the call may be cut short: the limit is programmable between 30 seconds and 16 minutes.

Frequencies assigned to the RTA network are 173-223 MHz and 406-430MHz, with 12.5kHz channel spacing. Repeater stations have a transmitter power of 50W and cover a radius of 20-30km. Connections between them are via the existing public switched telephone network; and this, according to Michel Canitrot of Matra, has helped to make RTA significantly cheaper to set up than other cellular systems. The network is modular in form, with no centralized control.

#### The user's view

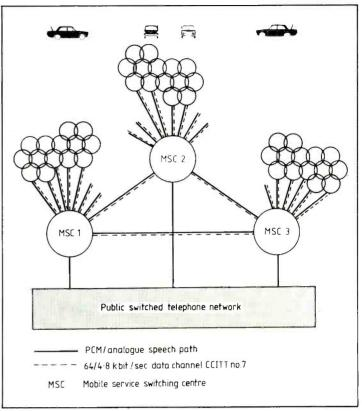
In Britain, the Mobile Radio Users' Association has encouraged the development of the new services and technology, particularly cellular radio for its effective use of frequencies. Nevertheless, according to Walter Stevenson of the MRUA, there is still a requirement for conventional mobile radio and paging systems, at least in the short term. Most vehicles operate within a limited area and are unlikely to need a nationwide roaming facility.
But Mr Stevenson is nervous

that the Government is trying to force cellular radio as the sole solution to the mobile user's problems. Additional frequencies are urgently needed as well.

#### The future

The next two or three years will see the introduction of a patchwork of mutually incompatible cellular systems all over Western Europe; only Italy, Portugal and Switzerland have not yet made a choice. Some countries will have more than one system.

However, one market analyst, Malcolm Ross of Arthur D. Little International, thinks that there is no need for a European standard in the short term since the market

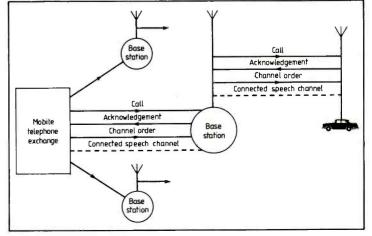


for mobile radio on a national basis is so big that it should be dealt with first. Quoting statistics to the effect that only 25% of telephone calls to offices reach the right person, Mr Ross predicts a big demand for pocket telephones for businessmen. And he suggests that before the end of the decade a mobile telephone may become cheaper than a wired line, costing perhaps as little as \$120 for a consumer model.

Nevertheless, steps are being taken to overcome the present lack of standardization. A working party under the CEPT is discussing the possibility of a pan-European mobile telephone system, and it is probable that this will be a 900MHz cellular system. The total bandwidth for cellular radio in Europe will eventually be 50MHz and of this only 15MHz has so far been released in Britain.

Fig. 2. The German C system has separate data links for setting up speech channels at the start of each cell. As the call proceeds it is controlled and monitored by another data signal multiplexed with the speech.


Fig. 3. Call set-up procedure with the Scandinavian NMT system. Signalling takes place on a calling channel and a speech channel is then allocated by mobile telephone exchange.



## by A. E. Cawkell The information society

## 2 – Politics of telecommunications

The growth of infrastructure services and the influence of politics on British Telecom and its operations.



Political, technical, and economic factors impede the formation of a unified network in the foreseeable

Private industry is unlikely to introduce networks or services unless it considers that the market will return an adequate short or medium term profit. For PTT monopolies this aspect is less important, consequently marketing skills are also of less importance to them.

The PTTs possessed the cables, and with EEC backing, added the facilities to provide the Euronet network. Upon it ride the host computers, mainly privately owned, which provide services for a fee. Consequently the desirable objectives of providing scientific information services, and encouraging the generation of European-compiled databases has been achieved.

However the absence of a market-driven approach can be disadvantageous. The Prestel service would have been long since shut down had it been a commercial

In the United States, a range of new services is gradually appearing in consequence of market forces. The country also possesses a strong electronics industry, a propensity to innovate, and a large number of people with some disposable income. I was able to observe the market-driven entrepreneurial approach at work during a visit in 1981.

Communication networks for home computers were being operated by two companies, The Source and Compuserve. Compuserve's Micronet was gatewayed to Tymnet. Charges were \$5 per hour plus \$2 for Tymnet. The

Source and Compuserve then had about 8000 subscribers, mainly with TRS80s or Apple 2s. Compuserve offered Micronet terminal programs for both machines a videotex program for

The Source and Compuserve are also information providers. Compuserve provided a range of services included with its \$5/ hour fee — for instance an electronic mail service for all listed users - but charged extra for special services like access to 32 000 continuously updated stocks in its Microquote service. A set of detailed information about a stock cost 5 cents.

Perceiving that it might have a customer base, a bank in Knox-ville concluded an agreement with Compuserve and Radio Shack who supplied TRS80 microcomputers, and offered bank-ing services for viewing statements, paying bills etc., by the page (videotex) at \$5 per hour. Users also required the TRS80's videotex program. The service included the provision of a special modem for use with a TRS80 into which a magnetic card carrying an encryption key had to be inserted. At that time about 300 people used this service.

It was not clear whether prices for domestic users had dropped to a level which made success probable. The fact is that a structure has been gradually assembled in which operational costs were shared by many. Consequently an information provider or customer could join at a low incremental cost. There was no public financial burden. The foundation of the undertaking was the existence of a corps of people with a common

self-interest — they were computer buffs. However there is no reason why business and professional users could not use the common resource and some did.

This kind of approach seems to be prospering according to a September 1983 article<sup>24</sup>. The Source, now owned by Reader's Digest, has expanded greatly and Compuserve, a subsidary of H & R Block, has over 20,000 subscribers.

#### The politics of telecommunications

The fusion, usefulness, modification, or convergence of the networks shown in Fig. 1 will obviously be affected by control, administration, and investment. The best way of administering the UK telephone system, currently being modified into a digital telephone/data system, is controversial. The consensus of opinion was, and still is, in countries where information technology is less advanced, that a regulated monopoly is the best way to run a national telephone system.

The classic case for monopolies is set out in references 25 and 26. A 'natural monopoly' is a service or industry in which it assumed that economies of scale make it cheaper for one organization to produce a product or pro-vide a service than for two or more to do so. Regulations can be imposed by the government to set prices which are in line with costs. The result, says the conventional wisdom, is a service provided at relatively low cost, obtained by regulating the prices charged by a single organization

# THE INFORMATION SOCIETY

which is able to operate at the scale needed to achieve maximum economies.

'Cream-skimming' is one of the major factors used in promonopoly arguments. Competitors could provide new profitable business services, eroding the incumbent's (British Telecom in the UK) revenues needed to fulfil its social obligation to provide loss-making rural telephone services

In the 1960s the US telephone network started to be pressed into service for data transmission, since it was the only ubiquitous network available. It became very difficult to determine where telecommunications ended and information processing began. New requirements prompted the following questions: would consumer's needs be best fulfilled by entrusting all services to the traditional carriers? was it rational to extend the monopolistic structure to control the closely associated technology and processing involving modems, terminals, private line and microwave facilities, special data services, com-munication satellites, etc.?<sup>27</sup>

The British Post Office depreciates plant and equipment over 25 years. The organization's finances and price structures are arranged accordingly. But in the computer/data processing industry, obsolescence proceeds on five-year or less cycle, not because equipment has by then come to the end of its useful life, but because it is replaced by something better and cheaper.

The wind of change which first blew in the United States was not generated so much because the regulated monopoly for the telephone network was found wanting, although it had its critics, but because the telephone system, once a definable entity, was becoming the major component in a total information system.

One of British Telecom's (then the Post Office) strategy directors said<sup>28</sup> back in 1977 "The absence of competition removes information about markets which could otherwise be inferred from competitors. Changeable government policies influence the amount of investment, borrowing, and the levels of tariffs. The UK Post Office...lays down procedures for its 237 000 staff, whose working lives are spent usually in a single organization, in 112 000 separate instructions varying from 1 to 100 pages in length. Size, complexity, plant life of 40 years etc., all militate against rapid change".

Egalitarianism requires the generation of wealth to support it. Wealth-generating compaines have to compete internationally, and for them a poor telecomms system is an expensive overhead.

"The competitiveness of UK industry depends in part on the efficiency and related costs of the telecommunications services, especially compared with the USA and Japan. The UK and European computer, telecommunications and electronics industries need to expand at a rate at least commensurate with world demand so as to provide substitute jobs for those being abolished in declining industries" 29.

In a recent press release, BT claimed "Major achievements including...a reduction in the line waiting list from 122 000 to 20 000...a net growth of 5.6% despite the long recession radiopaging...new electronic mail system...lowest failed calls on record - local 1.3%, trunk 2.7%...longest fibre-optic cable in the world...etc..etc....etc...etc...etc...etc...etc...etc...etc...etc...etc...etc...etc

in the world...etc.,etc<sup>30</sup>.

One critic disagrees, using the standard anti-monopoly argument; "I love to see people making profits but monopoly profits are something else. A monopoly profit is the difference between how much they can get away with charging and how much they can get away with wasting. If you can't take your business elsewhere then there is no market, no competion, no price mechanism "31.

Various criticisms have been levelled at BT. Its charges for telephone services have consistently been near the top of intercountry comparison tables 32,33,34. Its differential pricing policy has been questioned; according to reference 35, the cost of a PABX per extension in London was £650, but £198 in Dublin for a similar PABX. It was suggested that this was because BT's specifications for home suppliers are unnecessarily tight.

In the same article some calculations were made showing that a London-New York private satellite link, if it was allowed, would cost £53 000 a year, compared with the BT tariff of £565 000 for a similar link. the BT price for a single-circuit leased link between London and New York was £49 900 a year, while a coast-to-coast link of about the same length in the USA cost £4500 a year. In a recent letter to the Financial Times, a reader complained that increases of 17% and 7% announced by BT in the last two years were misleading. Charges in the writer's company increased from £80 000 in 1980 to £150 000 in 1982. 36

Government policies for the Post Office 'protect inefficiency, remove incentives to self-improvement, penalise consumers and lower the gross national product' according to a well know authority writing in 1975<sup>37</sup>. BT added a high surcharge to certain services provided via Tymnet, an

efficient US network with a London node (access point). Tymnet would not agree to it, so users had to dial the Tymnet node in Paris at a cost almost as great.

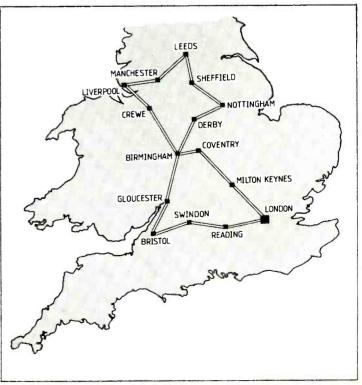
# A better way of doing it?

A Conservative government was returned to power in May 1979. having released a document proposing policies for information technology in the previous month. It presented the British Bill Telecommunications November 1980, proposing to split Postal and Telecommunications services as recommended in the earlier Carter report<sup>38</sup> to allow competition controlled by the Department of Trade and Industry (DTI). Connection to the BT network would be allowed by others who could set up their own networks or services.

BT would retain its monopoly over the Public Switched Telephone Network (PSTN). The government would dispose of its shares in Cable and Wireless.

In the Beesley report of April 1981<sup>39</sup> it was said that the consumer benefits of allowing competition would outweigh any BT loss of revenue. BT should be free to set prices and compete for non-voice services, subject to DTI regulation. It seemed likely that cream skimming and leased line price increases would follow. The bill became the British Telecommunications Act on October 1st 1981. The Labour opposition stated that it would re-possess BT assets without compensation if returned to power.

Fig. 1. Project Mercury's proposed trunk network, which is intended to employ optical fibres, microwave and cellular radio and satellite communications.



#### Mercury

In June 1981, a consortium set up by Barclays Bank, Cable and Wireless and British Petroleum sought permission to set up a communications network to be called Mercury, in the first instance to link up a limited number of UK cities. High capacity optical-fibre cables would be laid alongside British Rail lines, and the system would include microwave and cellular radio communications with satellite extensions to other parts of the country. The government granted a 25 year licence to Mercury in February 1982.

Mercury started preliminary operation in the City of London during April 1983 with a point to point microwave service. Its proposed network is shown in Fig. 2. Later, Mercury announced that it would establish a transatlantic link via a spur from its network to an earth station in the London docks and an Intelsat satellite40.

#### The 1982 Bill

A new Telecommunications Bill was introduced in October 1982. Its main purpose is to sell 51% of British Telecom — in other words to 'privatise' it. The government also proposed to set up an Office of Telecommunications (OFTEL) early in 1984, and to grant an operating license to BT as its first act. The Bill was lost in the general election of June 1983, re-introduced when the Conservatives were returned to power, and received its second reading in July in 1983.

Also in 1983, Professor Littlechild, an advocate of free markets, reported as requested to the DTI<sup>41</sup>. In responding to terms of reference including 'regulation with a light rein' he said that new competitors should be encouraged, and that for five years after BT should be privatisation required to keep its price increases below the rise in the keep its price retail price index.

Opinions have been expressed about the timing of liberalisation, a relatively non-controversial issue, and privatisation, a controversial separate issue, but linked with or merged into liberalisation in the minds of many people. Perhaps it would have been better to let the liberalisation dust settle before risking general muddiness produced by the rain of privatisation. The case against privatisation has been well presented by BT's management trade union — the Association of Telecom executives<sup>42</sup>

BT's 1982/83 results showed the replacement cost of net assets at over £16 000M, income at £6377M and net profit down from £458M to £365M, a return on capital of 5.8%<sup>30</sup>.

The threat of deregulation and then privatisation produced a remarkable effect. BT concluded an agreement with Satellite Business Systems for a transatlantic business service, and joined in with a UK private industry consortium to provide a direct broadcast satellite (DBS). The 18 month waiting time for services in the City of London has been cut to 3 months.

In October 1982 BT took three full pages in the Financial Times to advertise Teletex, satellite, facsimile, business systems, Prestel, and digital overlay services. It will offer complete packages to companies for external and internal private services, the latter using Local Area Networks (LANs) — strong competition for Mercury.

Also in October government announced that BT's operating licence would include obligations to provide rural telephone services, kiosks, and emergency services, which are lossmakers. Competitors would have no such obligations. On the other hand an organisation which has for so long not needed to take much account of its customers will take time to re-orient itself. The intent is there, but the proof of ability to sell into a competitive market is awaited.


To be continued

#### REFERENCES

- Cawkell, A.E. Wireless World 84 (1511/1512), 38-42 69-74, July/August 1978. The paperless revolution.
- Machlup, Fritz. The production and distribution of knowledge in the United States. Princeton University Press, 1962.
- Parker, Edwin B., Porat, Marc. In Proc. OECD Conf., Paris, Feb. 1975. Published by OECD, 42 rue Anfre Pascal, Paris, Cedex 15, France. Pps 87-131.
- Cawkell A. E. Information Technology & People 3(6), 144-147, October 1983. Published by Citech, PO Box 5, Ickenham, Middx, England.
- Abramson, N. Chapter 14 in Computer Communication Networks. Prentice Hall
- Kao, K.C., Hockham, G.A. *IEE Proc.* 113(7), 1151-1158, July 1966. Dielectric fribre surface waveguides for optical frequencies.
- Clarke, Arthur C. Wireless World 51, 305-October 1945. Extra-terrestrial relays.
- Senders, John. Amer. Sociol. 160-164, August 1976. The scientific journal of the
- Turoff, Murray., Hiltz, Roxanne. J. Amer. Soc. Info. Sci., 33(4), 195-202, July 1982. The electronic journal a progress report.
- Schakel, Brian The Computer Journal, 25(2), 161-168, 1982. The blend system: programme for the study of some electronic journals.
- Reddy, Raj D. *Proc. IEEE* 64(4), 501-531, 1976. Speech recognition by machine
- Cawkell, A.E. Program 17(3), 111-129, July 1983. Human, electronic, and reprographic aspects of image and text processing: a tutorial and review.
- Raskin, Jef; Whitney, Tom Computer, 62-73, January 1981. Tutorial series 4: Perspectives on personal computing.

- Noyce, Rober N. Scientific American 237(3), 62-70, September 1977. Microelectronics.
- Bowers, Dan M. Mini-micro systems, 10(2), 36-51, February 1977. Floppy disc drives and systems. Part 1: Historical persection.
- Moralee, Dennis. Electronics & Power, 637-641, September 1978. Floppy discs.
- McLeod, Jonah. Elsevier, banbury Rd., Oxford, England. 1983 Winchester discs in microcomputers.
- Johansen, Robert; Jansell, Kathleen J., Green, David. Telecommunication Policy 5(4), 289-295, December 1981. growth in teleconferencing: looking beyond the rhe-toric of readiness.
- Davis, Garth W.P. Int. Forum. Inf. Doc. 5(1), 29-34, 1980. Euronet Diane: origins, gaols and present status.

  Baker, T.W. Electronics & Power, 447-450, June 1982. The evolution of private communication.
- communication.
- Anon. Data Communications, 99-107, September 1982. Interconnect net navigates airline reservations.
- Guilaume, Jeanne. Can. J. Info. Sci. 5, 21.29, 1980. Computer conferencing and the development of the electronic journal.
- 23. Parker, Edwin B. Telecmmunications Policy 1(1), 3-20, December 1976. Social implications of computer/telecoms sys-
- Dewey, Patrick R. Online, 36-41, September 1983. A professional librarian looks at the consumer online service.
- Littlechild, S.C. Peter Peregrinus, Stevenage, England, for the IEE, 1979. Elements of telecommunications economics.
- Meyer, John R., Wilson, Robers W., et al. Delegeschlager, Gunn & Hann, Cam-bridge, Mass., USA, 1980. The econom-ics of competition in the telecommunications industry.
- Wiley, Richard E. *Telecommunications Policy* 1(2), 99-111, March 1977. The US communications consumer and the monopoly supply: The FCC position.
- Teid, A.A.L. Telecommunications Policy, 1(3), 2070211, June 1977. Uncertainty and inertia.
- Lamond, Frederic E. *Telecommunications Policy* 3(3), 209-216, September 1979. The UK telecommunications mon-
- Anon. British Telecom Press Release, July 20th, 1983. Annual report and accounts.
- McNulty, John. Computer Weekly, March 31st 1983. We can show the world that we
- Lorenz, Christopher. Telecommunications Policy 2(1), 49-59, March 1978. International comparisons of common carrier rates and efficiency.
- Anon. New Scientist 94(1300), p424, April 1982. Approvals scheme for tele-phone is slow to connect.
- 34. BT letter to the Sunday Times, August 1st, 1982.
- Stapley, Barry. Telecommunications Policy 5(2), 149-151, June 1981. Managing communications the value of choice.
   Jacobs, Anthony. Financial times, July 22nd, 1982. (Letter). Sale of British Telecom
- de Sola Pool, Ithiel. In Proc. OECD Conf., Paris, February 1975. Published by OECD, 2 Rue Andre Pascal, Paris Cedex 15, France. Pps 281-308. Social implications of computer and telecommunications systems: background report.
- Anon. HMSO, July 1977. Report of the Post Office review committee (The 'Carter
- Anon. HMSO, London, 1981. Liberalisation of the use of British telecommunications network (The 'Beesley report').
- Cott, P.J. Electronics & Power, 489-491, June 1983. Mercury: high-speed integrated business telecommunications.
- Anon. Department of Industry, London, 1983. Regulation of British Telecommunications; profitability. (The 'Littlechild
- Anon. Society of British Telecom Executives, 102-104 Sheen Road, Richmond, Surrey TW9 1US, England. July 1983. Liberalisation, privatisation & regulation. What future for British Telecom?.



# E.M.S. POWER SYSTEMS



Solve all your Power Problems by contacting E.M.S.

E.M.S. specialise in systems to eliminate your power problems.

Products range from 35VA switched square wave Power Packs to 1KVA fully uninterruptible sine wave systems.

E.M.S. also manufacture chargers which range up to 60 amps.

For further details please contact:

E.M.S. Manufacturing Limited Chairborough Road High Wycombe Bucks Tel: (0494) 448484

Tel. (0454) 440404

CIRCLE 66 FOR FURTHER DETAILS.




CIRCLE 26 FOR FURTHER DETAILS.



CIRCLE 08 FOR FURTHER DETAILS.

# Three new names from IQD-the leaders in DTMF equipment.





IQD offers the most advanced DTMF functions, but many additional signalling equipment on the market.

IOD Codepad: the best in portable tone diallers, available in three models.

IQD Micropad: a microphone with not only the standard

features including an illuminated keyboard version.

**QD Selcall:** a superior DTMF signalling unit with an extensive program facility giving you selective access to 99 sub-stations.


Telephone (0460) 74433 for further information.



North Street Crewkerne Somerset TAIS 7AR England Facsimile (0460) 72578 Telex 46283

CIRCLE 014 FOR FURTHER DETAILS.

# SATELLITE RECEIVING **EQUIPMENT**



1.9M, 2.5M and 5M Harrison Dishes. Sat-Tec R5000 4GHz Receivers. Avcom COM-2B 4GHz Receivers. California Amplifier 4GHz LNAs. Chaparral Horns. Harrison Feed Horns.

Demonstrations by appointment only.

Dealer enquiries welcome

For further details contact: Harrison Electronics, 22 Milton Road, Westcliff-on-Sea, Essex SSO 7JX. Telephone: Southend (0702) 332338.

# COMPLETELY NEW EQUIPMENT

Westminster Mobile Sets type W15AM tuned and including crystals for 121.7 Mc/s, complete with loudspeakers, microphone and mobile aerials.

Price: £95.00 each.

Pye SSB type 130M 2 Channell — Price:

£440.00 each

Pye SSB type 130M 4 Channell — Price:

£515.00 each

For above: PSU 12 VDC — Price: £88.00 each
PSU 230 VAC — Price: £105.00 each
Remote Control — Price £72.00 each

Reflectometers type R.F.L.1A made by Telecommunication Ltd freq. 68 - 174 Mh, 50 ohms impedence. Price: £75.00 each.

Prices shown do not include VAT.

Large quantity of spare parts for:

Pye Linear Amplifier A200

Pye Otimpic type M202 Pye 1000T SSB

Pye Tx Type T1000 FM VHF Pye W15 FM

Pye TX Type R17/R18 VHF FM Pye SSB 130 M & F

COLOMOR (ELECTRONICS LTD.) 170 Goldhawk Rd, London W12 Tel. 01-743 0899 or 01-749 3934.0pen Monday to Friday 9 a.m.-5.30 p.m.

# SC84 Microcomputer

This second section of the SC84 professional microcomputer for engineers and enthusiasts — the input/output interface — provides control for any floppydisc drive, three parallel ports, an RS232 serial port and more.


As well as providing basic serial, parallel, keyboard and disc input/ output, this board also provides some system control and special facilities. At its heart is the Mostek STI, the MK3801N-6. This device is one of several types recently introduced which provide a set of peripheral facilities; for those familiar with Z80 peripherals, it combines a CTC, a PIO, an SIO and an interrupt controller. As befits the complexity of most Z80 peripherals, it has 24 internal registers, 16 of which are directly addressable and eight of which are indirectly addressable, and 16 sources of interrupts.

The STI comprises an eightbit parallel port, a universal synchronous/asynchronous receiver transmitter (usart) for serial i/o, and four counter/timers, two of which are able to provide delays, count events and measure pulse widths, and two of which are only capable of providing delays. In delay mode, each timer switches the state of an individual output pin at precise intervals so the generators may be used to generate accurate frequency signals up to 500kHz — even four-part music. The two limited capability timers provide internal timing and/or determine usart bit rates.

The parallel i/o port has three features. It can be used just as an i/o port and as such each line may be configured as an input or output. Alternatively, some pins have special functions. Two are event and pulse-measurement inputs for the timers and two are

'handshake' lines for the usart. Thirdly, each line of the port may be used as a Z80 interrupt line. This is especially useful as the Z80 interrupt system is excellent but difficult to use with non-Z80 i.cs, a good example of this being control of a floppy disc drive. There is no Z80 disc controller and yet interrupts are really useful in a disc interface because of high data-transfer rates. The STI is the answer to this, providing 16 distinct interrupts each with its own priority. These could be integrated into a larger system, but the STI is so versatile that it is the only Z80 peripheral i.c. in the basic computer. If there is a blemish in the STI design it is that usart receiver and transmitter handshake lines are both outputs, presumably for compatibility with another rather odd Z80 device. This is unfortunate as logic would dictate that handshaking signals pass in the opposite direction to the data they are controlling, but the STI signals indicate that either the receiver or transmitter in the usart is empty. The former signal correctly warns external devices that the receiver is not ready but the latter is the wrong way round, the handshake being required from the external device to the STI and not away from it. As a result, these signals are disabled in this design and their i/o port lines provide handshaking in the conventional manner. It's a pity that this option was not designed into the chip.

Floppy-disc drive interfacing



by J.H. Adams

is handled by a Fujitsu MB8877A which is an improved and yet cheaper version of the common 1793 controller. The Fujitsu device only requires a +5V supply but for readers with a 1793 to hand, +12V is available on the p.c.b. so either part may be used. To the Z80, the controller looks like a specialized microcontroller with its own instruction set, comprising instructions to reset the system (i.e. move the head of the selected drive to the outermost track, track zero, as a means of getting the head over a known track), move the head to a particular track on the disc, and read or write one or more sectors or a complete track. Inside the con-

# Table 1. Signal connections for typical drives.

Signal	Sony <b>D32</b> 3.5in	Std 34 way for 5.25in	Std 50 way for 8in
READY	26	6	22
RDDATA	24	30	46
WPRT	22	28	44
TR00	20	26	42
INDEX	18	8	20
SIDE	16	32	14
HLD	14, 1	16, 2	18
WG	12	24	40
WD	10	22	38
LC	_	<del></del>	_
STEP	8	20	36
DIRC	6	18	34
SEL1	4	12	28
SEL0	2	10	26
GND	7-25	1-33	1-49

The 5.25in pattern is used on BASF, Canon, Shugart and Tandon drives and the 8in pattern is used on DRE 7100 and 7200 types. Many other drives conform to these standards, but connections should be confirmed before the drive is used. Ground connections are joined over the range of odd-numbered pins indicated.

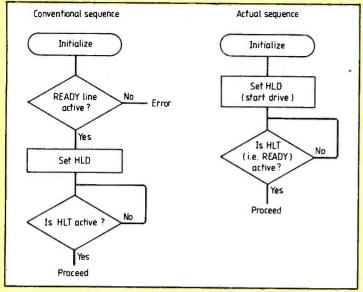


Fig. 3. Floppy-disc controller read/write execution sequence. troller there are several parameter registers which are loaded with the track and sector numbers

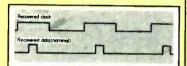


Fig. 1. The only requirements on disc data pulses are that they should not start within 40ns of a clock edge and that they must be entirely within one clock half cycle or must not be longer than 300ns for 8in double density or 600ns for 8in single density. This gives a wide margin of error in data recovery.

Fig. 2. Floppy-disc, serial and parallel input/output are provided by this section (far right). Heart of the circuit is the 3801, containing a parallel port, a usart for serial communications, four counter/timers and an interrupt controller.

ter registers which are loaded with the track and sector numbers required before a command is executed and read from or written to during data transfers between disc and Z80. The controller has two interrupt channels to the Z80 through the STI. One, DRQ, indicates that the controller is ready for data transfer, the other, INTRQ, that the controller has completed a command. response to the second type, the system can read a status register within the controller to determine whether or not command execution ended satisfactorily, or whether an error pre-empted the command, e.g. the sector could not be found, or a write operation was attempted on a protected disc. The circuit handles both single and double density for all sizes of floppy disc. Switch S201 selects double density when closed and S<sub>202</sub> is shown in the 5.25in, 3.25in and 3.5in/300rev/ min drive position (the other is for 3.5in/600rev/min and 8in.

The MB8877A does not provide all of the facilities required for interfacing disc drives to a system. Data separation and regeneration of the data clocking signal is achieved by the SMC9216B (the B version, which is more expensive, only being required for double density) and write precompensation by the 74LS195. It

is possible to get all of these facilities in one i.c. but at considerably greater expense and complexity.

Data is recorded on disc by

converting the stream of data bytes into serial form and recording the occurrence of binary 'ones' by reversing the sense of the flux recorded on the disc. The rate at which these flux reversals are made, and hence the amount of data stored, is limited by the calibre of the disc and recording head in the same way that higher frequencies are limited in audio systems. On playback these transitions are sensed, amplified and returned to digital form. Different systems have drives running at different speeds; discs change shape and data may consist of long strings of binary zeros, leaving long intervals where no transitions come from the disc. Thus additional and more regular information must be written on the disc to keep the playback process in step with the original recording rate. For this reason, extra flux transitions are inserted into the recording; for single-density recording an extra transition is inserted between every data bit period, making sure that there is a lot of synchronizing information available during playback but reducing the amount of data transferred by half. In double density recording, extra transitions are only inserted between bit periods corresponding to two adjacent zeros in the data bit stream, ensuring that an all-zeros sequence still contains some synchronizing data but, by being inserted in a natural gap in the bit stream, retaining the speed of the ideal system and not asking for a recording density, i.e. a frequency response, greater than that needed for single density. One method gives easier decoding at the expense of storage capacity, the other optimises storage at the expense of decoding complexity. Note that the physical requirement on the drive is the same for both methods so descriptions of some drives as being 'suitable for double density' - and the price premium — can be misleading.

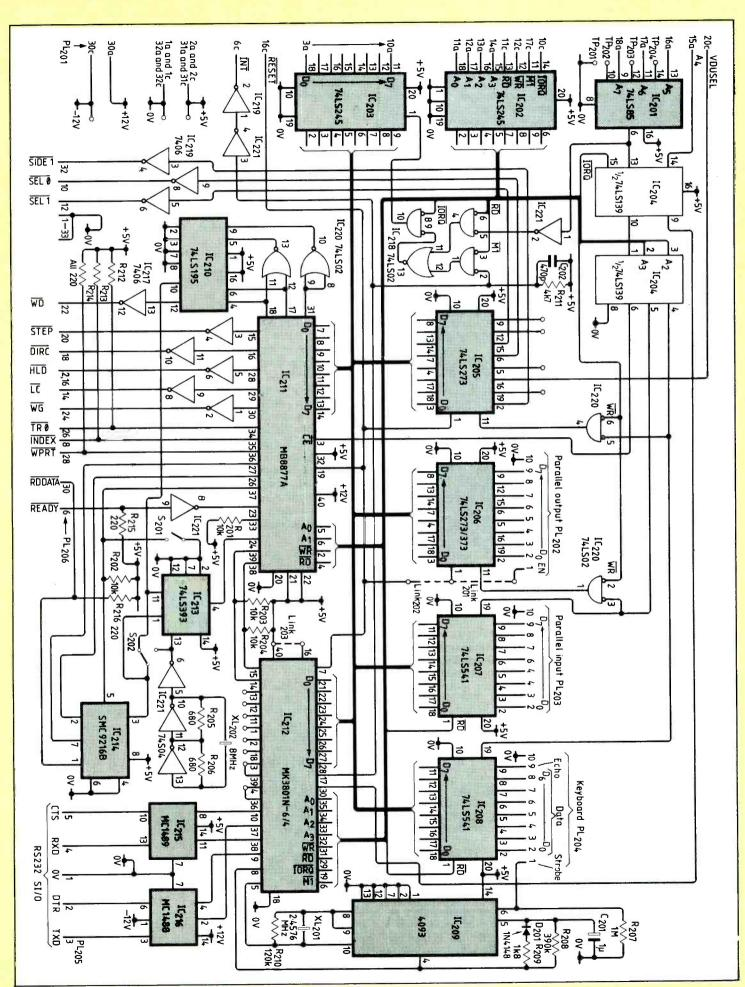
Two data input signals are required by the controller. One is raw data from the disc drive, the other a clock signal derived from the data. The relationship between these two is that each half cycle of the clock signal is a window in which a data pulse must lie. There are two

approaches to recovering the original clock signal — analogue and digital. The analogue technique uses a phase-locked loop with a fast lock-up time. This is an effective technique but requires adjustment of components for correct working and a fair amount of circuitry, not the least because the recovered frequency differs between densities and disc size. The digital technique used here requires just one, albeit rather expensive, eight-pin i.c. which extracts the clock signal from all permutations of density and disc size without adjustment. It works by dividing an 8MHz signal to the nominal clock rate - 125kHz for 5in single density up to 500kHz for 3.5in/8in double density and adding or dropping a divider count to keep incoming data pulses two counts short of the maximum divider count. This roughly phase-locks data pulses to the counter rate, i.e. data pulses definitely fall within a window framed by the state of the most-significant counter bit. The data pulse is not centralized within the window as it would be ideally, but more than adequately meets controller-input specifications.

As hinted earlier, to get more data on a disc requires better and hence more expensive discs and drive heads. In practice the head in particular will not be grossly over-specified. Adjacent flux changes interact. As flux changes become closer together, the effect of this interference becomes more noticeable and transitions appear to be displaced on the disc and hence in time. Fortunately, the sense of the error is predictable, although its magnitude varies from drive type to type, so a correction - write precompensation — can be made before data is written on the disc. The algorithm sensing whether a pulse should be written late, on time or early is implemented in the controller, and the 74LS195 parallel-loading shift register produces a compensation of 250ns, 0 or -250ns, these being values shown to suit most drives. Again, the digital solution is preferred, the write pulse loading a single bit into a shift register being clocked every 250ns. The bit lines come from the controller EARLY and LATE pins and from a gate which derives a NOMINAL signal (logically not early or late). At the output of the register a bit appears for one clock period, 250ns, which is either late, 250ns later or 250ns

Table 2. Fo	ormatted	capacities for	single-sided drives.
Disc size	Tracks	Single density	Double density
3.5″	70	140K	350K
3.5"	80	160K	100K

3.5	70	140K	350K
3.5″	80	160K	400K
5.25"	35	70K	175K
5.25"	40	80K	200K
5.25"	80	160K	400K
8"	77	250K	616K



### I/O board specification

#### Serial i/o

Control

Speed 1 to 38 400 baud, separate receiver and transmitter clocks **Format** synchronous 5-8 bit, auto-search and sync.

asynchronous 5-8 bit, 1, 1.5 or 2 stop bits RTS (ready to send) and CTS (clear to send)

System RS232C, +12V and -12V levels

#### Parallel i/o

input 8-bit port, 1 low-power Schottky t.t.l. load, schmitt buffered. 8-bit port, t.t.l. compatible, 5 t.t.l. loads Output

#### Special i/o

3 mos I/o lines operating event counters, pulse timers and Z80

#### Disc I/o

SEL1

SIDE

Output lines can sink 40mA. Input lines terminated with 220 $\Omega$  to +5V. Bus lines are active low but have the following specification.

# Signal Direction Function

READY Input Implies disc in drive and rotating at correct **RDDATA** Input Raw data consisting of (nominally) 250ns pulses WPRT Indicates disc in drive is write protected Pulses once every disc revolution Input INDEX Input **TR00** Indicates that head is over the outermost track Input WG WD LC Output Enables disc write circuitry Output Data to be written to disc Output Indicates that the write current should be reduced HLD DIRC Output Loads drive head against disc Sets direction of head stepping. Active means Output step in STEP Steps head one track in direction set by DIRC Output SEL0 Output Selects Drive 0

Selects Drive 1

Selects Side 1

A listing of SC84's machine-code operating system - MCOS - can be obtained by sending an s.a.e. to Wireless World SC84, Room L303, Quadrant House, The Quadrant, Sutton, Surrey SM2 5AS. Details of how to obtain other software including the disc operating-system and Basic were given last month together with a source of p.c.bs and newsletter information.

Output

Output

John Adams has recently designed a switch-regulated p.s.u. for SC84 and we hope to publish its design in the near future. He also plans to provide SC84's two eproms ready programmed; for details send an s.a.e. to the author at 5 The Close, Radlett, Herts.

V.D.U. interfacing, memory and control are detailed in the next article following a description of parallel i/o options and keyboard input.

later still, this being an effective method of simulating early, nominal or late write pulses.

Interfacing to the drives is standard in its signals although you will see that the READY line from the drive, generally indicating that there is a disc in the drive and that it is rotating at the required speed, is not taken to the READY input of the controller (which is instead wired permamently active) but to the HLT (head-loaded test) input of the controller i.c. — an input usually driven by a monostable device triggered by the leading edge of the HLD (head load) signal coming from the controller. Part of the algorithm followed by the controller when executing one of its read or write commands is shown in the flow diagrams. One can see that if READY is used conventionally, extra software and hardware must be provided to start up the disc motors (unless they are left continuously running, which will shorten the life of both disc and drive motor) and then wait for the speed to stabilize before attempting to execute a controller

command. In this system the drive motor is turned on by the HLD signal, drive connections labelled Head load and Motor on, or the like, being connected together. READY being inactive does not abort the command; the controller simply starts the drive and waits for READY. What of the time delay between sensible data coming from the disc and the missing pause normally inserted by the monostable device to give the head time to load, and is it a good idea to accelerate the disc with the head already loaded against it? Some drives such as the Tandon TM100 do not have a separate head-loading mechanism and those machines that do usually gate READY with the loading signal within drive so the head will not load until the disc is up to speed. Head loading and settling delay and the time taken to get up to speed amount to less than one revolution, and as the controller has to have counted five revolutions before it gives up attempting a command, this system optimizes the delay between a command being issued and its completion while using the barest minimum of hardware and software. As an example, the disc operating system loads and the directory is scanned and noted in just over 1s when using double density.

Some drives do not give a READY signal, if so, leave the READY input to the computer open or wire it to the 5V supply. Also, some drives have optional links on their circuit boards, one of which offers the choice of head loading being solely controlled by the drive-select line or by a combination of drive select and head load inputs. If so, use the latter option. Advice on using different types of drive will be available through the users' group.

Nominal allocation of drives is that there are two drives designated A and B by the disc operating system, dos, hardware selection being by control lines SEL0 and SEL1 respectively. If doublesided drives are used, the reverse side of drive A will be designated C and that of drive B, D. This is nominal as the selection of each logical drive surface can be altered temporarily. Open-collector drivers are used between the interface and drive. It is important that the total length of the cable does not exceed 3m (less for the 3.5in drives) and preferably as short as possible. Where more than one drive is used, drive-sig-

nal connectors are wired in parallel, from the computer to the nearest drive, then from this drive to the next etc. The only exceptions to this are the SEL signals which are individual to each drive although possibly carried by the same cable. You will find that 5.25in and 8in drives contain a pack of resistors usually in a dualin-line package plugged into an i.c. socket wired to the signal connectors and probably labelled  $220/330\Omega$ . These packs must be removed from all but the physically furthest drive from the computer. It is good practice to provide a separate, well-rated, power supply for the drives. Disc drives tend to take large amounts of current when the drive motor starts and when the head loads. This can momentarily overload the supply with devastating results if the computer shares the same power source. Also the ground lead between the drive and interface, which should be substantial, is happier when it only carries signals.

Table 1 gives connections to widely used disc drives. There are many second-hand drives around at the moment; buying such drives is rather like buying a second-hand car - there are bargains but there is also rubbish. In particular, I would advise personal inspection and that you watch out for incomplete drives (large areas of p.c.b. without any components) unless they are a bargain and information on the missing parts is available, worn down head pads (the pad that pushes the disc onto the head) and, at least in the U.K., for drives with 110V and/or 60Hz motors. Caveat emptor. I would recommend that you obtain a drive with a distinct head-loading mechanism (usually a solenoid) rather than one that puts the head to the disc as soon as the door of the drive is closed. As to the choice between two single-sided drives and one double-sided one, there are many advantages to using two drives, such as the ease with which back-up copies of discs can be made, reduced head replacement costs and that the computer remains useful when one drive is out of action. Many types of drive — Sony, Canon/ BASF, DRE, Shugart and CDC have been used with the computer and the names given in the table are not intended as an indication of merit. Table 2 gives some typical capacities for drives used in single and double density modes.

<sup>\*</sup>or permanently - Ed.

# WHAT RESOLUTION FOR ONLY £230.



Our RGB high resolution colour monitors  $(580 \times 470 \, \text{pixels})$  sell for £229.95 (excluding VAT)—a saving of over £100 compared to other leading monitors of similar specifications.

That's a bargain we guarantee you won't see from

any other micro retailer.

We've managed to acquire the sole distribution rights enabling us to offer these superb monitors at this unbeatable price.

And just because you're saving on price doesn't mean you're sacrificing quality. Here's what Personal Computer News had to say about our monitors.

"There is no doubt that the JVC range of ECM colour monitors is excellent value for money...there is no loss in quality of picture after long periods...remember as more and more resolution is available with new micros, the need for a better display will be that much greater."

For those who only require medium resolution we also have a model  $(370 \times 470 \text{ pixels})$  at £179.95 (excluding VAT) which is equally excellent value for money.

Both units have a 14" screen and are suitable for the BBC Micro, Sinclair QL, Lynx, Oric, Apple, IBM, the

MODEL REFERENCE	1302-2 High Resolution	1302 1 Medium Resolution
RESOLUTION	580 x 470 Pixels	370 x 470 Pixels
C.R.T.	14"	14"
SUPPLY	220/240v. 50/60Hz.	220/240v. 50/60Hz.
E.H.T.	Minimum 19.5kv Maximum 22.5kv	Minimum 19.5kv Maximum 22.5kv
VIDEO BAND WIDTH	IOMHz.	6МНг.
DISPLAY	80 characters by 25 lines	80 characters by 25 lines
SLOT PITCH	0.41mm	0.63mm
INPUT: VIDEO	R.G.B. Analogue/ TTL Input	R.G.B. Analogue/ TTL Input
SYNC	Separate Sync on R.G.B. Positive or Negative	Separate Sync on R.G.B. Positive or Negative
EXTERNAL CONTROLS	On/off switch and brightness control	On/off switch and brightness control

Electron and most other leading micros.

And naturally there's a years full guarantee.


Another one of our commitments is to make certain we deliver your monitor by courier within ten days of receiving your order.

You can order by filling in the coupon below and posting to: Opus Supplies Ltd., 158 Camberwell Road, London SE5 0EE. Or by telephoning 01-701 8668 quoting your credit card number. Or, of course, you can buy at our showroom between 9.00–6.00pm, Monday–Friday 9.00–1.30pm, Saturday.

To: Opus Supplies Ltd., 158 Camberwell Road, London SE5 0EE.
Please send me:
High Resolution Colour Monitor(s) at £229.95 each (ex. VAT).
Medium Resolution Colour Monitor(s) at £179.95 each (ex.VAT).
Connection lead(s) at £6.00 each.
I understand carriage per monitor will cost an extra £7.00. (N.B. A High Resolution Monitor including VAT, lead, and carriage costs £279.39. A Medium Resolution Monitor including VAT, lead and carriage costs £221.89).
I enclose a cheque for ₤Or please debit my credit card
account with the amount of &My Access/Barclaycard
(please tick) no. is
Please state the make of your computer
Name
Address
Telephone:Opus Supplies Ltd.
•
WW14

CIRCLE 34 FOR FURTHER DETAILS.

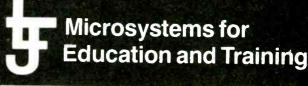
# SARELS




- Protects against ingress of dust and liquids IP55 (BS5490 1977, IEC 529 1976).
- 1.5 and 1.75mm steel bodies and 2mm steel doors.
- Smaller sizes fitted with advanced polyurethane gaskets. Larger sizes (600 x 600 and above) fitted with neoprene gaskets.
- Wide range of chassis systems including plates DIN rail, telequick and gland plates.
- Standard finish is textured beige polyester powder paint.
- Glazed doors wide choice from stock.



CIRCLE 18 FOR FURTHER DETAILS.





With the pace of technological growth accelerating a greater need for highly trained Design and Technician Personnel is being generated.

In recognition of this growing need L.J Electronics offer a range of microsystems designed to aid understanding through hands-on experience. Robustly made to a high standard, all L.J. equipment is supported by fully comprehensive instruction manuals that provide details on hardware, software and experiments

L.J. Microsystems form the basis of a completely structured course that can be divided into the following areas:

- Microelectronic Systems
- Microprocessor Systems
   Robotics

To find out more about L.J. Microsystems

# L.J. Electronics Ltd.

Francis Way, Bowthorpe Industrial Estate, Norwich NR5 9JA. Telephone: (0603) 748001 Telex: 975504.

CIRCLE 010 FOR FURTHER DETAILS.

Pictures that wobble, won't lock or suffer from noise bars?—machines that won't latch, lace or light up?—our pages are full of guidance on VCR servicing problems. TV too—chopper, colour and linearity problems of every sort. Plus news and information on technical developments. Bumper June issue! Features.

\* TV TEST PATTERN GENERATOR A very high quality project. Part 2

- SCOPE COMPONENT TEST UNIT A simple unit that enables an oscilloscope to be used for reliable component testing. The display obtained indicates the condition of the component being checked.
- IMPROVED REPLACEMENT MODULES
- HV2000 SYNC ADAPTOR UNIT SERVICING THE KORTING CHASSIS 9
- Plus all the regular features—VCR Clinic, TV Fault Finding, etc.



# Multi-standard modem

# Circuit details of an f.s.k. modem suitable for any microcomputer with an RS232-compatible serial port

Since the Am7910 i.c. is billed as a single-chip modem, you may wonder at the number of additional components it takes to make it work.

It is certainly possible to connect the device direct to a uart with the addition of little more than the interface to the telephone line. But the circuit of Fig.1 is for a stand-alone modem, and as such it has to be able to drive an RS232 line and receive from it. In addition, switching is needed to select the various modes of operation, and gating of the data and handshake signals may be necessary. Nevertheless, in many applications it will be possible to omit some of the components shown.

Selection of the signalling mode of the Am 7910 (IC<sub>8</sub>) is by way of the five inputs  $MC_0$  to  $MC_4$ . Of the 32 possible configurations only 19 are available to the user, the others being reserved by the manufacturer. The ten-way switch suggested for the mode selector  $\bar{S_1}$  reduces the user's chances of stumbling upon the one of the reserved modes (see table 1). The Am7910 makes extensive use of digital signal processing and there are no external filters to adjust, which simplifies greatly this part of the circuit.

Between  $S_1$  and the control inputs of the Åm7910 is a t.t.l. priority encoder  $IC_1$ . The circuit diagram shows pull-up resistors  $R_{11\cdot 14}$  at its outputs to ensure that the encoder will drive the cmos logic reliably; but if a 74C series device is used instead (74HC147 or 74HCT147) the resistors should be omitted.

The use of a priority encoder may seem a little untidy here, since it would have been possible to use a b.c.d. switch and connect it direct to the 7910. However, it is difficult to specify a b.c.d. switch which every constructor can be certain of obtaining. The cheapest sort is a printed-circuit

mounting rotary type which stands upright on the board; but this would mean having the controls sticking out of the top of the box. The alternative, fitting the controls to a second p.c.b. would involve additional wiring and extra cost. An edge-wise thumbwheel switch would have been neat, but difficult to interpret unless you had a look-up table constantly to hand.

In any case, gating is needed to control the operation of the modem, and the arrangement shown here simplifies it a little. For example, position 9 of S<sub>1</sub>, which is used solely to provide a means of testing the narrow-band back channel in the CCITT V.23 mode, gives automatic selection of the test mode. This loops the output of the Am7910's transmitter back to the input of its receiver and at the same time inhibits the line-seize relay RL<sub>1</sub>, if fitted. Decoding of the select lines would otherwise be needed to achieve this.

For other signalling standards, the test mode is selected by  $S_2$ , which can be a double-pole

double-throw toggle switch with a centre-off position. In the test position,  $S_2$  causes the output of the Am7910 to be looped back and it adjusts the device's transmit and receive filters to the same setting. This allows the user to test the modem off-line.

A further possibility here is remote-testing of the modem. Data received by the Am7910 can be connected straight into its transmit input and so looped back along the telephone line for tests by the computer at the other end; but the value of this to the private user seems relatively small and so the facility has not been implemented.


#### **RS232** interface

Some microcomputers have a full RS232 interface brought out to a 25-way D-connector, and the circuit board designed for this project has space for a corresponding socket. The RS232 interface includes data and handshake lines for both the nain channel and the back channel (secondary transmit data, secondary clear-

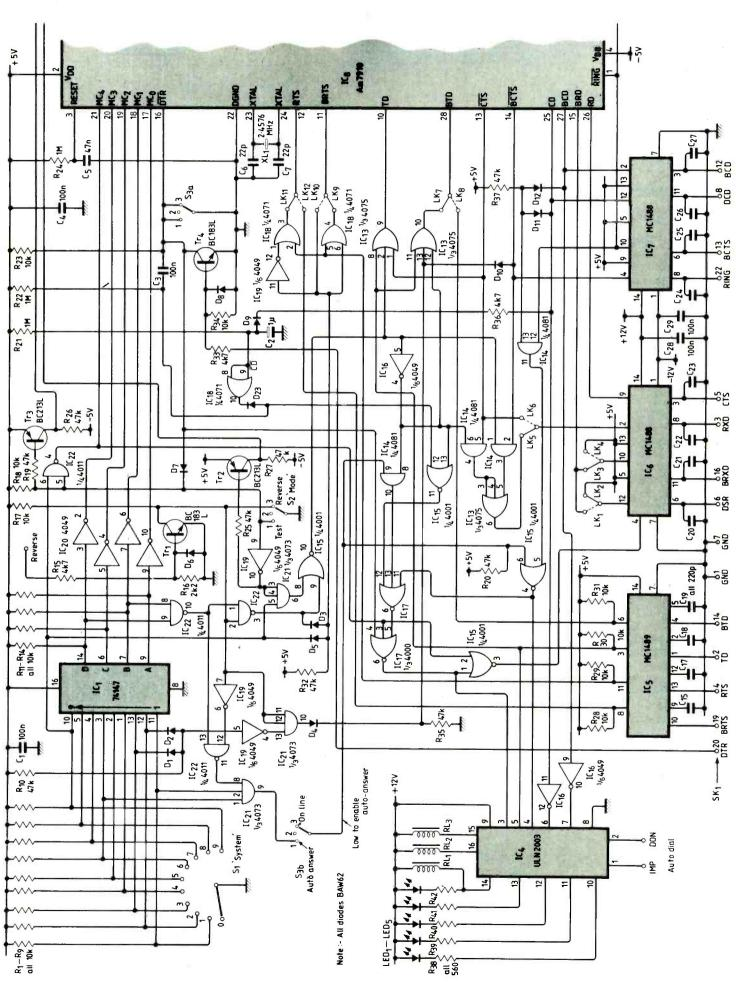
by Richard

Lambley

A ready-made printed circuit board for this project will be available shortly. The board, measuring 200mm x 160mm, will be double-sided, with plated-through holes to allow the use of i.c. sockets and to avoid the need for the through-the-board links seen in this prototype. Details next month.



ELECTRONICS & WIRELESS WORLD JUNE 1984



to-send and so on); and with an arrangement of this sort the RS232 drivers and receivers on the board can be linked direct to the corresponding pins on the Am7910. These links are shown dotted in Fig. 1.

However, the contructor may wish to connect the modem to a computer with a less comprehensive serial interface. The BBC Microcomputer, for example, has an RS423 serial port. This is compatible electrically with the RS232 standard but has its connections brought out to a five-pin domino (reversible DIN) connector. Here the only lines available are a data line in each direction and the associated clear-to-send and request-to-send lines. In the 300 baud modes, these lines must be linked to the main channel connections of the Am7910; but in the CCITT V.23 and Bell 202 modes, it is necessary to switch some of them to the corresponding back-channel pins.

Thus, for accessing Viewdata systems such as Prestel, data to be sent back to the Viewdata computer must be applied to the BTD input, and the clear-to-send signal taken from the BCTS pin. Wide-band data from Prestel appears on the RD pin as does received data in the 300 baud modes.

Normally the RTS output from

the local computer would be wired to the RTS input of the modem, and the CTS output of the modem to the CTS input of the computer. However, this may not always give the right results, and some experiment may required. One possibility might be to connect RTS from the computer to DTR on the modem. With some low-cost commercial Viewdata modems the RTS connection is omitted and the input of the modem is wired so that RTS is asserted whenever the device is powered.

A feature of this design is that it allows the user to operate the asymmetrical V.23 and Bell 202 standards in the reverse direction, sending 1200 baud signals while receiving on the back-channel. This makes it possible to communicate with the many individuals who have standard 1200/ 75 baud Prestel modems. This mode is entered by switching S<sub>2</sub>to the 'reverse' position. The same result can be effected by applying a high level to the free end of R<sub>15</sub>. With suitable software, both computers could send at 1200 baud alternately.

The switching logic is complicated slightly by the fact that the Bell 202 mode does not allow duplex communication in the sense that the V.23 modes do. The back channel carrier, instead

of being modulated with Ascii data by frequency-shift keying, is merely keyed on and off by the BRTS line. When BRTS is low in the Bell 202 mode, a 387Hz tone appears at the Am7910's TC output. The BTD input is therefore without a function to perform in this mode and is fixed at +5V by a section of IC<sub>13</sub>. In the same way, the BCTS and BRD pins carry meaningful signals only in the V.23 mode.

Managing the Bell half-duplex mode is likely to be a complicated business for most home computers. The low signalling rate in the back channel (not more than 5 bit/s) is outside the scope of a simple serial interface and will entail the use of some other i/o port. Fortunately I have not yet come across any U.K. systems which follow this standard.


The RD and BRD outputs, carrying received data in the main and back channels respectively can be gated together at the RS232 driver (part of IC<sub>6</sub>). Internal logic in the Am7910 ensures that in normal use only one is active at a time.

Capacitors can be connected across the outputs of the line-drivers (IC<sub>6,7</sub>) and to the response control pins of the receiver (IC<sub>5</sub>) for adjusting the signal rise and fall times. Ideally these should be restricted to conform with the

Using the modem board (bottom) in the 1200/75 baud mode; two frames from Prestel.







In other modes, it is probably

useful to have the relay enabled

whenever the modem is in a nor-

mal transmission mode and

switched on-line. This would

allow user-to-user communica-

tion where the connection is first

established in voice. Further conversation might be necessary

after the exchange of data, and the operator could thus avoid

accidentally dropping the line on switching back to the telephone

Acquisition of carrier is indi-

receiver.

Table 1: mode selection using switches  $S_1$  and  $S_2$ . An equaliser is available in the 1200 baud modes to compensate for poor high-frequency performance over long lines.

S	, signalling mode	normal	test
0123456789	Bell 103 300 baud Bell 103 300 baud Bell 202 1200 baud Bell 202 1200 baud CCITT V.21 300 baud CCITT V.23 mode 1 CCITT V.23 mode 1 CCITT V.23 mode 2 CCITT V.23 (test)	originate answer half-duplex with equaliser originate answer 1200/75 baud 1200/75 with eq 600/75 baud (reserved)	originate loopback answer loopback main channel loopback loopback with equaliser originate loopback answer loopback main channel loopback main channel loopback back channel loopback

cated by leds, one for the main Mode control (5 lines) Transmitter Digital Sine d-to-a Analogue bandpass synthesizer converter post filter filters From telephone u.a.r.t Receiver Digital Analogue a-to-d Digital bandpass prefilter converter demodulation filters Touget telephone line Carrier detect

driving short lines they can probably be omitted. Unused inputs of the MC1488s should be connected to the +5V line.

For normal transmission in,

RS32 specifications, although for

say, one of the 300 baud modes, S<sub>2</sub>would be in its centre (off) position and  $S_3$  in the on-line position. In this condition, the Am7910 would be enabled by DTR and the line-seize relay  $\dot{RL}_1$  would be closed. For accessing Prestel, however, it is desirable that the relay remain closed only so long as the incoming carrier is being received. This allows the user to disconnect in the conventional way by sending \*90#, which causes the Prestel computer to send its sign-off page and then drop carrier.

When the call is first set up, the relay closes for a brief period as  $S_3$  is switched on-line. The Am7910 should detect the carrier within about 15ms. Its CD output will go low and via  $R_{36}$  and  $D_9$  will maintain the relay for the rest of the call.

channel and one for the back channel. The receiver in the Am7910 is more than adequate: its sensitivity is good enough to cope with signals of —43dBm and below.

The line connection can be broken at any time by switching  $S_3$  to its centre position or  $S_2$  to 'test'. This will disable the Am7910 (its  $\overline{DTR}$  terminal acts as a chip-select) and, via  $IC_{17}$ , cause  $RL_1$  to drop out.

Automatic answering is possible with the Am7910 if a suitable line interface is connected. When pin 3 is taken low by a ringing detector, an auto-answer sequence is activated. The modem sends a period of silence followed by an answer tone for the calling modem to detect and so to complete the setting up of the call. In this design, the RING signal is stretched by a monostable IC12 in the line interface section (to be described later) and used to hold RL<sub>1</sub>, until an incoming carrier signal is available to take over. It does not matter that the RING

input remains low while the call proceeds as it has no further effect.

The auto-answer mode can be enabled only when a suitable signalling standard has been selected by S<sub>1</sub>: that is, in one of the 300 baud answer modes or in a reverse half-duplex mode.

#### **Component notes**

The following notes relate mainly to the ready-made printed circuit board for this project, details of which will appear in the next part.

Switch  $S_1$  is a miniature printed circuit-mounting switch wafer — RS Components type 327-591 is suitable. For the other switches, double-throw centre-off toggle switches can be used.  $S_3$  should be a double-pole type,  $S_2$  single-pole.

Relay RL<sub>1</sub> is miniature p.c.-mounting telecommunications type, such as RS Components' 346-845 or Farnell Electronic Components' 170-529. Other miniature relays may not have contacts suitable for the voltages encountered across telephone lines.

There will be space on the p.c.b. for two additional relays of the same type, RL<sub>2</sub> and RL<sub>3</sub>: these are for an optional autodialling facility. Drivers are provided in the ULN2003 and the connections brought out to the terminals marked IMP and DON.

The D-connector for the R232 line is a 25-way socket. The printed circuit will accept a p.c.mounting version, RS Components' 125-856 or equivalent. If a full RS232 interface is not required one of the MC1488 line drivers may be omitted and a cheaper connector used. Some low-cost Prestel modems use a 6-pin DIN socket. The reversible domino connector fitted to the BBC Micro might appear to have the advantage that it could be turned round if the RS423 connections happened to be back-tofront; but as it is, it has unfortunately not been wired symmetrically.

The transistors are generalpurpose small-signal silicon types: the p.c.b. will take BC183L and BC213L. Diodes are BAW62 or other silicon signal diodes, except where indicated otherwise. The crystal is a standard-value parallel resonance type and should be available at low

Details of the interface to the telephone line will follow next month.

## **Further reading**

Am7910 data sheet: Advanced Micro Devices (U.K.) Ltd, A.M.D. House, Goldsworth Road, Woking, Surrey. Tel: 04862-22121.

The chip heard around the world: application note on the Am7910 published by Advanced Micro Devices.

Frank J. Derfler jr.: Microcomputer data communication systems. A Spectrum book, Prentice-Hall International, 1982.





# 102 PRIORY ROAD, SCRIBERS LANE, HALL GREEN, BIRMINGHAM B28 0TB TEL: 021-474 6000

					VAI	.VES — N	lation	al Varia	ın Mu	llard RC	A ITI		-				
A2426 AH205 AH211A AH221 AH221 AH221 AH221 AH221 AH221 AH2512 AH2512 BH568 BK482 BK484 BK484 BK486 BK4	28 50 70 80 00 85 00 00 18 00 85 00 00 00 00 00 00 00 00 00 00 00 00 00	EF80 EF85 EF86 EF88 EF891 EF92 EF92 EF93 EF93 EF94 EF96 EF96 EF98 EF91 EF98 EF91 EF98 EF98 EF91 EF98 EF98 EF98 EF98 EF98 EF98 EF98 EF98	1.355 1.750 1.755 1.750 1.800 1.800 1.800 1.800 1.800 1.956	NL55538 NL55538 NL55558 NL55550 (NIXIE) NL55558 NL5550 (NIXIE) NL5558 NL5550 (NIXIE) NL5558 NL5550 (NIXIE) NL5588 NL5550 (NIXIE) NL5888 NL5550 (NIXIE) NL5888 NL550 (NIXIE) NL5888 (NIXIE) NL5881 (NIXIE) NL588	21 50 50 90 50 50 50 50 50 50 50 50 50 50 50 50 50	ZAS15A 2C39NA 2C39NA 2C39NA 2C231 2C23 2C23 2C25 2L425 2L425 2L425 3-500Z 4-500A 4-000B 4-000C 4-000B 4-000B 4-000C 4-000B 4-000B 4-000C 4-000B 4-000	21.10 48.00 48.00 2.80 95.55 96.50 114.00 85.55 96.00 3.30 3.50 3.50 49.00 49.	5AZ8 5BASA 5BASA 5BASA 6BES 5BASA 6BES 5BASA 6BES 6BAS 6BES 6BES 6BES 6BES 6BES 6BES 6BES 6BE	3.80 1.675 1.200 1.815 1.805 1.815 1	8.16 8.185 8.185 8.185 8.185 8.185 8.185 8.185 8.185 8.185 8.186 8.187 8.187 8.187 8.187 8.187 8.187 8.187 8.187 8.188 8	2.20 3.00 3.60 4.00 5.50 4.00 5.50 6.00 3.50 5.50 6.00 3.50 6.00 3.50 6.00 3.50 6.00 3.50 6.00 3.50 6.00 3.50 6.00 3.50 6.00 3.50 6.00	40KGSA 42EC4 150C1 90CI 90CI 90CI 90CI 90CS 150B2 150B3 160B3 160B	5.75 4.00 12	5750 5751 5763 5763 5763 5763 5763 5763 5764 5814 5822A 5867A 5868 5867 5867A 5868 5869 5870S 58	1.90 3.30 300.03 300.03 300.03 300.03 112.00 112.00 112.00 112.00 1170.00 120.00 170.00 20	7189A 7199 7203 (EIM) 7203 (EIM) 7233 7234 7247 7262A 7289 7302 7302 7302 7302 7302 7303 7551 7553 7558 77593 77593 77593 77593 77593 77593 77593 77593 77593 77593 77593 77593 77593 77593 77594 7703 7703 7703 7703 7703 7703 7703 770	2.40 4.20 4.900 4.900 7.250 8.900 7.300 8.900 8.
2N3375 2N3353 2N3632 2N3733 2N3632 2N3733 2N3926 2N3927 2N44416 2N4427 2N500 2N5100 2N5100 2N5100 2N5590 2N5590 2N5590 2N5591 2N5643 2N5933 2N	0.22 0.25 0.25 0.25 0.38 0.38 0.38	2SC644 2SC684 2SC703 2SC710 2SC715D 2SC715D 2SC715D 2SC731 2SC731 2SC731 2SC731 2SC731 2SC689 2SC889 2SC890 2SC891 2SC900 2SC900F 2SC1127 2SC1	£1.50 12.50 24.00 18.00	28C12090 28C1213A 28C1213C 28C1239 28C1241 28C1251 28C1260 28C1300 28C1300 28C1300 28C1307 28C1311 28C1314 28C1318 28C1368 28C1368 28C1569 28C	18.00 18.00 18.00 19.40 19	2SC1967 2SC1968 A 2SC1968 B 2SC19690 2SC1972 2SC1971 2SC1972 2SC2063 2SC2007 2SC2009 2SC2100 2SC2103 2SC2105 2SC2116 2SC2118 2SC2213 2SC2233 2SC2233 2SC2233 2SC2231	15.00 12.00 12.00 11.50 14.00 11.50 14.00 11.50 0.75 0.75 0.75 0.75 0.75 0.75 0.75 0	BFR91 BRF96 BFY90 BLW60C BLW60C BLW60C BLW80 BLW	2.00 1.50 1.50 1.50 1.50 1.50 1.50 1.50 1	er type  MRF245 MRF247 MRF260 MRF260 MRF260 MRF260 MRF316 MRF316 MRF317 MRF321 MRF321 MRF321 MRF320 MRF320 MRF320 MRF421 MRF421 MRF421 MRF420 MRF430	30.00 30.10 55.00 11.00 55.00 55.00 55.00 63.00 63.00 63.00 63.00 63.00 63.00 57.00 57.00 57.00 75.00 11.90	MRF648 MRF750 MRF806 MRF901 MRF901 MRF901 MRF911 MRF5176 MRF5176 MRF5176 MRF5173 MRF5173 131348 PT31348 PT313416 PT31616 PT31616 PT31617 PT316	33.00 4.500 4.600 2.75 2.95 2.250 22.500 30.00 1.50 1.250 1.75	PT9847 SD1005 SD1006 SD1012-4 SD1012-4 SD1013-6 SD1018-6 SD1018-6 SD1019-5 SD1074 SD1077 SD1078 SD1078 SD1080-6 SD1080-6 SD1080-7 SD1130-7 SD1131-7 SD1134-1 SD1136-1 SD1143-1 SD1144-1 SD1144-1 SD1146-1	7.60 10.25 12.00 12.50 9.45 10.00 2.50 7.95 7.35	SD1202 SD1212-4 SD1212-4 SD1214 SD1216 SD1219 SD1219 SD1219-5 SD1222-5 SD1222-5 SD1222-5 SD1222-5 SD1222-5 SD1222-5 SD1222-5 SD1224-6 SD1256 SD1256 SD1256 SD1256 SD1260 SD1272 SD1278-1 SD1278-1 SD1278-1 SD1285 SD1303 SD1303 SD1303 SD1303 SD1303 SD1407MF SD1407MF SD1410-3 SD1411-3 SD1412 SD1411-3 SD1412-1 SD1421-3 SD1	111.00 10.95

TERMS: C.O.W. POSTAGE/PACKING: Add £1 to order under £50 value. VAT: All prices are excluding VAT, please add 15% to order and postage. GUARANTEE: All goods are of current production and sold with manufacturer's warranty. ENQUIRIES: Are welcomed for other types/brands of valves. Please send SAE

# **GOULD ANALYSERS SET A HIGHER STANDARD**

# A USER-FRIENDLY LOGIC ANALYSER



An all-purpose 50MHz analyser for the dedicated and 'occasional' logic engineer.

Friendly in price and performance.

Easily set-up using interactive menu display and simple control system. Versatility in operation provides a store format variable between 1024 x 4 bits at 50MHz and 256 x 16 bits at 12.5MHz.

A large 7 inch display, 'compare mode' and crystal controlled clock are among the many special features. Trigger extenders to 36-bit and an RS-232 interface are optional.

Ask for data from the world leaders in logic analysers: Gould Instruments Limited, Roebuck Road, Hainault, Ilford, Essex IG6 3UE. Telephone: 01-500 1000. Telex: 26375.



**Electronics** 

CIRCLE 13 FOR FURTHER DETAILS.

10804



At last a quick and easy way to protect your radio. The Aquaman AQ2 is not expensive when compared with the cost of repairing or replacing a radio damaged by sea water or sand. Nothing could be easier than the Aquaman AQ2,

## Aguaman AQ2 features:

- Protection from water, sand and sea spray etc.
- Easy radio installation
- Easy radio operation
- Unimpaired sound transmission
- Holds ICOM and most other handportables
- Lightweight
- Buoyant
- Safety cord
- Inexpensive, £12.50 + VAT.

# **Thanet Electronics**

143 Reculver Road, Herne Bay, Kent, England. Tel:(02273) 63859/63850. Telex: 965179.

CIRCLE 016 FOR FURTHER DETAILS.

# **TWIN PPM BOX**

#### APRS STAND 133 Also: PPM2. PPM3 and 20 pin

Also: PPM2, PPM3 and 20 pin DIL hybrid PPM5 drivers and Ernest Turner movements.

Stereo Disc Amplifier 3 and 4 10 Outlet Distribution Amplifier 3


Stabilizer and Frequency Shifter circuit boards

Broadcast and Communications Receiver 150kHz-30MHz

Stereo Microphone Amplifier Moving Coil Preamplifier

Peak Deviation Meter and Chart Recorders

SURREY ELECTRONICS LTD
The Ferge, Lucits Green, Crastieigh Surrey 606 786. Tel: 0483 275867





# TO BE CRYSTAL CLEAR

Tel. 029-34-5353 Telex 87116 Aero G MOD approved CAA approved

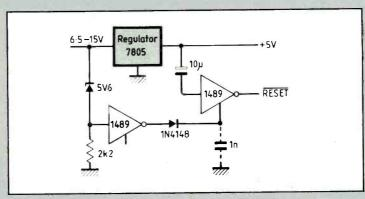
CIRCLE 30 FOR FURTHER DETAILS.

ELECTRONICS & WIRELESS WORLD JUNE 1984

# POWER UP/DOWN RESET

Power failure in microprocessor systems causes spurious operation. This circuit was devised to prevent pulses being sent to an eprom programmer on such occasions by initiating a microprocessor-reset signal when the supply falls below about 6.5V; it also provides power-on reset for about 100ms depending on the power-supply rise time.

Two spare RS232 line receivers are main elements of the circuit. If a stepless transition is required, add the capacitor

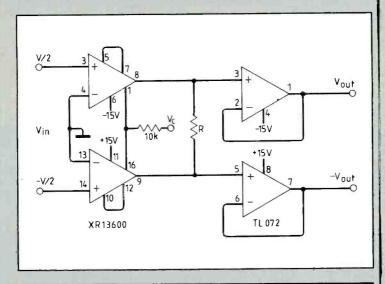


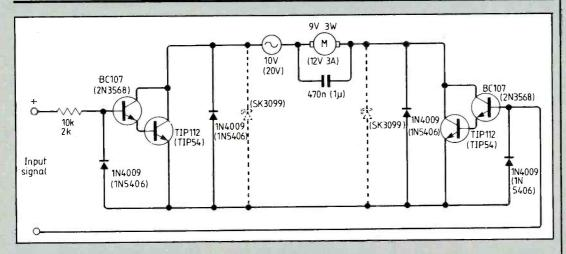
shown in broken lines. Threshold voltage is varied by connecting a resistor between the first receiver's response control input and ground or +5V. Values will

need to be changed if the 1489A receiver is used since this version has different thresholds. E. Wagner London DON'T WASTE GOOD IDEAS We prefer circuit ideas with neat drawings and widely-spaced typescripts, but we would rather have scribbles on "the back of an envelope" than let good ideas be wasted. Submissions are judged on originality or usefulness not excluding imaginative modifications to existing circuits so these points should be brought to the fore, preferably in the first sentence. Minimum payment of £30 is made for published circuits, normally early in the month following publication.

# INSTRUMENTATION AMPLIFIER HAS DIFFERENTIAL OUTPUT

Combining a TL072Ci.c. and an XR13600 transconductance op-amp produces an instrumentation amplifier with differential input and output. Transconductance of the op-amp is  $V_{out1} = g_m R V_{in}$  and  $V_{out2} = -g_m R V_{in}$  given by  $g_m = I_B / V_T$  where  $V_T = 26 \text{mV}$ . So gain of the amplifier may be set by varying bias current IB to pins one and 16 only. For simplicity, only control voltage V<sub>c</sub> is shown. The circuit may be useful in applications where Vout is above or below zero. Kamil Kraus Rokycany Czechoslovakia



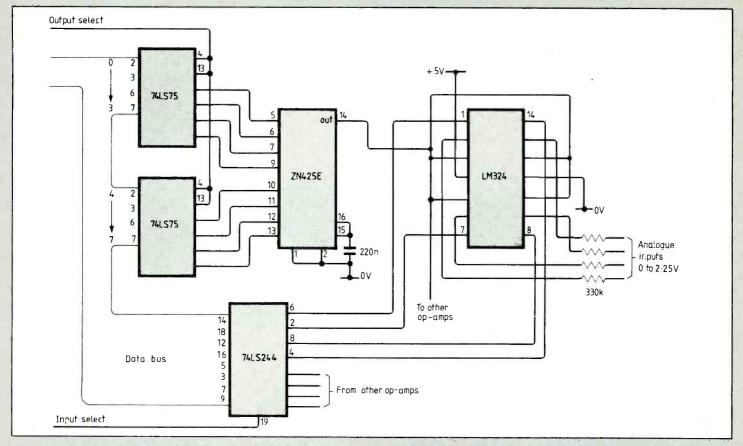


# FORWARD/ REVERSE MOTOR CONTROL

Designed for use in a solar tracking system, this forward or

reverse motor controller has three advantages over conventional circuits — only an a.c. supply is required, one signal determines forward or reverse, and only four transistors are used. Polarity of the input signal determines direction of rotation and it is impossible to switch both Darlington pairs on together. Zener diodes are included for larger motors to prevent overvoltage damage during fast commutation.

J.A. Maldonado de la Fuente Valparaiso
Chile



# MULTI-CHANNEL A-TO-D CONVERSION

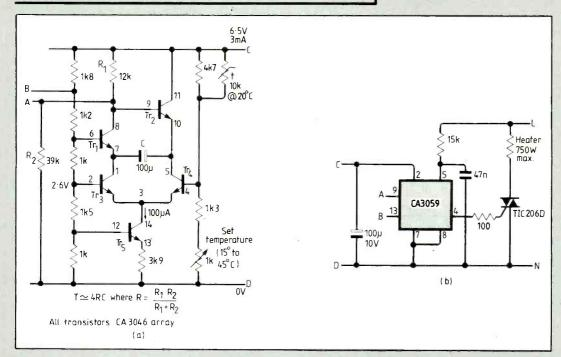
Excluding address decoding, this four channel analogue-to-digital converter for connecting to a computer requires only five inexpensive i.cs. One more 324 input comparator allows eight analogue channels to be

monitored. Further, the circuit needs only one 5V supply and is quite fast when the computer software is designed to determine the input value using successive approximation. Within the limits of the ZN425 output capability, expansion requires only further input comparators and 74LS44 buffers. K.P. Tibbetts Preston Lancashire.

# PROPORTIONAL TEMPERATURE CONTROLLER

In this simple proportional temperature controller designed for photographic processing, none of the transistors saturates so the circuit should be capable of functioning at high frequencies in other applications.

Transistors Tr<sub>1,2</sub> form an emitter-coupled multivibrator whose period is approximately 4RC — 4 seconds for values shown. Mark-space ratio is controlled by the voltage difference between bases of Tr<sub>3.4</sub>; plus and minus 20mV give about 25% and 75% respectively which corresponds to a proportional band of about 1K. With these component values, C is never reverse biased. A differential output of ±500mV is available between points A and B, or a 1V output can be obtained from a 10kΩ resistor in the collector of Tr2. Thermistor characteristics over the range 15 to 45°C are linearized by the 4.7kΩ resistor. J.R. Hunt Doncaster



Yorkshire

# In-circuit emulation

# John Ferguson discusses the principle of emulators and illustrates their use by reference to several commercial units.

The technique of in-circuit emulation (i.c.e.) provides the engineer with a simple, yet effective means of testing hardware and evaluating software in a microcomputer system. Figure 1 illustrates the principle. The micro-processor is removed from the unit under test (target) and connection made to a second computer system (host) through a dual-inline plug and ribbon cable. Normally the host computer uses a similar microprocessor to that removed from the target, to imitate or emulate the original processor. At first glance it might seem pointless to remove the original to have it replaced by another in the host, but the technique allows the host to get between the target system and its microprocessor, enabling it to monitor bus activity or to inject signals into the target system.

The technique was first introduced by Intel on their microprocessor development system (MDS) to help debug hardware and software problems encountered during the development phase of a project. Early development systems were essentially software orientated, providing linkers. editors, assemblers, and, to a limited extent, some facility to execute and debug the final machine code. However, to test hardware and software effectively it was necessary to commit the final code to eprom before transferring it to the unit under development. Any further debugging that was required was now carried out using a logic analyser. If faults were discovered the engineer returned to the development system to update the software before programming a new eprom.

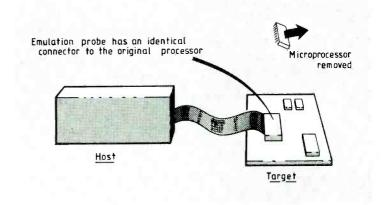
The introduction of i.c.e. shortened this time-consuming procedure, allowing the design engineer to run the system under development directly from the MDS, thus eliminating the need to use eproms as a means of transporting software into the target system. Further, since the emulator has access to the target

system's buses during program execution, it can also be used as a debugging tool. To help with this task most emulators also provide on-board logic analyser functions.

In-circuit emulation is now a standard feature on development systems with some manufacturers, including Hewlett Packard, Genrad and Tektronix, providing a range of emulators covering a variety of 8 bit and 16 bit microprocessors. However, all of these systems are well outside the budget of most individuals or small companies involved in microprocessor system development. To fill this need several manufacturers, notably Microtek, are producing a range of low cost stand-

Hewlett Packard, the John Fluke Co. with their 9010 Troubleshooter and Solartron with their range of Micropods, are now producing by John D. Ferguson\*

\*Microelectronics Educational Development Centre.



Mapping Select emulation/user control

Emulation memory

System

Logic analyser Target

Mapping Select emulation/user

Emulation memory

Emulation memory

Fig.1. Attaching a target system.

Fig.2. Simplified emulator architecture.

Fig. 3. Mapping — constructing memory map for emulation. In this example, 'user rom' overwritten by emulation ram, allowing software to be loaded and tested by host system.

alone emulators that can be driven through an RS232 interface from either a v.d.u. or any popular microcomputer with a serial port.

The value of in-circuit emulation has also been acknowledged by those involved in microcomputer servicing, offering a simple method of injecting test or stimulus programs into a defective board. This can prove an essential facility if the unit under test does not respond to normal keyboard operation or, perhaps, as in the case of some controllers, does not contain a keyboard. Many manufacturers, including

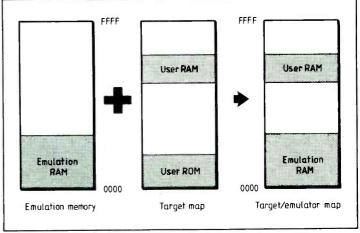




Fig.4. HP64000 development system — an example of universal system supporting a range of microprocessor families.

Fig. 5. Example trace

TRACE SPECIFICATION

ADDRESS, DATA, STATUS ER 8000H F8H 1FH 1 0006H LD A,FFH 2 0008H INC HL

0002H TD 1. 0002H TD 1. 0002H TD NS'0.

0.002

AFTER

+001

+007

+008

test instruments in which emula-

## **Basic principles**

Figure 2 shows a simplified diaused to allow either the host comspecifications on HP64000.


tion is an essential ingredient.

gram of an emulator's internal architecture. Control circuitry is puter or the emulation processor trace after address = 8000H CONTENTS OF TRACE BUFFER

Using address alone to trigger

the analyser

TRACE SPECIFICATION only address = 8000H or address = 8100H CONTENTS OF TRACE BUFFER ADDRESS, DATA, STATUS OFTER 000CH 00H 1EH Monitoring bus activity as +001 +002 8000H CAH 1FH 8100H CAH 1FH the processor accesse 8000H CPH address 8000H or 8100H BIOTH CBH 1FF BOOOH CCH



to gain access to the target system's buses.

Most emulators are equipped with random-access memory (emulation memory) that can be used to add to, or take the place of memory on the target board (user memory). This extra ram can often prove useful during program development, providing workspace for software before it is finally committed to rom.

The procedure of establishing a memory layout for the combination of emulator and target is call mapping. In microprocessor development systems this is normally accomplished from the keyboard during a configuration phase prior to emulation. Simpler systems (e.g. Microtek's MICE) use small in-line switches on the emulator's main printed circuit board.

An example of mapping is shown in Fig 3. In this arrangement the memory space occupied by user rom has been overwritten with emulation memory allowing the engineer to load and test different versions of software. After mapping has been decided, control circuitry ensures that all addresses established by the processor or host system are directed to the selected memory devices ie emulation or user memory.

Normally the target system's own clock would be used to run the emulator's microprocessor in 'real-time', thus ensuring that any critical timing of the target system hardware is maintained. If, however, the emulator is used without prototype hardware it can make use of an internal clock option.

Once configuration is complete the operator can then load the machine code into either emulation or user memory before running or single-stepping the program. As all designers are aware, prototypes seldom work first time and most projects would now enter a testing phase in which the engineer would call on the debugging capabilities of the emulator, which can be divided into four areas:

memory/register display and modification

- single step, single cycling
- software breakpoints
- trace analysis.

The first three features are common to those found in most software debugging packages, e.g. DDT, ZSID. Trace analysis, however, is often enhanced by the inclusion of a logic analyser, allowing the operator to capture bus activity, about some trigger event, in a trace buffer.

## **Emulation on the HP64000** development system

For ease of use and versatility, Hewlett Packard's 64000 development system, shown in Fig. 4, sets a high standard. The system offers a variety of options ranging from a stand-alone portable station, for use in the field, to a hard-disc based multi-user, network capable of supporting a wide spectrum of microprocessor families. Multi-user capability greatly eases the problem of integrating software produced by a team of engineers, allowing different areas of a project to be developed independently and yet allowing them to be easily shared between members of the team. Hardware options available for the 64000 include

- a wide range of 8 and 16 bit emulators
- a user-configurable emulator (a novel idea allowing customers to 'build' an emulator for any processor not supported by HP)
- state and timing analysis
- a range of eprom programmers.

In common with other systems the operator is provided with a wide range of debugging features for use under emulation. Symbolic debugging, where the operator can refer to program locations using labels defined in the source code, greatly eases use, especially when tracing routines generated by compiling high level language programs written in PASCAL or 'C'.

Depending on your needs (and assets) such a system offers many analysis options starting with a software logic analyser (not realtime) and progressing to plug-in cards that perform state and timing analysis on the emulation subsystem. Fault location with a logic analyser demands flexibility when defining the trigger event, or more completely the 'trace specification'. Figure 5 shows a variety of possible trace specifications highlighting the power of the analyser.

The systems have been on the market now for several years and most of the bugs have been removed. However, a few rough edges still remain, and some typical examples again from the HP 64000 include arithmetic problems evaluating relative jumps when disassembling Z80 code and a rather messy approach to

emulating the 8088/8086, where an emulation monitor program has to be linked to and loaded with the user program. Of the other development systems two families can be identified.

manufacture specific: this includes the INTEL MDS and the Motorola EXORmacs development system. Each system will normally deal with all that manufacturer's microprocessors often including devices not yet covered by the 'Universal' systems.

'Universal': examples include the Futuredata and Philips systems as well as the HP64000 detailed above. While covering a wider range of processors from different manufacturers, they are less likely to cope with the latest and fastest from any given supplier.

## **Low-cost solution - Microtek MICE**

Microtek's 'Micro-In-Circuit-Emulator' (MICE) shown in Fig. 6 performs many of the functions found on a development system at a fraction of the cost. A range of personality cards allow MICE to emulate most industry standard microprocessors, including the 8088/8086, 68000, 8085, 6809 and the popular domestic processor, the 6502. Two models are available, differing in the size of the emulation ram and the trace facilities.

MICE I 8Kbytes emulation memory — not real-time trace.

MICE II 32K bytes emulation memory, expandable in blocks of 32Kbytes — real-time trace.

Both models are controlled via an RS232 interface, using either a display terminal or a computer system with a compatible port.

Driving a stand-alone emulator from v.d.u. would only be satisfactory for a small development applications or when used in a servicing role (e.g. to check ram or form signatures of rom using its on-board test routines). The list commands, Fig. 7, includes a line assembler, useful for small routines or when patching a larger piece of software and two-pass disassembler that generates labels for all subroutine and jump instructions - a nice touch not found even in expensive systems, Fig. 8.

Serious applications, however, would utilise a host computer system allowing code generated by assemblers or compilers to be downloaded, in either Intel or Tektronix format, to the target system. When a host system is used it requires a driver program to communicate with the emulator. A range of routines is available for some popular systems:

- Apple
- any CP/M machine
- Digital Equipment minicomputers

— Sharp Personal Computer Guidelines included in the manual should allow anyone with a reasonable skill in interface programming to generate a driver routine for their machine.

Trace facilities are good, allowing the operator to perform a real-time forward or backward trace capturing address, data and processor status information in a massive 2048 word buffer. However, there are limitations on the sophistication of the trigger event which is limited primarily to address and status, Fig. 9.

To summarize, in-circuit emulation has been available on a

range of development systems for several years, where it has proven its usefulness as part of the product development cycle. The appearance of low-cost, standalone emulators should widen the appeal of the technique. A list of suppliers follows.

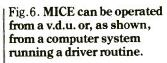
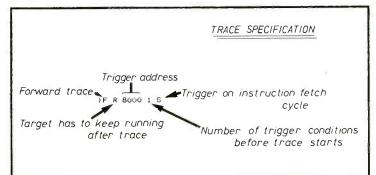
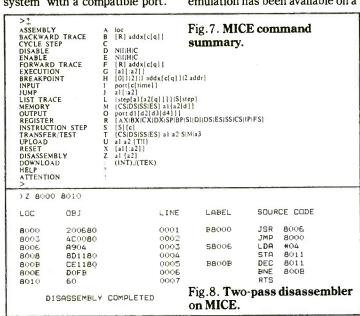


Fig. 9. Trace analysis with Microtek's MICE II.



L						The 'L' command
FRAME	IFADDR	ADDRESS	DATA	STATUS		displays the conten
0000	8000	8000	20	S	11111111	
0001		8001	90	R	11111111	of the trace buffe
0002		01BA	80	R	11111111	in Hex.
0003		01BA	80	W	11111111	III HEX.
0004		01B9	02	W	11111111	
0005		8002	80	R	11111111	
0006	8006	8006	A9	S	1111111	
0007		8007	.04	R	11111111	
0008	8008	8008	8D	S	11111111	
0009		8009	11	R	11111111	
000A		800A	80	Ř	1 5	
000B		8011	04	1.5		
2000	800B	BOOB	-			
000D		-		,	DISPLAY TRACE	IN HEY
OOOE				4	DISPLAT TRACE	TIV TILA

Adding an S' to	)LS FRAME	ADDRESS	DATA	MNEMO	NIC-CODE
the 'L' command	0000	8000	20	JSR	8006
displays the trace	0006	8006	A9	LDA	#04
	0008	8008	8D	STA	8011
buffer in mnemonic	0000	800B	CE	DEC	8011
form	0012	800E	DO.	BNE	BOOB
	0015	800B	CE	DEC	8011
	001B	BOOE	DO	BNE	BOOB
	001E	8008	CE	DEC	8011
	0024	800E	DO	BNE	800B
	0027	800B	CE	DEC	8011
	002D	BOOE	DO	BNE	BOOB
	002F	8010	60	RTS	
	0035	8003	4C	JMP	DC.
DISPLAY TRACE IN	0038	8000	20		
DIST LAT TRACE IN	003E	0000			
MNEMONICS	Beech				



#### AMF Potter & Brumfield AMF House Brislington Bristol BS4 4AZ

Electrovalue Ltd 28 St Judes Road Englefield Green Egham Surrey TW20 0HB

General Instrument Microelectronics Ltd Times House Ruislip Middlesex HA4 8LE

Intersil Datel (UK) Ltd 9th Floor Snamprogetti House Basing View Basingstoke Hants RG21 2YS

Microsystem Services 11 Duke Street High Wycombe Bucks HP 13 6EE

Quarndon Electronics Ltd Slack Lane Derby DE3 3ED

SGS-ATES (UK) Planar House Walton Street Aylesbury Bucks HP21 7QJ

Steatite Microelectronics Ltd Hagley House Hagley Road Edgbaston Birmingham B16 8QW

Thomson-CSF Semiconductor Ringway House Bell Road Daneshill Basingstoke Hants RG24 OQG

Advanced Micro Devices (UK) Ltd AMD House Goldsworth Road Woking Surrey GU21 1TT

Analog Devices Ltd Central Avenue East Molesey Surrey KT8 OSN

Arrow Computer Systems Ltd Rosemount Tower Stafford Road Wallington Surrey SM6 8RW

Bleasdale Computer Systems Ltd Francis House Francis Street London SW1P 1DE

Bowthorpe Microsystems 41 Alston Drive Bradwell Abbey Milton Keynes Bucks MK13 9HA

Brandauer & Co Ltd 401 New John Street Birmingham B19 3PF

# **EMULATOR SUPPLIERS**

Computech Systems 168 Finchley Road London NW3 6HP

Computing Tech (Internat) Ltd Brookers Road Billingshurst W. Sussex RH14 9RZ

CW Micro-Systems 29 St Blaize Street Romsey Hants

Dagnall Electronics (Cranfield) Ltd Wood End Road Cranfield Bedford MK43 0ED

Data Applications (UK) Ltd 16B Dyer Street Cirencester Glos GL7 2PF

Data General Ltd Hounslow House 724 London Road Hounslow Middlesex TW3 1PD

Dicoll Electronics Ltd Bond Close Kingsland Estate Basingstoke Hants RG24 0QB

Digital Equipment Co Ltd Worton Grange Industrial Estate Imperial Way Basingstoke Road Reading RG2 OTG

Eagle Controls (England) Ltd Orchard Road Royston Herts SG8 5HF

Fairchild Camera & Instruments (UK) Ltd 230 High Street Potters Bar Herts EN6 5BU

Ferranti Comp. Syst. Ltd The Courtyard 20 Denmark Street Wokingham Berks RG11 2BB

Fulcrum (Europe) Valley House Purleigh Essex CM3 6QH

Gemini Microcomputers Ltd Oakfield Corner Sycamore Road Amersham Bucks HP6 5EQ

Giltspur Microsystems Ltd 74 Northbrook Street Newbury Berks RG13 1AE

Golden River Co. Ltd Churchill Road Bicester Oxon OX6 7XT Gould SEL Computer Systems Ltd 31 St Nicholas Way Sutton SM1 1EA

Harris Semiconductor Ltd P.O. Box 27 145 Farnham Road Slough SLJ 4XD

Hitachi Electronic Comp (UK) Ltd Hitec House 221 Station Road Harrow Middlesex HA1 2XL

Intel Corp (UK) Ltd Pipers Way Swindon SN3 1RJ

Intelligent Artifacts Ltd Cambridge Road Orwell Royston Herts SG8 5QD

Jasmin Electronics Ltd St Matthews Way Leicester LE1 2AA

Kode Ltd Station Road Calne Wilts SN 11 OJR

Lucas Logic Ltd Welton Road Wedgnock Industrial Estate Warwick CV34 5PZ

Mostek UK Masons House I Valley Drive Kingsbury Road London NW9 9NJ

Motorola Ltd Taylors Road Stotfold Hitchin Herts SG5 4AY

Mullard Ltd Mullard House Torrington Place London WC1E 7HD

National Semiconductor Ltd Harpur Centre 301 Home Lane Bedford MK40 1TR

NEC Electronics (UK) Ltd 116 Stevenston Street New Stevenston Motherwell Lanarks ML1 4LT

Plessey Microsystems Ltd Water Lane Towcester Northants NN12 7JN

Plessey Peripheral Systems Ltd 3 Harrowden Road Brackmills Northants NN4 0EB

RCA Solid State Ltd Lincoln Way Windmill Road Sunbury-on-Thames Middlesex TW16 7HW RCS Microsystems Ltd Gresham House Twickenham Road Feltham Midlesex TW13 6HA

Rockwell International Inc. Heathrow House Bath Road Hounslow Middlesex TW5 9QW

Sintrom Electronics Ltd 14 Arkwright Road Reading RG2 0LS

Spectra-Tek (UK) Ltd Swinton Grange Malton N. Yorks YO 17 0QR

Synertek Inc. Honeywell House Charles Square Bracknell Berks RG12 1EB

Techex Ltd 5B Roundways Elliot Road W. Howe Bournemouth BH1 8JJ

Texas Instruments, Semiconductors Div. Manton Lane Bedford MK41 7PA

Vako Electronics Ltd Pass Street Wemeth Oldham OL9 6HZ

Zilog (UK) Ltd Zilog House Moorbridge Road Maidenhead Berks SL6 8PL

MICE details ARS Computers Doman Road Camberley

Surrey

Hewlett Packard South Queensferry West Lothian EH30 9TG

Solartron Electronics Group Farnborough Hampshire GU14 7PW

Philips Electronics Instruments York Street Cambridge CB1 2PX

INTEL Co (Ltd) Piper's Way Swindon Wiltshire SN3 1RJ

GenRad Ltd Norreys Drive Maidenhead Berks SL6 4BP

Motorola Ltd York House Empire Way Wembley Middlesex

# Improving colour television decoding

This article details the performance and setting up of the filters used in the add-on enhancement board of Figs 34 & 36 (March). It leads onto passive filter circuits that can be placed between tuner i.f. and PAL decoder circuits as an alternative to the add-on board, includes analysis of filter networks used in current receivers, and surveys suitable delay lines.

The three filters used in the extra board circuits shown in Fig. 34 and 36 have the following characteristics to suit the signal filtering

requirements.

Chroma band-pass filter. The chroma is filtered by  $L_1$ ,  $L_2$  and  $L_3$  with capacitors  $C_5$ ,  $C_6$  and  $C_7$  (Fig. 34, March), and the insertion loss conformed approximately to a gaussian band-pass response centred on f<sub>sc</sub>. If the bandwidth of this filter is narrow, it will result in: reduced chroma risetimes (up to 1µs), reduced cross-colour because high-band luminance reaching U and V chroma demodulations is reduced, and a lower noise spectrum in the displayed chroma. However, with a very high 48 element aerial and steadying guy-wires through the roofs of neighbouring houses, a good signal-to-noise ratio was obtained. Hence, the decision was made that good chroma resolution (decreased risetimes) was required and that the resulting cross-colour increase would be tolerated.

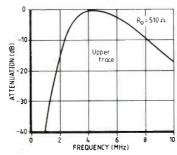
In colour print 2 (top righthand page 65, February issue) the increased chroma bandwidth results in the increased width of the band of cross-colour across the screen centre with this test signal, in practice, it widens mainly downwards. The faster chroma edges give a subjectively sharper picture and the greater noise spectrum, resulting from the wider bandwidth, was only apparent when viewing Outside Broadcasts (where greater noise with the video signal often occurs), but there are occasions when cross-colour\_is apparent. The lower trace of Fig. 52 shows reasonable symmetry between the 0-6dB down points: note that a good i.f. will only roll off above 5.5MHz and the sound trap will bring the level well down by 6MHz. It is also important to have, ideally, a flat group delay response, or one that is symmetThe luminance cancelling effect is slightly improved with a flat group delay, but the extra delay introduced by a phase equalizer (and the timing adjustment delay at  $DL_1$ ) did not seem justified after viewing tests.

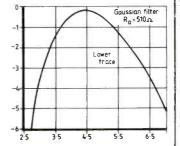
The filter is set up first adjusting for maximum f<sub>sc</sub> at the filter output and then makes a small adjustment of all three cores for minimum 7.8kHz at the chroma transitions (with colour bar test signal). The oscilloscope is best locked to MS (mixed syncs) or the syncs with the incoming video.


Post-modifier low-pass filter. The modified output chrominance (V-axis switched) signals cancel chroma from the composite video present at the Tr<sub>4</sub> summing point to provide clean luminance (Fig. 34, March). A low-pass filter is required to remove other frequency products around  $2f_{sc}$  and  $3f_{sc}$ , (as shown in the spectral energy diagram of Fig. 19, January) to obtain a clean 0-5.5MHz baseband Components  $C_{20}$ ,  $C_{23}$ ,  $C_{24}$  and  $C_{26}$  with  $L_{11}$  and  $L_{12}$  form this filter and the group-delay phase equalizer is formed by  $C_{15}$ ,  $C_{18}$ ,  $C_{19}$  with  $L_8$ ,  $L_9$  and  $L_{10}$ . Figure 54 shows the insertion loss of the filter which is flat to 5.5MHz and is more than 35dB down at  $2f_{sc}$  (8.866MHz);  $L_{11}$  and  $C_{23}$  are in parallel resonance at  $2f_{sc}$  to provide this part of the characteristic, L<sub>12</sub> and the associated capicitors ensure the response remains greater than 35dB in the stop band. Figure 55 is the group delay characteristic of the filter plus equalizer; the insertion delay of 275ns is used to obtain the correct chrominanceto-luminance timing as required by the decoder chip inputs, i.e. to ensure chroma/luminance align-

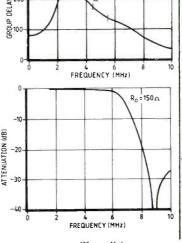
The response is theoretically flat but because all the capacitor values have been rounded to preferred values and the adaptive for notch added, the group delay is not as flat as it could be. However testing with a pulse and step signal, see Fig. 56, shows that the overall performance is good.

between the 0-6dB down points; note that a good i.f. will only roll off above 5.5MHz and the sound trap will bring the level well down by 6MHz. It is also important to have, ideally, a flat group delay response, or one that is symmetrical about  $f_{\rm sc}$  as indicated in Fig. 53.









by D. C. A. Read B.Sc. (Eng), M.I.E.E.

These six installments of 'Improving colour tv decoding' have been the result of the gathering of information and investigation followed by the collection of much valued advice on how to knock the ideas into shape. I particularly wish to thank Dr Mino Gobbetti, for keeping a fatherly theoretical eye on the planning; John Nash of ITCA, for patiently checking and adjusting the worst of the grammatical gaffs, and Cliff White of the BBC for invaluable help on practical aspects of design and construction.

Fig. 52. Amplitude response of chroma band-pass filter used in the circuit of Fig. 34 (March issue). Lower trace shows the 0-6dB area.

Fig. 52 (b). Shows the clean chroma, note the transitions, that can be achieved at the output of this band pass filter.

Fig. 53. Group delay response of the chroma band-pass filter.

Fig. 54. Insertion loss performance of the post modifier/modulator low-pass filter  $L_8$  to  $L_{12}$  (Fig. 34 March issue).

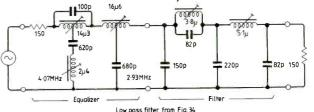
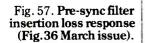


Fig. 55. Group delay response of Fig. 34 low-pass filter.

Fig. 56. 2T pulse and step edge. Performance for the low-pass filter shown in Fig. 34.



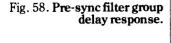


Fig. 59. Ferguson TX10 circuit: component used between the i.f. demodulator i.c. TDA2541 or 3541 and colour decoder i.c. TDA3561A.

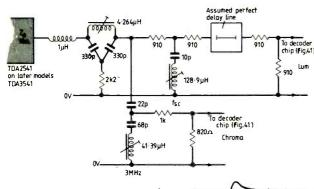
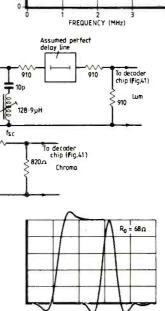
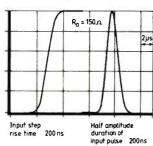


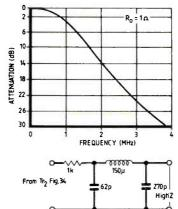
Fig. 60 Insertion loss performance of the 6MHz sound trap and the colour subcarrier notch in luminance path between i.f. and decoder.

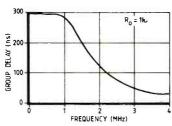


Input step rise time 200ns

R<sub>0</sub>=150 Ω FILTER+EQUALISER GROUP DELAY (ns) FREQUENCY (MHz) R<sub>0</sub> = 150.n.







equalizer separately before reconnecting. But if all the coils are tested for nominal inductance as stated on the circuit, and good quality 2%, 125V polystyrene capacitors have been used, the circuit should be easy to set up with all elements connected. As most test equipment has  $75\Omega$ input and output impedance, resistor networks to match the  $150\Omega$  filter can be used, as shown in the item 'Impedance matching' page 36, May issue.

# IF output home ty receivers

The network used by the Thorn (Ferguson TX10) 26in. receiver in Fig. 59 has the amplitude performance luminance-signal shown in Fig. 60. At first sight, the network insertion loss curve indicates a good response, but the group delay curve, Fig. 61, shows a rise of delay to 320ns as the amplitude falls to 3dB.

As a result of the colour (f<sub>sc</sub>) notch and (6MHz) sound trap not being group-delay equalized (giving a rising delay with increasing frequency), the luminance signal has asymmetrical rings, as the pulse and step test waveform in Fig. 62 shows. Since the pulse has a half-amplitude duration of 200ns its spectral bandwidth is within 5MHz. Hence, a notch at 4.43MHz will cause ringing. If the circuit is equalized, the rings will be halved in amplitude and distributed symmetrically about the pulse or step. The asymmetrical rings on a television screen appear as shown in Fig. 63, and will marr all the picture detail in a similar way to multipath ghosting with short delays involved.

Analyzing the chroma path, Fig. 64 shows the insertion loss The characteristic. response over the chroma bandwidth (f<sub>sc</sub>±1MHz) is shaped to provide a high-pass response such that, with the i.f. s.a.w. filter, filter, a bandpass is formed for the low-pass response chroma modulation. Many s.a.w. filters are 3-6dB down as f<sub>sc</sub>, and the rate of fall is similar to the rising response shown in Fig. 64. The end result is a somewhat narrow bandwidth, which is good for giving low cross-colour (little luminance energy reaching the chroma de-modulator), but is at the expense of very poor chroma risetimes resulting in limited chroma detail (the  $f_{sc}\pm 1MHz$ points are approximately 12dB down). The group delay curve (Fig. 65) shows delay asymmetry about f<sub>sc</sub>. In the range f<sub>sc</sub>±1MHz, the insertion delay with increasing frequency has a high rate of change and reverses in slope with a peak-to-peak delay of 300ns. As this is a delay comparable to the period of  $f_{\rm sc}$  (225.5ns), these period of  $f_{sc}$  (225.5ns), these sidebands will, after passing through the R-Y and B-Y demodulators, result in chroma rise and fall times being mistimed, with pre- or post overshoots; depending on the sideband distribution. There will also be visible moving Hanover-bar effects at chroma transitions.

#### Line up of post modifier low-pass filter

The sweep or spot frequency generator can be applied to the powered board (Fig. 34, 36) at its normal video input with the appropriate resistor connected at R<sub>2</sub> as input termination. The filter should then be fed from and terminated in the correct resistances. If the luminance output is driving a 75 $\Omega$  load, temporarily add 1k $\Omega$ across  $R_{38}$  and  $100\mu F$  (6V) across  $C_{30}$ , plus a series resistor of  $75\Omega$ in the output to suit the input impedance of the test generator. Lift one end each of  $C_{18}$  and  $C_{25}$ , first adjust  $L_{11}$  for a minimum output at 8.866 MHz displayed on the oscilloscope or spectrum analyzer, then adjust L<sub>8</sub> for minimum output at 4.07MHz. Reconnect C<sub>18</sub> and adjust L<sub>9</sub> for a maximally flat response over a range of frequencies from ±1 to ±2MHz about 4.07MHz, or short the delay equalizer L<sub>8</sub> and adjust L<sub>9</sub> for a minimum at 4.07MHz. Insertion-loss response of the equalizer should be flat to within

Lift one end of C<sub>13</sub>, short together the collector and emitter of Tr<sub>5</sub>, reconnect C<sub>25</sub> and adjust <sub>12</sub> for a minimum value at f<sub>sc</sub> (4.43361875MHz).

The remaining inductor, L<sub>10</sub>, may be adjusted using a return loss bridge (being set for a minimum at 2.93MHz). Alternatively ively, isolate the output of this equalizer and correct an oscilloscope probe to the input, and minimum adjust for a 2.93MHz. In practice it is easier to use a pulse and bar waveform or i.t.s. off air and adjust L<sub>10</sub> for best bar corner shape (squareness). Remove the collector/base short on  $Tr_5$  and, if used, the  $1k\Omega$ across  $R_{38}$  and the  $100\mu F$  in parallel with  $C_{30}$ . Reconnect  $C_{13}$ 

# Pre-sync filter, Figs 57, 58

The pre-sync filter is required to improve the performance of the sync separator and to obtain the correct relative timing of video and 'sandcastle' pulse at the dec-oder chip blanking/clamping operation point. In order not to produce pre or post-transition overshoots on the filtered signal, the filter is designed to roll off in such a way that the group delay response is flat to the 3dB down point so that the sync separator chip then operates with clean input signals.

The filter operates from  $1k\Omega$ 

Half amplitude duration

of input pulse 200ns

source impedance, is terminated in a high impedance and achieves a miniumum insertion loss of less than 1dB. No setting up is needed provided that the correct components have been used.

## **Philips filter circuit**

The circuit of luminance and chrominance filter derived from a Mullard network is shown in Fig. 66 with the luminance amplitude performance in Fig. 67. The offset tapping of the 66µH coil was not made clear in the Mullard book. The luminance insertionloss curve shows a rising response over the range 1.5 to 2.5MHz and a smooth fall to the 4.433MHz trap. The 3-4dB rise provides an aperature-correction effect and the smooth fall of the trap minimizes the group-delay distortion as shown in Fig.68. This is readily equalized by one 'A' type equalizer section.

The overall effect of the notch and the equalizer results in overshoots and symmetrical rings. The overshoots occur because of the rising amplitude response; both the rings and overshoots are made symmetrical by having adequate group delay equalization. The pulse and step waveforms are shown in Fig.69. The size of the symmetrical overshoots provides horizontal aperature correction (by operating along the tv line to enhance the horizontal detail of the picture i.e. vertical edges are sharper). The width of these overshoots is such that, when added to the broadcasters aperature-corrected pictures, they appear as a rather heavy thick outline — typically seen at the sides of faces or dark to bright clothing boundaries. For pictures that are not good initially and for smaller screens (less than 20in) this size of overshoot is beneficial; it would also help receivers that are operating at the end of a long transmission chain.

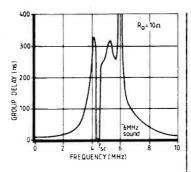
The chroma-patch circuit is shown in the lower part of Fig. 66, with its insertion loss characteristic in Fig. 70. The near symmetrical response (to 6 dB points) about f<sub>sc</sub> is suitable for a flat amplitude response video source. If the video signal is fed from a typical domestic receiver i.f. then, if the centre frequency tuning point of the circuit is raised (so that the i.f. and filter responses together provide a symmetrical bandwidth), the 7.8 kHz twitter at chroma transitions will be minimized. Fig. 70 (s.a.w. filter) and Fig. 64 (TX10 chroma circuit) show that the rates of high-pass and low-pass cut off are nearly the same. Hence, since these responses are effectively in tandem a chroma bandpass results, albeit a somewhat narrow one.

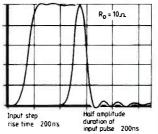
The group-delay curve of Fig. 71 shows that both the upper and lower sidebands occuring at chroma transitions are time advanced with respect to the centre frequency f<sub>sc</sub>; the resulting amplitude and/or error is illustrated by the vector diagrams in Fig. 72.

## Alternative filters designed as second option to comb filter circuit of Fig. 34

As a starting point it is assumed that all recently-designed receivers will use s.a.w. filters with the subcarrier down by between 2 and 6dB. This is equivalent to 35MHz in the i.f. bandpass as shown in Fig. 73 and represents a typical s.a.w. filter. Components such as RW 153P SY 153A (SW155 with f<sub>sc</sub> 1dB down should be available later this year from SignalTech.) are designed for the UK PAL system I. With the comb filter replaced by an f<sub>sc</sub> notch, and assuming a s.a.w. i.f. filter is in use, there will be no useful luminance energy above 4.1MHz. Fig. 74 shows the insertion loss of the notch which has a width and depth chosen as a compromise between conflicting picture effects. A narrow shallow notch would provide greater luminance resolution, because less luminance spectrum is removed, but would allow more of the sidebands generated at chroma transition through; a sharp cornered cut-off would result in rings being added to the luminance pulse and step components.

After subjective tests viewing differently shaped notches and with good quality live studio programmes, it was decided that a gentle roll off ±650kHz 3dB points, 16-18dB deep seemed a good compromise. The unequalised group delay curve of the notch in Fig. 74 is shown in Fig 75. The 100ns in the group delay curve near to 4MHz can readily be equalised as shown in Fig. 76. The circuit of the filter and equalizer is shown in Fig.77. The insertion delay of the filter is 290 ns and the filter was equalised up to this to suit the luminance/ chrominance timing requirement of the decoder chip, ie, for theTDA 3561A or 3560, this is the delay between pin 10 lumin-







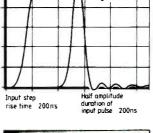


Fig. 63. Television screen display shows asymmetrical rings due to the lack of

Fig. 62. 2T pulse and step

waveforms having passed

through the luminance path of

i.f. output and decoder input.

group-delay equalisation in the f<sub>sc</sub> notch or sound traps used between i.f. and colour decoder.


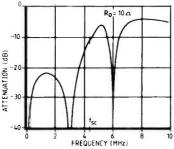


Fig. 64. Chroma path insertion loss characteristic for the network between the i.f. and chroma demodulation (Ferguson TX10 receiver).





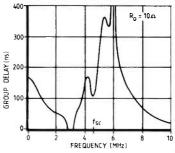


Fig. 66. Circuit taken from the Mullard book on consumer i.cs. March 1979. This 'application circuit' is fed with 2.7V pk-pk compisite video from the i.f. stage and supplies 0.45V (sync bottom to white level) to the luminance input on pin 10.

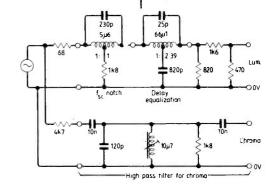


Fig. 67. Insertion-loss performance for the luminance path containing colour subcarrier notch and a delay equalizer.

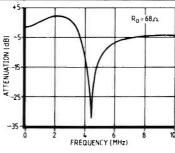


Fig. 68. Group-delay response of the luminance path up to the colour decoder chip, pin 10. In the full circuit of a receiver, a 270ns luminance delay line is also used; the performance of this is looked at separately.

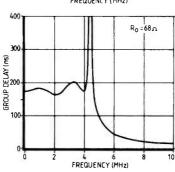


Fig. 69. 2T pulse and step output waveforms for the luminance path of Fig. 66, showing symmetrical overshoots obtained by good group-delay equalization.

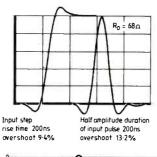
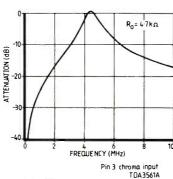


Fig. 70. Mullard/Philips chroma path insertion-loss characteristic for the network connected between i.f. output and chroma demodulator input (pin 3 for the TDA3560 and the more recent TDA3561A).



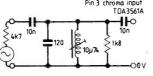
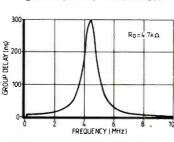


Fig.71. Group-delay response for chroma circuit shown in Fig.66 (lower part).



A postscript article will introduce an up-dated approach to the tuner/i.f. section of a home receiver, introducing recent i.f. surface-wave filters and the necessary adjustments to the i.f. output and decoder input filtering. It will briefly outline a tv tuner/i.f. demodulator marketed by SPT Video and built to BBC design RC1/511 (about £1,000 to buy). And other methods of picture enhancement will be included, for instance scan/velocity modulation (turbo-scan is the Sony name for it), and use of a controlled switched equalizer with the signal taken from taps on a delay line.

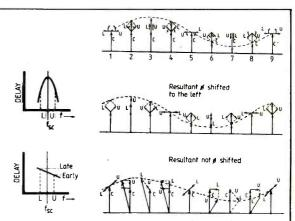
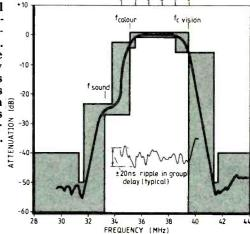


Fig. 72. Vector diagrams for double sideband amplitude modulation as applied in the chroma circuits. Broken line represents modulating voltage e.g. h.f. sideband. Balanced modulators are used for R—Y and B—Y modulation, see Fig.6 (December). Carrier C is reinserted at demodulation by the burst-locked oscillator. Middle diagram shows the condition with both sidebands early. The error results in pre-shoots on chroma pulse and step waveform. Bottom diagram shows condition with one sideband early and one late, thus reducing resultant amplitude error and giving good pulse and step shape. Fig.52(b) and 53 give similar performance.

Fig. 73. Typical s.a.w. insertion-loss and group-delay performance. Makers are vague about group delay performance. This affects bar corners of i.t.s. bar and on picture appears as a smear after sharp transitions.



BASE BAND FREQUENCY (MHz)

Fig. 74. Insertion loss of  $f_{sc}$  notch for use in luminance channel for the alternative circuits.

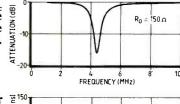


Fig. 75. Notch filter unequalized group-delay response.

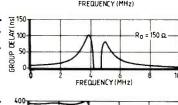
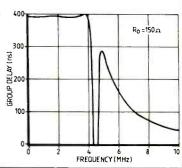


Fig. 76. Luminance notch filter with group-delay equalizer sections added one A and two Bs.



ance input and pin 3 chroma input. No luminance delay line is therefore required. The 2T pulse step performance of this equalized notch filter is shown in Fig. 78. The overshoots of 2.1% for the pulse and 0.3% for the step are only visible when viewing electronically-generated test waveforms. This is because the group delay response is flat within a few nanoseconds up to 4MHz the amplitude response has fallen by 5dB, and continues to fall steeply. The group delay performance is therefore not important beyond this point. A suitable filter for the chroma path is an adaptation of the TX10 circuit. The width of the 6MHz trap can be reduced by increasing the capacitor values and reducing the inductors from 4.264 to 0.6μH. More importantly, this modification minimizes the group-delay effects in subcarrier area. Comparison of Fig.64 and 65 with 79 and 80 shows the modification. In the important area  $f_{sc}$  40.5MHz there is now no group-delay reversal and a reasonable degree of symmetry exists. This improves the quality of the chroma waveform (after demodulation) at the chroma transition points. The revised circuit is shown in Fig. 81. The chroma band-pass characteristic is determined by the s.a.w. filter response (Fig. 73) as it falls to the 'sound shelf'. and by the high-pass response of the network between the i.f. and PAL decoder (Fig. 79) If the additional circuit board of Fig.34 is used it will be further modified by the gaussian band-pass response (Fig.52) which has a reasonably symmetrical group response between the 0 to 6 dB down point. The sidebands of the chroma signal at the input of the demodulator have a fair degree of both phase and amplitude symmetry. Fig.82 shows the filter and the high-pass responses together representing the first two chroma-shaping components; the gaussian band-pass maintains the amplitude symmetry. The phase symmetry of the chroma sidebands is mainly determined by the two LC networks because the group delay response of the s.a.w. while mostly at low level (typically ±10 ns), shows a number of high rateof-change spikes. The phase response is mainly determined by the filter group delay curve, Fig. 80, which shows that the sidebands are similarly leading and lagging either side of subcar-

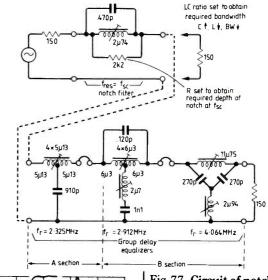
rier f<sub>sc</sub> (Note: amplitude modulation, as used for chroma signals, generates symmetrical bands.) Where the receiver has a good tuner and i.f. response, or uses a s.a.w. filter which is of the order of the 1dB down at f<sub>sc</sub>, then the extra board containing the circuit of Fig.34 (WW March issue) will result in the gaussian bandpass characteristic also affecting the chroma response. The lower trace of Fig.52 (WW April issue) shows that the amplitude symmetry of this band-pass filter is adequate. The group delay response, Fig. 53, when added to the group delay response of the high-pass network (Fig.80 WW April issue), results in a reduced overall group delay error as shown in Fig.83.

### Luminance delay lines

These should ideally be flat from 0-5.5 MHz and have zero group delay error. The performance of a selection of delay lines taken from receivers, professional monitors and video recorders is shown in Fig. 84. The performance of these delay lines is adequate for the video recorders, where the bandwidth is of the order of 1.5 to 2.5 MHz, but in the application of an improved PAL colour decoder only the fourth delay line illustrated (using a glass tube) was worth considering. The order of delay required at the DL1 position in Fig.34 (March) is 240ns. By dismantling a tube delay line to adjust the turns (removing delicately about 20% of the 2 thou/ 48swg/0.04mm wire), a fair performance was obtained as shown in Fig.85 (delay line E). Delay line D would be adequate for the DL2 position in Fig. 34.

A 240ns version of the delay line is made by Sprague part no. W3600.Z.145, colour-coded purple body with black rings and has a  $Z_0$  of  $1k\Omega$ . However these are difficult to acquire: Sprague say a minimum order of a 1000 is required, they want a turnover of £15,000 p.a., and that no UK distributor has the product! From Mullard/Valvo, however, a 340 ns undipped delay line obtained. After removing a proportionate number of turns to obtain the required delay ( 60 mm 340 ns  $\frac{x}{240 \text{ ns}}$  ) i.e. x = 42 mm, the results shown in Fig.85 (delay line E) were obtained. If this modified delay line is used, the chroma cancellation at Tr, emitter is less effective than for a per-

fect delay. This is so because,



150 Ω

Half amplitude duration

of input pulse 200ns

overshoot 2-1%

 $R_0 = 10 \Omega$ 

Input step rise time 200ns

overshoot 0.3%

**TENUATION (dB)** 

-20

Fig.77. Circuit of notch filter with addition of a three-section equalizer.

Fig. 78. 2T pulse and step performance of the luminance notch filter with equalizer.

Fig. 79. Chroma path insertion loss with the modified 6MHz sound trap.

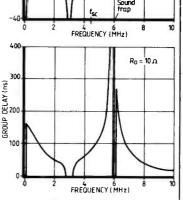


Fig. 80. Group delay performance of the sound trap and chroma path filter.

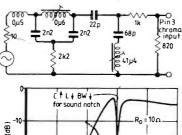


Fig. 81. Circuit used in the alternative circuits for the chroma path up to the chroma decoder. L/C ratio determines notch width (see WW October 1952).

FREQUENCY (MHz)

Fig. 82. The surface wave filter characteristic, as it affects the baseband response, drawn together with high-pass filter curve from Fig. 79, indicates the approximate band-pass shape required for chroma sideband symmetry.

-20

Fig.83. Chroma path group delay resulting from the high-pass network with 6MHz sound trap, Fig.81, and the gaussian filter of Fig. 79.

Trace of h.p. network used between the i.f. output & DELAY: oands arriving gaussian B.P filter (weighted R -Y & B -Y) demod-

over the range  $\pm \frac{1}{2}MHz$  about  $f_{sc}$ , R<sub>0</sub>= 10Ω the delay line tranverses from -8 to +14 ns whereas the gaussian filter performance (Fig.53) is +20 to -20 ns. Thus, the error is in the opposite direction. Adding 15 µH Painton/Sigma/RS chokes at each end of the delay line will redistribute the delay ripple and could change the shape across the chroma band to advan-

FREQUENCY (MHZ)

Fig.86. Insertion loss and

In the prototype, two Matthey or Bal video delay lines are used each programmable in 5 ns steps up to a total of 155 ns because these give the best performance. An internal amplitude equalizer results in  $1.8 \text{ k}\Omega$  appearing to the signal earth across the line. So as to minimize d.c. disturbance if using these components, balance this by adding  $1.8k\Omega$  to the +12vraise for each line used. From agents or distributors the Matthey lines cost up to £36 each; if winding coils is possible the delay line can instead be constructed with descrete L and C components. From a past project a 200 ns delay circuit was utilised, giving performance as shown in Fig. 86. By suitable scaling for 240 ns, L and C values are multiplied by 1.2 to divide the frequencies by the same factor. The original (200 ns) and the modified (240 ns) circuits are given in Fig.87 with the bottom circuit showing capacitors as preferred values. Insertion loss response is within 0.2 dB to 10MHz but the delay ripple, with the preferred C values, causes a slight loss in performance of the pulse-and-step test.

impedence of the delay line matches most test equipment. However, the delay network can be tested within the circuit of connected between R<sub>23</sub> and R<sub>36</sub> adjusted to return to the resonant frequencies).

delay performance of discrete LC delay line. tage as shown in lower traces of Fig.85.

# More luminance delay line options

The 75 ohm characteristic

Fig. 34 as was the output filter The components can again be scaled to give a characteristic impedance  $(Z_0)$  of 220  $\Omega$ ; then  $R_0$ and C9 in Fig.34 would not be required. R<sub>6</sub> and R<sub>7</sub> should each then be replaced by  $440\Omega$  (or pairs of 220  $\Omega$ ). To scale  $Z_0$ , L values are multiplied by  $\frac{220}{75}$  and C values by  $\frac{75}{220}$  (using the values from the middle circuit of Fig. 87) before rounding the results to preferred values. (i.e. C is set to preferred values and L is then

**ELECTRONICS & WIRELESS WORLD JUNE 1984** 

Fig. 84. Performance of four video delay lines (A, B, C and D) used in receivers, colour monitors or video recorders.

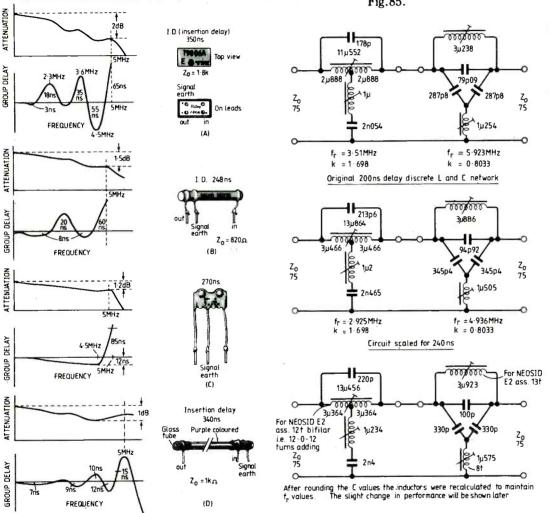


Fig.87 (above right). Two type B group delay sections providing 200 to 240ns of insertion delay, the value required in delay line position DL<sub>1</sub> Fig.34, March issue.

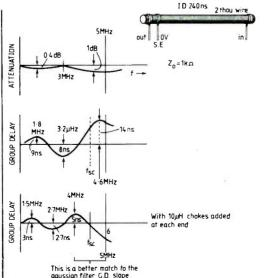


Fig. 85. Rewound delay line (E), from which turns were removed until the correct delay value was obtained.

# If you need assistance in HiFi/audio service:



# Here's all the help you need

Philips versatile PM5109 LF generator and unique combined distortion meter/oscillator, the PM6309, give you all the help you need for HiFi and audio service applications. They're easy to operate – and economically priced.

PM5109 brings together all the high technology features you require from a test instrument. It offers symmetrical or asymmetrical outputs; pure sine wave signals; a wide 10 Hz – 100 kHz frequency range and switchable output impedances. A high 30 Vpp amplitude in the asymmetrical mode, with stepped and continuous attenuation; a 10 Vpp floating output in the symmetrical mode, and useful TTL or DIN loudspeaker outputs are

further benefits. In addition, there is a choice of low-distortion or fastsettling modes.

PM 6309 is a simple-to-operate distortion meter that can handle all types of audio equipment. It has been specially designed to provide appropriate signal generation plus an accurate distortion measuring capability within a single instrument.

It offers a built-in RC oscillator, total harmonic distortion (THD), 3rd harmonic distortion and rms measuring facilities. It not only measures distortion according to DIN 45500 – but also determines the distortion figure accurately when unstable audio signals are being applied.

Fully automatic operation means that all you do is connect the input, select the test frequency – and then read-out the distortion. Separate two-channel testing is also possible for stereo equipment.

Use the inquiry service to obtain further information.

Inquiry No.
PM 5109 LF generator 061
PM 6309 distortion meter 062

Philips Test and Measuring Pye Unicam Ltd York Street, Cambridge CB1 2PX Tel (0223) 358866 Telex 817331

GN13

**PHILIPS** 



Climax House, Fallsbrook Rd., Streatham, London SW16 6ED Tel: 01-677 2424 Telex: 946708

Terms of business: CWO. Postage and packing valves and semiconductors 50p per order. CRTs £1.50. Prices excluding VAT, add 15%.

Price ruling at time of despatch.
In some cases prices of Mullard and USA valves will be higher than those advertised. Prices correct when going to press.

Account facilities available to approved companies with minimum order charge £10. Carriage and packing £1.50 on credit orders.

Over 10,000 types of valves, tubes and semiconductors in stock. Quotations for any types not listed. S.A.E.


Telephone 01-677 2424/7
Telex 946708
E. & O.E.
Open to callers Monday-Friday 9 a.m.-5 p.m.

WW-11

WW-11

#### DE CLOCKS SOLVE **PROBLEMS**

ATOMIC TIME, FREQUENCY AND SYNCHRONISATION EQUIPMENT



# **NEW PHASE-MODULATION SYSTEMS**

Until recently, atomic time and date information was only available on v.l.f. transmissions using amplitude modulation. The RCC 8000AM series of equipment uses these transmissions to offer high noise immunity and high

accuracy, particularly at very long range.

The new RCC 8000PM series of equipment uses, for the first time, phase modulated tranmissions with massive radiated powers of up to 2 Mega-Watts to offer long range, excellent noise immunity and no scheduled maintenance periods.

# **NEW PRODUCTS**

The AM and PM series of Radiocode Clock equipment has been further The AM and PM series of Radiocode Clock equipment has been turther expanded to include seven new models (from top) 8000S – combined clock, frequency standard and optional stopclock. Internal standby power supply – with dual rate constant current charger. Time-event log – prints hours, minutes, seconds, milliseconds and day of year, on receipt of a log pulse. Speaking clock – time announcement or audio recording. Slave controller – total control of single-standard master/slave systems ie one pulse/sec. Dual standard slave controller – total control of two different and independent slave systems, ie. one pulse/sec and one pulse/half min. Slave distribution amplifier – maximum flexibility for the largest master/slave installations requiring dual standard operation, multiple circuits and complete master/slave backup. cuits and complete master/slave backup

# **NEW OPTIONS**

A continuously expanding range of fully integrated software and hardware is available for both series of Radiocode Clock equipment. Standard options now include:

- IRIG B precision serial o/p
   RS232/V24 1mS resolution
- General purpose parallel o/p FSK record/replay system
- Keypad entry of alarm times Keypad entry of time/date
- Time code generatorsIntelligent slave systems
- Standard frequency outputs Stopclock operation
  - Calibrated systems for increased accuracy

#### Radiocode Clocks Ltd\*

Unit 19, Parkengue, Kernick Road Industrial Estate Penryn, Falmouth, Cornwall. Tel: Falmouth (0326) 76007 (\*A Circuit Services Associate Co.)

#### CIRCLE 24 FOR FURTHER DETAILS.



# MARCONI SIGNAL \*

×

★ GENERATORS ★
TF2002A/S (illustrated) 10kHz72MHz. AM/FM. £750
TF2002. As above but AM-only.

#450 MARCONI TF1066B. AM/FM Generator. 10-470MHz. 0.2uV-200mV output. FM Deviation up to

± 100kHz.

MARCONI TF995A/5. AM/FM Generator. Narrow deviation model 995 covering 1.5-220MHz £450, TF2015, 10-520MHz. AM/FM. TF144H. AM 10kHz-72MHz £259.

72MHz £295.

MARCONI TF10648/5. AM/FM Signal generator covering in three ranges 68-108, 118-185 and 450-470MHz. FM fixed deviations of 3.5 & 10kHz. AM fixed 30%. £225

## 'DOLBY' NOISE WEIGHTING FILTERS \*

★ 'DOLBY' NOISE WEIGHTING FILEDS A Cat. No. 98A. Noise weighting filters for CCIR/ARM signal-to-noise ratio measurements. As new units.

# **BECKMAN TURNS COUNTER DIALS**

Miniature type (22mm diam.). Counting up to 15 turn "Helipots". Brand new with mounting instructions. Only £2.50 each. Miniati

# COLOUR-BAR GENERATORS. X-HATCH/DOT GENS.

In stock Unaohm, Korting, Labgear Colourmatch ETC. Cok bar generators, Cross-Hatch Generators, Also Labgear Fie meters for UHF T.V. PLEASE PHONE FOR STOCK SITUATION

#### **OPTICAL ISOLATORS**

SPERRY UNIVAC M4000 opto-isolator units providing 2KV of insulation between Moderns and Terminals, 25 way 'D' connectors (RS232C Interface) in and out. Measures 9×5×7". Complete with handbook ... . £25 - pp£2

\*\* STEPPER MOTORS \*\*
Brand new stock of 'ASTROSYN' Type 20PMA055 stepper motors. 28V DC. 24 steps per rev.
15 oz-in torque @ 100PPS. Body length 2½".
diameter 2", shaft ¼" diam × 4¼" spirally
threaded. Weight 16oz. Price each £15 (p&p
50p). Connections supplied. INC. VAT.

# MILLI-VOLT MEASUREMENT, ANALOGUE

MILLI-YOLT MEASUREMENT, ANALOGUE MARCONI TF2600. Twelve ranges 1mV-300V FSD. Wide-band to 10MHz.

MARCONI TF2603. Frequency range 50kHz-1.5GHz. High Sensitivity from 300uV.

MARCONI TF2604. Electronic Multi-meter. AC/DC 300mV Full scale to 300V (1kV DC). Resistance ranged. AC Frequency range 20Hz-1500MHz.

★★ CONSTANT VOLTAGE TRANSFORMERS ★★
'ADVANCE VOLSTAT; Type. Model MT140A
Mains input 190-260V AC. Output 230V AC @
150W. Price each £20 + VAT + £2 carriage.

# F. RALFE ELECTRONICS



#### 'OSCILLOSCOPES'.

PLEASE PHONE FOR CURRENT STOCK

TEKTRONIX 453. Dual-trace 50MHz. TELEQUIPMENT D75 Dual-trace 50MHz portable £450 HEWLETT-PACKARD 1707A Dual-trace 75MHz

# ★★ TEST EQUIPMENT ★★

MARCONI TF1245 C-Meter MARCONI TF1313 1/4% LCR Bridge MARCONI TF868 LCR Bridge MARCONI TF2604 Electronic Multi-Meter MARCONI TF893A Audio Power Meters

MARCONI TF2502 RF Power Meters. DC-

1GHz. 10w fsd £350.

MARCONI TF2701 In-Situ Universal Com-

MARCONI TF2701 In-Situ Universal Component Bridge £250.

HEWLETT-PACKARD 3450A Multi-Function Digital Multi-Meter.

ROHDE & SCHWARZ 'SDR' AM Signal Generator 0.3-1GHz.

TEKTRONIX 2901 Time-mark Generator.

ROHDE & SCHWARZ Pesonance Frequency Meter 470MHz-2.5GHz.

ROHDE & SCHWARZ Polyscop SWOBII.

METROHM 500V Insulation Testers Transistorised £40 pp £1.50.

BRUEL & KJAER Heterodyne Voltmeter 0.5-240MHz.

AIRMEC Display Oscilloscope 279, 4-trace, 14x10" CRT £195.

RIKADENKI 3-channel Chart Recorder, Model B-341.

8" WINCHESTER
UNITED PERIPHERALS model 3100 Minidisc drives (3 × 8" sealed plattens) capable of over 19MBytes storage. External
power supply requirements are 24V @ 3A
and 5V @ 4A. Little used condition,
believed OK but at the unbelievable price
of just \$125 are sold without guarantee. of just £125 are sold without guarantee. Price inclusive of VAT and carriage and copy of user-handbook

★ SWEEPERS ★
TELONIC 2003 System. 800-1500MHz £325
TELONIC SM2000 with 500-900MHz plug-in £175
TELONIC SM2000 with 0-13MHz plug-in £150

#### **8" SHUGART DRIVES**

8" Shugart type SA800 Floppy disc drives 8" Shugart type SA800 Floppy discorrives. Small quantity available, single-sided up to 800KBytes of storage. Power requirements, 5V & 1.3A. Little used, excellent condition. PRICE EYO —inclusive VAT and carriage and copy of user-handbook.

★ TEKTRONIX ★
FILE MANAGER SYSTEM MODEL
4907 Option 31 (Third disc drive).
4051 Graphic System compatible.
GPIB (IEEE 488-1975) compatible.

PLEASE NOTE. All the pre-owned equipment shown has been carefully tested in our workshop and reconditioned where necessary. It is sold in first-class operational condition and most items carry a three months' guarantee. For our mail order customers we have a money-back scheme. Repairs and servicing to all equipment at very reasonable rates. PLEASE ADD 15% VAT TO ALL PRICES.

# ★ COMPUTER PERIPHERALS ★

## 1.6MB 8" FLOPPY DISC DRIVES **New Stock**

After our recent sell-out of the DRE7100 FDDs, we are pleased to offer another bargain package as follows: BRAND NEW American 'MFE Corp' model M-700 **DOUBLE-SIDED** 8'Disc Drives. Massive storage capability up to 1.6MBytes. Full IBM compatability. External power requirements are ±5V at 1.2A and +24V at 1.1A. Full spares/back-up available U.K. (Elcomatic's). Current list is over £315. OUR PRICE JUST £175 + VAT (in cluding full manual worth £15).

DELIVERY (48Hrs) + £10 + VAT.

#### DRE 4000 — SERIES DRIVES

Data Recording Equipment 5+5MB exchangeable disc drives model 4000A. Brand new units for £275 — inlouding power unit and full technical manual.

**★ DISK CARTRIDGES ★**Surplus BASF 12-Sector RK05 cartridges available ... small quantity only remaining at £15 each. Carriage each £1.50.

★ SWITCHING POWER SUPPLIES ★
The following DC power supplies are available now from stock in limited quantities. All fully tested and guaranteed. 3.5V @ 10 Amps..... £15 15V16A(110VIN) ... £20

5V @ 40 Amps .... 19V @ 30 Amps .... 

# ★ CENTRIFUGAL BLOWERS ★

'TORIN' Type U62B1. 230V Cap'Start (supplied), very powerful (200W. 3,000rpm) centrifugal fans for large rack cooling or enclosure extraction applications. Overall dimensions 20x12 cms, outlet 6x4 cms. BRAND NEW. Surplus stock. £15 each inc. VAT per 150 VAT, pp £1.50.

# **ROTRON INSTRUMENT**

COOLING FANS
Supplied in fully tested excellent condi-

Supplied in runy tools 115V, 4½×4½×1½′′ £5. 230V same size £5.50. 115V 3×3×1½′′ £4. 230V 3′′ size, brand new £6. Also small quantity 115V 4½′′ size, brand new £6. Postage each +

	deo In	. <b>£30</b> ea
Tv	/ Style 20" MONITOR, Black and white.	
A2	TEC 20" Black and white MONITOR. Video In	£50 ea
12	" MDNITOR, Cased, Non-standard, with info	£15 ea
	MONITOR. Cased. Non-standard, with info	
	REEO 75 TELEPRINTER. Very good condition	
	RTSEMATRONS 1022 Modem	
R/	ACAL MODEM type 22D0/24	£100
	ard, Punch & Reader) RS232	
TE	LETYPE ASR33 - DATA DYNAMIC 390 (Printe	er. Kev-
	ANSTEL DOT MATRIX PRINTER. Compact Ser terface 230V. With info	£65 ea

item No	OSCILLOSCOPES	
406	TEK 465 Dual Trace 100 MHz Delay Sweep	£950
407	GOULD/ADVANCE OS3300B. Dúal Trace 50MHz. Time Base	Dual £450
408	Time Base . TELEQUIPMENT D83 Dual Trace 50MHz. delay S	weep CASO
409	Large Screen TELEQUIPMENT D75 Dual Trace 50MHz I	Delay
376	Sweep. TEK READOUT SCOPE 567 with 6R1A Digital Unit	3S1
	Dual Trace Sampling unit DC-1GHz and 3T77A Saing Sweep Unit. Complete with 2 probes	ımpl-
3 H	P 180A Dual Trace 50MHz Delay Sweep	£400
11 S	.E. LABS SM111 Dual Trace 20MHz OLARTRON/SCHLUMBERGER CD1740 dual to	£200 race
50	OMHz dual TB delay sweep OSSOR CDU120 dual trace 50MHz delay sweep	£325
14 SI	DLARTRON CD1400 dual beam 15MHz	£90
	ELEQUIPMENT D43 dual beam 15MHz	
	STORAGE OSCHLOSCOPES	
18 P	HILIPS PM3234 dual beam 10MHz	200
20 TI	EK 549 with 1A1 plug-in, dual trace 30MHz dua	I TB
22 H	elay sweep	£400 with
54	486B and 5485A Plug-ins. IABCONI SIG GEN TE2002A/S, 10kHz-72MHz AM/FN	£425
27 M	IARCONI SIG GEN TF995A/5 1.5-220MHz AM/FM	Nar-
28 M	IARCONI UNIVERSAL BRIDGE TF1313. 0.25%	£250
st	IARCONI UHF SIG GEN TF1060/2, 450-1200MHz	£150
31 M	ÁRCONI UNIVERSAL BRIDGE TF868 range IARCONI WIDE RANGE OSC TF1370A 10Hz-10I	.E60
S	ine: 10Hz-100kHz square	£95
la	te stvie	£150
34 N	IARCONI SIG GEN TF995/3S 1.5-220MHz AM/FM IARCONI AF POWER METER TF893A 20Hz-35kHz	£150
38 M	IARCONI SENSITIVE VVM TF2600 10Hz-10MHz	1mV-
	00VP PULSE GEN 222A, Repetition rate to 10MHz	£75
	P PILI SE GEN 2144 200 watt nulse nower	

_	51	B&K LEVEL RECORDER 2305, solid state	400
7	52	B&K LEVEL RECORDER 2305, valve £	200
	53		
L		B&K RANDON NOISE GEN 1402. £	
-	56		FAN
- 1	59		
- 1	61		
1	-		
	65	WAYNE KERR UNIVERSAL BRIDGE B221 Mk 3 (me	ter
- 1		indicator) with low imp adaptor Q221 Mk 3£	
	67	WAYNE KERR UNIVERSAL BRIDGE B221 with low i	mp
		adaptor 0221	£35
	68	WAYNE KERR COMPONENT BRIDGE B521	£45
- 1		WAYNE KERR VHF ADMITTANCE BRIDGE B801,£	
- 1	70	WAYNE KERR AF SIG GEN S121 10Hz-120kHz	£40
- 1	72	ADVANCE PULSE GENERATOR PG52B£	350
	74	ADVANCE DUAL STAB DC PS P.P.3 0-30V0-1A tw	ice.
		Metered	
	75	SOLARTRON DVM A223. AC/DC/Dhm 41/2 digit	£90
60		AVO MULTIMETER CT471A (Ex-Ministry)	
al	79	AVD MULTIMETER 7X	£25
0	80	AVD MULTIMETER 8s from	£45
P	81	AVD TRANSISTOR TESTER TT169 with leads. As n	ws
50			£20
ay	82	AVD VALVE CHARACTERISTIC METER VCM163 v	
00			250
51	88	AIRMEC MDDULATION METER 210 3-300 MHz AM	/ FM
1-			295
00	90	BRANDENBURG POWER SUPPLY 374SEL 0-1000V	£75
0	91		
00		£	125

95 TAYLDR INSULATION TESTER 130C 500V Max (P&P £3)

97 GREEN SYNTHESISED DIGITAL SIGNAL GENERATOR
TG1800 1Hz-9.9MHz Sine/Square. £600 FM.
MARCONISIGGENTF2012.400-520MHz.FM...
MARCONI MOD METER TF2300S 2-1000MHz

AND MARCON INFERENCE AT 173 200 S 2-1000 MHz AM 7 M 1 T 17 M 1 T 1

EXECUTIVE TELEPHONES - PUSH BUTTON

Many functions-including 10 number memory; repeat dialling, etc. Will connect to GPO System. Brand New. £25 each. P&P £4 SAMPLE OF STOCK — SAE or telephone for LISTS

.2750 Please check availability before ordering. Carriage all units. .2750 E7; VAT to be added to total of Goods and Carriage.



45. HP VHFSIG GEN 6080 10-420MHz

# STEWART OF READING 110 WYKEHAM ROAD, READING, BERKS RG6 1PL



Callers welcome 9 a.m. to 5.30 p.m. Monday to Saturday inclusive

CIRCLE 59 FOR FURTHER DETAILS.

# SOUTH MIDLANDS COMMUNICATIONS



# TEST **EOUIPMENT**





# YC1000L

DATA PROCESSOR OBSERVE & RECORD: **FREQUENCY PERIOD** EMPERATURE OLTAGES & TIMES

£365 +15% VAT +£5 Securicor

The YC1000L is a laboratory grade instrument with versatile microprocessor control. It includes: a frequency (10Hz-600MHz, 0.02 ppm), a period (0.1S to 0.1uS), and a pulse counter (0-99,999,999, TTL level), a voltmeter (AC or DC to 999V, 3 ranges), a thermometer (remote sensor –29.0 to +99.9°C) plus a precision timer (24 hour clock providing; event or period, (local or remote) and alarm functions). Plus the sensor expendicts the input to the i tions). Display is via 8 large fluorescent green digits and/or the inbuilt 5X7 (20 characters line 2 line second) Dot Matrix thermal printer.

> You will wonder how your laboratory or workshops ever coped without



LCD MULTIMETER HANDHELD

(Auto range/pol) KD200 £25 +15% VAT +£1 postage



INTERNAL 50Ω LOAD 2-150 MHz 35 models stocked FS800

£99 +15% VAT + £3 postage



OSCILLOSCOPE 4 20 MHz DUAL TRACE DT420

£199 +15% VAT

S.M. HOUSE, TOTTON, SOUTHAMPTON SO4 4DP, ENGLAND Tel: SOUTHAMPTON [+44] ([0]703) 867333. Telex: 477351 SMCOMM G

CIRCLE 048 FOR FURTHER DETAILS.

OPEN 6 DAYS A WEEK · ORDER BY POST OR PHONE CALL IN AND SEE FOR YOURSELF

# PRICES

# SOFTWARE • PERIPHERALS • MULTI-BOARDS



### 80 - BUS **MULTI-BOARDS**

BUILD A CUSTOM SYSTEM FROM SCRATCH or expand **YOUR GALAXY OF NASCOM** Demonstrations for callers

De monati attona tut	0011010
GM811 CPU	£125.00
GM832 SVC	£195.00
GM829 FDC/SASI	£145.00
GM813 CPU/64K RAM	£225.00
EV814 1EEE 488 CONTROLLER	£140.00
GM802 64K DYNAMIC RAM	£125.00
GM827 87 KEY KEYBOARD	£85.00
GM839 PROTOTYPING	£12.50
MP826 STATIC RAM	£185.00
GM816 MULTHI/0	£125.00
IO 828A SUPER PLUTO COLOUR GRA	PHICS
PROCESSOR 192K RAM	£499.00
GM833 RAM-OISK 512K	£450.00
[UK C/P & export extra at cost]	
ÁLSO IN STOCK — MOTHER BOARDS, F	
CABLES. POWER SUPPLIES. KEYBOARD	S.

FILL LEAFLETS/DETAILS OF SUITARLE PERMUTATIONS - SEND LARGE SAE We can advise also with terminals and complete Galaxy computers with monitors and Disks ready

NASCOM - 2

SOFTWARE etc.

AASOUM — Z
Available in both kit and built form. Featuring
Microsoft Basic, NAS-SYS monitor, full OWERTY
keyboard of the highest quality. 4MHz Z80A
processor, full RS232 I/O and parallel I/O. One of
the most flexible computer cards around.
expansion cababilities are impressive using the
NASBUS and compatible 80-BUS expansion. cards. Expansion includes hi-res colour graphics full CP/M disk system and much more.

Send SAE for full leaflets.

NASCOM 2 kit
£225.00

NASCOM 2built

£225.00 £265.87

ITT 2020 CABINET

Professional computer case (Front slopes) As previously advertised £23.91 [UK C/P £2.10]

# TOROIDAL TRANSFORMER



100 watts isolations 230/240V AC plus 8-0-8V 4A 15-0-15V 0.645A 30V 0.16A £6.91 (UK C/P 750)

PRESTEL KIT

Complete set of PRESTEL adaptor cards. Con-sisting of main processor card with battery backed RAM, modem card, direct line coupler and keypad. Oulputs are composite monochrome and separate RGB. Suitable for use with colour monitors or suitable TVs. |PS +/-12V and +5V £60.83

ASCII KEYBOARDS

All models brand new

All models +5V and -12V 1 Amp P/S (UK C/P 60p)

69SD5 Exclusive Special Purchase. Compact 64 key (hall effect) +5 function keys -ve/+ve strobe. Normal ASCII but all definable. Steel frame. All facilities complete with plugs €26.04 SMK 69 Key general purpose, steel plate, Redefinable output, Neg strobe pulse, 4 user definable keys, shift and control keys etc. With connector Discounts for quantities - please enquire

Computer/calc., etc., keyboard bargains for callers

S ALWAYS KEYBOARD BARGAINS

MOIS (C) INTELLIGENT DISASSEMBLER For all CP/M based machines £50.00

others (please enquire). Provides Pseudo high resolution graphics

DISKPEN[C] Version 3. Low cost word processor for Gemini and others £15.00

(nlease enquire) £50.00

Plus large range or overlays for Disk pen.
HENRYS CP/M UTILITIES DISK [C]
41 Programs for the CP/M Systems programmer 51/4" format £15.00 Ask for details on all of above. WHEN DRDERING PLEASE SPECIFY FORMAT REQUIRED.

Contact Computer Dept. If uncertain. [C] Copyright Cubegate Ltd - all rights reserved. All above available to retailers and distributors contact Computer Dept. for details.

### **COMPUTER POWER SUPPLY**

Switched mode. Stabilised. Self protecting. S/C protected. etc. 220/240V AC. +5V 3.3A. +12V 2.4A 40% cycle. -5V 0.5A. -12V 0.5A. Suitable Apple replacement HIK C/P £1.501

**COMPUTER FANS** CU7983 115V 50/60Hz

12/13W Impedance protected (use 2 in series for 230V) 4¾" x 4¾" x 1" Two for £8.70 [UK C/P 70p]

220/240V as new only £4.78 IUK C/P 50ot each



COMPLETE WITH FULL HANDBOOK 3 ROLLS PAPER

SUITABLE FOR: TANDY - BBC - ORIC - NASCOM GEMINI - ACORN - NEW BRAIN - DRAGON - ETC. ETC. [interface unit with leads £13 - state model]

**CHERRY KEY PAD** 

£5.17 (UK C/P 30p)



## **MODEM CARDS/** COUPLER

Brand new, tested, answer and originate 300 BAUD uncased acoustic modem card by famous manufacturer, RS232 input/output, Power supply handacturer. Access injury output, when suppri-+/- 12V at 180mA. Requires 2 magnetic earpieces, 2 switches, 2 LEDs and connectors to complete. Circuits and connection data supplied.

Card only £26.04
Card and remainder of small components £29.09
Telephone Direct Line coupler type LTU 11 MKII.
Suitable for direct coupling PRESTEL adaptors and the above acoustic modems. Integral Line select and autodial relays requiring TTL inputs.
Circuits and connection data supplied.
LTU 11 Coupler

1200 BAUD receive 75 BAUO send direct coupled modem for PRESTEL. Requires +5V supply with TTL inputs for data. Ilne select and autodial. LTU 11 direct coupler required. See above Connection data supplied. PRESTEL modem card

STOCKISTS FOR Printers: Paper, Thermal, Daisy-wheel Disk Drives Boxed, Chassis also Winchester Monitors: Green, Orange, White, Colour, Micro's: BBC Electron, Nascom, Galaxy. Plus others. Cables. plugs, blank disks & tapes, software, books, etc.

COMPUTER SHOP 404-406 Edgware Road. London W2 01-402-6822

Please add 15% VAT (UK only) Export orders allow adequate CIF

Details available most models send SAE

**ORDER BY POST OR PHONE** 

CIRCLE 05 FOR FURTHER DETAILS.

# NRY'S AUDIO ELECTRO

TEST EQUIPMENT · COMPONENTS · COMMUNICATIONS · COMPUT

£159 00



# DIGITAL MULTIMETERS (UK C/P & ins Bench type £1.00. Hand held 65p)

Hand held 65p)

PROFESSIONAL SERIES
Thandar Bench Portables
TM355 + 3½ digit LED 29 ranges 10A AC/0C
20 Meg ohm - 0.25% basic
TM356 + 3½ digit LED 27 ranges 10A AC/0C
20 Meg ohm - 0.25% basic
TM351 + 4½ digit LED 27 ranges 10A AC/0C
20 Meg ohm - 0.15% basic
TM351 + 4½ digit LED 29 ranges 10A AC/0C
20 Meg ohm - 0.15% basic
E95.00
TM351 + 4½ digit LED 29 ranges 10A AC/0C
20 Meg ohm - 0.15% basic
Foliorial carry case 55.95
Thuriby Bench Portables
Foliorial carry case 518 00)
1503 + 4½ digit LED 0.05% basic 10 A resolution
glus frequency measurement up to 4MHZ AC/0C
10 Amps
£159.00

£159.00 503Ha \* 4% digit LCO as above but 0.03%

Up to 30 kHz, 0.0 kJ sale:

### AND HELD MODELS
Controls: \$ = Silde R = Rotary PB = Push button
All feature AC/DC volts, 0C amps (many with AC amps)
ohms etc. (UK C/P 65p)
ALL MODELS WITH CARRY CASE
KD25C 12 range 0.2A 0C 2 Meg ohm [S]
£224.33
KD30C 14 range 10A 0C 20 Meg ohm [R]
£29.13
METEX 3000 30 range 10A AC/0C 20 Meg ohm
(R)
£33.00

(R) £33.00 6010 28 range 10A AC/DC 20 Meg ohm (PB) £33.00 KD55C 28 range 10A AC/DC 20 Meg ohm (R) £34.74 KD615 18 range 10A DC 2 Meg ohm plus Hfe tester (R) tester (R) **7030 As 6**010 but 0.1% basic (PB) £34.74 £41.30

3100 Pen type auto ranging AC/DC V 20 Meg ohm + buzzer

## LOGIC PROBES

TTL, DTL etc. £19 96 DI P50 50MH/ £43 44 (UK C/P either model 65p)



#### ANALOGUE MULTIMETERS Metrix (ITT)

Professional range

(UK C/P 65p) Size 110 x 45 x 185mm MX130 25 ranges 5000 ohms per volt 7 DC V 0.1 to 1000, 5 AC V 10V to 1000, 6 DC Amps 1000A to 30A, 5 AC Amps 30A to 30A 2 ohms K to 10k ... £65.00 MX230 29 ranges 20K/Volt 100mV to 1000 V DC, 3V to 1000V AC 50/A to 10A DC, 3/A to 10A AC

10 1000 AC 300 At 0 10A BC, 30A At 0 10A AC 1K to 1D Mag ohm

MX430 32 ranges 40K/Volt BC 4K/V AC
10mV to 1500V BC, 5V to 1500V AC 25uA to 15A BC,
11/2uA to 15A AC 50 ohm and 500 ohm (Ilnear scale)
2000K ohm and 20 Meg ohm

£89.00

# **HIGH VOLTAGE METERS**

Direct meter reading LHM80A 0/40KV LHM80A 0/40KV £23.00 KHP30N 0/30 0/45KV £34.74 [UK C/P either model £1.00]



#### **FREQUENCY COUNTERS**





All models BNC sockets Bench portables (UK C/P £1.00) [PFM200A pocket counter [C/P 65p]

METEOR SERIES METEUM SERIES
UK made, 0.1 HZ resolution, 8 digit, LEO display,
mains operated 220/240V AC, switchable gate times,
MET1000 2 range 5HZ to 100MHZ (120MHZ

£89.00 typical) METGOO 3 range 5HZ TO 600MHZ (700MHZ typical) MET1000 3 range 5HZ to 1GHZ (1.2GHZ

typical) (Dotional 6 x nicads £9.95)

10mV RHS sensitivity, 5 gate times with batteries

£165.00 Optional carry case £5.95. AC mains acaptor £6.95.
PFm 200A Pocket 8 digit 20HZ to 20CMHZ, 2 band
LEO display with battery 0.1 HZ resolution. 10W
sensitivity with battery £69.50

PRESCALERS

PRESCALERS
Suitable for most types of counters to extend range.
[Thandar] BNC sockets.
TP600 40MHZ to 600MHZ, 10mV RMS, direct

powered by counter
TP1000 100 to 1000MHZ complete with AC €65.00 adaptor P/S. 25mV RMS sensitivity Optional probe kits - suitable for all models X1 £6.90 X10 £8.26

# **VARIABLE POWER SUPPLIES**





220/240V AC input PP241 single meter, A/V switch, D/30V 1 amp £30.43 PP243 3 amp version
230N Twin meter D/30V 1A
330N 3 amp version
[UK C/P above models £1,00] £52.13

PL Laboratory series · LED readout · QMD versions

 series/paralleletc.

 PL310 30V IA £118.00

 PL320 30V 2A £145.00

 [UK C/P above models £2.50]

PL320 0MD £249.00
PL320 0MD £315.00

# **ANALOGUE MULTIMETERS**

General range (\*mirror scale) (UK C/P 65p) HC6015 15 range pocket 10K/Volt 1 meg ohm
M200 30 range 20K/Volt 20KHZ
Special purchase £8.65 (filst price £19.00)
HM1028Z\* 22 range 20K/Volt 10A.DC plus cont.
£11.74 £7.39 ## 10282 \* 22 Jange 20K/ Volt 10 Mg phas total ## 23 Jange bench, 30 K/ Volt 12 A 0C Plus cont. buzzer, 20 Mgg ohm ## 22 Jange 10 K/ Volt, 6 Mgg shm ## 25 L 0 ## 25

830A ± 20 rangs 2007 von 1500. 2 10 Mag ohm £ 360TR ± 23 rangs bench, 100K/Volt, large scal 10A AC/0C plus Hie tester, 10 Mag ohm £ AT2100± 31 range de luxe 100K/Volt 10A AC/0C: 100 Mag ohm £ AT1020± 18 range de luxe 20K/Volt plus Hie tester 5 Meg ohm £ £20.83 £29.13 AT 10:20\* To range so that tester, 5 Meg ohm YN360TR\* 19 range 20K/Volt plus Hie tester £18.26 YM360 I R × 19 railye 20K/ 35 range total
1 Meg dhm £12.13
KRT5001 + Range doubler 35 range total
50K/Volt 10A 0C 20 Meg dhm £17.35
\$T303TR ± 22 range 20K/Volt plus Hie tester
124 0C 1 Men dhm £15.61

**ELECTRONIC INSULATION TESTER** 500V/0-100 Meg ohm with carry case,

£59.13 (UK C/P 65o)



### SIGNAL GENERATORS





ERUNCTION

ACTION

CONTROL

ACTION

AC

FUNCTION
Thandar TG101 \* 0.02HZ to 200KHZ various
£105.00 Thandar TG102 \* 0.2HZ to 2MHZ various

acilities Jupiter 500 D.1 Hz - 500KHZ..... Thandar Pulse Bench portable
TG105\* 5HZ to 5MHZ Various facilities
\* Optional carry case AUDIO

AUDIU
Leader LAG275 band sine/square D/P D/5V RMS
Dist 0.05% 10H2 to 1MH2 £93.00
Leader LAG120A 5 band 10H2 to 1MH2 to 0-3V
RMS Into 800 ohm 0.05% dist, sine/square £145.00
Leader LAG1225 band 10H2 to 1MH2 to 0-3V

RMS Into 600 ohm sine/square/burst signals 0.03% dist £330 00 TRIO AG202A 4 band 20HZ to 200KHZ, 1DV RMS D/P 0.5% dist. CR OSC D/1DV pp D/P 289.00 TRIO AG203 5 band 10HZ to 1MHZ. 0.1% dist £139.00

TRIO 86402 6 range 100KHZ to 30MHZ RF 0.1V RMS Initio 30-902 Disingle Louring to South RF 1/14 Mm3

1/17 2.00

Leader LSG 17 6 band 100 KHZ to 150 MH2 (96 to 450 MH2 on 4 AFT KHZ 1 volt (1 MHZ Xcal optional £3.00)

295.00

DIGITAL CAPACITANCE **METERS** 



Oirect reading LEO meters
DM6013 Pocket/bench 8 range 0.1pf to 2000mld 3½ digit 0.5% with battery [UK C/P 65p] £52.13 CM200 Bench model 4½ digit 0.2% 1 pf to IUK C/P 85p1 £89.00 2500mfd 6 ranges

# DIGITAL THERMOMETERS

Pocket size LCD thermometer's complete with battery Accept any type K probe (UK C/P 65p) TM301 LC0 -50° C to -750° C. 1°C resolution with thermocouple £59.50
TM302 LC0 -40° C to 1100° C Cent/Fahrenheit 7.30° and 1° resolution with thermocouple £79.50

0.1° and 1° resolution with thermocouple £79.

Range of various probes in stock£17.50 to £25.00

#### COMPONENTS · ACCESSORIES TOOLS

Large range in stock semiconductors, relays, tools. Plus millions of capacitors, resistors, presets, controls, plugs/sockets etc, etc. For bulk export users, Tel: 01-723 1008 with enquiries.

# OTHER EQUIPMENT IN STOCK

Senil SAE for full specifications
1+ UK C/P £1.50 + UK C/P £1.00|
LHC 909+ WKS/BETA video head tester .£45.00 ea
0M358+ Scope multiplexer, 35MHZ, expands any
scope to eight channels
LTC 905+ Scope add-on semicon curve tracer LCT906A + Transistor tester (all types) LTC907+ Transistor tester, signal injector tracer LVT72+ FET/VDM/transistor tester £178.00 £143.00 LCR740\* LCR bridge: cap, inductance and £195.00 resistance £195.00 LPM 70° Distortion meter 20HZ to 20KHZ £310.00 LFG1300\* Sweep 0.3% function generator 0.002HZ to 2MHZ £30.00 LPG 10° LPG 10

Battery operated with carry case f MC321+ UK PAL TV colour pattern generator MC32B+ As above but PAL B-G-H £222.60
OM801+ 700KHZ to 250MHZ Dip meter inductive cap res. freq, measurement etc. £62.00
CHART RECORDER 100mV [2mA] Panel mount £149.00 £222.60

LFM39 A-0★ Wow and flutter meter. Jis. CCIR £445.00 MZ65+ Scope add on component tester £24 00 LTC910A \* CRT tester/rejuvenator lor b/w and colour £175.00

# **OSCILLOSCOPES**

RICES

£3 50

£7.00

61

2. 24

£13.00

EXCLUDE

Full specification any model Send SAF UK C/P - & ins Single trace

£2.60 carrier £5.20 TNT £10.45 Securicor Securicor HAMEG 2 years warranty

HAVIEU 2 years warranty
HM103 Single trace. 10MHZ.
2mV. 6 x 7cm display plus
component tester £158.00
HM203 Oual trace 20MHZ 2mV.
Algebraic add. 'Z' Mod. plus
component tester (Optional carry
case £21.50] £264.00
HM204 Oual trace 20MHZ.

HM204 Dual trace 20mH2.
sweep delay, 2mV, plus
component tester (optional carry
case £21,50) £365.00
HM605 Dual trace 60MH2,
delay line, 1mV, 1MH2 CALGEN (optional carry case £21.50) £487.00

HITACHI All models 5mV (1mV using x5 magnilier] All models complete with

2 probes. 2 years warranty. V212 Qual 20MHZ, bench portable 6" CRT CH1 D/P £335.00 2 probes

V222 Qual 20MHZ, portable with DC offset and altern with DC offset and atternate magnifier £375.00 V203F Dual 20 MHZ Lab port with Sweep detay 5½ CRT £375.00 V422 Qual 40 MHZ, portable

with DC offset and alternate amplifier £580.00

amplifier £580.00
V353F 35 MHZ dual trace lab port, with sweep £580.00 delay. 5½" CRT £300.00
V650F Dual 60MHZ lab portable with dual time base £850.00

£850.00
Also in stock V134 storage.VC6015 digital storage scopes
Battery/Maina Scopes, Vector & TV monitor available

#### CROTECH

CROTEUM
3030 Single trace 15MHZ. 5mV
95mm CRT plus component
tester
2169.00
3132 Dual 20MHZ. 2mV. 5° CRT 10 10 Algebraic • /-. 'Z' mod, plus component comparator and DC

source outouts £283 00 3035 Single trace 10 MHZ + comp. tester 5° CRT £189.00

TRIO 2 years warranty GOS3310 Single trace 10 MHZ 5mV, 75mm display. Mains port. £139.00

CS1562A Dual trace 10MHZ. 130mm CRT, 10mV, 1 microsec with 2 probes £260.83 CS1566A Dual 20MHZ, 140mm £326.00

THANDAR

Z years warranty SC1+0A 10MHZ battery bench portable, 10mV 32 x 26mm display. Size 255 x 150 x 50mm £165.00

(Optional carry case £5.95, AC adaptor/charge £6.95) Rech Nicad £11.00

EDUCATIONAL: SDISCOUNTS & & EXPORT DISCOUNTS

We would be pleased to quote. Contact sales office at 406.

TRANSISTOR TESTER Direct reading PNP/NPN and diodes. Hie. leakage etc. General purpose TC1

£23.43 [UK C/P 65p]

# **PROBE KITS**

In wallets with adaptors etc. BNU liming-for scopes/counters/generators witchable SG.90 X1/X10 Switchable X1 X10

X100 €16.00 [UK C/P free with other item or 65p per 1 to 3 kits] Please add 15% VAT (UK only) Export allow adequate CIF

PRICES EXCLUDE VAT

Official orders welcome.
(Subject to confirmation) **24 S** 404-406 Edgware Road, London, W2 Computers 01-402 6822 • Equipment 01-724 0323 • Components 01-723 1008

YF501

RETAIL • MAIL ORDER • EXPORT • INDUSTRIAL • EDUCATIONAL

Shop AUDIO ELECTRONICS 301 Edgware Road, London, W2

Test Equipment, Audio, Communications 01-724 3564 All mail to Cubegate Ltd, 1st Floor, 406 Edgware Road, London W2 1ED ORDER BY PHONE OR BY POST OR CALL IN AND SEE FOR YOURSELF



Order by Poet with CHEQUES/ACCESS. VISA or you can telephone your orders. Up to £1000 instant credit Available through Lombard Tricity Finance CATALOGUES

Send large SAE (20p UK) Specification sheets Any model (State which) Send SAE

Schools, colleges, companies Export free on written request



#### FSTABLISHED 30 YEARS, U.K. RETURN OF POST MAIL ORDER SERVICE, ALSO WORLDWIDE EXPORT SERVICE

	DECKS		t AC. Post	
Make	Model	Drive	Cartridge	Price
BSR	P170	Rim	Ceramic	£22
GARRARD	6200	Rim	Ceramic	£24
BSR	P207	Rim	Ceramic	£20
BSR	P232	Belt	Magnetic	£2
BSR	P200	Belt	Magnetic	£3
BSR 12 Volt	P267	Belt	Ceramic	€2
	AUTOCH	<b>IANGERS 24</b>	IO VOLT	
BSR	Budget	Rim	Ceramic	£1
BSR	Deluxe	Rim	Ceramic	£2
BSR	Deluxe	Rim	Magnetic	£21
GARRARD	6200	Rim	Ceramic	£2:
THE "INSTAN"	T" BULK TAP	ERASER	£11.50 Post	95p
Suitable for o	assettes and	d all sizes	of tape reels. A	C main

ALUMINIUM CHASSIS. 2½in. deep 6×4 £1.75; 8×6 £2.20; 10×7 £2.75; 12×8 £3.20; 14×9 £3.60; 16×6 £3; 16×10 £3.80; 12×3 £2.20; 14×3 £2.50; 13×9 £2.80.

ALUMINIUM PANELS. 6×4 55p; 8×6 90p; 14×3 90p; 10×7 £1.15; 12×8£1.30; 16×6£1.30; 14×9£1.75; 12×12£1.80; 16×10£2.10. ALUMINIUM BOXES. 4×4×1½ £1.20. 4×2½×2 £1.20. 3×2×1 £1.20. 6×4×2£1.90. 7×5×3 £2.90. 8×6×3 £3. 10×7×3 £3.60. 12×5×3 £3.60. 12×8×3 £4.30; 9×4×4 £3.

POTENTIOMETERS 5k/2meg, LOG or LIN. L/S 50p. DP 90p, Stereo L/S £1.10. DP £1.30. Edge Pot 5L. SP 45p.

**MINI-MULTI TESTER** £7.50 Post 50p Pocket size moving coil instrument. 4000 o.p.v. 11 ranges: DC volts 5, 25, 250, 500. AC volts 10, 50, 500, 1000. DC amps 0-250µA, 0-250mA. Ohms 600K.

De Luxe Range Doubler MULTI-METER 50,000 o.p.v. 7×5×2in. 50 Micro Amp 43 Ranges, 1,000V, AC-DC, 20 MEG 10 amp DC £19.50

PANEL METERS 50µa, 100µa, 500µa, 1ma, 5ma, 50ma, 100ma, 500ma, 1 amp, 2 amp, 5 amp, 25 volt, VU 59×53×34mm∵StereoVU 82×41×25mm £5,p.p.50p

RCS SOUND TO LIGHT CONTROL BOX

omplete ready to use with cabinet size 9×3×5in channel, 1000 watt each. For home hi-fi or disco OR KIT OF PARTS £19.50

BATTERY ELIMINATOR Mains to 9 volt D.C. 400MA. Stabilised, safety cutout,  $5 \times 3 \frac{1}{4} \times 2 \frac{1}{2}$  in. £5. Post £1.

DISCO GRAPHIC MIXER EQUALISER £108. Post £2. 4 channel stereo, 5 band graphic, red + green LED. VU display, headphone monitor. Deluxe Model, 5 channel 7 band graphic. £118.

5in 25 7½×4¼ 100 GODDMANS HIFAX COODMANS HB WOOFER £12 50 WHARFEDALE CELESTION GOODMANS WOOFER
DISCO/GROUP
HPG/GROUP
HPD/DISCO £12.50 £9.50 £21 £29.50 £29.50 £72 8/15 8/15 GODDMANS 15in 250 18in 230 GOODMANS HPD/BASS

RCS STEREO PRE-AMP KIT. To build. Inputs for high, medium or low imp volume control and PC Board. Can be ganged for multi-channel £3.50

MAINS TRANSFORMERS
250-0-250V 80mA, 6.3V 3.5A, 6.3V 1A
350-0-350V 250mA, 6.3V 6A CT
220V 25ma 6V lamp £3.00
250V 60mA, 6V 2A
220V ERS Post A £7.00 £2 £12.00 £2 220V 45ma 6V 2 Amp £4.00 £1 £5.00 £1 Step-Down 240V to 115V 150W £9. 250W £12. 500W £14 £2

GENERAL PURPOSE LOW VOLTAGE

GENERAL PURPOSE LOW VOLTAGE
Lapped outputs available
2 amp, 3, 4, 5, 6, 8, 9, 10, 12, 15, 18, 25 and 30V
1 amp, 6, 8, 10, 12, 16, 18, 20, 24, 30, 36, 40, 48, 60
2 amp, 6, 8, 10, 12, 16, 18, 20, 24, 30, 36, 40, 48, 60
3 amp, 6, 8, 10, 12, 16, 18, 20, 24, 30, 36, 40, 48, 60
5-8-10-16V. ½2 amp
6-0-6V. ½2 amp
6-0-6V. ½2 amp
9V. 400ma
15.50 £1
20-0-20V. 1 amp
9V. 400ma
9V. 400ma
15.50 £1
20-20V. 1 amp
10-30-40V. 2 amp
10-30-40V. 2 amp
10-30-40V. 2 amp
12V. 100ma
12V. 100ma Price Post £6.00 £2 £6.00 £2 £10.50 £2 £10.50 £2 £12.50 £1 £4.00 £1 £4.00 £1 £4.00 £1 £4.00 £1 £3.50 £2 £5.50 £1 £3.50 £2 £5.50 £1 £12.00 £2 £5.00 £1

12-0-12V. 2 amp £4.50 £1 35V. 2 amp £4.00 £4.00 £5.00

HIGH VOLTAGE ELECTROLYTICS 2/500V 45p 32+32+16/350V 16/450V 45p 100+100/275V 32+32+16/350V 90p 100+100/275V 50p 150+200/275V 50p 32+32+32/450V 95p 50+50+50/350V 95p 8+8/500V £1 8+16/450V 16+16/350V 32+32/350V 20/500V 32/350V 16+16/450V 50+50/300V 50+50/350V

**BAKER AMPLIFIERS BRITISH MADE** PA150 Watt MICROPHONE VOCAL AMPLIFIER £129

channel mixing, 8 inputs, dual impedance, 50K-600 ohm, olume, treble, bass. Presence controls on each channel. Master olume control, echo send return socket. Slave sockets. Post £3.

volume, treble, bass. Presence controls on each channel. Master volume control, echo send return socket. Slave sockets. Post £3.

150 Watt MIXER AMPLIFIER 4 Inputs £99
Discotheque, Vocal, Public Address. Speaker outlets for 4, 8 or 16 ohms. Four inputs, 20 my. 50K ohm. Individual volume control. "Four channel" mixing. Slave output 15" ×8" ×5½". Wt — 14lb: Master volume control. 240V A.C. Post £2.

100 Volt Line Model, 150 watt £114. MDNO \$LAVE, 150 watt £80.
Baker Stereo Slave 150 + 150 watt 300 watt Mono £125. Post £4.

BAKER MOBILE PA AMPLIFIER. All transistor, 60 watt RMS, 12v DC & 240v AC, 4 inputs 50k. Aux + 2 mics + 1 phono. Dutput 4-8-16 ohm + 100 volt line. £89 Post £2 WATERPROOF HORNS 8 ohms. 25 watt 10in. £20. 30 watt 8 × 4½in. £23. 40 watt 12in. £26. 20 watts 12in. plus 100 volt line £32. Post £2.

BAKER PORTABLE DISCO 150 watt. Twin console + amplifier + mike and headphones + twin speakers £330, 300 watt £399. Carr. £30. Console + decks + pre-amp £105 Carr. £12.

PA CABINET SPEAKERS, Complete. 8 ohm 60 watt 17×15×9in. £27. Post £4. 4 or 8 or 16 ohm 75 watt 23×15×11in. £52. 90 watt 32×15×11in. £71. 150 watt £80. Carr. £10. Black vinyl covered.

BAKER LOUDSPEAKERS Post £2 each								
MODEL	INCHES	OHMS	WATI	S TYPE	PRICE			
DISCO/GROUP	10	8-16	50	PA	€18			
MIDRANGE	10	8	100	MID	£25			
MAJOR	12	4-8-16	30	HI-FI	£16			
SUPERB	12	8-16	30	HI-FI	£26			
WOOFER	12	8	80	HI-FI	£25			
AUDITORIUM	15	8-16	60	Woofer	£37			
OISCO/GROUP	12	4-8-16	45	PA	£16			
DISCO/GROUP	12	4-8-16	75	PA	£20			
DISCO/GROUP	12	8-16	100	PA	£26			
DISCO/GROUP	15	8-16	100	PA	£35			
DEDAIR		Dates Isudana		DEAKED COM	EDIMO			

REPAIR service to most Baker loudspeakers. SPE Samples S.A.E. CABINET WADDING 18in wide 35p ft. MOTOROLA PIEZO ELECTRIC HORN TWEETER, 33kin. square 100 watts. No crossover required. 4-8-16 ohm, 73k×31kin. 100 watts. No crossover required. 4-8-16 ohm, 73/8×33/8in. £10 HORN BOXES, complete 200 watt £30. 300 watt £35. Size 16x6x6in. Black vinyl covered with handle Post £4.

CROSSOVERS. TWO-WAY 3000 c/s 30 watt £3. 60W £3.50. 100W £4. HREE-WAY 950 cps.3000 cps. 40 watt rating. £4. 60 watt £6. 100W £8. LOUOSPEAKER BARGAINS. Please enquire, many others in stock 4 ohm, 5in, 7×4in, £2.50; 61/zin, 8×5in, £3.8in, £3.50. 61/zin 20W, £7.50. 8 ohm, 29/sin, 3in, £2; 5×3in, 6×4in, 7×4in, 5in, £2.50; 3in, 10W £4. 8×5in, £3. 8in, £4.50; 10in, £5; 12in, £6. 8in 25W £6.50. 60W £12.50. 15 ohm, 21/4in, 31/zin, 5×3in, 6×4in, £2.50.61/zin 10W £5. 8in £4. 10in £7. 25 ohm, 3in, £2; 5×3in, 6×4in, 7×4in, £2.50. 120 ohm, 31/kin dia. £1. EMI 131/zs.8in. Bass & Tweeter 4 or 8 ohm 10 watt £8 pp £1.

Dept 1, 337 WHITEHORSE ROAD, CROYDON

CIRCLE 12 FOR FURTHER DETAILS.

# **RADIO** DADIO CUIVIFUILII SECUALIS 15 Open 9-6. Closed all day Wed. Open Sat. 9-5. Books and Components Lists 32p stamps. (Minimum post/packing charge 65p.) Access or Barclaycard Visa. Tel: 01-684 1665 for SAME DAY DESPATCH. Cash prices include VAT

# Affordable Accuracy — Low Cost Multimeters from Armon

#### SPECIFICATION HC 6010 DIGITAL

- 10 Amp AC/DC
- Battery: Single 9V PP3. Life: 200 hrs
- Dimensions: 170 × 89 × 38mm
- Weight: 400g inc. battery Mode Select: Push Button
- AC DC Current: 200µA to 10A
  AC Voltage: 200mV to 750V
  DC Voltage: 200mV to 1000V
  Resistance: 200Ω to 200Ω

- Input Impedance: 10MΩ Display: 3½ Digit 13mm LCD O/load Protection: All ranges
- Accuracy: 0.5% DC Volts

28 RANGES, EACH WITH FULL OVERLOAD PROTECTION. BATTERY & TEST LEADS INCLUDED



# ARMON ELECTRONICS LTD.

Dept "A", Cottrell House, 53-63 Wembley Hill Road Wembley, Middlesex HA9 8BH

Telephone: 01-902 4321 (3 lines). TELEX No. 9239B5

Please add 15% to your order for VAT. P&P free of charge. Payment by cheque with order. Offer applicable to mainland UK only. TRADE ENQUIRIES INVITED. FULL RANGE OF METERS ON APPLICATION

SPECIFICATION HC1015 ANALOGUE

- ★ DC Voltage: 0.25, 2.5, 25, 250,
- 1,000 Volts, 10,000 Ohms/Volt

  ★ AC Voltage: 10, 50, 250, 1,000
  Volts, 4,000 Ohms/Volt

  ★ DC Current: 1, 10,500mA
- ★ Resistance: 0 to 1 MegOhm in 3 ranges

- Decibels: -20dB to +62dB Battery: One 1.5V size AA (incl) Size & Weight: 105 × 63 × 32mm; 130gr

19 RANGES, COMPLETE WITH **BATTERY AND TEST LEADS** 



Please allow 15 days for delivery

CIRCLE 29 FOR FURTHER DETAILS.



HC 6010 £29.95

Audio Measuring Instruments, Audio Amplifiers, Loudspeakers and Loudspeaker Components for the professional and enthusiast

# RADFORD AUDIO LTD.

10 BEACH ROAD WESTON-S-MARE, AVON BS23 1AU

TEL. 0934 416033

CIRCLE 31 FOR FURTHER DETAILS.

IN VIEW OF THE EXTREMELY RAPID CHANGE TAKING PLACE IN THE ELECTRONICS INDUSTRY, LARGE QUANTI-TIES OF COMPONENTS BECOME REDUNDANT. WE ARE CASH PURCHASERS OF SUCH MATERIALS AND WOULD APPRECIATE A TELEPHONE CALL OR A LIST IF AVAILABLE. WE PAY TOP PRICES AND COLLECT.

# R. Henson Ltd.

21 Lodge Lane, N. Finchley, London, N.12. 5 mins. from Tally Ho corner \*

Telephone 445 2713/0749

CIRCLE 32 FOR FURTHER DETAILS.

**ELECTRONICS & WIRELESS WORLD JUNE 1984** 

# **TARDY TRADERS**

On reaching retirement I thought that I would like to undertake some electronic projects to keep me alert and active, so I set about getting information and components.

In the last two months I have sent for catalogues, perused them carefully and then ordered successively as plans matured and I discovered further suppliers. Although I have ordered from fourteen component suppliers advertising in a variety of journals, many of them four or five times, with individual orders worth from just over £4 to £126.

I am sorry for industry and can understand some of their poor performance if they have the same sort of experiences that I have had, as well as for other hobbyists who are treated as I have been. Only two of the firms were fully efficient (E&T) and always sent a correct order the others all exhibited one or more of the following, often more than once.

- 1. Wrong items sent.
- 2. Items sent not as described in advertisement or catalogue.
- 3. Items sent short.
- 4. Items not of the quality advertised.
- 5. Items not of the value ordered. 6. Items out of tolerance — the classic case was one order of metal film 1% resistors which, when measured, were not even with 10% tolerance! What of those items the amateur cannot check, such as complex i.cs.
- 7. Despite 'phoning, items out of stock by the time the order reached the supplier.
- 8. Suppliers offering data do not send full information. Manufacturers' data is very slow, sometimes not sent at all, even if
- s.a.e. is sent, as I nearly always do - do they want orders? 9. Catalogues have misleading, downright misleading and clearly wrong information yet most

disclaim responsibility if this results in damage — I wonder whether their disclaimer would

stand up in law?

10. Some firms pack individual items and groups of like items: one just bundled the goods together in one jiffy bag. 11. Few firms send with the

goods an invoice listing the items sent, a few send receipts and some send nothing of this sort. 12. Despatch is always promised the same day as receipt of order.

Despite being on the western fringe of the country I have overnight first-class post to and from most parts, yet only one firm has actually got goods back to me on the third day - the time for the majority from posting here is six days, so why advertise same day despatch? A moderately fast, reliable service would be more acceptable than a very fast unreliable one!

If this is the sort of thing that is going on throughout the industry and commerce on this scale then I think we as a nation have no future, for it is adding unnecessarily to costs and wasting time for productive work. This we certainly cannot afford in the present economic climate of the world and of our country.

D. S. White Gwynedd

# **DOMESTIC EMC**

The RSGB's 56th a.g.m. which was reported in the November 1983 issue of the Society's journal, Radio Communication, contained a number of references to the proposed new Telecommunications Bill. Similar to the Australian Radiocommunications Bill (Act), it replaces the old Wireless Telegraphy Act. However, unlike the Australian Act, the UK Bill seems to contain little or no legislation to cover the EMC problems with domestic electronic and entertainment equipment. When asked why this was not covered, the RSGB President replied that he considered this to be a most difficult area and that the Bill would prove unworkable extended into this area.

Considering many European countries, the USA and Australia are addressing themselves very positively toward the effective EMC control needed to allow the complex electronic communications and control equipment, which will take us into the 21st century, to function correctly and efficiently: And, the constant flow of reports from the UK which indicate the EMC problems with domestic electronic and entertainment equipment is increasing at an alarming rate. It is therefore, indeed, most surprising to see the RSGB taking such a negative attitude towards a problem which has given UK amateurs such a headache for so many years.

No such difficulty or concern

was expressed, or is considered, by the world's most senior amateur radio society - The Wireless Institute of Australia. The WIA worked in close cooperation, as always, with the Australian Department of Communications in the production of the new Radiocommunications Bill. Indeed, the DOC and the WIA gave very special consideration and attention to the extensive extremely comprehensive EMC section of the new Act.

A.D. Tregale, VK3QQ ARTAC International Watsonia Australia

# **LICENCE** REGULATIONS

There can be few British radio amateurs who have not, at some time, been in a situation where they would have dearly liked to ask the station to whom they were communicating to, for example, send a short greetings message to a friend or relation whom they haven't seen for years or, just ask simple route directions for a friend. For British amateurs this is designated, by the licensing authorities, as 'third-party' and is, in general, forbidden! Any sensible reason for these medieval and totally unnecessary restrictions, remains a mystery!

British amateurs, for years, have had to remember to be extremely careful to avoid mentioning, over-the-air, anything which could, even remotely, be considered 'third-party.' Not only for the fear of repercussions from the authorities, but in consideration of the other station, who also has to live under these austere and antiquated regulations. It appears that the British licensing authorities consider the Amateur Radio Service has progressed little since the days of Marconi, and

spark transmitters.

Members of the Amateur Radio Service did, in the old days, a great deal of home construction and experimentation. There were two main reasons for this; the only radio equipment available was built by amateurs and enthusiasts and there was an obvious need to do extensive research into the basic concepts of our primary radio communication modes.

With modern communications technology we are, in the main, addressing ourselves to the more detailed and specialized areas. Our previously developed primary communications systems allow us to communicate ideas and information about these specialised subjects, thereby promoting higher levels of national and international technological development. Equally important, in these days of world tension, is the development of national and international friendship, through communications. Fortunately, this latter area has been especially cared for by many of the new members of our service. Unlike the old days, when it was of prime importance to place great emphasis on the technical aspects of our primary communications systems, there is today a leaning towards communicating for friendship. with experimentation and research as closely related secondary subjects.

Modern economic trends are towards shorter working weeks, more leisure time, and increasing psychological pressure during the time at the work place: therefore, a greater number of people are looking for suitable relaxing hobbies and, amateur radio is indeed most suitable. Consequently, the obvious and simple extension for members of the British Anateur Radio Service would be the lifting of the third-party restrictions.

Australian amatuers shook off the third-party restriction shackles some three years ago, took a breath of the fresh air, and never looked back. It is indeed most refreshing not to need a barrister in the shack!

A.R.T.A.C. International would like to hear from anyone interested in the removal of this totally unnecessary restriction on the British Amateur Radio Service.

A.D. Tregale, VK3QQ ARTAC International Watsonia Australia

# **ELECTRIC CHARGE FROM A RADIO WAVE**

In his letter (January 1984) Peter Hesketh gives a step by step method of changing Professor Jennison's apparatus to produce an ideal waveguide bent into a circle. I agree with him that no amplifier is in principle necessary to maintain a wave in such a guide, and so far, his assumptions are completely justified. However, I do not see how he can use this idealised equipment, even in his imagination, to support Professor Jennison's contention.

Is it not true that the velocity in space of a guided electromagnetic wave is independent of the motion of the conductors that do the guiding? In other words, even in principle we cannot drive a waveguide backward so that the wave it carries is arrested in space.

Now this objection does not apply to the discrete component machine described in the article. The waves associated with such a machine are not electromagnetic waves in space, but as I said in my earlier letter, more like the waves we find on a polyphase machine. As such they have a velocity relative to the hardware of the machine. Perhaps Mr Hesketh has raised unwittingly a more serious objection to Professor Jennison's demonstration than at first occurred to me. We cannot use a machine that generates waves having a velocity which can be vectorially combined with the velocity of the machine to explain phenomenon where the waves have a velocity that is independent of the machine velocity.

Perhaps in what I say I am mistaken. I would certainly like to see Professor Jennison's defence of his apparatus. Chris Parton

Department of Electrical & Electronic Engineering Bell College of Technology Hamilton

# **ENERGY SAVING**

Mr Cummins states that he uses no supplementary heating and implies that for this reason he does not need theromostats in individual rooms.

I of course applaud his basic design approach but should be

very interested to know how in practice it copes it copes with three unavoidable sources of supplementary heat: (a) solar radiation, (b) people and (c) their reading lights and televisions. I find that the first alone, here in the temperate South at any rate, can entirely obviate the need for heat from the radiators in South-facing rooms even on cold days, and in specifying my central heating installation I considered room thermostats to be essential in South-facing rooms and highly desirable in other rooms whose occupancy was liable to vary much during heating hours.

Ian Leslie London N 10

# **PROBLEMS IN SPECIAL** RELATIVITY

I am sorry that Professor McCausland found my simple arithmetic derivation somewhat obscure. Had he persevered he would have discovered that C.F. Coleman was quite right. Dingle was, and McCausland is still. confused over the distinction between simultaneity and synchronicity, as the latter's comments on Coleman's letter now make clear.

McCausland states, correctly, that Einstein's procedure for synchronizing clocks was based upon the out and return journey of a light beam between clocks A and B. McCausland, (not Einstein) then adds, 'If the reading on B at the moment of reflection is halfway between the readings of A at emission and return of the flash, the clocks are synchronised'. Not true, as my worked example shows. This requirement actually means that clocks A and B both reach time, say 1200h simultaneously. He has tried to smuggle in simultaneity under the guise of synchronicity and it cannot be done. This is the advantage of a worked example — it uncovers the verbal ambiguities.

Let me spell it out. There is no observational procedure which will enable clock B to show the same time simultaneously with A that does not invlove a vicious circle in the procedure. I challenge McCausland, or anybody, to produce one. McCausland's error is fundamental and the remainder of his argument now fails.

Statements invloving the expression 'real effect' need clarifying. If I observed a physical phenomenon using the best instruments, the best scientific procedures, and after repeated measurements arrived at a result, I should be somewhat surprised if somebody said that my results were only an observational effect and that the real effect was something different. I should conclude that the someday either knew something that I did not, or was indulging in metaphysics. In either case I should ask for observational evidence. J.C. Laine Lymington Hants

**POWER OSCILLATOR** 

In the 1970 September and October issues of Wireless World you were good enough to publish details of my new 13 Watt sine wave oscillator, which resulted in some adverse comments from Thomas Roddam, one being about the cores used. In order to cut down on the number of cores used it was decided to try using a pair of E cores (Mullard FXI8I8) with the emitter and collector coils on the outer limbs. This arrangement works very well in practice as well as being much cheaper. The phase shift coil was also made using a pair of E cores (Mullard FXI652) The final design resulted in a unit 4in long by  $1\frac{1}{2}$  in wide and  $\frac{3}{4}$  in thick, weighing 4 ounces. The oscillator in this form was used to drive a 13 Watt fluorescent 21 inch tube. A large number of these were used to provide lighting in a factory during the power cuts of the early 70s. A car ignition unit was also built and tested in a Fiat car on a tour of Europe. I still have the original unit and demonstrate it to those who show interest.

The oscillator was invented in 1959 to provide the bias and erase for a small high quality tape recorder for use in the news gathering business. The circuit was given the final patent in 1962 and also patented in Germany. Japan and America. I am the sole inventor of the oscillator as can be verified by the Patents Office. I must admit to being puzzled by the lack of interest and discussion about the oscillator which is quite a breakthrough in sine wave power oscillators. The

fact that the transistor does not need a heat sink and will continue to operate in temperatures up to 1200CI thought would have aroused some interest. particularly as the current falls with an increasing temperature. Also it can survive short circuit of the output indefinitely if capacitively coupled to the load. there being no current flow when oscillation ceases.

I am enclosing photographs of the fluorescent lighting unit and the ignition unit to show the coil assembly used for the emitter and collector coils.

H.L. Armer Alvaston Derby

# THE MIND-FORG'D **MANACLES**

I'm pleased to see you quoting from Blake in your April editorial. Perhaps I could answer with another quotation:

Now I a fourfold vision see, And a fourfold vision is given

Tis fourfold in my supreme delight

And threefold in soft Beulah's

And twofold Always. May God us keep


From Single vision and Newton's sleep!

The single vision which Blake so feared corresponds exactly to what you call the 'technicization of society' Many people outside of technology have noted the acceleration of this process but, lacking inside knowledge, have been unable to challenge it at its base. Their impotence has resulted in a blind despair of technology, a sort of a modern-day Luddism, whose danger is that it could lead to the formation of a dual society: technocratic and desperate on the one hand, anarchic and desperate on the other.

It is left up to engineers and technologists themselves to awake from Newton's sleep and, taking control of the process, direct it back towards the humanization of technology. The 'characteristic mode of thinking and feeling that determines the way machines and systems are designed, used and interact with people' must be consciously recognised and modified if there is to be a human future. Tim Williams

Tunbridge Wells

Kent



# HIGH QUALITY PRECISION PLIERS AND CUTTERS

These precision box jointed pliers and cutters are manufactured in West Germany and are of extremely high quality. They are supplied to and used by the electronics industry. They all have double leaf springs, moulded-on PVC grips and polished heads. The cutters have induction hardened cutting edges.

As a little test of the quality and the squareness and fit of the jaws we tried holding pieces of paper with the pliers and cutting the paper with the cutters — we were extremely impressed. Naturally we also tested them with wire

and were equally pleased with the results. We decided to offer readers the alternative of a set of the three most vital tools, comprising top cutters, side cutters and snipe nose pliers (smooth inside jaws). All are approximately 43/411 long. In shops this set (Set A) would cost about £29.70, but our price to readers is £19.50 incl VAT and UK p&p. Our alternative choice is the above set plus a pair of round nose pliers which are extremely useful for shaping wires, etc. This set (Set B) comprising the four tools would normally cost £38 but we are offering it at only £24.75 incl VAT and UK p&p.

We regret the tools are not available separately - only the sets as offered.

To order either of the above, use coupon or photocopy or on plain paper and send with crossed cheque/PO made out to Wireless World Offers. Send to Pliers Offer, 48 Beauchamp Place, London SW3 1NX. Allow up to 28 days for delivery, UK addresses only. Closing date July 31st 1984./84. VAT receipt will be supplied if SAE is enclosed with order.

Pliers/Cutters Sets	NAME
Set A at £19.50	(please print) ADDRESS
Set B at £24.75	
Set B at £24.75	

# Power at your fingertips!



Now, from GSC, a benchtop power supply that offers the same degree of price/performance excellence as the company's test & measurement products.

The new Model 1301 is a triple-output unit with a fixed 5V d.c. output and two independently variable 5-18V d.c. outputs — enough for all the common logic families and many other applications.

Front-panel meters provide continuous monitoring, and straightforward controls offers continuous variation and easy monitor selection.

The Model 1301 incorporates many sophisticated features as standard, such as built-in current-limiting protection and the ability to link the outputs and increase the voltage range. And it offers a high degree of line regulation — within 10mV on the 5V output and 30mV on the variable outputs — with equivalent performance on load regulation and ripple.

At only £159, the Model 1301 offers professional performance at a bargain price. To find out more, fill in the coupon. Today.

**GLOBAL SPECIALTIES CORPORATION** 



G.S.C. (UK) Ltd. Dept. 7K9 Unit 1. Shire Hill Industrial Estate. Saffron Walden. Essex CB11 3AQ Telephone: Saffron Walden (0799) 21682

Unit 1, Shire Hill Industrial Estate. Saffron Walden,  1301 Triple Power Supply  £187.45 PRICE INCLUDES P&P and VAT  Reqd.			ssex CB11 3AQ
	se Cheque/P.O. for £ or debit my B		cess/American
Expres FOR IM Telepho	Se Card No	***************	For FREE catalogue tick box

ALADDIN'S' CAVE OF COMPUTER AND ELECTRONIC EQUIPMENT

HOT LINE DATA BASE

THE ORIGINAL FREE OF CHARGE dial up data base.

1000's of stock items and one off bargains.

ON LINE NOW - 300 baud, full duplex CCITT tones, 8 bit

# HARD DISK DRIVES furbished DIABLO/DRE series 30 2.5 Mb di

Fully returbished DIABLO/DRE series 30 2 3 ms.

DEC RKO5, NOVA, TEXAS compatible
Front load, Free stand or rack mount
Exchangeable type (via lid removal)
me3029 PSU unit for 2 drives

1275.00
1275.00
1275.00
1275.00
1275.00
1275.00
1275.00
1275.00
1275.00
1275.00
1275.00
1275.00
1275.00
1275.00
1275.00
1275.00
1275.00
1275.00
1275.00
1275.00
1275.00
1275.00
1275.00
1275.00
1275.00
1275.00
1275.00
1275.00
1275.00
1275.00
1275.00
1275.00
1275.00
1275.00
1275.00
1275.00
1275.00
1275.00
1275.00
1275.00
1275.00
1275.00
1275.00
1275.00
1275.00
1275.00
1275.00
1275.00
1275.00
1275.00
1275.00
1275.00
1275.00
1275.00
1275.00
1275.00
1275.00
1275.00
1275.00
1275.00
1275.00
1275.00
1275.00
1275.00
1275.00
1275.00
1275.00
1275.00
1275.00
1275.00
1275.00
1275.00
1275.00
1275.00
1275.00
1275.00
1275.00
1275.00
1275.00
1275.00
1275.00
1275.00
1275.00
1275.00
1275.00
1275.00
1275.00
1275.00
1275.00
1275.00
1275.00
1275.00
1275.00
1275.00
1275.00
1275.00
1275.00
1275.00
1275.00
1275.00
1275.00
1275.00
1275.00
1275.00
1275.00
1275.00
1275.00
1275.00
1275.00
1275.00
1275.00
1275.00
1275.00
1275.00
1275.00
1275.00
1275.00
1275.00
1275.00
1275.00
1275.00
1275.00
1275.00
1275.00
1275.00
1275.00
1275.00
1275.00
1275.00
1275.00
1275.00
1275.00
1275.00
1275.00
1275.00
1275.00
1275.00
1275.00
1275.00
1275.00
1275.00
1275.00
1275.00
1275.00
1275.00
1275.00
1275.00
1275.00
1275.00
1275.00
1275.00
1275.00
1275.00
1275.00
1275.00
1275.00
1275.00
1275.00
1275.00
1275.00
1275.00
1275.00
1275.00
1275.00
1275.00
1275.00
1275.00
1275.00
1275.00
1275.00
1275.00
1275.00
1275.00
1275.00
1275.00
1275.00
1275.00
1275.00
1275.00
1275.00
1275.00
1275.00
1275.00
1275.00
1275.00
1275.00
1275.00
1275.00
1275.00
1275.00
1275.00
1275.00
1275.00
1275.00
1275.00
1275.00
1275.00
1275.00
1275.00
1275.00
1275.00
1275.00
1275.00
1275.00
1275.00
1275.00
1275.00
1275.00
1275.00
1275.00
1275.00
1275.00
1275.00
1275.00
1275.00
1275.00
1275.00
1275.00
1275.00
1275.00
1275.00
1275.00
1275.00
1275.00
1275.00
1275.00
1275.00
1275.00
1275.00
1275.00
1275.00
1275.00
1275.0 30 2.5 Mb disk drives

DIABLO/DRE 44-4000A/B 5+5 ex stock from 1000's of spares for S30, 4000, 3200, HAWK ex stock Plus in house repair, refurbishing service.

Call for details or quotation. £995 00

# EX STOCK INTEGRATED CIRCUITS

D8257-5 AM2764-3DC D8085AH-2 D8086 D8202 D8271 74LS86 74LS112 74LS373 7407 2102-6 4116-3 CALL SALES OFFICE FOR PRICES

# MAINS FILTERS

by mains interference.
SD5A As recommended by ZX81 news letter, matchbox size up to 1000 wart load.
L2127 compact completely cased unit with 3 pin litted.
L2127 compact completely cased unit with 3 pin litted.

Up to 750 watts

SUPER PRINTER SCOOP BRAND CENTRONICS 739-2

01-679 1888

# COMPUTER 'CAB

All in one quality computer cabinet with integral switched mode PSU, Mains filtering, and twin fan cooling. Originally made for the famous DEC PDP8 computer system costing thousands of pounds. Made to run 24 hours per day the PSU is fully screened and will deliver a massive +5v DC at 17 amps, +15v DC at 1 amp and -15v DC at 5 amps. The complete unit is fully enclosed with removable top lid. filtering, trip switch, 'Power' and 'Run' LEDs mounted on Ali front panel, rear cable entries, etc. etc. Units are in good but used condition – supplied for 240v operation complete with full circuit and tech man. Give your system that professional finish for only £49.95 + Carr. Dim. 19" wide 16" deep 10.5" high. Useable area 16" w 10.5"h 1.15"d.
Also available LESS PSU, with FANS etc. Internal dim. 19"w. 16"d. 10.5"h.£19.95. Carriage & insurance £9.50.

VIDEO MONITORS

5" CASED Superb little unit made by HITACHI in ergonimcally designed free standing case. Very high definition will display small but readable 132 columns wide! 12v DC opp. @ 800 ma, so ideal for mobile use. Supplied in AS NEW condition complete with data. Composite 75 ohm vid inp. Black & White CRT £43.00 or Green CRT £53.00.
12" CASED. Made by the British KGM Co. Designed for continuous use as a data display station, unit is lotally housed in an attractive brushed aluminium case with ON-OFF, BRIGHTNESS and CONTRAST controls mounted to one side. Much

attractive brushed aluminium case with ON-OFF, BRIGHTNESS and CONTRAST controls mounted to one side. Much attention was given to construction and reliability of this unit with features such as, internal transformer isolated regulated DC supply, all components mounted on two fibre glass PCB boards – which hinge out for ease of service, many internal controls for linearity etc. The monitor accepts standard 75 ohm composite video signal via SO239 socket on rear panel. Bandwidth of the unit is estimated around 20 Mhz and will display most high del graphics and 132 x 24 lines. Units are secondhand and may have screen burns. However where burns exist they are only apparent when monitor is switched off. Although unguaranteed all monitors are tested prior to despatch. Dimensions approx 14" high x 14" wide by 11" deep. Supplied complete with circuit. 240 volt AC operation. ONLY EAS. OD PLUS EPS O CARR.

operation. UNIT 243.00 TO 32.30 CARK.

24" CASED Again made by the KGM Co with a similar spec as the 12" monitor. Originally used for large screen data display. Very compact unit in lightweight alloy case dim. 19" H x 17" D x 22" W. All.

silicon electronics and composite video input make an ideal unit for schools, clubs, shops etc. Supplied in a used but working ONLY ESS. OO PLUS E9.50 CARR & INS.

SEMICONDUCTOR GRAB BAGS'

Mixed Semis amazing value contents include transistors, digital, linear, I.C.'s triacs,

diodes, bridge recs., etc. etc. All devices guaranteed brand new full spec. with manu-facturer's markings, fully guaranteed.

50+£7.95 100+£5.15.
TTL 74 Series A gigantic purchase of an "across the board" range of 74 TTL series 1.0+ mixed "mostly TTL" grab bags at a price which two or three chips in the bag would nnormally cost to huy. Eully augraphed all IC's full

or three chips in the bag would nnormally cost to buy. Fully guaranteed all I.C.'s full spec. 100+£6.90 200+£12.30 300+£19.50

DEC CORNER

controller MSC4804 (Equiv MSV11-L) 256k bytes £499.00

1000's of EX STOCK spares for DEC PDP8 PDP11 PDP15 & periperhals. Call for details. All types of Computer

MOSTEK CRT 80E Brand new dual eurocard, Z80 based VT100 PLUS

emulator with graphics etc BA11-MB 3.5" Box. PSU, LTC

LAX34-AL LA34 tractor feed

equipment and spares want CASH PAYMENT

facturer's markings, fully guaranteed, 50+£2.95 100+£5.15.

# COOLING FANS

ARIF hot parts COOL and RELIABLE inge of BRAND NEW professional cooling tans. **ETRI 99XUOI** Dim. 92 x 92 x 25 mm

ETRI 99XUOI Dim. 92 x 92 x 25 mm. Miniature 240 v equipment fan complete with finger guard. £9.95.
GOULD JB-3AR Dim. 3" x 3" x 2.5" compact very quiet running 240 v operation. NEW£6.95
BUHLER 69.11.22. 8-16 v DC micro miniature reversible fan. Uses a brushless servo motor for extremely high air flow, almost silent running and guaranteed 10,000 hr life. Measures only 62 x 62 x 22 mm. Current cost £32.00. OUR PRICE ONLY

Current cost \$22.00 UM PRICE ONLY
MUFFIN-CENTAUR standard 4" x 4" x 1.25"
fan supplied tested Ex EQUIPMENT 240 v at
£6.25 or 110 v at £4.95 or BRAND NEW 240 v
at £10.50.1000's of other fans Ex Stock
Call for Details. Post & Packing on all fans £1.60

# **EPROM COPIERS**

The amazing SOFTY 2. The 'Complete Toolkit' for writing, copying, modifying, and listing EPROMS of the 2516, 2716, 2532, 2732 range. Many other functions include integral keyboard, cassette interface, serial and paralled range. Many other functions keyboard, cassette interface, data i/o, UHF modulator. ONLY £169.00 + PP£2.50

NEW 'GANG OF EIGHT' intelligent Z80 controlled gang bang programmer for ALL single 5V rail EPROMS. Copies up to 8, 27128 in typ. ONLY 2 MINUTES!! Internal LCD display and checking routines for fDIOT PROOF operation. ONLY £395.00 + PP £3.00 Data sheets on request.

# COLOUR MONITORS

NOVEX NC-1414-CL Fully cased brand new 14" colour monitor. Many exacting features such as RGB TTL and PAL composite video inputs. Internal speaker and audio amp, "GREEN TEXT" switch for high def text applications and matching BBC colour scheme make this monitor ideal for the most exacting user. Brand new and Fully Guaranteed only £199.00 + £10.00 carr.

# DATA MODEMS

Join the communications revolution with our range of EX TELECOM data modems. Made to most stringent spec and designed to operate for 24 hrs per day. Units are made to the CCITT tone spec. With RS232 i/o levels via a 25 way. D' skt. Units are sold in a tested and working condition with data. Permission may be required for connection to PO lines.

MODEM 28 "Hackers Special" fully lledged up to 300 baud full duplex, ANSWER or CALL modes, AUTO ANSWER. Data i/o via standard RS232 25 way 'D' socket, Just 2 wire connection to comms line. Ideal networks etc. Complete with data, tested, ready to run at a Complete with data, tested, ready to run at NEW SUPER LOW PRICE of ONLY 245.00

MODEM 20-1 Compact unit to MODEM 20-1 Compact unit for use with MICRONET, PRESTEL or TELECOM GOLD etc. 2 wire direct connect. 75 baud transmit 1200 baud receive. Data 1/o via R5232 'D' socket. Guaranteed working with data £49,95 MODEM 20-2 same as 20-1 but 75 baud receive 1200 baud transmit. £130.00

TRANSDATA 307A 300 baud acoustic coupler RS232 i/o £95.00

NEW DSL2123 Multi Standard modem selectable V21 300-300 bps, V23 75-1200, V23 1200-75 full duplex. Or 1200-1200 half duplex modes. Full auto answer via modem or CPU. LED status indicators. CALL or ANS modes Switchable CCITT or BELL 103 & 202. Housed in ABS case size only 2.5" x 8.5" x 9". c286.00 + VAT For further data or details on other EX STOCK modems contact sales office.

Carriage on all modems £10.00 + VAT

nodems contact sales office.

# GE TERMIPRINTER

£199

A massive purchase of these desk top printer-terminals enables us to offer you these quality 30 cps printers at a SUPER LOW PRICE against their original cost of over £1000. Unit comprises of full OWERTY, electronic keyboard and printer mech with print face similar to correspondence quality typewriter. Variable forms tractor unit enables full width – up to 13.5" 120 column paper, upper – lower case, standard RS232 serial interface, internal vertical and horizontal tab settings, standard ribbon adjustable baud rates, quiet operation plus many other features. Supplied complete with manual. Guaranteed working £130.00 or untested £15.00, optional floor stand £12.50 Carr & Ins £10.00.

# NEVER be repeated. Standard CENTRONICS parallel interface for direct connection to BEC. ORIC, DRAGON etc. Superb print quality with full pin addressable graphics and 4 type fonts plus HIGH DEFINITION internal PROPORTIONAL SPACED MODE for WORD PROCESSOR applications. 80-132 columns, single sheet, sprocket or roll paper handling plus much more. Available ONLY from DISPLAY ELECTRONICS at the ridiculous price of ONLY £199.00 + VAT Complete with full manual etc. Limited quantity –Hurry while stocks last Options, Interface cable (specify) for BBC, ORIC, DRAGON or CENTRONICS 36 way plg 21.25.0 Spare ribbon \$2.00 each. BBC graphics screen dump utility program £8.50. Carriage and Ins. £10.00 + VAT TELETYPE ASR33 I/O TERMINALS

FROM £195 + CAR + VAT FROM £195 + CAR. + VAT
Fully fledged industry standard ASR33 data
terminal Many features including ASCII
keyboard and printer for data I/O auto data
detect circuitry. RS232 serial interface. 110
aud, 8 bit paper tape punch and reader for
off line data preparation and ridiculously
cheap and reliable data storage. Supplied in
good condition and in working order
Options: Floor stand£12.50 + VAT
KSR33 with 20ma loop interface£135 M. +

The "Do Everything Printer" at a price that will NEVER be repeated. Standard CENTRONICS

KSR33 with 20ma loop interface£125.00 + Sound proof enclosure £25.00 + VAT

# PROFESSIONAL KEYBOARD OFFER

An advantageous purchase of brand new surplus allows a great QWERTY, full travel, chassis keyboard offer at fractions of their onginal costs.

ALPHAMERIC 7204/60 full ASCI 60 key, upper, lower + control key, parallel TTL output plus strobe. Dim 12" x 6" +5 & -12 DC. £39.50.

DEC LA34 Uncoded keyboard with 67 quality, GOLD, normally open switches on standard X, Y matrix. Complete with 3 LED indicators & I/o cable – ideal micro conversions etc. pcb DIM 15" x 4.5" £14.95

Carriage on keyboards £3.00.

# SUPER DEAL? NO — SUPER STEAL!! The FABULOUS 25CPS TEC Starwriter

RANDNEW AT ONLY £499 + VAT

Made to the very highest spec the TEC Starwriter FP1500-25 features a heavy duty die cast chassis and DIABLO type print mechanism giving superb registration and print quality. Microprocessor electronics offer full DIABLO/QUME command compatability

a fraction of its original cost. 

and full control via CPM Wordstar etc.

Many other leatures include bi directional printing, switchable 10 or 12 pitch, full width 381 mm paper handling with upto 163 characters per line, friction feed rollers for single sheet or continuous paper, internal buffer, standard RS232 serial interface with handshake, Supplied absolutly BRAND NEW with 90 day guarantee and FREE daisy wheel and dist cover. Order NOW or contact sales office for more information. Optional extras. RS232 data cable £10.00. Tech manual £7.50. Tractor feed wheel £3.00. Carriage & Ins. (UK Mainland) £10.00.

# 66% DISCOUNT ELECTRONIC COMPONENTS EQUIPMENT

Due to our massive bulk purchasing programme which enables us to bring you the best possible bargains, we have thousands of I.C.s, Transistors, Relays, Caps, P.C.B.s. Sub-assemblies, Switches, etc. etc. surplus to our requirements. Because we don it have sufficient stocks of any one item to include in our ads. we are packing all these items into the BARGAIN PARCEL OF A LIFETIME. Thousands of components at giveaway prices! Guaranteed to be worth at least 3 times what you pay. Unbeatable value! Sold by weight.

2.5kls £4.25 + pp £1.25

10kls £10.25 + pp £2.25

20 kls £17.50 + £4.75

# ALL PRICES PLUS VAT

All prices quoted are for U.K. Mainland, paid cash with order in Pounds Stirling PLUSVAT. Minimum order value £2.00, Minimum Credit Card order £10.00. Minimum BONAFIDE account orders from Government depts, Schools, Universities and established companies £20.00. Where post and packing not indicated please ADD £1.00. + VAT Warehouse open Mon-Fri 9.30 – 5.30. Sat. 10.15 – 5.30. We reserve the right to change prices and specifications without notice. Trade, Bulk and Export enquiries welcome.

32 Biggin Way, Upper Norwood, London SE19 3XF Telephone 01-679 4414 Telex 27924

E499.00 E385.00 E310.00 E650.00

£85.00

nted for prompt

CIRCLE 63 FOR FURTHER DETAILS.

## **ELECTRONICS & WIRELESS WORLD JUNE 1984**

# Automatic speech recognition

Speaking communication between man and machine is needed for many applications — in military use, where hands are otherwise occupied, where the communicator is disabled or where it is simply more convenient. Tom Ivall reports on two recent meetings.

Machines are needed to wreck a nice beach...... If you have read that sentence purely visually, as most people do, you will be somewhat puzzled. If, however, you heard it being read aloud, fairly quickly, you probably would have interpreted the last part of the continuous stream of sound as the entirely appropriate words "... recognize speech."

This rather artificial example illustrates one of the characteristic problems in the automatic recognition of speech by electronic systems. Electronics can analyse the acoustic speech signal perfectly well in terms of amplitude, frequency, time and other sych parameters, but how does it translate the result into a correct message — either in printed words or merely as data for controlling a machine — when such ambiguities are possible?

According to J. S. Bridle of the Joint Speech Research Unit (JSRU), who supplied this example, aural ambiguity is the most difficult problem of all. Another is the problem of continuity. In normal speech the words run together into a continuous stream of sound, as shown by the spectrogram of the two words "go away" in Fig.1, so how does a machine find the linguistic and semantic boundaries? In any case, the mouth movements required by particular junctions between spoken words modify the sounds of the syllables on either side of these boundaries.

Then there is the problem of variability of pronounciation — for example, in utterances of the

same word by different speakers, or in different rates of speaking, even by the same person. Finally, there is a big problem in the sheer complexity of the different levels of meaning in spoken language (e.g. if you say to a machine "Can you tell me the time?" you don't want it to just answer "Yes").

Mr Bridle was one of the speakers at a recent IERE colloquim on "Speech Input/Speech Output" held at the Royal Institution in London. This followed shortly after a similar London meeting, an IEE/IERE lecture on "Man-Machine Speech Interface" given by Dr J. Laver, a phonetician from Edinburgh University. Together these two meetings gave a useful picture of current activities and achievements in what is now called speech technology — mainly speech synthesis and speech recognition.

But why do we want this particular kind of man-machine interface? What is wrong with the established m.m.i. techniques using keyboards, v.d.u. screens, printers and the like? The most general answer seems to be that in some jobs the operator's hands and eyes are already heavily occupied, sometimes with multiple tasks. They should be kept as free as possible to concentrate on procedures that are more important than data input/output.

One group of speech interface applications is where technical solutions are being sought for very pressing reasons, such as helping the pilots of fighter aircraft to operate systems so that they can concentrate their main attention on tactics. Here, plenty of money is available. Dr Laver remarked, in a regretful tone, that "the military market constitutes the major driving force behind this technology."

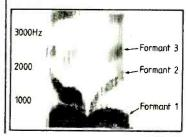
A second, less pressing group of applications are the "hands busy" tasks in industry that require data entry — inspection, quality control, package sorting. office machinery, computerised map-making, handling very dirty materials — where operating a keyboard can be very inconvenient. Japanese banks have been using speech recognition for some years to help counter staff deal with customers' enquiries, and now a Japanese ship-buillding firm is trying it for engine control in a coal-carrying vessel.

Aids for the disabled, such as voice control of wheelchairs, are a socially useful group of applications (see, for example, April 1984 issues, News, p.59). Finally, there are those applications which are not really necessary in any urgent sense but exploit the wide availability of the ordinary telephone as a cheap form of speech input/output. Of course, this has a mass-market potential for the electronics manufacturers. New automated services now being tried out include telephone directory and train timetable enquiries, telephone banking, voice actuated dialling using keywords like "Mother", and voice actuation of telephone switchboards for disabled operators.

Much of the current commercial equipment for speech recog-

By Tom Ivall

Fig.1. Spectrogram of spoken phrase "go away", showing formants. In some speech recognizers, spectrum analysis by filter banks provides acoustic information which subsequently has to be translated into linguistic/semantic data. (Horizontal scale is time; recording density is proportional to acoustic energy.)






Fig.2. The SR-128 connected-speech recognition system made by Marconi Space & Defence Systems uses a template-matching principle and has a maximum vocabulary of 240 words. Syntax can be applied to isolated keywords. Utterances can be up to 8s long and recognition response time is 50ms.

nition is in the form of desk-top or stand-alone units, of about the size of the Marconi SR-128 Speech Recognizer shown in Fig.2. There are also i.c. chips and chip-sets which can be built into other equipment. These include what are basically general-purpose signal processor, which the user programs with speech recognition algorithms (e.g. Intel, Texas Instruments), and more specialized chip sets (e.g. NEC) designed specifically for speech recognition.

How, then, does this commercial equipment cope with the extremely difficult speech recognition problems outlined above? It achieves practical results, with reasonable accuracy at reasonable cost, by offering only limited capabilities. The range of spoken language parameters to which it can respond is deliberately restricted in the design.

Vocabulary is limited, to perhaps several hundred words rather than the several thousand desirable. Some recognizers will work only on isolated words, with pauses separating them from the preceding and following words. Most commercial recognizers are 'speaker dependent': they will only work with one particular voice, the one that has been used to 'train' them. The spoken words must be carefully enunciated and acoustic background noise must not be allowed to interfere - a real problem in aircraft cockpits, for example.

Thus the ambiguity problem discussed above is just side-stepped: the words can have only one prescribed meaning, or nothing at all. Overall the result, in the words of Dr J. N. Holmes of the JSRU, is that "communication with machines by speech is at present pathetically trivial compared with speech communica-

tion between humans." And Dr M. J. Underwood, of the Alvey Directorate, argued that available products with limited capabilities "are not all that easy to use", the difficulties arising from the fact that the systems do not necessarily match the users' jobs, skill or experience.

Dr Underwood was issuing a general warning against the "facile argument" that, because speech is man's most natural form of communication, spoken communcation with computers and other machines must be worth doing. And J. Paterson of Logica joined him in the view that the problems of matching systems to applications were now more pressing than the purely technological problems of equipment design. Mr Paterson felt that a major goal in this applications task was minimizing access or transaction time, which was influenced by both the type of transaction and the error rate.

#### **Technology**

Most speech recognizers start with a signal processing section, which analyses the acoustic waveform of the spoken words. This is followed by a digital information processing section, basically programmed logic, which makes decisions about the linguistic/semantic meanings of the acoustic parameters presented to it, on the basis of some algorithm.

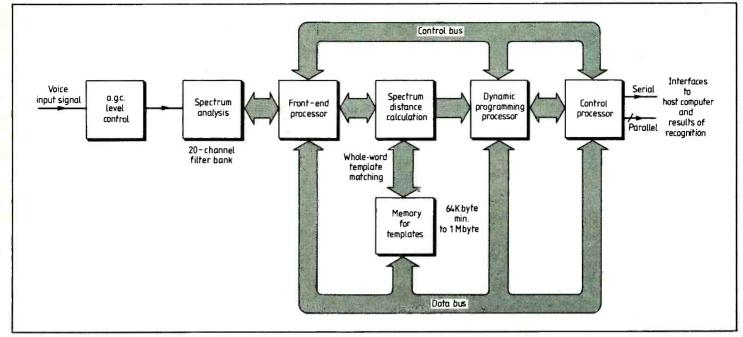
Dr Laver referred to a distinction that is often made, between systems based on the principle of 'template matching' and systems that extract specific phonetic features from the acoustic information. The important point here is that template matching — trying each input acoustic pattern, typically a whole word, against a vocabulary of stored reference

patterns - does not have to depend on any explicit theory of speech. The process would work just the same if the input and reference patterns were sound of dogs barking, whistles blowing or anything else that makes a noise. The basic simplicity of this template matching principle — and the fact that it can be used on continuous sequences of connected words as well as an isolated single words - makes it very attractive for use in commercial equipment. Its main drawbacks are that it tends to be speaker-dependent and limited in vocabulary. Dr Laver agreed with an American opinion that "template matching will not be able to attain human levels of performance.

The alternative principle, of extracting phonetic features, does, however, depend on explicit theories of speech. In general it uses phonemes — the smallest elements in speech sounds capable of indicating contrasts in meaning. Phonemes do not correspond simply to vowels and consonants. For example, the phonemes for 'p', 'i' and 't' in the word 'pit' are not the same phonemes as in other words using this vowel and these consonants, such as 'bit', 'pet' and 'pin'. The differences, mentioned by Dr Holmes as a particular problem in speech synthesis, are due to coarticulation: the sound of a driven vowel or consonant depends on articulatory movements necessary to form the vowels and consonants immediately before or after it.

The use of phonemes, as against whole words, allows great flexibility and a high level of performance, but it also introduces considerable difficulties. Basically, how are phonemes identified from the extracted acoustic features? To begin with, only some of the information in th speech signal is relevant to the recognition process. Parameters that are in fact relevant can include peak values, frequency of zero crossings, times between prominent peaks, the sum of squares of waveform values over a period of time and so on.

Time varying patterns of local peaks in power spectra — the formants in Fig.1 — are important clues to recogizing phonemes, especially their dynamic properties. Various electronic techniques being used include spectrum and cepstrum analysis, Fast Fourier Transforms, autocorrelation, and autoregression or linear



prediction. (See, for example, recent issues of *IEEE Trans. on Acoustics*, *Speech and Signal Processing.*)

Several lecturers agreed that the information processing stage, following feature extraction, will need much more research on how to use artificial intelligence in this field. Dr Laver pointed out that the Japanese were employing multi-disciplinary methods involving signal processing, computer technology, phonetics, linguistics, artificial intelligence and ergonomics to achieve very ambitious goals in a 100M dollar project up to the end of 1993. This would involve parallel processing at speeds of 40 million instructions per second in 1986 and 500 m.i.p.s. by 1989.

As an example of what is needed, Dr S. J. Young described work at Manchester University aimed at finding better forms of man-machine diologue than those controlled by the rather rigid and artifical 'menu' type of interaction. He recommended a "data driven" dialogue control and described a prototype system in which knowledge necessary to run an intelligent and flexible dialogue is encoded in special kinds of data structures.

The two meetings, however, revealed rather more about the technology of current template-matching systems. These have achieved good results mainly through th use of a very powerful algorithm based on dynamic programming. J. Wilson demonstrated the Marconi SR-128 speech recognizer using this tecnique and J. S. Bridle exlained the

broad principle. The Logica system shown in Fig.3 is based on dynamic programming and this algorithm is programmed into some i.c. chip sets.

matching In this method, between an input pattern and a stored reference pattern is achieved by an optimisation technique, while time-normalisation copes with one of the oldest problems in automatic speech recognition: the variability of speaking rate. This amounts to a non-linear variation of the timing of the input pattern for a word, or sequence of words, relative to the timescale of the reference pattern. With the dynamic programming algorithm, the timing differences between the two patterns are eliminated by dynamically distorting the time-scale of one to obtain maximum co-incidence with the

Dynamic programming — not to be confused with any kind of computer programming — is a mathematical technique used in optimisation problems and is useful where time-dependence and non-linearities are involved. For example, the control problem of steering a vessel to reach a desired destination by the optimum path (shortest or quickest) can be seen as a multi-stage decision process, in which the steering has to be repeatedly redecided along the route to counteract the non-linearities introduced by currents, wind and other perturbations.

Inventory control in a factory is another example of a multistage decision process. The inventory of a particular item depends on the previous day's inventory, the production quantity decision in the factory, and the random demand from customers. In general at each stage of a multistage decision process the current state or result is a dunction of (a) the state at the previous stage, (b) any action made by a decision, and (c) any random event that occurs.

In the template-matching speech recognizer, the two patterns, input and reference, are typically spectrum analyses produced by filter banks. The Fig.3 system, for example, uses a bank of 20 bandpass filters. The information produced has the parameters shown in Fig.1: energy/frequency with time.

Analogue digital conversion produces two patterns of stored digital data, which are compared. In Fig. 4 these two patterns, input (A) and reference (b), are shown in relation to each other as sequences of units called 'frames'  $(a_1, a_2 \dots \text{ etc. and } b_1, b_2 \dots \text{ etc.}).$ Each frame is a digital 'cross-section' of the spectrum analysis corresponding to a particular instant of time. If the A and B patterns were identical the curve relating them would be a straight line (a = b). In reality, the timing non-linearities make the curve a crooked one, such as the one shown, with its sequence of points,  $c_1$ ,  $c_2$  ... etc., indicating the timing differences between the patterns.

This curve is a function which maps the pattern A time-scale onto the pattern B time-scale — a 'time-scale distortion' function. The dynamic programming algo-

Fig. 3. This continuous-speech recognition system made by Logica is based on techniques developed at the JSRU. Using a template-matching dynamic programming algorithm, it has a vocabulary of 120 words expandable by extra storage to about 2000 words. Syntax and error correction strategies can be programmed in.

# SPEECH RECOGNITION

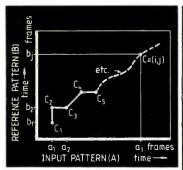


Fig. 4. In the dynamic programming algorithm for speech recognition, timing non-linearities in the input speech pattern relative to the reference (template) pattern are eliminated by distorting the time-scale of one relative to the other. In this graph, input and reference patterns consisting of spectrum analysis 'frames' are related to each other by a 'time-scale distortion' function.

rithm finds the optimum path for the curve in this multi-stage process, from the many paths possible — that is, the best correspondence between the timescales of patterns A and B. It does this by computing a 'score', which is the sum of th frame dissimilarities, called 'distances' (see Fig. 3), for the best way of aligning a given number of input frames with a given number of reference the reference patterns (templates), and the score giving the smallest sum is defined as the optimum path and the best match. This smallest sum is the residual, time-normalized 'distance' value - what remains after the timing differences between the two patterns have been eliminated.

The same dynamic programming principle can be single-word extended from template matching to matching sequences of connected words as in continuous speech. The Logica system in Fig. 3 has this ability, and J. Wilson of Marconi demonstrated the process in action on the SR-128 speech recognizer. An aid to correct recognition, built into both the Logica and Marconi systems, is the constraint of syntax — the normal order in which successive words are arranged in a given language. A set of word sequence rules is programmed into the recognizer and this reduced the number of word choices possible at any point in a phrase. This not only improves recognition accuracy but also reduced the amount of computation required.

Mr Bridle also presented some frames. This is computed for all results of speech recognition research on isolated words being done by P. K. Moore of the Royal Signals and Radar Establishment. This work aims at producing better word models by using stochastic series called Markov chains\*. Mr Bridle showed spectrograms of words which sound rather similar ("nine" and "five"; "league" and "leak") and therefore might be confused in automatic recognition systems. He said that the Markov modelling gave results in distinguishing between these than could be obtained by conventional comparison of the whole-word patterns.

> There was much lively discussion on the question of whether speech synthesizers should be made to sound 'natural' or decidedly machine-like. Some of the

demonstrations of synthesized speech were hardly distinguishable from human utterances, but one member of the audience declared roundly that he would always want to know whether he was speaking to a person or a machine. This was particularly important in large organizations where sometimes one never met face-to-face certain people one was dealing with! Another participant suggested that interactive speech interface systems should always use "jovial" sounding synthesized speech, while one-way announcement systems should have a "short and professional" manner.

Dr Laver felt that when manspeech interaction machine becomes commonplace we shall certainly have to consider the apparent 'personality' characteristics in synthesized voices. An unsuitable tone of voice could make a human operator react badly, depending on his particular life experience, and so be counter-productive. The jargon term 'user friendly' will certainly become much more pertinent than it is at present.

\* Named after A. A. Markov who published in 1913 a statistical study of digraphs in Pushkin's poetic novel (subsequently Tchaikovsky's opera) Eugene Onegin.

# LITERATURE RECEIVED

A company has been formed to offer a mail-order catalogue service for test and measuring instruments, with cables, connectors, kits and accessories. There is no minimum order and the catalogue is aimed at the small business and home constructor. Supercat Electronics Ltd, PO Box 201, St. Albans, Herts AL14EN. EWW 258

Over 1300 new products are included in the latest edition of the Verospeed catalogue, which in its 400 pages covers a total of 7500 products, telephone and computer connectors and cabling, keyboards, proximity and microswitches, a wide range of test equipment and many tools and accessories. Verospeed, Stansted Road, Boyatt Wood, Eastleigh, Hants SO5 4ZY. EWW 259

Weir Electronics have published an introductory leaflet outlining the capabilities of their display division which specializes in the design and manufacture of data display monitors. Described is a wide range of monochrome and colour video display modules with brief performance specifications. Weir Display Division, Durban Road, Bognor Regis PO22 9RW. EWW 260 Texas Instruments has published a Master selection guide on its semiconductor ranges. The 114-page guide gives outline data and packaging information on all TI components including memories, logic arrays, digital products, linear products, telecommunications circuits, opto-electronics, and power and small signal devices. Included are details of TI's latest products. Copies are available free from any TI distributor or by phoning TI at Bedford (0234) 223000. EWW 250

The extensive Cube range of Eurocards, rack-mounted computers and peripherals has been described in detail with extensive illustrations specifications and technical information in a 150-page catalogue. Development systems based on Eurocards are a speciality of the company and they produce direct, and often enhanced replacements for the Acorn range. A new range of Delegate/Unicube modules are designed for industrial and laboratory control. There is also an extensive range of add-ons for the BBC microcomputer. Control Universal Ltd, Unit 2, Anderson's Court, Newnham Road, Cambridge CB3 9EZ. EWW 251

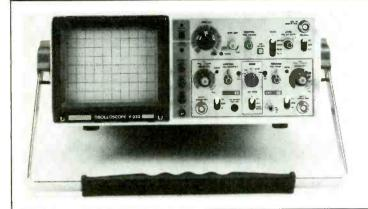
The specialist computer company, Unit C, has published a useful pocket-sized guide to its range of 68000 VME and Pascal-2 products. The guide describes the 68000 VME and Q-Bus hardware together with the Unix system III operating system and Pascal-2 supporting software. Development software is available for Unix/68000, DECRSX/PDP or DEC VMS/VAX hosts. Stand-alone 68000 target support can also be provided by means of the pSOS real time executive. Unit CLtd, Dominion Way West, Broadwater, Worthing, West Sussex. **EWW 253** 

A catalogue lists software available for Torch computers, from Torch themselves and from other software houses. Over 140 programs are listed for the computers which are networked Unix and CP/M compatible operating systems. By purchasing the Torch add-on, the programs are also available to users of the BBC micro. Torch Computers Ltd, Abberley House, Great Shelford, Cambridge CB2 5LQ. EWW 254

Ferranti Electronics has issued a colour brochure highlighting their new generation of power mosfets. The mosfets are suited to a wide range of switching and amplifying applications where high input impedance, high gain and fast switching is desired. The brochure gives basic mosfet information with the aid of clear diagrams, and there is a tabular selectors guide giving the range of devices on offer. Ferranti Electronics Ltd, Fields New Road, Chadderton, Oldham, Lancs OL9 EWW 255

A 16-page colour brochure gives full technical details of the recently-introduced Gould 5110 intelligent 100MHz oscilloscope system. The 5110 automates many oscilloscope measurements and has a built-in IEEE interface for use in automatic test systems. It is controlled by a keyboard/menu system. Numerous application examples are given and the instrument's operating modes and controls are clearly illustrated. Gould Design and Test Systems Division, Roebuck Road, Hainault, Ilford, Essex IG6 3UE. **EWW 256** 

# **Hitachi Oscilloscopes**



# performance, reliability, value and immediate delivery!

Hitachi Oscilloscopes provide the quality and performance that you'd expect from such a famous name, with a newly-extended range that represents the best value for money available anywhere.

V-212 V-222	20MHz Dual Trace 20MHz (illustrated)	V-209 V-509	20MHz Mini-Portable 50MHz Mini-Portable
V-203F	20MHz Sweep Delay	V-1050F	100MHz Quad Trace
V-353F	35MHz Sweep Delay	V-134	10MHz Tube Storage
V-422	40MHz Dual Trace		10MHz Digital
V-650F	60MHz Dual Timebase	VC-6041	40MHz Digital

Prices start at around £300 plus vat including 2 probes and 2 year warranty. We hold the range in stock for immediate delivery

For colour brochure giving specifications and prices ring (0480) 63570 Thurlby-Reltech, 46 High Street, Solihull, W. Midlands, B91 3TB

CIRCLE 56 FOR FURTHER DETAILS.



manufactured in Britain

Black**\***Star

# **FUNCTION GENERATOR** 0.1Hz-500kHz

- Sine, Square, Triangle, TTL output
- Typically 0.02Hz 700kHz
- 7 switched ranges with coarse and fine frequency controls
- ± 30V output capability
- Accuracy typically 1% of rangè
- Variable DC offset
- External A.M. facility
- External sweep facility
- Short circuit protection all outputs

JUPITER 500 (inc. P & P and VAT) £128.80

Colour leaflet with specifications and prices available from:

BLACK STAR LTD, (Dept. NW ) 9A Crown Street, St. Ives, Huntingdon, Cambs. PE17 4EB, England. Tel: (0480) 62440 Telex: 32339

CIRCLE 006 FOR FURTHER DETAILS

# In these testing times # the minutes



RTT comtest

ensures testing and calibrating to the highest specifications demanded by modern radio communications systems. Interactive instruments. semi automatic in operation, ensure faster, more efficient system testing, reduce servicing costs and downtime whilst improving communications quality and reliability.

is designed, manufactured and serviced by RTT, a Division of a major UK Electronics Group with 30 years experience of manufacturing to Government quality standards. New enhanceable features are continually being added which ensure the system never becomes outdated.

Features include: • 1.7 GHz version • Selcall/Pilot Tone Testing • 300W Power Meter • Sinad Meter • Full Duplex Testing • Fully protected • Small / Lightweight / Portable

● 12V for field use ● Automatic Tuning Off Air and Adjacent Channel Power Measurement





RTT Division of Hanworth Enterprises Ltd, Enterprise House, Central Way, North Feltham Trading Estate, Feltham, Middx. TW14 ORX. Tel 01-844 1811. CIRCLE 49 FOR FURTHER DETAILS.

# **UNISELECTORS TYPE 2 SERIES**



Uniselectors are designed to meet the requirements for mechanisms having long life and dependability. They are approved by British Telecom and used extensively by them.
Uniselectors can be supplied with double-ended

wipers giving two appearances of 25 points per revo-lution. 4, 6, 8, 10 and 12 level uniselectors can also be supplied with single-ended wipers, connected in adjacent pairs which give 2, 3, 4, 5 and 6 complete circuits of 50 points per revolution respectively. Wipers may be bridging or non-bridging and can be adjusted for position on bank contacts independently of mechanism adjustments.

Also in stock: Miniature Uniselectors, 3000 Type Relays, Carpenter Polarised Relays, High Speed Relays, Transformers, 2000 and 4000 Type Selector Mechan-

As one of the few remaining suppliers of Strowger components in the U.K. we would welcome your enquiries and look forward to discussing your needs.

**Cynpex Ltd**Telecommunication component factors
Unit 3, Argyle Way, Stevenage, Hertfordshire SG1 2AD
Telephone (0438) 352497/352326. Telex 825617

CIRCLE 44 FOR FURTHER DETAILS.

# VIDEO TERMINAL BOARD



🔭 80 characters × 24 lines 🤺



Requires ASCII encoded keyboard and monitor to make fully configurable intelligent terminal. Uses 6802 micro and 6845 controller. Program and character generator (7 × 9 matrix with descenders) in two 2716 EPROMs. Full scrolling at 9600 baud with 8 switch selectable rates. RS232 interface.

Bare board with 2 EPROMS and program listing -£48 plus VAT. Send for details or CWO to:



A M Electronics Wood Farm, Leiston, Suffolk IP16 4HT Tel: 0728 831131

CIRCLE 33 FOR FURTHER DETAILS.

# **ELECTRONIC POWER UNITS**

FOR XENON ARC AND MERCURY ARC LAMPS UNITS AVAILABLE FOR LAMPS RANGING FROM 75 TO 6500 WATTS.

Lamp housings and lens systems manufactured as standard off the shelf models or to specific design.



K. T. Manners Design Ltd.

P.O. Box 936, London, W4 4NW Telephone: 01-994 7155. Telex: 28604

CIRCLE 57 FOR FURTHER DETAILS.

# It's easy to complain about an advertisement. Once you know how.

One of the ways we keep a check on the advertising that appears in the press, on posters and in the cinema is by responding to consumers' complaints.

Any complaint sent to us is considered carefully and, if there's a case to answer, a full investigation is made.

If you think you've got good reason to complain about an advertisement, send off for a copy of our free leaflet.

It will tell you all you need to know to help us process your complaint as quickly as possible.

The Advertising Standards Authority.

If an advertisement is wrong, were here to put it right.

ASA Ltd, Dept 1 Brook House, Torrington Place, London WC1E 7HN

This space is donated in the interests of high standards of advertising.



# PM COMPONENTS LTD

ALVE & COMPONENTS SPECIALISTS

# **PHONE** 0474 813225 3 LINES

# P. M. COMPONENTS LTD SELECTRON HOUSE, WROTHAM ROAD MEOPHAM GREEN, MEOPHAM, KENT DAI3OQY

TELEX 966371 PM COMP



E99CC 8.50   FB85   S50   G8902   1.00   PCCB80   0.80   1.45 00   UV41   3.50   3.47109B   11.00   6BHB   1.50   6SS7   1.95   384-E7   4.50   6983B   6.99   6.99   6.99   FB85   1.50   G231   1.00   PCCB80   0.85   0V3-125   49.50	A1998   11.50	HY90	PCL85 0.86 PCL86 0.86 PCL86 0.86 PCL80 1.60 PCL806 0.80 PCL806 0.80 PCL806 0.90 PCL806 0.9	RG4-1000	VU29	3CX3 2.50 3CY5 1.50 3CY5 1.50 3CY6 4.50 4CX250B 1.T.T. 4CX250	68W4 5.35 68W6 4.00 68W7 4.00 68W7 3.50 66W7 3.50 66W7 3.50 66W7 3.50 66W8 3.50 66W7 3.50 66W7 3.50 66W7 3.50 66W7 3.50 66W7 3.50 66W7 3.50 60W8 3	7Y4	95A1 108C1 108C1 108C1 108C2 150B2 150B3 130B3 130B3 130B3 170B3 1807 170BA 1715A 170BA 1715A 170BA 1715A
H47-4K7 0.18 0.30 0.30 0.16 0.17 0.18 0.16 0.17 0.18 0.18 0.18 0.18 0.18 0.18 0.18 0.18	DL93 1.10 ECH81 0.65 GC10/4E 1 DL94 2.50 ECH83 0.78 GC12/4B 1 DL96 2.50 ECH83 0.78 GC12/4B 1 DL96 2.50 ECH83 0.78 GC12/4B 1 DL96 2.50 ECH83 0.78 GC12/4B 1 DL91 1.50 ECL80 0.60 GD712/0M DM160 2.75 ECL82 0.65 GM10 1 DY91 1.50 ECL80 0.60 GM10 1 DY91 1.50 ECL80 0.65 GM10 1 DY91 1.50 ECL80 0.69 GM10 1 DY96/47 0.65 ECL84 0.74 GM10G GM10 1 E80F 1.50 ECL84 0.74 GM10G GM10 1 E80F 1.50 ECL85 0.69 GM10 1 E80F 1.50 ECL85 0.69 GM10 1 E80F 1.50 ECL86 0.69 GM10 1 E80F 1.50 EF43 3.50 GT1C 1 E83C 3.50 EF53 1.10 GT1C/5C GM10 1 E83C 3.50 EF54 3.50 GT1C/5C GM10 1 E83C 3.50 EF55 4.96 GM20 GT16/5C GM10 1 E83C 7.95 EF86 0.55 GM20 GM10 1 E80F 7.95 EF88 0.55 GM20 GM20 1 E80C 7.95 EF88 0.55 GM20 GM20 GM20 GM20 GM20 GM20 GM20 GM20	0 C3 1.50 0 C3 1.70 0 C3 1.70 0 C3 1.70 0 C4 1.00 0 C5 1.70 0 C7 1	Section   Sect	UBC81 1.50 UBF89 0.60 UBL21 1.75 UC92 1.20 UC92 1.20 UCC84 0.70 UCC85 0.60 UCF80 1.00 UCF80 1.00 UCH21 1.20 UCH41 1.20 UCH42 1.55 UCH81 0.65 UF81 1.80 UF81 1.85 UF81 1.85 UF81 1.85 UF82 1.85 UF83 2.50 UF89 2.50 UF89 2.50 UF8 1.80 UF89 2.50 UF8 1.80 UF89 2.50 UF8 1.80 UF8 2.50 UV41 3.50 US4 1.85 UV5 2.50 UV7 8.00 UV41 3.50 V240C/2K V241C/1K V240C/2K V241C/1K V250.00 V240C/2K V241C/1K V250.00 V240C/2K V241C/1K V250.00 V240C/2K V250.00	174 0.70 105 105 105 106 107 107 108 108 109 109 109 109 109 109 109 109 109 109	6AR8 3.95 6AS5 1.50 6AS56 1.50 6AS56 1.50 6AS76 7.50 6AT8 1.75 6AU4 2.00 6AU6 0.75 6AW6 0.75 6AW6 1.50 6BAG 1.50 6B	6LF6 4.50 6LO6 4.95 6N7 7 2.50 6N7GT 1.50 6P15 1.50 6P28 2.00 6P28 2.00 6O7 1.20 6S2A 1.50 6S5A 1.50 6S5A 1.50 6S5A 1.50 6S5A 1.50 6S5A 1.50 6SC7	30765 0.95 307611 1.00 307612 1.35 3076113 1.10 3076114 1.25 3001 0.45 30011 0.45 30011 0.60 300117 0.60 300117 0.60 300118 0.60 300118 0.60 300118 1.00 300118 1.00 300118 1.00 300118 1.00 300118 1.00 300118 1.00 300118 1.05 300118 1.05 300118 1.05 300118 1.05 300118 1.05 300118 1.05 300118 1.05 300118 1.05 300118 1.05 300118 1.05 300118 1.05 30018 1	6060 6062 6063 6064 6067 607 6080WA 6096 6132 1 6136 61468 6157 6201 6217 6350 6356 6356 6356 637 7027 7027 7027 7027 7027 7029 7183 7199 7194 7586 1 7587 7558 1 7587 7587 7588 8042 8136 8042 8136 8245 8042 8136 8245 8012 8147 9001

CIRCLE 35 FOR FURTHER DETAILS.

# 01-452 1500 Technomatic Ltd 01-450 6597

# **BBC Micro Computer System** ACORN COMPLETED SYSTEMS

# OFFICIAL DEALER

Please phone for availability



## ALL PRICES EXCLUDE VAT.

Please add carriage 50p unless indicated as follows: (a) £7 (b) £2.50 (c) £1.50 (d) £1.00

	ACURN COMPUTER STSTEMS	
	BBC Model B	£348.00a
	BBC Model B + Econet	
	BBC Model B + DFS.	
	BBC Model B + DFS + Econnet .	
	Acorn Electron	2405.00a
3	BBC Teletext Receiver	£195.00a
A		
ı	UPGRADE KITS	
1	A to B Upgrade Kit	£75.00d
	Installation	£15.00
	DFS Kit	£95.00d
	Installation	
	Econet Kit.	
	Installation	
	Speech Kit	£47 00d
	Installation	
	motaliation	L 10.00
	BBC FIRMWARE	
	1.2 Operating System	C7 F04
:	Basic II Rom	
	View Word Processsor Rom	
	Wordwise W/P Rom	£34 00c

Beebpen W/P Rom	£38.00c	
BCPL ROM + Disc		
Disc Doctor Utility Rom.		
Termi Emulator Rom		
ULTRACALC Rom (BBC Publications).	£65.00c	
Gremlin debug Rom		
Computer Concepts Graphics Rom		
EXMON.		
TOOLKIT	£20.00d	
Printmaster Rom	£30,00c	
Communicator Rom		
Communicator Home	200.000	
BBC COMPATIBLE 5.25" DISC DRIVES	:	
(All include cables, manual + format	disc)	
(All include cables, manual + format 100K (40 Track)	disc) £140.00a	
(All include cables, manual + format 100K (40 Track) 100K (40 Track) with psu. 200K (40/80 Track)	disc) £140.00a £165.00a £175.00a	
(All include cables, manual + format 100K (40 Track) 100K (40 Track) with psu. 200K (40/80 Track)	disc) £140.00a £165.00a £175.00a	
(All include cables, manual + format 100K (40 Track) 100K (40 Track) with psu. 200K (40/80 Track) 200K (80 Track) with psu	disc) £140.00a £165.00a £175.00a £210.00a	
(All include cables, manual + format 100K (40 Track) 100K (40 Track) with psu 200K (40/80 Track) 200K (80 Track) with psu 400K (80 Track DS)	disc) £140.00a £165.00a £175.00a £210.00a £195.00a	
(All include cables, manual + format 100K (40 Track) 100K (40 Track) with psu 200K (40/80 Track) 200K (80 Track) with psu 400K (80 Track DS) 400K (80 TDS) with psu	disc) £140.00a £165.00a £175.00a £210.00a £195.00a £225.00a	
(All include cables, manual + format 100K (40 Track) with psu. 200K (40 Track) with psu. 200K (40/80 Track). 200K (80 Track) with psu. 400K (80 Track DS). 400K (80 TDS) with psu. 2×100K (40 Track) with psu. 2×100K (40 Track) with psu.	disc) £140.00a £165.00a £175.00a £210.00a £195.00a £225.00a £320.00a	
(All include cables, manual + format 100K (40 Track) 100K (40 Track) with psu 200K (40/80 Track) 200K (40/80 Track) 200K (80 Track) with psu 400K (80 Track DS) 400K (80 TDS) with psu 2×100K (40 Track) with psu 2×200K (40/80 Track) with psu 2×20K (40/80 Track) with	disc) £140.00a £165.00a £175.00a £210.00a £195.00a £225.00a £320.00a £400.00a	
(All include cables, manual + format 100K (40 Track) with psu. 200K (40 Track) with psu. 200K (40/80 Track). 200K (80 Track) with psu. 400K (80 Track DS). 400K (80 TDS) with psu. 2×100K (40 Track) with psu. 2×100K (40 Track) with psu.	disc) £140.00a £165.00a £175.00a £210.00a £195.00a £225.00a £320.00a £400.00a £420.00a	

40/80 Track Switching Module.....£30.00c

Single Disc Cable £6.00d	
Double Disc Cable. £8.50d	
Discs/Pkt of 10 WABASH3M	
DISUS/FRI UI IU WADASH SIVI	
40T SS/SD. £14.00 £16.00c	
40T DS/DD	
80T SS/DD £24.00 £26.00c	
80T DS/DD £26.00 £30.00c	
Life Time Warranty on 3M Discs	
CALL THE MALIANTA OIL SIN DISCS	
3" Double Sided Disc Each £4.50c	
FLOPPICLENE Drive Head Cleaning Kit £14.50c	
Disc Library Case £2.50d	
Disc File Case 30/40 £8.00c	
Disc Lockable Case 30/40 £15.00c	
Disc Lockable Case 60/70 £27.00b	
SOFTWARE	
ACORN/MERLE BUSINESS SOFTWARE	
GEMINI Leisure — Full Range	
ACORNICOET Full Bases	
ACORNSOFT — Full Range	
ACORN LANGUAGES including BCPL,	
LISP	
FORTH with Manuals	
BBCSOFT — Full Range	
PROGRAM POWER — Full Range	
PROGRAMIPOWER — Full hailige	
ACORNSOFT (Electron) — Full Range	
BEEBUGSOFT - Full Range	

# **TORCH Z80 DISC PACK**

The proven upgrade for the BBC Micro. Comprising 2 × 400K disc drive, 280 processor with 64K of memory, and a CP/M comp atible operating system, it opens up the vast range of CP/M software, including advanced languages, scientific and business applications. The system is supplied complete with the PERFECT software range including PERFECT WRITER, PERFECT SPELLER, PERFECT CALC, and PERFECT FILE. Full TORCHNET software is also supplied allowing access to information, and communication, between up to 254 upgraded BBCs.

# NEW TORCH Z80 PACK PRICE £699. SOFTWARE PACKAGE INCLUDES Z80 BASIC

Phone for details about the 20Mbyte Hard Disc Pack, and the 68000 Hard Disc Pack with UNIX Operating System.

NOW AVAILABLE — The TORCH Z80 SECOND PROCESSOR CARD—for those who already have suitable disc drives. The card is supplied with all the free software, as detailed above, presenting a very attractive package. £299.

#### ACORN IEEE INTERFACE

full implementation of the IEEE-488 standard, providing computer control of compatible scientific & technical equipment, at a lower price than other systems. Typical applications are in experimental work in academic and applications are in experimental work in academic and industrial aboratories. The interface can support a network of up to 14 other compatible devices, and would typically link several items of test equipment allowing them to run with the optimum of efficiency. The IEEE Filing System ROM is supplied. £282.

#### BOOKS

We have a large selection of books on the BBC and other titles. Please ask for details. No VAT on books.

# ★ ★ ATTENTION ★ ★

All prices in this double page spread are subject to change without notice.

## 'TIME-WARP' REAL-TIME-CLOCK/CALENDAR

A low cost unit that opens up the total range of Real-Time applications. With its full battery backup, possibilities include an Electronic Diary, continuous display of 'on-screen' time and date information automatic document dating, precise timing & control in scientific applications, recreational use in games etc — its uses are encless and are simply limited by one's imagination. Simply plugs into the user port — no specialist installation required — No ROMS. Supplied with extensive applications software. Please phone for details. £29.00 + £2.50 carriage.

## **PRINTERS**

EPSONFX-80	£350.00a
EPSONRX-80 FT	£250.00a
EPSONFX-100	£450.00a
EPSON DX-100	£460.00a
Printer Sharer + Cable Set	£88.000
SEIKOSHAGP 100A	£160.00a
JUKI 6 100 Daisy wheel	£350.00a
MCP40 Col. Printer/Plotter	£120.00a
Grafpad Graphics Tablet	£1250



## ACCESSORIES

Parallel Printer Lead	L IU.	JUU
Serial Printer Lead	£8.	.00c
Epson Serial Interface 2K 8148	£60.	.00c
Epson Serial Interface 8143	£50.	.00c
NEC Serial Interface	£42	.000
Epson Paper Roll Holder	£17.	.00c
FX-80 Tractor Attachment	£37.	.000
PAPER Fanfold 2000 sheets	£13.	.50b
Ribbon MX80/RX80/FX80	£6	.500

#### MONITORS

Microvitec 1431 14" RGB Std Res £195.00a
Microvitec 1431PS 14" RGB/PAL + Sound £225,00a
Microvitec 1451 14" RGB Med Res £229.00a
Microvitec 1441 14" RGB Hi Res £420.00a
Microvitec 2031 20" RGB Std Res £287.00a
KAGA Vision 112" RGB Med Res£230.00a
KAGA Vision II Hi Res£260.00a
KAGA Vision III 12"RGB Super Hi Res £358.00a
KAGA 12" Green Hi Res £106.00a
SANYO DM8112CX 12" Green Hi Res £99.00a
KAGA RGB Lead
BNC Green Screen Monitor Lead £3.50d

#### CASSETTE RECORDERS

SANYO DR 101 Data Recorder	£34.00b
Datex Slim Line	£24.00c
BBC Tape Recorder	£28.50b
Cassette Lead	£3.00d
HOBBIT Floppy Tape	£135.00b
HOBBIT Zero Memory Option	£25.00d
Computer Grade C-12 cassette	£0.50d
Computer Grade Cassette 10 off	£4.50c
Phillips Mini-data cassette	£3.00d

# **SMARTMOUTH:**

The original 'infinite speech'. Still the best.

The original 'infinite speech'. Still the best. A ready built totally self contained speech synthesiser unit, attractively packaged with built-in speaker, AUX output socket etc. — no installation problems! It allows the creation of any English word, with both ease and simplicity, while, at the same time being very economical in memory usage. You can easily add speech to most existing programs. Due to its remarkable infinite vocabulary, its uses spread throughout the whole spectrum of computer applications — these include industrial, commercial, educational, scientific, recreational etc. No specialist installation — no need to open your computer, simply plus into the user port — and tional etc. No specialist installation — no need to open your computer, simply plugs into the user port — and due to the simple software, no ROMS are needed. SMARTMOUTH is supplied with demo and develop-ment programs on cassette, and full software instruc-tions. £37 + £2.50 carriage.

## **EPROM ERASERS**

UV1T Eraser with built-in timer and mains indicator. Built-in safety interlock to avoid accidental exposure to the harmful UV rays. It can handle up to 5 eproms at a time with an average erasing time of about 20 mins. £59 +

1 as above but without the timer. £47 + £2 p&p.

# EPROM PROGRAMMER:

A fully self-contained mains-powered Menu Driven Software provides user friendly A fully self-contained mains-powered eprom programmer housed in an attractive finished case, it is able to program 2716, 2732/32A, 2764 & 27128's in a single pass, it is supplied with vastly superior software when compared to any currently available similar programmer. In addition to nor-mal eprom programmer, we use now.

Menu Driven Software provides user friendly options for programming the eprom with: a) Basic programs. b) Ram resident programs. c) Any other program. Programmer can read, blank-check, program & verify at any address/addresses on the Eprom. Personality selection is simplified by a single many swift.

Programming voltage selector switch.
Full Editor with ASCII Disassembler, allowing direct

- modification of memory data in HEX or ASCIL. Continuous display of time left for completion of
- proramming.

  Continuous display of current addresses as they are being programmed.

The programmer comes complete with cables, software

& operating manual. £89 + £2.50 carriage. Software on disc £2 extra.

# CONNECTOR SYSTEMS

# I.D. CONNECTORS

mal eprom programming, you are now able to load your favourite basic pro-

grams onto eprom.

	(Speedblo	ock Type	)
No of	Header	Recep-	Edge
ways	Plug	tacle	Conn.
10	90p	85p	120p
20	145p	125p	195p
26	175p	150p	240p
34	200p	160p	320p
40	220p	190p	340p
50	235p	200p	390p

#### **D CONNECTORS**

No. of ways 9 15 25 37 Solder 80p 105p 160p 250p Angled 150p 210p 250p 365p Angled 150p 270p 250p 365p FEMALE

Solder 105p 160p 200p 335p Angled 165p 215p 290p 440p Hoods 90p 85p 90p 100p IDC 15-way plug 340p. Socket 450l IDC 25-way plug 385p Socket 450l

#### **TEXTOOL ZIF** SOCKETS 28-pin £8.00

**DIL SWITCHES** 4-way 70p 6-way 100p

## JUMPER LEADS

# 24" Ribbon Cable with Headers

14-pin 16-pin 24-pin 40-pin 145p 165p 240p 350p 210p 230p 345p 540p 24" Ribbon Cable with Sockets 20-pin 26-pin 34-pin 40-pin 160p 200p 280p 300p 290p 370p 480p 525p

Ribbon Cable with D. Conn 25-way Male 500p Female 550p

# **RS 232 JUMPERS**

(25-way D)
24" Single end Male....
24" Single end Female.
24" Female-Female
24" Male-Male
24" Male-Female. £5.25 £10.00 £9.50 £9.50

# **DIL HEADERS**

16pin 24pin 40pin 110p 150p 225p

# **AMPHENOL**

**EURO** 

CONNECTORS

DIN 41612
2×32-way St. Pin 230p 275p
2×32-way St. Pin 275p 320p
3×32-way St. Pin 260p 300p
3×32-way Ang. Pin 375p 400p
1 DC Skt A + B 275p A + C 350p

For 2 x 32-way please specify spacing (A + B, A + C)

TEST CLIPS 14-pin 375p 16-pin 400p 40-pin £10.30

DIN 41617 21-way 31-way

# CONNECTORS 36-way plug Centronics £5.25 £5.25

36-way socket Centronics £5.50 24-way plug IEEE £5.00 24-way socket IEEE £5.00 PCB Mtg Skt Ang pin 24-way £6.00. 36-way £6.50 £4.75 £4.75

#### RIBBON **CABLE**

(Grey/meter) 10-way 16-way 20-way 26-way 34-way 40-way 50-way 64-way

#### **EDGE** CONNECTORS

COMMITTE	1011	J
	0.1	0.156
2x6-way (Commodore)		300p
2x10 way (Commo-		
dore)	150	
2×12-way (Vic 20)		350p
2×18-way		140p
2×23-way (ZX81)	175p	220p
2×25-way	225p	220p
2×28-way (Spectrum)	200p	
2x36-way	250p	
1×43-way	260p	
2x22-way	190p	
2×43-way	395p	
1×77-way	400p	500p
2x50-way (\$100conn)	600p	

**ELECTRONICS & WIRELESS WORLD JUNE 1984** 

74 SERIES 1 74278 370p	74LS292 900p   4021 80p	LINEADIO	COMPLITED COMPONENTS
7400   POA100p   74278   370p   7400   FOA100p   74283   170p   7403   FOA100p   74283   170p   7403   FOA100p   74283   170p   7405   FOA100p   74283   140p   7406   FOA100p   74283   140p   7406   FOA100p   74283   140p   74283	74LS293 120p 4022 50p 74LS297 900p 4024 50p 74LS299 150p 4025 30p 74LS299 250p 4026 100p 74LS299 250p 4026 100p 74LS324 300p 4027 50p 74LS324 250p 4029 90p 74LS352 150p 4031 160p 74LS355 150p 4031 160p 74LS356 100p 4036 200p 74LS368 100p 4036 80p 74LS398 400 4040 80p 74LS398 400 4040 80p 74LS467 20p 4051 80p 74LS467 20p 4051 80p 74LS467 20p 4052 80p 74LS560 700p 74LS608 700p 4054 80p 74LS612 1900p 4059 90p 74LS612 1900p 4059 90p 74LS612 1900p 4069 90p 74LS612 1900p 4069 90p 74LS612 1900p 4069 90p 74LS643 300p 4073 30p 74LS644 350p 4073 30p 74LS648 80p 4073 30p 74LS648 80p 4074 30p 74LS649 80p 74LS649 80p 4077 30p 74LS649 80p 74LS649 80	AD7581 615 LM386 90p SF96364 800p AV3-003 200p LM389 120p SN75489 400p AV1-5059 99p LM389 180p SN75489 400p AV3-1270 750p LM389 180p SN75489 400p AV3-130 300p LM389 180p AV3-130 150p LM380 150p LM380 150p LM380 150p AV3-130 150p LM380 15	BIOSICE   650p   5901   5252   520
74116 220p 74LS125 90p 74118 200b 74LS126 90p 74119 300p 74LS132 90p 74121 90p 74LS136 75p 74122 100p 74LS138 120p 74123 150p 74LS138 120p 74126 100p 74LS147 220p 74126 100p 74LS147 220p 74126 120p 74LS145 100p 74136 120p 74LS151 100p 74136 90p 74LS153 100p 74141 180p 74LS155 100p 74141 180p 74LS155 100p 74141 450p 74LS155 140p	74885 450p 4511 75p 74816 180p 4512 75p 748112 150p 4513 140p 748113 120p 4514 130p 748114 120p 4515 130p 748114 120p 4516 75p 748132 120p 4516 75p 748133 100p 4518 75p 748138 180p 4519 75p 748138 180p 4520 75p 748140 100p 4521 125p 748151 200p 4522 90p 748153 200p 4526 90p 748153 200p 4526 90p 748153 300p 4527 90p	LM3989	LOW PROFILE SOCKETS BY TI

# **IECHNOMATIC LTD**

MAIL ORDERS TO: 17 BURNLEY ROAD, LONDON NW10 1ED SHOPS AT: 17 BURNLEY ROAD, LONDON NW10 (Tel: 01-452 1500, 01-450 6597. Telex: 922800) 305 EDGWARE ROAD, LONDON W2

# PLEASE ADD 50p p&p & 15% VAT (Export: no VAT, p&p at Cost)

Orders from Government Depts. & Colleges etc. welcome.



Detailed Price List on request.

Stock items are normally by return of post.




# NEW LIGHT ON MULTIMETER

An optional feature of the new Philips PM 2518 Multimeter is a low-power electroluminescent strip which acts as a back light for the large l.c.d. The display is automatically illuminated when the ambient light level is too low. This enables the use of the meter in dark and awkward places such as testing equipment on site and in photographic darkrooms. The backlight also switches itself off automatically if no reading has been taken for 30s. With the back light illuminated, the meter still has a battery life of some 200 hours.

The meter uses a microporcessor linked to other i.cs internally by the Philips/Intel I<sup>2</sup>C (inter integrated circuit) bus. An I<sup>2</sup>C adaptor will be offered as an option which will allow users of the meters to carry out maintenance and calibration tests with the meter interfaced to a computer.

Facilities offered by the meter are claimed to match those of many bench multimeters. It is autoranging and offers a basic d.c. accuracy to within 0.1%. Alternating voltage and current measurements are true r.m.s. Voltage measurements are up to 1kV and (with a special high current probe) current measurements are up to 30A. Resistance range is between  $1k\Omega$ and  $100M\Omega$  with a resolution in the  $1k\Omega$  range of  $100m\Omega$ . There is also a diode test facility, a dB scale, a bleeper output for continuity testing which also acts as a warning if any range is exceeded. Temperature readings between -60 and 200°C are possible with an optical temperature probe. There is very little bandwidth (10Hz to 100kHz) for a.c. measurement which combined with the true r.m.s. reading is very suitable for audio measurement. Bandwidth may be increased further with h.f. probes, up to 1GHz. Safety test leads are provided which are unaffected by, for example, burning with a soldering iron. A wide range of optional accessories are available including the various probes mentioned above. The basic costs £165; with back light it comes to £199. Pye Unicam Ltd, York Street, Cambridge CB1 2PX. **EWW 210** 



# **EPROM ERASERS**

Three new low-cost eprom erasers have been designed for use in the laboratory, classroom and by the hobbyist. All three versions use a simple drawer construction for easy access. The drawer is lined with high-density anti-static foam to hold (depending on the model) 20 or 40 devices to be erased at one time. A low-power light source has been selected to keep the unit cool while emitting the correct level to the eproms. The tube is fully enclosed. Unit 82 for 20 devices costs £31.25, 84 takes 40 devices and costs £44.95 and for a further £10. Unit 84T may be purchased and this includes a timeswitch to prevent over-cooking the chips. Time is variable between 10 and 30 minutes. An I.e.d. indicates when the unit is working. J. P. Designs, 37 Oyster Row, Cambridge CB5 8LJ. **EWW 211** 


# INDUSTRIAL CONTROLLER

A single board computer based around a 6809 processor has been especially produced to suit the needs of the engineer and process designer. The 6809 has a wealth of readily available software and programs may be developed quite easily for a particular application. This single Eurocard may be interfaced with the Acorn/BBC computer, which may then be used as a development system for the software that will run on the controller. The system may be used to write programs in the control language PL9, or any of a number of languages including BCPL, Pascal, Cor assembler. The use of the board is very flexible and the memory map of the system can be redefined to any preferred configuration. The control board can address up to 64K of read/write memory, ideal for applications where real-time data storage is required. The board incorporates battery back-up circuitry and there are two sockets for eight-bit memories such as eproms up to 16K, or 8K c.mos or n.mos read/write memories.

Thus its capabilities range from a device with 32K of rom

and 32K of ram or just 4K of rom and 56K of ram or in a minimal configuration of 4K rom and 2K of ram. So superfluous functions may be removed, thus cutting the cost of the controller card. The on-board versatile interface adaptor provides two 8-bit parallel t.t.l.-level i/o ports with protocol control lines and there are a pair of interval timers for real-time interrupts. The v.i.a. communicates with the outside world through a 26-way connector. Microprocessor control, data and address lines are available through a 64-way edge connector and not only will this connect to a host computer but may also be used to connect

other cards such as extra digital i/o, a-to-d and d-to-a converters. opto-isolated mains switches and any other Acorn-bus compatible circuits. The board may also be used as a second processor for the Acorn/BBC computer by way of an interface board and may then be used to run Flex software. The basic price for the 6809 board is £229, another £20 will get you the 6809-to-BBC interface, software on floppy disc to link the BBC and 6809 is £10 and also on disc is an unconfigured Flex with assembler and editor and full operational manual for £130. Cambridge Microprocessor Systems Ltd, 11 St. Margarets Road, Girton, Cambridge CB3 OLT. **EWW 212** 





# BUILD A 16-BIT CONTROLLER

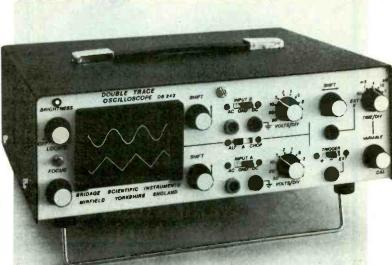
A microcomputer dual-processor controller card is built around the Motorola 68000 and 68701 processors. It feature on-card eprom (up to 32Kbytes) and ram (16Kbytes), a real-time clock, serial RS232 interface and a parallel printer port. The card is designed to the G64 bus specification and comes on an extended Eurocard. This card may be combined with a 256Kbyte memory card and a dual-density disc controller to form the SAT-16 computer system. The control system gives four selectable data transmission rates, an on-card self test that is carried out each time there is a power reset, direct memory access operation and is easily expandable. Interfacing to the G64 bus is provided by tri-state buffers, data transfers are asynchronous for off-card memory and on-card resources but synchronous for peripherals. Any existing eight-bit peripheral which is G64 compatible may be used directly with the Sat-16 card.

The 68701 contains software programmed within it that provides the user with the normal communications dialogue with its co-processor the 68000 and a number of user commands. The software is installed within the 68701 at manufacture but may be modified, although a 68701 programmer is needed for this.

The system is aimed at giving would-be 16-bit users a system at

# LOW-COST OSCILLOSCOPE

This general purpose, dual-trace oscilloscope costs £225 and is made by Bridage, in Skipton, N. Yorkshire. The DB242 has been specially developed to cater to the needs of educational and industrial laboratories, and test and service bays. Small in size and portable, the oscilloscope is also suitable for radio, tv and hi-fi maintenance. Ease and speed of use have been considered important in producing an instrument which the makers claim is easy to understand and yet versatile. The display has a medium-persistance phosphor on a 60 by 50mm screen which has a calibrated graticule. There is a trace location button and an auto brightline triggering system. Sensitivity can be varied from 50mV/cm in independent



switched sequences for each channel. Sweep speeds can be varied from 1µs/cm to 0.2s/cm using a calibrated switch. The scope complies with British and EEC safety standards and has been made with safety in mind. A

cheaper single-trace version with the same general specification costs £195. Bridage Scientific Instruments Ltd, 63 High Street, Skipton, North Yorks. BD23 1EF. EWW 231

# LOGIC ANALYSER FOR HOME MICRO

An add-on unit which turns the Acorn/BBC computer into a logic analyser is available. The Hawk 3210S is controlled from the computer's keyboard and provides 32 t.t.l. or variable threshold input channels. The computer with disc drives, monitor and printer is used to provide diagnostic processing, display, recording and hard copy facilities. Once data has been recorded on disc it can be processed by the computer as the requires.

Each channel captures 1024 samples, including any glitches, timed by an internal clock programmed to run at 10MHz, or by an external clock. Triggers may be programmed in binary, octal, hex, decimal or ASCII for each channel and pre or post triggering can be varied by up to 1024 samples delay.

In timing mode the system can display 16 out of the 32 channels concurrently for comparison, while in parallel mode all 32 channels can be displayed in the chosen format. Glitches are detectable to 30MHz and their display is optional, as an overlay to other data. The unit is menu driven, with on-screen prompts and a 'help' display page. Most programming selections are made by a single key input.


Another version of the unit is available for use with Apple II and IIe computers. Hawk Electronic Test Equipment, Bircholt Park Industrial Estate, Maidstone, Kent ME 15 9XT. EWW 232

a reasonable cost which can be for single-board applications or expanded as required.

Built and tested the c.p.u. card costs £299; in kit form its £280, and a starter kit which includes the bare p.c.b., p.a.l. devices, 68701, i/o software and full documentation is £150. Built modules, kit or bare boards are available for the RS232/printer adaptor, a six-slot back board and a bus terminator board. Satellite Services Ltd, 9 King Street, Sileby, Leics LE12 7LZ. EWW 230



# WHY ILP? Years of experience in audio, unique designs, world wide sales and outlets, reliable delivery and friendly service......



#### **BIPOLAR MODULES**

Ideal for Hi Fi, Full load line protection integral Heatsink, slew rate 15v/µs

Distortion less than 0.01%

· .	Power	Load Impedance	e	Туре	Power	Load Impedance	•
HY30 HY60 HY6060 .: HY124 HY128	15 30 30 + 30 60	.4-8 .4-8 .4-8	. £8.95 . £9.95 . £19.45 . £20.95	HY248 HY364	120 120 180	.4 .8 .4 .8	£26.95 £26.95 £39.95

#### MOSFET MODULES

Ideal for Disco's, public address and applications with complex loads (line transformers etc.). Integral Heatsink slew rate 20v/µs distortion less than 0.01%

Type Output Load Power Impedance Watts (rms) Ω	Price	Туре	Output Power Watts (rms	Impedance	Price e
MOS128.604-8 MOS248.1204-8		MOS364		.4	£45.95

#### PREAMPLIFIER MODULES

All modules are supplied with in line connectors but require potentiometers, switches etc. If used with our power amps they are powered from the appropriate Power Supply.

Type	Application	Functions	Price
		Full Hi Fi facilities	
HY66	Stereo Pre-Amp	Full Hi Fi facilites	. £4.95
HY73	Guitar Pre-Amp	Two Guitars plus Microphone	£15.95
HY78	Stereo Pre-Amp	As HY66 less tone controls	£14.95
		nstruction we recommend the l	36 for
HY6 <b>f</b> 0.9	5 B66 for HY66-78 <b>f 1.45</b> .		

#### **POWER SUPPLY UNITS**

Туре	For Use With	Price	Туре	For Use With	Price
PSU412 PSU422 PSU432 PSU512 PSU522 PSU532	.1 or 2 HY30 .1 or 2 HY60, 1 HY6060, 1 HY128 .1 MOS128 .2 HY128, 1 HY244 .2 HY124 .2 MOS128	1 HY124£13.95 £15.95 £16.95 £17.45 £17.45 £17.95	PSU552 PSU712 PSU722 PSU732 PSU742	1 HY248 1 MOS248 2 HY244 2 HY248 1 HY364 1 HY368 2 MOS248,1 MOS3	£19.95 £21.95 £22.95 £22.95 £24.45
All the at	sove are for 240s on	aration			

#### FOR FREE DATA PACK PLEASE WRITE TO OUR SALES DEPT.

Post to: ILP Electronics Ltd., Dept. 6 Graham Bell House, Roper Close, Canterbury, Kent. CT2 7EP Tel: (0227) 54778 Telex: 965780







CIRCLE 65 FOR FURTHER DETAILS.

# **Happy Memories**

Part type	1 off	25-99	100 up
4116 200ns	1.25	1.15	1.10
4164 200ns	4.95	4.40	4.20
2016 150ns	4.75	4.25	4.05
6116 150ns Low power	Call	Call	Call
6264 150ns	Call	Call	Call
2716 450ns 5 volt	3.85	3.45	3.30
2732 450ns Intel type	4.20	3.75	3.60
2532 450ns Texas type	3.85	3.45	3.30
2764 250ns	Call	Call	Call
27128 300ns	Call	Call	Call
Z80A-CPU£2.99 Z80A-P10£2.	.99 Z8	30A-CTC	£2.99
6522 PIA£3.70 7805 reg£0.	.50 78	312 reg	£0.50
Low profile IC sockets: Pins 8 1	14 16 18	20 22 2	24 28 40
Pence 12 1	13 14 16	18 22 2	24 27 38
0-6			

Soft-sectored floppy discs per 10 in plastic library case 5 inch SSSD £17.00 5 inch SSDD £19.25 5 inch DSDD £21.00 5 inch SSQD £23.95 5 inch DSQD £26.35

74LS series TTL, large stocks at low prices with DIY discounts starting at a mix of just 25 pieces. Write or phone for list

Please add 50p post & packing to orders under £15 and VAT to total Access & Visa welcome. 24 hr phone service on (054 422) 618 Government & Educational orders welcome, £15 minimum Trade accounts operated, 'phone or write for details

> **HAPPY MEMORIES (WW)** Gladestry, Kington Herefordshire HR5 3NY Tel: (054 422) 618 or 628

# pantechnic

THE POWERFET SPECIALISTS

# OEM USERS

Pantechnic present the most adaptable high-powered amplifier ever.

# FET SYSTEM AMP

Features:  $\bullet$  HIGH POWER up to 1.2kW (single ended)  $\bullet$  LOW VOLUME.  $\frac{1}{15}$  Cubic foot inc. Heatsink  $\bullet$  VERSATILE. Delivers more than 1kW into  $\frac{1}{2}$  to 8 ohms OR 2  $\times$  600W into 2 to 8 $\Omega$ 

 $\begin{array}{l} \text{OR 4} \times \text{300W into 2 to } 4\Omega \text{ (200W into } 8\Omega) \\ \text{OR 4} \times \text{300W into 2 to } 4\Omega \text{ (200W into } 8\Omega) \\ \text{OR } \begin{cases} 1 \times \text{600W into 2 to } 8\Omega \\ 1 \times \text{300W into 2 to } 4\Omega \\ 1 \times \text{150W into 4 to } 8\Omega \\ \end{array}$ 

Etc., etc.

Having been closely involved in a wide variety of OEM applications of their amp boards. Pantechnic became aware of numerous implementation problems often left untackled by other amp board manufacturers. These problems specifically of size and thermal efficiency became particularly aggravated at high powers and considerably lengthened OEM product development time. By including thermal design in the totality of board design it has been possible to reduce the size of the electronics, and increase the efficiency of the transistor to heatsink thermal circuit. The combined effect of this has been to dramatically increase the volumetric efficiency of the amplifier/heatsink assembly. The SYSTEM Amp offers 1.2kW of power in a space of 180mm × 102mm × 77mm, excluding PSU and Fan.

The basis of this considerable advance is the PANTECH 74 Heat Exchanger,

The basis of this considerable advance is the PANTECH 74 Heat Exchanger, designed and manufactured by us. By eliminating the laminar air flow found in conventional, extruded heatsinks, heat transfer to the environment is greatly enhanced.

The flexibility of the 1.2kW amp stems from its division into 4 potentially separate amplifiers of 300W each (downrateable with cost savings to 150W). These can be paralleled, increasing current capability or seriesed (bridged in pairs) doubling voltage capability. In consequence a large variety of amplifier/load strategies can be

voltage capability. In consequence a large variety of amplimental strategies can be implemented. As ever Pantechnic offer a full range of customising options including DC coupling, ultra-high slew, etc. Contact Phil Rimmer on 01-361 8715 with your particular application problem.
P.S. Specs, as ever, are exemplary.

A wide range of other amplifiers and other modules available.

PANTECHNIC (Dept. WW6) 132 HIGH ROAD, YEW SOUTHGATE

LONDON NI1 1PG

Technical Enquiries contact Phil Rimmer 01-361 8715

CIRCLE 58 FOR FURTHER DETAILS.

**6VA MINIATURE** TX 240V AC Input 12-0-12V Output P.C. Mounting + Internal thermal overload protection. £25 for 10+VAT £115 for 50+VAT, £210 for 100+VAT, £950 for 500+VAT. Sample sent for £3+75p P and P (£4.30 inc. vat).

MINIATURE SKELETON Preset horizontal mounting 220R @ O.1W 5.1MM × 10.2MM pitch, £35 for 1,000 + VAT.

BERG LOW PROFILE 14-PIN DUAL IN-LINE IC SOCKET manufac-BERG LOW PROFILE 14-PIN DUAL IN-LINE IC SOCKET manufactured from glass filled polyester to UL94V-0. £7 for 100, £31 for 500, £56 for 1000, £256 for 5,000, £460 for 10,000 £2,100 for 50,000, £3,700 for 100,000. Sample 10 sent for £1.20 + 30p P and P (£1.72 inc. VAT)

BERG LOW PROFILE 16 PIN DUAL IN-LINE IC SOCKET as above £8 per 100, £36 for 500, £65 for 1,000, £295 for 5,000, £530 for 10,000, £2,390 for 50,000, £4,300 for 100,000. Sample 10 sent for £1.40 + 30p

215MA 32mm QUICK BLOW GLASS FUSE £5 for 100, £48 for 1,000. TO3 HEATSINK. Efficient space saving to 03 Heatsink. Suitable for onboard mounting. Flat surfaces ensure high thermal conductivity. Pre-drilled to accept any standard TO3 device. Height 12mm, width 36mm, length 47mm black anodised finish. £20 for 100 + VAT, £150 for 1,000 + VAT, sample 10 sent for £2.50 + VAT and p&p.

HIGH POWER SILICON BRIDGE RECTIFIER. 25 amp 600V single hole fixing 250 ( $^{\prime}$ /, $^{\prime}$ ) push on connector terminals, manufactured by I.R. £20 for 10, £90 for 50, £175 for 100, £800 for 500, £1,450 for 1,000. Special quotations for larger quantities. Sample sent for £2.50 + 25p p&p (£3.16 inc VAT)

METAL FILM RESISTOR TYPE FZ4, Manufactured by C.G.S. semi precision with a standard tolerance of  $\pm 2\%$  and a temperature co-efficient of better than 100 ppm/oc. We have a full range in stock from 100R to IMO. All bondoliered. £2.50 per 1,000 any one value.

**ZENER DIODES** manufactured by Thompson C.F. all bandoliered. BZX79 Cl8 — BZX79C20 — BZX83 — C20, £12 for 1,000 of one type, £15 per 1,000 assorted. Sample 100 sent for £3 + 25p p&p (£3.74 inc.

STEREO CASSETTE FRONT LOADING REPLAY MECHANISM for in-car entertainment complete with motor and pre-amplifier. Manufactured in UK under licence of Staar S.A.  $\mathfrak{L}45$  for 10+ VAT  $\mathfrak{L}205$  for 50+ VAT  $\mathfrak{L}375$  for 100+ VAT. Sample for  $\mathfrak{L}5+\mathfrak{L}1.50$  p&p ( $\mathfrak{L}7.48$  inc VAT).

TERMS C.W.O. Please add 5% to all orders for carriage plus 15% VAT. Export enquiries welcome. We find it impossible to advertise all we stock. Please telephone or write for further enquiries. Personal callers always welcome

ELECTRONIC EQUIPMENT CO.

SPRINGFIELD HOUSE TYSSEN STREET, LONDON, E.8 TELEPHONE: 01-249 5217 TELEX: 9853906 EECO.G

CIRCLE 52 FOR FURTHER DETAILS.

# Tiny BASIC Eurocard Computers using the INS 8073 plus

**FULL RANGE OF INTERFACES** 

£185 BUYS PROCESSOR CARD WITH 48 io, 2K ram, RS232, EPROM PROGRAMMER, CLOCK FUNCTION, WATCHDOG etc

**ALL SYSTEMS AUTO-START &** RE-START FOR RELIABILITY



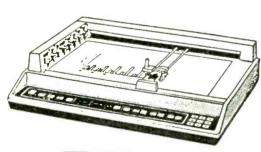
Broadway Dukinfield Cheshire **SK16 4UU** 

Tel: 061-339 6028

CIRCLE 64 FOR FURTHER DETAILS.


# **Total Test and Measurement Capability**











House of Instruments Ltd. Clifton Chambers, 62 High Street, Saffron Walden, Essex CB10 1EE

Telephone: (0799) 24922 Telex: 818750

CIRCLE 39 FOR FURTHER DETAILS.







# **■ reprints** |

If you are interested in a particular article/ special Feature or advertisement published in this issue of

# WIRELESS WORLD

why not take advantage of our reprint service.

Reprints can be secured at reasonable cost to your own specifications providing an attractive and valuable addition to your promotional material. (Minimum order 250.)

For further details contact Michael Rogers, Electrical-Electronic Press. Phone 01-661 3457 or simply complete and return the form below.

To Michael Rogers, Reprints Department: Quadrant House, The Quadrant Sutton, Surrey SM2 5AS

I am interested in ........ copies of the article / advertisement headed ....... featured in

## **WIRELESS WORLD**

on page(s) . . . in the issue dated

Please send me full details of your reprint service by return of post.

Address

Tel. No.

# **METER PROBLEMS?**



137 Standard Ranges in a variety of sizes and stylings available for 10-14 days delivery. Other Ranges and special scales can be made to order

Full Information from:

HARRIS ELECTRONICS (London)
138 GRAY'S INN ROAD, W.C.1 Phone: 01-837 7937
Telex: 892301 HARTRO G

CIRCLE 007 FOR FURTHER DETAILS.

# **RACKMOUNT CASES**



19°Self Assembly Rack Mounting Case with lift off Covers. Front Panel 10 gauge, Brushed Anodised Aluminium, Case 18 gauge, Plated Steel with Removeable Rear & Side Panels. In 1U & 2U Types, a Subplate Chassis is Mounted to Bottom Cover. In 3U Type the Subplate is located on two Rails Mounted Between The Side Plates.

 1U (1¾) height, 230m depth
 £27.00

 2U (3½) height, 308m depth
 £32.00

 3U (5½) height, 230m depth
 £39.00

Width Behind Front Panel 437m (All Types).

All Prices include Postage & V.A.T. Cheques, Postal Orders Payable to:-

J. D. R. Sheetmetal, 131 Grenfell Road, Maidenhead, Berks. SL6 1EX. Maidenhead 29450.

CIRCLE 011 FOR FURTHER DETAILS.

# ELECTRIC SHOCK NEW AIDS TO RECOVERY

. Make sure it is se the country is not close of the source of shock brook the contact by conclude all current committing the plug or unenching	afe to approach  me came has it this a net possible inside to marking metrical such at noneasses to read they mark and to it is push at page to	or eny lease dry clathing lines under the e	
. check for signs f breathing	if the casualty is breathing here causity in the recovery passion of call medical and		phone
ce your ser above the calcely a mouth I leak along the cheer and abdomen for no all movements	if NOT breathing Set semeone to call moderal and while you begin mouth to mouth ventrigreen.		ambulance
. mouth to mouth Check servers in not allested. Turn head to Links after servers individual and to Links and neet und an obstituctions around Their and neet und an obstituction in mouth	ventilation - Spee	d is essential  1. Repeat first four inflations as suite possess without waiting for lings to de competity. Check the subsect the listicated to beauting the beating about	Mere I
	See Direct process of the Colonial Colo		hospital
Open the arriver by placing one hand under 1965 - the other on the forehead and skiling I head back. Transfer your hand from the	4 - panded 4 - Remove mouth well 5 - remove mother out 6 - remove	6. If the heart is beating normally can inflations at natural breathing (16.5) min I rate until hormst preathing is reco	priorie.
. if AFTER FOUR		casualty does not	nearest first eid
BSPOND, START EXTE and accepted the calculity facing the mit. Place the hear of Leur hand on the stir of the course hart of the breasthens, we take with the hear of vacu other hand of facts the fingers together. With arms slightly press user on the towart if or the breasthens is depress toward.	Prnal chest compre  shoul 6cm (14 mil. De this 15 times at 11 ists of 80 phr minute. Repeat the private and give two sent sent Repeat the 15 compressions and tre- ventilations for the minute and chest cartiful pulse. If present cantinue an inflations with melural breathing is easin	SSION  Inter place the country in the pulse to reach the place to reach the pulse to reac	Proper of with the processor of the British St. Beckery
manual artificial entilation method	need ordersys and ensuit that the domes is open it need in front of the develop allow Fut your hands on the shoulder	forwards until your arms as a vertical leave for two seconds. Red I back a allowing your sems to side back and the Casadry's arms aux allower the house the arms and pulk until leave the part leave for the casadry arms and pulk until leave for three ancients.	A STATE
houth to mouth centriation is not gesential if there are severa facial injuried the users facial injuried the users should be turned facial down with it hends placed under the head. Your the	blader enguring that the Shambs dre sother ride of Pha spins. With others accepts rick	where he has a second and a sec	
VALLCHART 340	x 438mm		
POCKET	CARD 92 x 126m	m	

**SOMEONE MIGHT SAVE YOU.** 

ELECTRICAL TIMES' FIRST AID CHARTS To the Cashier, Business Press International Ltd., Sales and Distribution, Quadrant House, The Quadrant, Sutton, Surrey SM2 5AS, England. Tel: 01-661 8438.

Please send me:

. . . pocket cards at 70p each

... paper charts at £1.00 each

. . . card charts at £2.00 each

... plastic charts at £3.00 each

I enclose cheque/money order for £..... payable to

**BUSINESS PRESS INTERNATIONAL LTD** 

Address \_\_\_\_\_


Co. Reg. No. 151537. Reg. Office: Quadrant House, The Quadrant, Sutton, Surrey, SM2 5AS.

# WINCHESTER/ FLOPPY DISC CONTROLLER

Compatible with the VME bus, the Force disc drive controller features user-programmable d.m.a. channels, up to 16Kbytes of dual-port ram, and double Eurocard sized p.c.b. with DIN 41612 connectors.

The board is capable of supporting up to four floppy-disc drives and up to three hard-disc  $5\frac{1}{4}$ in drives. It generates interrupts with user-selectable

interrupt levels, and auto interrupt vectors. The SYS68K/WFC-1, allows a programmable sector size up to 1Kbyte, and provides automatic track formatting for hard discs. The data transfer rate is up to 5Mbit/s. Available from Microsystem Services, PO Box 37, Lincoln Road, Cressex Industrial Estate, High Wycombe, Bucks. HP12 3XJ. EWW 213



# SWITCHING MULTIPLEXER FOR NETWORKS

A solution to the problems of interconnecting dispersed multi-terminal data processors is offered by Babynet, a switching multipoint multiplexer. It combines switching (port selection and contention) with multipoint multiplexing. The switching capability allows dynamic mapping of connections between remote terminals to a computer. Remote ports can be permanently mapped to a particular computer port, mapped on terminal connection to one of a predetermined group of computer ports, or routed to one port of a user specified group. All port groups are designated by alphanumeric strings so that the terminal user could specify, for example, 'PDP11', 'VAX' or 'Accounting' on connection. This allows a large number of terminals to use a small number of computer ports, and also allows one terminal to be connected to a number of computer systems.

The mulitplexer used a single communications line with its own polling method called 'Adaptive

Polling Technique'. With APT, Babynet continually monitors remote station activity and polls active stations at a much higher rate than inactive ones. This results in a faster response time for terminal users.

Babynet is an expandable system with three functions (master, master expansion and node) all in the same piece of hardware. All units start as two channels and may be upgraded in increments of three channels. A master can have up to 22 ports and up to eight nodes, each with eight ports.

The configuration of each Babynet is a simple matter of pushing the right buttons on the front panel. A control console may also be used, if needed. Each Babynet also capable of self-testing, terminal testing and diagnostic fuctions. The system is transparent to the user; no systems or applications programming is necessary. It works not only with v.d.u. terminals but also with virtually any asynchronous RS232 device including printers and bar-code readers. Error detection and correction is built in to the system and is completely automatic. The Babynet system is designed for unattended operation. Start-up is completely automatic and preprogrammed configurations are retained even when the power is off. Network Products Ltd, 387 Sykes Road, Slough Trading Estate, Slough, Berks **EWW 215** 

# VIDEO SYNCHRONIZER FOR THE BEEB

A device to synchronize the RGB output of the Acorn/BBC computer to a video signal allows it to be used as a low cost alternative to professional tv caption and graphics generators. The Beeb-Lock is housed in a small case and is connected to the computer's p.c.b. with a few simple connections. The unit includes a PAL colour encoder and colour genlock system to convert the RGB output from the computer into a synchronous PAL colour signal which can be combined with a video signal through a vision mixer. One version, BL.2K, includes a mix/key circuit and provides a complete system for those users who require a basic title and caption insertion or fade facility. Another model, BL.3 is fitted with a Micropal board instead of the PAL encoder. This decodes the reference video signal into

RGB components prior to combining them with the RGB output taken directly from the computer. The final output is a linear RGB signal which can be displayed directly on a colour monitor.

A future enhancement, available toward the end of the year, is to be a colour mapping board which will be able to select eight colours from several million variations. This makes possible the selection of several shades of the same colour for use in shadow and modelling effects.

The price of the basic Beeb-Lock, which is powered from the computer's auxilliary socket, is £193 An enhanced version. BL.2 may be expanded by the addition of optional p.c.bs and includes a mains power supply for £240. Models BL.2K and BL.3 mentioned above are £330 and £260 respectively. Two-channel video mixers are available from the same designer/manufacturers: Video Electronics Ltd, Wigan Road, Atherton, Manchester M29 0RH. **EWW 214** 



# MINIATURE SOCKET

The high-profile version of the Harwin sub-miniature socket is designed to give a maximum protrusion below a p.c.b. of less than 1mm, This means that the socket's tail will be untouched by any conventional lead cropping process. Inside the socket is a four-leaf beryllium copper contact designed to accept the leg of any standard i.c. Use of the socket allows high density packing of i.cs and offers lower than average insertion/withdrawal force. Harwin Engineers SA. Fitzherberts Road, Farlington, Portsmouth, Hants PO6 1RT **EWW 216** 

# D.I.L. LINKS

Programmable links offer a low-cost alternative to d.i.p. switches for many applications where frequent changes are not necessary. The Series 680 programmable headers from Aries can be operated by simply severink the links between pins. One style of header can be used to program connections between both adjacent and opposite pins. It has a plain cover through which opposite links may be broken. A hand tool is available for small production runs or an arbour press for bulk programming. The headers may also be bought



pre-programmed. Aries Electronics Ltd, Alfred House, 127 Oatlands Drive, Weybridge, Surrey KT13 9LB.

WW 227

# **BORROW AN OSCILLOSCOPE**

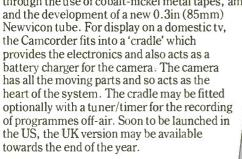
If you have sudden need of an oscilloscope, perhaps for prototype testing, you can hire one from Microlease. For example they now have the latest Nicolet 3091 portable digital oscilloscope which uses 12-bit digitizing and is claimed to be ten times more accurate than analogue instruments. It may be used for field calibration, fault diagnosis, or transient analysis, in mechanical, electrical, acoustical and biological applications. It may be linked to a computer by way of an RS232 interface, and to plotters and chart recorders for waveform

printouts. Weekly rental is from £70, including bubble memory cassette. Microlease plc, Forbes House, Whitefriars Estate, Tudor Road, Harrow, Middlesex HA3 5SS. WW 226

# **WIREWRAPTOOL**

This bit and sleeve combination is able to cut off excess wire for cable, wire harness or reel, strip the proper length of insulation. and wrap the correct number of turns onto the terminal. This eliminates the need for pre-cutting or pre-stripping the wire. Used in the same way as conventional wire wrapping tool bits and sleeves, the CSW sets are available for 0.50, 0.40 and 0.25mm wire and a wide range of terminal sizes. OK Industries UK Ltd, Dutton Lane, Eastleigh, Hants SO5 4AA. WW 229

Extending their horizons from the purely photographic to other images, Kodak have produced a home video system. The core element is a video camera/recorder (Camcorder) which uses 8mm wide tape in cassettes about the same size as audio compact cassettes and lasting for 60 minutes for PAL signals or 90 minutes with NTSC. The Camcorder is no larger than an average amateur movie camera and weighs 2.4kg, yet a similar quality to the average video cassette recorder is claimed. This has been achieved, says Kodak, through the use of cobalt-nickel metal tapes, amorphous metal recording heads in the helical scan recorder





# ANTI-STATIC CARPET SPRAY

An anti-static aerosol spray, ASP 40, has been designed for use on carpets and/or video screens in static-sensitive environments. A walk across a carpet can generate a charge of up to 10 000V, according to the spray manufacturers. This can damage electronic components or cause data glitches in computer equipment. A single canister of the spray can treat up to 20 square metres of carpet. The treatment lasts for two to three months and during this time the carpet has the additional property of being dirt repelling. A video screen will remain clean and static-free for six to eaight weeks. £4.20 for a single can, £3.90 each for a pack of six. Technotrend Ltd, The Town House, Chobham, Surrey GU24 6AF. WW 228

If you would like more information on any of the items featured here, enter the appropriate WW reference number(s) on the reply-paid card bound in this issue. Overseas cards require a stamp.

# AMAZED FUSED LOGIC

A software package for designing integrated fused logic from Mullard is called AMAZE, which stands for automated map and zap entry. Another acronym involved is BLAST for Boolean logic and state transfer, the first package within Amaze which also includes a device programmer interface and a simulator.

Blast allows the designer to assign pin mnemonics and functions, and to write Boolean equations which are compiled into programming table. Data entry is by way of a menu screen display and the data is checked for consistency and legality before progress to subsequent screens is allowed. Complex functions are reduced to a sum of products by a resident logic processing program.

The DPI (device programmer interface) can download

compiled program tables in selected formats. It can also 'upload' the tables from existing devices for editing and simulation.

The simulator can be run manually or automatically. In manual mode the operator can assign input vector and then observe the resulting output; in automatic mode the simulator creates a test vector file for production testing of the programmed device.

The first release of AMAZE contains the Blast and DPI modules for 82S153 and 82S159 devices and is suitable for use on VAX, VM53.2 or later computers. Personal computer versions will be released later in the year along with the rest of the integrated fuse logic range including the simulator module. Mullard Ltd, Mullard House, Torrington Place, London WC1E 7HD. EWW 222



# HEAR AUNTIE FROM ANYWHERE

Specifically designed for the reception of the BBC World Service, the Liniplex F1 h.f. receiver has nine fixed crystal-controlled channels tuned to the frequencies most used by the BBC in various locations around the world. The 5 to 26.5MHz band is also tunable for reception of other s.w. stations. Crystals may be easily changed if a different frequency is required on any of the pre-set channels.

The receiver incorporates a patented a.m. phase-locked demodulator which uses a phase-error signal to control a voltage-controlled oscillator and

the set stays tuned even during a temporary loss of a pilot carrier signal. This is especially useful in areas of multi-path reception and also helps cut out distortion caused by fading signals. Double or single sideband reception is possible and upper, lower or both sidebands may be selected at will. This facility offers the choice of least interference from transmitters at adjacent frequencies. The ability to use a balanced antenna indoors also helps to reduce local interference. Despite its die-cast aluminium case, which is strong and offers electromagnetic shielding, the Liniplex F1 weighs only 1.85kg and is small enough to be slipped into a briefcase. Phase Track Ltd, 132 Queens Road, Reading, Berks RG14DG.

**EWW 224** 

# MEASUREMENT AND CONTROL INTERFACE

A complete interface system in a single compact package can provide a link between any GPIB controller and the sensors and actuators of laboratory and process automation systems. A single p. c. motherboard accepts plug in modules which may be configured to provide conditioning and conversion for any combination of analogue and digital input or output signals. Functions currently available

include digital input and output; pulse, event and up/down counting; frequency measurement; real-time clock; and thermocouple, strain gauge and real-time display inputs.

Fully compatible with IEEE 488 and IEC625-1 specifications, the Di-An DMS550 is designed to operate with eight-bit binary characters and enables the transmission and receipt of GPIB data at a maximum rate of 250kHz. Available from STC Instrument Services, Edinburgh Way, Harlow, Essex CM20 2DF.

**EWW 223** 




# **FAST PROMS**

Two 2048byte, edge-triggered, D-type registered proms are claimed to be 20% faster than comparable devices. These bipolar devices consume half the power of a standard prom with an external register. The RA 1681 and RA1681A are available with synchronous or asynchronous operation and have maximum clock-to-output response times of 20 and 15ns respectively. They feature a flexible initialization sheme which offers a start-up and time-out sequencing of 16 programmable words to provide controlled systems start-up.

The proms are designed to hold microprogrammable control storage, state sequencers, next-address generation and mapping other proms in a wide

range of computer systems. The synchronous devices may be used when multiple registered proms are bussed together to provide increased word length. Asynchronous versions are used when multiple gates are not in use or when the outputs are to be gated on to a data bus. The devices are available with a variety of access modes, refresh modes and set-up modes. Both types includes two externally controlled modes, one access and one refresh. The two auto-access modes of 1681A operate in 130ns, worst case and thus eliminate the wait states usually encountered in fast microprocessor systems. Monolithic Memories Ltd, 1 Queens Road, Farnborough, Hants GU14 6DJ. **EWW 225** 



# BENCH POWER AMPS

Two power amplifiers, a 200W stereo and a 300W mono, are presented in open frame form for o.e.m. and hobby use. S200 the stereo module consists of two completely independent amplifiers which may be operated with separate power supplies. and at different frequencies. The amplifiers may be used for bench testing of equipment and one example has been the amplification of outputs from accelerometers in vibration analysis. With bench use in mind, all connections use screws so that different power supplies or inputs and outputs may be quickly connected. The open

metal frame provides a very large external heatsink.


Both the S200 and the M300 amplifiers although rated at their maximum powers may, of course be used at lower power ratings by reducing power supply voltages. In addition the M300 includes preset potentiometers to adjust the gain, allowing ratings to be set precisely. S200 costs £48.50 and M300, £43.50. There is in addition an amplifier drive board which is a complete amplifier without the output power transistors. These may be selected to build amplifiers designs from 60 to 250W into  $8\Omega$ or 100 to 300W into  $4\Omega$  . This module, D100, costs £23.50.XTR Electronics, 335 Holdenhurst Road, Bournemouth, Dorset **BH88BT. EWW 217** 

# Ge DIODES IDEAL FOR FIBRE OPTICS

A spectral response between 0.5 and 1.8  $\mu$ m, peaking at 1.5  $\mu$ m is claimed to be the ideal wavelength for maximum efficiency in a fibre optical cable and is the wavelength of greatest sensitivity of some new germanium light-receiving diodes. They are available in a TO-18 package with an active receiving diameter of 1mm and a choice of window or lens. Responsivity is up to 0.7Å/W, rise time is as low as 10ns and 'dark' current is only 5 $\mu$ A.

The GM5 photodiode may be used in photovoltaic or photoconductive modes and applications include optical communications, optical power

measurement, fibre attenuation measurements, laser burn-in monitoring etc. as well as spectrophotometers and pyrometers. US prices are approximately \$75 each for small quantities. A GM8 photodiode, with a 5mm active diameter in a T0-8 package, costs \$130. Germanium Power Devices Corp. PO Box 3065, Shawsheen Village Station, Andover, MA 01810 USA. EWW 218



# SOLID-STATE RELAYS

Housed in standard 14 and 16-pin d.i.l. packages, the range of MSI solid-state relays use thick-film hybrid circuits to combine the handling of high power in a physically small volume. There are three d.c. relays and seven a.c. types with a wide choice of current and voltage ratings, optical or transformer isolation and synchronous or zero-voltage switching.

One of the range is the E24E-2H which has 1A current rating and is housed in a 16-pin package. Input/output isolation is 400Vr.m.s. and the use of anti-parallel s.c.rs in the power switch ensures enhanced rise time, surge current and thermal characteristics. The device switches at zero volts and requires an input signal of 8mA at 5V. The output switch has a peak voltage rating of 600V and is therefore safe to use with 240V a.c. supplies. Others in the range include the E40-1 which will switch a.c. or d.c. up to 80mA at 60V; E41-2H is rated 1A and has a triac output up to 600V; E43-1 for d.c. switching of 500mA, 60V and the E43-2 also for d.c. at 200mA, 250V. The use of ceramic sealed packages ensures that they are hermetically sealed. They are good conductors of heat and maintain a good safety margin on junction operating temperatures. Elyon Electronics Ltd, 23 Croydon Road, Reigate. Surrey. RH2 0LY. EWW 219

# 68008 EMULATOR

An addition to the MICE-II range of in-circuit emulators is one for the M68008 processor. It may be used as a stand-alone program development/debugging system or in conjunction with a target computer to allow off-line debugging. The MICE system in such a master-slave configuration can be used to evaluate a number of different processors easily by a simple change of a 'personality' card in the unit. The system can be extended to include several work stations and a Multi-MICE unit can be used to emulate a multiprocessor system. The emulator allows the user to run the target system in real time, eliminating wait states and using

none of the host's memory space. MICE software allow the inclusion of two breakpoints, includes a resident assembler/disassembler, a real-time forward trace for up to 2048 cycles, instruction step or cycle step through a program. There is 32K of emulator memory, expandable in 32K sections. The system as designed to be easy to use and has 23 commands common to all the emulators regardless of the target processor. It is portable and lightweight, permitting on-site testing. ARS Microsystems Ltd, Doman Road, Camberley, Surrey GU15 3DF. EWW 220

# DIGITAL TIMESWITCH

A digital electronic time switch can provide up to 84 separate on or off settings in a week — 12 settings for each day. The program may be set for each individual day or a group of up to six setting may be repeated automatically every day. The current time is shown on a display which can also indicate the status of any function or program. A built in battery can retain the program. A built in




battery can retain the program and clock time during a power failure and the battery is automatically recharged when the power is restored. The program may be easily overidden at any time without affecting the memory and operation will revert to the program when the next switch-time is reached. Applications include the switching of heating or air conditioning plant, or manufacturing processes up to a rating of 220V, 10A a.c. Highland Electronics Ltd, 8 Old Steine, Brighton East Sussex BN1 1EJ. **EWW 221** 

# pointments

Advertisments accepted up to 12 noon Tuesday, June 5, for July issue subject to space available.

DISPLAYED APPOINTMENTS VACANT: £17 per single col. centimetre (min. 3cm). LINE advertisments (run on): £3.50 per line, minimum £25 (prepayable). BOX NUMBERS: £5 extra. (Replies should be addressed to the Box Number in the advertisement, c/o Quadrant House, The Quadrant, Sutton, Surrey SM2 5AS). PHONE: LUCY O'SULLIVAN, 01 661 3033 (DIRECT LINE)

Cheques and Postal Orders payable to BUSINESS PRESS INTERNATIONAL LTD. and crossed.



# **ALWAYS AHEAD WITH** THE BEST!

£7,000-£22,000

- ★ Where does your interest lie: Graphics; Comms; Robotics; Simulation; Image and Signal Processing; Medical; Automation; Avionics; Sonar; Acoustics; Weapons; Radar; Opto and Laser?
- ★ Experienced in: Microprocessor Hardware or Software; Digital and Analogue circuitry; RF and Microwave techniques?
- ★ There are hundreds of opportunities in: Design; Test; Sales and Service for Technicians; Engineers and Managers
- ★ For free professional guidance: Call 076 384 676 (till 8pm most evenings) or send your C.V. (no stamp needed) to:

**ELECTRONIC COMPUTER AND MANAGEMENT SERVICES LIMITED** 

Freepost, Barkway, Royston, Herts SG8 8BR

1926

# An experienced Test Engineer required for safety testing laboratory in London SW2 area.

The successful candidate will be fully conversant with BS 415 1979 and have a good knowledge of other standards relating to domestic electronic equipment.

Excellent working conditions and rates of pay for an engineer with the relevant experience.

If interested in the above post, please contact:

Bill Jeanes - Technical Director Tech-Semco Limited Telephone No: 01 733 5588

(2605)



ILP have been established in the modular audio amplifier market for over ten years. In order to enlarge this product range we require a

#### LOUDSPEAKER DESIGN ENGINEER

The candidate will preferably be educated to degree standard and have had several years experience in the field. The successful applicant will be required to design a range of chassis loudspeakers for music and P.A. applications.

Salary negotiable.

Apply with full C.V. to:

Mrs. Yvonne Johnson, Personnel Manager, ILP Electronics Limited, Graham Bell House, Roper Close, Canterbury, Kent. CT2 7EP.



## **EXETER HEALTH AUTHORITY**

Royal Devon and Exeter Hospital (Wonford), Barrack Road, Exeter EX25DW

# MEDICAL PHYSICS TECHNICIAN (ELECTRONICS) GRADE III

(£6132 - £7926 pa)

Applications are invited from suitably qualified and experienced persons for the above post in the Physics department. The successful applicant will work with two other technicians responsible for the development and maintenance of equipment used in the fields of radiation physics, radiotherapy, nuclear medicine, ultrasound imaging and pathology. Experience of, and interest in, the applications of microprocessors will be particularly

Job Description and application form from the Administration Department, tel Exeter (0392) 77883 ext 2007. Closing date for applications I June.

(2589)

Bloomsbury Health Authority
DEPARTMENT OF MEDICAL PHYSICS AND BIOENGINEERING UNIVERSITY COLLEGE HOSPITAL, LONDON

ELECTRONIC SERVICE ENGINEER (MPT III)

Applications are invited from experienced service engineers for the post of Medical Physics Technician in the Department's Electro-medical Unit. The work, under the direction of the physicist in charge, includes servicing of a wide range of monitoring equipment. Acceptance testing and equipment calibration is also carried out. The applicant must be prepared to work in a clinical environment; contact with patients may be Appointment, according to qualifications and experience

Medical Physics Technician III £6,132 - £7,926 plus £1,042 London Weighting. Further details and job description from Mr C Hemsley, 01 636 5152.

AN EQUAL OPPORTUNITIES EMPLOYER

(2590)

# ppointment

# **CUT THIS OUT!**

Clip this advert and you can stop hunting for your next appointment. We have a wide selection of the best appointments in Digital, Analogue, RF, Microwave, Microprocessor. Computer, Data Comms and Medical Elec tronics and we're here to serve your interests.

Call us now for posts in Design, Sales, Applications or Field Service, at all levels from £6,000-£16,000.



11 Westbourne Grove, London W2. Tel: 01-229 9239

# Inner London Education Authority

LONDON COLLEGE OF FURNITURE, 41 Commercial Road, E1 1LA. Tel No: 247 1953

#### **WORKSHOP TECHNICIAN GRADE 5**

# **Department of Musical Instrument Technology**

Electronics Technician required to work as part of a team providing a comprehensive technical support service to the College. The postholder will be responsible for maintaining and organising workshop facilities involving electronics for the Music Industry including Audio and Computer Music Equipment.

Applicants should have at least HNC, HND, Advanced City & Guilds or equivalent qualifications in appropriate subjects and a minimum of eight years experience (including training

Salary scale £6279 to £7332 plus £1220 London Weighting.

Application forms and further details are available from the Senior Administrative Officer at the above address. Completed application forms should be returned to EO/Estab 3a Room 255a County Hall London SE1 7PB within 14 days of the appearance of this advertisement.

ILEA IS AN EQUAL OPPORTUNITIES EMPLOYER.

# TELECOMMS TECHNICIANS

If you lead your industry the way we lead ours, let's meet.

As one of the world's most successful and progressive oil and gas exploration and production companies, we make the highest demands of all the services and systems we use in our day-to-day business: particularly telecommunications.

Developments at our on-shore terminal on the Norfolk coast mean we now need to add a Supervisor and a small number of Technicians to the team responsible for maintaining our full range of advanced telecomms systems: including MF/HF/VHF/UHF radio, broadband microwave radio, multiplex to 36 channels, voice frequency telegraphy, speech and duplex; public address systems, telephone equipment - electro-mechanical digital and stored programme-controlled, intercoms, teleprinters, VDUs, line printers, facsimile machines; modems up to 9.6k bits, statistical multiplexors and programmable systems controllers.

If you pride yourself on having an exceptional level of expertise on one or more of these, are aged 30+, qualified at least to ONC standard - and ideally have had experience in our industry - we offer a competitive salary and benefits package, including relocation, excellent prospects and the security of a future with an organisation of world class.

For more information about these opportunities, please contact our Recruitment Consultant:

Michael Platten at PER, Norfolk Tower, Surrey Street, Norwich. NR13PA. (2606)

Professional Recruitment

# CAPITAL APPOINTMENTS LTD

# THE UK's No. 1 ELECTRONICS AGENCY **ELECTRONICS ENGINEERS**

If your career is stagnating, if you are unemployed, or just starting your career in the most dynamic industry this country has to offer, then Capital Appointments can help. Our client companies have immediate and long term requirements throughout the UK for most categories of staff including:

TECHNICAL MANAGEMENT, DESIGN, SOFTWARE, TEST, FIELD SERVICE, SALES, ETC.

with salaries from £6,000 to £16,000 p.a.

Ours is a FREE SERVICE for applicants and you are assured of complete confidentiality. For immediate attention to your career requirements, complete the form below now and post to:

		CON	rased to help. IONE: 01-808 3050 FIDENTIAL	
NAME			ADDRESS	
				· · · · · · · · · · · · · · · · · · ·
Γel. (Home):		(Office):		hamiltonin dan makan kan makan dan makan
Date of Birth:		Place of Birth:	Nationali	ty now:
			If not British is a Work Permit rea	uired?
Aarital Status:	enengaran and Karath	Car Driver:	Car Ov	vner:
Cyne of Position re	equired:		Approx. Sal	ary level
ype of rosition i	quii eu		Approx. Sai	ary level
	eas in which you are prej	pared to work:	Are you a houseowner?	Are you willing to relocate?
Cent. London	S. Coast	E. Midlands	Are you prepared to travel - In	UK? Overseas?
S.E. London S.W. London	West Country	W. Midlands	State of health:	
N.E. London	N.E. England N.W. England	E. Anglia Wales	Notice Period required:	Availability for Interview:
N.W. London	Scotland Scotland	Overseas	— I	The state of the s
Home Counties:		S.W. S.E.		
	1.2.	3.1.		
DUCATION:	Qualifications:			
Secondary School	sity Qualifications:			
Secondary School College or Univer			CAREER HISTOR	Y
Secondary School College or Univer	Membership:			
Secondary School College or Univer	Membership: Company		Job Title/Description	Salar
Secondary School College or Univer Any Professional			Job Title/Description	Salar

# UNIVERSITY OF BIRMINGHAM DEPARTMENT OF ELECTRONIC AND ELECTRICAL ENGINEERING

# **Postdoctoral Research Fellowship**

Applications are invited for the above post which is funded by the MOD. The work is concerned with signal handling in high frequency receivers using digital techniques for filtering and demodulation. There are prospects for a wide range of work and also collaboration with other establishments. Both theoretical and practical skills are required and an ability to direct and to liase with other staff will be important.

The post is tenable for up to one year from the soonest possible date

The salary is on the Research Fellow 1A scale £7,190-£11,615 plus superannuation. For further particulars phone 021-472 1301 ext. 2559, quoting reference S3.

No formal application form. Three copies of application, including full Curriculum Vitae and naming three referees to Assistant Registrar, (Science and Engineering), P O Box 363, BIRMINGHAM, B15 2TT by 4

#### DO YOU REALY WANT TO BE A SMALL COG IN A BIG MACHINE?

You want to move into a position of responsibility, are capable of using your own initiative and can handle pressure, so join us as Engineering Supervisor and get into technical management.

If you are over 22 and an electronic engineer, phone Joyce now on 01-607 0991 and find out HALDA LTD

The Incentive Group.

(2600)

#### B/T.E.C. H.N.C. in Electronics & Communications Engineering

A one year full time course leading to the above award. Specialist subjects: Radiocommunications, Radar & Microprocessors

For details write or phone: W. H Department of Maritime Studies. Lowestoft College of Further Education St. Peters Street, LOWESTOFT, Suffolk Tel: 83521 Ext. 256

Please indicate any Companies you do not wish us to contact

If you wish to detail further aspects of your experience or

job requirements, please continue on a separate sheet

# **BORED?**

# Then change your job!

1) Technical Support Engineer Service and design of office automation systems. £10,000 + car. Berks/Bucks.

#### 2) Design Engineer

Image processing/broadcast systems. Hardware and software involvement. Berks/Bucks/Hants.

#### 3) Repair Engineer

Computer peripherals/A.T.E. Field support. c.£9,000 Berks/Bucks.

#### 4) Senior Test Engineer

R. S. Techniques + digital and analogue. Hardware experience. £12,000 Hants/Middx.

Hundreds of other Electronic and Computer vacancies to £12,500

Phone or write: Roger Howard, C.Eng., M.I.E.E., M.I.E.R.E.

# **CLIVEDEN CONSULTANTS**

ULIVEUEN CUNSULIANIS
92 The Broadway, Bracknell, Berkshire
Tal: 0344 489489

# **CLIVEDEN**

When replying to classified advertisements, readers are recommended to take steps to protect their interests before sending money

(2519)

# RESEARCH INSTITUTE University of Petroleum and Minerals DHAHRAN, SAUDI ARABIA

Needs Digital Electronics Repair Technicians for expansion of the facility for instrument repair, maintenance and calibration.

Candidates' background should include:-

- ★ Bachelors or associate degree or equivalent military/Technical training.
- ★ Minimum 4 years' hands-on digital experience on micro-mini computers, peripherals, data acquisition systems, micro-processor controlled test instruments.
- ★ Trouble-shooting and repair capability to component level (experience with current model minis, micros and GPIB a big advantage).

Salary is competitive, benefits include annual repatriation, housing and transportation allowances.

Candidates possessing the above requirements should only apply to the following address within one week of the release of this advertisement furnishing details resume of their educational qualifications and experience, attaching copies of their degrees and transcripts, giving names and addresses of four referees, including their present employer, if possible, and the present position held.



Mr. Ali A. Jaman, Director General, Financial and Admin. Affairs, Research Institute – University of Petroleum and Minerals, P.O. Box 7177, Dammam – 31462, Saudi Arabia.

# "Who'll hustle up the first engineering job offer for you?"

Will Raj, our DP Director, when he scans the Register on his 10-megabyte computer? Will Richard, Graeme, John, Sandra, Robert of our job-search force hear about it on the phone? Will Keith, our Regional Director, discover it in a face to face chat with an employer?

The minute your profile form arrives at Lansdowne all these people and more will be actively searching for vacancies that suit you. Searching day in, day out.

In just 3 days, one Lansdowne jobseeker was approached by 27 employers. That's because the brief Lansdowne profile form tells employers just what they need to know to pick you out for a job offer. But no more than that.

Over 12 years introducing job-seekers to employers we've trimmed and honed the questions we ask you into a lean fighting form employers welcome and use. That's why every day employers add new vacancies to Lansdowne Appointments Register in 283 different job categories.

We could have one in there for you right now. And if you think it will cost you to find out, think again.

The Lansdowne service is <u>absolutely</u> free to job-seekers.

# NOW SHORTLISTING

Analogue · Digital · R.F. Microwave · Radio · TV · Computing · Telecommunications 01-743 6321(24 hours)



# Lansdowne

Appointments Register

To Stuart Tait, Lansdowne Appointments Register, Park House, 207-211 The Vale, London W3 7QB.

Please send me a Lansdowne Appointments Register job-finding pack.

NAM

IOB TITLE

ADDRESS

4C0516CWW

All posts are open to men and women and our service is completely confidential for companies and job-seekers

# **SATELLITE TVRO ELECTRONICS**

The expansion of our Development operation has created the requirement for an additional Engineer to work on the design and production development of a new range of satellite television receiving equipment for both professional and consumer applications.

Suitable candidates would preferably hold a relevant degree or HND and have several years experience in commercial product design and development. More important, they should be able to demonstrate aptitude and flair, a genuine interest in the technology of RF, logic and baseband circuitry, and the ability to work without supervision.

Satellite TV Antenna Systems Limited is a small and highly professional British Company with strong prospects of fast growth in this emerging technology and is located in new facilities in Wales. Salary and benefits are negotiable.

Applications in writing please together with a current C.V. Mr. P.M. Gray, Managing Director,

Satellite TV Antenna Systems Ltd.,

10 Market Square, STAINES TW18 4RH, Middx.

(2587)

# **Appointments**

# TEST PLANNING TRIALS SUPPORT INTEGRATION & TEST

# Are you ready for a commitment to Engineering Excellence?

STC Defence Systems has one of the most impressive growth records in the international defence market. In the short space of 3 years we have more than doubled in size — in both turnover and manpower. Major development projects currently in hand are the direct result of solving technical problems through a commitment to engineering excellence. Increased activity in a wide range of advanced technology fields, such as specialist communications equipment, guidance and control systems and general data communications systems is continuing our record of expansion and has now created the following positions for experienced Electronics Professionals at our Basildon location:

# Test Planning

# Senior Engineers (up to £13k pa)

We're looking for Senior Engineers to plan a major role in the preparation and planning of test programmes. Working closely with prototype manufacturers and external suppliers, you'll develop stringent test specifications and schedules — from single modules through to complete systems. You'll be involved in extensive customer contact and maintain close liaison with internal trial's support teams. The positions call for the highest standards of professionalism. A degree or HNC level qualification is essential, coupled with at least 4 years' relevant experience in an electronics environment or technical support role.

# **Trials Support**

We are looking for Engineers at all levels to play a key role in conducting acceptance trials pre- and post-product handover, providing a complete testing service to Project Leaders and other Departments as required.

## Senior Engineer (£12-£13k pa)

You should be qualified to degree level or equivalent with around 5-7 years' experience in operational test or in the evaluation of electronic equipment in an operational environment.

# Engineer (£8-£9k pa)

Aged 23 years + , you'll be qualified to at least HNC level with at least 3 years' relevant experience, possibly gained in

an installation or commissioning role with a major user or supplier of electronic equipment.

# Systems Integration & Test

We're looking for people from Section Head to Engineer level to be responsible for the integration of the hardware and software elements of complex high technology systems. You will be involved in producing proposals on software simulation and hardware modelling to meet stringent product requirements for harsh environments and for identifying and conducting test programmes.

# Section Head (£13-£14k pa)

Qualified to degree level or equivalent, you should have 5-7 years' proven experience including a sound background in both hardware and software.


#### Senior Engineers (£12-£13k pa)

Aged 25 years + you'll be qualified to degree/HNC level with around 3 years' sound relevant experience.

We would like to discuss all these key positions with Engineers who are looking for their next challenge in Electronics. Necessary personal qualities include the ability to work to deadlines and under pressures, with the minimum of supervision. Working with STC Defence Systems will bring you exceptional opportunity to grow within a young, dynamic environment and share in the company's success. Very competitive salaries are offered together with an attractive range of benefits including an exceptional relocation package where appropriate.

Please send your c.v. to our consultant, John Faith at Cambridge Recruitment Consultants, 1a Rose Crescent, Cambridge CB2 3LL, quoting reference TP/TS/TC or telephone Cambridge (0223) 311316 for an application form. These positions are open to both men and women.

# STC TELECOMMUNICATIONS



SENIOR PROJECT MANAGEMENT & DESIGN OPPORTUNITIES IN

# ADVANCED BROADCAST TECHNOLOGY TV STUDIO AUDIO & VIDEO SYSTEMS TO £18000

Dedication to engineering excellence and technical innovation has established our client as one of the world's leaders in the design, development and manufacture of TV Studio equipments and systems for a wide range of applications within the broadcast industry. Continued expansion and total commitment to an exciting and dynamic development programme has created unique career opportunities for a small number of engineering professionals to play major roles in the conception, design and development of new broadcast systems or equipment for the future. This will require an interest and awareness of the latest technologies and state-of-the-art in one or more of the following areas:

- HIGH SPEED DIGITAL PROCESSING AND WIDE BAND ANALOGUE TECHNIQUES
   IN AUDIO AND VIDEO APPLICATIONS
  - MICROPROCESSOR INTERFACING & CONTROL TECHNOLOGY
    - **DECODERS AND SYNCHRONISERS**
  - NEW DIGITAL TV PROCESSING EQUIPMENT, VIDEO DISTRIBUTION

If you are well qualified technically with extensive relevant project management or design experience within the professional broadcast, studio equipment or closely related communications systems industry fields, this is an opportunity to attain the highest level of professionalism and responsibility.

Our clients offer top negotiable salaries and benefits including generous relocation in the Home Counties, excellent technical facilities and a green fields working environment second to none.



For an informal and confidential discussion please call Alan Newman on (0494) 30517 or write to him in the strictest confidence quoting ref. no. 8/84.

Daton Recruitment Limited

23 Easton Street, High Wycombe

**Buckinghamshire HP11 1NY** 



# The SNV Group Soundcraft Network Video Ltd.

# SALES MANAGER

(SNV London)

Challenging opportunity in the fastest growing video communications company in the U.K. Based in Charlotte Street, the successful applicant will have a proven record of sales and managerial success in the professional video world and will be seeking responsibility and involvement in SNV's expansion. Car, attractive salary and benefits.

# FACILITIES and HIRE TECHNICIAN

(SNV North East)

All rounder required to provide a fully integrated Facility and Hire service to our clients in the North East. Good understanding of video equipment as well as an ability to edit. (Might suit an experienced AV technician or corporate 'one man band'.) Progress to full time editor envisaged as department expands. Good salary and use of company vehicle.

# TECHNICAL ENGINEERING MANAGER-Facilities

(SNV London)

Responsible for the day to day operation of the edit suites and technical areas at our Charlotte Street premises; the successful applicant will have practical 'hands on' engineering knowledge of VTR's (including 1", BVU and LB), editing control systems and broadcast cameras, and will be capable of supervising and training staff as well as handling future planning and development. Working closely with the Facilities and Hire Manager and reporting to the National Facilities Director, this is a challenging position with good potential for personal development. Salary by negotiation.

# **VIDEO EDITOR**

(SNV London)

Top notch personality required, with proven editing ability, to take charge of Edit Suite 1, our computer assisted multi-machine suite. (This position might suit a really good 'Number Two' looking for a break!) Good salary, plus bonus geared to success.

Applications in writing, with C.V. please to The National Facilities Director, The SNV Group, c/o SNV London, 50-54 Charlotte Street, London W1P 1LW.

Salaries will conform to the Company Staff Grading system, currently under review. Company BUPA scheme.

# REGIONAL FACILITY/HIRE MANAGERS

With the expansion of our Facility and Hire departments throughout the UK, applications are invited from experienced managers seeking to broaden their careers by becoming involved in developing and promoting video facilities to a wider market. The SNV Group has offices in every part of the country and provides a coordinated and comprehensive nationwide service. Successful applicants will enjoy a challenging and responsible position and will play a key role in SNV's expansion. Company car. Salary by negotiation.

# BENCH and FIELD ENGINEERS

(SNV London, South, West, North and North East)

Due to an ever increasing number of varied commercial and industrial contracts, the SNV Group requires yet more Engineers, with at least 5 years practical video experience to carry out bench and field servicing. Must be conversant with client requirements. Salary based on experience. Performance bonus. Company vehicle available for field use.

# ppointments

# lectronics esign in High Tech Country

At H.M. Government Communications Centre we're using the very latest ideas in electronics technology to design and develop sophisticated communications systems and installations for special Government needs at home and overseas

With full technical support facilities on hand, it's an environment where you can see your ideas progress from initial concepts through prototype construction, tests and evaluation, to the pre-production phase, with a chance to influence every stage. Working conditions are pleasant, the surroundings are attractive, and the career prospects are excellent.

Ideally we're looking for men and women who have studied electronics to degree level or equivalent and have had some experience of design, whether obtained at work or through hobby activities. Appointments will be made as Higher Scientific Officer (£7149-£9561) or Scientific Officer (£5682-£7765) according to qualifications and experience.

For further details please write to the address given below. As our careful selection process takes some time, it would be particularly helpful if you could detail your qualifications, your personal fields of interest and practical experience, and describe the type of of working environment most suited to your career plans.

The Recruitment Officer, HMGCC, Hanslope Park,

Buckinghamshire MK19 7BH.

(2448)

# **COMMUNICATIONS ENGINEERS AND TECHNICIANS**

Join the UK's leading communications system house where recent success has created the following opportunities. Can you meet these needs!

#### Systems and Project Engineers

Engineers who have a broad experience of single channel, microwave and multiplex equipments and understand the parameters of these systems.

Vacancies exist both at Great Yarmouth and Aberdeen with opportunities for occasional overseas travel. You will be involved in the design and planning of complete communications systems, as well as their implementation.

We offer an attractive salary, four weeks holiday, pension scheme and BUPA membership. Assistance with relocation given if necessary.

#### Engineers and Technicians for UK and Overseas

For on-going projects in the UK and overseas, we require engineers and technicians able to install and maintain a wide range of communications equipment from microwave and multiplex, to VHF, HF and UHF systems and probably some PABX knowledge.

Whether you are working in the North Sea or Middle East you can expect to receive a competitive salary plus allowances and attractive work/leave cycles.

We also have vacancies for radio operators, qualified to M.R.G.C., preferably with oil related experience

> Please apply in wiriting to: R. D. Elliott, Group Personnel Director, Inspectorate EaE Group Limited, 284/5 Southtown Road, Great Yarmouth, Norfolk NR31 0JB



# Inspectorate %

**Worldwide Quality Services** 

# **ELECTRONICS ENGINEERS** for MARINE SYSTEMS

Hunting Surveys & Consultants Limited requires Electronics Engineers to work on both the theoretical and practical aspects of Marine Survey Instrumentation Systems.

They must be qualified to degree level with a broad electronics experience but having an emphasis on digital circuitry, computing and microprocessing techniques. Software experience will be necessary.

Applicants (preferred age 23-30) will need to be physically fit and prepared to undertake periods of operational work in the North Sea and Overseas. Engineers appointed must be capable of working with minimum supervision to take overall responsibility for initial circuit design, prototype building and testing, board layouts, circuit diagrams and documentation. This work often involves the production of working prototypes to be used in the field within days.

If you believe that you are suitably qualified and could be happy working under these demanding but stimulating conditions, please apply in writing to:-



The Personnel Manager
HUNTING SURVEYS & CONSULTANTS LTD Elstree Way, Borehamwood, Herts WD6 1SB

Hunting

# Regional **Sales Manager** (Export)

Racal Dana Instruments Ltd. is a major manufacturer of sophisticated electronic test and measurement instrumentation for the radio communications and ATE industries.

The potential for expansion in the export markets for our products means that we need to recruit a Regional Sales Manager to realise this targeted increase in exports.

Applicants must have a technical qualification in electronics with a background in the radio communications industry. We also require a minimum of two years experience of technical selling in either the U.K. or export markets with a track record that testifies to the ability to achieve targets in a highly competitive industry. A second language (French or Spanish) would be an

advantage

We offer an attractive salary package including company car, over five weeks annual leave, staff pension and free life assurance scheme. Assistance with relocation is available in appropriate cases.

This is an excellent opportunity for an ambitious professional to develop his/her career in export selling.

If you have the drive and enthusiasm to join Britain's fastest growing electronics group then please contact:-The Personnel Officer,

Racal Dana Instruments Ltd., Duke Street, Windsor, Berks. Tel:- Windsor (07535) 68101

# RACAL-DANA

**World leaders in electronics** 



# EAST HAM COLLEGE OF TECHNOLOGY

High St. South London, E6 4ER.

Principal: K.R. Bishop, B.Sc. (Econ.) FRSA

## **DEPARTMENT OF ELECTRICAL** AND ELECTRONIC ENGINEERING

# **LECTURERS!IN ELECTRONIC/ELECTRICAL ENGINEERING**

Applications are invited from those holding appropriate qualifications, preferably with industrial experience, to teach to BTEC HND level in one or more of the following areas:

- 1. Electronics and Electrical Power.
- 2. Microprocessors and their applications.
- 3. Software Engineering

Salary within the range: £5,649 - £9,735 plus £987 p.a. London Allowance.

Application forms and further details may be obtained by writing to the Vice-Principal enclosing a self-addressed envelope. Completed forms should be returned within 14 days of the appearance of this advertisment. An equal opportunity Employer



## **ELECTRONICS TECHNICIAN**

The Electronics and Computer Services Dapartment of Inco's Refinery in North West London is concerned with the construction and installation of process control equipment, and the maintenance of bought-in hardware

vacancy now exists for a suitably qualified person with demonstrable practical and logical ability to assist with the work of the department

Salary will be based on experience at c. £8,000. In addition, an excellent benefits package is available to the successful candidate

lease write or telephone for an application form to

Mr. Jeff Parkin, Refinery Engineer, Inco Europe Limited Bashley Road, London NW10 6SN

(Tel: 01-965 6031 Ext.41)



# LOOKING FOR NEW HORIZONS?

Your experience and qualifications could take you to one of the more pleasant Middle East countries where vacancies currently

# **Fully trained ELECTRONIC TECHNICIANS**

With a minimum of five years experience in servicing, maintenance and repair, including defect diagnosis, of various types of military ground based electronic equipment. These unaccompanied posts include free accommodation, medical care and free air travel to the UK for frequent leave periods. Attractive salary with bonus and allowances normally free of UK Tax. For further information write to: Company Personnel Manager, Airwork Limited, Bournemouth - Hurn Airport,

Christchurch, Dorset BH23 6EB.





# **Appointments**

# PRINCIPLE DESIGN ENG. to £17.5K PRINCIPLE QUALITY ENG. to £15K

# **Analogue/Digital Technology**

S.E. England

A world leader in the innovative design of future electronic equipment is offering you an opportunity to meet the challenge of stretching the capability of present technology and its principles to resolve the most exacting Signal Processing and Analogue circuit design requirements for future systems development.

You will be part of a professional team of engineers, managers, systems analysts and modelling consultants. You will help to maintain our client's position as world leader in their field by successfully dealing with a continuous influx of new projects. These future developments will offer you considerable opportunities to exercise your personal initiative, innovative, technical and managerial skills from the product's conception through to customer acceptance. As a candidate you will have a degree in electronics and experience in one or more of the following:

DIGITAL SIGNAL PROCESSING, SPREAD SPECTRUM TECHNIQUES, COMMUNICATIONS PROCESSING, WIDEBAND ANALOGUE CIRCUIT TECHNIQUES with LSI, VLSI and HYBRID DESIGN TECHNIQUES.

Our client also requires:
DESIGN AND DEVELOPMENT ENGINEERS
SYSTEMS and SCIENTIFIC ANALYSTS
SYSTEMS MODELLING CONSULTANT

(and opportunities also exist for candidates with HNC/H.Tech. qualifications or graduates yet to gain experience.)

PROJECT MANAGEMENT

These important positions present a major opportunity for the professional engineer set to establish himself in future electronic circuit and systems design and development. Our client provides the most modern accommodation and engineering facilities including the latest VAX System. an attractive salary package, full company benefits, five weeks holiday and generous relocation package to S.E. England.

To find out more and to obtain an early interview please telephone **Ken Jacobsen** in complete confidence on Hemel Hempstead (0442) 47311 during office hours or one of our duty consultants on Hemel Hempstead (0442) 212650 evenings or weekends. Alternatively write to him at the address below.



# **Executive Recruitment Services**

THE INTERNATIONAL SPECIALISTS IN RECRUITMENT FOR THE ELECTRONICS COMPUTING AND DEFENCE INDUSTRIES

25-33 Bridge Street, Hemel Hempstead, Herts., HP1 1EG.

# ELECTROSONIC-

# SYSTEMS AND DESIGN ENGINEERS

# **E8K — E12K PLUS CAR**

ELECTROSONIC, a well established International Company with subsidiaries in Europe and America, designs, manufactures and commissions a wide range of control systems for the entertainment and commercial markets.

Although the Company's main strengths lie in the areas of audio, lighting and associated control systems, much of its work is best categorised as 'imagineering' with the only thing more diverse than its client list, being the range of technologies and solutions used to solve their porblems.

A project Engineer/Manager is required to augment the existing special projects team. The successful candidate should have experience in one or more of the above fields, as well as an in-depth knowledge of video systems.

The position carries the benefit of a Comapny car, participation in the Company's pension and bonus schemes and offers the opportunity for overseas travel.

A Development Engineer is also required to augment a multi-disciplined team of audio, lighting, control hardware and software Engineers. Our preference is for an Engineer with a video design background, but with a willingness to expand his/her experience by carrying our work in some of the other fields listed. The successful candidate will be an experienced Development Engineer possessing the drive necessary to contribute to both the specification and implementation of the designs for both special project solutions and standard products.

#### Applications in writing to:

R.L.C. STINTON C.ENG. M.I.E.E. Director of engineering Electrosonic Ltd., 815 Woolwich Road, London SE7 8LT

(2592)

**Brompton Hospital** 

# Medical Physics Technician III

# Electronics

A vacancy exists for a technician with hospital experience to join the team of technicians in the Department of Medical Electronics. The Department provides a comprehensive maintenance and development service to two busy cardiothoracic hospitals. The technician will be based initially at the Brompton Hospital, SW3, but he/she must be willing to also work at London Chest Hospital, E2.

For further information contact Mr. P. Butler, Chief Technician 01-980 4433 Ext. 340.

For a job description and application form contact Mrs J Walton, Assistant Personnel Manager, Brompton Hospital, Fulham Road, London SW3 6HP. Tel: 01-352 8121 Ext. 4357.

# ARTICLES FOR SALE

TEKTRONIX OSCILLOSCOPES. Many types including storage and curve tracer mainframes. Plug-ins, most types including spectrum analyzer and calibration units. Good condition. Repair and re-calibration facilities. Tektronix spares, manuals, probes, camera trolleys. Components. Other test equipment. Texas silent 700 printer. Tel. 01-868 4221

VALVES, PROJECTOR Lamps, 6000 types, list 75p, world wide export. Cox Radio (Sussex) Ltd., The Parade, East Wittering, Sussex. Phone (024 366) 2023. (1991)

WAVEGUIDE, Flanges and Dishes. All standard sizes and alloys (new material only) from stock. Special sizes to order. Call Earth Stations, 01-228 7876, 22 Howie Street, London SW11 4AR. (2099)

BRIDGES waveform/transistor analysers. Calibrators, Standards. Millivoltmeters. Dynamometers. KW meters. Oscilloscopes. Recorders. Signal generators — sweep, low distortion, true RMS, audio, FM, deviation. Tel. 040 376236. (1627)

ELECTRONICS & WIRELESS WORLD JUNE 1984

# Electronic Engineers – What you want, where you want!

TJB Electrotechnical Personnel Services is a specialised appointments service for electrical and electronic engineers. We have clients throughout the UK who urgently need technical staff at all levels from Junior Technician to Senior Management. Vacancies exist in all branches of electronics and allied disciplines - right through from design to marketing - at salary levels from around £5000-£15000.

If you wish to make the most of your qualifications and experience and move another rung or two up the ladder we will be pleased to help you. All applications are treated in strict confidence and there is no danger of your present employer (or other companies you specify) being made aware of your application.

TJB ELECTROTECHNICAL PERSONNEL SERVICES. 12 Mount Ephraim, Tunbridge Wells.

	9
Jŀ	
	,,

Please send me a TJB Appointments Registration form	1:
Name	
Address	A
	 زر6

# Have you a flair for Electronics? c.£11,000

Schlumberger Cambridge Research, part of a highly successful multinational organisation, is a research centre recently established to investigate topics of central importance to Schlumberger's oilfield drilling and production services.

Expansion of our research activities has created posts for two Electronics specialists. Both positions offer opportunity to work with first-class equipment including a major flow loop facility and a wellbore simulator in an exceptionally modern working environment. The job details and requirements are as follows --

# Fluid Mechanics

Projects in this Department include the development of flow measurement techniques and a general instrumentation system. We require someone with a thorough knowledge of both digital and analog circuits and preferably possessing experience on microprocessors for on-line data acquisition and analysis.

# **Wellbore Physics**

The post here offers the opportunity to exercise practical skills in electronics (especially digital electronics), measurement, the construction of prototype instruments and interfacing instrumentation with computer hardware, both in the laboratory and on a large-scale wellbore simulator, hence, a flair for software application is desirable.

Both appointments require an honours degree/HNC in electronics or electrical and electronic engineering preferably supported by 2-5 years' experience in a research or an R&D environment.

Salary is negotiable around £11,000 p.a. and the general conditions of service are excellent including a non-contributory pension scheme and considerable scope for career development exists with Schlumberger, which has very wide interests in instrumentation, measurement, control and other areas

Please send your curriculum vitae, quoting reference RA/FLM/WBP to: Mrs. Jacqueline Barr, Personnel Manager, Schlumberger Cambridge Research, P.O. Box 153, Cambridge CB2 3BE. Telephone 0223 315576.

Schlumberger

SCHLUMBERGER CAMBRIDGE RESEARCH

#### **ARTICLES FOR SALE**

20 MHz protable oscilloscope, re-chargeable batteries, internal charger, mains operation etc., £175. Avo Universal Bridge, Component Comparator £75. Single to 3-phase converter. Binocular microscope £145. Centrifuge £49. FM/AM generator. Wow/flutter meter. New set of binocular microscope lenses including wide-field occulars, one-twelth objective etc., £75. PCM Generator, IC Tester. Master and general purpose pressure guages. Pressure transducers. Autocontrol pressure switches. Fly-press £49. Compressor £35. Vacuum pump £35. Optic-fibre light source £35. 16mm film reader £45. Micrigen overhead projector £39. 4-phase signal generator. Philips GM 5545 Amplitude & Phase adaptor £25. Foster Electromagnetic motor Control Unit £25. Record Clipon Tester with chart recorder £65. Creed 444 Teleprinter £75 20 MHz protable oscilloscope, re-charge

#### 040-376236.

(2016)

#### LINSLEY HOOD DESIGNS

Audio Signal Generator Kit	
Model 113	15
Audio Signal Generator Kit	
Model 149 £36.8	30
P.C.Bd. for 75 watt amp £2.3	30
P.C.Bd. for 100watt Mosfet £4.0	
P/P extra	
S A F for leaflets	

**TELERADIO ELECTRONICS** 325 Fore Street, London N9 0PE

#### **RACAL COMMUNICATION RECEIVERS**

RACAL COMMUNICATION RECEIVERS

500Kc 10: 30Mc 11 N3 BANDS 11Mc WIDE MA17 MIN1

100 RA171 (150 RA171 E275 NEW METAL LOUVEREO CASES FOR ABOVE 225 EACH ALL RECEIVERS ARE AIR

185'EG AND CALIBRATEO IN OUR WORKSHOP SUPPLIED

WITH MANUAL AND USS 10 NEW FOR HAR IL SEC CONDITION

MIN MANUAL AND USS 10 NEW FOR HAR IL SEC CONDITION

WITH MANUAL AND USS 10 NEW FOR HAR IL SEC CONDITION

WITH MANUAL AND USS 10 NEW FOR HAR IL SEC CONDITION

MALSON IN SULD STATE FOR IL SEC WITH MA19 RA117

RA217 BA127 ETC (100 To 150 MA256) 15Mc S TO

316MC S (100 To 150 MA256) 15Mc S TO

316MC S (100 To 150 MA256) 15MC S TO

510 TO 15 TO 100 TO 15 MA256 15MC S TO

510 TO 15 TO 15 TO 15 TO 3 MC S NO TO 15 TO

510 TO 15 TO 15 TO 3 MC S NO 255MC TO

FIXED CHANNEL S RAND 400 SSKM 100 WITH MANUAL REDIFON TSO

FIXED CHANNELS RAND 400 SSKM 100 WITH MANUAL REDIFON SSE RECEIVER TYPE RA99

FIXED CHANNELS RAND 400 SSKM 100 WITH MANUAL REDIFON TSO

FIXED CHANNELS RAND 400 SSKM 100 WITH MANUAL REDIFON TSO

FIXED CHANNELS RAND 400 SSKM 100 WITH MANUAL REDIFON TSO

FIXED CHANNELS RAND 400 SSKM 100 WITH MANUAL REDIFON TSO

FIXED WITH ARBOVE CONVERTOR SOLD STATE

18 ADAPTOR ARRUDA 1:000 WITH MANUAL REDIFON TTO

FIXED CHANNEL SRANGE 1:5 TO 3 DMC S NO 255MC TO

SCELL DOSCORED TO THE TELEPRINTER

50 AND 75 BAUDS TOR USE WITH ABOVE CONVERTOR 225

OSCILLOSCOPES

IESTED WITH CIRCUIT 225 CREED TYPE 75 TELEPRINITER 50 AND 75 BAUDS FOR USE WITH ABOVE CONVERTOR 225 CT-05 DUAL BEAM SCILL OS COPES

CT-05 DUAL BEAM SCILLOS COPES

DUAL TRACE SOLID STATE
CT-05 WITH MANUAL MARCH TABOE

CT-05 DUAL BEAM SCILLOS COPES

CT-05 DUAL V.A.T. AND CARRIAGE ON ABOVE ITEMS EXTRA

JOHN'S RADIO
WHITEHALL WORKS, BY WHITEHALL ROAD EAST
BIRKENSHAW, BRADFORD BD11 2ER
TEL | 10274| 584007

WANTED REDUNDANT TEST EQUIPMENT RECEIVING AND TRANSMITTING EQUIPMENT VALVES PLUGS AND SOCKETS SYNCHROS, ETC (848)

#### **SETTING UP A RADIO** STATION?

Professional quality VHF/FM broadcast transmitters and repeater links available. 25-250 watts, all solid state, continuously rated. Mono/Stereo versions. High sta-bility PLL/Xtal references. Competitively priced ie 100 watt model, with integral mains power supply — £280. Fully guaranteed.

Cyberscan International, 3 Eastcote View, Pinner, Middx HA5 1AT. Tel: 01-866 3300 (2557)

MORSE READING PROGS.Work on clean sig-nals without hardware interface. ZX81 1K UNEX-PANDED MEMORY. Translated code with word and line spaces for easy reading Automatic scroll action. £7 incl. SPECTRUM 16/48K. Scroll action with 10-page

SPECIRUM 10/48K. Scroll action with 10-page scrolling memory, instantly accessible page by page. £8 incl. All types variable speeds. Feed signal direct into EAR socket. Pinehurst Data Studios, 69 Pinehurst Park, West Moors, WIMBORNE, Dorset. BH22 0BP. (2532)

# **Appointments**

# Technical Manager **Medical Electronics** Oxfordshire To £15K

With the retirement of its Technical Director due within the next two years our client, a market leader in the manufacture, development and marketing of electronic physiotherapy equipment, is seeking to recruit an experienced Technical

Reporting initially to the Technical Director and later direct to the Managing Director your role will embrace all aspects of the technical development of new and existing products from inception through manufacture to after sales service. In addition to total responsibility for the day to day running of the Design and Development department you, as the company's technical specialist, will be responsible for providing technical advice to customers and sales engineers and technical support to the manufacturing and sales/service engineering functions. To fully succeed and develop this role candidates should:-

- be aged 30-45
- be qualified to degree level in electronics
- have design and development experience with RF equipment, power amplifiers or similar equipment using mainly digital techniques.

In addition the ability to manage in a technical setting and communicate effectively both within the company and to customers at all levels is essential.

In addition to the salary the company offers a package of benefits including relocation assistance in appropriate cases. For the right person there is the prospect of promotion to Technical Director on retirement of the current post holder.

For an initial and confidential discussion please call

Newbury (0635) 48709 or write in strict confidence quoting ref: 949/MM to:-

Larkfield Personnel Selection,

Mill Reef House, 9-14 Cheap Street, Newbury, Berkshire RG14 5DD.

The modern communications complex of Marconi at Browns Lane Portsmouth requires an experienced professional Senior Engineer to develop new VHF/UHF receivers and micro processor based communications systems

This involves directing the technical work of engineers in a project team who will be working on the design, development and evaluation of R.F. circuits. particularly power amplifiers at

UHF and HF, high gain amplifiers, R.F. filters and Front End Receivers in VHF and UHF

The essential qualifications are a degree in electronics, plus at least five years related experience.

We offer excellent salaries and

conditions of employment

Telephone or write for an application form, quoting Ref. BL 171 to Jack Burnie, Marconi, Browns Lane, The Airport, Portsmouth. Telephone Portsmouth 674019. (All posts are open to men and women)

arcon



#### **ARTICLES FOR SALE**

# **COMPONENT SCOOP PURCHASE**

PURCHASE

ONE MILLION C280 MULLARD PHILIPS POLYESTER CAPACITIORS. Ideal for the trade or manufacturing. 0.01 to
0.47 mid. 100v wkg. Assorted values £10 pp. 1,000 lot,
pp. £1 1,000 of one value £12.50, pp. £1.5,000 assorted
£2, pp. £2 Please add VAT. MAINS TRANSFORMERS.
Famous manufacturer. TYPE 1. Midget clamped type.
Input 200-2509. 250 cs. 0 uput 2500-250 6 ma. 6.5 va £2
amps. £2.50 each, pp. £150. Ten transformers £17.50,
carriage £6. TYPE 2. Mains input Duput 350 val 1 Va amp.
Price £2.25 each, carriage £6.150. Ten for £16, carriage £6.
Larger discounts for larger quantities. Ten thousand
valves, 1925 to 1975 modern and bosolete types. Send
80 to 1975 modern and obsolete types. Send
80 to 1975 modern and obsolete types. Send
80 to 1975 modern and obsolete types. Send
80 to 1975 modern and bosolete types. Send
80 to 1975 modern and absolete types. Send
80 to 1975 modern and should be 50 to 1975 modern and send
valves, 1925 to 1975 modern and should be 50 to 5

DEPT. WW, MYERS ELECTRONIC DEVICES 12/14 Harper Street, Leeds LS2 7EA. Tel: 452045

#### T.V. PATTERN **GENERATORS**

Black and white Generator 4 patterns and Grey scale UHF output £18.50

Colour Bar Generator
11 patterns plus sound. UHF &
VIDEO output £75.90

Colour Bar also available with R.G.B. output.

Prices include P&P & VAT SAE FOR FURTHER DETAILS OF THESE PRODUCTS.

C.M.J. ELECTRONICS Unit 8 16 Union Mill St.

Unit 8 16 Union Mill St, Horseley Fields, Wolverhampton Tel: (0902) 871563 WVI 3DN

10th ed. M.G. Scroggie Price £10.00 WORLD RADIO TV HANDBOOK 1984 by J.M. Frost

A GUIDE TO PRINTED CIRCUIT BOARD DESIGN by C. Price £7.85

MICROELECTRONICS: A PRACTICAL INTRODUCTION by R.A. Sparkes Price £9.00

1984 THE RADIO AMATEUR'S HANDBOOK 1984 by A.R.R.L Price

THE ARRL ANTENNA BOOK by A.R.R.L. Price: £7.50

**VLSITECHNOLOGY** 

... Price £10.90 by Sze ...

**FUNDAMENTALS OF MODERN** FUNDAMENTALS STREET BYSTEMS by B.R. Price: £9.00

AN INTRO. TO OPTICAL FIBRES by A.H. Cherin Price: £9.00

INSIDE THE IBM PC

Price: £19.00

\* ALL PRICES INCLUDE POSTAGE #

# THE MODERN BOOK CO.

**BRITAIN'S LARGEST STOCKIST** of British and American Technical Books

# **19-21 PRAED STREET LONDON W2 1NP**

Telephone: 01-402 9176 Closed Saturday 1 p.m. Please allow 14 days for reply or delivery

# **VIDEO ENGINEER**

(SERVICE)

Required to work in our young progressive company, based in West London, the applicant should possess a good working knowledge of current video technology (or willing to adapt from another electronics background). He or she will have responsibility for the servicing and maintenance of our specialist product range inc: Character Generators, T.B.C.'s, Vision Mixers and C.S.O. Systems. Salary negotiable upon experience and ability.

Please contact Fred Smith at:

POLARVIDEO 2-5 Powis Mews, London WIII. Telephone 01-727 IIII

(2601)

# TELE-CINE LTD.

have a number of immediate vacancies for: VTR AND TELECINE **OPERATORS/ENGINEERS** 

Essential requirements include a suitable technical qualification, (HNC, Higher Tec. or equivalent), and some experience working in a broadcast television environment. Applicants will ideally be in their mid to late twenties and should be capable of motivating both themselves and others when working with a small operational group within an interesting shift system. Salaries are negotiable and will be commensurate with experience. For full details, please write, enclosing full c.v. to

J Rowland Tele-Cine Ltd., 109/110 Bolsover Street, London W1P 7HF

#### **ARTICLES FOR SALE**

# TO MANUFACTURERS, WHOLESALERS BULK BUYERS, ETC. LARGE QUANTITIES OF RADIO. TV AND ELECTRONIC COMPONENTS FOR DISPOSAL

SEMICONDUCTORS, all types, INTEGRATED CIRCUITS, TRANSISTORS, DIODES, RECTIFIERS, THYRISTORS, etc. RESISTORS, C/F, M/F, W/W, etc.

CAPACITORS, SILVER MICA, POLYSTYRENE, C280, C296, DISC CERA-MICS, PLATE CERAMICS, etc., ELECTROLYTIC CONDENSERS, SPEAKERS, CONNECTING WIRE, CABLES, SCREENED WIRE, SCREWS, NUTS, CHOKES, TRANSFOR-MERS, etc.

ALL AT KNOCKOUT PRICES — Come and pay us a visit ALADDIN'S CAVE

# TELEPHONE: 445 0749/445 2713

R.HENSON LTD.

21 Lodge Lane, North Finchley, London, N.12 (5 minutes from Tally Ho Corner)

# ASCII Keyboards



- Low Power
- Shift & Alpha Lock

KB771 KB777

■ Autorepeat (Model 777 ■ Parallel Data Output ■ Metal Mounting Frame ■ Suitable for Tuscan, Tangerine etc. 56 kev

Model KB756A £4450 Numeric Pad £ 7.50 72 key £57.50 77 key £65.00

Accessories available include:

£15.95 Metal Case Edge Connector DC to DC Convertor £ 2.25 £ 5.50 (for operation off single 5V supply)

U.K. Orders add 15% VAT on order total Orders under £50 add £2.00 p&p plus VAT Orders over £50 add £3.50 p&p plus VAT Overseas orders add £6.50 to cover part cost postage and documentation FULL DATA SHEETS ON REQUEST (2594)

Citadel Products Ltd Dept. WW 50 High Street Edgware Middlesex HA8 7EP Tel: 01-951 1848

ENCAPSULATING EQUIPMENT FOR coils, transformers, components, degassing silicone rubber, resin, epoxy. Lost wax casting for brass, bronze, silver, etc. Impregnating coils, transformers, components. Vacuum equipment, low cost, used and new. Also for CRT regunning metallising. Research & Development. Barratts, Mayo Road, Croydon CRO 2QP. 01-684 9917. (9678)

# Townley Times

FREE Mail Order newspaper of Bargains. Relays; Diodes; Thyris-tors; Capacitors; Resistors; Bridge Rectifiers; Cable Straps; High Speed Fuses and Mechanical Components.

Harehill, Todmorden, Lancs. OL14 5JY Tel. Todmorden (STD 070 681) 4931

(2530)

## LARGE QUANTITY of Electrolytic capacitors resistors and some surplus pabx material available for disposal please con-tact John Palmer International Services Limited 1A Albert Street Slough Berks SL1 (2576)

SHEETMETAL FOLDERS 18% x 18G, Vice or Bench model. £38. Leaflet, 01-890 7838 Anytime.

PCB HAND ASSEMBLY -any qu Highest quality at sensible prices. INTER-ESTED? Phone 01-274 3070 (2570)

#### **COMMUNICATION RECEIVERS**

CUMMUNICATION RECEIPENS

ACAL SOMOWIST TO 30M/05 IN 30 BANDS IM/CIS WIDE

ARAT MKILL (100° RA17L (150° RA11TE (225° NEW METAL LOUVED CASES FOR ABOVE C25° ALL RE-CEVIERS ARE AIR IESTED AND CALIBRATED IN DUR WORKSHOP, SUPPLIED WITH DUST COVER — DEFRATION INISTRUCTIONS CIRCUIT — IN FAIR USED CONDITION \* ACACL SYNTHESISERS (100° ADEC ON 1011 ON 110 ON 11

# ENGINEERING OPPORTUNIT

Bell & Howell, recognised as an international leader in audio visual and video equipment have, since the creation of the new Bell & Howell Television Division, experienced significant success which will assure our future throughout the 80's and beyond, in the highly competitive world of broadcast level equipment.

A major factor in our success has been the contribution made by our Engineering Team. This success leads us to recruit further experienced engineers.

# **Broadcast Engineers:**

To provide technical support to our Sales Team and advise and assist our dealers and end users. This will involve working both in-house and on client sites throughout the U.K.—a company car will be provided!

You will be aged 25 + and should have HND/HNC in electronics engineering and have 2/3 years experience of broadcast level equipment.

#### **Professional Video Engineers:**

To service a wide range of video equipment up to broadcast

level hardware at our workshop in Alperton, Middlesex. Aged 25+, male or female, and likely to be qualified to HND/HNC in electrical or electronics engineering, with at least 3 years experience in a similar or related environment.

You should also be able to demonstrate good communications skills since a part of your role will be assisting our customers with technical queries.

In both cases you will be joining small but efficient and highly professional teams. You will be self motivated as well as possess good written and oral skills and have the ability to work within an ever changing technical environment.

In return both these positions carry an excellent salary with a realistic benefits package and the opportunity to advance your career within a new division of a large and progressive

To apply for these exciting opportunities write or telephone for an application form to: Jennifer Cockings, Personnel Manager, Bell & Howell Ltd., Alperton House, Bridgewater Road, Wembley, Middlesex. HAO 1EG. Telephone: 01-902 8812.

# **Appointments**

# **Technical Training Professional Broadcast Equipment**

As an essential part of a comprehensive service to the Broadcasting industry, the training Department of Sony Broadcast Ltd provides in-depth product courses on an extensive range of professional broadcast Video and Audio equipment. Two excellent opportunities have now arisen on our lecturing staff who are responsible for conceiving and conducting theoretical and practical courses.

# **Lecturer – Digital Audio Products**

We are at the forefront of the Digital Audio revolution and our products include a Multi-track Digital Recorder, Digital Mastering System and a professional Compact Disc Player. In addition to lecturing on Audio products the successful applicant will also have an opportunity to become involved with our Video equipment.

# **Video Products**

Our world renowned range of professional video equipment includes cameras, C-format and U-matic Video tape recorders, Betacam systems, Time Base Correctors and a range of computerised editor systems.

Applicants for both positions should ideally be educated to degree level or equivalent in electronics and should have a sound understanding of the theory and practice of analogue and digital techniques, together with an appreciation of Video and Audio principles. Experience should have been gained in the broadcast, computer or telecommunications industry.

The ability to communicate knowledge clearly and concisely on both theoretical and practical levels is essential

Training on our range of products will be given where appropriate. Some overseas travel will be involved and we offer attractive salaries together with first class conditions of employment, and relocation assistance will be given where appropriate.

If you are interested, please contact Mike Jones, Senior Personnel Officer, Sony Broadcast Limited, City Wall House, Basing View, Basingstoke, Hampshire, RG21 2LA. Telephone (0256) 55011.



# Sony Broadcast Ltd.

City Wall House Basing View, Basingstoke Hampshire RG21 2LA United Kingdom Telephone (0256) 55 0 11

WANTED



ELECTRONIC EQUIPMENT/COMPONENTS

TOP PRICES PAID Tel: Shrewsbury (0743) 245078 Anytime (2872 (2572)

#### WANTED SURPLUS ELECTRONIC **COMPONENTS AND EQUIPMENT**

We also welcome the opportunity to quote for complete factory clearance B. BAMBER ELECTRONICS 5 STATION ROAD, LITTLEPORT, CAMBS. Phone: Ely (0353) 860185

# WANTED

Test equipment, receivers, valves, transmitters, components, cable and electronic scrap and quantity. Prompt service and cash. Member of A.R.R.A.

# M & B RADIO

86 Bishopsgate Street Leeds LS1 4BB 0532 435649

(9956)

# VERBGATE LTD.

We buy large and small parcels of surplus I/C, transistors, capacitors and related electronic stock. Immediate settlement

> Tel: 01-208 0766 Telex: 8814998

(2478)

# **SURPLUS**

We offer good prices for test equipment, components, redundant computers, PCB's connectors. Immediate settle-

#### **TIMEBASE**

94 Alfriston Gardens Sholling, Southampton SO2 8FU Telephone: (0703) 431 323

## CAPACITY AVAILABLE

# TW ELECTRONICS LTD THE PCB ASSEMBLERS

More and more companies are investi-gating the advantages of using a profes-sional subcontractor. Such an undertak-ing requires certain assurances.

TW are able to satisfy all of them — quality, competitive pricing, firm delivey and close co-operation with the cus-

Assembled boards at 100% inspected before flow soldering and reinspected after automatic cropping and cleaning.

Every batch of completed boards is issued with a signed certificate of confor-mity and quality - our final assurance.

For further details, contact us at our new

Blenheim Industrial Park Bury St. Edmunds Suffolk IP33 3UT

Telephone: 0284 3931 (1466)

FREE PROTOTYPE of the finest quality with EVERY P.C.B. artwork designed by us. Compe-titive hourly rates, and high standard of work. Halstead Designs Limited. Tel: Halstead (0787) 477408. (2126)

## SERVICES

**DESIGN AND CONSULTANCY of micropro**ocssor, digital and analogue equipment. Complete service from feasibility and design to prototype and commissioning. Advice on test and design of dedicated test equipment or ATE. DPM Electronics, 24 Timbermans View, Basildon, Essex. Tcl. 0268 558831. (2295)

TURN YOUR SURPLUS i.cs transistors etc. into cash, immediate settlement. We also welcome the opportunity to quote for complete factory clearance. Contact COLES-HARDING & CO, 103 South Brink, Wisbech, Cambs. 0945 584188. (9509)

PROFESSIONAL DESIGN SERVICE. Analogue/RF circuit/System design. Specialising in microwave amplifier, oscillator and network design. MOTOROLA 6805/6809 series microprocessor design/development capability. All work carried out to a high standard by competent professional engineers. Trontech Electronics Design Services, 81 Finchampstead Rd, Wokingham. Berkshire. Tel: 0734 790103 (2439)

#### **SCOPES**

repaired and recalibrated All makes, all models Scopex, Safgan Older TEK & TQ

#### MENDASCOPE LTD.

Otter House, Weston Underwood Olney, Bucks MK46 5JS

BEDFORD (0234) 712445

# To book CLASSIFIED **ADVERTISEMENT** SPACE

Phone Lucy O'Sullivan NOW

on

01-6613033

Last date for July Issue June 5th

#### **SERVICES**

#### ANALOG COMPUTERS LIMITED CAPACITY NOW AVAILABLE FOR:

chartpak stockist

Design & Development, Complete Artwork Service, Camera Work, Prototype thru to Production PCB Manufacture/Assy.

5 Cork Street, Eccles, Maidstone, Kent, ME20 7HG TELEPHONE (0622) 79987 TELEX 965633

(2348)

#### CIRCOLEC THE COMPLETE ELECTRONIC SERVICE

Artwork, Circuit Design, PCB Assembly, Test & Repair Service, Q.A. Consultancy, Prototypes, Final Assembly. Full PCB Flow Soldering Service.

Quality workmanship by professionals at economic prices. Please telephone **01-646 5686** for advice or further details.

#### **TAMWORTH MANOR** 302-310 GOMMONSIDE EAST, MITCHAM

(1391)

DESIGN SERVICES. Electro. design development and production service available for digital and analogue instruments. RF Transmirters and receivers, telemetery and con rol systems. 20 years' experience. R.C.S. Electronics, Wolsey Road, Ashford, Middlesex. Phone Mr Ellbare 33661 Falkner 53661

DESIGN AND DEVELOPMENT. ANALOGUE, DIGITAL, RF AND MICROWAVE CIRCUIT AND SYSTEM DESIGN. Also PCB design, mechanical design and prototype/small batch production. — Adenmore Limited, 27 Longshot Estate, Bracknell, Berks. Tel: Bracknell (0344) 52023. (656)

P.C.B.s & PANEL LABELS to your requirements. Design — Prototypes — Production. G. N. SLEE CUSTOM PRODUCTS, 78 Derry Grove, Thurnscoe, Rotherham, Yorks. S63 0TP. Telephone: (0709) 895265.

SMALL BATCH PCBs, produced from your artwork. also DIALS, PANELS, LABELS. Camera work undertaken. FAST TURNAROUND. Details: Winston Promotions, 9 Hatton Place, London EC1N 8RU. Tel. 01-405 4127/0960. (9797)

When replying to classified advertisements, readers are recommended to take steps to protect their interests before sending money

# EQUIPMENT REPAIR AND CALIBRATION

FAST, EFFICIENT SERVICE CONFORMANCE TO NATIONAL **STANDARDS** 



(0932) 245670

A division of: PROTOTYPE DEVELOPMENT SYSTEMS LTD Enterprise House, 44-46 Terrace Road Walton-on-Thames, Surrey KT12 2SD

#### FOR THE BEST PCB SERVICE **AVAILABLE**

- ★ Circuit Design & Development Digital and Analogue
- Artwork Layout
  Work of the highest standard by experienced draughtsmen. No minimum charge.

\*\*Board Manufacture
Prototype to semi-production, excellent rates,
24-hour prototype service from filmwork.

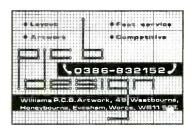
★ Wiring & Assembly PCB assembly, wiring and cable forming by qualified staff.

★ Test Full test facilities available.

One or all services available, no order too small. Please telephone Chelmsford (0245) 357935, or write to HCR Electronics, The Industrial Unit, Parker Road, Chelmsford.

ENGINEERING SERVICES, Design/Development, testing of analogue digital systems. Full sof-tware/hardware STD Bus/Z80 system design and support available. Contact Nigel Golding on Dart-ford 23740 or Orpington 25792 and discuss your requirements. (2586)

# Thamescity Limited Electronic (Analog and Digital), electro pneumatic and control systems, R. & D. facilities for long or short run assembly and test to your design or ours at our new Maidstone facility. 5. Cork Street. 0622 70497 (2281)



# -CLASSIFIED ADVERTISEMENTS-Use this Form for your Sales and Wants

PLEASE INSERT THE ADVERTISEMENT INDICATED ON FORM BELOW

To "Wireless World" Classified Advertisement Dept., Quadrant House, The Quadrant, Sutton, Surrey SM2 5AS

- Rate £3.50 PER LINE. Average six words per line. Minimum £25 (prepayable)
- Name and address to be included in charge if used in advertisement
- Box No. Allow two words plus £5
- Cheques, etc., payable to "IPC Business Press Ltd." and cross "& Co."

NAME	
ADDRESS	

	DEMITTANCE VALUE	ENCLOSED
	ļ	

PLEASE WRITE IN BLOCK LETTERS. CLASSIFICATION

NUMBER OF INSERTIONS.....

# COMPUTER APPRECIATION

16 Walton Street, Oxford OX1 2HQ -Tel: Oxford (0865) 55163

KALLE INFOTEC Model 7 WORD PROCESSOR. Screen based dedicated WP with single 5 1/4 \* floppy disc drive & QUME Sprint 5 daisy wheel printer (55 cps) with single sheet feeder. ALMOST AS NEW. ... £950.00 VISUAL Model 200 VDU. 24 × 80, 9600 Baud etc. with slow scrolling. Externally accessible switches configure for VT52, ADM3A, ADDS520 or HAZELTINE 1500 compatibility. Currently listed at £850. ... £250.00 PHILLPS Model P2121 daisy wheel printer (TEC 'Starwriter'). RS232 interface, DIABLO Compatibility, 25 cps bidirectional printing. In good ex-demo condition. £299.00 CBM Model 8027 daisy wheel printer (Olympia 'Scripta') for PET. 25cps, IEEE interface, BRAND NEW. £350.00 CBM Model 8024 high speed matrix printer (Tally 1200) for PET. IEEE interface, BRAND NEW. £350.00 NEW. £350.00
CBM Model 8024 high speed matrix printer (Tally 1200) for PET. IEEE interface. BRAND NEW. £350.00
CENTRONICS Model 152.2 matrix printer. 150cps, bidirectional, logic seeking, 66,132,216 column format.
Centronics parallel interface. £250.00
MANNESMANNITALLY Model M80MC matrix printer. With microprocessor control, 200cps bidirectional printing with U/L case, self test. Compact but heavy duty machine. BRAND NEW & BOXED £195.00
CENTRONICS Model 730-2 matrix printer. 255.00
CENTRONICS Model 730-2 matrix printer. 132col. 165cps. bidirectional printing with self test. In good ex-demo condition. condition.

£285.00
£278.00
£128.00
£128.00
£128.00
£128.00
£128.00
£128.00
£128.00
£128.00
£128.00
£128.00
£128.00
£128.00
£128.00
£128.00
£128.00
£128.00
£128.00
£128.00
£128.00
£128.00
£128.00
£128.00
£128.00
£128.00
£128.00
£128.00
£128.00
£128.00
£128.00
£128.00
£128.00
£128.00
£128.00
£128.00
£128.00
£128.00
£128.00
£128.00
£128.00
£128.00
£128.00
£128.00
£128.00
£128.00
£128.00
£128.00
£128.00
£128.00
£128.00
£128.00
£128.00
£128.00
£128.00
£128.00
£128.00
£128.00
£128.00
£128.00
£128.00
£128.00
£128.00
£128.00
£128.00
£128.00
£128.00
£128.00
£128.00
£128.00
£128.00
£128.00
£128.00
£128.00
£128.00
£128.00
£128.00
£128.00
£128.00
£128.00
£128.00
£128.00
£128.00
£128.00
£128.00
£128.00
£128.00
£128.00
£128.00
£128.00
£128.00
£128.00
£128.00
£128.00
£128.00
£128.00
£128.00
£128.00
£128.00
£128.00
£128.00
£128.00
£128.00
£128.00
£128.00
£128.00
£128.00
£128.00
£128.00
£128.00
£128.00
£128.00
£128.00
£128.00
£128.00
£128.00
£128.00
£128.00
£128.00
£128.00
£128.00
£128.00
£128.00
£128.00
£128.00
£128.00
£128.00
£128.00
£128.00
£128.00
£128.00
£128.00
£128.00
£128.00
£128.00
£128.00
£128.00
£128.00
£128.00
£128.00
£128.00
£128.00
£128.00
£128.00
£128.00
£128.00
£128.00
£128.00
£128.00
£128.00
£128.00
£128.00
£128.00
£128.00
£128.00
£128.00
£128.00
£128.00
£128.00
£128.00
£128.00
£128.00
£128.00
£128.00
£128.00
£128.00
£128.00
£128.00
£128.00
£128.00
£128.00
£128.00
£128.00
£128.00
£128.00
£128.00
£128.00
£128.00
£128.00
£128.00
£128.00
£128.00
£128.00
£128.00
£128.00
£128.00
£128.00
£128.00
£128.00
£128.00
£128.00
£128.00
£128.00
£128.00
£128.00
£128.00
£128.00
£128.00
£128.00
£128.00
£128.00
£128.00
£128.00
£128.00
£128.00
£128.00
£128.00
£128.00
£128.00
£128.00
£128.00
£128.00
£128.00
£128.00
£128.00
£128.00
£128.00
£128.00
£128.00
£128.00
£128.00
£128.00
£128.00
£128.00
£128.00
£128.00
£128.00
£128.00
£128.00
£128.00
£128.00
£128.00
£128.00
£128.00
£128.00
£128.00
£128.00
£128.00
£128.00
£128.00
£128.00
£128.00
£128.00
£128.00
£128.00
£128.00
£128.00
£128.00
£128.00
£128.00
£128.00
£128.00
£128.00
£128.00
£1 TIT Model 3510 TELEFAX Facsimile transmitter/receiver. Inc. March 1880 NEW & BOXED. machine for transmitting documents over an ordinary phone line. BRAND NEW & BOXED. or £600.00 per pair IBM Golfball printer with Z80 controlled IEEE interface for PET. 15cps & takes standard range of heads. (Complete with head).

TEX TRONIX Model 1932A 35MHz double beam portable oscilloscope. £330.00 TEX TRONIX Model 1932A 35MHz double beam portable scraphics terminals. £350.00 piete with head).
TEKTRONIX Model T332A 35MHz double beam portable oscilloscope.
TEKTRONIX Model 4601 hard copy unit for 400 series graphics terminals.
TEKTRONIX Model 4611 graphics storage display. For use with any DAC computer output.
FACIT Model 4020 high speed paper tape reader. Parallel TTL interface.

Please note: • VAT & Carriage extra on all items • Visitors by appointment, please, • Technical manuals are available from us for many items stocked.

CIRCLE 47 FOR FURTHER DETAILS.

# reesswor

# **INDEX TO ADVERTISERS**

# Appointments Vacant Advertisements appear on pages 91-103

PAGE	PAGE	PAGE
Aero Electronics (AEL)         50           Airlink Transformers         18           AM Electronics         78           Antex (Electronics) Ltd         Inside back cover           Armon Electronics Ltd         68           Aspen Electronics         10	Global Specialities Corporation	Opus Supplies         43           Pantechnic         84           PM Components         78/79           Pye Unicam         63
B. Bamber Electronics       26         Barlec-Richfield Ltd       1         Beckenham Peripherals       10         B.F.I. Electronics       25         Blackstar       77	Happy Memories       84         Harris Electronics (London)       86         Harrison Electronics       38         Hart Electronics       10         Henry's Audio Electronics       66/67         Henson, R. Ltd       68         House of Instruments       85	Radford Laboratory       68         Radio Component Specialists       68         Radiocode Clocks       65         Raedek Electronics       49         Ralfe PF       71         RST Valves       64         RTT Systems       77
Circuit Holdings         4/5           Colomor Electronics         18, 38           Computer Appreciation         104           Cricklewood Electronics         20           Cynpex Ltd         77	ILP Electronics       1,84         Interface Quartz Devices       38         Integrex Ltd       12         J.D.R. Sheetmetal       86	Samsons Electronic
Dataman Designs	Keithley Instruments	Special Product Distribution19Stewart of Reading66Surrey Electronics50
Electrical Times Stock Sheets 86 Electronics Brokers 11, 13, 17, 19 Electronic Equipment Co 85 Electronics & Wireless World Pliers Offer 65 EMS Manufacturing 37	Langrex Supplies Ltd         64           L.J. Electronics         44           Manners KT         78           Mim Electronics         85	Technomatic         80/81           Television         44           Thanet Electronics         50           Thurlby Reltech         77           Triangle Digital Services         37           TK Electronics         14
Farnell Instruments	Number One Systems	Valradio Power 10

OVERSEAS ADVERTISEMENT AGENTS
France & Belgium: Norbert Hellin, 50 Rue de Chemin Veat,
F-9100, Boulogne, Paris.

Hungary: Ms Edit, Bajusz, Hungexpo Advertising Agency, Budapest XIV, Varosliget. Telephone: 225008 – Telex: Budapest 22-4525 INTFOIRE

**Italy:** Sig C. Epis, Etas-Kompass, S.p.a. – Servizio Estero, Via Mantegna 6, 20154 Milan. Telephone: 347051 – Telex: 37342 Kompass.

Japan: Mr. Inatsuki, Trade Media — IBPA (Japan), B.212. Azabu Heights, 1-5-10 Roppongi, Minato-ku, Tokyo 106. Telephone: (03) 585 0581.

United States of America: Jay Feinnan, Business Press International Ltd, 205 East 42nd Street, New York, NY 10017 — Telephone (212) 867-2080 — Telex: 238327.
Jack Farley Jnr., The Farley Co., Suite 1584, 35 East Walker Drive, Chicago, Illionois 60601 — Telephone (312) 63074. Victor A. Jauch, Elmatex International, P.O. Box 34607, Los Angeles, Calif. 90034, USA — Telephone (213) 821-8581 — Telex: 18-1059.

Jack Mantel, The Farley Co., Suite 650, Ranna Building, Cleveland, Ohio 4415 — Telephone (216) 621 1919.
Ray Rickles, Ray Rickles & Co., P.O. Box 2028, Miami Beach, Florida 33140 — Telephone (305) 532 7301.
Tim Parks, Ray Rickles & Co., 3116 Maple Drive N.E., Atlanta, Georgia 30305. Telephone (404) 237 7432.
Mike Loughlin Business Press International, 15055, Memorial Ste 119, Houston, Texas 77079 — Telephone (713) 783 8673. 783 8673.

Canada: Colin H. MacCulloch, International Advertising Consultants Ltd., 915 Carlton Tower, 2 Carlton Street, Toronto 2 - Telephone (416) 364 2269.

\* Also subscription agents.

Printed in Great Britain by Index Printers Ltd., Oldhill, Dunstable, and typeset by Legendary Characters, South Street, Lancing, for the proprietors, Business Press International, Quadrant House, The Quadrant, Sutton, Surrey SM2 5AS. ® Business Press International 1984. Wireless World can be obtained abroad from the following: AUSTRALIA and NEW ZEALAND: Gordon & Gotch Ltd., INDIA: A. H. Wheeler & Co., CANADA: The Wm. Dawson Subscription Service Ltd., Gordon & Gotch Ltd., SOUTH AFRICA: Central News Agency Ltd.: William Dawson & Sons (S.A.) Ltd. UNITED STATES: Eastern News Distribution Inc., 14th Floor, 111 Eighth Avenue, New York, N.Y. 10011.

# THE NEW ANTEX TCSU-D

temperature control digital soldering unit

# has joined the Antex range advancing the science of solderi

With the New Antex TCSU-D High-Value, high-performance unit. Its simple design incorporates an LED display and a unique ULA integrated circuit, custom-built for Antex by Ferranti.

Tight temperature control can be maintained by setting the station then removing the knob, preventing any further alteration, for laboratory, for workshop, for production-line. Joins the most sophisticated range of soldering equipment. Irons, bit, kits, stands, units and accessories — each at the forefront of soldering technology. It's just one more advanced from Antex.

For the very latest in the science of soldering send for a catalogue now

Please send literature and price list to: Made in England. Our products are widely distributed by Address wholesalers and retailers throughout the U.K. Please try Telephone. your local dealer. Excluding V.A.T. (15%) and and keep up to date with www the science of soldering Postage & Packing from ANTEX



TCSU1 Soldering Station
For safe 24 volt temperature-controlled miniature soldering iron, variable tip temperature 65-430°C, antistatic earth connection, with XSTC or CSTC iron R.R.P£59.50 ST4 Stand

Model C 15 Watts Stainless steel shaft only. 240 and 115 volts R.R.P. £5.60 50 and 24 volts R.R.P. £5.80

SK5 Soldering Kit Contains model ST4 stand R.R.P. £8.00

Contains model XS230 iron and the ST4 stand R.R.P. £8.10

SK5-BP and SK6-BP Soldering Kits Fitted with safety plugs. SK5-BP kit R.R.P. £10.10

CS230 iron and the SK6 Soldering Kit

SK6-BP kit R.B.P. £10. 10

TCSU-D temperature control digital soldering unit.

Temperature range — ambient to 495°C. ● Bit temperature maintained to ± 5°C. ● Zero crossing switching ● Detachable sponge-tray and includes the world-famous ANTEX Iron. R.R.P. £69.95

temperature control digital



Model XS 25 Watts Available for 240 and 115 volts R.R.P. £5.90 50, 24 and 12 volts R.R.P. £6.10

Model CS

Model XS-BP 25 Watts Fitted with safety plug 240 volts R.R.P. £7.90

Model CS — 17 Watts Available for 240

and 115 volts R.R.P. £5.80 50, 24 and 12 volts R.R.P. £6.00 Model CS-BP

17 Watts Fitted with safety plug 240 volts

ANTEX (Electronics) Ltd.,

Mayflower House, Plymouth, Devon. Telephone: 0752 667377 Telex: 45296 CIRCLE 002 FOR FURTHER INFORMATION

# P8000 — THE PRODUCTION PROGRAMMER THAT HANDLES ALL NMOS EPROMS



Checks, Programs, Compares up to 8 devices simultaneously Handles all NMOS EPROMS up to projected 128K designs with no personality modules or characterisers - See list

Easy to use, menu driven operation for blankcheck, program, verify, illegal bit check, checksum, self-test

Constant display of device type, mode and fault codings

Individual socket LED indicators for EPROM status

Comprehensive EPROM integrity checks - Illegal bit check, data and address shorts, constant power line monitoring

Full safeguard protection on all sockets

Automatic machine self-test routine

RS232C interface supplied as standard

Powered down sockets

Cost effective price -£695 + VAT

Available from stock

Write or phone for more details

2704
2708
2716(3)
2508
2758A
2758B
2516
2716
48016
2532
2732
2732A
68732-0
747
68732-1
68766
68764
2764
2564
<b>MK2764</b>
25128

# **DISTRIBUTORS REQUIRED**



# **EXPORT ENOUIRIES WELCOME**

**GP Industrial Electronics Ltd.** 

Tel: Plymouth (0752) 332961

27128

Telex: 42513

Unit E, Huxley Close, Newnham Industrial Estate, Plymouth PL7 4JN