

Save where you see this sign.

It's the sign to bank on for cost savings in the quality inspection of completed printed circuit boards.

Marconi Instruments Automatic Electrical Inspection system pays the dividends. If you produce say 1,000 boards per week of thirty different designs with 12 new designs each year, then you will break even in a year and save twice the cost of the equipment within three. Even with a much lower throughput of more varieties the savings are great. And the resultant increase in reliability of your product can save you even more in the field.

Requiring only unskilled labour to




mi: THE PRODUCTION COST SAVERS

MARCONI INSTRUMENTS LIMITED

Longacres · St. Albans · Hertfordshire · England AL4 OJN · Telephone: St. Albans 59292 · Telex: 23350

WW-001 FOR FURTHER DETAILS

A GEC-Marconi Electronics Company.



"SEE US AT E.P.G. EXHIBITION, BLOOMSBURY CENTRE, LONDON, WC1. 21st - 23rd Sept. 1976".

VERSATILE RELIABLE PORTABLE

120 BASIC RANGES

50μV/500V fsd, 50pA/500mA fsd, -90dB/+50dB mid scale. Acc.±1.5% fsd above 500μV & 500pA. AC V, I & dB

Response 3Hz/200kHz above $500\mu V$ and 500nA. Input R = $100M\Omega$ on volts.

 $150\mu\text{V}/500\text{V}$ fsd, 150pA/500mA fsd, polarity reversible. Acc. $\pm 1.5\%$ fsd above $500\mu\text{V}$ & 500pA. DC V, I & NULL

Input R = $100M\Omega$ on volts. 5 Null ranges have centre zero lin/log scale covering ± 4 decades.

 $0.2\Omega/10\,G\Omega$ in 7 ranges, polarity reversible. Low test voltage for solid state circuits. RESISTANCE

: Uses 3V source with current ranges to test capacitors, diodes and resistance up to $100\,\text{G}\Omega$. LEAKAGE at 3V

VOLT DROP at 10mA : Uses 10mA source with voltage ranges to test diodes, LED's and resistance down to 10 mΩ.

30 OPTIONAL RANGES

0.5 V/500 V fsd, 10 kHz/1 GHz, using RF Probe. Price £20 + VAT. RF VOLTS

1.5kV/50kV fsd, AC/DC, using HV Probe. Price £14 + VAT. HIGH VOLTS

HIGH CURRENT

1.5A/50A fsd, AC/DC, using Current Shunt. Price £14 + VAT.
-150°C/+500°C fsd in 7 ranges using Temperature Probe. Price £36 + VAT. TEMPERATURE

The instrument operates from a 9 volt battery, life 1000 hrs., or, AC mains when optional Power Supply Unit is fitted. Size is 240mm x 150mm x 80mm. Weight is 1.75 kg. Meter scale length is 140mm. Leather case is available at £12 + VAT.

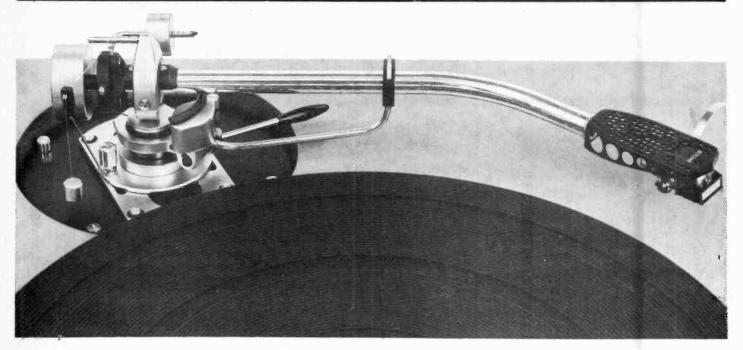
ELECTRONICS LTD.

MOXON STREET, BARNET, HERTS., ENGLAND, EN5 5SD TEL: 01- 449 5028/440 8686



This turntable by Technics offers the mechanical excellence of the SL110 in a more compact form.

Ideally suited to our precision pick-up arms, its use is detailed in information sheet No. 15, a copy of which will be sent to you on request.



Write to Dept 0638A · SME Limited · Steyning · Sussex · England



The best pick-up arm in the world WW — 068 FOR FURTHER DETAILS

ISOPHON

How do you advertise a Horn Tweeter?

We had thought of showing a picture of a French Horn—aesthetically more pleasing than a Horn Tweeter—but instead decided just to proudly include a photograph of our NEW HORN TWEETER





We are excited about this new addition to the product line and feel sure that you will be too, when you examine the specification and listen to the sound.

We are confident it will not be long before this Horn Tweeter joins our other successful products like the Dome Tweeters KK7, KK8 and KK10. There are, of course, many other drive units to choose from in the Isophon range including bass units, dome midrange units and assembly kits.

Why not send for the Isophon catalogue containing 28 pages of useful information which we will be happy to send you, free of charge, on receipt of the cut-out coupon.


Hayden Laboratories Ltd



Churchfield Road, Chalfont St. Peter, Bucks. SL9 9EW Tel: Gerrards Cross (02813) 88447 ENGLAND

	HAY	D	E	A
--	-----	---	---	---

Name .		 	 	
Address	 	 	 	
				.
	 	 	 . .	



The world over-You get the best service from Haltron

For high quality electronic valves, semiconductors and integrated circuits — and the speediest service — specify Haltron. It's the first choice of Governments and many other users throughout the world. Haltron product quality and reliability are clearly confirmed. The product range is very, very wide. And Haltron export expertise will surely meet your requirements. Wherever you are, get the best service. From Haltron.



Hall Electric Limited, Electron House, Cray Avenue, St. Mary Cray, Orpington, Kent BR5 3QJ. Telephone: Orpington 27099 Telex: 896141

III Page 18

Danavox

INTERNATIONAL

DANAVOX (GT. BRITAIN) LTD.
"BROADLANDS" BAGSHOT ROAD.
SUNNINGHILL, ASCOT, BERKS.

> STETOCLIP JUNIOR 60 HEADSET

STETOCLIP LIGHTWEIGHT HEADSET SENIOR STELOCLIP HEADSET



STETOMIKE BOOM MICROPHONE HEADSET



STANDARD & SUB-MINOR EARPHONES



PLASTIC EARHANGERS



DANAMIC FIDELITY EARSET



TETOTULE HEADSET



2,5 mm and 3,5 mm JACK PLUGS & SOCKETS



DANASOUND HEADSET



DANASONIC INDUCTION AUDIO LOOP RECEIVER



SUBMINIATURE SWITCHES

WW-052 FOR FURTHER DETAILS



LOOK WHAT HAPPENED WHEN ALICE AND PETE GOT TOGETHER...

They produced the Alice-Keeley Q.A.M.3 Quality Assessment Monitor Loudspeaker. A development of the I.B.A. approved A.701.

It is fitted with an integral 100 watt 'Current Dumping' amplifier — need we say more?

For professional use the Q.A.M.3-P is available with balanced input and thermal power limiting.

The four unit, acoustically loaded bass reflex speaker is the result of countless hours of development time, aimed at producing a unit to complement the superb quality of the amplifier.

IT DOES!

The Q.A.M.3 is the first in a new Alice range of Hi-Fi equipment, with professional facilities and performance.

Soon you will be hearing about the P.S.C.1 stereo pre-amplifier and P.200 stereo power amplifier.

For up-to-date information, contact Barry Porter,

ALICE (STANCOIL LTD.), ALEXANDRA ROAD, WINDSOR, BERKSHIRE
TEL: 07535-51056. TELEX: 849323

The amplifier fitted to the Q.A.M.3 incorporates output circuit techniques patented by the Acoustical Manufacturing Co. Ltd., manufactured under licence by Stancoil Ltd.



transformers

mains, audio, microphone, ferrite core and other wound components

A wide range of transformers manufactured in production quantities to customers individual requirements


Prompt Prototype Service available TRANSFORMER
WITH UNIVERSAL
END FRAMES AND
TURRET LUG CONNECTIONS



MICRÓPHONE TRANSFORMER IN MUMETAL CAN



TRANSFORMER WITH
TWO HOLE CLAMP AND
SOLDER TAG CONNECTIONS



Drake Transformers Limited

Telephone: Billericay 51155

Kennel Lane, Billericay, Essex.



COLOURFUL A choice of colour combinations for maximum eyeappeal and visibility.

TOUGH Indefinite indoor life. 1-3 years outdoor life.

SELF-ADHESIVE No screws to fix, no holes to drill.

ECONOMICAL Labels cost about 2½p per square inch.

OUICK Easy, three stage process takes 5-15 minutes. No darkroom, no waiting for outsiders.

FREE DEMONSTRATION

Return coupon to arrange a free demonstration on your premises. And discover for yourself why corporations like British Rail, BAC and the RAF are making their marks with 'Scotchcal' Photolabels from 3M. Sire lelephone Dublin 801903 3M and Scotchcal are trade marks.

Complete the coupon for your **FREE DEMONSTRATION** or for your INTRODUCTORY

£2 INTRODUCTORY KIT

If you prefer, send £2 with the coupon for a complete introductory kit. All you need is an ultra-violet light source. Your £2 kit contains everything else for your first set of photolabels.

3M UNITED KINGDOM LIMITED Regd. Office: 3M House, Wigmore Street, London WIA IET Eire Telephone Dublin 851555 Regd. No: 241888.

To D. Graddon. Decorative Products Group 3M United Kingdom Limited, FREEPOST 18 London W1E 1YZ. I should like to know more about your Photolabel System. Please arrange a free demonstration. Please send me your introductory kit. I enclose cheque/PO for £2, made

payable to 3M United Kingdom Limited. Please send further literature.

1	NAME		
	TITLE		
-	COMPANY		

INDUSTRY ADDRESS.

ww 9/76

TEL. NO.

Photolabel



FAST RESPONSE STRIP CHART RECORDERS

Made in USSR



Type H3020 - 1 Single pen

Specification


Basic error. 2.5% Sensitivity 8mA F.S.D. Response 0.2 sec. Width of each channel 80mm

Chart speeds, selected by

push buttons 0.1-0.2-0.5-1-2.5-

-5-12.5-25mm/sec.

Type H3020-3 Three-pen



Recording:

Syphon pen directly attached to moving coil frame, curvilinear co-ordinates

Equipment:

Marker pen, Timerpen, Paper footage indicator, 10 rolls of paper, connectors.

Dimensions:

H320-1: 285x384x16.5mm H320-3: 475x384x16.5mm

> PRICE: H320-1 £108.00 H320-3 £160.00

Exclusive of VAT

Available for immediate delivery

Z & I AERO SERVICES LTD.

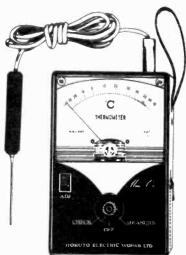
44A WESTBOURNE GROVE, LONDON W2 5SF

Tel. 01-727 5641

Telex: 261306

WW-057 FOR FURTHER DETAILS

ELECTRONIC INDUSTRIAL THERMOMETER



THE MODERN WAY TO MEASURE TEMPERATURE

A Thermometer designed to operate as an Electronic Test Meter. Will measure temperature of Air, Metals, Liquids, Machinery, etc., etc. Just plug-in the Probe, and read the temperature on the large open scale meter. Supplied with carrying case, Probe and internal 11/2

scale meter. Supplied with Carry...s
volt standard size battery.

Model "Mini-Z 1" measures from—40° C to + 70° C

Model "Mini-Z 2" measures from + 100° C to + 500° C

Model "Mini-on Hi" measures from + 100° C to + 500° C


PRICE £20.00 each [VAT 8% EXTRA]

HARRIS ELECTRONICS (LONDON), 138 GRAY'S INN ROAD, LONDON. WC1X 8AX ('Phone 01-837 7937)

WW-030 FOR FURTHER DETAILS



TRANSDUCER and RECORDER **AMPLIFIERS and SYSTEMS**



reliable high performance & practical controls. individually powered modulesmains or dc option single cases and up to 17 modules in standard 19" crates small size-low weight-realistic prices.



49/51 Fylde Road Preston PR12XQ Telephone 0772 57560

Fylde Electronic Laboratories Limited.



The Best



Fully stabilized

entire Da

- Input/output isolation
- Short circuit protection
- Fully shielded, low radiation
- Commutation spikes less than 20 mV P-P

77	TT			TY	PICAL
Cat. No.	Nominal DC Input Voltage	OUT Volts	PUT	REGULA	LOAD
			0.25	.006	006
NV7300	5	2x15 180	0.25	2.5	2.5
NV7308	5				.024
NV7312	12	5	1.00	.005	.024
NV7314	12	2x 5	1.00	.005	
NV7317	12	6	1.00	.009	.021
NV7319	12	2× 6	1.00	.009	.023
NV7323	12	2x12	0.50	.014	.011
N V 7328	12	2×15	0 50	019	.011
NV7336	12	24	0.5	.07	.09
NV7342	24	5	1.00	.004	.024
NV7344	24	2x 5	1.00	.004	.024
NV7349	24	2x 6	1.00	.008	023
N V 7353	24	2×12	0.50	.010	012
NV7357	24	15	1.00	.024	.021
N V 7358	24	2x15	0.50	.015	.012
.NV7366	24	24	0.5	.07	.09
N V 7368	24	50	0.25	.3	.2
NV7372	50	5	1.00	002	.024
	50	2×12	0.50	.007	.011
N V 7383		2×15	0.50	.010	.012
NV7388	50	24	0.5	.07	.09
N V 7 3 9 6	50		0.25	.3	.2
 NV7398 	50	50	0.25	. 3	

Based on ambient 20°C, 100sq. in heatsink modules facilitating polarity changes Additional designs are fully described in GT.218.

AC Input - Minimod Series

- P.C. mounting interchangeable with most American types
- Linear stabilization
- Foldback current limiting
- Wide temperature range
- Modules available for U.K (210-250v), European (200-240v) and American (106-121v) requirements
- Supply Frequency 50-400Hz

Type	OUTPUT		Short Circuit Current mA	% Regulation
number	Voltage*	Amps	(Typical)	(Typical)
PU01	5	0.5	370	0.3
PU02	5	1.0	770	0.5
PU03	15-0 15	0.10	37	0.1
PU04	15 0 15	0.20	84	0.1
PU05	12 0 12	0.12	45	0.1
PU06	12 0 12	0.24	120	0.2
PU11	18-0 18	0.15	50	0.1
PU10	15	0.10	37	0.1
PU12	12	0 10	45	0.1
PU13	18	0.065	23	0.1

*Voltage tolerance 5v models \pm 0.1v. All other models \pm 0.2v

Nickel-Cadmium Cell Charger Units

Constant current outputs permitting up to 10 cells to be charged in series. DC INPUT NV7304 AC INPUT PU07

ALL UNITS DESCRIBED ARE NORMALLY AVAILABLE FROM STOCK: SPECIAL DESIGN SERVICE, CUSTOM RUILT UNITS FOR APPLICATIONS REQUIRING DIFFERENT SPECIFICATIONS ARE PRODUCED AS PART OF OUR STANDARD SERVICE, TRY US FIRST.

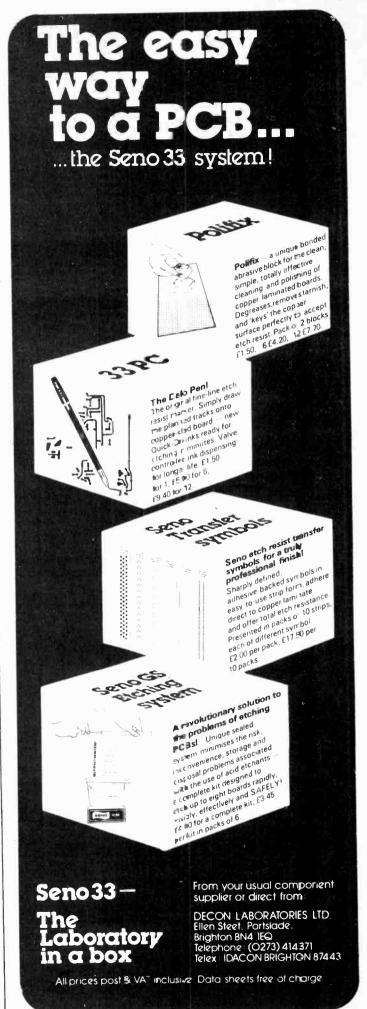


(Gardners)

Gardners Transformers Limited Christchurch - Dorset BH23 3PN Telephone 0201 5 2284 Telex 41276 Gardners XCH

Approved manufacturers of electronic transformers, modular

power supplies, inverters and converters to Defence Standard 05-21





MODEL 8 MK. V

CONTRACTORS TO H.M. GOVT. P.O. APPROVED

7-14 DAYS SERVICE

TO SOLVE YOUR INSTRUMENT PROBLEMS CONTACT

LEDON INSTRUMENTS LTD.

GLADSTONE WORKS, GLADSTONE ROAD, FOLKESTONE, KENT (STD) 0303 57555 & 59341



STOCKISTS

ALSO SUPPLIERS OF GEC RISSO AND OTHER MULTI-RANGE TEST SETS

INLAND MOTOR amplifiers and motors



Features:

Small size for package flexibility

Wide band-width for fast servo response

Voltage or current feedback to provide low or high impedance output.

Adjustable gain for maximum flexibility.

Current limiting to prevent demagnetization of a DC torque motor and for short circuit protection.

Applications: DC Torque Motors Other DC Servo Motors **Deflection Coils** Servo Valves Low Inertia Motors.

DIRECT DRIVE

TORQUE MOTORS TACHOGENERATORS BRUSHLESS MOTORS SERVO MOTORS for

Aerospace/Military applications.

Inland products are available from plants in USA or Europe. Motors for tapedrives. capstan drives and instruments are also available.





Inland UK Representatives 219 Kings Road, Reading RG1 4LS Berkshire Telephone: Reading (0734) 68980/65929 Telex: 847032

WW - 045 FOR FURTHER DETAILS

MODULES



68.00

4 RED 0 5" LEDs ALARM (excl. case) 8.00 Module: Assembled (excl. case) 8.50 Complete Clock Kit Incl. Case 10.36 Ready built Clock Incl. Case 14.00

ALARMS: Built-in alarm: Tilt operated snooze
AM/PM indicator: Power failure indicator

ALPHA

4 GREEN 0.5" DIGITS

from £9.00

10.50 11.00 12.91 16.50

Module Kit . . . (excl. case) Module Assembled (excl. case) Complete Clock Kit . . . Perspex Case

Ready-built Clock Perspex case

STD **ALARM** 9.00 12.00

10.00

11.50

14.50

Genuine Teak Veneer Case or Perspex Case Colours: Black, White, Red, Blue, Green, Orange. Available separately

Built Alpha Units: State 12 or 24 hour 2-YEAR GUARANTEE ON READY BUILT CLOCKS

NOVUS CALCULATORS 650£5.40 850

Send S.A.E. for complete range




13.00

14.00

17.00

£3.78

CWO. PULSE ELECTRONICS LTD. (W2) 202 SHEFFORD ROAD, CLIFTON, SHEFFORD, BEDS. Tel. Hitchin (0462) 814477



Sweet sixteen

The Quad 405 is only the sixteenth product to carry the Quad name, each of which, has made a significant contribution to the development of sound reproduction and acquired a following of loyal and satisfied customers

The Quad 405 current dumping amplifier represents another step forward in amplifier technology, executed with the attention to engineering and aesthetic detail,

and manufactured with the concern for reliability which have been the hallmarks of Quad equipment for twenty-five years.

For further details on current dumping and other Quad products write to

Dept. WW The Acoustical Manufacturing Co. Ltd., HUNTINGDON, Cambs., PE18 7DB Telephone (0480) 52561

QUAD

Design Council Award 1976

for the closest approach to the original sound for twenty-five years

QUAD is a Registered Trade Mark

WW - 013 FOR FURTHER DETAILS

AMCRON POWER AMPLIFIERS

The AMCRON range of DC-coupled power amplifiers are used by Government, and University Research Departments as well as by Industry for a variety of applications ranging from Shaker, and Vibrator driving, to driving both AC and DC Motors, providing variable frequency power supply, or high voltage material testing. All models are DC-coupled throughout, with Intermodulation, and Harmonic Distortion below 0.05%, damping factor of at least 400 from DC to 1 kHz, and the ability to operate into load impedances from 1 ohm to infinity even into highly reactive loads



M600

RMS power out

Power bandwidth Phase response Slew rate Hum & noise **Dimensions**

750 watts into 8 ohms 1,350 watts into 4 ohms DC to-20 kHz + 1 db -- 0 db + 0' -- 15' DC -- 20 kHz 16 V/usecond 120 db below 600 Watts 19" std rack, 834" H, 16½" Deep



DC 300A

500 watts rms into 2.5 ohms (1 chan) DC-20kHz + 1 db — 0 db +0. — 15' DC to 20kHz 8 volts per microsecond At least 110db below 150 watts 19" Rackmount, 7" High, 9%"



D150A

200 watts into 2.5 ohms (1 chan) DC-20 kHz + 1 db, - 0 db + 0', - 15' DC to 20 kHz 6 volts per microsecond At least 115 db below 90 watts 19" Rackmount, 514" H, 834" D.




MACINNES LABORATORIES LTD.

Macinnes House, Carlton Park Industrial Estate Saxmundham, Suffolk IP17 2NL. Tel: (0728) 2262 2615

WW-026 FOR FURTHER DETAILS

MACINNES FRANCE

45 Rue Fessart Paris 75019, France Tel: 203-30-01



WW - 008 FOR FURTHER DETAILS



WW-040 FOR FURTHER DETAILS

JES AUDIO INSTRUMENTATION



Distortion Measuring Unit-low cost distortion measurement down to .01% £48.00

Illustrated the Si452

£60.00

Comprehensive Millivoltmeter 350µ Volts 20 ranges Si453

£60.00


Low distortion Oscillator sine - square - RIAA

prices plus VAT

J. E. SUGDEN & CO. LTD. Tel. Cleckheaton (0274) 872501 CARR STREET, CLECKHEATON, W. YORKSHIRE B19 5LA

WW-021 FOR FURTHER DETAILS

How every hi-fi dealer can increase his sales and improve his service



The Ferrograph RTS 2 is a complete, single-unit audio analyzer. Used by leading manufacturers and dealers throughout the world, it is the only single equipment available that can run exhaustive checks on hi-fi-including amplifiers, tape recorders, equalisers and mixers—making it an invaluable aid to sales and service.

Increase your sales!

By using the RTS 2 in your hi-fi store. your salesman can quickly prove to customers that the hi-fi system he is demonstrating is as good as it sounds. In a matter of seconds. up to ten different tests can be carried out, using just one pair of leads. (The push-button operation is so simple. even unskilled staff can make accurate measurements.)

Result? The customer is reassured, confident he is getting value for money. So you sell more, more easily.

Improve your service!

But the RTS 2 is much more than a cost-effective sales aid. Used in your service department, it quickly identifies faults, making your after-sales back-up more efficient. And more profitable. You don't need a variety of incompatible test gear-so there are fewer connections, no hum-loops, no time-consuming frustrations. All of which means you save money.

The RTS 2 & an unbeatable demonstrator It's so simple! And as test equipment. there's nothing faster.



Photograph by courtesy of Sewards in Reading.

Ferrograph RTS 2

the complete, single-unit audio test set.



Wilmot Breeden Electronics Ferrograph Rendar Wayne Kerr

Send me more information about the RTS 2 audio test set.

I would like a demonstration. Phone me to arrange an appointment.


Name Address
Company

Tel. No

Wilmot Breeden Electronics Limited. Durban Road. South Bersted. Bognor Regis. West Sussex. PO22 9RL. Telephone: Bognor Regis 25811 (STD Code 02433)

Ask us for a demonstration of the Ferrograph RTS 2 before your customers ask you. Send off the coupon today!

NEW! Sine-square oscillators



- 10Hz to 1MHz
- Up to 12V p-p
- 3W into 3Ω LFP1
- Low audio distortion
- Low bounce
- Mains/battery operation, meter

and TTL output - LFM4



FARNELL INSTRUMENTS LIMITED
SANDBECK WAY, WETHERBY, WEST YORKSHIRE LS22 4DH
TELEPHONE 0937-3541 TELEX 557294

LONDON OFFICE: TELEPHONE 01-864 7433 and 7434

WW-074 FOR FURTHER DETAILS





WW - 023 FOR FURTHER DETAILS

CROPICO DECADE RESISTANCE BOXES

ACCURACY 0.1% at full rated current

Suitable for use in d.c. and a.c. Circuits



4, 5 or 6 Decades

 $0.0001\Omega - 10M\Omega$

FOR RELIABLE AND REPEATABLE VALUES AT A REALISTIC PRICE

RELIABLE

because all components are manufactured in our own factory under our strict supervision and stringent quality control procedures.

REPEATABLE

values because all decades use the Cropico SP1 switch which is renowned for its low and constant contact resistance. The resistance coils are wound from specially selected high quality Manganin wire.

CROYDON PRECISION INSTRUMENT CO., Hampton Road, Croydon CR9 2RU Tel. 01-684 4025 and 4094

WW-098 FOR FURTHER DETAILS

It's the cat's whiskers!

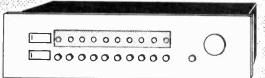


A fascinating excursion into the past. The author has unearthed some 400 trade names from the crystal set days, along with nearly 200 manufacturers—giving the name of the set, technical description and original price. He also reviews the first days of broadcasting and looks at the difficulties experienced by crystal set users. Concise information and over 40 illustrations make this book a valuable work of reference as well as a rare piece of nostalgia for collectors.

UNITALE
LECTE
LECT

£2.80 inclusive d	irect from \	Virele:	ss World	t, Room	11, Genera	al Sales
Dept., IPC Busin	ness Press	Ltd.,	Dorset	House,	Stamford	Street,
London SE1 9LU						

Name	 	
Address	 	 vcs



fm tuner number two

The New FM Tuner from Ambit.

1.2uV for 30dB SN, adjustable output voltage, ultrasonic suppression better than 70dB. 6 presets, geared manual drive. Double IC stabilizers. Supplied with prealigned Larsholt RF/IF and decoder module. Complete with black woodgrain cabinet, and solid aluminium front panel. Kit £55.50 (£62.43 inc. VAT)

Built and tested £79.75 (£89.71 inc. VAT) (Carriage £3.00 extra)

modules for rf, if, mpx: audio and general components

NEW	7020	Dual ceramic filters, 2 stage preamp into the improved CA3089E (HA1137W), with mute, AFC to suit ANY varactor tunerhead, meter output and edge terminations. kit £5.25 built £6.55
NEW	92310	The MC1310 mpx decoder, with twin audio preamps, and BLR3107 ultrasonic block filter. kit £5.35 built £6.65
NEW	71197	A new varicap tuner for MW/LW, with ceramic filter, 80dB AGC, low noise and distortion. kit with ferrite rod £9.65 built £11.35
NEW	5800	The state of the art in FM tunerheads. 6 double varicap tuned circuits, 2 MOSFET AGC controllable RF stages, double tuned IF output stage. kit £11.35 built £14.00
TDA2020	kit	A stereo power amp, with the TDA2020 15W

0A2020 kit	A stereo power amp, with the TDA2020 15W RMS 0.1% THD IC from SGS.
	£7.85. (Special extruded heatsinks 75p each).
NEAD 10	1 /* . PW

LINEAR	ICS	(at c	5701	DISCHETE DE	VICES
CA3089E CA3090AQ MC1310 SN76660 TBA120AS TBA651 uA720 LM380 LM381 TBA810 TCA940 TDA2020	1.94 3.75 2.20 0.75 1.00 1.81 1.40 1.00 1.81 1.09 1.80 2.99	LS8038 NE560 NE561 NE562 NE565 NE566 7805UC TDA141 78M20U uA723 NE550	2 0.95*	ZTX107/8/9n ZTX212/3/4p ZTX551/451pn BF256 40673/MEM616 40822/MEM615 BD535n(60v - 50w) BD535p(60v - 50w) BD609n(80v - 90w) BD610p(80v - 90w) n = NPN type p = PN ptype	0.14 0.16 0.18 0.34 0.50 0.38 0.52 0.53 0.70 1.20
VADACT	ODC	Leon	FDIMMEDO		

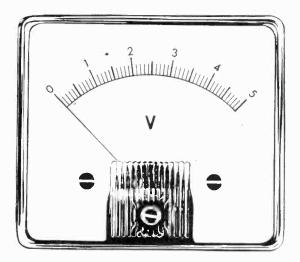
LM381 TBA810 TCA940 TDA2020	1.81 1.09 1.80 2.99	78M20UC uA723 NE550 NE567	1,20° 0.80° 0.80° 2.50°	BD609n(80v - 90w) BD610p(80v - 90w) n = NPN type p = PN p type	0.70 1.20
VARACT	ORS	FOIL TR	IMMERS	POTS	
MVAM2 MV104/BB1	1.05 04 0.45	3-12pF 4-30pF	0.18 0.23	100k+100k LIN 100k+100k with	0.60
BA102 BA121	0.30	6-45pF	0.26	50% tap	0.65
DAIZI	0.30	(7.5 diamete	r types/	20 turn 100k diode law	0.35
токо с	OILS, FI	LTERS, TUI	VERS FOR	R AM/FM AND	MPX.

Full details of	f stano	lard types in lists:	
10mm IFTs for 455-470kHz	27p	Linear Phase filter for 10.7MHz	2.25
10mm IFTs for 10.7MHz	30p	MFH41/71T mechanicals for 455	1.65
Ceramic filters for 10.7MHz	50p	SFD470 new Murata ceramic block	0.75
Ceramic filters for 6.0MHz	80p	BLR3107 19/38kHz notch (stereo)	1.60
Ceramic 455kHz type CFX104	1.50	Variable chokes 11, 23 & 36mH	.30
CFT455B/C, CFT470C ceramic	60p	EC3302 low cost varicap FM tuner	5.50
CFU050D 470kHz ceramic	65p	EF5600 5 stage varicap FM head	12.50

Send an SAE for a free price list and stock list. There is a new Larsholt Signalmaster FM tuner and more details on our range of wireless products. PP 22p per order, VAT is generally at 12½% - and the min. CWO charge is £1. Min. invoice £7.50, Catalogue 40p. (* 8% VAT).

37 HIGH STREET, OOD, ESSEX.

METER PROBLEMS?



137 Standard Ranges in a variety of sizes and stylings available for 10-14 days delivery. Other Ranges and special scales can be made to order.

Full Information from:

HARRIS ELECTRONICS (London)

Phone: 01/837/7937 138 GRAYS INN ROAD, W.C.1

WW - 031 FOR FURTHER DETAILS



Kings Road Crowthorne Berks Telephone: Crowthorne 5757/8

WW-005 FOR FURTHER DETAILS



GRAMPIAN REPRODUCERS LTD.

HANWORTH TRADING ESTATE, FELTHAM, MIDDLESEX, ENGLAND. TEL: 01-894 9141

Grampian introduced the modular plug-in concept for building multi facility sound installations, together with solid state audio switching over three years ago. Since then many hundreds of complex installations have been supplied and have set a standard for reliability under the most stringent conditions. All equipments are built to a necessary engineering standard and not down to a price with its ultimate high cost of ownership.

All amplifying equipments supported by an extensive range of manufactured microphones, loudspeakers and all items required for sound installations by the firm of forty years standing in the sound business.

X222

WW-062 FOR FURTHER DETAILS



WW - 007 FOR FURTHER DETAILS

FLECTRONORGTECHNICA

carbon film RESISTORS

 $\frac{1}{8}$ and $\frac{1}{4}$ w 70° C 5% tol. E.12 EX-STOCK

£4.50 PER 1,000 PLUS V.A.T

Contact John Gingell

Z &

AERO SERVICES LTD.

44A Westbourne Grove London W2 5SF TEL: 01-727 5641 TELEX 261306

WW-077 FOR FURTHER DETAILS

DATA AND COMMUNICATIONS TERMINALS

Teletype 28, 32, 33, 35, 40
TermiNet 30, 300 & 1200 (30 and 120 cps)
Teleterm 1132 and 1200 series (portable / fixed 30 cps)
with integral coupler and RS 232C)
Other page printers (by Siemens, ITT Creed, etc.)

- ★ Spares, repairs, overhauls and maintenance
 - ★ Other types and models available
 - * Refurbished units also available
 - ★ Short and long period rentals
 - ★ Minicomputer interfaces
 - ★ Quantity discounts
 - ★ Immediate delivery

TELEPRINTER EQUIPMENT LTD. 70-80 AKEMAN STREET, TRING, HERTS., U.K.

Telephone 0442-82-4011 Cables RAHNO Tring Telex 82362 A/B Batelcom Tring



WW-017 FOR FURTHER DETAILS

Join the Digital Revolution

Understand the latest developments in calculators.

computers, watches, telephones, television, automotive instrumentation . . .

Each of the 6 volumes of this self-instruction course measures 11¾" x 8¾" and contains 60 pages packed with information, diagrams and questions designed to lead you step-by-step through number systems and Boolean algebra, to memories, counters and simple arithmetic circuits, and on to a complete understanding of the design and operation of calculators and

Design of Digital Systems.



surface post anywhere in the world.

Payments may be made in foreign currencies

Quantity discounts available on request.

VAT zero rated.

Also available — a more elementary course assuming no prior knowledge except simple arithmetic Digital Computer Logic and Electronics.

In 4 volumes

Basic Computer Logic

- Logical Circuit Elements Designing Circuits to Carry Out Logical Func-
- 4. Flipflops and Registers

plus 80p P. & P.

Offer Order both courses for the bargain price £9.70, plus 80p P. & P.

Designer Manager Scientist **Engineer** Student

These courses were written so that you could teach yourself the theory and application of digital logic. Learning by self instruction has the Enthusiast advantages of being quicker and more thorough than classroom learning. You work at your own speed and must respond by answering questions on each new piece of information before proceeding to the next.

Guarantee—no risk to you

If you are not entirely satisfied with Design of Digital Systems or Digital Computer Logic and Electronics, you may return them to us and your money will be refunded in full, no questions asked.

To Cambridge Learning Enterprises, Dept COM FREEPOST, St. Ives, Huntingdon, Cambs, PE17 4BR 'Please send me set(s) of Design of Digital Systems at £7.00 each, p & p included					
*orset(s) of Digital Computer Logic and Electronics at £5.00 each, p & p included					
for combined set(s) at £10.50 each, p & p included					
Name					
Address					
delete as applicable No need to use a stamp — just print FREEPOST on the envelope.					

For those appreciate Quality...

a complete electronic kit

The Forgestone 400

high quality

colour television receiver

A really up-to-the-minute kit, with all these Plus Features . . . Fully isolated power supply

- 9 integrated circuits
- Thick film resistor units
- Ready-built and aligned IF module
- Glass epoxy printed circuit Full technical construction
- manual High quality components
 LT supply regulator Buy as you build - all Forgestone Kitsets are for the constructor of today, each section of the kit is available separately. Please send stamp for further details of these quality products.

Forgestone Colour Developments Limited

Ketteringham, Wymondham, Norfolk, NR18 9RY, U.K. Telephone: Norwich 810453 (STD 0603)

MAIL ORDER - Barclaycard & Access accepted



· Plugs and sockets for easy

Each module kit available

panel removal

separately



WW-010 FOR FURTHER DETAILS

Switching problems? Rely on Zettler.

Producing 30 basic types of relay and 15.000 variants with regard to contact stacks, terminals, energizing current and contact material, Zettler is among the largest manufacturers of electro-mechanical

Our product range comprises: Low profile (flatform) · Timing Miniature Low contact capacity · Hermetically sealed · Stepping · Mains switching · Latching Contact stacks · Solenoids



Hybrid Relays AZ1435...1441

AZ 1435 Voltage monitor (9...30 V) AZ 1436 Pick-up retarder (1... 30 s) AZ 1437 Drop-out retarder (1... 30 s) AZ 1438 Pulse time limiter (50...1500 ms) AZ 1439 Pulse shaper (monoflop) (50...1500 ms) AZ 1440 Pulse generator (multiflop) (0,1... 30 s) AZ 1441 Pulse-operated relay (flip-flop) (24 V + 10% - 15%) approx. 30 mA max.)

We resolve your switching problems rapidly and expertly. Please contact us for further details.




Brember Road Harrow Middx. HA2 8AS. Tel. (01) 422 0061 A member of the worldwide ZETTLER electrical engineering group, est. 18 / /

Please visit us at Internepcon '76, Brighton, 19-21 October, 1976 Stand No. 3314

WW-011 FOR FURTHER DETAILS

Phone-in Programme



When you can reach them. And they can reach you. Any time. You've got a Dymar system.

Computer controlled VHF radiotelephone network Sounds great. The coming thing. At Dymar it's come! And that's the Dymar difference.

Dymar designs systems that take all the local conditions into account. Terrain. Geographical distribution of the labour and the customers available to the user. Emergency situation control. Channel congestion. The lot.

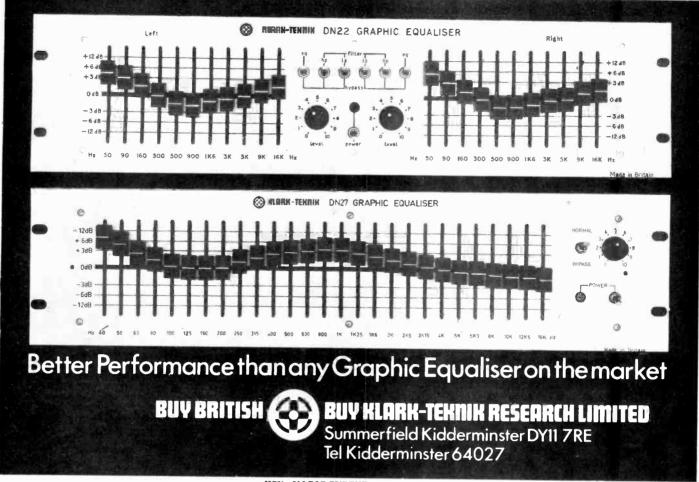
Dymar does it with common frequency coverage using quasisynchronous transmitters. With a CCIR compatible selective calling system. With automatic signal level selection. With computer control of signal routing.

Tomorrow's systems today. It's what you'd expect from a company 100% devoted to the radiotelephone business . . . and nothing else.

Discover the Dymar difference. Make contacting Dymar part of today's programme.



Dymar Electronics Limited Colonial Way, Radlett Road Watford, Herts WD2 4LA, Tel: Watford 37321 Telex: 923035 Cables: Dymar Watford



WW-016 FOR FURTHER DETAILS

Problem

Where to obtain a low-cost device to use as a linear output stage for mobile and marine radio under SSB conditions.

Solution


M-OV long-life beam tetrodes. A single TT21/22 gives 100W PEP at 1200V H.T. and one TT100 delivers 180W PEP at 850V H T

EEVand M-OV know how.

LAPB

THE M-O VALVE CO LTD, Hammersmith, London, England W6 7PE.
Tel: 01-603 3431. Telex: 23435. Grams: Thermionic London.

WW—055 FOR FURTHER DETAILS



A NEW DIMENSION IN SOLDERING

Iso-Tip Cordless Soldering Iron

Ideal for factory, field servicing, laboratory or home, the Iso-Tip Cordless offers a great advance in soldering. It is completely portable, heats in 5 seconds and recharges automatically in its own stand.

The Iso-Tip is powered by long-life nickel cadmium batteries giving tip performance up to 50 watts with a temperature of 370°C. Tips are available in five different sizes ranging from Micro to Heavy Duty to meet all soldering requirements.

Greenwood Electronics

Portman Rd, Reading RG3 INE, England Telephone: Reading (0734) 595844. Telex: 848659.

WW - 033 FOR FURTHER DETAILS

WAHL

VEROWIRE® GET THE CONNECTION

- A new and ideal wiring system for prototypes, Breadboards, and limited production.
- Achieves a permanent interconnection of components, at high speed, on a very high density.
- Based on the use of Verowire(R) wiring pen with unique spring wire clamp for wire retention, advancement and retraction.
- Moulded wiring combs fitted to board route the wire from point to point neatly holding and stabilising the wiring layout.
- By using a specially designed tool, I.C. legs are deformed and positively held in the board enabling the wire to be easily wrapped around them.
- Using a self-fluxing polyurethane coated wire, no pre-stripping is required. Connections are completed by soldering, melting the insulation and at the same time making a permanent soldered joint.
- A complete introductory Verowire kit is available consisting of a wiring pen, spools of wire, terminal pins and all tools necessary. You only require a temperature controlled soldering iron to Verowire a board. A sample board from the Vero high density D.I.P. board range is also included in the introductory kit.


Available world wide through 3 subsidiary companies and 25 agents.

Vero Electronics Ltd. Industrial Estate, Chandler's Ford, Eastleigh, Hampshire SO5 3ZR. Telephone: Chandler's Ford 2956 Telex: 47551



WW - 081 FOR FURTHER DETAILS

TELFORD COMMUNICATIONS TC14 DITIGAL CAPACITANCE METER



Measures 1pf to 1uf accurately to $\pm 0.5\% \pm 1$ digit, instantly displaying the value on a 4 Digit L.E.D. 0.3" display having leading zero suppression. Stabilized and Protected P.S.U. for Mains or D.C. (Neg. earth) operation.

Attractively styled and finished in dark grey hammer stove enamel, with white front panel, contemporary style push button-controls and test terminals. Chrome plated tilt bail. 12 months' guarantee.

Price: £108.00 + 8% VAT

For further information on the TC14 and our TC12 200 MHz FREQUENCY COUNTER contact:—

TELFORD COMMUNICATIONS, 78B HIGH STREET, BRIDGNORTH SALOP WV16 4DS. Tel. 074 62 4082



Precision Measurement of A.C.



Calibration of measuring instruments Certification of performance Standards room reference

The J.J. Yorke A.C. Potentiometer

- Brings the A.C. Co-ordinate Potentiometer up to date
- Eliminates tedious, cumbersome techniques of traditional instruments
- Is set up and calibrated for use in a few
- Requires no accurate knowledge of or stability in the test frequency
- Measures up to 500 V. and up to 10 A.
- Gives the ultimate in A.C. measurement
- Measures phase angle to 3 minutes of a degree
- Frequency range 40 Hz to 10 kHz



Send for our illustrated catalogues. J.J. LLOYD INSTRUMENTS LIMITED

Brook Avenue, Warsash, Southampton SO3 6HP, England.

Tel: Locks Heath 4221 (STD 048 95)

Telex: 477042 - JAY JAY - SOTON. Cables: Eddymes, Southampton.

WW - 071 FOR FURTHER DETAILS



TRANSVERTORS

TRANSISTORISED INVERTERS



VALRADIO TRANSVERTORS ARE BEING USED ALL OVER THE WORLD FOR MANY APPLICATIONS, INCLUDING: VIDEO TAPE RECORDERS, SOUND TAPE RECORDERS, ALARMS, LABORATORY EQUIPMENT, TELEVISIONS AND MANY OTHER TYPES OF EQUIPMENT.

SOME TYPICAL TYPES ARE:

D24/500S 24v DC input 500 watts sine wave output 230v £217.20 D12/150T 12v DC input 150 watts square wave 230v output £47.55

D24/60S 24v DC input 60 watts sine wave 230v output £66.95

We also manufacture Frequency Changers, Power Supplies and Standby Systems, and we are always happy to quote for your special requirements. All prices plus VAT

Please send for full details to VALRADIO LIMITED, BROWELLS LANE, FELTHAM, MIDDLESEX, TW13 7EN Tel. 01-890 4242/4837

WW - 082 FOR FURTHER DETAILS



Clear visual evidence of ability to collect matter

Hi Fi News, May '76 Silent and most effective Hi Fi Answers, Aug '75

you hear the difference? Definitely Gramophone, Dec '75

Exhaust silencer virtually eliminates noise

Gramophone, Dec '75 Price £15.95 inc VAT, p & p 75p


- BIAS FOR PERFECT TRACKING
- **NEW SILENCER** * STRONGER SUCTION
- Supplied with both magnetic and

self adhesive mounting nozzle cleaning brush spare filter adjustable height

Leaflets and Reviews available

Kernick Road, Penryn Cornwall TR10 9DQ, England Telephone Penryn 72753

WW — 042 FOR FURTHER DETAILS



Display up to 12 different messages . . . symbols, numbers, commands, status indications. Display them as bright, sharp, clear images . . . in any size, colour, form that suits you. In

figures from 4mm up to 152mm high, or complete legends up to 250mm, wide. That's the capability that M Range displays offer. You may not have met them yet . . more complex systems tend to steal the headlines. But M Range can do more for you, because its simplicity makes it so much more versatile. More dependable, too. Engraved characters are edge-lit from low-voltage bulbs . . . no delicate electronics, no specialist maintenance or circuitry. If you could use a display system that fits in flexibly with your control needs, you'll find it all simply explained in our new folder.



I' RADFORD

Amplifier Specifications

Almost all audio amplifiers are used for the reproduction of speech and music through loudspeakers. It is thus very difficult to specify objective tests which have some relevance to the end use. Arbitrary performance parameters have evolved which are obtained by standardised universal measurement techniques, which by familiarity, have come to be accepted as valid criteria — for the want of something more meaningful.

Discriminating listeners, professional and others, have always been aware of the disparity between promotional specifications and practical performance of amplifiers. Subjective tests have been carried out by music societies, audio groups and hi-fi magazines which reveal the poor listening performance of popular present-day conventional transistor amplifiers when compared with valve amplifiers of 10-15 years ago, such as the Radford STA25 and STA100. (For example, see Hi-Fi for Pleasure Magazine December '75 and subsequent correspondence.)

A common weakness of the present-day popular transistor amplifier is its inability to maintain its rated output voltage into loads much below 8 ohms and supply current to a reactive load. Loudspeakers present a complex load to an amplifier and some nominal 8 ohm systems have an impedance of less than 4 ohms at some frequencies together with a stressing phase characteristic. This combination produces listening fatigue and a sense of unease, due to transients produced by the switching operation of the protection circuits, and the crossover switching of the quasi-complementary output stages when driving practical dynamic loudspeakers near the rated level. Published tests have shown that some transistor power amplifiers rated at 100 watts output cannot provide as high an *effective* sound pressure level as a good valve amplifier rated as 25 watts output.

The HD250 is an integrated transistor amplifier with true complementary symmetry output able to drive practical loudspeakers without distortion. Reviewers have called it a "musical" amplifier. It is rated at 50 watts per channel and is the present-day equivalent of the SC22/STA25 valve separates.

The ZD100 is a power amplifier only, rated at 100 watts per channel. It uses true complementary symmetry output with additional circuitry for neutralizing crossover switching transients at high current drive. It maintains its maximum output voltage before clipping into loads down to 2.8 ohms before protection circuit operation, providing 90 watts into 8 ohms, 150 watts into 4 ohms and 200 watts into 2.8 ohms per channel with plenty of current reserve for nominal 8 ohm and 4 ohm loudspeakers — and at virtually zero total harmonic distortion!

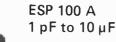
The ZD22 Stereo Pre-amplifier Control Centre and the ZD100 Stereo Power Amplifier represents the best audio system of 'separates' available today.

Why not learn more about Radford amplifiers by requesting descriptive leaflets, or visiting your dealer for a demonstration?

Radford Audio Ltd.

Ashton Vale Road, Bristol BS3 2HZ Avon Tel. 0272 662301

ESP Capacitance measuring



Portable **£42.00** + V.A.T.

ESP 200 A 1 pF to 50 μF

Wide scale laboratory model **£82.00** + V.A.T.



A complete range of British-made instruments designed to simplify capacitance measuring

- Accurate and sensitive
- Requires no manual balancing
- Takes less than a second to measure a capacitor
- Updates changes in capacitance automatically
- Wide range of applications

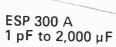
Send for technical literature and free booklet: "Modern methods of capacitance measuring"

Suppliers to: Ministry of Defence, Post Office, B.B.C., Government departments and Electronic Laboratories world-wide.

KWPIESP2 7619



resistance




Autoranging capacitance bridge £185.00 + V.A.T.



Electronic Services and Products Limited Cross Lane, Braunston, Near Daventry, Northamptonshire NN11 7HH Telephone: Rugby (0788) 890672

WW-036 FOR FURTHER DETAILS

New low cost microcomputer for learning the 'how' of microprocessors



For instant information, please contact:

limrose electronics limited

241-243 Manchester Road, Northwich, CW9 7NE

Tel. 0606 41696/7

Now, there is a new Microcomputer to provide "hands on" experience to master and apply microprocessors – the Limrose MPT8080.


It comes ready to use. Nothing else to buy, debug or assemble. Just plug it in and you have a powerful microcomputer ready to use. No need for a Teletype, but if you have one, it can be hooked on using a plug-in card.

The comprehensive instruction manual is so straight-forward that even a person with limited technical knowledge can rapidly learn how microprocessors work.

The Microtutor MPT 8080 is not just a learning module – it's a full 8-bit, parallel, microcomputer with an 8080 CPU, 1K RAM, and various input and output ports. It can be single-stepped or run continuously to facilitate a thorough understanding of hardware/software interaction and programming of microprocessors.

The MPT 8080 can also be used as a prototyping computer and expanded with additional memory and ports.

prices £249



FILTER OSCILLATOR 631 £98 +£2 p&p 631 LF £104 + VAT

Delivery is normally existock — telephone for confirmation Prices correct at time of going to press, subject to change without notice

OMB electronics, Riverside, Eynsford, Kent. Tel 0322 863567

WW-041 FOR FURTHER DETAILS

PRECISION PETITE LTD.

119A HIGH STREET, TEDDINGTON, MIDDX: TEL. 01-977 0878

Now with the:

NEW MK. II DRILL

10,000 r.p.m., 120 cmg.

"MORE POWER — MORE TORQUE"

12v. - 14v. DC

DRILL ONLY £8.00

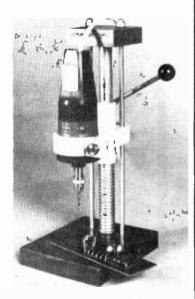
(P.P. 35p)

STAND £4.00

(P.P. 35p) Incl. VAT


(Together 50p P.P.)

SAE for illustrated leaflet and order form





It's not just a pretty case



The main difference between our new low price multimeter and most multimeters is that ours is an AVO. Through and through it starts with some innovations—most of them unique at the price: real overload protection, sensitivity of 20,000 $\,\Omega/{\rm VDC}$, a really useful set of ranges including AC current. If you try to measure the 240V mains on the 75 $\mu{\rm ADC}$ range, it's only the instrument fuse that blows. Then there's the case—really rugged enough to take the toughest knocks. And in this case, beauty's more than skin deep—inside you'll find it orderly and well laid out. That means that, if servicing is ever necessary, it'll be worth doing. Because when AVO make an instrument, they make one that's worth keeping.

In short, the new AVO Model 73 is much more multimeter for your money—and that's what makes it an AVO.




UK Trade Price £33 · VAT from Distributors

AVO Limited, Archcliffe Road, Dover Kent. Telephone: Dover (0304) 202620
Thern Measurement Control and Automation Division

ww - 090 FOR FURTHER DETAILS

THIS IS IT!



TOUCH TUNE PRE-SELECT UNIT

Shown here with meter drive components from Kit K12 mounted on same P.C.B.

have with motor drive components from K



Our prices were **reduced** in April. Now VAT has been halved. Will things ever be quite this good again? Make use of your credit card and buy now with confidence.

We give full after-sales service and guarantee with all parts and kits.

6 channels plus manual.
Illuminated touch buttons.

20 volts supply

Full instructions for use.

Fully built and tested

Available now, post free.

Introductory price £16.71 inc. V.A.T.

See May's advertisement for full lists and prices, or write to:



Our Tuner is now fully updated and improved. If you intend to build, you must buy our new booklet fully describing our updated tuner.

(50p post free, refundable on orders over £10)


Scon Design

33 Restrop View Purton, WILTS. SN5 9DG



ANADEX CF-700

1 GHz COUNTER FOR £620



Features include: -

- ★ 1 GHz count rate with 1Hz resolution
- ★ 30mv sensitivity with high overload capability
- ★ 8 digit 'SPERRY' display

Also: Model CF-710 giving 0.001Hz resolution up to

aspen

electronics limited

2 KILDARE CLOSE, EASTCOTE MIDDLESEX HA4 9UW TELEPHONE: 01-868 1188 TELEX NO. 8812727

WW-043 FOR FURTHER DETAILS




WW-020 FOR FURTHER DETAILS

3½ Digit Voltmeter Module

MODULAR DESIGN IN KIT FORM WITH FULL ASSEMBLY INSTRUCTIONS.

- *Accuracy 0.1% ± 1 digit
- *Range ± 1.999V ± 199.9mV option
- *Automatic Polarity selection
- *Input impedance 1000 Meg. ohm
- *Signal Current 100pA



- *Displays ½ inch l.e.d.
- *Supply voltage ± 15v to 19v d.c.
- *Positive Supply current 100mA approx.
- *Negative Supply current 20mA approx.
- *P/C Board sizes: Process board 98mm x 75mm Display board 42mm x 75mm

Price: £28.89 inc. VAT (inc. postage &

packing).

Del: Allow 14 days

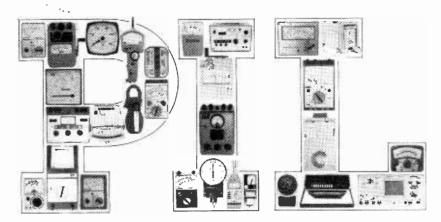
Send cheque or postal order to:-

ECM (EUROPE) ELECTRONICS LTD.,



Graphic House, Pangbourne, Berks.

Tel: 07357:4611 Telex: 847544



The name that means a wider range of electrical instruments.

With P.I.L. fast becoming the most comprehensive instrument stockist in the U.K., offering instruments manufactured by over 60 established world-wide companies, and the expertise of I.E.C. in the repair of virtually any type of electrical as well as many types of electronic measuring instrument, you will see why you are dealing with companies that are experts in the field of electrical measurement.

So remember, the next time you need our kind of help — take a generous measure of P.I.L. or I.E.C., you can rely on it — always.



Precision Instrument Laboratories Instruments Electrical Company Limited Instrument House, 212 Ilderton Road. London SE15 1NT Tel: 01-639 0155 Telex: 8811854

WW-066 FOR FURTHER DETAILS

Test Equipment



Multimeters

The Eagle range of multimeters covers every possible need of the electrical or electronic engineer. They cost from about £6 to £58 (inc V.A.T.). There's at least one which suits your job precisely.

We have a lot of other test equipment too. Send the coupon and we'll send you our complete catalogue.
Please send me details of all your test equipment
NAME
ADDRESS
Eagle International Ltd., Precision Centre, Heather Park Drive, Wembley HA0 1SU Tel(01)-902 8832



A Mini Mixer with a true PROFESSIONAL STUDIO SPECIFICATION



10 input Channels, 4 Output Groups. Auxiliary Sends and Echo Returns. XLR Connectors to balanced Mic Inputs and Line Returns. Normalled Insert Jacks. Low Noise and High Output levels. Portable. Extension units, PPM's, Limiters, etc., also available

SOUTH AFRICA

Prosound Musicians Sound Centre J'burg. Tel. 642-87-21

SPAIN

TELCO Sociedad Limitada Madrid Tel. 221-5606

HOLLAND

Pieter Bollen Eindhoven Tel. 040-512777 BELGIUM

ARC. S.P.R.L. Brussels Tel. 771-30-63

DENMARK

Audiophil Copenhagen F Tel. (01)fa. 5209

WEST GERMANY

Elmus GmbH Berlin 12 Tel. 030-312-2012

Downham Market, Norfolk Raindirk Ltd. Tel. (036 63) 2165-3617

WW -072 FOR FURTHER DETAILS

Stop Ruining Your I.C.'s And Wasting Time Soldering Plug Into The Revolutionary New

MBOARD


The Only Professional Quality Breadboard That Accepts All DIL Packages With 6 To 40 Pins

Incorporates Bus Strips For Vcc And Ground

Includes A Component Support Bracket

Has Over 500 Individual Sockets

And Allows You To Use And Re-Use IC's, Transistors, LED's, 7 Segment Displays, Diodes, Resistors, Capacitors



Only £9.72 (cheque with order) Including VAT and P.P. Special Quantity Discounts Available For Radio Clubs, Retail Outlets, Distributors

BOSS INDUSTRIAL MOULDINGS LTD
Higgs Industrial Estate, 2 Herne Hill Road, London, SE24 OAU, England.
Telephone 01-7\$7 2383
Telephone 01-7\$7 2383




- Tapewidths up to 25mm
- Speeds: 3mm/s minimum up to 152cm/s max 2 and 4 speed models
- Reel Capacity up to 29cm
- Remote Control Facility
- Tape Tension Control
- Automatic Interlock against misuse
- Special models to customer requirements

BRENELL ENGINEERING CO LTD Pambroke House, Campsbourne Road, Hornsey, London, N.3. Tel: 01-340 3291 Telex: Batiste Ldn 267727

Finance

available

WW - 076 FOR FURTHER DETAILS



MODEL 41 R.F. SIGNAL GENERATOR Price £54.85

PLUS V.A.T.

- 150 KHz 220 MHz on fundamentals.

- 150 KMz 220 MMz on fundamentals.

 8 clear scales Total length 130mm.

 Spin-Wheel Slow Motion Drive 11 1 ratio.


 Overall Accuracy 2½%.

 Modulation, Variable depth and frequency.
- Internal Crystal Oscillator providing calibration checks throughout all
- Mechanical scale adjustment for accurate alignment against internal 1MHz crystal oscillator.
- Powered by 9V Battery

Trade and Export enquiries welcome Send for full technical leaflets. Post and Packing £1.00 extra

NOMBREX LTD., POUND PLACE, WOLBOROUGH STREET, NEWTON ABBOT, DEVON, TQ12 1NE Tel. Newton Abbot 68297

UK's Leading Tape Equipment Specialists






We supply over 400 versions to UK Broadcast and Local Authorities, Government Institutes, UK and Overseas Armed Forces.

REVOX DIARI



Japan's largest manufacturer of Industrial **Broadcast & Tape** Duplication equipment. The wide variety of products include stereo and multichannel recorders, in-cassette duplicators and tape winders.





8 channel analogue recorders on 1/2" tape. Primarily intended for recording studios featuring \pm 50% variable tape speed, remote control, sel sync playback, wide flat bandwidth.

Two NEW Systems From Main

EMT quality test and measurement instruments offered at competitive prices.*

EMT 328 Micro-Impedance Meter

Especially suitable for measuring the internal resistance of batteries and storage cells as well as for measuring contact resistances.

10 measuring ranges and a null suppression control permit accurate detailed analysis. £507.00



SPYSTON THOUGHTON THOUGHTON THE THE TOTAL OF THE TOTAL OF

(* prices correct at time of going to press)

EMT 422 Flutter Meter

A sophisticated compact flutter meter conforming to DIN specifications for portable and stationary service applications. Ranges 0.1, 0.3, 1,3 and 10%.

Featuring a threshold monitor circuit for simplified quality control in production lines. £453.00



F.W.O. Bauch Limited







Over 50,000 customers REGULARLY SERVICED




DORAM'S NEW CATALOGUE HAS BEEN SPECIFICALLY DESIGNED FOR THE AMATEUR RADIO, ELECTRONICS & HIFI ENTHUSIAST.

DORAMS SERVICE ALSO INCLUDES -

- MANY PRICE REDUCTIONS —
 QUANTITY DISCOUNTS ON
 CAPACITOR, RESISTOR OR SEMICONDUCTOR ORDERS
- FREE UP-DATE PRODUCT INFORMATION SERVICE DURING LIFE SPAN OF CATALOGUE
- # ALL ORDERS SENT BY RETURN-OF-
- NO-QUIBBLE REPLACEMENT PART SERVICE
- POST & PACKING FREE FOR ORDERS OVER £1 (Only applies for Great Britain N.Ireland and B.F.P.O. Nos.- Overseas orders F.O.B.)

SEND FOR YOUR NEW CATALOGUE AND/OR KIT BROCHURE NOW!



If catalogue ordered (priced 60p) you will receive a refund voucher of 25p.

If catalogue and kit brochure ordered together, price 70p plus 2 x 25p refund vouchers.

DORAM ELECTRONICS LTD. P.O. Box TR8, Leeds, LS12 2UF.


I enclose Please send me by return my new catalogue and/or kit brochure. (Over seas orders except for N.Ireland please add 30p for post and packing surface only. WW-073 FOR FURTHER DETAILS

			WW - 9/76	ì
LEASE	PRINT	BLOCK	CAPITALS	

NAME:

..... POST CODE.....

An Electrocomponents Group Company



DATEST 1: THE NEW TIME SAVER

Automatic device tester and identifier

DATEST 1 saves valuable repair time by *automatically* testing diodes, transistors, and all types of FETs, both in and out-of-circuit, plus common op, amp i c s out-of-circuit

To carry out a test simply connect the device and switch on. If the display flashes its "No Go" If you get a steady pattern it's "Go". No prior knowledge is required of device polarity or whether it is bipolar or FET. On the contrary, the clear six-LED display tells you at a glance the polarity of the device (NPN, PNP, N-channel, P-channel) and for out-of-circuit tests whether it is bipolar, depletion FET, or enhancement FET. If you then flick the test current switch you can instantly place limits on current gain, leakage current, and FET parameters finally if you need to you can even plug in a multimeter and actually measure some of them DATEST in with its advanced four ic, and six transistor circuit (pat appl, for) rapidly pays for itself in skilled man hours saved and in expensive mistakes avoided. For complete user confidence DATEST 1 even stops working abruptly and gives a special display when battery voltage has dropped to too low a value. DATEST 1 is available now and comes complete with battery, easy-to-use probes for in-circuit tests, and detailed handbook Write for full details or send now for your own "time saver". Price £49 plus 8% VAT, cash with order

DATONG ELECTRONICS LIMITED

11 Moor Park Avenue, Leeds LS6 4BT Telephone: 0532 755579

WW-049 FOR FURTHER DETAILS

ELECTROTIM

ELECTRONIC DIGITAL ALARM CLOCK MODEL EC3



- LARGE 4 DIGIT DISPLAY
- AM/PM INDICATOR
- FLASHING SECONDS INDICATOR
- 5 MINUTE REPEATING SNOOZE
- 24 HOUR ALARM BRIGHTNESS CONTROL
- * ATTRACTIVE WHITE CASE.

COMPLETE BUILT CLOCK PRICE £14 inc VAT

THE "MISTRAL" I DIGITAL CLOCK



- ★ PLEASANT GREEN DISPLAY

- PUSH BUTTON SETTING

PULSATING COLON * PUSH BUTTON SETTING * BUILDING TIME 1 HOUR ★ 12/24 HOUR READOUT ★ FULLY ELECTRONIC

> COMPLETE KIT PRICE £11.07 INC. VAT. BUILT CLOCK PRICE £14.95

LCD MODEL TLC4

CONTINUOUS READOUT LITHUSING LIQUID CRYSTAL DISPLAY

WITH BACKLIGHT FOR NIGHT READING



- HOURS * MINUTES
- SECONDS
- * DATE

ВНОВІИМ £39.95 GOLD £41.50 INC. VAT

LED MODEL TLE5

FEATURES

- * HOURS **→ MINUTES**
- SECONDS
- ◆ DATE DAY OF WEEK



£29.50 inc VAT

GOLD OR RHODIUM PLATED

We are proud to announce the opening of our new showroom in which you will find one of the Largest Ranges of Digital Electronic Clocks and Watches available in the UK so why not call in and see us?

ELECTROTIME, DEPT. 1/9, 11 SHEPLEY'S YARD CHESTERFIELD, DERBYSHIRE. TEL. (0246) 35804

PLEASE SUPPLY : ENCLOSE CHEQUE/POSTAL ORDER

ADDRESS

FM BROADCASTERS PEAK DEVIATION METER

A rack-mounting unit for monitoring mono or stereo stations during programme either off air or at the PUBLIC ADDRESS: SOUND REINFORCEMENT transmitter

nsists of an illuminated meter with deviation calibrated in KHz percent and decibels switchable + 20dB sensitivity for accurate level readings of stereo pilot tone or control signals a high impediance probe head which attaches to a monitor receiver an EM calibration standard, producing accurate 75KHz, deviation with 400Hz and 53KHz mediature.

modulation

The peak detector has a very fast attack time so checking on limiter spikes or other transients which could occupy an excessive bandwidth Meter ballistics are defined and the fallback rate is as a peak programme meter. If several meters are used together then only one need have the deviation standard fitted. The ImV at 100MHz (70MHz 0IRT) is also useful when modulated by 400Hz for setting up receiver and decoder output levels as this frequency is not affected by pre-emphasis. Without the deviation standard and probe head the meter is used for measuring the tevel of mono or multiplex at transmitters fed from stereo coders or rebroadcast receivers.

rebroadcast reasonniers red noil stered coders of rebroadcast receivers

PEAK PROGRAMME METERS — A new drive circuit with standarto performance — Ernest Turner 642 643% and TWIN movements stocked Agents in several countries

STABILIZER
FOR HOWL REDUCTION, BALANCED AND
UNBALANCED VERSIONS BOXED
OR RACK MOUNTING



+ 5Hz Fixed Shift Circuit Boards for July 1973 article.

Smallenough to be built inside the cabinets of many amplifiers

Complete kit and board £24 including PSU & DESIGNER
Beard built and aligned £31 mains transformer APPROVED

SURREY ELECTRONICS

The Forge, Lucks Green, Cranleigh Surrey GU6 7BG (STD 04866) 5997 CASH WITH ORDER less 5% UK POST FREE ADD VAT at 8%

AC/DC MULTIMETER **TYPE U4324**


With taut band suspension movement

High sensitivity movement and full coverage of AC and DC current and

voltage ranges 0.06.0.6.6.600mA-3. Amps. DC 0.00 0 0 0 00-000mA-3 Amps DC 0.3.3.30.300mA-3 Amps AC 0.6.1.2.3-12.30.60.120.600.1200 Volts DC

Volts DC 3 6-15-60-150-300-600 900 Volts AC

Volts AC 45 to 20 000 Hz Freq Range 5500t; 5 50-500kt! 25t; 0 -5 50kt! 5Mt; Res Range



* STAR OFFER BC 207 50 for £2.50 + 25% VAT Plastic BC 107

* STAR OFFER 2N 3055A 8 for £2.50 + 8% VAT

* STAR OFFER IN 4002

100 for £2.50 + 8% VAT Silicon rectifier 1 amp 100 volt

> Please add VAT and 20p P.&P.

Send Stamped Addressed Envelope for FREE Catalogue of over 2,000 Items

AMATEUR COMPONEN ORCHARD WORKS, CHURCH LANE, WALLINGTON, SURREY SM6 7NF


Wireless World, September 1970 ANSIPACK OF THE SEPTEMBER 1970 Wireless World, September 1970 Wireless World, September 1970 OF THE S

O BREAK POWER SUPPLIES


IEW 2000 SERIES — FOURTH GENERATION 1KVA TO 200KVA

24 HOURS WORLDWIDE SERVICE 2 YEARS' GUARANTEE AVAILABLE BRITISH MADE


VISIT US AT HASTINGS AND SEE OUR STATIC INVERTER CENTRE



TYPICAL TRANSIPACK NO-BREAK POWER SUPPLY AS DELIVERED TO C.E.G.B.



TYPICAL TRANSIPACK U.P.S. FOR COMPUTER APPLIÇATIONS





Sales and Laboratories
STANLEY ROAD
BROMLEY BR2 9JF
KENT, ENGLAND
Telephone: 01.460 9861/5
Telegrams: TRANSIPACK, BROMLEY
Telex: 896071
Factory
THEAKLEN DRIVE
PONSWOOD INDUSTRIAL ESTATE
HASTINGS, SUSSEX, ENGLAND
Telephone: Hastings 427344

Wireless World, September 1976

The easy to use, easy to buy, general purpose scope~the D61a



D61a dual trace Lightweight Oscilloscope

The 10 MHz 'scope that makes others seem expensive at any price!

It took years of Telequipment experience and intensive design effort to arrive at that unique combination of effortless higher performance and remarkable low cost which makes the D61a so outstanding for general purpose duties in the laboratory, the classroom and the TV service department.

Who else offers an oscilloscope with two from V vertical channels with a full 10 MHz band width, PLUS automatically switched, chopped or alternate display modes, PLUS automatically switched TV line or field triggering, PLUS an 8—10 cm display driven at 3.5kV and the choice of single trace, dual trace or N-V presentation?

And who will send you full details on request? Who else but Telequipment

Tektromx U.K. Limited, P.O. Box 69, Beaverton House, Harpenden, Herts. Tel: Harpenden 63141 - Telex: 25559

TELEQUIPMENT



Versatile~that's our scope

wireless world

Electronics, Television, Radio, Audio

SEPTEMBER 1976 Vol 82 No 1489

Contents

- 39 Man and Machine
- 40 Citizens' Band in America by W. R. Stone and H. G. Samuels
- 43 Books received
- 44 News of the month

New I.e.d.

Components crisis

A.m. stereo proposed

- 47 Projection television by Angus Robertson
- 52 H. F. predictions
- 53 Surround-sound decoders 4 by David Heller
- 56 Sixty years ago. Literature received
- 57 Communications '76
- 59 India's satellite broadcasting by Jack Dinsdale
- 62 Audio '76 exhibitors
- 63 Self-setting time-code clock 2 by N. C. Helsby
- 67 Letter from America by G. W. Tillett
- 71 Circuit ideas

Programmable ratio frequency divider Hard action centre-tapped zener Amplifier blown-fuse indicator

- 74 Characteristics and load lines 2 by S. W. Amos
- 77 ProtectionIsm endorsed
- 78 Letters to the editor

Wireless across space Phase - Moir and Harwood Citizens' Band in the UK?

- 81 Magnetic pickup preamplifier by B. S. Wolfenden
- 82 "Sticky time" for disc
- 85 Earthing, shielding and filtering problems 2 by R. C. Marshall
- 87 An audible voltmeter and bridge indicator by R. A. Hoare
- 90 World of amateur radio
- 91 New products
- 132 APPOINTMENTS VACANT
- 144 INDEX TO ADVERTISERS

Price 35p (Back numbers 50p, from Room 11, Dorset House, Stamford Street, London SEI 9LU.) Editorial & Advertising offices: Dorset House, Stamford Street, London SE1 91.U. Telephones: Editorial 01 261 8620; Advertising 01 261 8339.

Telegrams/Telex, Wiworld Bisnespres 25137 London, Cables, "Ethaworld, London SEL," Subscription rates: 1 year: £7.00 UK and overseas (\$18.20 USA and Canada). Student rate: 1 year, £3.50

UK and overseas (\$9.10 USA and Canada).

Distribution: 40 Bowling Green Lane, London EC1R ONE, Telephone 01 837 3636.
Subscriptions: Oakfield House, Perrymount Rd, Haywards Heath, Sussex RH16 3DH, Telephone 0444 59188. Subscribers are requested to notify a change of address.

C I.P.C. Business Press Ltd., 1976



Front cover shows liquid crystal molecular textures photo-graphed by John Varney, Paisley College of Technology, in polarized light with analyzer and polarizer crossed.

IN OUR NEXT ISSUE

Digital wristwatch. Constructional design for low cost watch using liquid crystal display and only one integrated circuit and one p.c. board.

Electric power from the sun. Microwave and semiconductor systems used in experiments to harness solar energy. Physical limits of power and legal aspects.

Load lines. Basic principle of the load line and how it is applied in electronic circuit design.



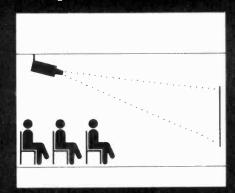



CV3 Colour Projection Television has the flexibility you require SUPERSCREEN

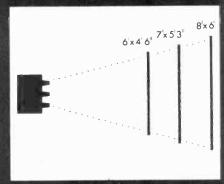
Ceiling (as well as floor) projector mounting

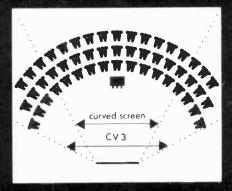
Rear (as well as front) projection capability

Variable picture sizes















Wide viewing angles give up to 50% more viewing space than can be obtained with a curved screen

An optional motorised rollable screen makes space for other activities



- The big 8' x 6' screen is ideal for audiences up to 300
- The price is competitive with all other comparable equipment available on the market
- The set is easy to maintain and adjust
- The 3 projection tubes generate in excess of 200 lumens highlight brightness with better than 500 lines resolution
- Power Input: 220-240 v/50 Hz 250 watts
- External Video Input: PAL or SECAM



The CV3 Superscreen is available for purchase or rental
For further information and presentation please phone, telex or write to the sole distributors:
Speywood Communications Limited, 26 Northfield Industrial Estate
Beresford Avenue, Wembley, Middlesex. 01-903 3381. Telex 377138

wireless world

Man and machine

Editor: TOM IVALL, M.I.E.R.E.

Deputy Editor: PHILIP DARRINGTON Phone 01-261 8435

Technical Editor:GEOFFREY SHORTER, B.Sc.
Phone 01-261 8443

Assistant Editors: MIKE SAGIN Phone 01-261 8429

RAY ASHMORE, B.Sc., G8KYY Phone 01-261 8043

Production: D. R. BRAY

Advertisements: G. BENTON ROWELL (Manager)

NIGEL LITTERICK Phone 01-261 8037

LEO KEMBERY Phone 01-261 8515

O. BAILEY (Classified Advertisements) Phone 01-261 8508 or 01-261 8423


JOHN GIBBON (Make-up and copy) Phone 01-261 8353

Publishing Director: GORDON HENDERSON According to Alan Godfrey, general manager of Plessey Resistors, the British components industry must adopt more automation, to achieve economies of scale, if it is to survive against foreign competition. His own firm provides a good example: an automated production system which turns out potentiometers for consumer electronics at a rate of 1000 per hour, to sell at approximately 8p per unit. Apparently production costs have been halved in relation to traditional manual assembly methods. This is good news. But what does automation mean to the production workers themselves? How does it affect the attempts to increase "job satisfaction" that are being made in the more enlightened parts of industry nowadays?

In the first place automation means fewer workers. Those that remain are enmeshed even more tightly in the process of mechanization that has been going on since the Industrial Revolution. The alienation of people from their work first noted by Karl Marx in the 19th century was the result of the division of labour. Each person performed a repetitive, highly specialized operation and became isolated from the final product and from human contact with the customer. Later, the rate at which he performed his work was paced by machines — conveyor belts and the like. The relationship between the person and the machine was such that he saw himself as part of the machine, as a thing rather than a human being. Inevitably the psychological effects on the worker were that he felt his job to be meaningless, trivial and monotonous; it required no skill or responsibility. And we all know the results: absenteeism, strikes and general demoralisation.

Attempts to increase job satisfaction have concentrated on making the worker more involved with and responsible for the final product. In some electronics factories, such as at Bang & Olufsen's television set plant at Struer, Denmark, small autonomous groups of people are made responsible for producing particular modules and are identified with them by means of a marking system. The members of a group sit close together, to aid communication about faults to be rectified and so on. Then each B & O television set is assembled complete from the modules by a single worker. This is certainly getting back towards the ideal of pride in individual craftmanship, but the method applies essentially to the assembly of electronic equipment, not to the manufacture of components.

With automatic production machinery, at least the worker has the opportunity to become more of a supervisor, to be challenged by the unexpected rather than bear the misery of the totally predictable. A small reward, but perhaps the best that can be expected until man is taken out of the machine completely, in the computer controlled factories of the future.



In early March as I (WRS) was driving down the road in the flat land of north-central Kansas, I was looking forward to a visit with my friend, George Stein. George owns a farmstead of about 1500 acres in Smith Center, located in north-central Kansas. It was a warm sunny day when I started out, and the frozen dirt road in the country soon turned into a slippery quagmire. Then, as I was rounding a corner near my destination, the heavily loaded station wagon suddenly slipped off the road into a ditch, and was irrevocably stuck.

Two years ago I would have struck out through the mud to the nearest farmhouse. But today I reached for my Citizens' Band radio microphone.

"Breaker II for a Smith Center base station."

"You got one buddy, come on."

Growth of the newest and potentially most democratic development in radio communications so far

by W. R. Stone and Harry G. Samuels *E. F. Johnson Company, Waseca, Minnesota*

"This is the Jayhawker, KHT0538. I've got a four-wheeler stuck up to the axle in this Kansas mud, and I need help."

"What's your 10-20, Jayhawker?"

"Just north of the cemetery and two miles west. Do you know George Stein?" "10-4, I sure do."

"Since he's expecting me, will you give him a jingle and tell him my location. Also tell him to bring a four-wheel drive to drag this wagon out of the mud."

"10-4 Jayhawker. You got the Inkblot here. I'm glad to be of help."

The preceding CB radio jargon could be translated into an approximation of the Queen's English as follows:

"Calling for a Smith Center CB radio base station monitoring channel II."

"I hear you friend, go ahead with your message."

"This is the Jayhawker (CB radio

nickname), KHT0538 (CB radio call sign issued by the Federal Communications Commission). I've got a four-wheeler (a passenger vehicle) stuck up to the axle in this Kansas mud and I need help."

"What's your 10-20 (designated as location using the CB 10 code) Jayhawker?"

"Just north of the cemetery and two miles west. Do you know George Stein?" "10-4 (yes), I sure do."

"Since he's expecting me, will you give him a jingle (call him on the telephone) and tell him my location. Also tell him to bring a four-wheel drive to drag this wagon out of the mud."

"10-4 (I will honour your request) Jayhawker. You got the Inkblot (CB radio nickname) here. I'm glad to be of help."

Within fifteen minutes, help arrived and the four-wheel drive truck quickly jerked the station wagon out of the mud and set it on the solid road.

In that particular part of the United States, the population is about six and one-half people per square mile, and this makes Citizens' Band radio communication especially valuable. Without a doubt, CB radio is an electronic marvel for the American consumer, and it's entertaining as well as useful. With a variety of English accents ranging from the Texas drawl to the Maine and Vermont twang, it's entertaining to chat with the truckers, the drivers of the big 18-wheelers operating coast-tocoast, to Canada and Mexico. It is also entertaining and informative to exchange the latest information concerning good fishing lakes or the facilities of a nearby campground with passing recreational vehicles. When searching for a particular spot, a quick request for information will bring an equally quick answer from someone knowledgeable about streets, business and industry locations. In most of the cities across America, there is a vast number of CB radio operators ready to provide information to each trucker (lorry driver) or traveller who is seeking a good restaurant, a reasonable place to sleep for the night, or the location of a particular facility.


A prime example of CB's value is the Midwest blizzard in February of 1975, still described as the blizzard of the century. During this potentially disastrous period, CB radio played an important role in communicating road conditions and latest advice from the state highway patrol to the travellers and truckers.

But CB radio has also proved attractive to vandals and thieves. The Dallas, Texas, Police Department recently estimated that more than 10,000 CB radios are reported stolen each month, more than half as many again as the number last year.

Just how important is this social phenomenon? What has it cost us and where is it likely to lead? There will soon be as many sociological theories explaining why people buy CB radios as




The 1958 Johnson Viking Messenger, a five channel valve CB radio transceiver.



The Johnson Messenger III, shown with power supply and external speaker.

Johnson Messenger 191 23 channel transceiver.



there are sociologists and, generally speaking, they can be summed up by saying that man desires to communicate with man, especially if he can do so while still retaining an element of privacy. Hence the handle or nickname which is his identity when using CB radio. He reveals some of himself in his choice of handle and in the content of his conversation with total strangers, but he retains a certain private personal image of himself.

From a technical perspective, CB could lead to a much more sophisticated nationwide communications network, Since the giants of the communications industry such as American Telephone and Telegraph, General Telephone and Electronics, and Motorola have the capability of introducing state-ofthe-art CB transceivers, a major radio network of sophisticated equipment could overlay the American highway system. Such a radio network is possible with mobile radio transceivers operatfull duplex and digital control as they move between different communication zones. The technology is available, but technological advances become a reality only with the allocation of economic resources. Although statistics show that a trucker is willing to pay between \$350 to \$400 for a sophisticated single-sideband CB radio transceiver with a range of 7 to 10 miles, will he be willing to pay \$800 to \$1,000 for a unit enabling him to communicate nationwide? Perhaps if the product employed frequency rather than amplitude modulation, operated at

220MHz where the effects of the sunspot cycle are not felt, then the value to the user would justify the price differential.

On the other hand, it's conceivable that, given the realities of our political system, the Federal Communications Commission could decide that the interest of the public is best served with a form of service other than personal mobile communications. Under those circumstances, probably only a small group of CB hobbyists would survive as users of the service. Making predictions on political economic matters is risky enough for the politician - more so for the businessman. Yet common sense (if it can be applied to politics) indicates that the wishes of so many consumers who have a direct interest in decisions from Washington can hardly be ignored by their elected representatives. When consumer desires and technological possibilities come together as they seem to do for CB radios, they can create anextremely bright future for an industry.

CB radio background

The original Citizens' Radio Service (Class A, B and C) was established in 1945, but owing to a lack of low cost equipment, only about 40,000 licences were granted up to 1958.

Then, Class D of the citizens' radio service (commonly referred to as Citizens' Band or CB radio) was established by the Federal Communications Commission (FCC) in 1958 to fill the communication needs of private citi-

zens. As a result, any citizen of the United States over 18 years of age may hold a citizens' radio licence. (A four dollar licence fee along with a properly filled-out licence application form is all that is required — no test is necessary and the licence is good for five years.)

With the exception of setting aside channel 9 exclusively for emergency calls in 1970, the rules and regulations covering the Class D citizens' radio service remained relatively unchanged until September 1975. At that time, several significant changes included the following:

- Hobby restrictions were removed. (The only restricted traffic is profanity, playing music, transmissions pertaining to illegal activities, and selling merchandise. The discussion of equipment, radio checks and idle conversation is now permissible.)
- Omnidirectional antennas can be mounted 60 feet above ground on an antenna support. Originally, the tip of the antenna could not exceed 20 feet above the supporting structure. (Tripling the antenna height produces the same effect as multiplying the transmitter power by a factor of six.)
- Channel 11 was established as the national calling channel. (This allows an operator to make contact and then switch to an unused channel to complete the communication.)
- The silence period between station calls was changed from five minutes to one minute. (The maximum communication period of five minutes remains the same.)
- An operator is required only to identify his station by call sign and it is not necessary to use the call sign of the party contacted. ("Handles" or names can be used in addition to giving call signs.)
- The elimination of the distinction between intra and inter-station calling channels. (Now, any licensee can call any other licensee on any channel other than 9.)

"It took 16 years, 1958 to 1974, for us to get the first million licensees in Class D," said Richard Everett, assistant chief of the FCC's amateur and citizens' division. "Then it took eight months to get the second million, and three months to get the third."

1976: 2,000,000 (first two months only)

1975: 2,300,000

1974: 475,759

1973: 246,002

1972: 183,593

1971: 200,388

1970: 234,074

yearly totals*

* Editor's note: Reports from the Chicago Consumer Electronics Show indicate that sales of CB units are running at around half a million a month. It would perhaps be fair to assume that licence applications are running at a similar rate.



The Hy-Gain Hy-Range III transceiver.



Motorola's 2020 CB transceiver. The top of a range of four models, it has digital phase lock loop synthesiser, dual gate FET front end dimmable l.e.d. digital channel readout.

Undoubtedly, the reduced fee, coupled with increased enforcement efforts by the FCC on illegal operators, resulted in a surge of new applications during the early months of 1975. (The licence fee was reduced from \$20 to \$4, effective March 1, 1975.)

In January 1976, more than half a million licence applications were received by the FCC. Today, more than five million licensed operators (it is estimated that at least another million operators are operating without a licence) crowd the 23 channels allocated by the FCC.

With all the operators who own more than one unit, an estimated 13 to 15 million CB radios are in use. This explosive growth in CB radio is so great that the manufacturers are unable to meet the demand.

In April 1976, the FCC introduced a temporary permit at point of sale to alleviate the backlog of applications. These permits are good for 60 days. Yet the demand continues. It is estimated that half the trucks (lorries) in the United States are equipped with CB units, as well as 1 of every 7 recreational vehicles and 1 of 20 automobiles. Also, many thousands of homes are equipped with Citizens' Band radio to chat with family members, neighbours and highway traffic.

The beginning of the boom coincided with the petrol shortage of 1973-1974, when long-haul truck drivers bought units to keep each other informed of

the whereabouts of gas supplies. Then when the highway speed limit was nationally cut to 55 miles per hour, CB radio was used to warn about speed traps manned by highway troopers.

During the truckers' strike against the high price (50c per US gallon) of diesel fuel and the lowered speed limit, truckers appeared on television and demonstrated how they used CB radios to communicate and organize their forces. For the first time in its history, the citizens' radio service received mass public exposure.

Although the long-haul trucking market (estimated to be 65% of CB sales) is nearly saturated, automobile and light truck drivers are only beginning to contribute to sales. The Electronics Industries Association predicts there will be more than 20 million CB radios in use in the United States by the end of the year. The FCC estimates that as many as six million licence applications may be processed in 1976 (nearly three times the number in 1975). This would bring the number of licensed stations to over nine million.

Frequency spectrum management

Class D citizens' band occupies the portion of the radio frequency spectrum between 26.96 and 27.26 MHz, which is divided into 23 channels. Transmitter output power is limited to 4 watts for amplitude-modulation and 12 watts peak envelope power for single-sideband transmission. Transmitted frequency must be within 0.005% of nominal channel frequency and modulation must not exceed 100 per cent.

With the recent explosion in CB radio interest, a critical problem for the FCC (besides dealing with the hundreds of thousands of licence applications) has been to find a way to relieve channel congestion. Several proposals at present being considered are listed as follows.

FCC docket 20120 proposes an expansion of the allocated channels from 23 to 70, with emphasis on s.s.b. and eventual elimination of amplitude-modulation. Single-sideband (s.s.b.) transceivers at present use 23 lower sideband channels and 23 upper sideband channels. Since most s.s.b. transceivers transmit standard amplitude-modulation as well, this makes a total of 69 channels on which to communicate.

However, s.s.b. does have two drawbacks compared with a.m. First, it contains more complex circuitry, which increases the cost. Secondly, s.s.b. requires the use of an added fine tuning control, commonly called a clarifier, which makes it slightly more difficult to operate.

Although an announcement of channel expansion was expected to coincide with the Personal Communications show of the Electronic Industries Association on March 30, 1976, a snag was encountered and the announcement has been delayed. Just two weeks

before authorization of 50-channel usage FCC engineers discovered a serious technical problem. The proposed extra channels were to be added onto the present 23 channels in the 27 MHz range. However, the engineers discovered that strong CB stations transmitting on the proposed channels 1 to 10 and 41 to 50 produced intermodulation distortion. This occurs when two signals of different frequencies mix to create an interference signal. Charles Higginbotham, Chief of the FCC's safety and special services bureau, reports that FCC officials expect to find a solution in a few months.

FCC docket 19759 proposes the creation of a new CB radio service in the 220MHz f.m. region, designated as Class E. Owing to strong opposition from the armed forces (which uses this frequency band for radar installations) and the Amateur Radio Relay League (this proposed frequency range is currently shared by amateurs), no commission action is expected before 1977.

FCC docket 20351 proposes that all CB transmitters have a digitally coded identification system, designated as the automatic transmitter identification system (ATIS). ATIS could be designed so that encoded transmissions would only activate similarly equipped receivers. At the moment, it seems that this proposal will not be acted on for some time.

A major concern of the FCC is interference, whether both man-made or natural. Examples are noise from cars caused by high efficiency alternator diodes and electronic systems, noise caused by adjacent channel signals, and by solar storms. Sunspot cycles peak every 11 years. These peaks cause CB radio transmissions at 27MHz to "skip" thousands of miles with little attenuation. Many manufacturers believe that the resulting signal-to-noise degradation contributed to a decline in CB radio popularity during the last sunspot cycle peak in 1969. Transmissions in the 220MHz region proposed in docket 19759 would not be subject to "skip" as a result of solar storm activity.

Product technology

CB radio design has changed considerably since the valve transceiver was first introduced in 1958. An important step was taken when the E. F. Johnson Company introduced the first 5W solid state CB radio transceiver, the Messenger III, in early 1963. Since then, high-performance transistors, printed circuits, integrated circuits and mass production techniques have become commonplace in the CB radio industry.

Early CB radios used a separate receive and transmit crystal for each of the 23 allocated channels. Later, 14 crystal frequency synthesizer circuitry, with six in a common bank and four each for receive and transmit, was used to generate the 23 channel frequencies. Today, with the acute shortage of the necessary crystals and the proposed

increase in the number of allocated channels, digital frequency synthesizer circuitry using phase locked-loop techniques appears to be the answer. This scheme uses only one to three crystals and has an added advantage in not requiring additional crystals to generate 50 to 70 channel frequencies; the 14 crystal heterodyne frequency synthesizer circuitry can generate 24 channels, but would require additional crystals for a 50 channel capability.

Since several manufacturers have been busy developing phase-lockedloop technology, a one-chip LSI with all necessary functions, such as channel programming, and a diode converter which directly drives a digital readout is now possible.

Single conversion was used on earlier receivers. Later, more expensive models began to use double conversion for improved image-frequency rejection. However, the trend is back to single-conversion with a higher i.f. which allows effective noise blanking. It is very difficult to achieve the required coincidence between noise pulses and series gate noise blanking pulse at the lower frequencies.

A US semiconductor manufacturer, Signetics, recently developed a monolithic i.c. for CB applications which included an r.f. amplifier with a.g.c., a balanced mixer, separate oscillator, and i.f. amplifier with a.g.c.

As CB radio moves into the largely untapped automobile market, more units will be designed for the dashboard. In fact, some manufacturers offer dashboard units which include a 23 channel transceiver, cassette stereo player and an a.m./f.m. broadcast receiver.

New channel selection techniques are also being explored. The standard 23 position rotary switch is presently used, but complete rotation is time consuming. A continuous automatic incrementing with channel selection memory is being evaluated. Another possibility is keyboard entry, similar to touchtone telephone keyboards. As a general rule, product technology in the next few years will depend on how the FCC decides to relieve channel crowding.

References

1. FCC Part 95 Citizens Radio Service Rules and Regulations (as amended 9-15-75).
2. CB Yearbook (1976) published annually by Davis Publications, Inc.

VINTAGE CRYSTAL SETS

Crystal sets, with their polished mahogany cases, brass terminals and general aura of the "hand-made" are very collectable pieces. The difficulty, of course, has been the identification of these old receivers, since references to them appeared in advertisements from long-defunct companies which are often not bound in volumes of old magazines. This 128-page book is intended, therefore, as an aid to collectors and contains lists of 400 tradenames, 600 companies and 200 receivers, with brief descriptions. One suspects that it will also be read by many people whose first contact with radio was in the twenties and who may even want to build a receiver to re-live the experience. If so, the circuit diagrams in the book will be of assistance, although the lack of selectivity will probably be disappointing. "Vintage Crystal Sets 1922-1927" by G. J. Bussey is on sale in bookshops at £2.50 or from General Sales Department, Room 11, Dorset House, Stamford Street, London SE1 9LU at £2.80, inc. postage and packing.

Books Received

Data books have published the second edition of **Opto Electronics**. Entries are listed in sections called emitters, sensors, photocouplers, and opto-isolators, displays and special devices. Supplementary sections deal with U.S. military specifications, schematic drawings, outline drawings, and manufacturers local offices. Other Data books in the series include linear integrated circuits and discontinued thyristors. London Information (Rowse Muir) Ltd, Index House, Ascot SL5 7EU.

Tab Books have recently published the following paperbacks; Built-It Book of Miniature Test and Measurement Instruments (No. 792), Mosfet Circuits Guidebook (No. 796), Microprocessor/microprogramming Handbook (No. 785), Digital/Logic Electronics Handbook (No. 774), Aviation Electronics Handbook (No. 631), Introduction to Medical Electronics (No. 830), Switching Regulators & Power Supplies (No. 828), and Modern Applications of Linear i.c.s (No. 708). Tab Books, Blue Ridge Summit, Pa.17214, U.S.A.

News of the Month

New I.e.d. ten times better than any other, say authors

A paper published in the IEEE Journal of Quantum Electronics on June 6 describes an l.e.d. with a radiance of 1000W/cm², an order of magnitude higher than any previous l.e.d. According to the abstract, "the l.e.d. is an (AlGa) As double-heterojunction edge-emitting structure. This structure acts as a waveguide for the internally generated light, and with appropriate Al concentration difference at the heterojunctions ($\Delta x \approx 0.3$) and active region width (~50nm), the radiation pattern perpendicular to the junction can be less than 30° (FWHM). For fibre optic communications this l.e.d. is capable of coupling 850 µW, at a coupling loss of only -10 dB into a 0.14 numerical aperture (NA), 90µm diameter low-loss fibre. The l.e.d. is capable of being directly modulated at 250MHz and has a spectral width of less than 30nm."

The paper was written by Michael Ettenberg, Henry Kressel, and James Wittke of RCA.

Components crisis?

The Massachusetts headquarters of the Sprague Electric Company has issued a newsletter warning that some components, particularly tantalum capacitors, are in increasingly short supply. The tantalum shortage will arise because demand in 1977 will be about a third above this year's level and over half as much again as the 1975 figure, and because supplies of tantalite ore will be restricted for reasons outside their control. Thailand supplies 28% of the world's tantalite ore, which is a by-product of tin mining, but world demand for tin has dropped and for the past four months the production of tin has declined. The supply of tantalite ore

has also dropped. Zaire produces 24% of the world's tantalite ore, Canada 18%, Mozambique 12% and Malaysia 9%, the rest coming from other African and South American countries. "In a normal year, "says Sprague, "the free world uses two million pounds of pure tantalum powder. In 1975 utilization was down to about 1.1 million pounds . . ." a result, they say, of multiple ordering and the recession. The capacitor industry can supply the forseeable need this year, they say, but by early 1977 demand will rise and total needs during that year will exceed those of the previous peak year, 1974.

● "Later this year we face a shortage of some critical components," Mr Akiya Imura, managing director of National Panasonic (UK) said at a recent press launch. This was a sign, he said, that industry, and particularly the electronics industry, was recovering from the recession. The hi-fi market had remained at £45 million in the UK since 1974, and would probably be the same this year, he said. "That means the market has got a lot smaller. £45 million buys a lot less hi-fi than it did in 1974."

Norsat link opened


Since July 7, the Ekofisk oil field has been connected to voice, teletype and computer services in Norway via the Intelsat IV satellite; previously, the only communications were by single-sideband radio and helicopter mail services. According to Phillips petroleum, which is operating the field, this is the first

time that satellite communication services have been available to offshore operations in the Norwegian sector. The satellite system is operated by the Norwegian government's Telecommunications Administration, from whom Phillips has leased five of the 130 available communications channels, one of them an emergency-only line. The ground station for the communications is at Eik, Norway, which is connected via leased lines with Phillips operations headquarters in Stavanger and their computer installation in Oslo, which will process daily production data.

The company's communications system will eventually cover more of the North Sea and petroleum installations. It says it expects to spend \$1 million of its total communications investment of \$16 million on the satellite system. It has already spent \$12 million on communication links, all of which are private networks not connected with public 'phone systems in Britain or Norway. Work is expected to finish soon on the tropospheric-scatter radio links between Ekofisk, the pipeline terminals at Emden and Teesside, the four pipeline booster stations, and the Cod field, 50 miles to the north-east of Ekofisk. A station has been erected on Eston Nab, five miles from the Teesside terminal, where a 40 foot dish aerial transmits to Ekofisk in one hop. This, the first link, became operational two months ago. Three hops are needed between Ekofisk and Emden and Phillips says the link will be finished in October.

The signals reaching Eston Nab are in the 2,000 to 2,500 MHz range. They are re-transmitted in the 1,500 MHz range

Eston Nab tropospheric scatter station's two 40ft aerials linking the Teesside oil terminal with the Ekofisk field.



to a microwave receiver at the Teesside terminal. Links between platforms are by line of sight microwave.

• Radio teleprinter links worth £100,000 are being used in the search for oil in the Celtic sea. The Post Office has provided extra equipment at its coast radio station near Ilfracombe, Devon, to provide these facilities for oil rigs and the first to use the service was a semi-submersible exploration rig which is drilling for Amoco about 40 miles south-west of Milford Haven. The rig has its own links to the base office in Pembroke Dock and a shared radio telephone service connects it with the public telephone network. The Post Office say up to 15 rigs will be able to have their own exclusive radio teleprinter links with the mainland.

Tannoy leave West Norwood

As has been expected for some time, Tannoy is to close its West Norwood factory. Both it and the offices at Knight's Hill are on short term leases and will be shut by the end of the year. The Tannoy premises at Canterbury Grove, of which Tannoy own the freehold, will carry on some specialist manufacturing and administration. The main manufacturing plant will be in Harman's new Scottish factory, and the headquarters will be at High Wycombe.

Mr Norman Crocker, managing director, said that Tannoy had applied for permission to build a three-storey block in Canterbury Grove in 1963 but had been turned down, preventing any further expansion in West Norwood. In 1970 the company's fortunes turned down, he said, and by the time Harman took them over they were bankrupt and "could not have gone on another week".

"Since they took over," he told the South London Press, "we invested £50,000 between Scotland and here between 1974 and 1975. Between 1975 and 1976 we invested £180,000 and by the end of September next year we shall have invested £300,000."

A.m. stereo proposal

Leonard Kahn, president of Kahan Communications of New York, has filed a petition with the FCC to change the rules which prevent a.m. broadcasters from transmitting in stereo. Kahn has patented a system which he says took 16 years to develop and which is "completely compatible with standard a.m. broadcasting . . . and will allow radio listeners to enjoy stereophonic reception with little or no additional investment in receiving equipment." Two stations had used the system experimentally. Two conventional sets are used, Mr Kahn told Wireless World, one



The Miranda mobile microwave interception and analysis system. The signals intercepted are the pulsed radar control signals to foreign, possibly hostile guided missiles.

tuned above and the other below the nominal tuning point. Although dependent to some extent on the selectivity of the set, the slight off-tune caused little or no deterioration in the sound quality. Mr Kahn explained that the system he had devised using ordinary receivers was one of two systems, the other requiring a specially built set, but which gave better results, notably a 30dB stereo separation with single tuning. The stereo adapter could be installed in a conventional a.m. transmitter in a few hours.

Viewdata trial

The post Office says that more than 70 organisations are now taking part in the pilot trial of the Viewdata system which started at the beginning of the year. All four branches of the Post Office are taking part as well as television firms, news organisations, consumer groups, travel organisations and educational establishments. Post Office Telecommunications, as well as providing the technical requirements of the service, is also supplying telephone, telex and data transmission information.

The tv manufacturers, GEC, ITT, Mullard, Philips Electrical, Pye, Rank Radio International and Thorn, are participating to see if viewdata receiver terminals can be made relatively easily on existing production lines at reasonable cost. By the beginning of the year

most of them were able to produce prototype decoders for both viewdata and teletext, much of the circuitry for which is common to both systems. The information providers also have to assess the costs of and the return on providing the service and whether or not it will be necessary to charge customers for it.

Although decoders are available, editing terminals are not, and information providers, who include the Financial Times, Reuter, Extel, British Publishing Corporation, the International Publishing Corporation, the Consumers' Association, the Department of Prices and Consumer Protection, the English Tourist Board, British Rail, London Transport, the Road Research Laboratory, the University Central Council for Admissions, the Open University, the Careers and Occupational Information Office, the Central Office of Information, the Central Statistical Office and Aslib, have to give the information to the Post. Office who put it into the "data base" on their behalf. Towards the end of July there were still only two editing terminals, both in the possession of the Post Office, but the Post Office expected delivery of 40 before long. Editing terminals would be rented to users, who would then be able to insert their information without the intercession of the Post Office.

Only a few of the 70 organisations listed by the Post Office are now contributing to the service, the rest are

preparing to do so. If the service starts, as it could do within three years, the Post Office says, subscribers will have access to a number of computer centres all over the country. For the pilot trial, all the Viewdata information is stored at the Post Office research centre near Ipswich.

Surround-sound broadcast

After Radio Clyde's experimental surround-sound broadcasts, believed to be the first live surround broadcasts in Europe, chief engineer John Lumsden told Wireless World that the mono compatibility had been "better than the compatibility with normal stereo broadcasts." The reasons for this remained unclear, he said, but his view had been endorsed by independent consultant Angus McKenzie, who had heard tapes of the broadcasts.

Clyde had broadcast two concerts on June 26 and July 2 from a series of promenade concerts given by the Scottish National Orchestra at the Kelvin Hall, Glasgow, Engineers used a cluster of four AKG 414 microphones whose signals went into an Alice mixer in the outside broadcast caravan, through a Post Office line to Clyde's main music studio control room to another Alice desk and thence to the transmitter. This arrangement was used, Lumsden said, because the OB van was stereo and they wanted to get the best listening environment they could, so it was best to monitor the encode and decode signal and the off-air signal at the studio. Commentary was from a lip microphone at Kelvin Hall via an auxiliary line.

The experiment differs from that carried out by Piccadilly radio in April in that Piccadilly had encoded all their output using the Sansui QS system, which was mostly from two-channel sources apart from some QS-encoded records. Clyde were providing live material from four microphones which were then matrixed down to two, again using the Sansui system.

ITV stereo experiment

On July 16 London Weekend and Capital Radio collaborated in the first "simulcast" on commercial television. LWT's pictures were matched by stereo sound broadcast by Capital. The programme, transmitted at 23.30h, featured Jethro Tull performing their latest album, "Too old to Rock 'n' Roll, too young to die." Although the BBC have broadcast many simultaneous television and stereo radio programmes, the difficulty for the commercial companies has always been that they are wholly

independent of one another financially and organisationally, and the co-ordination of advertising slots has seemed the biggest stumbling block. In this case the co-ordination seems to have been taken over by Television International, Ltd who provided the technical facilities and co-ordinated the production of the final tape. According to TVI, a TVI OB unit with three LDK5 colour cameras and a hand-held camera recorded the "concert" in mono sound. Other microphone feeds were recorded separately on one-inch, eight-track tape. EBU time code was recorded synchronously on v.t.r. and audio tape, after which the videotape was edited. The master eight-track tapes were then mixed down to stereo and a separate eighttrack master was used to synchronize sound and picture. LWT transmitted both sound and vision, sending stereo sound by PO lines to Capital for their stereo f.m. service.

Alternative to microstrip

Microwave Associates are now using an air dielectric alternative to microstrip called suspended substrate, which they say is less bulky for some applications than microstrip. Although microstrip assemblies taken by themselves are smaller, by the time the interconnections between strips and coaxial links or waveguides have been made any advantage in size reduction on the strip itself has been lost.

The dielectric is formed by mirrorimage channels in two metal plates, between which is fixed a glass-loaded substrate with copper tracks on each side. The two copper tracks are so close that, at r.f., the gap between them is negligible. The transmission mode is TEM.

Connections to suspended-substrate microwave assemblies are simple, say Microwave Associates, and the technique is also less lossy than microstrip enabling a smaller magnetron to be used. Microwave systems division manager Ian Williamson said in a statement: "For ferrite isolators we can achieve a 0.2dB loss per pass compared with 0.7dB minimum with the garnet used in microstrip. Functions such as switches and limiters can be made from packaged 50ohm structures and tested prior to assembly, in contrast to microstrip, which needs unpackaged diodes, testable only when positioned in the final circuit." Because of their greater size, airstrip circuits were easy to manufacture and test. Ferrite pucks and other modules could be introduced into the holes in the plates and were easily exchanged when faulty. Another advantage was the strength of the assembly.

Microwave Associates first developed the system for an airborne X-band transponder for the Navy Lynx helicopter and Maritime Harrier. The U.S. parent company had already developed suspended-substrate technology and, although they had not made the fact public, they had built up a library of designs for different suspended substrate components.

. The transponder gives two power levels from one of two transmit and receive antennae, and is self testing. Even with a large number of isolators in the design, say Microwave, the unit measures only 6 by 7 by 3 inches.

Having found an application that might use the technique to advantage, the assistant manager of the British semiconductor division went to the United States to learn more about it. Two teams at Dunstable then built transponder r.f. units, one using conventional microstrip techniques and the other using suspended substrate. Ian Williamson told Wireless World: "We evaluated the two systems in all sorts of respects. Losses, weight, size and so on, and suspended substrate was the more suitable for this application. Other companies may have used these techniques but as far as I know they do not have an extensive library of building blocks.'

● Using an air dielectric in microwave devices, particularly directional couplers, has been widely known since the 'fifties. But the use of the technique has usually been confined to a small number of devices, and the size of the devices that did exist was somewhat greater.

Voice controlled computer terminal.

EMI are using microprocessors in a new data terminal, the Threshold 500, which can recognize at least 32 words or short phrases spoken into it in any language irrespective of vocabulary, accent, dialect, speech impediment, or background noise. Although EMI have already developed a voice recognition for their VIP 100 general purpose minicomputer system, the Threshold 500 is half the size and, at £6,500, half the price of its predecessor.

The selected vocabulary is put into the machine and users of the system then "train" the equipment to understand their individual pronunciation of the words by repeating each five or ten times into a noise cancelling microphone. The terminal then averages the voice patterns out for each word and stores it with the others in an r.o.m. memory. When the terminal is used, the operator calls up his own voice pattern, which is identified by a reference number on the control unit used for speaker selection and voice training. If the operator's voice alters for any reason he can call words up for retrain-

Projection television

A review of current practice in large-screen projectors

by Angus Robertson

In the early days of television, it was not easy to manufacture cathode-ray tubes larger than 30cm diameter. To obtain larger pictures, manufacturers used a lens in front of a small, high-intensity c.r.t. and projected the raster onto a screen contained within the cabinet. Mirrors were usually used to fold the light path and enable smaller cabinets to be used. During the fifties. larger and brighter c.r.ts were manufactured and projection TV faded out. Although larger tubes have been produced for special applications, sizes have levelled off with diagonals of 66cm: larger pictures require special techniques.

The first large-screen television projector was invented by Professor Fischer at the Swiss Federal Institute of Technology in 1939. At that time, Prof. Fischer thought that the growth of television would come from the development of networks of neighbourhood "television theatres" and he invented the Eidophor with the capability of projecting TV pictures onto cinemasized screens. The earliest Eidophors

Although projection television has been around since television was originally developed, it is only in recent years that considerable research has been directed towards developing new techniques for producing large-screen television projectors. Several TV projectors have been produced specifically for the consumer market, although at present their prices are far higher than directviewing receivers.

were cumbersone machines, which could project only black and white pictures in a darkened or semi-darkened room. They were not the most reliable of machines and for a number of years the Eidophor system was little known or used

Later the American space programme called for a reliable, high-performance, large-screen projection system capable of working for long periods of time, to provide data displays

in NASA flight control centres. Gretag AG, Zurich, a subsidiary of Ciba Geigy and patent holders and manufacturers of the Eidophor, successfully developed the projector's capability to meet NASA specifications. The latest Eidophors are able to project full-colour television pictures onto screens 18m wide. The Eidophor is still the only commercially-available projector able to project cinema-sized pictures, but colour versions cost over £100,000. Cheaper techniques have therefore been developed to provide projectors for industry, education and the home.

Three basic projection techniques are used. Eidophor, General Electric, Hughes, Westinghouse, IBM and Titus (Philips) use light-valve projectors, in which varied techniques are employed to modulate a light source, which is then projected onto the screen. The second method is to use Schmidt optics (like the telescopes) to magnify and project the image from a small, highintensity c.r.t. Advent, Pye (Mullard/Philips), Image Magnification, Ikegami, Kalart Victor and Pro-

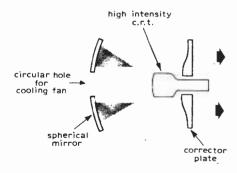


Fig. 1. Light path in Schmidt optical system.




Fig. 2. Magna Image 111H colour Schmidt projector.




Fig. 3. CV3 Superscreen Schmidt projector.

jection Systems all use this technique. Finally, the refractive technique is the cheapest method, in which a glass or actylic tens is placed in front of an ordinary c.r.t., usually a 33cm colour Trinitron, and the picture is projected onto a high-gain screen. We can expect to see lenses available separately soon to enable the handyman to modify his own TV set for projection.

Screens

Most video projectors, except possibly Eidophor, have low light outputs when compared with ciné projectors. For instance, refractive projectors have an output well below 50 lumens, Schmidt projectors emit between 200 and 500 lumens and the high power Eidophor produces 7,000 lumens. An ordinary 16mm ciné projector, with a 250W, 24V lamp, provides around 650 lumens while in motion and an overhead projector is usually rated at between 1,500 and 2,500 lumens.

To increase the apparent brightness of the projected image, it is common practice to use special screens which have "gain". Since no more light may be reflected from the screen than falls on it, the screen is made directional so that available light is concentrated into a small angle.

Projectors such as the Advent use an Ektalite-foil screen material, developed by Kodak. The material provides an on-axis gain of between eight and ten, with a 40° viewing angle but, to eliminate hot spots, the screen must be compound curved (both horizontally and vertically) and this necessitates a solid screen frame, usually fibreglass. Zygma Electronics use a specially-developed, solid, compound-curved screen that uses a highly-reflective spray-on paint instead of the more usual foil. Gain is 4.7 times with a horizontal viewing angle of 90°. While these are fine for permanent installations, they usually need a van for transportation and may only be concealed with difficulty, unlike a roll-up screen. A matt screen surface has a unity gain, while a beaded screen usually has a gain of 1.8. Projection Systems Inc. market a silver lenticule screen with a 2.5 gain and the exceptional viewing angle of 170°. This screen material, which is rollable, also has excellent ambient light rejection characteristics, this light being reflected sideways away from the viewers — ideal for hire work where the locations used rarely seem to have adequate black-out.

Mechanische Weberei, in West Germany, manufacture a projection screen with a gain of 3.5. This is also roll-up but it does not have the same ambient characteristics as the previous screen. It is however perfect for use where adequate black-out is provided. Ideal Image Inc. has produced a plastic lenticular screen with a gain of five but the lenticule (lens) size is such that minimum viewing distance is 6m and it must be compound curved. The company is presently developing a new plastic material similar to the Ektalite foil but which requires only horizontal curving rather than the compound curve. Single curves are used for large cinema screens and only require a curved frame lattice rather than the solid frame required for Ektalite. Although the screens being presently manufactured are 25m by 7.5m for wide-screen (and why not?) television projection, smaller sizes are available to




Fig. 4. Videobeam 1000A from Advent.

Rear projection. Although front projection is common there are certain applications where rear projection is preferred. For instance the Eidophors installed at the NASA flight control centre are rear projected for convenience; it would be impractical in that particular location to project the image onto the front of the screen. Screens used for rear projection are usually of high density and low gain in order to minimize "hot spots". To obtain the projected image the correct way round, current to the horizontal scanning coils is reversed. On some projectors scan reversal is achieved by a switch, on others, it is a case of resoldering two wires on each scanning yoke.

Although not yet commercially available, a rear projection screen has been developed in the USA with a gain of about eight. No further details are known nor do I know of any other rear projection screens with a gain greater than unity.

Screen brightness. Projector light output is usually quoted in lumens, which have the advantage of being identical in imperial and metric units. The illumination falling on the screen is measured in lumens/m² (lux) but since most screens provide some gain, luminance in candelas/m² (nits) is the unit used (except by the Americans who still use ft lamberts). Example: A projector light output is 500 lumens. Screen size is 3m x 4m = 12m². Screen illumination is

$$\frac{500}{12}$$
 = 41.7 lux.

If the screen gain is two, screen luminance is

$$\frac{41.7 \times 2}{\pi}$$
 = 26.53 cd/m².

Resolution. A 625-line, 50-field television signal has a bandwidth of 5.5MHz and a horizontal resolution of 570 lines. The resolution of colour c.r.ts is limited by the number of phosphor dots or stripes; therefore, the larger the screen, the higher the possible resolution. Since most colour projectors project each colour separately, resolution is usually only limited by the electronics associated with each channel. For the display of computer-generated data and command applications, higher definition is often required and the use of 1,029 lines per frame and video bandwidths of up to 40MHz enables a horizontal resolution of over 1,000 lines to be achieved. Digital techniques are sometimes used to obtain accuracy in the corners of the picture. When displaying characters which combine more than one colour, registration accuracy is critical; otherwise double characters will be displayed.

Schmidt projectors

Fig. 1 shows the principle of the external Schmidt c.r.t. projector, in which tube diameter can vary between 75mm and

150mm for different projectors. The reflector needs to be two or three times the raster size, which precludes the use of large colour tubes on purely physical grounds. The centre of the mirror is removed to prevent light being reflected directly back towards the c.r.t. faceplate and a fan is inserted in the hole to cool the high-intensity faceplate.

Light output from Schmidt projectors depends upon tube and reflector size. RCA quote a light output of 450 lumens from a 125mm c.r.t. when operating with 45kV and 500µA. Tubes operating with more than about 30kV produce X-rays and care is required in the construction of such projectors to provide adequate shielding. Some projectors include interlock circuits which remove e.h.t. when the protection covers are removed for maintenance.

For colour projection, three optical systems are used with green, red and blue c.r.ts. Usually, these are mounted in-line, but one manufacturer uses a triangle formation. Complex analogue circuits are included to enable registration of the three images in much the same way as a shadow mask tube — a process which is made easier by the in-line layout. Projectors usually have a built-in cross-hatch generator and basic registration controls are often mounted on a separate control unit for convenience.

Another facility usually included is keystone correction. When a projector is mounted on the ceiling (out of the way), the projected image is angled down at the screen giving a picture wider at the bottom than the top. Keystone correction enables the verticals to be electronically corrected, usually to correct for angles of $\pm 15^{\circ}$. An optical keystone corrector may be provided which adjusts the c.r.t. position to provide equal focus over the screen. The tube is usually mounted on a carriage which enables it to be moved in relation to the reflector to provide optical focus for differing projection distances. The corrector plate is designed to compensate for deficiencies in the optical system and is optimized for a particular projection throw. Although most Schmidt projectors allow focusing at variable distances, often the corrector plates must also be changed if a wide range of projection distances is to be accommodated.

Image Magnification Inc. The Magna Image I is a monochrome projector which uses a 125mm c.r.t. Picture width is variable between 1.2m and 6m with a resolution of 600 lines in the centre. Price: £3,500. The Magna Image IIIH, shown in Fig. 2, is a colour projector using three heads in-line. Picture widths between 2.4m and 6m with a resolution of 500 lines. Price: £12,750.

Kalart Victor Corp. The Telebeam II projects a monochrome picture between 1.8m and 3.6m wide (specified

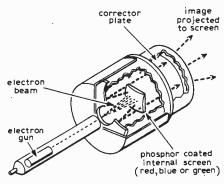


Fig. 5. Advent Lightguide tube, with complete Schmidt system inside envelope.



Fig. 6. Zygma Teleprojector.

when ordered) with a resolution of 550 lines. Light output is 384 to 576 lumens from a 125mm tube. Price: £3,810.

Projection Systems Inc. The CV3 Superscreen, Fig. 3, projects a colour picture with widths between 1.8m and 2.4m from 75mm tubes. Light output is about 200 lumens. Price: £4,490. Model 270A is a monochrome projector with a light output of 800 lumens for screen widths between 1.8m and 6m. Resolution is 1,000 lines in the centre. Price is \$11,800. Model 560 is a colour projector

with a light output of 600 lumens for a screen width of 3.6m. Price: \$14,750. Amphicolor 1000 uses three 150mm tubes for colour projection with 4800 lumens. Screen widths of either 2.4m or 4.2m. Price: \$29,500.

Pye TVT. The Mammoth is a colour projector with a claimed light output of 800 lumens onto a 4m wide screen. Centre resolution is 600 lines and price is on application.

Ikegami. The TPP-2C is a colour projector with a light output of 360 lumens, intended for a maximum 4m by 3m screen. Price: £16,000.

Advent Corp. The Videobeam 1000A in Fig. 4 uses the Schmidt technique, but instead of having separate tube, reflector and corrector plate, all are vacuum sealed in the same envelope, as seen in Fig. 5. The electron beam scans a 75mm phosphor coated target (red, green or blue). Emitted light is then reflected onto the spherical mirror and back through the corrector plate to the screen. Although this approach has manufacturing advantages, the projection distance is fixed at 2.54m exactly, and light output is low since all parts are sealed within the tube and it is not possible to cool the target. Although not specified by Advent, working backwards from the screen brightness gives about 60 lumens light output. Thus a bulky, high gain screen is required to. obtain an adequate screen brightness. Screen dimensions are 1.32m by 1.75m. Advent has however, recently announced a set of lenses which may be attached externally to the sealed tubes enabling a 2.4m x 1.8m picture on a flat screen. The screen brightness thus obtained would necessitate a well darkened room.

Advent are intending to introduce a new, cheaper projector on the American market this summer. No further details are available nor has a British launch date been announced.

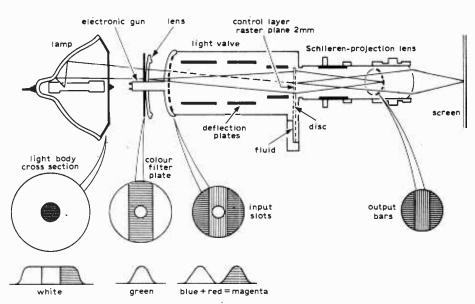


Fig. 7. General Electric light-valve projector.

Zygma Electronics manufacture a projector which has characteristics which are very similar to the Advent Videobeam. The Type 2001 Teleprojector shown in Fig. 6, uses internal Schmidt optics tubes with a fixed projection distance of 2.54m onto a high gain screen 1.75 x 1.32m. Screen brightness is 140cd/m and the price is £4,950.

Light valves

General Electric use transmission light valves in monochrome and colour projectors. Colour pictures are produced from a single projection tube using a diffraction grating to separate the colours. The projector, seen in Fig. 7, uses a separate xenon light source, a fluid control layer in the light valve, and a projection lens. Optically it is similar to a slide or ciné projector.

Miniature grooves are created on the deformable surface of the fluid control layer by electrostatic forces from the charge deposited by the electron beam, which is modulated with video information. These groove patterns are made visible by use of a "dark field" or schlieren optical system consisting of a set of input slots and output bars. The resulting television picture is imaged on the screen by the projection lens.

Cross sections of the light body, colour filters and input and output slots are shown below the light valve in Fig. 7. Green light is passed through the horizontal slots and is controlled by modulating the width of the raster lines themselves, by means of a high-frequency carrier applied to the vertical deflection plates and modulated by the green video signal. Magenta (red and blue) light is passed through the vertical slots and is modulated by the diffraction




Fig. 8. General Electric PJ6000.

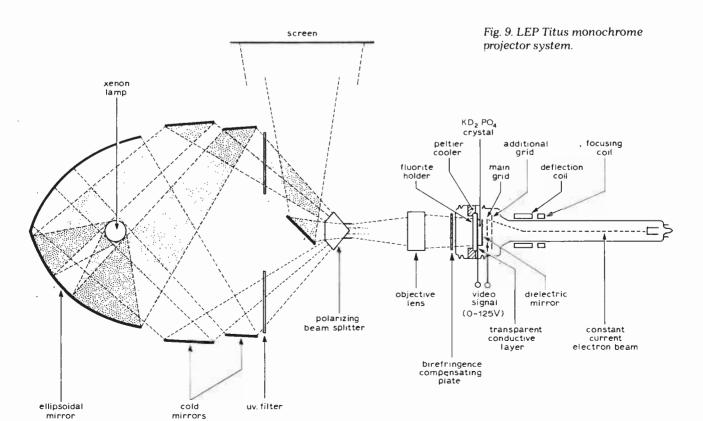
gratings created at right angles to the raster lines by velocity modulating the electron spot in the horizontal direction. This is done by applying a 16MHz (12MHz for blue) signal to the horizontal deflection plates and modulating it with the red signal. The grooves created have the proper spacing to diffract the red portion of the spectrum through the output slots while the blue portion is blocked. For the 12MHz carrier the blue light is passed and the red blocked. Thus, simultaneous and superimposed primary colour pictures are written with the same electron beam and projected to the screen as a completely-registered full-colour picture.

Because of problems of heat dissipation, and the avoidance of frequent repairs (the light valve costs

about \$12,000), the xenon lamp is limited in power to 650W. The PJ7000 monochrome projector has a light output of 750 lumens and is suitable for picture widths between 0.75m and 3.6m. with a typical horizontal resolution of 1,000 lines. Three lenses are available to accommodate different throw/width distances. The PJ6000, Fig. 8, and PJ5000 colour projectors have a light output of about 280 lumens, a resolution of 600 lines and the same focusing ability, although a 2.4m screen width is optimum for colour. Light output of the colour projectors is less than the monochrome projectors since light is lost in the diffraction process. Life of the light valve is usually over 3,000 hours but 7,000 hours has been achieved in the laboratory. Price of the PJ7000 is \$46,000, and the PJ6000 and PJ5000 cost \$52,500

Titus light valve. Developed by the Laboratoires d'Electronique et de Physique Appliquée (LEP), part of the Philips organisation, the Titus projector uses the Pockels effect in a refractive light valve. This works on the principle that certain crystals, in this case potassium di-hydrogen phosphate, rotate the plane of polarization of a beam of incident light through an angle proportional to modulation by the accelerating voltage of a constant-current electron beam. Fig. 9 shows a tube using these principles in a monochrome projector. A peltier cooler is required to keep the temperature of the plate just above its Curie temperature of about -50°C.

The target is bombarded by an electron beam whose accelerating voltage lies between 500 and 1,000V, a grid



being placed in front of the target at a distance of about 40µm. The electron beam, of constant intensity, functions as a flying-spot short circuit between this main grid and the point of impact of the target, which thus reaches a potential close to that of the grid. The video signal is applied between the transparent conductive layer and the grid, to ensure that the various points of the target are charged to the corresponding video voltage when they are hit by the electron beam, irrespective of their previous potential. Erasure and writing are therefore simultaneous and this, coupled with the long discharge time-constant of the target, results in flicker-free operation. In addition, since the voltage pattern stored on the target does not depend on the intensity of the electron beam, it is found that no line structure is apparent on the picture. The absence of line structure, however, is not accompanied by loss of vertical resolution.

Twin ellipsoidal mirrors are used to provide high collection efficiency from the 2.5kW xenon lamp. A calcite polarizing beam splitter which transmits only light whose electric vector is parallel to the plane of Fig. 9 is used to transmit light to the Titus tube. The projection lens is placed between this polarizer and the tube and acts as a collimating lens so that the luminous beam incident on the plate has a mean directional normal to the latter. When the light beam is reflected at the dielectric mirror and passes through the lens and beam splitter again, only the light component with its electrical vector perpendicular to the plane of Fig. 9 is transmitted to the screen. In practice, light output from the monochrome projector is about 2,500 lumens, with a horizontal resolution reaching 750 lines. A 4kV xenon lamp may be used to increase this output.

A colour projector using Titus tubes is shown in Fig 10, in which two dichroic mirrors are used to split away blue and red beams. Ellipsoidal mirrors similar to those of the monochrome projectors are used but not shown here. Using a 4kW xenon lamp, 3,200 lumens output have been obtained from an experimental prototype.

The Titus is the only television projector that has an output capability comparable to the Eidophor. Efficiency is about half that of the Eidophor since half the light is lost in the original polarization.

Hughes liquid crystal. This projector uses a liquid-crystal reflective light valve which is addressed by a c.r.t. Fig. 11 shows the various layers which make up the liquid-crystal light valve. In operation the cadmium sulphide photoconductor acts as a high-resolution, light-controlled voltage gate for the liquid-crystal layer. The dielectric layer serves to reflect the projection light while the cadmium telluride light-blocking layer prevents residual pro-

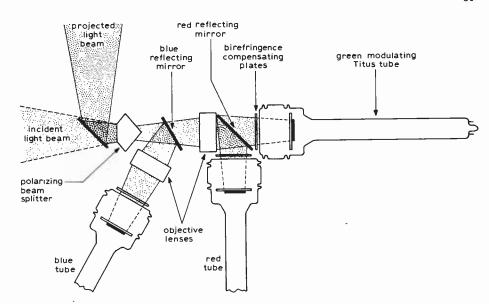


Fig. 10. Three Titus tubes used for colour projection.

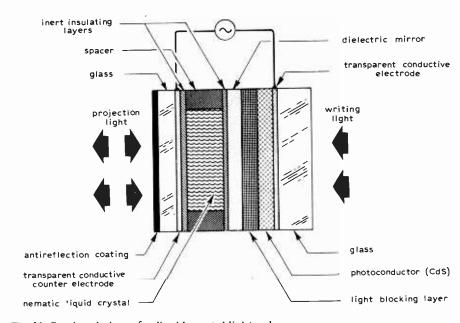


Fig. 11. Sectional view of a liquid-crystal light valve.

projection

light source

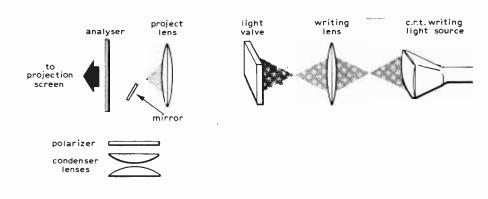


Fig. 12. Colour projector designed to display symbols.




Fig. 13. Hughes light valve projector.

jection light reaching the photoconductor. Because of the high d.c. resistivity of the dielectric mirror, the device is operated with an alternating voltage impressed across the sandwich structure. This has the added benefit of extending the life of the liquid crystal. The device is used in the optical system shown in Fig. 12. Light from the projection lamp is collimated, polarized and directed to the cell. The light passes through the liquid crystal and is reflected from the dielectric mirror.

The second polarizer, which is crossed with respect to the first, is placed in the projection beam that is reflected from the light valve. The display operates in the following manner. The liquid crystal is aligned with its optical axis nearly perpendicular to the device electrodes so that, in the off state, no phase retardation occurs and the projection light is blocked from the screen by the crossed polarizers. With imaging light incident on the photoconductor, a voltage above the field effect threshold is switched onto the liquid crystal layer. The liquid crystal has negative dielectric anistropy, so that the molecules tend to align normally to an applied electric field. Thus the applied voltage rotates the molecules from their initial state parallel to the field and introduces a phase retardation between ordinary and extraordinary rays in proportion to the spatial intensity variation of the imaging light. This phase retardation changes the polarization of the projection light and, due to the dispersion effect, allows selected colours to pass the crossed polarizers.

In the display of symbols, the colour of a selected character in the projected

image may be selected by the level of intensity of the input imaging light. Low imaging light intensity (low voltage switched to the liquid crystal) leads to a white (all colours present) on black image, while higher imaging intensity increases the alternating voltage on the liquid crystal and leads to the selection of certain colours; blue, green, yellow and magenta. These colours have only one luminance and are thus suitable only for displaying coloured characters or symbols superimposed upon a black and white grey-scale picture

So far, images of 350 lumens have been projected, using a 150W lamp, by the equipment shown in Fig. 13. This projector was developed by Hughes in co-operation with the US Navy, and in its present form is intended for symbol displays.

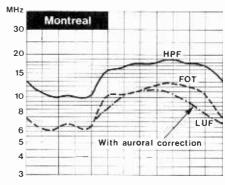
To be continued next month with a look at refractive projectors

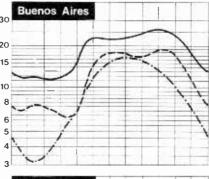
75MHz counter

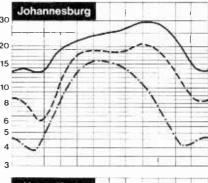
A set of p.c.bs is now available for the 75MHz counter which was published in the 1976 Wireless World Annual. The set comprises six boards to accommodate the countstore-display circuitry, divider, crystal clock, function select, input amplifier, and power supply. Wire links are used where necessary to avoid the expense of double-sided boards. The set is priced at £12.00 inclusive of v.a.t. and postage and is available from M. R. Sagin at 11 Villiers Road, London N.W.2.

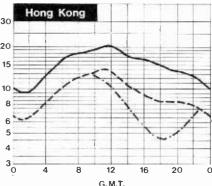
HF predictions

Long periods of subnormal days are unlikely to occur as duration and intensity of magnetic disturbances have decreased rapidly over the past two months. Coupling this with the general seasonal trend toward higher frequencies becoming available should produce a noticable improvement in daytime working particularly on the North Atlantic path.









Surround-sound decoders—4

QS Variomatrix circuit — construction and setting up

by David Heller, B.Sc.(Eng.)

In the circuit of Fig. 5, transistors Tr₁ and Tr₂ act as buffer amplifiers with collector loads C_3 , R_7 and C_6 , R_{13} providing some roll-off in the high frequency response of the system. The signals are attenuated by R₁₄ & R₁₇ and R₁₅ & R₁₆, to keep distortion low, the HA1328 having a gain of 14dB to make up for this. Resistors R₁₈ to R₂₁ supply

d.c. negative feedback.

The Variomatrix control points, pins 9 to 12, are connected to resistors R₃₀ to R₃₃ which determine a fixed gain for the control amplifiers. In addition these points are a.c. coupled to the drains of the f.e.ts inside the HD3103P, whose constantly varying impedences change the gains of the control amplifiers about their fixed positions. The control terminals are also provided with phasecompensating circuits R₂₆ to R₂₉ and C₁₄ to C₁₇ to ensure stability.

Pins 3 to 6 supply the various outputs: resistors R_{35} and R_{36} are inserted between pins 5 and 6 and pins 3 and 4 to cancel crosstalk between L_F & R_F and L_B

&R_B outputs.

The circuitry has been designed so that its variable matrix is affected by the frequency of the input signals as well as the control signals. Low frequencies are prevented from entering the phase discriminator i.cs and thus influencing the control signals; they would otherwise superpose ripples with long timeconstants on the control signals feeding

The output signals pass through criss-cross circuits made up of R₃₇ to R₄₂ and C_{28} to C_{31} , situated between the front left and front right outputs to give the appropriate matrix coefficients in the low frequency range. The crisscross circuits in the rear channel outputs perform the same function. The signals finally pass through the phase shifters Tr₃ to Tr₆ and emitter followers Tr₇ to Tr₁₀.

Control circuitry

The Variomatrix control circuitry comprises of two HA1327 phase discriminators and one HD3103P consisting of five p-channel m.o.s.f.e.ts. The L_T and In agreeing to reveal the QS Variomatrix circuit in Wireless World, Sansui give constructors the chance to evaluate the QS system for much lower cost than has hitherto been possible. Kits for this decoder design are available from the address given in the article. A previous instalment in this series (August) gave details of operation.

R_T signals pass through high-pass filters made up of C_{48} , R_{72} and C_{49} , R_{71} so that 100Hz signals are attenuated by 40dB. The processed signals pass into the buffer amplifiers of each of the HA1327 i.cs (pin 1) and produce in-phase and out-of-phase outputs at pins 2 and 3 which are then fed to the input terminals of the front/back control phase discriminator IC_2 and also to phase shifting networks R_{106} to R_{109} , C_{74} to C_{77} and R_{77} to R_{79} , C_{54} to C_{56} , so that L_T and R_T are given a 45° phase difference. These last-mentioned signals are then applied to pins 6, 7, 14 and 15 of the left/right control phase discriminator $IC_4,$ which derives $L_T + R_T \angle -45^\circ$ and $L_T - R_T \angle -45^\circ$ and passes both through limiters to the phase discriminator to provide an output dependent on phase difference. Outputs appearing at pins 9 and 10 are rectified and low-pass filtered by C_{87} , R_{131} , R_{122} , C_{90} and C_{91} to eliminate any ripple components. The resultant control signals are then applied via the potentiometers R_{127} and R_{128} to the gates of respective f.e.ts inside IC3. In a similar way, IC2 derives a control signal dependent on the phase difference of L_T

The output signals of the two phase discriminators are added through R₈₇, R_{88} , R_{119} and R_{120} and produce the 16V direct voltage that determines the operating point for the f.e.ts. The networks connected between the gate and drain of each f.e.t. (e.g. C₉₄ and R₁₃₄) form the negative feedback circuit for reducing the distortion created by the

f.e.ts. The drains are coupled to the control pins of IC1 and control the gains of the F, B, R and L amplifiers.

Characteristics

Fig. 6 shows the separation characteristics of the QS Variomatrix decoder for a left-front encoded signal. Low frequency separation is 3 to 6dB as l.f. signals do not pass through the control circuitry; this is not a serious drawback because the ear has some difficulty in determining the location of low frequency sound sources.

A right-front encoded signal produces similar results, while left and right back encoded signals produce slightly worse separation (10dB instead of 12dB) at 10kHz. Fig. 7 shows the separation characteristics for a centre front encod-

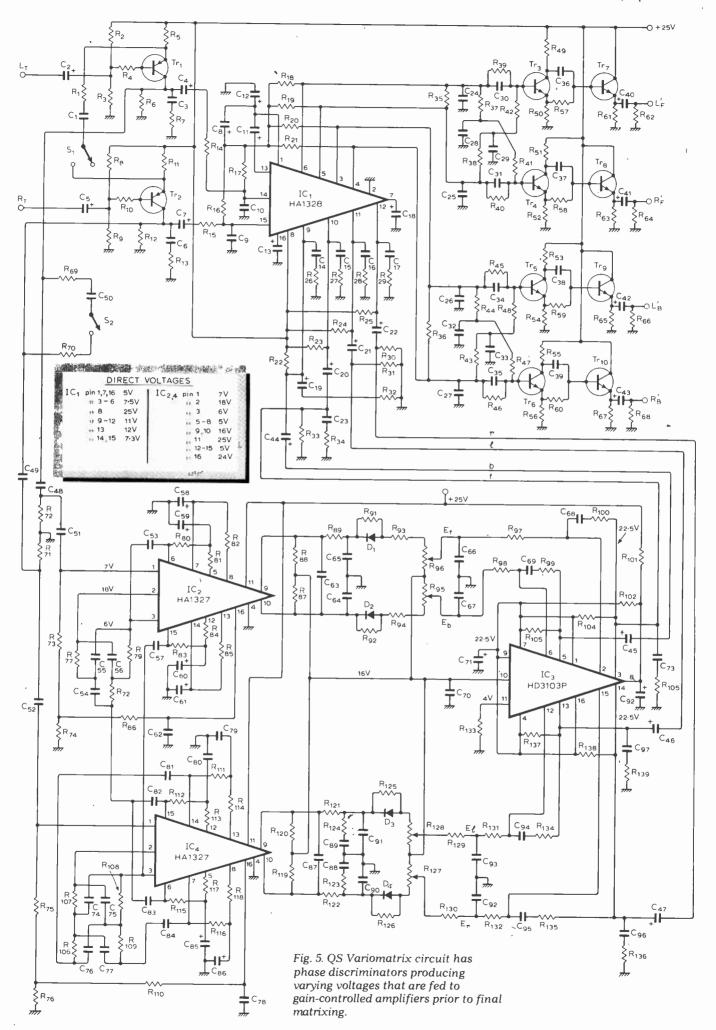
ed signal.

The decoder has a gain of just over unity and will operate with input levels of 5mV to 3V r.m.s. However, the HA1328 i.c. has very little power supply ripple rejection and any ripple passes through the decoder as if it was an input signal. For this season it is best to ensure that the minimum signal entering the decoder is 100mV r.m.s. and the volume control should therefore appear after the decoder. Distortion is typically 0.04% from 500Hz to 20kHz and worsens to around 0.2% at about 50Hz.

Construction

To conserve space, the module is designed to be constructed on two boards, one stacked upon the other with the aid of Varelco "vertical plus" pins. The lower board houses the basic decoder chip HA1328. The upper board houses both phase discriminator i.cs (HA1327) and the m.o.s. i.c. which together form the control circuitry.

Insert the resistors before the capacitors. The capacitors are mostly of the Siemens B32540 polycarbonate type, with a distance of 7mm between pins. If the mounting holes vary from this, the legs of the capacitors are prone to break off, so, if the capacitors do not fit exactly into the positions, do not force them in. Rather, widen the holes or support each lead with a pliers and bend



them gently in the direction required. Do not apply too much heat to the polystyrene capacitors; they are of the low voltage type and too much heat causes shorting of the layers.

Once all the components have been soldered into position insert the horizontal Varelco pins into the lower board. These are used to mate with similar pins in the master switchboard. The pins are mounted in plastics strips in groups of four. Three strips are supplied and should be inserted and soldered in the first four holes, the middle four holes and the last four holes. The other holes are not used.

The upper board has certain circular marks silk-screened on its top side. Take the Varelco vertical pins one at a time and insert these through the copper side of the board into the marked positions. With the tail protruding about %in. through the top side of the board, solder the pin in position. Solder each of the pins individually before inserting the next pin. Try to ensure that these pins are soldered perpendicular to the board. Once they are soldered into position, they should not be subjected to any twisting or force.

After inserting and soldering all the vertical pins in the upper board, insert the mating pins into the pins already soldered. Each pin should have its mate. Once all the pins are in position, insert the tails of the mating pins into the lower board, ensuring that no components touch the bottom of the upper board, and solder in position. When soldered, it should be possible to unplug the two boards from one another and to plug them together again. Mate the two boards together gently as excessive and rough handling may either bend the pins or lift the copper track from the board.

Setting-up

Apply a well-stabilized 25V supply (130mA) to the decoder. Construct an encoder for testing the QS module as in Fig. 8. This consists of a simple transistor buffer stage fed from a 1kHz oscillator and gives three outputs a, b, and c (300mV and -120mV). A combination of any two of these gives the necessary decoder inputs.

Set R₁ to give 300mV output at point a. Set R₂, R₃ to give outputs of 120mV at points b and c.

encoder outputs, adjust R_{128} to set the L_F to L_B separation at 17dB.

Adjustments of b and r. Feeding a 300mV, 1kHz signal to the encoder and using the R_{8} outputs, adjust R_{95} to set the R_B to L_B separation at 18dB. Similarly, with the same encoder outputs, adjust R₁₂₇ to set the R_B to R_F separation at 17dB.

Confirmation. Feeding a 300mV,

Adjustments of f and l. Set pre-set potentiometers R_{95} , R_{96} , R_{127} , R_{128} to mid-position. Next, feeding a 300mV, 1kHz signal to the encoder input and using the L_F outputs, adjust R₉₆ to set the L_F to R_F separation at 18dB. Similarly, with the same

0 - 3dB 4dB (3-6dB).	RF 18dB (16-30dB)	12dB (8-14dB)
-30	RB 1k	10k 20k
	FREQUENCY (Hz)	

Fig. 6. Variomatrix decoder output levels for a left-front encoded signal (L_T input 300mV, R_T input 124mV.)

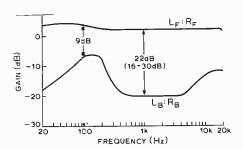


Fig. 7. Decoder output levels for a centre-front encoded signal. (LT and R_T inputs 424mV.)

Components

Resistors ¼W 10%, except those marked * which are 5%.

R ₁	5.6k	R ₇₈	33k
R ₂ . o	47k	K ₈₀ , ₈₃	270k
113	100k	11Ω1/ ΩA	120k
D 4/ 10	1k	1102, 05	390k
De. e.	2°.2k	1186	680k
N ₇	3.3k	Ng7, gg*	120k
Kg	100k	ngg, gn	56k
R ₁₁ , ₁₂ *	2.2k	1101, 92	1.5M
H13	3.3k	L/03' 04	470k
K ₁₄ , 15*	68k	1195, 96	1M preset
N ₁₆₋₂₁ *	22k	N 97 / 98	1 M
H22_25*	15k	Ποο, 100	100k
T 26-29	47	Π101	4.7k
U30 33 *	1.2k	L 105 t	2.7k
L 34	680	N 102/ 104	12k
L/32/38	120k 27k	11105	470 68k
1127, 20*	220k	T106_109*	680k
N 3942	27k	D110	330k
ΠΔ3, ΔΔ*	220k	R _{111' 112}	120k
R _{45—48}		R ₁₁₃ , 114	330k
R ₄₉₋₅₆	2.7k 33k	R ₁₁₅ , 116	120k
R ₅₇₋₆₀	4.7k	R ₁₁₇₋₁₂₀ ·	56k
R ₆₁ , 63	100k	R ₁₂₁₋₁₂₄ R _{125' 126}	2.2M
R ₆₂ , ₆₄	4.7k	R ₁₂₇ , 128	1M preset
R ₆₅ , ₆₇	100k	R ₁₂₉ , 130	330k
R ₆₆ , ₆₈	1.8k	R ₁₃₁ , 132	1M
R _{69.70}	220k	R ₁₃₃	10k
R ₇₁ , ₇₂ ,	680k	N 134/ 135	100k
R ₇₃ , 75* R ₇₄ , 76	330k	11136, 139	560
R ₇₇ , 79.	6.8k	R ₁₃₇ , ₁₃₈	15k
11.13			

Capacitors

C48, 49 C₅₀

C₅₁, ₅₂, C₅₃, ₅₇, C₅₄.

C₅₅, 56

330p 3.9n

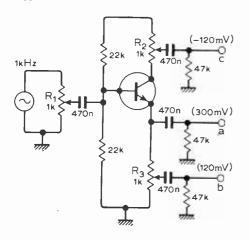
470p 3.3n 4.7 µ

Types E are electrolytic, PC Siemens B32540 polycarbonate, 201/ polyetyrana. Those marked * should be 5%

PS 30V	polystyrene.	Those marked	should be 5%	tolerance.	
	. ΄1Óμ	E E	Cea	6.8n	PC
č'.	3.3μ	F	C ₆₄ , ₆₅ C ₆₆ , ₆₇	5.6n	PC
$C^{2'}$	6.8n	Ρ̈C	Coo 07	10n	PC
C3, 6	1μ	É	C 66, 67	2 2n	PC
C4' 7	1οομ	E(10V)	C ₆₈ , ₆₉	2.2n 33μ	Ė
C8, 12	1004	E(10V)	C ₇₀ , 71 C ₇₂ C ₇₃	10µ	PC E E PC
C ₉ , 10	100p	PS .	C ₇₂		D.C
C ₁₁ , 13	47μ	E(10v)	C ₇₃	2.2n	70
C_{14-17}	3.3n	PC ·	· C ₇₄ , ₇₅ ·	6.8n	PC
C1 C2, 5 C3, 6 C4, 7 C8, 12 C9, 10 C11, 13 C14-17 C18 C19-22 C23 C24-27 C28, 29 C30, 31	47μ	E(10V)	· C ₇₄ , ₇₅ · C ₇₆ , ₇₇ ·	470p	PS E E PC
C10 22	10μ	E(10V) PC	C ₇₈ , 80	33μ	Ε
C ₂₂	15n	PC '	C70. 00	4.7 µ	Ε
Č23	470p	PŠ	C ₈₁ -84 C ₈₅ , 86	1n	PC
C24-27	33n	PČ	C81-84	4.7μ	PC E PC
C ^{28, 29}		PC	€85 ^{, 86}	6.8n	PC
C30, 31	10n		C ₈₇ C ₈₈ , ₈₉ C ₉₀ , ₉₁		-
C_{32}, \cdot_{33}	33n	PC	C88, 89	1μ	E C
C34, 35	10n	PC	<u>C</u> 90, 91	5.6n	FC
C36, 37	39n	PC	Ca2, a2	33n	PC
C30 37	560p	PS	C94, 95	2.2n	PC
C ₃₂ , 33 C ₃₄ , 35 C ₃₆ , 37 C ₃₈ C ₃₉ C ₄₀ -43 C ₄₄ -47	2.7n	PS	C ₉₆ , 97	18n	PC
C. 40	1 μ	E			
C-40-43	1 μ 3.3 μ	E E			
C44-47	15	PC .	Semicor	ductor de	vices

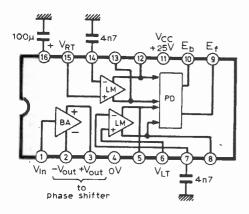
Semiconductor devices

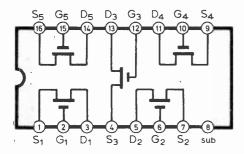
A1328 Hitachi A1327 Hitachi D3103P Hitachi C214K C209A
N4148



	LT	RT
LF	а	b
R _F	þ	, a
L _B	a	С
R _B	С	a

Fig. 8. Simple encoder used for setting up decoder. L_t and R_t signals are simulated by combining pairs of outputs from a, b and c.





Connections for integrated circuits HA1327 (top) and HD3101 (bottom). Connections for the HA1328 appear in Fig. 2, August issue.

IkHz signal to the encoder, use the R_F outputs to confirm that the R_F to L_F separation is not less than 14dB and that its R_F to R_B separation is not less than 12dB. Similarly, with a 300mV, 1kHz signal fed to the encoder and choosing the L_B outputs, confirm that the L_B to R_B separation is not less than 14dB and that its L_B to L_F separation is not less

than 12dB. If this procedure produces unsatisfactory results, repeat the above adjustments, aiming for greater separation values, such as 20 to 24dB, than those originally specified (18dB and 17dB). Then repeat the confirmation procedure. Differences in separation values between the channels are often due to performance variations of the i.cs and resistors used but the preceding adjustments should eventually create the separation values indicated.

Switching arrangements

For QS decoding, S_1 and S_2 should be open-circuit. For the surround synthesizer function S_1 should be closed (points identified by SU on the p.c. board supplied with the kit) and for the hall mode, S_2 should be closed (points identified by H on the board). In this last-mentioned mode, the two front channels are fed directly from the L_T , R_T signals and the back signals are obtained from the L_B and R_B decoder outputs.

Acknowledgement. Thanks to M. Ishikawa of Sansui Audio Europe SA (London showroom) for help and encouragement with this project. Correction. We regret a transposition of copy that occured in the August article.

In column three of page 57, the sentence starting line 16 should have appeared as the last, sentence in the following paragraph.

Kits are available for the decoder described — full details from Compcor Electronics Ltd, 9 Dell Way, London W13 8JH.

Sixty Years Ago

Admiralty regulation 37B was printed in our issue for September, 1916. It states that all vessels of greater than 5000 tons would be required to take out a licence for a wireless installation. The difference that "wireless" made to life at sea is illustrated by the fact that regulation 37A enforced ships over 500 tons to carry signalling flags for use by day and flash lamps for use on clear nights.

We have remarked before on the decidedly snooty approach adopted by our predecessors when answering readers' queries. The following example is, we feel, approaching the limit.

"Now we have answered all your questions, we would point out to you that if you intend to take up wireless operating, you will have to pay much greater attention to your spelling and grammar that you have done in the letter under reply. We find in it no less than nine bad spelling errors, the frequent use of "has" for "as", and many other bad mistakes in grammar. Before worrying yourself as to whether a wireless operator in the Navy can rise to the position of an Admiral, don't you think you had better consider whether you can rise to become an operator?"

Literature Received

A catalogue from Telonic fully describes a range of r.f. filters of low-pass, band-pass and band-stop types for use in the range 30MHz to 12GHz. A range of wavemeters is also described and mention is made of diplexers, multiplexers and microwave assemblies. Telonic Altair UK Ltd. 2 Castle Hill Terrace, Maidenhead, Berks WW401 A leaflet from INSPEC, which is the information service of the I.E.E., describes the new series of 24-page monthly Key Abstracts - single-discipline periodicals. Inspec, Savoy Place, London WC2R WW402 We have received the latest Chromasonics catalogue - a very full listing of components for the experimenter. In addition to a comprehensive list of semiconductors, including integrated circuits, there are passive components and hardware, together with r.f. and audio modules. Chromasonics Electronics, 56 Fortis Green Road, Miniature switching power supplies from Advance are described in a new leaflet. Type MMG 5-5 provides 5V at 5A and is accompanied by MMG 12-2.5, 15-2.0 and 24-1.4. The units will accept 110V or 240V inputs and an optocoupler provides 5.7kV peak isolation between input and output. Gould Advance Ltd, Raynham Road, Bishops Stortford, Four types of video filters for band limitation, low-pass gaussian filters, colour sub-carrier pass and rejection types and l.p. sections for "I" and "Q" band limitation are covered in a catalogue from Matthey. Both electrical and mechanical information is provided. Matthey Printed Products Ltd. William Clowes Street, Burslem, Stoke-on-Trent, Staffs ST6 3AT WW405 The range of resolvers by Moore Reed is the subject of a new leaflet. The types described include computing, feedback, data transmission, brushless, phase-shift, slab and multipole resolvers and 3-phase to 2-phase transolvers. Single-output pick offs are also covered. Moore Reed Co. Ltd. Walworth, Andover, Hampshire SP10 5AB WW406 Counters made by Hewlett Packard are briefly described in a new leaflet. The instruments cover the range from the low-cost 5381A (80MHz) to an automatic microwave counter, the 5340A 23GHz type. Hewlett-Packard Ltd, King Street Lane, Winnersh, Wokingham, Berks RG11 5AR. WW407 A range of flow-meters, designed to cope with high temperatures (130°C), high pressures (2000 p.s.i.) and low rates of flow (two drops per second) has been produced by Litre Meter and is fully described, together with the associated electronics and application information, in a new brochure, Full information on racks and consoles in the Imhof-Bedco range is contained in a new catalogue from Imhof-Bedco Standard Products Ltd. Ashley Road, Uxbridge, Middx WW409 Thyristors and triacs are comprehensively treated in a new book from RCA. "The RCA Thyristor and Rectifier Manual. TRM-445". Theoretical and practical information is provided in 376 pages and there are performance figures for all devices, together with a circuit section. RCA Ltd. Solid State Europe, Sunbury-on-Thames, Middx. Price is £2.80, by post.

Communications 76

Topics from the Brighton conference

The Communications 76 conference attracted 100 contributions, given in three concurrent sessions to an audience of 660 delegates from 32 countries. Organized this time by the IEE, the biennial conference was held in June at Brighton.

Increased demand in all areas of mobile radio use, bringing with it allocation problems, interference, propagation and other social and legal considerations, had many delegates pursuing and participating in the mobile radio presentations with concern and determination, in the hope that they would find the answer to some of their own particular problems.

Further interest came from the mobile radio research consortium formed between the universities of Bath, Birmingham and Bradford, and the advances announced by the Bath team in producing the "sideband diversity radio system" aimed at reducing

IS FURTHER REDUCTION IN V.H.F. CHANNEL SPACING POSSIBLE?


The implications of amplitude modulation in a channel spacing of 6.25kHz, which is the next logical step from the present 12.5kHz, has been studied by Pinches and King of Marconi Communications Systems. Factors considered were transmission and reception bandwidths, frequency stability, receiver selectivity and radiated and impulse interference. Experiments showed that, for an audio cut-off frequency of 2kHz, an increased rate of attenuation above the cut-off frequency was experienced, as compared with the same conditions in a 12.5kHz-spacing system. Quality was found to be improved by introducing a fall-off in response at the lower frequencies to provide a balanced effect. Synchronous detection, using tracking i.f., was considered by the authors to be useful because it permitted reduced i.f. filter bandwidth while at the same time improving the receiver selectivity. To remain within the Home Office requirements for frequency stability, temperature compensation or frequency synthesis would be necessary in the 150MHz region only; in the lower frequency regions the tolerances could be readily

Adjacent-channel protection ratio was up to 10dB worse for the proposed 6.25kHz system, increasing interference radius by up to three times. Initial trials indicated that there was little or no extra degradation due to impulse noise and that intermodulation is not a problem where doubling of the number of channels is coupled with halving of channel loading. Frequency modulation would be less satisfactory than a.m., in terms of transmitted sidebands; receiver filtering would introduce 5-10% distortion at 1.5kHz.

mobile fading (see News, August issue, and block diagram). Ideas regarding the implications of a Citizens Band in the UK, not least being the choice of a spectrum allocation, were undoubtedly in the minds of some of the delegates pursuing the mobile radio theme.

In discussing the future of civil mobile radio systems W. P. Nicol of the Home Office directorate of telecommunications commented that, bearing in mind that mobile communications is concerned with people and vehicles in motion under the sea, on the sea, under the land, on the land, in the air and in space, only 3% of the hard-worked 30-1000MHz radio spectrum is allocated for mobile use. Of the rest of this spectrum, 60% is for broadcasting, 30% is for defence and 7% is for everything else in the field of radio communications. "Now that would scarcely reflect very strong interest or a fair share of the frequency spectrum for mobile radio,"

He added that although no communication system will develop in isolation from the society or organisations which it serves, mobile radio, which should have developed accordingly, is still in its infancy, often providing speech com-



Antenna unit of the Arion shipborne satellite communication terminal from Marconi. Arion, which is the first British commercial marine satellite terminal, made its debut at Communications 76 and is designed to work into the Marisat satellite system. The terminal provides duplex real-time telephony and telex and is capable of carrying facsimile and up to 4,800bits/s twoway data.

munications in simple, nevertheless limited-range, networks little different from those of the early days. However, over the past 20 years modifications in the channel spacings from 100kHz to 12.5kHz have taken place in the v.h.f. band and, despite equipment repercussions, are seen to be successful demonstrations of how to get a quart into a pint pot.

Continuing, he said that users and manufacturers alike might be excused — as they constantly battle within the channel-space constraints and pick up the financial tab — if they are increasingly prompted to question the basic restrictive framework governing the work. Although there has been a succession of commissions of enquiry and parliamentary committees considering evidence and making recom-

AQUEOUS AUDIO

At frequencies normally used for radio, energy is largely reflected from the surface of the ocean and any refracted into the water is rapidly absorbed. The magnitude of this effect is proportional to frequency and at around 1kHz, radio waves cam penetrate to a reasonable depth, but the size of the transmitting aerials and the power needed at this frequency mean that radio communication is limited to one direction. On the other hand, compression waves travel well through water and can be used, as was described in a paper by D. W. Watson, of Marconi.

The base signal (speech or data) is modulated onto a carrier in the 10kHz to 100kHz range, depending on the range required (long range - low frequency), and the bandwidth needed. For very long range communication, 1kHz is used, but the bandwidth is only a few hundred hertz and such a channel can only be used for "digital" tones. Problems include multipath propagation, which is more common in sonar than in radio; reverberation due to scattering in the water or from the sea bed (not a serious problem) and Doppler effect, which can result in a 2% shift in frequency and which can badly affect reception without automatic frequency correction. Selective fading is counteracted by frequency diversity switching and deep fading or active-sonar interference can be overcome by time-diversity operation.

The electronics used are well-known, although the load presented by the transducer is considerably more complex and variable than that seen by a normal audio power amplifier.

mendations on financial viability, efficiency and social service in sound broadcasting, television, postal, telegraph and telephone services, so far land-mobile radio had not featured in public evaluation. "I believe one answer lies in a lack of organisation of users and manufacturers alike; a second lies in the fact that so far there has been little attempt to create public interest or demand," he said. "Indeed I would say that there have been positive indications of action to smother such demand on the extremely negative basis that

MICROPROCESSOR IN MARISAT

Marisat, the ship-to-shore satellite communication system, is to employ a microprocessor and associated logic in its antenna terminal. The microprocessor, which is described in a paper by J. H. Hollom of Marconi, uses a p.r.o.m. for the programme and a r.w.m. for the data, teleprinter interface and radio transmit and receive interfaces. A microprocessor was chosen because it was considered doubtful that discrete logic could handle the many tasks it would be expected to perform, and a mini-computer would have been too expensive. Marisat has a t.d.m. (time division multiplexed) communication system and the ship terminal itself will have available one voice or data channel and one telegraph channel, the voice channel being independent of the t.d.m. carrier. The received signal is divided into frames, each subdivided into three parts, providing both calling and signalling information. There are also 22 telegraph channel slots. Tasks- of the microprocessor include detection, decoding, channel selection, transmitter and receiver control, error checking and testing, monitoring and other control operations.

there are enough fixed land-line telephone problems already without creating more by introducing mobile-radio. telephones."

Mr Nicol could see a clear necessity for a massive structure of transmitter and receiver stations to provide coverage linked to terminals within the fixed service distribution networks. Civil maritime and civil aviation have limited systems already but they have had a great deal of direct spin off from military research and development which civil land-mobile has not enjoyed because of distinctly different user problems involved in military land-mobile communications systems.

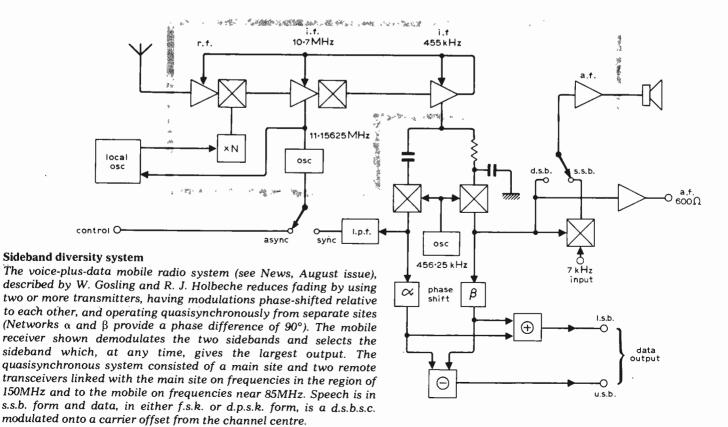
Civil land-mobile radio, he believed, would dominate the development of systems for vehicles and associated equipment in the next decade and could provide the vast, as yet, untapped markets. Secondly, he believed that advantages can be obtained from joint project co-operation between marine, air, space and land-mobile users; this was almost non-existent and must be improved upon. Attention should also be given to universities and other institutions, and to obtaining public opinion such as can be obtained from conferences and exhibitions like Communications 76. "Governments and men in corridors of power must be properly informed by the evidence derived from all levels of the business and this evidence must be published to develop public opinion," he said.

"The time is ripe for such an examination to assist clear policy and to properly exploit radio in the mobile environment. This time is already overdue." One of the greatest problems, was not that of knowing what should be

done but of convincing other people that something is practical, economical, necessary, maintainable and not too progressive for use in a conservative organisation advancing at its own pace. We must lift our eyes from the circuit board and get on with the job. It should be done now, it should done well, and it should be to the advantage of all the people.

DIRECTION FINDING IN THE H.F. BAND

Plessey, in collaboration with the Ministry of Defence, have succeeded in extending the bandwidth of their multibeam direction-finding (d.f.) system to cover the band 1.5 to 30MHz. The previous system was suitable for use from only 1.5 to 10MHz. J. T. Starbuck of Plessey described in his paper how the system, which uses a circular arrangement antennae, is extended in range by the addition of a smaller circle of antennae and a corresponding beam-forming network. The outer antennae provide coverage from 1.5 to 15MHz and the inner ones from 6 to 30MHz. A goniometer, consisting of a stator having 24 equally-spaced combs, each fed from an antenna, and a rotor (revolving at 500rev/min and having 24 combs capacitively coupled to the stator combs but only covering a third of the circumference) enables groups of eight adjacent antennae to be scanned sequentially. Hybrid networks vectorially add and subtract the received signals and generate beams containing the required d.f. data. Although the d.f. system is subject to errors caused by time-dependent propagation and fading, in trials measuring the bearings of Berne-listed transmitters overall accuracies varying between 1 and 2° r.m.s. were obtained; ground-wave tests gave accuracies as good as 0.6° r.m.s.



India's satellite broadcasting

Interim report on SITE, the television broadcasting experiment using the ATS-6 satellite

by Jack Dinsdale, M.A., M.Sc. Cranfield Unit for Precision Engineering

Regular readers of Wireless World will be aware of the Indian SITE (Satellite Instructional Television Experiment) project, in which a geo-stationary satellite has been used for the twelve-month period from August 1, 1975, to beam monochrome television programmes to receiving stations in villages in selected areas of rural India. This has been an attempt to promulgate adult knowledge and accelerate learning in the general areas of agriculture, health and hygiene, domestic science and current affairs, in addition to giving children the broader view of geography, science and the arts that can only be gained from television. The initial experiment was completed on July 31, 1976, when the satellite was moved to a new location.

During a recent trip to India, the author visited a number of establishments concerned with the SITE programme, and spoke to some of the scientists and sociologists responsible for the project. Although a detailed study of the experiment will not be completed for several years, some of the early results are already becoming available, and they are proving to be of great interest. To assist in the analysis of these results, this article provides some background information about India and places the project in its 'sociological context, illustrating some of the problems facing the organising team in the matters of population, language, accessibility and communication.

Audience

The Indian subcontinent extends over 1,269 million sq. miles (13 times the area of the British Isles) and has a population of over 600 million (11 times that of the UK). Of this population, 80 per cent live in the 570,000 villages which are situated mainly in outlying positions away from the towns and have very little day-to-day contact with the rest of India or even with neighbouring villages. Because of the lack of transport and communication facilities, each of the 27 states in India has developed independently from earliest times, and

still retains its own individual language; thus there are still currently spoken within India at least 16 major languages with a further 60 intermediate languages and over 700 dialects. Although 35 per cent of the population now speak Hindi, which is being strongly sponsored by the government as the official national language, and a smaller percentage, principally the well-educated, speak English, the great majority of Indians can only converse with those living within the close vicinity and hence speaking the same dialect. An additional factor, which may seem amazing to Europeans, is that 80 per cent of Indian women are illiterate; when one considers the important role played by women in birth control, hygiene, and food preparation, i.e. in those very areas that SITE is trying to cover, some idea begins to emerge of the difficulties facing the SITE team.

Communication

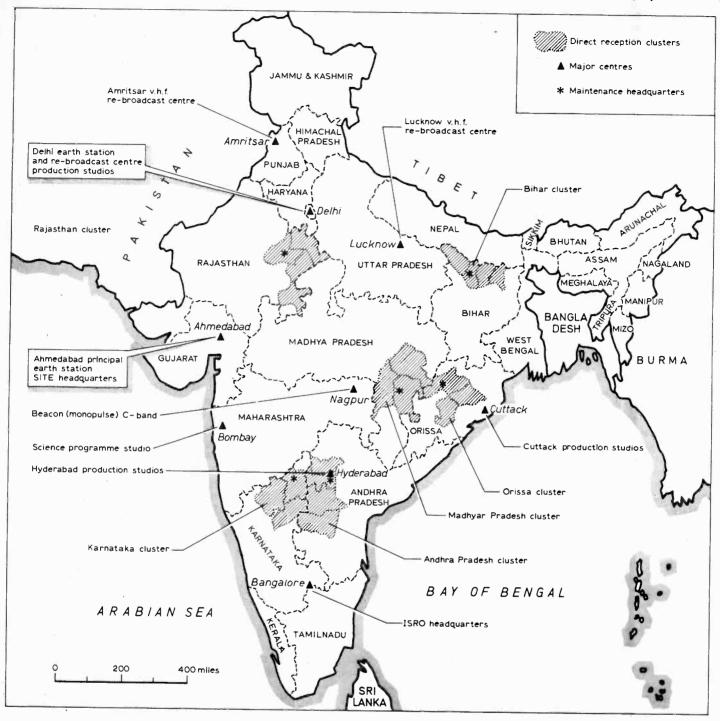
In spite of the overwhelming problems posed by geography and the multiplicity of languages, India has for many years made serious and realistic attempts at mass-communication. The printing process was introduced to India by western missionaries at the time of the Mogul Empire during the 16th century, and India is one of the leading producers of newspapers, journals and technical books. During the last century, at the time of the British Raj, India adopted the movie film as an obvious and essential adjunct to the process of mass communication, especially among the semi-illiterate, and today India leads the world in this field, producing over 500 full-length movies each year. The majority of these use the Hindi language, and they aim to teach by way of a simple "plot" the elements of technology, agriculture and the social and domestic sciences.

Early this century a regular sound radio transmission service was introduced, but this medium did not generate any widespread interest until the 1939-45 war years, when its great potential became apparent. Today there are some 15 million licensed radio

receivers in India (plus perhaps a further 10 million unlicensed sets) but this represents only 20 per cent of the total number of "family units", and whereas 90 per cent of the licensed radio sets are in the cities, 80 per cent of the population live in the villages. During the mid-1950s the government made a serious attempt to generate an interest in radio communication in the villages through a "Radio Rural Forum" scheme. Unfortunately, this has not achieved any real success, partly because radio sets are very rare outside the cities, and since the experience of sound radio is no longer a novelty it often fails to make an impact. The programmes which are planned and presented by All India Radio (AIR), are generally urban-orientated and thus they often have little relevance or interest to village-dwellers. Furthermore, the programme producers themselves have been trained either in the cities or overseas, and they have virtually no concept of the mentality or requirements of the villages. Many observers now feel that the planning of programmes for rural areas should start with the local needs, and that only then will the local centre approach achieve any significant success.

Message

Television, as understood in the UK, could be regarded strictly as a luxury which India cannot afford at present. However, the government considers it essential for their social programme, and after starting an experimental transmission in Delhi in 1954 All India Television (AIT) provides a mono chrome service in seven major cities. At present there are only 350,000 receiving sets in the whole of India, to serve over 600 million people, but the Indian Government is proposing to augment the present transmitters in Delhi, Bombay, Calcutta and Madras with additional transmitting centres in Jaipur, Hyderabad, Raipur and Cuttack by March, 1977, and with further centres at Muzaffarpur, Gulbarga, and Kanpur later that year. The same criticisms could be levelled at the TV programme



Map showing the clusters of villages which received the SITE broadcasts; also the major technical and programme centres.

producers, that they are urban-orientated; but as it is not possible to receive the AIT transmissions outside the cities, this criticism is at present hardly relevant. However, serious problems have arisen when using these same production staff to prepare programmes for SITE, which is specifically directed at the villages.

The SITE project originally stemmed from an agreement between the Indian Government and NASA in 1969 to make available a maximum of four hours per day of the Applications Technology Satellite 6 (ATS-6) which would be positioned over the Indian Ocean from August 1, 1975, until July 31, 1976. It was

decided to utilise this transmission time for

(a) A programme for school children aged from 6 to 11, transmitted from 10 to 10.30 a.m., using a common video channel but with a number of audio channels to cater for different language groups.

(b) A series of evening programmes for adults, covering the broad areas of: technology, largely devoted to agriculture, i.e. pesticides, seeds, fertilisers and new techniques; family planning; health and hygiene; and nutrition.

Each evening the transmission started with the common National Integra-

tion programme from 7 to 7.30 p.m. in the Hindi language, produced in Delhi, and this was followed by three 40-minute local-dialect programmes until close-down at 9.30 p.m.

The children's programmes were not curriculum-orientated; rather, they attempted to provide a broad-based back-up to local teaching effort in: science, including physics, chemistry and elementary technology; social science, including georgraphy, history and traditions; and arts and crafts.

In addition there were a number of specialist seminars conducted "over the air" to help in the training of local teachers. Recently it was reported that

24,000 primary school science teachers had been trained in the content and methodology of the teaching of elementary science by means of a 12-day course organised by the National Council of Educational Research and Training (NCERT). The course used SITE, radio and printed material, and was aimed at helping the science teachers to handle their job more effectively. Ninety-four per cent of the teachers felt that they had learned a lot, and 83 per cent considered television to be the best medium for this type of training.

The SITE satellite was geo-stationary over the Indian Ocean, and beamed at Nagpur. It served six clusters of villages, as shown on the map: Rajasthan, Bihar, Madhya Pradesh, Orissa, Karnataka, and Andhra Pradesh. Each of the states in which these clusters lie has its own language; for example the natives of Andhra Pradesh speak Telegu, while those in Karnataka (formerly Mysore) speak Kannada or one of its many dialects. The village clusters were selected to form three groups with closely-related tongues so that the audio channels of the SITE could be limited to three (plus of course the transmission on all three channels using the national Hindi language).

Reception

The receivers were 23-inch sets developed in India by ECIL at Hyderabad. Attempts to establish a small number of primary receiving stations linked to the villages by microwave links proved difficult due to the mountainous and in many cases forested nature of the terrain. However, direct reception in the villages themselves. using a 13ft diameter chicken-mesh antenna and a front-end converter proved very effective, and in general gave excellent quality of reception. As reported in the July issue of Wireless World, Arthur C. Clarke (of 2001 Space Odyssey fame) obtained excellent reception at his home in Sri Lanka (formerly Ceylon) which is a considerable distance from the beam centre. Unfortunately, only 2,400 receiving sets were available for the project, equally divided among the six clusters, thus limiting still further the number of individuals actually able to participate in the experiment. The receivers were generally set up in a local school, hospital or village centre, and the size of the rooms available, together with the screen size, limited the maximum number of viewers to about 30 at any one time. There was also the prime requirement of a reliable domestic mains electricity supply, which is very difficult to provide continuously in many of the more distant villages, and of course the sets themselves had to be maintained in operation by a few small teams of technicians, who often were not able to repair sets until many weeks after a fault had been reported. In order

to alleviate the problem of an uncertain electricity supply, NASA sent to India last May two solar cell arrays, each capable of supplying 260 watt-hours per day under Indian sunlight conditions and hence capable of running two of the SITE receivers.

The preparation of suitable programmes has been a great learning experience for the production, scriptwriting and camera staff. In many cases, the research personnel allocated to the SITE project had no experience of camera techniques, and have had to learn as they go. The cameras do not function above 110°F, the temperature obtaining in much of Southern India for the greater part of the year, and at one of the three major production centres (Hyderabad, Cuttack and Delhi) there were only two cameras available for the SITE project.

Audience reaction

The reactions of the villages presented with the SITE programmes have been varied. It has of course to be appreciated that many of the rural population have never seen a picture before, let alone a moving one with sound as well, and for these the experience has been traumatic. In the evening programmes for adults, it was found that straight talks and interveiws did not hold the rural population. What they preferred were features and documentaries, especially those produced "on location". The majority of villagers work in the fields from 5 a.m. to 7 p.m., and they were not interested in serious instructional agricultural items at the end of a hard day's toil; what they liked best was pure unadulterated entertainment. They generally went to bed around 8 p.m. and since in the north the winter nights are cold, the incentive offered by television had to be extremely strong. In general they were willing to watch the National Integration programme in Hindi from 7 to 7.30 p.m. but on several occasions observers found the entire audience sound asleep in front of the receiver during the local dialect programmes from 7.30 to 9.30 p.m. It was also found that villagers had as many evening commitments as their urban cousins, and were certainly not in a position to sacrifice seven evenings a week to SITE. For this reason, it is now felt that programmes on alternate nights are likely to get a better attendance. In many villages the receiver was installed in a small room which became hot and stuffy during the crowded evening viewing period. Consequently. the women often refused to come, and unfortunately much of the information directed at the women had little impact.

The problem occasionally arose (as already mentioned) that some of the urban-orientated programmes did not hold the interest of a rural audience, to whom the concept of stainless steel utensils and pressure cookers for example was quite alien. The opposite

situation also applied: a control group of city children watching in an auditorium in Bangalore lost all interest in a programme on snakes, and some of them even went out to play. This was probably because the programme was rural-orientated, and the urban children had no liking for it.

Nevertheless, the SITE project already has a number of "success stories" to its credit. For example, in Bijapur, a far-flung district of Karnataka, the SITE programmes have helped the villagers to adopt more advanced techniques in agriculture and even prompted the women folk to go to the nearby town to buy vegetables. On the other hand, the villagers of Hirekasbi, although keen to improve their lot with advanced techniques conveyed to them via television, have found themselves unable to adopt better sanitary conditions, use better seeds or eat more nutritious food because of their lack of money.


Some success

In conclusion, the SITE hardware can be regarded as a qualified success. The programming on the other hand seems to indicate a lack of sufficiently detailed planning, in terms of the budget, available trained manpower, and time, to exploit the full capability of the medium. There has to be a clear understanding not only of the instructional objectives of SITE, but of how to make best use of the social scientists researchers and communication working on the-project. However, the organising team have been pleased to see clear signs of success in many areas. They accept that one year is clearly far too short a period for the development and optimisation of the major exercise presented by SITE, not only for the researchers and programme producers but also for the village audiences, and the Indian Government has recently announced that six terrestrial transmitters will be set up for television transmission to SITE areas after the withdrawal of the NASA satellite. These transmitters will cover about 40 per cent of SITE villages — about 1,000 out of the 2.400 covered by the SITE project. This will enable the programme techniques and timings to be perfected, and hence give a greater chance of success for the experiment. Thus it appears that the valuable work started last year will be able to continue in the future, to the growing benefit of a great nation working successfully to bring to all of her people the human dignity and freedom from poverty, hunger and disease which is surely their birthright.


The author wishes to acknowledge the assistance in the preparation of this article readily given by the Indian engineers, scientists and sociologists concerned with the SITE project. However, responsibility for opinions expressed must rest firmly with the author.

Audio 76, Harrogate

Traditionally the audio show at Harrogate has been the event at which manufacturers introduce their new products to the UK. This year is no exception, and on this page are listed the trade names that will be represented. Audio 76 will be at the Hotels Majestic and Cairn, Harrogate, Yorkshire, September 2-5. It opens at 11 a.m. each day. Trade visitors only on 2nd and 3rd till 6 p.m. Public and trade on 3rd, from 6 to 9 p.m.; on 4th till 9 p.m.; and on 5th till 7 p.m.



The capability of playing CD-4 records is claimed for this Shure M24H four-channel cartridge. The stylus tip is hyperbolic and the low stylus mass of 0.39mg enables the tracking force to be as little as 1 to 1.5g.





Stepped mounting of drive units in this Leak 3080, largest of the new 3000 range, is to provide time-delay compensation, which is said to provide an improved stereo image and a greater impression of depth in a single speaker.

Accuphase Acoustic Research

ADC

Aiwa

AKG Acoustics

Alba Alpha

> Altec Lansing Armstrong

Arnold Electronics

Atron

Audiomaster Audio Packs **Audio Reflex** Audio Technica

Autocar Accessories

BASF

Beyer Dynamic

BIC Bose

BSR McDonald

BWG

Castle Acoustics Celestion Collaro Condor Connoisseur

Curb

DRX

Doram Electronics Direct (Design) Disc O Vac

DSC (Consumer Products)

Dual **Empire** Falcon / Badger A. C. Farnell Farnell KF

Federation of British Audio

Ferrograph Fisher

Fons International

Fuji Garrard Goldring Harman Kardon Howland-West Infinity Isophon Janorhurst Ltd Jecklin Float

JVC **KEF** Keesonic KLH Koss

Lecson Systems

Leak Lentek Loewe Opta

Lowther Onlife Developments

3M United Kingdom

Marantz Maxell Metrosound Micro Acoustics Mordaunt-Short

Nakamichi

National Panasonic

NFΔI Ortofon Peerless Pickering Pioneer Poly Planer **Pyral Magnetics**

Quad

Record Housing Richard Allan Ross Electronics Ross Unison

C. Rogers (Trade name to be announced)

Jim Rogers Rotel Sansui Sanvo Scan Dyna Sennheiser Shure Sony Stanton

Stax Strathearn Audio Studiocraft J. E. Suaden Superex Tandberg Tannoy TDK Teac **Technics**

Tenorel Thorens Toshiba Trio Uher Vac O Rec. Wharfedale Yamaha Zerostat

Self-setting time code clock

2 — Construction

by N. C. Helsby, M.A., University of Essex

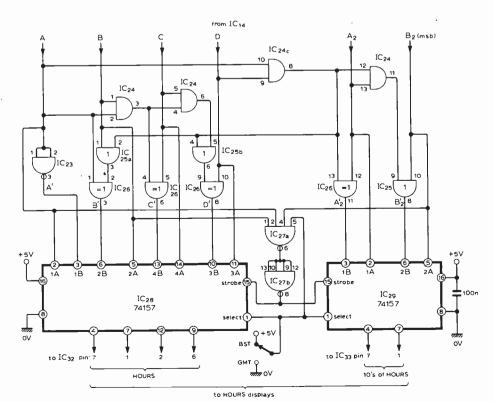
The time code arrives in serial form which facilitates the process of parity checking. The first shift register output QA in Fig. 4 represents the signal as received by the decoder whilst the 555 timer is running. This clock signal is taken to the input of IC_{17b} in Fig. 6. The clock itself is delayed a few micro-seconds by R₁₅, C₇ and Tr₉. The delayed clock is taken to the other input of IC_{17b}. Therefore, if OA is high the delayed clock pulse causes IC17b output to go low and clock IC_{22b} via the inverter. If, however, QA is low no clock pulse is received by IC_{22b} and the \overline{Q} output is returned to the D input so that IC22b changes state for every positive clock edge received. The flip-flop is cleared just before the first negative-going edge (waveform E, Fig. 5) when IC_{8a} \overline{Q} is low. Therefore, IC_{22b} commences with its \overline{Q} output high and changes state for every high present in the received signal including the marker and parity bit. Because the marker bit is included in This second article describes the remaining circuitry and details the construction and alignment procedure using the specified printed circuit boards.

the parity check on reception, IC_{22b} should always receive an even number of clock pulses which leave it with its \overline{Q} output low if parity is achieved. If one of the transmitted bits is incorrectly received the Q output ends high causing an l.e.d. to turn on. Alternatively, incorrect parity could be arranged to blank the display. The output of the flip-flop has been buffered by a spare NAND gate to reduce the effects of wiring to the front panel. This indicator compliments the out-of-lock indicator also on the front panel.

GMT to BST converter

Because the transmitted time code corresponds to GMT, one hour must be

added when British summer time is in force. A static code converter (requires no clock pulses) which can be switched in or out is shown in Fig. 9. The six input lines of the hours and tens-of-hours display decoders are fed, without the converter, from the shift register outputs. These outputs have been lettered A, B, C, D, A2, B2 and connect to the converter circuitry which is made up of IC_{23} , IC_{24} , $I\tilde{C}_{25}$, IC_{26} and $I\tilde{C}_{27}$. They also connect to the data selectors IC28 and IC29. When the switch is in the GMT position the data selectors route the shift register outputs to the display decoders as before. In the BST position the outputs of the converter circuitry, lettered A', B' . . . are selected and fed to the display decoders. The data selectors function as a six pole two wayswitch and provide an additional facility. The circuitry for addition of 1 to the hours uses the standard half-adder configuration as shown in Fig. 10. This works for the four bits A, B, C and D comprising the hours up to 9 (1001). At this point the output code becomes 10 in binary (1010) but is required to be 0 (0000) for b.c.d. with a 1 carried to the tens of hours. Thus B' and D' are both high when lows are required. With IC_{24c} added the output goes high when the input code is 9 and provides a carry for the tens of hours. It is also fed to IC25a and b which cause lows on B' and D' respectively. The same circuitry is effective at 19 and the only remaining difficulty is 23 hours GMT which is required to be 00 BST. This is achieved



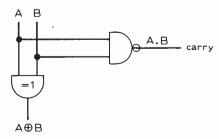


Fig. 10. Conventional half-adder configuration.

Fig. 9. GMT to BST converter.

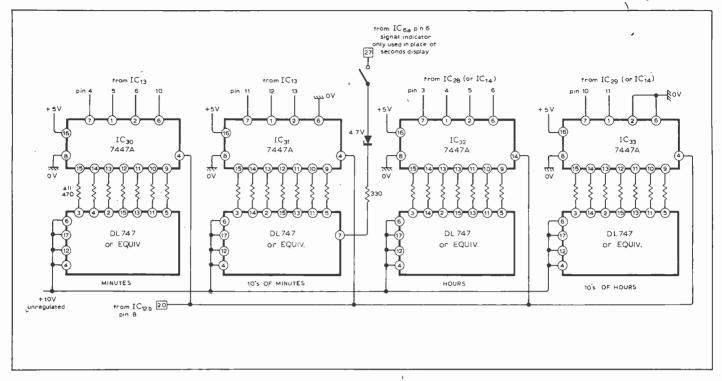
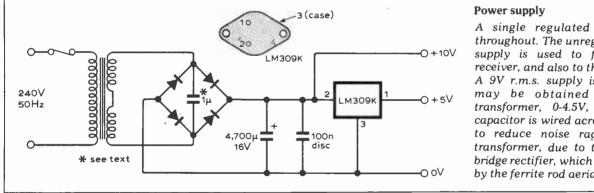



Fig. 11. Hours and minute display. If a seconds display is not used the pulses can drive a decimal point as shown. The 4.7V zener blocks 5V which is always present because the displays are powered from 10V.



A single regulated supply is used throughout. The unregulated side of the supply is used to feed 10V to the receiver, and also to the display anodes. A 9V r.m.s. supply is required which may be obtained from a 20VA transformer, 0-4.5V, 0.-4.5V, A $1\mu F$ capacitor is wired across the secondary to reduce noise radiated from the transformer, due to the action of the bridge rectifier, which may be picked up by the ferrite rod aerial.

Fig. 13. Side view of board assembly. An aluminium screen separates the receiver and seconds counter. The last mentioned and the remaining three boards are all connected via links along edges of the boards. These form hinges so the assembly can be opened out for access.



by detecting 23 when BST is selected by means of IC27a which, via IC27b operates the strobe lines of IC28 and IC29. This causes the selector outputs to go low irrespective of their other input states.

The GMT/BST circuitry is applicable to conventional digital clocks in which the time is available in b.c.d. form.

Construction

Five printed circuit board assemblies plus a simple power supply make up the complete design. Connections between these boards are by links which simplify the wiring and assembly, but still allow access to the components by forming hinges along the edges of the boards. The bottom board is the GMT to BST converter onto which is mounted the display board by a row of 26 links as shown in Fig. 13. The decoder board is connected to the converter via 25 links along its front edge. Access to the decoder pre-set controls is through four holes in the converter board. Above the decoder is the seconds' counter board which is connected to the decoder with 17 links along the right hand edge. The seconds' counter board is mounted component-side down, and opens out with the component side uppermost when access is required. Pre-set controls on this board are mounted vertically along its rear edge. The receiver board mounts on top of the seconds' counter, with a metal screen between the two, and its output is connected to the decoder by conventional wiring. The complete assembly of five boards can be mounted in a simple metal case with a power supply and external ferrite rod aerial as shown in Fig. 14. The seconds counter and the GMT to BST converter boards may initially be omitted and added as required; in this case the display board must be wired to the outputs on the decoder.

The receiver uses a single-sided board and wiring is provided to allow singlesupply operation. If this is not required the zener diode and R₁₇ are omitted and the existing five-volt logic supply is μ sed instead. Resistors R_{19} and R_{20} must have low or well-matched temperature coefficients. Metal film types with coefficients of 50 p.p.m./deg C or better are preferred. Metal oxide types are not suitable unless they have matched temperature coefficients. Two alternative cores are suggested for T₁. The 10mm core is smaller but more difficult to wind and gives a lower unloaded Q Thus, the RM6 core is recommended and winding details are given using this type. The turns ratio has been adjusted to give the same loaded Q value as the 10mm core. The ferrite rod is a 7.5in by %in diameter Neosid F14 type. A former of thin card is made and scramble wound with 380 turns, over 2in length, to form the primary. Over the top of this is wound 16 turns for the secondary. The ends of the primary are connected to the trimmer capacitor which is mounted on one of the aerial support

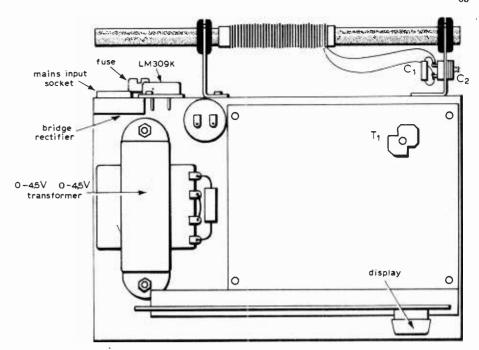


Fig. 14. Recommended layout for clock and power supply.

brackets. Across this trimmer is connected the main tuning capacitor. The ends of the secondary winding are twisted together and taken to the receiver input. Because of the difficulty in obtaining special types of wire the possibility of using a ferrite rod complete with a long wave coil was investigated. A drawback of this scheme is that the inductance of the coil is lower so a higher value of tuning capacitor is required, which means that a suitable trimmer capacitor cannot be obtained. It was found however, that by sliding the coil along the rod, satisfactory tuning could be accomplished. Fig. 15 shows the resonant frequency of the

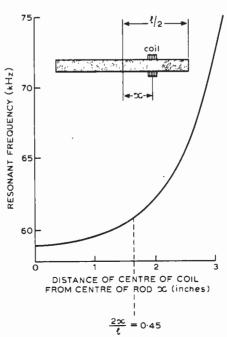


Fig. 15. Tuning aerial by sliding the coil along the ferrite rod.

aerial plotted against coil position. The design position for the coil is 1.7in from the centre of the rod, corresponding 2X/l = 0.45 which allows about ±12% adjustment of resonant frequency to cater for variations in permeability. The above measurements were made on the Denco FRAI aerial which has a 1/2 in-wide coil of 180 turns fitted on a 5/16in diameter by 7%in long F14-grade ferrite rod, shortened to 71/2 in. A tuning capacitance of 2,500pF is required which gives an unloaded Q of 140 at 60kHz. The wire from the discarded medium-wave coil was used to wind the secondary. Optimum matching into a lkΩ requires a 12-turn secondary but higher signal levels at both low and high receiver gains were measured with 16 turns. Small polystyrene tuning capacitors are most suitable as they may be fixed to the coil itself leaving only the secondary winding to be connected to the receiver as a twisted pair.

The decoder board is double-sided and wire links must be soldered in position to make connection between tracks on the top and bottom of the board. Note that no links are made via the legs of integrated circuits. Before fitting the four skeleton pre-set poteniometers, holes should be drilled in the board so that these controls may be adjusted

from the underside.

To reduce the number of interconnections the display board incorporates the b.c.d. to seven-segment decoders and segment drive resistors, the last mentioned being mounted vertically. The 0.6in displays should be mounted in sockets which can'be constructed from 14 pin d.i.l. sockets cut in half. Current for the display comes from the unregulated side of the power supply. This transfers power dissipation to the segment drive resistors. The display board also carries two l.e.ds which give indication of a parity error and loss of lock in the seconds' counter.

The seconds counting board is double-sided and links are made between top and bottom tracks as for the decoder board. The pre-set controls are mounted vertically along the rear edge and may be adjusted from the back of the completed clock. This board links directly to the decoder board by vertical wire links along one edge. The board is first mounted in position, component side down, on four pillars attached to the decoder board. The links are then made and soldered in position. If subsequent access is required the board may be hinged on the links.

Construction of the double-sided GMT to BST converter board is straightforward. Before commencing construction, holes for access to the pre-set potentiometers on the decoder board should be drilled.

Don't forget . . .

- On the p.c.bs several links through the boards have to be soldered both sides.
- Plastics supporting pillars should be used between boards rather than metal types which may cause shorts.
- In Fig. 6 the $47\mu F$ tantalum capacitor should be a 10% type. If R_{18} cannot be adjusted satisfactorily the $18k\Omega$ resistor in series can be altered to suit the capacitor.
- Limitation in clock sensitivity is due to the pick up of self-generated interference. For operation in difficult areas screening, or better still a remote aerial, will improve sensitivity.

(To be continued)

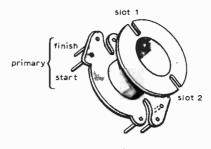
Printed circuit boards

Wireless World has arranged a supply of glass fibre boards for the time code clock. The p.c.bs are available as a set which comprises three double-sided and two single-sided boards for the receiver. GMT/BST converter, decoder, seconds counter, and display. The boards mount on top of each other (see photo) to form a compact module which can be housed in a case approximately $8\times5\times3$ in. The set of boards is priced at £13.50 inclusive or £11.00 undrilled.

A set of special components is also available which comprises an aerial assembly, receiver coil assembly (LA4145), N5596K multiplier, MPS H05 transistor, two 1.5k Ω metal-film resistors, and the NE567 tone decoder. This set is priced at £7.50 inclusive.

'Available from M. R. Sagin at 11 Villiers Road, London NW2.

Winding details for T_1



Strip enamel insulation from the wire end and carefully solder to the pin marked start primary. Wind 59 turns clockwise (with pins pointing away) and attach to the finish primary pin. Cover winding with 1/4 in wide tape. Starting with wire in slot I leave about 11/2 in of flying lead, identified as start and wind on 7 turns also clockwise. Form a loop about 1½in. long, twist the loop together and leave this as a flying lead (centre tap) also in slot 1. Continue to wind a further 7 turns exactly, and take the remaining end across to slot 1. Wind a turn of 4in tape. Repeat the procedure as shown using slot 2. The bobbin now has six flying leads which are in two groups of three. each of which has a start, centre tape and finish. Wire these to the printed circuit board as indicated on the circuit.

Component summary

Resistors — all ¼W, 5%	Quantity
22	1
100	1 3 2 1 3
180	2
270	1
330	3
470	43
1 k	10
1.5k	1
1.5k 2%, matched	
temp coeff	2 3
1.8k .	3
2.2k	1 1 1 3
2.7k	1
4.7k	1
5.6k	
6.8k	· 1
8 2k	1
10k	· 1 1 1 1 2
12k	1
15k	2
18k	1
22k	1
27k	2
33k	3
39k	2
47k	1
100k	2
180k 1 M	1 1 2 3 2 1 2 1 3

Preset potentiometers		
500Ω 10-turn cermet	1	
2 5k	1	
5k	2	
20k	3	
50k	1	

Capacitors				
Types E are electrolytic, T tantalum and P				
polystyren				
56pf	P63V	±10%	1	
560pf	P63V	± 21/2%	1	
680pf	P63V	± 10%	1	
1000pf	P63V	± 10%	1	
4700pf	P63V	± 21/2%	1	
0.1 uf	P100V		10	
1μf	E100V		3	
1 Ouf	T6.3V		1	
22µf	T15V		2	
32or47µf	E10V		4	
47μf	T6V	± 10%	1	
100μf	E10V		1	
220uf	E6V		1	

4700µ1

E16V

Transistors	Quantity
MPSH05 or equivalent BC182 BC212	1 7 2
Integrated circuits	
72741P N5596K (Signetics) NE555V SN7400N	3 1 2 3 1
SN7404N SN7408N SN7413N	1
SN7420N SN7430N SN7432N SN7447AN	2 1 1 6
SN7474N SN7486N SN7490AN SN7492AN	2 1 1
SN7493AN SN7412N SN74157N	1 2 2 2 2
SN74164N NE567V (Signetics) LM309K	2 1 1
Displays	
DL747 or DL741 (Litronix) TIL20	6 2

Miscellaneous

Aerial assembly

(type 207-122)

(type REC41A) Plastic supporting pillars (type 63-1896-H)

Bridge rectifier

Meter (type MR100)

RM6 pot core assembly Transformer 4.5-0.4.5V

grade

Ferrite rod 7½ in × 36 dia. F14

Neosid

Denco

Vero

Mullard

RS Components

Letter from America

There were 650 exhibitors at this year's Consumer Electronics Show which was held as usual in the huge exhibition hall at Chicago's McCormick Place. This was a record number and it was calculated that if a visitor saw every stand and display he would have travelled a distance of 3½ miles! I can well believe it, but another 100 or so exhibitors were dispersed in hotels all over the town — and this proved even more exhausting to the determined dealers who did not want to miss anything.

A good deal of space was given over to Citizens' Band radio, video games and calculators and although most of these products were segregated in the lower hall with digital watches, telephone answering machines and accessories, there was a strong feeling for a separate audio show or combined audio-television affair. The tremendous boom in CB radio has undoubtedly helped the industry even though a high percentage of these products are imported from the Far East. However, this has resulted in a shortage of certain items and a dealer who said "CB? It sounds like a man talking with his mouth full of granola while using an electric razor" could have been a little biased . . . Be that as it may, CB licence applications are pouring in at a rate of 500,000 'a month and industry experts are happily forecasting 15 million sets in operation within a year - and that's a conservative figure. As you might expect, the 27MHz band is rather crowded and the FCC is considering the possibility of granting more channels. This could only be a temporary palliative and an EIA committee has proposed the use of frequencies in the 220-225MHz band. They also recommended that the 900MHz band should not be used, at least at the present time, because equipment would be too expensive and the range limited. At one of the CB seminars, Richard Wiley, the FCC chairman, was asked "why doesn't the government ban housewives and others using the airwaves for idle chit-chat?" He replied that it was not the government's job to censor communications and, for that matter, many TV programmes could be objected to on the grounds of trivial content — which brought forth a cheer.

The average CB mobile transceiver has 23 channels selected by a rotary switch and it would most likely use four crystals in a synthesis circuit. A small meter would read signal strength and double as a modulation indicator, and there would be a switched noise suppressor with possibly a squelch control. The price would be between \$100 and \$150 and for another \$50 it would boast such refinements as a power amplifier switch, better noise reduction and a "delta" tuning control (another name for a fine tuning adjustment) Power output (r.f.) would be four to five watts - the maximum allowed but \$300 would buy a s.s.b. model that could radiate an effective power of over 12 watts. Base stations are usually larger than mobile units and some have digital readouts, speech compressors, s.w.r. meters and power microphones (a microphone combined with a built-in preamplifier). Mobile aerials come in all sizes, quarter-wave, eighth- or sixteenthwave, usually with loading coils. Some are made to clip to the trunk (boot) lid; others use a magnetic attachment and


Citizens' Band base station transceiver made by Royce. The middle meter is for s.w.r.


at least one is electrically operated to disappear into the car entrails. The reason is to disguise the fact that a CB radio is installed because thieves are finding a ready market for these units!

One of the few departures from standard CB design was announced by Tennelec who are about to introduce two models with automatic scanning called "Channelfinder." There are three modes: sample, which stops at each channel for three seconds; clear, when the Channelfinder will seek out a clear channel; and in the third mode the scanner will stop at the first first active channel. Other features include a l.e.d. readout and switchable noise blanker. One model has s.s.b. facilities with l.e.d. indication of the sideband in use.

Although the trend towards elaborate, high power, expensive amplifiers and receivers continues, the "budget" market has not been neglected and almost every manufacturer was showing new "bottom of the line" products. For example, Advent introduced an a.m./f.m. receiver at \$250 - their first entry into this field. Power rating is 15 watts per channel, and similar receivers were announced by Pioneer, Sansui, Sherwood and many others. Yamaha were demonstrating a sophisticated pre-amplifier which uses two f.e.ts in a bootstrap cascode input circuit. Signal/noise ratio is said to be near the theoretical limit and a further refinement is the employment of double ganged level controls, one section being at the input stage. Connected to the B2 power amplifier (which also has a f.e.t. cascode input stage) the noise level was almost inaudible with the controls wide open! Other features of this pre-amplifier - which incidentally is Model C2 is a sub-sonic filter, two independent phono sockets plus another input stage for low-level moving coil pickups. The B2 amplifier uses f.e.ts in the output stage and power output is rated at 100 watts per channel at less than 0.004% distortion.

The new Nakamichi 620 power amplifier has some interesting features too: instead of employing multiple parallel output transistors, this amplifier has a single pair of high power transistors. Because bias diodes are not





used, it is claimed that crossover distortion has been eliminated. Rated power is 100 watts per channel at less than 0.005% distortion over the audio spectrum. Very little feedback is used and the open-loop distortion is only 0.1% or less. Styling is rather unusual as the heat sinks are mounted at the front, and built into the fins are peak power indicating l.e.ds. These can be set to indicate two levels, a red light for 25 watts and a green for 50 watts, for example.

Nakamichi were also demonstrating their suppressor which is a complex device that cancels out some of the distortion due to tape saturation on a cassette recorder. It is not a peak limiter but a dynamic non-linear circuit that is used on playback only and it actually increases the dynamic range. Obviously, it cannot correct gross distortion but it is astonishing what it can do.

The big news in the tape world was the introduction of the "Elcaset" 3%i.p.s. cassette by Sony. Not only is the speed faster but it uses full size quarter-inch tape so the frequency range and signal to noise are considerably better than conventional cassettes.' They are somewhat larger too, being roughly 21/2 times the size. Sony were showing two recorders using Elcasets, Model EL-5 and EL-7; the latter having a d.c. servo motor with two reel motors, logic controls, a Dolby system and provision for FeCr tapes. It is expected that the price will be between \$850 and \$900. The EL-5 has only one motor and it lacks some of the refinements like the built-in 400Hz calibrator, but the price will be \$200 less. Panasonic were showing a prototype model and there were rumours that Akai are working on Elcaset designs, but no details are

Another interesting and even more expensive cassette deck was introduced by Teac. This is the well-named Esoteric 860 which is the first deck to have a built-in DBX noise reduction system. The specifications are most impressive: over 30dB of noise reduction over the audio range, an expanded dynamic range up to 85dB and a gain in headroom of 10dB! There are three motors, including a d.c. servo type, and

Sony type EL-7 stereo cassette deck intended for the new Elcaset 3% i.p.s. cassettes using ¼-inch tape

the wow and flutter is claimed to be less than 0.04% r.m.s. Among the other features are a four-in, two-out mixer, three heads with signal/source monitoring, full logic control, tape inching facility and a variable speed control. And there is a built-in Dolby system too!

As far as, well, ordinary cassette decks are concerned, the trend towards front loading now seems firmly established and there is now a wide choice of models in all price ranges. Many use servo motors and wow and flutter figures are well below 0.1%. Even so the tape transmission depends on the mechanics of the actual cassette — which is not the case (sorry!) with the new Elcaset.

There was a great number of loudspeakers at the Show and space does not permit a description of more than a few. One of the most interesting was the Infinity "Quantum" line source column which stands 66 inches high. The bass speaker is a 12-inch model and it uses a Watkins twin speech coil (see W.W. April 1975, p.182) crossing over to a four-inch cone unit at 200Hz. Mid-range frequencies are handled by a vertical array of six 11/2-inch domes, and eight planar units take over the high frequencies. ESS released three new models using the Heil "air motion transformer" and Dr Heil told me that he has developed more efficient units using different magnet materials. It would seem that matching these to dynamic bass speakers could cause problems: meanwhile Dr Heil is still experimenting with a full range model employing the air transformer principle. Both Dayton-Wright and Accustat were demonstrating full-range electrostatic loudspeakers; the last-mentioned incorporates quarter- and eighth-wave equalisers to compensate for wall reflections (it is, of course, a dipole). The phase distortion syndrome seems to have crossed the Atlantic (although I am not certain where it originated). A company called Sonic Energy were

demonstrating a three-speaker system with the mid and high frequency units set back from the bass speaker: unlike the B & W system, these two are in the same plane. Overall sound was well balanced and clean. Another system with low colouration was the Dahlquist, which is a dipole radiator styled like the Quad. B & W's John Bowers was demonstrating the DM6 monitor, which sounded most impressive. I missed the KEF demonstration but I was told that Raymond Cooke and his colleagues put on a good show.

There was not a great number of television set manufacturers at the Show although several took space at nearby hotels. GE receivers, or some of them, will soon be using a system of automatic colour control called VIR, which stands for Vertical Interval Reference, and the circuit uses a coded reference signal transmitted on a vertical blanking interval line to control colour intensity and tint. Zenith have a number of new 23-inch models with full remote control and the close up "zoom" feature introduced last year. All the new models use a picture control that adjusts contrast, brightness and colour level all at the same time.

Admiral introduced an optional remote control that can be installed by the user "in a matter of seconds". It consists of a hand held transmitter which duplicates the electronic tuning panel on the set. All the owner has to do is to remove a small cover plate on the front of the set, insert a plug-in amplifier unit and he can go back to his easy chair! Many of the new models from Motorola, Panasonic, JVC, RCA and Zenith use photo-cell circuits to adjust the brightness to suit the ambient light. Magnavox are using time and channel digital displays on many of the newer models which also feature electronic tuning. All in all the TV set market looks very healthy and sales forecasts indicate more than 7 million receivers this year.

But the surprising thing is not the increased sales of TV but the sudden boom in video games. Some of these are complete, others are designed to be attached to the set, usually via the aerial terminals. Some models like the "Pong" feature digital scoring and most offer a variety of games complete with sound effects. For example, the Unisonic 200 gives a choice of table tennis, hockey, squash, skeet shooting, and pop-up target shooting. A similar model without some of the refinements is offered by Federal at a retail price of under \$80.

Digital watches were well in evidence but manufacturers (already disturbed by \$6.95 calculators) were further shaken by the release of two models supposed to sell for \$19.95. As for me, I was saddened by the introduction of a digital grandfather clock: I did not investigate too closely but I would not be surprised if the chimes were generated by an i.c. with an amplifier!

G. W. Tillett

Suddenly, other 2-head cassette decks look like toys.



Takea look at the new Nakamichi DT60) above.

Such an astonishing cassette recorder, that it makes the competition look like no competition at all.

For a start, compare its demandic range.

With the 600, you can recard up to +7JB without distortion. This is unprecedented by any offer cassette deck, because no other model has the Intermodulation Distortion Suppressor that makes it possible.

Secondly, take the frequency response

Other cassette deck makers may be proud of reaching 15,000Hz. Guaranteed minimum specification of the 600 is 40-18,000HZ ± 3dB. As for wow-and-flutter, at 0.08%, you can virtually forget it.

It doesn't stop there. Here is a combination of other features you won't find on any other 2-head deck.

Nakamichi's exclusive focused-gap crystal permalloy head.

Built-in test tone and record level calibration controls.

User adjustable bias.

Peak reading meters from -40 to +7 dB.

& memory tape counter.

Master recording level control.

Even a system for unattended recording or playback. We could go on.

Only Nakamichi coule have made the DT600.

For the first time 3-head performance in a 2-head

mach ne.



Does your present radio test equipment measure up to this?


The Solartron Schlumberger 4010A/4011

Time was when radio testing meant a clutter of space-consuming instruments, complex inter-connections, and out-of-phase calibrations.

We've changed all that. We've built a complete range of radio test equipment into a single compact unit – the Solartron/Schlumberger Manual Radio Test Set. It comes in two models: 4010A and 4011.

Features include a synthesizer covering the range 0.01 to 480MHz, depending on model, with decade manual and remote control facilities; FM, ФM, and AM modulation; frequency counter; RF power meter; AF millivoltmeter; AF generator; and a distortion meter and filter for noise weighting

The Solartron/Schlumberger 4010A/4011. The compact unit that measures everything in manual radio testing. Simply. Reliably. Quickly.




SOLARTRON

Schlumberger

The Solartron Electronic Group Ltd., Farnborough, Hants. England.

Telephone: (0252) 44433, Telex: 858245.



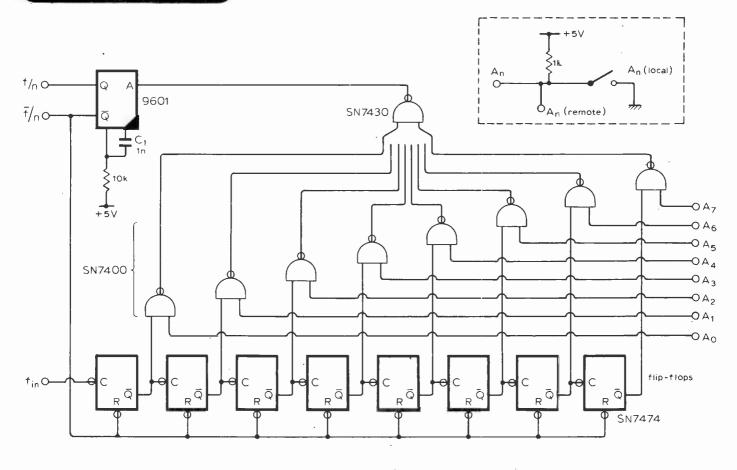
Programmable ratio frequency divider

This programmable frequency divider has the advantage of low cost, simple design and expandability. The circuit is basically an eight-bit ripple counter with a programmable binary 1 detector. Whenever the programmed sequence appears at the counter outputs, it is reset by the monostable multivibrator which prevents latch up by only allowing a short pulse to the reset line. The desired division ratio is addressed to the inputs, A_0 to A_7 , as a binary number.

When all inputs are at 0V there is no output. When all inputs are at 5V the output is 1/255 of the input frequency.

If both remote and local programming is required, the local switches must all be set to 5V when remote is in use. Inputs and outputs should be buffered with inverters. The counter was tested from 10Hz to 100kHz and the limiting factor appeared to be the value of C_1 . With 1nF the counter should divide accurately up to about 200kHz. M. F. Smith,

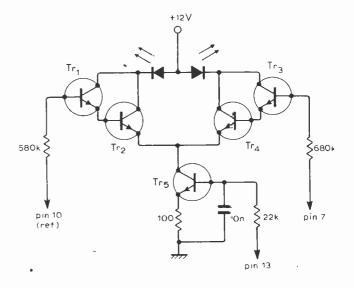
University College Galway, Ireland.



Tuning indicator

This circuit can be used with many quadrature detector systems or ratio detectors, by taking the reference to an appropriate d.c. point. If used with a CA3089E, the meter output can be used to suppress illumination between stations. Non linear l.e.d. characteristics make the brightness vary with signal strength, and a high input impedance causes very little loading on detector systems in current use.

W. Poel, Ambit International, Essex.



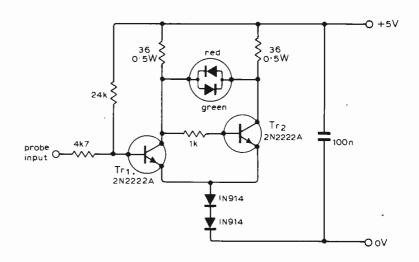
Logic probe

This logic probe will indicate the t.t.l. states high, low, open circuit and pulse train by using the voltage drop of a l.e.d. in a Schmitt trigger circuit. Transistor Tr_1 is saturated by a high, and cuts off Tr_2 which turns on the red l.e.d. in the dual package (Monsanto MV5491). When Tr_1 is cut off by a low, the reverse occurs. Adjustment of the base bias resistor will turn Tr_1 sufficiently on to bring its collector below the l.e.d. forward voltage threshold and extinguish both l.e.ds. Thus, both l.e.ds. will be off for high impedances.

Rectangular waves up to about 1MHz will turn on both l.e.ds and some indication of the mark/space ratio can be seen by the relative brightness of the two light sources. The circuit draws 90mA from a 5V supply.

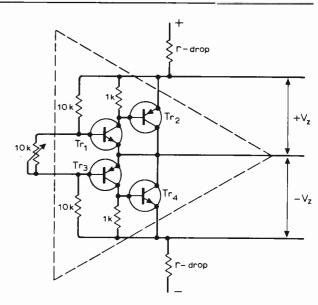
J. C. Flower, Madrid,

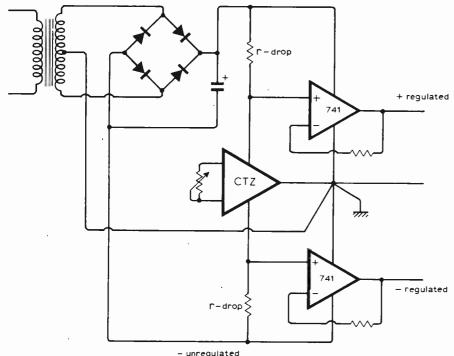
Spain.



Hard action centretapped zener

A conventional zener arrangement is not an ideal voltage regulation element because the voltage across it is dependent on the series resistor and the load. By using a feedback pair (Tr₁ and Tr₂ or Tr₃ and Tr₄) the voltage is self correcting and the action can be defined as hard. The four transistors shown form a centre tapped version which can be used to obtain a dual shunt-regulated supply from a single floating source, or a stable dual reference voltage for a dual series-regulated power supply. Voltage





adjustment is continuously variable by a potentiometer and loading one half of the circuit will not affect the other half.

In the practical circuit shown, the two dropping resistors are equal. Maximum unregulated voltage is 72V, and the 74l's provide short-circuit protection. The transformer secondary need not be centre tapped.

C. R. Cathles, Gt Bookham, Surrey.

Sample and hold

The offset voltage and tracking error in J. Kilvington's clever follow and hold circuit, Wireless World, June 1972, page 275, may be greatly reduced by balancing the currents flowing in the two branches of the compound emitter follower. In the modified circuit shown, the $1k\Omega$ potentiometer reduces offset error for the most important input voltage. This error is now in the order of 0.1% for a 10V input swing. The 120Ω resistor has been added to ensure that the BC184 is cut off in the hold state. All diodes should be silicon types.

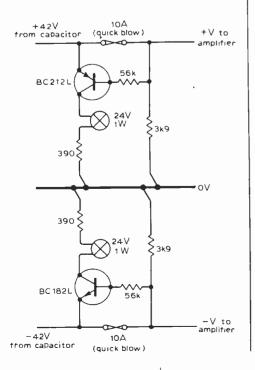
J. H. J. Dawson, Amsterdam, Holland.

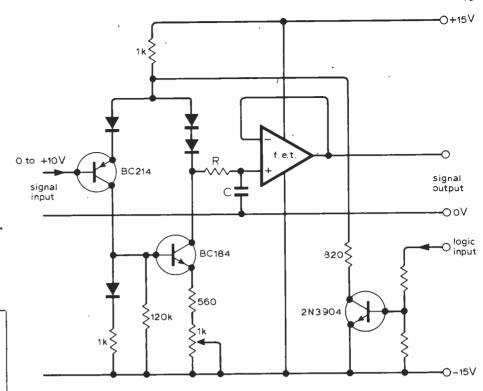
Amplifier blown-fuse indicator

This circuit was designed for use in a high power audio amplifier using a split power supply. It was decided to provide overload and short-circuit protection by using quick-blow fuses in the h.t. rails instead of the more usual current limiting networks. While the fuses are intact the transistors are biased off. However, if a fuse blows the transistor is turned on and supplies current to the indicator lamp.

The circuit is independent of amplifier load impedance and the maximum current it can pass in the fuse-blown condition is limited by the transistor base resistors, in this case less than one milliamp. Component values are not critical but the h.t. leads should not be diverted from their most direct route.

I. Flindell, Northfleet, Kent.



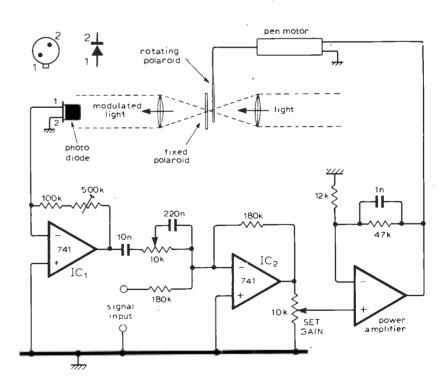


Constant amplitude light modulator

A pen motor carrying a Polaroid vane is a device used to modulate the intensity of a light beam. Unfortunately, the amplitude is not constant with change in frequency so the amplitude has to be adjusted for changes between 10Hz and 100Hz. The beam of light is sampled by a

silicon photodiode which is linearized by IC_1 . The input signal and feedback signal are mixed in the summing amplifier IC_2 which drives a non inverting power amplifier. The last mentioned consists of a 741 op-amp driving two OC28 power transistors in a closed feedback loop with a gain of five. R. F. Cartwright,

Telford, Shropshire.



Characteristics and load lines

2—Non-linear characteristics

by S. W. Amos, B.Sc., M.I.E.E.

Part 1 (concluded in this issue) was devoted to applications of linear characteristics and to methods of effectively linearising non-linear characteristics. However, input-output characteristics are not always required to be linear: there are circuits which require non-linearity for their action and where performance is improved by increasing the degree of non-linearity of the input-output curve. Such circuits are described in this article.

A.m. detectors

We saw in Part 1 that one of the properties of a device with a non-linear input-output characteristic is that it generates new signals with frequencies equal to the sum and difference of those of the input signals. One circuit application where the difference-frequency component is required is in an a.m. detector. An r.f. carrier of frequency f_1 amplitude modulated by an audio tone of frequency f_2 gives rise to two sidebands, an upper one of frequency (f_1+f_2) and a lower sideband of frequency (f_1-f_2) : these sidebands, together with the carrier frequency f_1 , constitute three components which are presented to the input of an a.m. detector for each audio-frequency tone in the modulating signal. As a result of non-linearity of the detector characteristic, the output contains signals with a frequency equal to the difference between the upper-sideband and carrier frequencies and to the difference between the carrier and lower-sideband frequencies. Both these difference-frequency components are at the wanted frequency f_2 . audio Another difference-frequency component produced is due to inter-action between the upper and lower sidebands and is at $2f_2$. This is the second harmonic of the wanted audio signal and represents distortion.

This sideband approach to the process of a.m. detection is useful because it shows that both sidebands are not strictly necessary: either one, with the carrier, enables the required a.f. signal to be obtained.

Fig. 1 shows how detection occurs.

Because of the curvature of the characteristic the current swings due to positive half cycles of r.f. input are larger than those due to negative half-cycles. If the r.f. component is removed from the output current what is left is the a.f. waveform shown in dashed lines in Fig. 1. Any characteristic which is not linear will detect a.m.

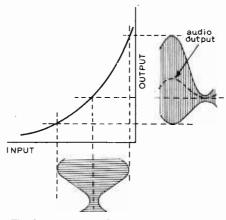


Fig. 1. Detection of a.m. signals by a non-linear input-output characteristic.

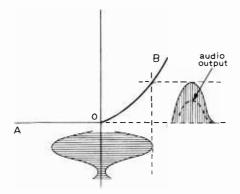
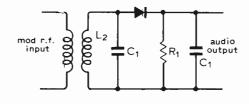


Fig. 2. Suppression of negative r.f. peaks by biasing to cut-off point O.

Fig. 3. Basic diode detector circuit.



signals in this way. This is the reason why some a.f. amplifiers operating near high-power a.m. transmitters reproduce the radiated programmé even though there is no tuning or detector stage. The non-linearity of the early stages, though slight, is sufficient in the high field strength area of the transmitter to provide the later stages with an adequate audio signal.

To give a good a.f. output from the detector the non-linearity of the characteristic should be more pronounced than that shown in Fig. 1. In fact the ideal characteristic is one which does not respond to negative half-cycles at all. This can be achieved by biasing the detecting device so that it is cut off by negative half-cycles as illustrated in Fig. 2. The effective characteristic is now AOB. The horizontal section AO represents inputs for which the device is cut off and OB represents inputs for which the device conducts. OB could be straight, in which case the overall characteristic would consist of two linear sections intersecting at O. O, the point of discontinuity, is important in detection because it represents the voltage at which the device should be biased for most efficient detection. If a detector were made to operate on this principle it would give considerable distortion because OB, which should ideally be straight to give a faithful rendering of the a.f. envelope, is in practical devices far from linear.

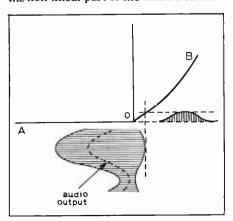
In practical detector circuits this distortion is avoided by including an RC circuit which fundamentally changes the mode of operation of the detector. Such a network is R₁C₁ in the diode detector circuit of Fig. 3. Positive half-cycles of r.f. from L₁C₂ drive the diode into conduction and the resulting current charges C₁ to the peak value of the r.f. signal. Negative half-cycles of r.f. input cut the diode off and C1 loses very little of its charge during negative half-cycles - only sufficient, in fact, to enable the voltage across C₁ to follow the most rapid falls in the a.f. modulation envelope. The small loss in voltage across C₁ during negative half-cycles is made up when the diode is driven into

conduction by the succeeding positive half-cycle. This period of conduction is brief - less than 180° - because with good design only a small amount of energy is needed to restore the voltage across C1 to the peak value of the r.f. input to the diode. Thus the voltage generated across C_1 is at all times slightly less than the peak r.f. input to the diode and so follows the a.f. modulation envelope. This voltage is the output of the detector. Superimposed on this a.f. waveform is a carrier-frequency ripple caused by the succession of partial discharges of C₁ and the subsequent recharges but this can easily be removed by a simple RC filter.

The fact that the voltage across C₁ never reverses in polarity shows that there is also a d.c. component in the detector output: this is commonly used for a.g.c. The polarity of the voltage across C, is such as to reverse-bias the diode and the input to the diode consists of this voltage together with the r.f. voltage from L₁C₂. Because the voltage across C1 is slightly less than the peak voltage from L1C2 there is only small net positive voltage to drive the diode into conduction. Consequently only a small length of the characteristic OB is used in the detection process and, as mentioned in Part 1, this means that distortion is small despite the non-linearity of the characteristic. This is illustrated in Fig. 4 and comparison of this with Fig. 2 shows how little of the characteristic is used when R₁C₁ are present. The effect of R₁C₁ in providing bias for the diode is similar to that of the biasing circuit used in the Hartley oscillator circuit of Fig. 13 in Part 1.

Mixers

There is another circuit familiar in electronics where the difference-frequency component is wanted: this is in the mixer stage of superhet receivers where the intermediate-frequency output is at the difference of the signal-frequency and oscillator inputs. Here again non-linearity in the input-output characteristic is essential and operation of the mixing device is arranged to achieve this. The usual technique is to choose the bias and oscillator amplitude so that the operating point sweeps over the non-linear part of the characteristic.



The signal-frequency input is very small (when weak signals are being received) and movement of the operating point by this input is too restricted to achieve any significant difference-frequency output. The useful part of a mixer characteristic is the non-linear section and one device which can be used as a mixer is a diode.

A good example of a diode so used is in the inter-carrier method of sound detection used in television receivers. The input to the vision detector consists of an a.m. vision signal at an i.f. (carrier frequency) of 39.5MHz and an f.m. sound signal at an i.f. of 33.5MHz. As a result of the non-linearity of the diode characteristic the sound signal emerges as an f.m. signal at a difference frequency of 6MHz.

An a.m. detector and a mixer are both required to produce an output at the difference of the two input frequencies and it is not surprising therefore that the mixer stage in early superhet receivers was known as a "first detector," the "second detector" being at the end of the i.f. amplifier.

It should not be assumed that non-linearity is an essential feature of a mixer. This is quite untrue. Mixers can operate on two quite different processes. The first type is that just described and for which non-linearity is necessary: this is the additive type of mixer and one of its properties is that the two signals to be mixed are applied to a single input terminal. Thus a diode can be used as an additive mixer.

The second type of mixer has two input terminals and an essential property of them is that either can be used to reduce the output current to zero. The two inputs to be mixed are connected to the two inputs and in effect are multiplied together in the device, the output current therefore containing multiplication products. These products include outputs at the sum and difference of the two input frequencies as shown by the trigonometrical identity

$$2 \sin \omega_1 t \sin \omega_2 t$$

= \sin (\omega_1 + \omega_2)t + \sin (\omega_1 - \omega_2)t

The significant feature of this process is that the sum and difference components are produced entirely without non-linearity: the input-output characteristic for either input can be accura-

Fig. 4. Operation of diode detector.

Fig. 5. Waveform of sound waves for acoustic beats.

tely linear. Mixers operating on this principle are termed *multiplicative* and examples are pentodes (using control grid and suppressor grid), hexodes, heptodes, octodes and dual-gate mosfets.

The process of applying two signals to an electronic device to obtain an output at the difference frequency, which we have called mixing, is sometimes termed beating. For example the oscillator used in a communications receiver for reception of c.w. signals is known as a beat frequency oscillator. The term beat is also used to describe the effect heard when two sound waves of nearly equal frequency are heard simultaneously. It is unfortunate that the same term should be used for both processes because the mechanism of acoustic beat production is quite different from that of an electronic mixer. This is shown in the following account of the production of acoustic beats.

Acoustic beats

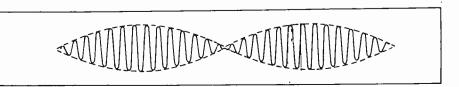
Suppose two sinusoidal sound waves of nearly-equal amplitude and nearlyequal frequency are generated. The ear responds to the sum of the two signals and this has the form shown in Fig. 5. The combined wave has a large amplitude where the original waves are in phase and a low amplitude where they are in phase opposition. It is the rhythmic rise and fall in amplitude of the combined wave which gives rise to the changes in volume which we describe as beats. Mathematically the waveform of the combined signal can be obtained from the trigonometrical identity

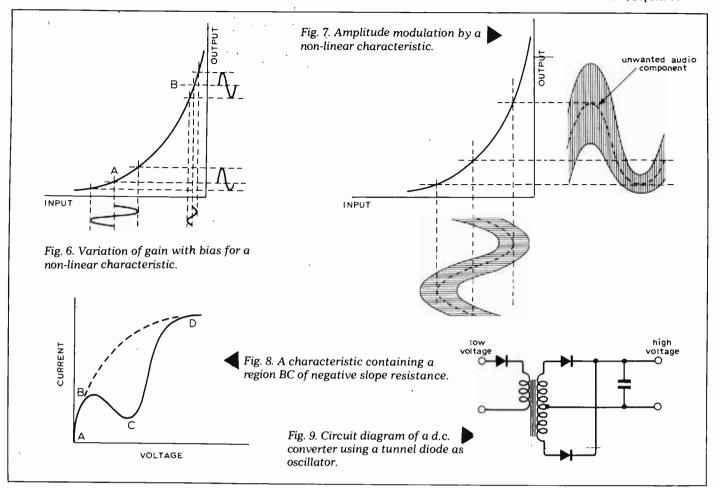
$$\sin \omega_1 t + \sin \omega_2 t$$

$$= 2 \sin \frac{\omega_1 - \omega_2}{2} t \cos \frac{\omega_1 + \omega_2}{2} t$$

in which for simplicity the original waves are both assumed to have an amplitude of unity. This expression shows that the combined wave has a frequency equal to half the sum (i.e. the average) of the two original frequencies and an amplitude equal to half the difference of the original frequencies. Thus the envelope of the combined wave, shown in dashed lines in Fig. 5, is also sinusoidal but, is at half the difference frequency. The ear cannot distinguish positive envelope peaks from negative envelope peaks and thus hears two beats per cycle. The beat frequency is thus equal to the difference of the original frequencies.

This process differs from the generation of sum and difference frequencies in a non-linear device in the following respects:





- (a) non-linearity is not necessary to produce acoustic beats which arise as a result of simple addition of two sine waves;
- (b) the new frequencies which arise in the generation of acoustic beats are equal to half the sum and half the difference of the two input frequencies.

Frequency multipliers

A device with a non-linear characteristic gives an output at multiples of the frequency of an input signal. By placing an LC circuit at the output of the device and by tuning this to one of the harmonic frequencies it is possible to produce a frequency multiplier. Clearly for successful results a large harmonic content is required in the output current and this requires marked non-linearity in the characteristic. The best way of achieving this is to operate the device in class C so that it is cut off for more than half of each cycle of input and the output current flows in the form of pulses at the input frequency. The amplitude of the harmonics falls off with increasing frequency and the efficiency of the multiplier is therefore low for high multiplication factors. For example to obtain a factor of 8, it is better to use three frequency doublers in cascade than to attempt the 8-fold frequency increase in a single stage. Even harmonics cancel in a push-pull stage and thus by designing a multiplier to operate in class-C push-pull it is possible to favour the generation of odd multiples of the input frequency.

Slope of non-linear characteristics

So far we have discussed applications of non-linear characteristics based on their ability to produce harmonics of one input signal or difference-frequency components from two inputs. There are other circuits which depend on non-linearity and where the circuit operation is best explained in terms of the slope of the characteristic. In general the slope is a measure of the gain of the device voltage gain if input voltage is plotted against output voltage and current gain if input current is plotted against output current. For many devices the characteristic relates output current to input voltage and the slope of the characteristic then measures the mutual conductance of the device.

For a linear characteristic the slope is constant and independent of the point at which it is measured. For a non-linear characteristic the value of the slope depends on the point of measurement, that is to say the gain depends on the bias. For example the mutual conductance of an f.e.t. or valve depends on the gate, or grid, bias. Thus one property of such a non-linear characteristic is that it permits the gain of the device to be controlled by adjustment of the bias. This is illustrated in Fig. 6 which shows the shape of a suitable characteristic. If the bias is set to point A the gain is low but the device can accept a large-amplitude signal without appreciable distortion. When, however, the device is biased to point B the gain is high but the signal-handling capacity of the device is low. This technique is useful particularly for remote control of gain because it requires only the adjustment of a voltage to effect it and there are no signals in the control lead.

For effective control of gain the slope of the characteristic should vary smoothly as the bias is altered and an ideal form of curve for this purpose would be exponential: this is difficult to achieve in practice. Variable-mu valves (at one time extensively used as automatic-gain-controlled i.f. amplifiers in superhet receivers) had characteristics which approximated to this ideal.

Since a device with a characteristic such as that illustrated in Fig. 6 enables gain to be controlled by a voltage it can also be used as an amplitude modulator by arranging for the r.f. gain to be controlled by the modulating signal. To do this the input can consist of a mixture of the modulating signal and the r.f. carrier voltage. The amplitudes of these two components are adjusted, as shown in Fig. 7, so that the gain to which the r.f. carrier is subjected depends on the instantaneous value of the modulating signal, being a maximum for positive peaks and a minimum for negative peaks. In this way the output of the device consists of an audio component (distorted by the non-linearity of the characteristic) and, superimposed on it, the r.f. signal amplitude modulated by the audio component. By including at the output of the device an LC circuit resonant at the carrier frequency the audio component can be suppressed leaving the wanted modulated r.f. signal. This technique is used

with thermionic valves (grid modulation) but the quality of modulation is not high, deviations from the ideal characteristic causing distortion of the modulation envelope. Nevertheless grid modulation is a simple and effective method of achieving amplitude modu-

Negative-resistance kink

Fig. 8 shows the shape of a non-linear characteristic familiar to most electronic engineers. It was first encountered many years ago in the $I_a - V$ curves of a tetrode valve. The region BC is unusual in that it has a negative slope: all the other characteristics encountered in this series have a positive slope throughout their length although, if the characteristic, is non-linear, the slope is clearly not constant. If a device is biased to the region BC an increase in voltage results in a decrease in current. For this therefore, the has a negative a.c. resistance (slope resistance, incremental resistance or differential resistance - not a negative absolute resistance).

The negative-resistance kink is a nuisance if the device is required for use with large-amplitude signals. If load lines cross this region, severe distortion results and if the kink is to be avoided the signal amplitude must be severely limited. It was to avoid these limitations that the additional grid (suppressor) was introduced into the tetrode, so producing the pentode: this had the smoother characteristic (of positive slope throughout) shown in the dashed line in Fig. 8 and permitted the successful amplification of large-amplitude signals.

The kink has, however, one interesting application. If an LC circuit of suitable dynamic resistance is connected to the device, assumed biased to the mid-point of the kink, oscillation results at the resonance frequency of the circuit. The amplitude of oscillation grows until it is limited by the regions of positive slope which begin at B and C. Thus the peak-to-peak amplitude of oscillation so generated is equal to the horizontal distance between B and C probably about 50V for a tetrode with a screen potential of 80V.

The negative-resistance kink has reappeared recently in the I_a-V_a characteristics of the Esaki or tunnel diode but at a smaller voltage than for the tetrode: in fact the kink may extend only from an anode voltage of 0.1V to 0.3V. Nevertheless by biasing the diode to 0.2V and by adding a suitable LC circuit a negative-resistance oscillator can be produced. These have been used as the basis of low-power d.c. converters, generating, for example, 15V from a 1.5V input. The circuit of such a converter is shown in Fig. 9: it is extremely simple and the converters can be made very compact.

British electronics giants endorse protectionism

'Free enterprise claptrap': Mullard chief

"Unless we stop the flood of imports, in three or four years there will not be an electronics industry in the UK," the managing director of Mullard, Mr Jack Akerman, said at a recent press lunch. His fear, which, he said, was already being realised, was that once the Japanese had achieved a monopoly they would put their prices up, and the cheapness they had been able to sustain by hidden government subsidies would disappear. They had already put up the prices of some tv picture tubes by 25%, having forced the closure of Thorn's Skelmersdale plant, with the loss of 1400 jobs. Despite agreements to reduce the scale of tube imports, "in the first five months of this year the Japanese continued to put tubes into the UK at the same rate as in the previous three or four years." Import controls should be introduced to protect the industry.

He drew attention to Mullard's new pride in the "Philip's connection" and, with what some might regard as a distasteful reference to "the yellow peril", asserted that the Philips group represented "the last chance for Europe". Asked if his desire for import controls, already called for by the TUC, meant abandoning the principle of free enterprise he said: "Free enterprise is claptrap. I have now abandoned free enterprise, because free enterprise to me has got us into the mess we are in.'

Mr Akerman's remarks are just one shot in a campaign by certain sections of the consumer electronics industry for some form of government help. Those who advocate import controls do so partly because they feel it is a last resort. The government, they say, persists in investing either in industries like motors which already have gross world overcapacity or in those which the developing countries, the biggest potential market, can create for themselves.

Although his after-lunch remarks seemed impromptu, journalists were handed figures for the sales of colour tv sets in the UK and West Germany in tabular and graph form. The figures, supplied by BREMA, were an appendix to a report on the UK industry prepared by Mullard, Philips, GEC and Thorn. The report, which may appear at any time, will contain two sections. The first of about 40 pages will contain all the data available from the UK and Japanese sources on the state of the market and an outline of the consequences if action is not taken. The second section of five pages will consist of recommendations, notably that for import con-

The big objection to import controls has always been that the Japanese would retaliate, not necessarily in the electronics industry. Arthur Banford of Fidelity, whose call for import controls we reported last month, seemed unafraid of retaliation. He told Wireless World: "We have the undeveloped countries and the whole of Europe to sell to, and if we can't make a go of it in those markets we may as well give up."

Another difficulty about import controls, however, is that it runs against the General Agreements on Tariffs and Trade and the general tendency, to which the government is committed, to removing trade barriers. Under GATT legislation you can only bring in import controls if you can prove dumping, and investigation in Japan has shown that picture tube prices there are little different from here.

Under GATT agreements, specific industry import controls can be introduced but it must also be demonstrated that imports are increasing. This has not been the case since, as the figures Mullard handed out show, the total UK market has been shrinking and the Japanese have only to hold their sales in order to claim a greater market share. In addition, such controls can only be brought for specific industries if they are non-discriminatory; they must apply to other countries as well as Japan.

Some sections of the industry think that the television makers are putting too much blame on the Japanese simply because of their own failure to compete. (Neither BREMA nor RIC, though sympathetic, has associated itself officially with the campaign, although Mullard says that had they done so it would have meant "another layer of negotiations".) As Minister of State for Industry Alan Williams pointed out in his reply to Edward Lyons, much of the trouble stemmed from the sudden releasing of credit controls in 1971. when British manufacturers themselves imported Japanese tubes to meet demand, and their equally sudden reimposition at the end of 1973. The market slumped, but the Japanese tubes kept coming. Also, the hiatus of two weeks between the announcement of 25% VAT in April 1975 and its imposition on May 1 caused another rush with which only the Japanese seemed equipped to deal. After the deadline the market once more went dead.

continued on page 86

^{*} Load lines will be dealt with in Part 3 of this series

Letters to the Editor

EQUAL TEMPERED PITCHES

Referring to the article "Generation of Equal Tempered Pitches" in the June issue of Wireless World, I would suggest that in order to save cost on components, the master oscillator frequency could be derived from a standard frequency crystal (1 MHz or 10 MHz). There seems to be no need to have master oscillator frequencies such as were given: crystals for these frequencies would have to be specially ordered, which could delay completion of the unit.

For a 1 MHz master oscillator frequency (\times 2, \times 4, \times 8, \times 16) the divisors would be as follows: (3 \times SN74193 would cope).

Pitch	Frequency	Divisor	Resultant Frequency	% error
C	261.6256	3822	261.643	+.007
C=	277.1826	3608	277.162	007
D	293.6648	3405	293.686	+ .007
E b	311.1270	3214	311.139	+.003
E	329.2282	3034	329.598	009
F	349.2282	2864	349.162	019
	or	2863	349.284	+.016
$\mathbf{F} : \mathbb{R}$	369.9944	2703	3 6 9. 9 59	009
G	391.9954	2551	392.003	+.002
G:	415.3046	2408	415.282	005
Α	440.0000	2273	439.947	012
B5	466.1637	2145	466.200	+.008
В	493.8833	2025	493.827	011

WIRELESS ACROSS SPACE

With reference to Mr Tang's article (June 1976) on interstellar communication, may I suggest that any natural frequency, such as that of the hydrogen line, is likely to be noisy. Hence a hypothetical transmitter, designed to attract the attention of distant radio-telescopes, might use a frequency related to a natural line

I suggest that a frequency of $\pi \times 1.42$ GHz, 2.7183 \times 1.42 GHz, or some simple combination of these would identify a signal as emanating from an artificial transmitter. Precise measurement of the frequency over a period of time would allow the identification of the star involved from its line of sight

motion, as well as the location of the transmitter on planet, or natural or artificial satellite.

W. T. Gartland, Hollingbourne, Kent.

Mr Tang replies:

Gartland is of course right in pointing out that natural frequencies such as those of OH and H1 (hydrogen one, i.e. neutral atomic hydrogen), which exist in interstellar dust clouds, will be noisy. However, using π or e times the H1 frequency does not appear to me as more anti-cryptographic or "obvious" than using its second harmonics. A multiplication by two is at least as good as, if not numerically simpler than, a multiplication by one of the many (all equally important) mathematical constants. His second point is also correct. If the extraterrestrial station has not corrected its transmitting frequency for Doppler shifts on its side, then we can deduce its orbital data from the periodic variations of the received signal frequency, the only disadvantage being that to detect such signals in the first place may be more difficult.

T. B. Tang, Cavendish Laboratory, Cambridge.

PHASE — MOIR AND HARWOOD

James Moir, in his article, "Phase and sound quality," *Wireless World*, March 1976) quotes the paper "On Aural Phase Detection" (*JAES*, Jan/Feb 1974) by E. Rorbaek Madsen and the undersigned, I would like to correct a couple of points which he appears to have misunderstood.

The use of passive phase-shifting networks was not rejected, but as it was not the purpose of the experiment to study the effect of amplitude changes, the use of such filters was considered outside the scope of the work. Concentrating on the effect of phase without corresponding changes in amplitude, one could of course use separate generators and phasing networks, but this is equivalent to the use of excess phase networks. Thus, the paper suggests that the use of minimum phase shifting networks. which alter amplitude ratios simultaneously with phase, does not have any relevance to the primary aim of investigating the audibility of phase shifts, but that the use of excess phase networks is necessary. In either case the phase shifting networks may be simply passive or active, without affecting the

The technique requiring "four recordings and replays of a square wave" also called the time inversion method, is acknowledged in the paper as causing repetitive addition of amplitude errors, while removing phase errors. If the amplitude characteristics in the two cases are identical, this test can give meaningful results. However, the results were included in the paper as documentation of preliminary results, which justified proceeding with further investigation. It is therefore relevant to add that the test quoted by Mr Moir is only a small section of the first

part of the paper, Part 11 (JAES Dec. 1974) of which gives results showing the amount of phase shift detectable by the human ear. Villy Hansen.

Bang & Olufsen, Denmark.

It pains me to perpetuate the controversy generated by H. D. Harwood's January article on the audibility of phase effects in loudspeakers!. However, seeing a report of mine³ quoted by both Mr Harwood and M Gerzon in support of their respective viewpoints (March issue, p.60-62), has moved me to try and clarify the issue.

Briefly summarizing, Mr Harwood maintains that gross phase anomalies in a single monophonic sound channel have little if any subjective consequences (at any rate, if programme material as opposed to a specially devised test signal is used). There seems little doubt that this is true for the vast majority of listeners. He then cites results12 showing that high frequency phase anomalies, above 2khz, have little effect on stereophonic image localization. Whilst the evidence of my report substantially confirms this, it is not wholly correct to conclude, as he does, that phase has little apparent effect about 2khz. The report indicates that, for the example of equal amplitude but antiphase stereo signals cited, the tonal quality of the resulting sound image is degraded. Some people, myself included, found the quality to be nasal, forced, and tinny. However, the effect was qualitatively different from the "phasiness" shown by out-of-phase lower frequencies. The evidence thus seems to indicate that high frequency phase disturbances do not manifest themselves by causing localization errors, but that they may cause sound quality changes. This appears to support Mr Gerzon's observation that a poor pickup phase response can cause a shrieky top-end colouration, despite a flat amplitude response. However, the evidence for this is not conclusive, since it appears that gross interchannel phase differences would be necessary to cause such disturbances.

I would like to point out that I am no longer working under the auspices of the BBC and that the views expressed here are therefore purely personal. I also have no connection with Mr Bowers of B&W Loudspeakers.

J. S. Bower, 15 Samantha Close, Markhouse Rd., London, E17.

References:

1 Harwood, H. D. "Audibility of phase effects in loudspeakers". Wireless World, Jan. '76 2 Shorter, Harwood & Manson "Stereophony: The effect of interchannel differences in the phase/frequency and amplitude/frequency response". BBC Engineering Monograph No. 56, 1964

3 Bower, J. S. "The subjective effects of interchannel phase shifts on the stereophonic image localisation of narrowband audio signals". BBC Research Dept. Report No. 1975/28

James Moir's article "Phase and Sound Quality" contains much interesting material, but it is not good enough, in an article described as a review of this subject, to leave unresolved the problem of defining simultaneously the phases of a number of sine-waves of different frequencies. Indeed

he even suggests that the idea of phase is inappropriate to discussions involving signals whose frequencies are not all multiples if a common fundamental! To provide the required definition one begins by specifying a particular "synchronizing time," and then determines the phase of each sine-wave component of the waveform under consideration (which may itself be non-periodic) with respect to a sine-wave of the same frequency which crosses the zero axis in an upwardgoing direction at the synchronizing time. If one had chosen instead a synchronizing time T_d later than the first, then the phase determined for a component of frequency f would change by an amount $2\pi T_d$ which is independent of the shape of the particular waveform under consideration, and any two components whose frequencies differed by a small amount Δf would have their relative phases altered by $2\pi \Delta fTd$. Thus if a device such as an amplifier or loudspeaker produces a relative phase shift over this frequency range of $\Delta \phi$ it will cause these components to recombine as if the original waveform had been delayed by a time $\Delta \phi/2\pi \Delta f$, the "group delay." Only if the phase shift produced by the device changes linearly with frequency will the group delay be independent of frequency, and the waveform unaltered by transmission through it.

As a rule each particular choice of synchronising time will give rise to a distinct set of phases for the components, but if they are all harmonics of a common fundamental, the phases determined for synchronising times separated by a whole number of periods will differ only by multiples of 2m

Mr Moir invites us to believe that, because a periodic square wave applied to a high quality loudspeaker gives rise to waveforms in a normally lively room which vary with position in the room, and from which all evidence of the steep rising and falling edges has disappeared, it is unnecessary for a loudspeaker to preserve wave-shapes. In fact no feature of a periodic waveform observed in such a room can be a transient, since each period of the observed waveform contains reflected contributions from all preceding periods of the driving signal, and these reflections will rarely arrive in synchronism with either the direct wave or each other. True transients, such as cymbal clashes, the attack of harpsichord and pizzicato string notes, etc., can be heard only during the brief interval between the arrival of the direct wave at the ear and the arrival of the first reflection, typically two or three milliseconds. As Michael Gerzon remarks in your March letters, differences in these true transients may allow one to distinguish between linear phase speakers and speakers which introduce phase shifts which are not linear functions of frequency into the components of the radiated waveform. Such differences are more likely to be detected by players thoroughly familiar with their own instruments than by listeners accustomed to hearing those instruments at a more respectful distance.

Some years ago I. C. Whitfield demonstrated that a mechanism exists by which the ear informs the brain of waveform details which would definitely be affected by changes in the relative phases of the components, a fact which Mr Moir fails to mention. It is admittedly hard to reconcile the existence of this mechanism with the observations of Mr Moir and others, including Mr. P. Taylor (March Letters), that one has great difficulty in distinguishing periodic waveforms which differ only in the relative

phases of their components. However, it would clearly be rather awkward if we all associated the phase and amplitude changes which arise from listening to periodic sounds at different places in the same room with significant changes in the quality of the speech or music and it is possible that in such circumstances we have trained ourselves to ignore this information. On the other hand Dr Hodgkinson² has shown that when a waveform is synthesized from harmonics of a single fundamental, but the fundamental itself and some of the lower order harmonics are missing the ear does interpret changes in the relative phases of the remaining harmonics in terms of changes in tone quality, and points out that the lower register of the bassoon shows just such a distribution of harmonic amplitudes.

Mr Taylor's March article on the synthesis of frequency-modulated waveforms contains a nice demonstration of the way in which the sine-wave components combine to generate a constant-amplitude variable frequency resultant. It would be interesting to see what emerges when a synthesized waveform is applied to a band-pass filter whose centre frequency lies within the range swept out by the 'instaneous frequency' if the frequency deviation is kept constant, but the number of sidebands falling within the filter pass-band is reduced by increasing the modulating frequency. The changes in the sharpness of the signal bursts emerging from the filter might serve to bring home the significance of the acoustical uncertainty limit. If one considers a 10kHz signal frequency-modulated at a frequency of 0.5Hz with a frequency deviation of ± 1kHz, and applied to a filter with a bandwidth of 100Hz and a centre frequency of 10kHz, one expects the output to be a succession of bursts of approximately 70msec duration repeating at intervals of 1 sec. However the sidebands of the input signal which lie within the pass band are present in the output at all times, but for 90% of the time are busy almost cancelling one another out. Does anyone seriously doubt that by suitable changes in the phases of the components passed by the filter the output could be turned into a continuously audible; if rather noisy and erratic, 10kHz tone?

C. F. Coleman,

Wantage,

Oxon.

References

1 I. C. Whitfield in 'Frequency Analysis and Periodicity Detection in Hearing' (Ed. Plomp and Smoorenberg) A. W. Suithoff, Leiden, (1970)

2 K. Hodgkinson, 'The Psycho-Acoustics of Phase', Hi-Fi News and Record Review Annual, p23 (1976)

RC CIRCUIT CALCULATIONS

In part 5 of his generally excellent series "Electronic circuit calculations simplified," l fear Mr Amos has missed a trick and also made a mistake. He presents a table of the frequency response of an RC circuit without pointing out the useful property that the discrepancies between the true curve and the straight line approximation are symmetrical about the cut-off (-3 dB) frequency; indeed, his table contains an error which conceals the symmetry.

For a top-cut circuit (Fig. 3 of Mr Amos's article) the response in decibels is

$$20 \log_{10} \frac{1}{\sqrt{1 + (2\pi f CR)^2}}$$

or 20
$$\log_{10} \frac{1}{\sqrt{1+(f/f_0)^2}}$$

where f is the frequency at which the response is being considered and f_0 is the cut-off frequency.

Up to the cut-off frequency, the straight line approximation indicates that there is no loss. The difference Δ_1 between the true loss and the approximation is therefore

$$20 \log_{10} \frac{1}{\sqrt{1 + (f/f_0)^2}}$$

Above the cut-off frequency, the straight line approximation shows a 6 dB per octave fall, i.e. a response $20 \log_{10} f_0 / f$. The difference Δ_2 between the true and approximate losses is

$$\Delta_2 = 20 \log_{10} \frac{1}{\sqrt{1 + (f/f_0)^2}} - 20 \log_{10} f_0/f$$

$$20\log_{10}\left[\frac{1}{\sqrt{1+(f/f_0)^2}} \div f/f_0\right]$$

$$20 \log_{\mathbb{H}^1} \frac{1}{\sqrt{1 + (f_0/f)^2}}$$

These expressions for Δ_1 and Δ_2 are very, similar and tell us that the discrepancy between the true and approximate curves is the same at for example a quarter of the cut-off frequency as at four times it.

Hence Mr Amos's table could be written

Frequency response of RC circuit

Freq. for top-cut	Freq. for bass-cut	Extra loss rel. straigh
cct.	cct.	line approx
f/4	4f	0.25 dB
f/2	2f	1
f*	f*	3
2f	f/2	1
4f	f/4	0.25
8f	f/8	0
16f	f/16	0
32f	f/32	0
etc.etc.etc.	A.	

"f is the frequency which the reactance C equals

In practice only two numbers have to be remembered, 1 and 0.25 dB. The mistake in the published table becomes apparent as well; $2f_0$ the straight line approximation would give a loss of 6 dB (one octave above cut-off at a rate of 6 dB/octave), so the truth must be 6+1 dB, not the published 7.5 dB (a more accurate calculation gives 6.99 dB). K. J. Gundry,

Teddington, Middlesex.

The author replies:

I am grateful to Mr Gundry for pointing out the error in my article and, more particularly, for drawing attention to the symmetry of the response curve which the error concealed. As he says, this symmetry makes calculations on the frequency response of RC circuits even simpler than I tried to show in my article.

CITIZENS' BAND IN UK

Recent correspondence on the possibility of a Citizens' Band radio network in the UK ranges from the naive to the downright selfish. A typical example of the latter is Mr D. J. Martin's letter in your May issue. He states that there are between 70 and 80,000 users of the 27MHz band and then spoils it by saying that not all (how many – 40,000?) are licenced. He attempts to gloss over this by saying that all the equipment used is legitimate (!) whatever that means. A rather sweeping statement I might say.

I think this about sums up the current situation in the 27MHz band which appears to be regarded by Mr Martin and his friends as their special preserve. I wonder why the "bulk of (their) equipment would not be compatible with the operation of CB systems". Would it perhaps be because of wide receiver bandwidths and spurious transmitter frequencies? Are such matters as safety of life and the day to day convenience of the citizens of this country to be subordinated to the childish activities of playing with toy boats and aeroplanes? Indeed, the image conjured up by Mr Inwood's description of a runaway model helicopter weighing 11 lbs makes one wonder whether such activities should be allowed at all.

Your correspondents have been talking about the 27MHz band as if a full megahertz of bandwidth was required. They may not be aware that there are many thousands of base and mobile radio stations in this country operating quite satisfactorily within 12.5 kHz r.f. bandwidths. I am sure many such channels could be made available for CB use in the 27MHz band or elsewhere for that matter. Also, the equipment operated by Mr Martin and his friends would have to conform to much tighter specifications and why not?

Comparison with the United States is completely irrelevant to the discussion. For better or worse, the Home Office has a very tight hold on the radio frequency spectrum in the UK and is well equipped to deal with transgressors. I am quite sure they would be capable of enforcing the strict regulations necessary for the successful operation of CB systems.

I fear, however, that approved CB equipment would not be cheap. I would put the cost at between £200 and £300 per transmitter/receiver plus a licence fee of around £10/annum. Added to this, of course, would be the cost of maintenance which nowadays is not cheap.

I cannot see why anyone can assume that making the 27MHz band available for CB systems will automatically result in chaos. After all, there is nothing except the laws of the country stopping anyone from using whatever part of the radio spectrum they want.

Citizens Band in the UK would provide thousands of people who have no means of getting a frequency allocation from the Home Office, with much needed radio communication facilities. I am thinking particularly of doctors, vets, nurses and people like Mr Leeves who live in remote parts of the country. There are many such places in the Highlands of Scotland.

J. G. Kelly, Edinburgh. There has been a large number of letters in your columns recently supporting the idea of a Citizens' Band in the UK. I would like to comment from a radio amateur's point of view.

Firstly, there seems to exist the mistaken belief that amateur radio is a difficult and expensive hobby. Many people seem daunted by the prospect of taking an examination. The radio amateur's examination requires a certain amount of technical knowledge certainly, but it is not particularly difficult for those who are assiduous enough and many people from all walks of life are successful. In any case it cannot be a bad thing to ensure that radio operators have some idea of how radio works since even low power transmitters can cause havoc if maladjusted. It is unreasonable to assume that a perfectly adjusted transmitter straight from the manufacturer will remain so throughout its lifetime and the effect is a lot less parochial than, say, a television set which is out of adjustment.

The other useful part of the R.A.E. tests the candidate's knowledge of licence regulations. I find it disturbing that, presumably, operators of CB wold not be required to observe standard operating protocols.

As for the expense of amateur radio, it is certainly true that high power multiband operation costs a lot of money. However, for low power single band operation (which is presumably what CB would be) it is not too expensive to buy one of the 'black-boxes' which proliferate on the amateur market nowadays.

Secondly, there is unfortunately a minority of amateurs who indulge in pirate operation with disregard for the licence regulations. Even though the number is small they are capable of causing widespread chaos and in some cases prove difficult to stop or even detect. In my opinion it would be no more easy to track down illegal CB operators thus stretching the resources of the authorities even further. The problems of CB regulations enforcement in the US are numerous and the job is becoming more hazardous as mentioned in the Amateur Radio section of the May edition of this magazine. We surely do not want this to happen in this country.

Thirdly, there is the 1979 World Conference on the use of the frequency spectrum and all frequency usage will have to be justified. It is important, therefore, that all users ensure that good operating practices are adhered to.

In conclusion my amateur radio colleagues and I do not regard ourselves in a privileged club but rather as belonging to a movement, into which anyone is welcome, to encourage the sensible use of radio communication.

C. D. Friel, G4AUF
Harrow.

In reply to the letters in the May issue of Wireless World, I would like to add my own views and suggestions on the subject of a Citizen's Band in the UK.

The first assumption of all those who oppose a CB in the UK is that it would be in the 10 metre band, with its obvious pitfalls of TVI and intrusion into the amateur part of the band. The use of a much higher frequency in the public service band – 155 to 175 MHZ – would ensure a much smaller distance cover per watt of output leading to smaller frequency allocation being required. The GPO already has monitoring facilities on these frequencies and un-licensed use is easily spotted. Additionally, second-hand

and new equipment is already available and conforms to the GPO and ITU requirements as to stability, power out, etc. An extra point in its favour is that its use by untrained, unlicensed, non-technical personnel in the above band, eg mini-cab drivers, bricklayers on building sites, etc, has not led to an increase in TVI, BCI or any public outcry.

The license fee for CB work could be made high, increasing the Post Office revenue: this would also lessen the chance of uninterested people trying it out for fun. As a final point to deter anyone who has not paid his or her high licence fee from getting a CB set it would be easy to insist on the buyer showing his or her licence or quoting the serial number before the retailer is permitted to sell the set. C. Knowles.

Chingwood,

Since my first letter to Wireless World, which was published in the January issue, a veritable hornet's nest of pro- and con-CBers has been stirred up. All of the letters published by Wireless World have contained interesting points, but there are two facts which have so far gone unremarked:

Firstly, why do the anti-CB brigade always mention the USA as a country where CB has run rife? It's true enough that the interest in the last two years in CB has caused a vast. increase in the number of illegal users - but the percentage of illegal users, which sounds very impressive in round numbers, is still roughly the same percentage as it was five years ago. And for that matter, it is a little unfair to pick on the USA at all; why no mention of West Germany, where there has been a substantial increase in CBers over the last few years with little illegal use, few conflicts with radio-control fans, and many proven examples of the usefulness of a well regulated and supervised Citizen's Band?

Secondly, why is it assumed that providing a Citizen's Band in the UK would cause an immense increase in workload for the Post Office/Home Office department involved in supervising the licensing of such a band? Would it not be possible to establish a self-regulating Citizen's Band organisation, similar to the RSGB, with powers of licence revoking and report-back to the Post Office?

I really cannot see why the Home Office has adopted such a peculiar attitude to the CBers; on the one hand we have the model radio-control fans and other users of the 11-metre band who can easily obtain licences; and on the other hand we have the CBers who are for some reason regarded as socially unacceptable Hertzian intruders. Surely the time is ready for an unbiased study by the Home Office of countries where CB is allowed - perhaps the USA, BRD, Sweden and Denmark would provide useful data followed by a published report and, hopefully, a trial period on a limited basis? I, as a licenced and legal West German CBer, would welcome any such action by the Home Office.

Robin A. Flood, Darmstadt, West Germany.

Magnetic pick-up preamplifier

A design with an equalization method to reduce amplifier noise

by B. S. Wolfenden, B.Sc.

The most common method of producing the equalization for a magnetic pickup is to apply frequency-dependent feedback around the first stage of the amplifier, which also provides the necessary amplification to bring the pickup output to a reasonable level. As any noise generated inside the amplifier is not completely attenuated by the feedback when the frequency correction is applied the high frequency part of the signal will be attenuated slightly more than the noise. In the following design this process is split into two. The signal is first amplified flat, and then the correction is applied with the result that the signal and noise from the first stage are both subjected to the equalization. The high frequency noise is thus also attenuated, resulting in what could be called "brown" noise and an improved signal-to-noise ratio.

The circuit is built around a dual op-amp type 747. This is effectively a dual version of the 741 and there is no reason why a pair of these should not be used as an alternative.

In the circuit of Fig. 1 the first op-amp is used as a flat amplifier and is adjusted to have a gain of 13. The pickup impedance will be low compared to the input impedance of the amplifier and so series feedback is chosen to keep the noise as low as possible.*

The output from this amplifier is then fed to the second op-amp which has frequency-dependent series feedback to give the RIAA compensation required. The gain of this stage is unity at 1kHz. No coupling capacitor is used between amplifiers as the gain of the stage is relatively low at d.c. and hence no significant shift of the output level will be caused by any offset voltages, due to the op-amps.

The overall gain of the amplifier is such as to give an output of 65 to 70mV with most modern pickups which give an output of about 5mV at 5cm/s. The gain of the first stage of the amplifier can be adjusted for other sensitivities with the proviso that the bandwidth will be reduced as the gain is increased due

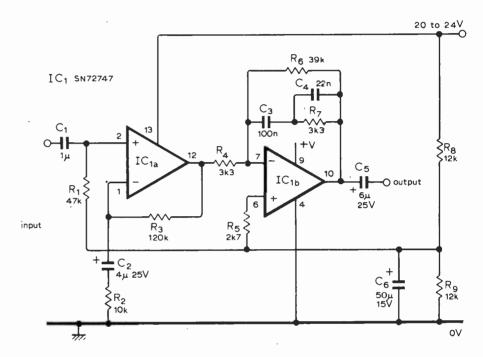


Fig. 1. Circuit of the preamplifier.

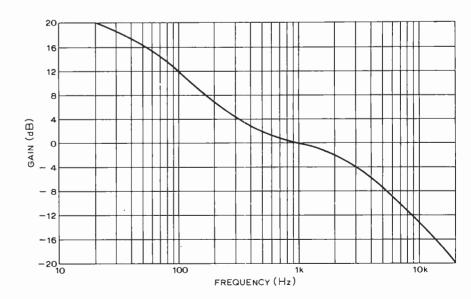


Fig. 2. Measured RIAA equalization curve.

^{*} Walker, H. P., Low-noise audio amplifiers, Wireless World May 1972.

Specification of the prototype

Output 70mV Signal-to-noise ratio >65dB Overload capacity < 40dB for a 24V supply Equalization correct to within 1/dB

Equalization correct to within ½dB (RIAA)

to the fixed internal compensation of the 741-type op-amp.

Squaring takes place practically symmetrically at an output of just over 7V r.m.s. for a 24V supply. This gives an overload capacity greater than 40dB. If a low-noise i.c. (e.g. MFC8040) were used as the first stage of the pre-amplifier intead of the 741 type a better noise figure could probably be obtained. This has not been tried within the prototype.

The R.I.A.A. equalization of the prototype is correct to within ½dB.

Improvement in noise

In order to determine the improvement in signal to noise ratio, the more traditional circuit in Fig. 4 having essentially the same gain and fre-

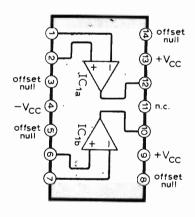


Fig. 3. Pin connections of the 747 14-pin d.i.l. package.

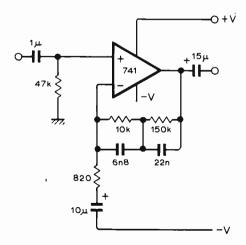


Fig. 4. Traditional circuit for noise figure comparison with the prototype preamplifier.

quency response as the prototype circuit, was constructed.

Both circuits used the same batteries for power, and the output of each was amplified by the same amount by the same amplifier. The noise due to the above circuit, after amplification, was measured as 2.7mV while that from the prototype design was only 0.7mV. The improvement in signal to noise ratio is thus approximately 12dB over the traditional method using the same basic amplifier.

New Eurovision control centre

Solid-state digital control techniques are to be used throughout a new broadcasting control centre in Brussels. The Eurovision Control Centre, known as the EVC, is an operational control room established by the Eurovision Broadcasting Union (EBU) to co-ordinate, and supervise the routing of, television signals transmitted into the system by members of the EBU. Most of the television broadcasting authorities in Europe, and many of those in Middle East and North African countries, are full members of the EBU and participate in Eurovision transmissions. Many more authorities in countries remote from Europe or North Africa are associate members of the EBU and are also able to link into the system in certain circumstances. The network is in continual use for international distribution of television news and programme material; spectacular Eurovision events, such as international sport, forming only a part of the total activity. During normal services there are usually about ten members on the network, and during big events there can be as many as 35.

At present the EVC is located in the Palais de Justice in Brussels, and operates in conjunction with Belgium's national broadcasting organizations RTB and BRT. The new EVC will occupy a wing of the new production centre, Cite Radio-TV in the Boulevard Reyers.

The contract for engineering, installation and commissioning of the entire television monitoring, audio switching and associated control systems in the centre has been awarded to Crow of Reading Ltd. This contract, which will take about two years to complete, is worth approximately £300,000.

"Sticky time" for disc

Plessey are clearly hoping that charge coupled device memories and magnetic bubble memories will prove to have complementary rather than competing uses. This emerged from two papers presented on the first day of the IERE Golden Jubilee conference on video and data recording held at Birmingham University on July 20 to 22. In the first John Dickson of Plessey's Allen Clark Research Centre said that Plessey were evaluating a prototpye 16kbit c.c.d. memory chip and that sample quantities would be available by the end of 1976. The device should operate, he said, up to 5MHz with a mean access time of 400 µs.

In the second, David Hunter of Plessey Memories Ltd, described the design and performance of a 256k bit magnetic bubble memory system composed of sixteen 16kbit chips each in a dual in line package complete with drive coils and permanent magnet circuits.

Mr Dickson showed that if access time were plotted against system cost per bit both bubbles and c.c.d. memories compared well with the fixed head disc. "The fixed head disc is in for a pretty sticky time of it unless it can beimproved," he said. Mechanically addressed storage systems tended to be fairly cheap but had access times between 1/100s and 100s. Electrically addressed random access memories such as the m.o.s. r.a.m. and the core store were more expensive with a cost per bit of around 1c. The bipolar r.a.m. cost around 40c but this group of devices had access times around 10-8 and 10.6s. The fixed head disc cost around the same as c.c.d. or bubble devices at ten bits per cent, but while a c.c.d. device had a best access time of 10-5s and the magnetic bubble device could manage 10-4s the fixed head disc achieved less than 10-3s. Another advantage of c.c.ds was that, being semiconductor devices they remained cost effective even for small amounts of serial storage.

C.c.ds now also appeared to have an inherent complexity advantage over m.o.s. r.a.m. "Initially the complexity doubles every year, mainly due to design improvements. In the case of m.o.s. r.a.m. this is typified by the transition from latches to the one transistor cell. In the second phase most of the design improvements have been exhausted, and further improvements must rely heavily on improvements in technology such as reduced photoengraving tolerances and reduced chip size. In this second phase, the rate of progress is reduced to doubling the chip complexity every two years. It appears that this has already happened with m.o.s. r.a.m.s . . ."



- Easiest and quickest way of punching holes in sheet metal (up to 1.625mm).
- Simple operation 100% British
- Burr-free holes no jagged edges
- 57 Metric and Linear sizes (Lists on application)

Used all over the world by: Government services — Atomic, Military, Naval, Air, G.P.O. and Ministry of Works; Radio, Motor and Industrial manufacturers, Plumbing and Sheet Metal Trades, Garages, etc.

Obtainable from leading tool factors

Wholesale & Export enquiries to:

"Q·MAX"(ELECTRONICS)LTD
44 PENTON STREET-LONDON N19QA Tel: 01:278 2500

WW-059 FOR FURTHER DETAILS

PLESSEY

You know the name but did you know that we supply electronic components from stock?

24 hour turn round.

No minimum order charge.


No post or packing charges in the UK.

For priced stock catalogue and terms of business, contact:



Vicarage Lane Ilford Essex 1G1 4AQ Telephone: (01) 478 3040 Extn 3391 Telex: 23766 WW-025 FOR FURTHER DETAILS, \$\overline{9}621 \text{ P007A}

Don't tell us. Tell your 'scopemaker.



Storage oscilloscopes employing solid state storage are limited to approximately 500 KHz storage frequency.

But if you want a faster writing 'scope, you can have one.

EEV's E725 3-mesh transfer storage tube operates on a new principle.

It has a writing speed of more than 200 div / u.s. It will operate at frequencies up to 25 MHz, with storage times of at least five minutes.

If you'd like full details contact us at Chelmsford.

But even better, talk to your 'scopemaker.

EEVand M-OV know how.



Earthing, shielding and filtering problems

2 — Stray capacitance and feedback

by R. C. Marschall, M.A., M.I.E.E. Rank Xerox Ltd

Grounding and shielding problems often occur only when systems are coupled together, and then may appear only spasmodically. This makes them difficult to locate, and underlines the importance of dealing with them at the design stage. This short series of articles considers the basic effects, setting the scene with first-order numbers, and the cures that can be achieved by changing magnitudes and circuit configurations. The August article dealt with unwanted series impedance. This second article considers some of the unwanted effects due to stray capacitance between two parts of an electronic circuit, how these can be eliminated by adding shields, and how these shields themselves can introduce further problems.

Very small capacitances are sufficient to cause trouble if the frequency and circuit impedance are high enough. Design calculations of stray effects can use approximate figures: 15pF has a reactance of 10kilohms at 1MHz. This corresponds to 6in of shielded or coaxial cable or 3ft of parallel 0.015in wide 1oz copper strips, printed 0.03in apart.

Case 4

Situation: Subassembly amplifier or digital buffer with high source impedance and large gain-band-width product, see Fig. 4(a).

Symptoms: Oscillation, or unexpected gain or phase characteristic or rise time.

Problem: stray capacitance from output to input, often called Miller capacitance. Ungrounded metalwork, even labels, can substantially increase this capacitance.

Cures: Reduce source resistance, increase source capacitance, or reduce amplifier bandwidth. In digital systems increase response time.

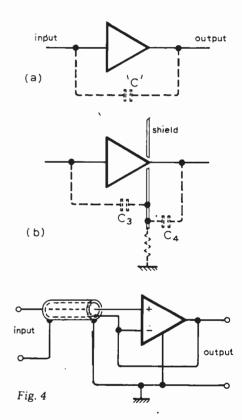
Rearrange physical layout to reduce capacitance.

Interpose a grounded shield between input and output, either as a box or shielded wiring. This substitutes larger capacitances C_3 and C_4 to ground for the original feed back capacitance as shown in Fig. 4(b).

If there is a significant impedance between shield and amplifier ground, shown in Fig. 4(b) as R though it may be inductive, then instability will return, together with increased susceptibility to outside interference. Further, the shield return should be amplifier ground to avoid common-impedance coupling with the input (c.f. case 1)

The loading effects of shields can be reduced by driving them to the signal potential with a near unity-gain amplifier, i.e. boot-strapping them as shown in Fig. 4(c). The amplifier with gain A in this figure has feedback arranged so that its closed-loop gain is (1-1/A). An emitter follower can provide such a configuration. The e.m.f. across the stray capacitance and leakage resistance of the input cable is then reduced to 1/A of the input signal. Consequently, the effect of these strays is reduced by the factor A. A second shield is usually added over the driven shield. This technique is commonplace in digital voltmeters.

In case 3, the second and fourth cures raise the impedance to earth of parts of the circuit, and required cables with earth potentials developed along their outer shields. This brings the likelihood of stray capacitance coupling of ground potentials, discussed in case 5. The two cases together illustrate the general



problem of interconnecting boxes, and the cures can be carefully extended to greater numbers. Remember that d.c. power supplies, if decoupled at both ends, effectively parallel the ground connection.

Case 5

As in case 3, fourth cure (amplifier 2 grounded at amplifier 1 box), but with significant ground capacitance effects. These are probably enhanced by shields added in accord with case 4.

Symptom: Inter-box ground potentials, particularly switching noise, appears at amplifier 2 output.

Problem: Relative to amplifier 2 input, the e.m.f. JK appears on box 2, and so is coupled in via C_1 and C_2 , as shown in Fig. 5(a).

Cures: Lower circuit impedance or reduce bandwidth.

Make impedances and voltage sensitivity of the two input wires equal as shown in Fig. 5(b). To do this, use a balanced push-pull input to amplifier 2 together with balanced twin cable and balanced output from amplifier 1. Thus C balances C_2 , and C_3 balances C_4 . This is the standard method for connection of low impedance microphones, which can be visualized as replacing Al and its transformer.

Lower capacitances, either by increased separation or by interposing a second shield around amplifier 2 and using triaxial cable, as in Fig. 5(c).

NOTE: This last cure is imperfect because the capacitance between the shields is large and couples part of the JK.e.m.f. onto the inner shield despite its low impedance. Balanced twin inside 2 shields would be better ...!

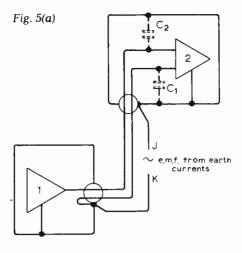
Some of the merit of triaxial cable can be obtained by coaxial cable with an adjacent substantial ground conductor. Another major reason for using shields is the elimination of signal pickup from the environment. This general problem will be considered next month.

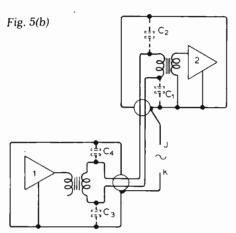
continued from page 77

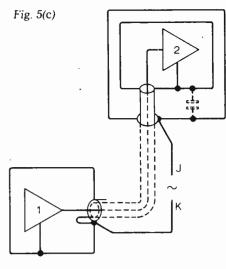
The market the British manufacturers were going for was the large-screen colour tv market which was dominated by the rental companies. These wanted sets which would not need to be changed very often and the market was soon saturated. In other areas, the British manufacturers also. grossly over-estimated the frequency with which users would want to change sets. As the BBC is now finding to its cost, the market for colour sets has saturated quicker than was thought at first, as disposable income has been squeezed between inflation and pay restraint. Combining all this with the effects of the Barber budget and the imposition of 25% VAT, the British firms soon found themselves with a huge overcapacity in large screen colour tv production at a time when overheads were going through the roof.

Investment is a sensitive issue. Jack Akerman chose to make his remarks at a press visit to Mullard's new £3 million clean room for the production of m.o.s.n. channel i.c.s. He pointed out that Philips/Mullard was spending a great deal in this country and expected the government to help them in return.

Ironically it was a former chairman and managing director of Mullard, Dr Francis Elgar Jones, now a director of Philips Industries, who has pointed out just what some of the crucial differences between Japanese and British industry are. Since last year he has been







Further reading

Grounding and Shielding Techniques in Instrumentation, Ralph Morrison. Wiley 1967. Practical treatment, with emphasis on basic physics and multiple shields.

leading what *The Times* called a crusade to get industry to analyse its performance in terms of added value – the difference between the cost of raw materials and energy at one end and the sale price of the finished products at the other – per employee.

He has analysed over 1,000 company accounts both here and in Japan and among those he studied were Plessey, GEC, Philips, Hitachi and Sony; added value per Sony employee was nearly four times that of his counterpart at Plessey. But then each Sony employee had £34,470 worth of assets behind him compared with the £2,457 provided by Plessey. The Plessey employee, in other words, manages to produce a quarter of the added value with less than a fourteenth of the total assets. The Philips employee added nearly £6,000 of value (compared with the Sony employee's £10,402) backed by total assets of £12,483.

Jones's figures also showed that the money kept in the company for depreciation was much greater in Japan, and that the amount of added value per employee taken up in wages and salaries was much higher in the UK. Yet in evidence to the Commons Select Committee on Science and Technology in February he noted that the average salary in Japanese engineering industry was £4,000, more for graduates, but that GEC paid an average of £2,136 and Thorn £2,180.

Again, last January the National Economic Development Council com-

missioned reports from each of the industrial sector working parties as a preliminary to the second part of the government's industrial strategy. The sector working party on electronic components recommended that the imports of colour tv tubes and the prices at which they entered the UK should be watched, but added that "recent marked increases in the price of Japanese colour tubes should ease the immediate problem and strengthen the financial position of the one remaining UK colour tube manufacturer." Far from considering the rise of 25% in the price of the Japanese tubes a threat, the working party considered it a blessing. More important perhaps is that the working party gave more prominence to a recommendation that the quality of the goods should be improved. The radio industries council is investigating the reliability of UK electronic components and the Department of industry is thinking of giving help in the approval of civil components to BS9000.

A rather different, and perhaps more positive attitude to the Japanese threat was shown by Garrard, a reluctant subsidiary of Plessey, at a recent product launch. Admitting that Garrard had been in a mess only 18 months ago, the marketing manager, Ron Fone, said "We aren't going to allow the Japanese competition to take markets away from us any more. We must export better . . . It isn't easy at the moment, but the only way to is to develop products which are better than the competition's."

An audible voltmeter and bridge-indicator

"Bellbird" - an aid for the blind

by R. A. Hoare, B.Sc. Manurewa High School, New Zealand

Most of us will realise how much we owe to our eyes in the pursuit of our electronics profession or hobby. We may feel that blindness would completely end our participation in such activities, but this is wrong, as many blind radio amateurs have proved. However, there are many difficulties and a major one is the making of measurements. Various methods have been devised to enable the blind to read moving-pointer instruments, and most of these use photocells and buzzers. There are also null-type instruments with large dials labelled in Braille, but these are slow and inconvenient. Modern digital methods seem to offer the

Clive is a seventh-form physics student who has been blind from birth. His hobby is electronics and he builds all sorts of things, relying on written descriptions of the circuits. Sometimes he is helped by having an integrated circuit mounted on a larger printed circuit board as a sub-mount, but apart from that he is self-reliant. It was with Clive in mind that a rather old digital voltmeter (using r.t. logic) was bought with the idea that it could be used to give an audible output. The meter could be used not only in his hobby activities but also in his 7th form physics experiments and later in his university studies.

The voltmeter is conventional in that it has three digits with an over-range 1 and an automatic polarity indication. Overloading results in blanking and an X display on a Nixie tube. It seemed that the problem was that of converting the parallel display, where all the digits are seen at once, to a serial presentation, where only one figure is seen at a time. I believe that a device which announces the digits orally is available, but this is expensive and difficult for the lone worker to make. The information inside the voltmeter is, of course, in binary form and there seemed to be no reason why this should not be suitable for direct communication with the user, if translated into suitable sound and presented bit by bit. There are several possibilities: changing note length, note pitch, or note quality. The first method is used in Morse code but would

possibly be confusing in this new application, unless the five-bit Morse numerals themselves were used. These are rather cumbersome and would present difficulties in decoding. The translation of a binary 1 into a high pitched note and a 0 into a low pitched note seems natural and has proved acceptable in practice. If the X, +, - and over-range 1 can be combined into one digit then we have four 4-bit digits to convey, in addition to the decimal point, which suits the capability of a 16 to 1 multiplexer very well. This, as many will know, is an i.c. with an output which can take up the state of any one of sixteen inputs, as selected by the binary number on four address pins. It was found possible to invent a simple code for the prefix digit, thus:

> +0 1 1 0 0 -0 1 0 1 0 +1 1 1 0 1 -1 1 0 1 1 X 1 1 1 1


Measuring instrument being used by Clive, an electronics hobbyist who has been blind from birth.

All of these are binary numbers greater than 9, so there is no possibility of confusion with other digits.

The multiplexer is made to select each of its 16 inputs in turn by means of a binary counter connected to its address pins. The counter is operated by a multivibrator (two monostables) working continuously.

We now come to a point where two distinct design approaches are possible. There must be pauses between the digits, a long pause at the end of each reading, and extra pauses to enable a brief "decimal point" pulse to be inserted at the correct point between digits. These delays can be provided either by monostables, which switch off the counter for a period, or they can be arranged to span a given number of counter pulses. The latter method uses a fully digital system. There are advantages and disadvantages to each system, but I was attracted by the simplicity and flexibility of the monostable method because it was difficult to know in advance the exact time intervals required, and monostables offer simple and almost infinite adjustment.

The tone frequencies are provided by an LM566 voltage-controlled oscillator, the output from which is amplified by



an LM380 21/2 watt amplifier. The frequencies generated by this device depend upon the input direct voltage and the value of a capacitor connected to the i.c. It seemed to be wasteful merely to use this versatile component to give two pitches, and a circuit was devised so that the instrument could also be used for an entirely different purpose, as a bridge null-detector. In the latter application the suitably amplified out-of-balance voltage from almost any bridge circuit is used to alter the frequency. (A bridge rectifier circuit gives a rise in pitch for both positive and negative input voltages.) In the digital application a fixed voltage is switched in and the multiplexer is used to change the capacitor values.

Clive had no difficulty in learning the code. A speed control was fitted, and it was not long before new timing capaci-

tors had to be provided to allow him to work faster. The rather strange warbling note gave rise to the name "Bellbird," bearing some resemblance to the song of that New Zealand bird.

I consider that sighted workers may have a use for such a machine, as it enables one to concentrate on the

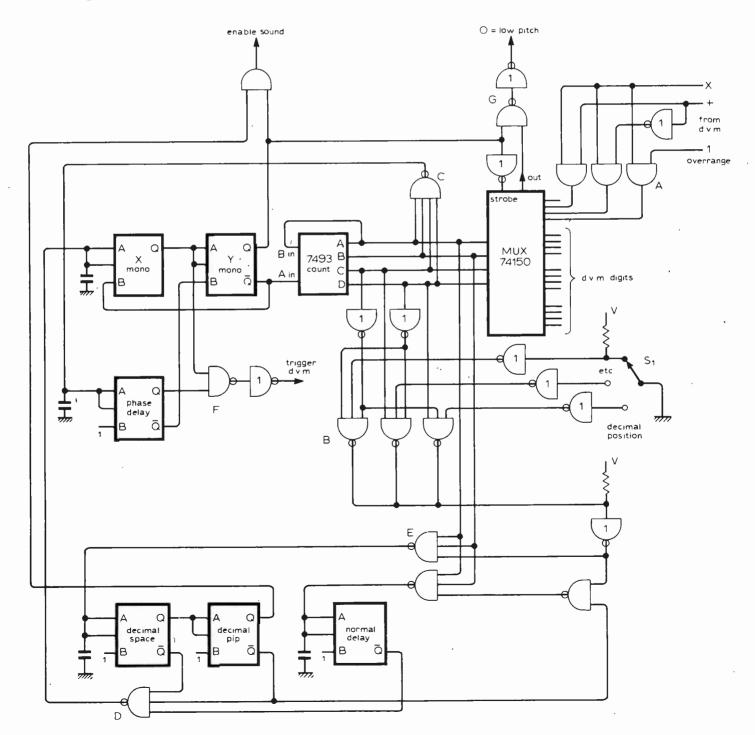
Fig. 1. Digital circuits for translating a measured voltage, represented by the digits within the digital voltmeter, into a series binary code suitable for triggering a circuit (see Fig. 2) to produce audible low/high pitches. Spaces between numbers and readings are also produced by these circuits, together with a decimal point when required.

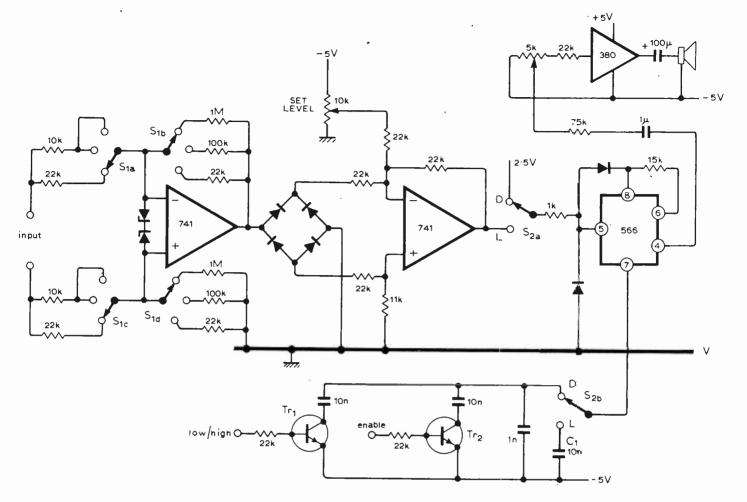
circuit under test instead of dividing attention between that and a meter reading.

Circuit description

For clarity, the digital circuit diagram (Fig. 1) omits power supplies, irrelevant connections, and timing resistors and capacitors. The various delay i.c.s are all type 74121, though dual devices could be used. Doubtless improvements could be made, not least of which would be the avoidance of "glitches" caused by race conditions, which are the reason for small capacitors on the A inputs.

Monostables X and Y, operating as a multivibrator, cause the binary counter 7493 to select each of the voltmeter digits in turn to be presented at gate G. The OR gates A provide the prefix code already discussed. The action of the multivibrator is interrupted by gate D,





which operates whenever the "decimal space" "decimal pip" or "normal delay" monostables fire. Gates B control these in the following way: with S1, the decimal point switch inside the voltmeter, in the position shown, the wired-OR output from gates B goes to logical 0 on a count of C = 0, D = 0. In the mid position the output goes to 0 on C=1, D=0 and in the bottom position on C=0, D=1. The A and B lines of the counter output are connected, as well as the inverted B gates output, to gates E. It will be seen that the upper gate fires the decimal-point delay on a count of 0011, 0111 and 1011 in the three switch positions mentioned. This will put the decimal delay after the prefix, first or second digits respectively. When the decimal delay monostable finishes its pulse it triggers the decimal-pip monostable, which takes over the job of arresting X and Y and sends a signal to the sound enable gate.

The lower gate E is operated, giving normal delay, whenever the A and B lines are high and the B gates output is also high, provided that the decimal-pip monostable has not fired. This means that it is triggered at the end of digits when the decimal point signal is not given. At the end of the whole cycle or phrase a count of 1111 forces the output of gate C low, thus firing the phrase-delay monostable and operating gate F to send a trigger signal to the voltmeter, which luckily has provision for this external control of its cycle. It is possible that spurious readings would

Fig. 2. Bridge-indicator and sound circuit. Switch positions D enable the circuit to be used in the digital voltmeter mode, the v.c.o. LM566 producing a low pitch for an input binary "0" and a high pitch for an input binary "1". Switch positions L enable the circuit to be used as a bridge null-detector, the null point being at the point of lowest pitch.

be obtained with some meters if the outputs were multiplexed while they were half way through their cycle. In the Bellbird system the digital voltmeter measures only between phrases.

It will be noticed that if there is no connection at S_1 no decimal point indication is given.

Bridge indicator and sound circuit

Referring to Fig. 2, S_{2a} connects the input of the voltage controlled oscillator to either the amplified out-of-balance voltage or to a fixed 2.5V potential, to give the two modes of operation. At the same time S_{2b} connects the oscillator to either C_1 , for linear operation, or a circuit controlled by Tr_1 and Tr_2 for the voltmeter application. Safety diodes protect the LM566 from negative inputs, which could result from failure or wrong connections in the previous circuits. Two type 741 operational amplifiers perform the tasks of amplifying input signals with gains of 1, 10 and

100, selected by S₁, and adjusting the d.c. output level to give a suitable range of tone. The input to the first 741 is protected by two 5V zener diodes. A rectifier bridge ensures that when the output from the first 741 goes either positive or negative from zero the oscillator input voltage, and therefore the tone, will rise. This bridge should be constructed with germanium diodes to avoid a large "dead zone" caused by the higher forward voltage of silicon types.

The switching circuit enables one or two capacitors to be connected to the oscillator, giving high and low audible tones

The audio circuit is as simple as possible: the a.c. component from LM566 is attenuated by a volume-control potentiometer before being fed to the LM380 amplifier. The loudspeaker coupling capacitor need not be of a high value since no low tones are required.

In use no special difficulties were noted. In linear operation the null point was obtained by listening for the point of lowest pitch. Greater sensitivity was obtained by adjusting S₁ and 1mm discrimination could easily be obtained on a metre bridge experiment. In the digital mode, as already noted, the learning process was fast. Sighted pupils were also interested, and as they had already some knowledge of binary code they were able to translate for themselves, though at a slower rate. After practice, of course, recognition of the "digit pattern" occurs, as with Morse code.

World of Amateur Radio

Ladder crystal filters

Although the h.f. transceiver market continues to be dominated by Japanese firms there are signs that the Americans are fighting back by concentrating on innovation in all-solid-state designs. Technically, one of the most interesting of the current designs would appear to Atlas 210 based on the semiconductor circuitry by Lester Earnshaw, formerly ZL1AAX. This compact unit also includes a high-grade eight-pole ladder filter designed by Bob Crawford; this is claimed to have an ultimate rejection, when installed in the equipment, better than 130dB, a bandwith of 2700Hz at -6dB, 4300Hz at -60dB and 9200Hz at -120dB. Centre frequency is 5.52MHz.

Traditionally most of the crystal bandpass filters used by amateurs have been based on the half-lattice configuration but with the increasing use of filters between 5 and 10.7 MHz the ladder configuration has become extremely attractive, not only for manufactured units but also for home constructors. The French amateur J. Pochet, F6BQP, has shown in Radio-REF how very attractive s.s.b. filters with centre frequencies between 8 and 10 MHz can be readily constructed using a handful of identical-frequency crystals plus a few 10% tolerance capacitors, eliminating the need for carefully spaced crystal frequencies found in the lattice configurations. A four-crystal unit can provide an ultimate rejection of about 95dB with a ripple (when correctly terminated) of only 0.8dB and an insertion loss of 1.4dB. His measured bandpass characteristics are 2050Hz at -6dB, 5200Hz at -40dB and 6950Hz at -50dB, though rather steeper sides can be achieved at some cost in extra ripple.

Licence facts and figures

The Home Office is to introduce next year a new, comprehensive form of British amateur licence document that will cover all modes of operation and types of transmission, including fixed, mobile and hand-held operation, facsimile, slow-scan and "fast" TV, etc. An annual charge of about £5.50 is likely to be made for this form of licence but the

document will reduce the present need for special letters of permission and additional licences. A draft is currently with RSGB for comment.

Of more than 30 v.h.f. and u.h.f. "repeater" stations now licensed in the UK, about 20 are operational. Recent additions include Luton, Weymouth with Dover, Bushey, Cheshunt, Brighton, Birmingham and Margate expected this summer.

An investigation into the interference problems experienced by amateurs made by the RSGB Interference Committee indicates that many cases are solved by amateurs without intervention by the Post Office. The average amateur, it found, has a more than 80% chance of experiencing tvi problems but a 50% chance of curing these simply by the fitting of external filters. The Post Office is involved in less than 15% of the cases of interference to radio reception. Interference to audio equipment is becoming an increasing problem, and in 33% of cases it was found necessary to modify the equipment internally, 18% externally. The report stresses that the manufacturers of domestic equipment could do more to make their equipment less susceptible to strong r.f. fields.

The number of amateur licences issued by the FCC in the USA at the end of February was 263,896, including 24,154 novice; 51,664 technician; 25,633 conditional; 80,313 general; 67,636 advanced; and 14,149 "extra." As an instance of American "incentive" licensing, Ted Karas, WB3ZEA was licensed as a novice on March 11, 1975; passed his general/advanced examinations on August 8, 1975, and his "extra" examination on March 19, 1976 — while still only 13 years of age.

U.h.f., v.h.f. long delay echoes

Two amateurs working on moonbounce (earth-moon-earth) systems have reported hearing additional echoes one or two seconds later than the usual moon returns. Hans Lohmann Rasmussen, OZ9CR, in Denmark first heard such echoes in the summer of 1974, about 2 seconds after hearing his e-m-ereturn on 1296MHz when using 500 watts c.w. and a 26ft diameter parabolic dish aerial. Alan Goodacre, VE2AEJ, has also reported weak unexplained echoes on 144MHz moonbounce signals about a second after the normal return.

Statistics on the use of the Oscar amateur space satellites put the number of amateurs who have used these facilities as: USA 997; West Germany 315; England 172; France 170; Japan 136. On 432MHz, however, the order becomes: West Germany 146; USA 114; England 58; and France 41. During recent Oscar low-power tests stations using as little as 500mW to a dipole successfully worked through the satellite.

21 years of GB2RS

The first news bulletin broadcast from GB2RS for radio amateurs was made by Frank Hicks-Arnold, G6MB, on September 25, 1955. The weekly, Sunday morning, broadcasts have continued: regularly ever since and are now made on 3.5MHz and 144MHz. For many years the 3.5MHz newsreader for south-east England has been Arthur Milne, G2MI, on 3600kHz at 9.30 a.m. It is perhaps the only "interactive" news broadcasts to be made in the UK with listeners able to contact the newsreader (using his own callsign) immediately after the bulletins. As the British amateur licence is specifically limited to two-way communication, special authorisation is needed for this service and the scripts are subject to vetting by the Home Office Radio Regulatory

In brief

The special American-style callsign "WG1JFK" was used from Runnymede on July 4 to mark the American bicentenary . . . The remarkable weather of June was notable for frequent Sporadic E conditions - these occurred almost daily on 21MHz and included several 144MHz "openings" to Eastern Europe . . . Limits may be imposed on local-oscillator radiation from amateur and Citizens' Band receivers capable of tuning between 26 and 30MHz. This follows checks on spurious radiation from CB equipment that showed that many equipments were not reaching the specified limits . . . An amateur "moonbounce" station is expected to operate from Barranquilla, Colombia, South America during August. It will be on 432.040MHz using high power and a portable 16-element Yagi aerial . . . Some 178 delegates attended the third All India Amateur Radio Convention in Madras recently. Indian amateurs expect that amateur equipment will increasingly be limited to home-made and Indian-made units, presumably due to currency problems ... During 1975 the International Amateur Radio Union issued 1658 "worked all continents" certificates including 760 endorsed for s.s.b. operation, 13 for slow-scan television, 6 for r.t.t.y., 44 for 3.5MHz-only and 24 for 1.8MHz only. 35 "five-band" certificates and one "six-band" certificate were issued . . . The hourly propagation forecasts at 18 minutes past the hour are no longer being made on the standard frequency transmission of WWV...A new publication by Plessey Semiconductors - "SL600 series transceiver applications" by Brian D. Comer gives ideas for building simple and multimode s.s.b. f.m. and a.m. transceivers using the SL600 series of integrated circuits, including the use of r.f. compression, voice-operated switching, noise blanking and incorporating the Anzac MD108 double balanced mixer.

PAT HAWKER, G3VA

New Products

Low-cost oscilloscope

A low-cost single-beam oscilloscope, suitable for use at frequencies up to 8MHz, has been introduced by Alcon Instruments Ltd. The P73, which is intended for educational or service applications where bandwidths rarely exceed 6MHz, is designed for simplicity and reliability. A differential comparator i.c. provides synchronization even with weak h.f. signals, an f.e.t. circuit gives an input impedance of $1M\Omega$ at 30pF, and attenuators provide sensitivity ranging from 30mV/div to 30V/div in I, 3 and 10 steps with an accuracy of \pm 5% and rise-time of less than 0.05 ns. The horizontal amplifier has a bandwidth of from 3Hz to 700kHz, an input impedance of $10M\Omega$ at 30pF and a sensitivity of 0.25Vpeak. The instrument, which measures 225 imes 300 imes125mm and weighs 3.7kg, costs £124 (incl. VAT) complete with probe and handbook. Alcon Instruments Ltd, 19 Mulberry Walk, London SW3 6DZ.

WW 301 for further details.

Coaxial relays

A series of r.f. coaxial relays with high sensitivity at low operating power can handle up to 150 watts of r.f. power. The 122 series by Diamond H. Controls Ltd offers a variety of single and dual coaxial switching capabilities. They are available with contact configurations .up to 2p.d.t. 4p.d.t. or 8p.s.t., normallyopen. A supporting range of coaxial relays offer a wide variety of alternative r.f. contact combinations. The series can additionally be equipped with auxiliary contacts, external to the relay's integral r.f. cavity, and these contacts are rated at up to 10A. Control of the relays may be effected by either a.c. or d.c. power supplies. Diamond H. Controls Ltd, Vulcan Road North, Norwich NR6 6AH.

WW 302 for further details.

Photosensor uses two-colour l.e.d.

An infra-red pulse modulated beam provides immunity to ambient light up to 10klx and sunlight to 30klx in the Omron photosensing switch. It is claimed to sense any type of material, including transparent glass or cellophane. The two-colour l.e.d. indicator shows red when an input signal is received and then changes to green when the value of the signal reaches twice the operating level. This unique feature is said to guarantee fully stable operation during the life of the device, despite any change in the external operating conditions, particularly where sensitive settings are involved. A variety of models in the E3N series are available from stock for use across setting distances of up to 30 metres.

Both reflex and separate receiver and transmitter types are available, with an aluminium housing using 'O' ring seals to be oil and water tight. Operation is from 24V directly to the switch or from 110/240V mains through a series of compatible amplifiers with instantaneous, single shot or on/off delay functions. Service life is claimed to be typically 100,000 hours. Prices start at £50 for a reflex-type switch. IMO Precision Controls Ltd, 349 Edgware Road, London W2.

WW 303 for further details.


Low-pass active filter


A low-pass three-pole active filter, available from Analogic Ltd, is intended for processing sensitive low-level signals for integrating analogue-to-digital converters or data-sampling systems requiring precision l.f. passband filtering in the presence of extremely low offset and noise voltages. The MP230 has a flat passband from zero to the -3dB cut-off frequency and then a roll-off of 60dB/decade beyond the cut-off point. The filter, which is available with cut-off frequencies of 0.5, 1, 2, 3.3 and 100Hz, has a maximum low offset voltage of 2μV, a low output noise of 1.4µV p-p and passes an input voltage of $\pm 10V$ with a gain of unity $\pm 0.01\%$ at d.c. Analogic Ltd, The Centre, 68 High Street, Weybridge KT13 8BN.

WW 304 for further details.


Surveillance receiver

A compact panoramic receiver has been introduced by Watkins-Johnson International for surveying the 20 to 500MHz frequency band. The WJ-7332 presents a





WW 302



WW 303

10 × 8cm dual-trace logarithmic-vertical-scale display of signal activity in any double-octave band of the range. Tuning is provided by two VH series tuning heads, plugged into the main frame, which can be operated separately or sequentially. The centre frequencies and sweepwidths are adjustable and, to optimize the resolution, two i.f. bandwidths are provided, the narrow bandwidth being selected automatically when the sweepwidth is set below 20MHz. For reference and security purposes a trace marker system, which can be driven by b.c.d. information, is incorporated. Watkins-Johnson International, Shirley Avenue, Windsor, Berkshire, SL4 5.JU.

WW 305 for further details.

Military Avometer

A military version of the Avometer Model 8, known as the Test Set Multirange No. 1 mk2, comprises a Model 8 instrument with minor changes in a special carrying case with leads, prods, clips and an instruction booklet. This Test Set has been approved for military use following extensive and exacting tests by the Ministry of Defence and has been allocated a NATO stock Number. The instrument in the Test Set differs from the standard Model 8 only in respect of two labels and one tiny metal part. The industrial user thus gains the additional reassurance of knowing that the instrument has passed the Ministry of Defence tests, and the Ministry and the taxpayer avoid paying the higher price associated with a special design. Avo Ltd, Archcliffe Road, Dover, Kent CT17 9EN.

WW 306 for further details.



Frequency counter

A 200MHz frequency counter, the TC12, has been added to the range of equipment manufactured by Telford Communications. The timebase comprises a high-stability 1MHz crystal clock generator and a series of divideby-ten dividers for gate times of 1ms and 1s, giving counts down to 1Hz using either input. A front-panel l.e.d. indicates correct clock operation and the crystal stability, which is rated at 0.05% between 0°C and 60°C, can be improved by an optional crystal oven. Output markers of 1MHz, 100kHz and 10kHz are provided on the rear panel. The TC12 has a sensitivity of 20mV, a h.f. input impedance of $10k\Omega$ and a v.h.f. impedance of 50 or 75Ω . The display consists of seven-segment minitron units (l.e.ds to order) and is fully buffered. Telford Communications, 78B High Street, Bridgnorth, Salop, WV16

WW 307 for further details.

Low-light-level camera tube .

A high-sensitivity c.c.t.v. camera tube, the Newvicon, is claimed to be up to 20 times more sensitive than a standard vidicon and twice as sensitive as a silicon vidicon. The tube, which is intended for surveillance and security applications, is claimed to operate satisfactorily where the viewed scene is illuminated at a "dim twilight" level of one lumen/m and with almost zero blooming when a highlight is met. This performance is obtained using a heterojunction photoconductive target composed of cadmium and zinc tellurides. Three versions of the Newvicon are

available; types XQ1274 and XQ1440 are magnetically deflected and focused and type XQ1275 is magnetically deflected but electrostatically focused. Resolutions for the XQ1274, XQ1275 and XQ1440 are 650, 600 and 800 lines respectively, spectral response is 750nm max; cut-off is 900nm and heater consumption is 95mA at 6.5V. Mullard Ltd, Mullard House, Torrington Place, London WC1E 7HD.

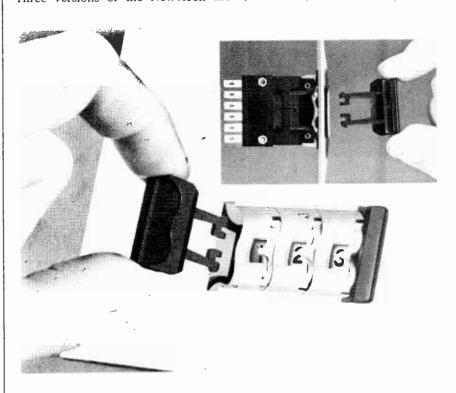
WW 308 for further details.

Thumbwheel-switch mounts

The Fast-mount hardware system, provides instant panel mounting for thumbwheel switches without the use of tools, screws, nuts or washers, and is made by Electronic Engineering Corporation of California. The system is designed for the EECo thumbwheelswitch series' 1776, 1976 and 5000/6000 and will accommodate panel thicknesses from 1/16in to 1/8in. The dimensions permit the Fast-mount to be fitted where standard mounting systems have previously been used, enhancing the appearance by eliminating front-panel screws. Waycom Ltd, Wokingham Road, Bracknell, Berkshire, RG12 1ND. WW 309 for further details.

Instrumentation tape recorder

Hewlett Packard have introduced a four-channel version of their eight-channel instrumentation recorder, model 3968A. The four-channel tape recorder, model 3964A, has all the



ww 309

features of the 3968A and can record and reproduce continuous data on 1/4in tape with six tape speeds from 15/32in/s to 15in/s. Features of the recorder, which is designed to meet the needs of the researcher and the o.e.m. user. include remote control and status of all tape speeds and operational modes. internal a.c./d.c. calibrator, tape/tacho servo mode and flutter compensation. In addition to recording data, channel 2 may be interrupted for voice recording using the microphone and speaker included. The user may choose either direct or f.m. recording or a combination of the two by selecting appropriate plug-in cards. F.m. recording is from zero to 5kHz with a signal-to-noise ratio of 48dB at 15in/s. Direct recording is from 50Hz to 64kHz with a signal-tonoise ratio of 38dB. Equalization and filtering for all speeds is included on each card and is automatically switched when a particular speed is selected. This recorder has many more standard features and available optional extras. Hewlett Packard Ltd, King Street Lane, Winnersh, Wokingham, Berkshire RG11 5AR.

WW 310 for further details.

Low-cost digital meter

The 3½-digit Beta multimeter from Gould Advance is portable, battery-powered and uses a 0.4in liquid-crystal display. Apart from the Motorola-designed c.m.o.s. integrated circuit, which carries all analogue and digital circuitry, the meter employs very few separate components, these being limited to three range trimmers, attenuator resistors and the power unit. The a-to-d converter is of the dual-ramp

variety for stability and contains over and under range detectors. Measurement capability is 200mV to 750V and 200µA to 2A full-scale a.c.; 200mV to 1000V and 200µA to 2A f.s.d.c., separate 10A a.c. and d.c. ranges and resistance from 200Ω to $200M\Omega$ full-scale. Common-mode rejection ratio with the battery eliminator option in use is greater than 90dB. Total power consumption is 50mW and the company say that the instrument will work for 300 hours on a set of four SP11 "C" cells. A two-year guarantee is offered and price is £99. Gould Advance Ltd, Roebuck Road, Hainault, Essex.

WW 311 for further details.

Tubular power resistors

A range of tubular wire-wound resistors, with a power range of 8.5 to 293W, has been manufactured by Erg Industrial Corporation Ltd. The resistors, which are claimed to undergo sample quality checks to BS6001, range from 1Ω to $100k\Omega$ and are available with tab connections or mounting devices. Some of the resistors are approved to BS415 and BEAB safety requirements. Two types of coating are offered with these resistors; a smooth inorganic glassbonded material which is highly refractive, strong and resistant to impact or abrasion, or a silicone resin coating which provides a low-cost humidity protection. Erg Industrial Corporation Ltd, Luton Road, Dunstable, Bedfordshire LU5 4LJ.

WW 312 for further details.

V.h.f. tunerhead

The EF5800 is a precision v.h.f. tuner head designed to operate from 88 to 108MHz. Manufacturers specification for model HQ are a typical power gain of 37dB, noise figure of 7.8dB, image rejection of —97dB (referred to a 1µV input), i.f. bandwidth of 300kHz (-3dB), tracking (88-104MHz) within 2.5dB, and a thermal stability of 6kHz/deg C (25—55). The makers say that certain aspects of the performance may be tailored to customers requirements.


The circuit uses six tuned stages symmetrically arranged in a case measuring 145 x 70 x 24mm. The module is priced at around £14.50 and is available from Ambit International, 37 High Street. Brentwood, Essex.


WW 313 for further details.

Perspex boxes

Glazer Plastics has informed us that they are able to supply a custom built perspex box suitable for a digital clock (as featured in this issue). The box is constructed from smoked perspex with a transparent red front panel and uses mitred joins throughout. A bottom (or top) panel is removable for access. Overall dimensions are approximately 8 \times 5 \times 3in and the cost is £10 inclusive of v.a.t. and carriage. The manufacturer also has facilities for precision machining, in production quantities, of acrylics and other plastics used in the electronics industry. Glazer Plastics Ltd, Braemar Works, Braemar Avenue, Neasden, London NW10 ODH.

WW 314 for further details.





WW 314

Two-phase function generator

Two sets of outputs, each providing sine, square and triangular waveforms are available from the Prosser D314 digitally-synthesized variable-phase function generator. The frequency range, which extends from 0.0001Hz to 1kHz, is switch-selectable in decade steps and incorporates a fine analogue control for more precise adjustment. Phase ranges can be selected by thumbwheel switches in increments of 0.1° between -180 and $+180^{\circ}$ to within ±0.05° between any two selected outputs. Each output has a peak amplitude of ±10V and can be independently controlled by a coarse attenuator providing steps of 10, 20, 30 and 40dB. Separate controls give fine attenuation adjustment from 20% to 100%. Half or quarter cycles, starting at either the peak or zero, may be selected by push button. Prosser Scientific Instruments Ltd, Lady Lane Industrial Estate, Hadleigh, Ipswich, Suffolk, IP7 6DQ.

Solid State Devices

WW 315 for further details.

Names of suppliers of devices in this section are given in abbreviation after each entry and in full at the end of the section.

Dual-tracking regulators

The RC4194 is a dual-tracking voltage regulator designed to provide balanced or unbalanced positive and negative output voltages which can be adjusted by a single external resistor simultaneously between the limits of ±50mV and ±32V. This device, which has built-in current limiting and thermal shutdown, can supply output currents of up to ± 200 mA on its own, and several amperes when used with external power transistors. Typical line and load regulations for the RC4194 are 0.02% and 0.001% respectively with a temperature coefficient of 0.003%/ deg C and an output tracking capability better than 2%. The tracking deviation can be adjusted to zero. A similar device, the RC4195, is also available and offers fixed dual-tracking regulated outputs of $\pm 15V$ for maximum currents of ± 100 mA. Both the RC4194 and RC4195 are specified for 0 to +70°C, but RM4194 and RM4195 are available for use from -55 to + 125°C.

WW 316

Raytheon

Receiver i.cs

Three integrated circuits from Hitachi have recently become available in the UK. Type HA1137, an i.f. sub-system, is

pin-compatible with the CA3089E, and offers $15\mu V$ for 3dB limiting, signal strength and tuning meter facilities, a.f.c. mute and delayed a.g.c., 60dB s/n and 0.1% t.h.d.

Type HA1196 is a p.l.l. stereo decoder which provides an overall gain of six. Separation at 1kHz is typically 55dB and 42dB at 10kHz. Stereo t.h.d. is typically 0.1% at 1kHz rising to 0.15% at 10kHz. The device is suited to 12V operation and offers a threshold switching facility.

Type HA1197 is an a.m. radio device and is claimed to produce the best result a.m. will permit. Manufacturers specifications are, a maximum s/n ratio of 55dB (24.5dB with $15\mu V$ input), 0.25% t.h.d. with 30% modulation, and a 75dB a.g.c. figure of merit. The i.c. also offers a meter output.

WW 317

Ambit

Varactor diodes for h.f.

Three hyperabrupt junction h.f. diodes. KV1401, KV1402 and KV1403, have been produced by KSW Electronics Inc. for wideband tuning applications in voltage-controlled LC or crystal circuits up to 100MHz. The diodes, which are manufactured using the ion implantation process, are claimed to replace two conventional hyperabrupt diodes. The KV1401 offers Q values from 75 to 140 at 10MHz, more than twice that of the MV1404. Both the KV1402 and the KV1403 have Q values from 200 to 700 at 1MHz, the KV1402 meeting the specifications of two MV1404 diodes operated in series. Frequency ratios as high as 4:1 are offered with these diodes using a capacitance of 57pF at 2V. Other features include large capacitance ratios, closely specified capacitance/ voltage curves and a linear frequency performance over the tuning range 1.5 to 4V.

WW 318

Intime

High-voltage transistors

A series of germanium power transistors, the 2N1157-2N1157A family, has a peak current capability of 40A and can handle up to 80V. The p-n-p transistors are available from Germanium Power Devices Corporation in the standard MT-7 package.

WW 319

GPD

Low-noise op amp

A low-noise operational amplifier, designated type TDA1034, has a 10MHz bandwidth and an output drive capability of 10V r.m.s. into a 600Ω load. This general purpose amplifier has a noise figure of 0.9dB, a slew rate of $13V/\mu s$, and is internally compensated for gains of at least three. An external capacitor, if used to optimize the frequency response, enables the amplifier to be used for a wide range of applications such as studio and recording equipment and telecommunication systems.

WW 320

Mullard

C.m.o.s. clock circuits

Two c.m.o.s. clock circuits, the ICM7051A and the ICM7051B, have dividers, output drivers and over-voltage protection circuitry on single chips and operate from a 4.19MHz crystal. The ICM7051B has 23 divider stages, which allow division down to 0.5MHz, and drives a bridge output providing a 31.2ms pulse at 1Hz for stepper motor applications. The ICM7051A has 16 divider stages providing a 64Hz square wave output for synchronous motor applications. Both circuits have protected inputs and outputs and characteristics may be modified using metal masks.

WW 321

Intersil

Power Darlingtons

Three ranges of fast-switching monolithic power Darlingtons have been announced by International Rectifier Ltd. Types IR6000 to IR6002, IR6060 to IR6062, and IR6251 to IR6253 have $I_{\rm cc}$ and $V_{\rm ce}$ ratings of 15A and 500V, 20A and 450V, and 10A and 500V respectively. The transistors, which offer maximum gains of 40 at $I_{\rm cc}({\rm max})$, are triple diffused high voltage devices each incorporating stabilizing resistors and a fast-switching diode. Each transistor is housed in a TO-3 case.

WW 322

International Rectifier

Microprocessor r.a.m.

The HM-6551 c.m.o.s. 256 x 4 r.a.m. has been optimised for microprocessor use. This r.a.m., which has three-state latched outputs, an on-chip address register and an access time of 285ns(max) is suitable for microprocessors or other small memory applications. It exhibits a low power consumption of 15 µW/bit at 1MHz and, though designed to operate at $V_{cc} = 5V$, data can be retained with $V_{cc} = 2.2V$ with a correspondingly low consumption of 50nW/bit. The HM-6551 is packaged in a 22-lead d.i.l. package.

WW 323

GDS

Ambit International, 37a High Street, Brentwood, Essex.

GDS Sales Ltd, Michaelmas House, Salt Hill, Bath Road, Slough, Bucks.

Germanium Power Devices Corporation, P.O. Box 65, Shawsheen Village Station, Andover, Maryland, USA.

International Rectifier (GB) Ltd, Hurst Green, Oxted, Surrey.

Intersil Incorporated, 8 Tessa Road, Richfield Trading Estate, Reading, Berkshire.

Intime Electronics Ltd, 8 High Street, Maldon, Essex.

Mullard Limited, Mullard House, Torrington Place, London WC1E 7HD.
Raytheon Semiconductor, The Pinna-

cles, Harlow, Essex, CM19 5BB.

Make it with MAPLIN ELECTRONIC COMPONENTS WIDE RANGE·HIGH QUALITY-FAST SERVICE






We stock all the parts for this brilliantly designed synthesiser, including all the PCB's, metalwork and a drilled and

printed front panel, gizing a superb professional finish. Opinions of authority agree the ETI International Syntmesiser is technically superior to most of today's models. Complete construction details in our booklet now available price £1.50, or send SAE for specification.





BUILD IT YOURSELF... IN STAGES

Get started with a 49 note instrument features tremulant and reverberation. ideal to learn on. Leaflet MES 51. Price 15p gives full details to build this complete instrument.

Extend the range of MES 51 by adding another keyboard and several new tone colours. Leaflet MES 52. Price 15p also shows how to use 61 note keyboards.

Fully controllable attack and delay controls (normally found only on the most expensive organs), up to seven footages on each keyboard, up to 70 controls including drawbars, and a 13 note pedalboard, make up the additions described in the step-by-step 32 page instruction leaflet MES 53. Price 35p



- Automatic voice operated fader
- Belt drive turntables
- Monitor facilities (Headphones and VU meter)
 Sound operated light show plus many other advantages

Full details in Sept. / Oct. editions of this magazine

Send for our leaflet MES 41, giving full details for construction. Price 20p Soon you'll be the Deejay everyone wants at their party





A really superior high quality stereo graphic equalizer featuring 9 octaves per channel. We stock all the parts [except woodwork including the metalwork drilled and printed. 15p brings you a reprint of the article.



This is a fully constructed and tested electronic clock module as illustrated. Data sheet supplied. Simple to connect to alarm and your battery/mains radio. Smart case available shortly. Data sheet available separately. Please send SAE.

- Bright 4 Digit 0.5" Display
- Flashing Colon (1Hz) Switch for Display Seconds Alarm Set Indicator
- P.M. Indicator
- Power Failure Indicator
- Shooze Timer
- Time can be set accurately to
- within one second

Leading Zero Blanking

SIMPLE ALARM KIT — £9.38 ALARM CLOCK KIT — £10.99
ALARM CLOCK & RADIO CONTOLLER KIT — £11.51
SMART PLASTIC CASE with fully punched chassis — £2.49
Please send SAE for our Clock tala sheet

Get our FABULOUS NEW 1977/78 CATALOGUE PUBLICATION DATE OCT. 28. 1976 ON APPROVAL

All new

Completely re-written

Hundreds of new lines.

Lots of exciting new projects to build — PRICE 50p

SEND NO MONEY NOW Overseas send 8 International reply coupons.

JOIN OUR MAILING LIST NOW!

Published every two months our Newsletter gives full details of our latest guaranteed prices.

Send just 30p towards cost of postage and well send you the next six issues as they at published. (A 5p voucher is sent with each newsletter which may be used on purchases

SAVE ££'s ON SPECIAL OFFERS! DETAILS OF NEW PROJECTS **AND NEW LINES**



MAPLIN ELECTRONIC SUPPLIES

All mail to P.O. Box 3. Rayleigh. Essex SS6 8LR Shop: 284 London Road. Westcliff-on-Sea, Essex (Closed on Monday). Tel. Southend (0702) 44101

Please rush me a copy of your brand new 1977/78 catalogue the instant it is printed (Oct. 28th, 1976). Only if I am completely satisfied that it s worth every penny will I send 50p within 14 days of receipt. If I am not satisfied I may return the catalogue to you within 14 days without obligation. I understand that I need not purchase anything from your catalogue should I choose to keep it.

NAME

ACRESS

If you do not wish to cut magazine, write your request for catalogue on scaprate sheet 1975/76 GREEN COVER CATALOGUE STILL AVAILABLE PRICE 40p



Eddystone Model 990R professional


VHF receiver

Designed for fixed or mobile point-to-point service or for broadcast monitoring, this solid-state single-conversion VHF receiver is finding increasing use in other professional applications such as the meteorological service, radio astronomy, aerial investigations, civil aviation and in radio laboratories.

Continuous coverage is provided from 27 MHz to 240 MHz for CW, AM and FM reception, with exceptional stability and sensitivity. A crystal filter to suit 12.5 kHz, 25 kHz or 50 kHz channel spacing can be supplied to suit customer requirements; and output is available for panoramic display



DCA NO. 10D/CA/5967



Alvechurch Road, Birmingham B31 3PP, England Telephone: 021-475 2231. Telex: 337081

A GEC-Marconi Electronics Company.

An inside...



...outside



.look at Celestion Hi-Fi speakers

the sound to be experienced!

Celestion	
00.000.0	

Please send me full d	details of the range and i	ntorm me or nearest stockists.
-----------------------	----------------------------	--------------------------------

Name. Address

Rola Celestion Limited, Ditton Works, Foxhall Road, Ipswich, Sulfolk IP3 8JP Telephone Ipswich (0473) 73131 Cables Voicecoil Ipswich, Telex 98365

W 12

Get a great deal from **Marshall's**

A. Marshall (London) Ltd Dept: WW 40/42 Cricklewood Broadway, London NW2 3ET Tel: 01-452 0161/2 Telex: 21492

& 85 West Regent St Glasgow G2 2QD Tel: 041-332 4133 & 1 Straits Parade Fishponds Bristol BS16 2LX Tel: 0272 654201/2

& 27 Rue Danton Issy Les Moulineaux Paris 92 Call in and see us 9-5.30 Mon-Fri 9-5.00 Sat Trade and export enquiries welcome New Catalogue price 40p (30p to callers)

OUR RANGE COVERS OVER 7,000 ITEMS THE LARGEST SELECTION IN BRITAIN TOP 200 IC'S, TTL, CMOS & LINEARS

CA3020	A 1 45	I CD4511 1.70	I SL610C :	2.35	SN7470	0.32	SN74174 1.06	TBAB10 1.28
CA3028		C04516 1.54		2.35	SN7472	0.26	SN74175 0.94	TBA820 1.02
CA3035	1.35	CD4518 1.38		2.35	SN7473	0.30	SN74176 0.86	TBA920 1.79
CA3046	0.73	CD4520 1.38	SL620C 3	3.50	SN7474	0.30	SN74180 1.23	TBA990Q 3.00
CA3048	2.15	LM301AH 0.47	SL621C :	3.50	SN7475	0.40	SN741B1 2.58	TCA160C 1.85
CA3052	1.62	LM308N 1.17	SL623C !	5.75	SN7476	0.36	SN74190 1.33	TCA420A 1.90
CA30891		LM309K 1.80		4.00	SN7480	0.45	SN74191 1.33	TCA720 3.40
CA30900		LM380-8 0.98		0.16	SN7481	1.10	SN74192 1.18	TCA750 2.45
CD4000	0.20	LM381AN 2.07		0.16	SN7482	0.67	SN74193 1.13	TCA800 3.25
CD4001	0.20	LM702C 0.75		0.16	SN7483	0.92	SN74196 1.81	UAA170 1.50
CD4002	0.20	LM709		0.16	SN7484	0.85	SN74197 1.81	UAA180 1.50
CD4006	1.16	105 0.38		0.18	SN7485	1.25	SN74198 2.04	80iLSKT 0.14
CD4007	0.20	80 L 0.40		0.18	SN7486	0.29	SN74199 2.04	140ILSKT 0.15
CD4008	0.97	14DIL 0.40		0.51	SN7490	0.43	SN76003N 2.36	160ILSKT 0.16
CD4009	0.57	LM710 0.45		0.51		0.68	SN76013N 1.50	
CD4010	0.57	LM723C 0.60		0.18		0.43	SN76023N1.50	
CD4011	0.20	LM741C		0.18		0.43	SN76033N2.50	DIN PLUGS 14p
CD4012	0.20	T05 0.38		0.15		0.74	TAA263 1.25	DIN CHASSIS
CD4013	0.59	80IL 0,38		0.25		0.59	TAA300 2.67	SOCKETS 10p
CD4014	1.01	14DIL 0.40		0.40		0.78	TAA310A 1.50	3-way, 4-way.
CD4015	1.01	LM7470N 0.78		0.43	SN74100 SN74107		TAA320A 1.15	5-way 180°.
CD4016	0.56	LM748 80il 0.44		0.43	SN74107		TAA350A 2.48	5-way 240° and
CD4017 CD4018	1.01			0.26	SN74118		TAA550 0.60 TAA560 1.60	6-way speaker.
CD4018	0.57	14DIL 0.41 LM3900N 0.55		2.26	SN74119		TAA560 1.60 TAA570 2.30	High quality
CD4019	1.12	LM7805P 1.39		0.27	SN74121		TAA611C 2.25	4in box-jointed
CD4020	1.01	LM7812P 1.39		0.16	SN74123		TAA621 2.15	tools
CD4021	0.97	LM7815P 1.39		0.27	SN74141		TAA661A 1.32	Side cutters
CD4022	0.20	LM7824P 1.39		0.35	SN74145		TAA661B 1.85	£2.80. Flat nose
CD4024	0.79	MC1303L 1.44		0.35	SN74150		TAA661C 1.32	pliers £2.40
CD4025	0.20	MC1310P 1.91		0.16	SN74151		TAA700 3,91	Round nose
CD4027	0.56	MC1330P 1.35		.76	SN74153		TAA930A 1.00	pliers £2 50.
CD4028	0.91	MC135IP 0.87	SN7442 0	.55	SN74154	1.29	TAA930B 1.05	Snipe nose
CD4029	1.17	MC1466L 3.95		.94	SN74155	1.20	TA0100 1.95	piters £2.40.
CD4030	0.57	MC1469P 2.50		.86	SN74157		TBA120 1.65	Solder sucker
CD4031	2.26	MC14553 4.07		.81	SN74160		TBA510Q 2.30	£5.
CD4037	0.97	NE555V 0.48	SN7448 0	.85	SN74161	1.20	TBA520Q 2.30	Sub-miniature
CO4041	0.83	NE556 1.30		.16	SN74162		TBA530Q 2.07	toggles. 1p
CD4042	0.83	NE560 4.48		1.16	SN74163		TBA540Q 2.30	on-off 45p 1p
CD4049	0.56	NE561 4.48		.16	SN74164		TBA641B 2.50	2-way 55p. 2p
CD4050	0.56	NE565 1.30		.16	SN74165		TBA651 1.80	2-way 60p. 2p
CD4510	1.54	SL414A 2.35	SN7460 0	1.16	SN74167	3.70	TBA800 1.19	2 way c-off 70p.

LONDON, GLASGOW, PARIS AND BRISTOL IT'S OUR SERVICE THAT MAKES US GROW

POPULAR SEMICONDUCTORS

2N696	0.25	1 2N3820	0.29	AF117	0.65	f BC477	0.35	BFR79	0,24	1 TIP2955	1.00
2N697	0.16	2N3904	0.21	AF118	0.65	BC478	0.35	BFX29	0.36	TIP3055	0.50
2N699	0.55	2N3906	0.22	AF124	0.65	BC479	0.35	BFX30	0.38	TIS43	0.30
2N 706	0.12	2N4058	0.20	AF139	0.69	BC547	0.12	BFX84	0.38	ZTX300	0.15
2N708	0.21	2N4062	0.18	AF239	0.74	BC548	0.10	BFX85	0.41	ZTX301	0.15
2N916	0.43	2N4921	0.60	AF279	0.80	BC549	0.13	BFX88	0.32	ZTX500	0.15
2N91B	0.34	2N4923	0.70	AF280	0.85	BC549B	0.14	BFY50	0.30	ZTX501	0.15
2N1302	0.37	2N5245	0.29	AL102	1.50	BC549C	0.14	BFY51	0.38	ZTX502	0.18
2N1306	0.45	2N5294	0.35	BC107	0.14	BC557	0.13	BFY52	0.36	IN914	0.07
2N1308	0.60	2N5296	0.36	BC109	0.15	BC558	0.12	BRY39	0.50	IN4007	0.18
2N1711	0.27	2N5458	0.26	8C147B	0.10	BC559	0.14	ME0402	0.20	IN4148	0.07
2N2102	0.60	2N5459	0.29	BC149B	0.13	BCY70	0.25	ME0412	0.20	IN4504	0.18
2N2148	1.65	2N6027	0.45	BC157A	0.12	BCY71	0.26	ME4102	0.10	IN5408	0.40
2N221BA		3N128	0.80	BC158A	0.11	BCY72	0.24	MJ480	1.05	AA119	0.14
2N2219A		3N140	1.00	BC167B	0.12	BD115	1.20	MJ481	1.30	BA102	0.15
2N2220	0.35	3N141	0.85	BC168B	0.12	BD121	2.00	MJ490	1.05	BA145	0.19
2N2221	0.22	3N200	2.60	BC1698	0.12	BD123	2.00	MJ491	1.55	BA154	0.10
2N2222	0.25	40361	0.45	BC182	0.11	80124	2.00	MJ2955	1.00	BA155	0.12
2N2369	0.25	40362	0.48	BC182L	0.14	BD131	0.51	MJE340	0.58	BB103B	0.20
2N2646	0.55	40406	0.48	BC183	0.11	BD132	0.54	MJE370	0.68	BB104B	0.34
2N2905	0.37	40407	0.38	8C183L	0.14	BO135	0.42	MJE371	0.81	BY126	0.27
2N2906	0.28	40408	0.50	BC184	0.12	BD136	0.42	MJE520	0.65	8Y127	0.29
2N2907	0.21	40409	0.55	8C184L	0.14	BD137	0.45	MJE521	0.75	8YZ11	0.70
2N2926G		40410	0.55	BC212	0.14	BD138	0.48	MJE2955		BYZ12	0.70
2N3053	0.25	40411	2.30	BC212L	0.17	BD139	0.50	MJE3055		OA47	0.10
2N3054 2N3055	0.50	40594	0.75	BC213L	0.16	BD159	0.50	MP8113	0.45	0A90	0.06
2N3055 2N3391	0.65	40595	0.85	BC214L	0.17	BD181	1.10	MPF102	0.30.	OA91	0.06
2N3391 2N3392	0.14	40636	1.15	BC237B	0.14	80236	0.40	MPSA05	0.20	OA200	0.08
2N3392 2N3393	0.14	40673 AC126	0.73 0.37	BC239C	0.16	BO438 BF115	0.75	MPSA06 MPSA55	0.20	BY164	0.57
2N3440	0.15	AC120	0.44	BC257A	0.17	BF115	0.36	MPSA55	0.20	ST2 diac	0.20
2N3440	1.20	AC128	0.44	BC259B BC301	0.18	BF154	0.70 0.25	OC28	2.00	40669	1.00
2N3638	0.16	AC151	0.35	BC301	0.45	BF154 BF180	0.25	OC42	0.50	TIC47	0.38
2N3702	0.17	AC152	0.50	BC3078	0.20	BF180	0.36	0C42	0.50	C106D OPR12	0.65
2N3703	0.15	AC152	0.40	BC308A BC309C	0.18	BF184	0.35	TIP29A	0.75		0.70
2N3704	0.15	AC176	0.40	BC327	0.20	BF194	0.12	TIP29C	0.75	Siemens L	
2N3706	0.14	AC187K	0.40	BC328	0.19	BF196	0.13	TIP31A	0.62	Small	red.
2N3708	0.14	AC188K	0.45	BC407	0.25	BF197	0.13	TIP32A	0.75	green, ye	BIIOW
2N3714	2.45	AD161	0.75	BC408	0.25	BF198	0.15	TIP33A	1.00	24p	
2N3716	2.60	AD162	0.75	BC409	0.25	BF244	0.35	TIP34A	1.20	Large	red.
2N3771	1.60	AF106	0.45	BC440	0.45	BF258	0.49	TIP35A	2.50	green, ye 24p	llow
2N3773	2.65	AF109	0.45	BC441	0.45	BF259	0.49	TIP36A	3.55		ight
2N3789	2.60	AF115	0.65	8C460	0.55	BFS98	0.27	TIP41A	0.70	Lime 45p	gnt
2N3819	0.26	AF116	0.65	BC461	0.55	BFR39	0.24	TIP42A	0.90	Opto-couple	er I
										4N25 90n	.,

MUIRHEAD D-658 18" MUFAX CHART TRANSMITTERS (Model GA). Further details on request. For 110/250v a.c. operation £325.00

MEGGER (Record): 500 volts £20.00 £1.00 post

MEGGER (Evershed Vignoles): 250 volts £17.50 £1.00 post

R216 Receiver MANUAL (photostat copy): £1.50 inc. post RACAL I.S.B. ADAPTOR RA-95A: £65. Carr. £2.

MUIRHEAD ATTENUATORS: 75 ohms 0-8 Mc/s 3V MAK 3 ranges 0-5, 0-25, ■0-50 DB £3.00 + 75p post.
■CREED MODEL 75 TELEPRINTER: Receiver only £30.00, Carr. £3.

ENDELD MUDEL 75 TELEPRINTER: Receiver only £30.00. Carr. £3.

EDDYSTONE TELEPRINTER ADAPTOR TYPE 937: £45. Carr. £1.

WILD BARFIELD ELECTRIC FURNACE MODEL CCI.22X: With ether indicating temperature controllers Model 990. 0-1400° C. £250. Carr. £5.

METROVAC IONIZATION GAUGE MODEL V.C.3: £55. Carr. £3.

AVO VALVE TESTER CT.160: (Portable) similar to Avo Mb. 3 Characteristics.

AVO VALVE TESTER CT.160: (Portable) similar to Avo Mk. 3 Characteristic meter. Good condition, £45.00. Carr. £2.00.

meter, Good condition, £45.00. Carr. £2.00.

REDIFON TELEPRINTER RELAY UNIT No. 12: ZA-41196 and power supply 200-250V a.c. Polarised relay type 3SEITR, 80-0V 25mA. Two stabilised valves CV 286. Centre Zero Meter 10-0-10. Size 8in. x 8in. x 8in. New condition. £10.

Carr. 75p.

SOLARTRON PULSE GENERATOR TYPE G1101-2: £75.00 each. Carr. £2.00

SOLARTRON PULSE GENERATOR TYPE G1101-2: £75.00 each. Carr. £2.00.
TELEPRINTER TYPE 7B: Pageprinter 24V d.c. power supply, speed 50 bauds per min. second hand cond. (excellent order) no parts broken. £20 each. Carriage £3.
AUTO TRANSFORMER: 230V 50c/s, 1000 watts. Mounted in strong steel case 5" x 6½" x 7". Bitumen impregnated. £12.00. Carr. £1.50.
CARYSTAL TEST SET TYPE 193: used for checking crystals in freq. range \$3000-10,000KHz. Mains 230V 50Hz. Measures crystal current under oscillatory conditions and the equivalent resistance. Crystal freq. can be tested in conjunction with a freq. meter. £25. Carr. £1.50.

SOLARTRON VARIABLE POWER UNIT S.R.S. 1535: 0-500 volts at 100 mA and 6.3 volts C.T. 3 amps d.c. 110/250 volts a.c. input. £18.50. Carr. £1.50.

ADVANCE A.F. SIGNAL GENERATOR HIE: Sinesoidal or square wave output.

ADVANCE A.F. SIGNAL GENERATOR HIE: Sinesoidal or square wave output.

15-50kHz. Adjustable level between 200uv and 20v. Overall distortion less than 1%. Output adjustable 1.4mV to 140V. Waveform ratio 50:50 up to 25kHz. Standard A.C. mains input. As new condition £40.00. Carr. £2.00.

ADVANCE A.F. SIGNAL GENERATOR H.I.: Same frequency and characteristics as above. Earlier model. Secondhand condition. £25.00. Carr. £2.00.

Tics as above. Earlier model. Secondinating Condition 220.00. Commercial Pulse GENERATOR PG21: Pulse width variable 15nS to 200 msec in 7 ranges. Delay variable 40nS to 200msec with respect to sync pulse output in 7 ranges.

Jitter less than .1%. Repetition rate 1Hz to 10MHz in 7 decade ranges. 20MHz available in double pulse mode. Pulse mode: normal, square wave and double

pulse. 240v a.c. As new condition. £125.00. Carr. £2.00.

CLASS 'D' WAVEMETER NO. 1: Crystal controlled heterodyne frequency meter covering 2-8 MHz. Power supply 6V d.c. Good secondhand condition.

£8.50. Carr. £1.50.

PRECISION PHASE DETECTOR TYPE 205: Freq. 0.1-15MHz in 5 ranges. Variable time delay microseconds 0-0.1c, 115V input. £55 each. Carr. £1.

RING TOROIDAL DUST CORES: Size 21/2" outside 11/4 inside 5/16" thick. Box of two £1.00. Post 30p.

MUIRHEAD PHASEMETER TYPE D729: A.M. £95.00. Carr. £3.00.

CT.420 SIGNAL GENERATOR: 200-8000c/s Variable tuning. Two fixed frequencies 9000 and 10,000. Internal calibrator 100 & 500 c/s. £75 each carr. £2. Two fixed NOISE GENERATOR TF-1106: Frequency 1 to 200 Mc/s Direct noise factor calibration. Output impedance 70 ohms £65 each. Carr. £1.50.

MW-59 UNIVERSAL KLYSTRON POWER SUPPLY: £85. Carr. £3
TF-1278/I TRAVELLING TÜBE WAVE AMPLIFIER: £125. Carr. £2.
BPL A.C. MILLIVOLTMETER TYPE VM.348-D Mk. 3: 2 millivolts-2 volts, 6 ranges. £30. Carr £1

CAWKELL REMSCOPE TYPE 741: Memory scope, 'as new' cond. £150.00. MANSON SYNTHESISER Q115-URC: 2-30 mc/s. £175.00. FIREPROOF TELEPHONES: £25.00 each, carr. £1.50.

POWER UNIT: 110/230 volts a.c. input. 28 volts d.c. at 40 amps output. £30.00

SMOOTHING UNIT (for the above): £10.00 each. carr. £2.00

X-BAND MODULATOR CALIBRATOR TYPE MC-4420-X: Mnfr. James Scott. £125 each.Carr. £1

BACKWARD WAVE OSCILLATOR TYPE SE-125: 6.3 heater, 105V Anode, 7.9mA. Mnfr. Watkins & Johnson. £85 each. Carr. £1

ROTARY INVERTERS: TYPE PE.218E — input 24-28V d.c.. 80 Amps. 4,800 rpm. Output 115V a.c. 13 Amp 400 c/s. 1Ph. P.F.9. £20.00 each. Carr. £2.50.

FREQUENCY METER BC-221: 125-20.000 Kc/s complete with original calibration charts. Checked out, working order £20 + £1.50 carr.

SORENSEN VOLTAGE REGULATOR: Input 190/260 volts a.c. Output 220/240 volts a.c. 1000 watts. £40.00, carr. £3.00.

EVERSHED SAFETY OHM. METER: Max 10Ma. Test pressure 30v. Complete in leather case. £25.00 each, post £1.00.

FYLDE AMPLIFIERS TYPE 154 BDM: Rack mounted 3v d.c. and power supply FE.500.TP. £65.00, carr. £2.00

AUTOMATIC VOLTAGE STABILIZERS: Input 207-242v a.c. Output 230v a.c. at 2.80 amps. £17.50, carriage £1.50.

ANTENNA MAST 36ft.: Aluminium, diameter at base 3" tapering to 2" at top. ANTENNA MAST 36ft.: Aluminium, diameter at base 3" tapering to 2" at top, complete with red hazard lights, stays, guys, etc. Normally used with direction finding equipment. Approx. weight 3cwt. 595.00 each, carriage rates on request. With rotating Antenna suitable for 200.400 mHz. E15.00 ext. With rotating Antenna suitable for 200-400 mHz. £15.00 extra

BURGLAR ALARM BELL: 6-8v. d.c. £3.00, £1.00 post

Carriage quotes given are for 50-mile radius of London


If wishing to call at stores, please telephone for appointment

3 & 3a BALDOCK STREET, WARE, HERTS. SG12 9DT WARE 66312 (STD 0920)

and at ELSTOW STORAGE DEPOT. Phone: Bedford 740605 (STD 0234)

spotlight on our NEW extended range of TOSHIBA SEMICONDUCTORS

We are pleased to announce that we have been able to add the name of a major international manufacturer to our already comprehensive range of semi conductors.



SEMI COND	UCTORS
TYPE	Price (p)
BC 546	13
BC 547	12
BC 548	12
BC 550	14
BC 557	13
BC 558	12
BC 327	13
BC 328	13

-	TYPE	Price	
İ	BC 337		12
١	BC 338		12
١	BD 135		29
ı	BD 138		33
١	BD 139		37
ļ	BD 140		39
Ì	BD 233		43
ı	BD 234		49
-	BD 235		49
ı	BD 236		53
١	BD 237		49

p)
37
37
65
5 <u>C</u>
49
67
96
75
90

į	INTEGRATED	CIRCUITS
	TYPE	Price (p)
	TA 7141 AP	£1.40
	TA 7124 P	73p


Combined Precision Components Ltd.

'Good people to deal with'

194-200 NORTH ROAD, PRESTON, LANCASHIRE, ENGLAND. Phone: Preston (0772) 55334. Telex 677122

Understand electronics.

Step by step, we take you through all the fundamentals of electronics and show you how easily the subject can be mastered using our unique Lerna-Kit Course.




- (1) Build an oscilloscope.
- (2) Read, draw and understand circuit diagrams.
- (3) Carry out over 40 experiments on basic electronic circuits and see how they work.



RADFORD HD250

High Definition Stereo Amplifier



A new standard for sound reproduction in the home! We believe that no other amplifier in the world can match the overall specification of the HD250.

Rated power output: 50 watts av. continuous per channel into any impedance from 4 to 8 ohms, both channels driven.

Maximum power output: 90 watts av. per channel into 5 ohms.

Distortion, preamplifier: Virtually zero (cannot be identified or measured as it is below inherent circuit noise.)

Distortion, power amplifier: Typically 0.006 % at 25 watts, less than 0.02 % at rated output (Typically 0.01 % at 1 Khz)

Hum and noise: Disc,—83dBV measured flat with noise band width 23 Khz (ret 5mV); —88dBV "A" weighted (ref. 5mV)

> Line —85 dBV measured flat (ref 100v) —88d BV "A" weighted (ref 100v)


Hear the HD250 at

SWIFT OF WILMSLOW

5 Swan Street, Wilmslow, Cheshire (Tel. 26213)
Mail Order and Personal Export enquiries: Wilmslow Audio, Swan Works, Bank
Square, Wilmslow (Tel. 29599)

Also in stock: All Radford speaker drive units and crossovers, ZD22 preamp, Low Distortion oscillator LD03 and Distortion Measuring set DMS3.

WW-019 FOR FURTHER DETAILS



Distributors for Siemens

Type AD142

Vally	62	ALL	
Туре	Price (p)	Type	Price (p)
DY87	37	PCF802	52
DY802	37	PCL82	54
ECC82	37	PCL84	55
EF80	34	PCL85	52
EF183	39	PCL86	50
EF184	39	PFL200	65
EH90	40	PL36	63
PC86	58	PL84	30
PC88	58	PL504	90
PC900	30	PL508	78
PCC89	46	PL509	£1.35
PCC189	47	PY88	43
PCF80	38	PY500A	£1.25
PCF86	44	PY800	42
PCF801	46		i

Integrated Circuits

Type P	rice (p)	Туре	Price (p)
ETTR6016	£2.00	SN76660N	60
MC1351P	70	SN76666N	90
SASS60S	£1.65	TAA550	32
SAS570S	£1.65	TAA700	£3.80
SN76003N	£2.35	TBA120AS	60
SN76013N	£1.43	TBA120SQ	£1.00
SN76013ND	£1.25	TBA480Q	£1.40
SN76023N	£1.43	TBA520Q	£1.75
SN76023ND	£1.20	TBA530Q	£1.75
SN76033N	£2.15	TBA540Q	£1.25
SN76110N	£1.75	TBA550Q	£2.30
SN76226N	£2.20	TBA560CQ	£2.40
SN76227N	£1.45	TBA800	£1.10
SN76532N	£1.45	TBA920Q	£2.90
SN76533N	£1.50	TBA990Q	£2.50
SN76544N	£1.70	TCA270Q	€2.90
SN76650N	£1.15		

Semi Conductors

Type	Price (p)	Type	Price (p
AC107	25	AC155	18
AC126	24	AC156	20
AC127	20	AC176	22
AC128	15	AC176K	34
AC128K	24	AC187	20
AC141	24	AC187K	33
AC141K	25	AC188	31
AC142	18	AC188K	30
AC142K	25	AC193K	3€
AC151	20	AC194K	35
AC154	18	AD140	65

Cami	C	
Semi	Cona	uctors

Price (p) Type

62 BC148

54	AD143	65		10
55	AD149	45		20
52	AD161	38		20
50	AD161/2PR	£1.00	BC157	11
65	AD162	38	BC158	10
55 53	AF114	25	BC159	11
รัก	AF115	22	BC160	30
90	AF116	22	BC161	33
78	AF117	20		10
35	AF118	45		10
35	AF124	38	BC173	15
25	AF125	27	BC178	18
12	AF126	38	BC178B	20
	AF 127	25	BC178B	20
	AF139	35		
	AF178	45	BC182	11
	AF180		BC182L	12
	AF181	40	BC183L	12
	AF239	40	BC184	12
p)		45	BC186	25
08	AF240	20	BC187	25
90	AL 102	£1.40	BC204	14
32	AL103	£1.30	BC212	11
30	AU107	£1.35	BC212L	11
30	AU110	£1.20	BC213	11
	AU113	£1.05	BC213L	11
00	BC107	10	BC214	13
IÕ	BC107B	15	BC214L	15
75 75	BC108	10	BC237	11
5	BC109	12	BC238	11
25	BC109C	14	BC301	30
	BC113	15	BC303	30
0	BC114	, 15	BC327	13
0	BC115	171	BC328	13
0	BC116	171	BC337	12
0	BC116A	25	BC338	12
Ö	BC117	14	BC546	13
	BC118	15	BC547	12
	BC119	27	BC548	12
	BC125	171	BC549	13
1	BC125B	18	BC550	14
-	BC126	15	BC556	14
	BC132	15	BC557	13
)	BC135	15	BC558	12
3	BC136	16	BC559	14
5	BC137	20	BCY72	16
2	BC138	30	BD115	39
1	BC139	28	BD116	59
5	BC140	32	BD124	75
5	BC141	28	BD124	35
3	BC141	28	BD131	39
5	BC142 BC143	25		45
5			BD133	
	BC147	8	BD135	29
	BC147A	11	BD136	30

- *Our rapidly growing number of Area Distributors will provide you with a fast and efficient local service. See right hand columns for name and address.
- *Prices subject to 12½% V.A.T.
- **☆No Postal Charges**
- *C.P.C. Price Quality Service

low cost~top quality COMPONENTS

· A.E.G. Telefunken and Toshiba Components

Semi Conductors

Sein	i Cunui	ictoi 9	
Туре	Price (p)	Туре	Price (p)
BD137	30	BF457	37
BD138	33	BF458	37
BD139	37	BF459	38
BD139	39	BFT42	35
BD140	£1.99	BFT43	35
BD160	£1.65	BFX29	29
BD181	80	BFX84	29
BD182	90	BFX85	30
	85	BFX86	28
BD183	£1.10	BF X88	25
BD184	47	BFY50	19
BD222	47	BFY51	19
BD225	50	BFY52	20
BD232	43		£1.10
BD233		BFY90	32
BD234	49	BR100	38
BD235	49	BR101	
BD236	53	BRC4443	80
BD237	49	BRY39	38
BD238	55	BSY52	30
BDX32	£2.40	BT106	£1.20
BDY20	80	BT108	£1.50
BF115	24	BT116	£1.25
BF152	20	BU105/02	
BF158	20	BU108	£1.80
BF160	35	BU126	£1.49
BF167	24	BU204	£1.80
BF173	25	BU205	£1.67
BF178	33	BU206	£1.95
BF179	38	BU208	£2.20
BF180	31	BU208/0	
BF181	32	BUY69B	€2.50
BF182	30	BUY69A	£2.65
BF183	30	E1222	38
BF184	29	MJE340	45
BF 185	30	MJE520	44
BF186	26	2N696	30
BF194	8	2N706	15
BF195	8	2N3053	20
BF196	10	2N3054	65
BF197	11	2N3055	55
BF 198	23	2N3702	12
BF 199	25	2N3703	12
BF200	25	2N3704	10
BF218	40	2N3705	10
BF224	20	2N3706	10
	17	2N3819	38
BF240	17	2N5296	40
BF241	28	2N5496	53
BF257	28	0C71	18
BF258		0072	
BF259	30	R2008B	£1.90
BF336	27	KZUUBB	£1.90

BF337

Semi Conductors

Type S2802	Price (p) £2.99	Type TIP32A	Price (p) 62
S6080 A	KIT	TIP41A	60
	£4.90	TIP42A	75
TIP31A	52	TIS91	27

★20p or less. Minimum 5 items

Diodes

Туре	Price (p)	Type	Price (p)
BA115	7	OA47	8
BA145	16	0A90	6
BA148	16	OA95	5 }
BA154/20	12	OA 202	8
BA155	15	IN60/OA	91 7
BAX13	6	IN914	6
BAX16	- 6	IN4001	4
BY126	11	IN4002	5
BY127	10	N4003	5
BY199	25	IN4004	5
BY206	17	N4005	5
BY238	25	IN4007	6
BYX10	14	N4148	4

★20p or less. Minimum 5 items

EHT Multipliers

Туре	Chassis	Price
2DAK	1500 (17" x 19")	£1.85
2TQ	950MK2 1400	£2.05
2TAK	1500 (23" x 24")	£2.05
11TAQ	ITT CVC 1, 2 & 3	£5.10
ITN	GEC Sobell	£4.50
IITAZ	GEC 2110	£4.50
IITAM	Philips G8	£4.50
ITBD	Philips 550	£4.65
3TCW	Pye 691/693	£3.49
ITH	Decca 30 Series	£4.60
3TCU	Thorn 3000/3500	£5.00
11HAA	Thorn 8000	£1.99
11HAB	Thorn 8500	£4.31
HTCP	Bush 823	£5.50
TVKI	Korting	£4.39

New B & W Tubes

Scree	n		
Size	Type		Price
20"	CME	2013	£15.50
24"	CME	2413	£17.30

New Colour Tubes

Screer	3		
Size	Туре	Equivalent	Price
19"	A49-191X,	A49-192 and	
		A49-120X	£57.70
20"	510DJB22.	A51-110X	£61.35
22"	A56/120X		£61.50

Distributors

Contact your local distributor for fast local service.

Regular calls arranged to meet your requirements.

DORSET HANTS, ISLE OF WIGHT

D.D.Distributors 16 Highfield Road, Bournemouth BH9 2SG Tel. 0202 519562

LANCASHIRE

G. Taylor, 70 Moorside Avenue, Smithilis Bolton. Tel. 0204 40918

SOUTH LONDON & SOUTH EAST

Paul Electrical Ltd., 250/252 Grand Drive, Raynes Park, London. SW20 Tel. 01 542 6546

EAST ANGLIA

Norwich Electronic Components 16 Denbigh Road, Norwich. NR2 3AA Tel. 0603 28625

SOUTH WEST

D. B. Components, 20 Russell Close, Saltash, Cornwall, Tel. Saltash 4135

Distributors

WALES

Swansea Aerial Co. Ltd., Slioh Road, Landore, Swansea SA1 2NT Tel. Swansea 50393/54836

N.IRELAND

Electronic Sales (Ulster) Limited. 4 Tates Ave., Lisburn Road, Belfast BT9 7BY Yel. Belfast (0232) 668718

Distributors are still required for the following areas -

- 1 Yorkshire West & North Humberside Area
- Yorkshire South Nottingham Lincoln
- 3 Hereford & Worcester W. Midlands Warwickshire
- 4 Leicester Northants
- 5 North East
- 6 Somerset Avon Gloucester Wilts
- 7 Oxford Berkshire Buckinghamshire
- 8 Bedfordshire Herts. North London

Good people to deal with

£1.90

R2010B

RCA16334

RCA16335

35

34

COMBINED PRECISION COMPONENTS LTD.

C.P.C., Dept. W 194-200 NORTH ROAD, PRESTON, LANCASHIRE, ENGLAND Phone: Preston (STD 0772) 55034. Telex 677122

AROUND THE WORLD EXPORT SERVICE- ask for Robin Pratt

New price list 1.8.76

The Semicon International Diode & SCR Index

1st EDITION £ 10.60 (UK) Elsewhere £11.90

A COMPANION VOLUME TO THE PROVEN

Semicon International Transistor Index

6th EDITION £9.60 (UK) Elsewhere £ 10.60

ISBN 0 904944 01 8

These prices apply only when a remittance is sent with your order. Otherwise a booking charge of 10% will be added. Air-mail extra.

Each volume has a unique easy reference alpha-numeric listing of the maximum ratings and characteristics of some 25,000 discrete devices of international origin-European, USA and Japanese. Essential to all Engineers, Technicians and Buyers. Accepted worldwide as the best of its kind available—and with a 12-months guarantee of viability.

- ALPHA-NUMERIC LISTING OF ALL DEVICES
- **EXTENSIVE SUBSTITUTION GUIDE**
- CV DEVICES AND COMMERCIAL EQUIVALENTS
- **TERMINATIONS**

BC300 0.34

ALTERNATIVE MANUFACTURERS & AGENTS

ACCESS/BARCLAY/INTERBANK accepted. Quote card No.

Refund if not satisfied and book is returned within 14 days. Semicon Indexes Ltd. 2 Denmark St. Wokingham. Berks. RG11 2BB. TEL: WOKINGHAM (0734) 786161

WW - 004 FOR FURTHER DETAILS



OUARTZ

Electro Systems and Timing electronic chronometers are available in assembled and tested or kit form

tested or kit form. Send S.A.E. for full details. 48 Robinson Road, Loudwater, High Wycombe, Bucks., England. Trade and overseas enquiries welcome.

PRICES	KIT	ASSEMBLED & TESTED
401-6 (Hours, minutes, seconds)	£52.00	£65.00
401-6-R (As 401-6, with Ni-Cd battery)	'£68.30	£82.00

Prices include VAT, packing and postage to U.K. addresses. Add 5% for air parcel post to overseas

OUTSTANDING FEATURES OF THE MODEL 401 DIGITAL CHRONOMETER

- One second per month accuracy at 20 C
- One second per month accuracy at 20 °C 3 MHz AT cut quartz crystal used for best possible temperature stability. All versions provide security against timing inaccuracies caused by mains-borne interference and mains frequency variations. Rechargeable inckel-cadmium battery versions offer not only portability but also protection against outright mains failure, may be left on charge continuously. Rugged mechanical design ensures reliability for portable use carge bright and easy to read LED display, 24 hour or 12 hour modes optional 220/240V mains or external battery operation. 1:10V version also available. Weight 0 Stg. Width 13cm, depth 5cm, height 10cm (12cm with stand). No-cost extras include precision engineered adjustable metal stand and power unit / battery charger. 12 month guarantee for correctly assembled kits and ready-built chronometers tow cost. Get-you-going, service for kits, if required. All components needed are supplied in kits, including wire. screws and case.

COMPREHENSIVE INSTRUCTIONS SUPPLIED WITH KITS

To ELECTRO SYSTEMS AND TIMING CO. 48 Robinson Road, Loudwater, High Wycombe, Bucks., HP13 7BJ ENGLAND Please supply 401-6 kit 401-6-R kit 401-6 assemb & tested 401-6-R assemb & tested Address I ENCLOSE CHEQUE/PO FOR t

LYNX ELECTRONICS (LONDON) LTD.

AC126	0.15	BC301	0.32	BY 206 0	.15 1N4003	
						0.06*
AC127	0.16	BC323	0.60	BY207 0	1.20° tN4004	0.07"
AC128	0.13					
		BC327	0.18"	BYX36-300 0		0.08
AC128K	0.25	BC328	0.16	BYX36-600 0	.15° 1N4006	0.09
AC141	0.18	BC337	0.17	BYX36-900 a	.18" 1N4007	0.10°
AC141K	0.28	BC338	0.17	BYX36-12000		
						0.14
AC142	0.18	BCY70	0.12	BYX38-300 0	.50 2N697	0.12
AC142K	0.28	BCY71	0.18	BYX38-600 0	0.55 2N706	0.10
AC176	0.16	BCY72				
			0.12	BYX38-900 Q	.60 2N929	0.14
AC176K	0.25	BD115	0.55	BYX38-12000	.65 2N930	0.14
AC187	0.18	BD131	0.36	8ZX61 Series	2N1131	0.15
AC187K	0.25	BD132	0.40	7		
			0.40		0.20 2N1132	0.16
AC188	0.18	BD135	0.36	BZX83 or BZX	88 2N1304	0.20
			0.20			
AC188K	0.25	BD136	0.39	Series	2N1305	0.20
AD140	0.50	BD137	0.40	2		
					l.11 2N1711	0.18
AD142	0.50	BD138	0.48	C106A 0	.40 2N2102	0,44
AD143	0.46	BD139	0.58	C106B 0	.45 2N2369	0.14
AD149	0.45	BD181	0.86	C106D 0		
						0.14
AD161	0.35	8D182	0.92	C106F 0	.35 2N2484	0.16
AD162		80183	0.97			
	0.35				.25 2N2646	0.50
AL102	0.95	BD232	0.60	CRS1/10 o	.25 2N2905	0.40
						0.18
AL103	0.93	BD233	0.48	CRS1/20 0	.35 2N2905A	0.22
AF114	0.20	BD237	0.55			
					. 40 2N2926R	0.10
AF115	0.20	BD238	0.60	CRS1/60 0	.65 2N29260	0.09
AF116	0.20	BD184	1.20	CRS3-05 0	.34 2N29267	0.09
AF117	0.20	BDY20	0.80			
					.45 2N2926G	0.10
AF118	0.50	BDY38	0.60	CRS3-20 0	.50 2N3053	
						0.15
AF139	0.33	BDY60	0.60	CRS3-40 0	.60 2N3054	0.40
AF239	0.37	BDY61	0.65			
					1.85 2N3055	0.50
BC107	0.14	BDY62	0.55	MJ480 0	.80 2N3440	0.56

BC107B	0.16	BF178	0.28	MJ481 1	.05 2N3442	1.20
BC108	0.13	BF179	0.30	MJ490 0		
						0.75
BC109	0.14	BF194	0.10	MJ491 1	.15 2N3570	0.80
BC109C	0.16	BF195	0.10	MJE340 0	. 40 ° 2N3702	0.10
BC117	0.19"	BF196	0.12	MJE371 0		
						0.10
BC125	0.18	BF197	0.12	MJE520 0	.45 2N3704	0.10
BC126	0.20	8F224J	0.18*	MJE521 0	. 55 2N3705	0.10
BC141	0.28	BF 24 4	0.17			
						0.10
BC142	0.23	BF257	0.30	OA90 0	.08 2N3707	0.10
00143	0.00	DESER				
BC143	0.23	BF258	0.35	OA91 0	.08 2N3714	1.05
BC144	0.30	BF337	0.32	OC41 0		
						1.15
BC147	0.09	BFW60	0.17	OC42 0	.15 2N3716	1.25
BC148	0.09	8FX29	0.26			
					1.12 2N3771	1.60
BC149	0.09	BFX30	0.30	OC45 0	.10 2N3772	1.60
BC152	0.25	BFX84	0.23	OC70 0	.10 2N3773	2.10
BC153	0.18	8FX85	0.25			
						0.28
BC157	0.09	BFX88	0.20	.OC72 0	.22 2N3904	0.16"
BC158	0.09	BFY50	0.20			
					.14 .2N3906	0.16
BC159	0.09	-BFY51	0.18	SC40A 0	.73 2N4124	0.14
BC160	0.32	BFY52	0.19		.81 2N4290	0.12"
BC161	0.38	BFY64	0.35			
			0.00			1.20
BC168B	0.09"	BFY90	0.65	SC40F 0	. 65 2N4870	0.35
BC182	0.11	BR100	0.20			
					.65 2N4871	0.35
BC182L	0.11"	BRY39	0.40		.70 2N4919	
						0.70*
BC183	0.10"	BSx19	0.16	SC41D 0	1.85 2N4920	0.50
BC183L	0.10	BSx20	0.18			
						0.58
BC184	0.11	BSX21	0.20	ST2 0	1. 20 2N4923	0.64
		BSY95A	0.12			
BC184L	0.11				1.44 2N5060	0.20
BC2078	0.12	BT106	1.00	TIP30A 0		
BC20/B				TIF JUM U		0.25
BC212	0.11	BT107	1.60	TIP31A 0	.54 2N5062	0.27
		BT108	1.60		2140002	0.27
BC212L	0.11				2N5064	0.30
BC213	0.12"	BT109	1.00	TIP34 1		
						0.65
BC213L	0.12"	BT116	1.00	TIP41A 0	.68	
BC214	0.14	BU105	1.80"			
					1.72	
BC214L	0.14	BU105/		1N2O69 0	.14	
			1.00			
BC237	0.16	02	1.90	1 N 2 D 7 D 0	.16	
BC238	0.16	BU126	1.60%		.04*	
00230	V. 10	50120		114001 0	.0~	

1N4002

0.05

DIGITAL DISPLAYS & LED'S 2 RED LED ONLY GREEN CLEAR 13p 15p THYRISTORS 6A (TO220) 41 47 58 87 1.09 8A (TO220) 42 48 60 88 1.19 98 1.26 TRIACS (PLASTIC TO-220 PKGE. ISOLATED TAB)

6 5A (a) (b) 0.70 0.70 0.75 0.75 0.80 0.83 0.87 1.01 8 5Å (a) (b) 0.78 0.78 0.87 0.87 0.97 1.01 1.21 1.26 4A -1 0A

N.B. Triacs without internal trigger diac are priced under column (a) Triacs with internal diac are priced under column (b) When ordering please indicate clearly the type required

	1.24	25-99	100+		1-24	25-99	100+				
7400	14p	12p	10p	7445	85p	71p	57p	2.00	1-24	25.99	
7401	14 ₀	12p	10p	7447	81p	75p	65p	7493	45p	40p	32p
7402	14p	12p	10p	7448	75p	62p		7495	67p	55p	45p
7403	15p	12 ½ p	10p	7447A	95p	83p	50n 87p	74100	£1.08	89p	72p
74 04	16p	13p	11p	7470	30p	25p	20p	74107	35p	28p	22p
7408	16p		11p	7472	25p	23p	20p 17p	*74121	34p	28p	23p
7409	16p	13p	11p	7473	30p			74122	47p	39p	31p
7410	16p	13p	11p	7474	32p	25p 26p	20p	74141	78p	63p	53p
7413	29p	24p	20p	7475	47p		21p	74145	68p	58p	48p
7417	27p	22 V2 p		7476	32p	39p	31p	74154	£1.62	£1.48	86p
7420	16p	13p	11p	7482	75p	26p	21p	74174	£1.00	83p	67p
7427	27p	22 ½ p		7402		62p	50p	74180	£1.06	88p	71p
7430	16p		11p	7406	£1.30		87p	74181	€3.20	£2.50	£1.90
7432	27p	22 ½ p		7486	32p	26p	21	74192	€1.35	£1.14	90p
7437	27p	22 ½p		7489	€2.92	€2.80	€2.10	74193	£1.35	£1.14	90p
7441	75p	62p	50-	7490	49p		32p	74196	£1.64	£1.34	99p
7442	65p	55p		7491	65p		45p				
442	oab	22b	43p	7492	. 57p	46p	36p				

LINEAR IC	s			
301A 8 pin DIL 307 309K 380 14 pin DIL 381 14 pin DIL	35p° 55p° £1.60 90p £1.60°	3900 14 pin DIL 709 8 / 14 pin DIL 741 8 pin DIL 741 14 pin DIL 748 8 pin DIL 555 8 pin DIL	70p' 35p' 28p' 36p' 45p	565 14 pin DIL £2.00' 566 8 pin DIL £1.50' 567 8 pin DIL £2.00' CA3046 14 pin OIL 50p' CA3045 85p'

HIGHAM MEED, CHESHAM, BUCKS. Tel. (02405) 75154

VAT - Please add 8 % except items marked which are 12 1/2 % P&P 20p. Overseas 80p

__240 Watts!

HY5

Preamplifier

The HY5 is a mono hybrid amplifier ideally suited for all applications. All common input functions imag Cartridge, tuner, etc) are catered for internally, the desired function is achieved either by a multi-way switch or direct connection to the appropriate pins. The internal volume and tone circuits neerly require connecting to external potentiometers (not included). The HY5 is compatible with all LP power amplifiers and power supplies. To ease construction and mounting a P.C. connector is supplied with each pre-amplifier in single pack.— Multi-function equalization — Low noise.— Low distortion.— High overload.— Two simply combined for stereo.

APPLICATIONS: Hi-Fi.— Mixers.— Disco.— Guitar and Organ.— Public address.

SPECIFICATIONS:

SPECIFICATIONS:

SPECIFICATIONS:
INPUTS Magnetic Pick-up 3mV Ceramic Pick-up 30mV Tuner 100mV. Microphone 10mV. Auxiliary 3-100mV input impedance 47k:1 at 1 kHz
OUTPUTS Tape 100mV Main output 500mV R M S
ACTIVE TONE CONTROLS Treble 12dB at 10kHz Bass 1 at 100Hz
DISTORTION 0 1% at 1kHz Signal Noise Ratio 68dB
OVERLOAD 38dB on Magnetic Pick-up SUPPLY VOLTAGE 1 16:50V
Price 14.75 + 59n VAT PRP free.

Price £4.75 + 59p VAT P&P free.



15 Watts into 8Ω

The HY30 is an exciting New kit from LEP it features a virtually indestructible LC with short circuit and themal protection. The kit consists of LC heatsink PC board 4 resistors, 6 capacitors mounting kit together with easy to follow construction and operating instructions. This amplifier is really suited to the beginner in audio who wishes to use the most up-to-date technology available. FEATURES: Complete Kit.—Low Distortion.—Short, Open and Thermal Protection.—Easy to Build APPLICATIONS: Updating audio equipment.—Guitar practice amplifier.—Test amplifier.—audio oscillator.

SPECIFICATIONS
OUTPUT POWER 15W R M S Into 8!! DISTORTION 0.1% at 15W
INPUT SENSITIVITY 500mV FREQUENCY RESPONSE 10Hz-16kHz -- 3dB
SUPPLY VOLTAGE -- 1BV

Price £4.75 + 59p VAT P&P free



25 Watts into 8Ω

The HY50 leads I L P is total integration approach to power amplifier design. The amplifier features an integral heatsink together with the simplicity of no external components. During the past three years the amplifier has been refined to the extent that it must be one of the most reliable and robust High Fidelity modules in the World.

FEATURES: Low Distortion — Integral Heatsink — Only five connections — 7 Amp output transistors

SIGNAL/NOISE RATIO 75dB FREQUENCY RESPONSE 10Hz-45kHz--3dB

· 25V SIZE 105 50 25mm

Price £6.20 + 77p VAT P&P free.

HY120

60 Watts into 80

The HY120 is the baby of LLP's new high power range designed to meet the most exactin requirements including load line and thermal protection this amplifier sets a new standard in modular

design
FEATURES: Very low distortion — Integral heatsink — Load line protection — Thermal protection
Five connections — No external components

Manufacture amplifier — Guitar at

APPLICATIONS: Hi-Fi — High quality disco — Public address — Monitor amplifier — Guitar and

organ
SPECIFICATIONS
INPUT SENSITIVITY 500mV
OUTPUT POWER 60W RMS into 89 LOAD IMPEDANCE 4-169 DISTORTION 0.04% at 60W at SIGNAL NOISE RATIO 90dB FREQUENCY RESPONSE 10Hz-45kHz -- 3dB SUPPLY VOLTAGE

35V SIZE 114 50 85mm

Price £14.40 +£1.16 VAT P&P free.

HY200

120 Watts into 8Ω

The HY200 now improved to give an output of 120 Watts has been designed to stand the most rugged conditions such as disco or group while still retaining true Hi-Fi performance FE/TURES: Thermal shutdown — Very low distortion — Load line protection — Integral heatsink —

PECLIURES: Thermal shutdown — Very low distortion — Load line protection — Integral heatsink — No external components

APPLICATIONS: Hi-Fi — Disco — Monitor — Power slave — Industrial — Public Address

SPECIFICATIONS

INPUT SENSITIVITY 500mV

OUTPUT POWER 120W RMS into 89 LOAD IMPEDANCE 4-169 DISTORTION 0.05% at 100W at 18H7

SIGNAL/NOISE RATIO 96 dB FREQUENCY RESPONSE 10Hz-45kHz -- 3dB SUPPLY VOLTAGE

SIZE 114 100 85mm

Price £21.20 + £1.70 VAT P&P free.

HY400

240 Watts into 4Ω

The HY400 is LEP is "Big Daddy of the range producing 240W into 40! It has been designed for high power discolor public address applications of the amplifier is to be used at continuous high power levels a cooling fain is recommended. The amplifier includes all the qualities of the rest of the family to lead the market as a true high power hi-fidelity power module. FEATURES: Thermal shuidown— Very low distortion— Load line protection— No external

components

APPLICATIONS: Public address — Disco — Power slave — Industrial


SPECIFICATIONS
OUTPUT POWER 240W RMS into 4() LOAD IMPEDANCE 4-16() DISTORTION 0.1% at 240W at

SIGNAL NOISE RATIO 94dB FREQUENCY RESPONSE 10Hz-45kHz - 3dB SUPPLY VOLTAGE

INPUT SENSITIVITY 500mV SIZE 114x100x85mm

Price £29.25 + £2.34 VAT P&P free

POWER SUPPLIES PSU36 suitable for two HY30 is £4.75 plus 59p VAT iP iP free PSU30 suitable for two HY50 is 6.20 plus 77p VAT iP iP free PSU30 suitable for two HY310 is £6.20 plus 77p VAT iP iP free PSU70 suitable for two HY310 is £12.50 plus £100 VAT iP iP free PSU30 suitable for two HY200 £11.50 plus £10 g2 VAT iP iP free PSU30 suitable for two HY200 is an one HY400 £21.00 plus £168 VAT iP iP free



TWO YEARS' GUARANTEE ON ALL OF OUR PRODUCTS

LLP. Electronics Ltd **Crossland House Nackington, Canterbury** Kent CT4 7AD Tel (0227) 63218

Please Supply	
Total Purchase Price	
I Enclose Cheque ☐ Postal Orders ☐ Money Order ☐ Please debit my Access account ☐ Barclaycard account ☐	
Account number	
Name & Address	_
Signature	




Available

June '76

Bahrain Singapore Thailand Iceland Brazil Sweden Germany Iran Jamaica St. Kitts Tunisia

WERTRAN INCORPORATING ELECTRONI



Pac	t e	ric
1	Fibregiass printed-circuit beard for power amp £1	
	1 am affiness he inten en eine neute tat hantat Bitth F. I	.1
۷.	Set of resistors, capacitors, pre-sets for power	
	£2	.1
3.	Sal of semiconductors for power emp £6	.5
4.	Pair of 2 drilled, finned heat sinks £1	.11
5	Fibregisss printed-circuit board for pre-amp £1	21
6	Set of low noise resistors, capacitors, pre-sets	1
Ų.		
_	pre-susp £3	.4
7.	Set of low noise, high gain semiconductors	fa
	pre-amp £2	41
8.	Set of potentiemeters (including mains switch) £3	
a	Cat of A much button and to be a serious Est	• • • •
a.	Set of 4 push-button switches, rotary m	96
1	witch £4	.5
IO.	Toroidal transformer complete with mega-	etk
	screen/housing primary: 0 117-234 V: secondar	lo e
	33-0-33 V. 25-0-25 V	01
		, are

Pac	k p _t
11.	Fibreglass printed-circuit board for power seg
12.	Set of resistors, capacitors, secondary fus semi-conductors for power supply £4.
13.	Set of miscollaneous parts including DIM skts, ma input skt. fuse holder, inter-connecting cable, conf
14.	knebs
15.	Handbook
16.	Teak cabinet 18.3" x 12.7" x 3.1" £9.

ach of packs 1-7 inclusive are required for complete steree system. Total cost of individually purchased nacksE83.75

BIENTACOUSTICS

In Hi-Fi News there was published by Mr Linsley-Hood a series of four-articles (November: 1972-February, 1973) and a subsequent follow-up article (April: 1974) on a design for an amplifier of exceptional performance which has as its principal feature an ability to supply from a direct coupled fully protected output stage, power in excess of 75 watts whilst maintaining distortion at less than 0.01% even at very low power levels. The power amplifier is complemented by a pre-amplifier based on a discrete component operational amplifier referred to as the Liniac which is employed in the two most critical points of the system, namely the equalization stage and tone control stage, positions where most conventional designs run out of gain at the extremes of the frequency spectrum. Unusual features of the design are the variable transition frequencies of the tone controls and the variable slope of the scratch filter. There is a choice of four inputs, two equalized and two linear, each having independently adjustable signal level. The attractive slimline unit pictured has been made practical by highly compact PCBs and a specially designed Toroidal transformer.

FREE TEAK CASE WITH FULL KITS

KIT PRICE ONLY **£73.90**

WIRELESS WORLD FM TUNER

Designed in response to demand for a tuner to complement the world-wide acclaimed Linsley Hood 75W Amplifier, this kit provides the perfect match. The Wireless World published original circuit has been developed further for inclusion into this outstanding stimiline unit and features a pre-aligned front end module, excellent a.m. rejection and temperature compensated varicap tuning, which may be controlled either continuously or by push button pre-selection. Frequencies are indicated by a frequency meter and sliding LED indicators, attached to each channel selector pre-set. The PLL stereo decoder incorporates active filters for "birdy" suppression and power is supplied via a toroidal transformer and integrated regulator. For long term stability metal oxide resistors are used throughout.

NEW KIT! LINSLEY-HOOD CASSETTE DECK




A full kit has been prepared for this excellent new design. The above illustration is of Mr. Linsley-Hood's own unit but the Powertran kit is, though not identical, very similar and of course in the same cabinet (that used for the outstandingly successful 75W Linsley-Hood Amplifier design).

80	k	Price
1.	Steree PCB (accommodates 2 rap. amps.	2 rec
	amps. 2 meter amps, bias/arase esc. relay!	£3.35
2.	Steres set of capiters, M.O. res	sters
	potentiometers for above	F9.80
3.	Stores set of semiconductors for above	£8.90
4.	Ministere relay with secket	£2.45
5.	PCB, all components for selenaid, speed o	control
	circuits	£3.20
6.	Goldring Lance mechanism as specified. £	19.10
7.	Function switch, knobs	£1.60
3.	Dual VU meter with illuminating Jamp	£7.20
3.	Toroidal transformer with E.S. screen	orim.
	0-117V. 234V. Sec. 15V	£4.45

e Pack	
	Price
10. Set of capacitors, rectifiers, I.C. voltage r	
tor power supply (Powertran design)	£2.80
11. Sat of miscelleneous parts, including sack	ets. fuse
holder, fuses, interconnecting wire, etc	£2.50
12. Sat of metalwork including silk screen	ed facia
panel, internal screen, fixing perts. etc	£7.10
13. Construction notes	£0.25
14. Teak cabinet 18.3" x 12.7" x 3.1"	£9.85
One each of packs 1-14 inclusiv	e are
required for compete stereo ca	ssette
deck. Total cost of Individually	
chased nache	COO EE

SPECIAL PRICE FOR £78.50

Further details of above given in our FALL ... Further details of above given in our FALL ... Manual Mozambique Belgium Sumatra



Pack
1. Phregisss printed beard for freet end if strip,
demonstrator, AFC and muto circuits ... £2.15
2. Set of metal acide resisters, thermister, capaciters,
cormet preset for meanting so pack 1 ... £4.30

Set of metal uxide resistors, capacitors, carmet
£2.60 reset for decoder £2. £2.90

module including fibregiass printed circuit beard, post-button switches. knobs. LEDs. preset adjusters etc. nts for channel selector

Price
9. Fenction switch, 10 turn tuning potentiemeter, knobs €5.30 10. Frequency mater meter drive components. (Nergiess prieted circuit beard £9.45
11. Toroidal transfermer with electrostetic screen. Primary. 0—1174-2344 £4.45
12. One of management conditions unablance consistence. Primary: 0-117W-234V
2 Set of capacitiers rectifiers, voltage regulator for power supply £2.85
13. Set of miscellaneous parts, including sackets, insembler, fuses, inter-connecting wire, etc. £1.50
14. Set of metal work parts including sith screen printed facia panel, acrylic sitk screen printed facia panel insert, interael screen, fixing parts, etc. etc. '£7.50' 15. Construction notes (free with complete kit) £0.25 16. Teak cabinet 18.3" x 12.7" x 3.1" £9.85

FREE TEAK CASE WITH FULL KITS

KIT PRICE only **£66.75**

PRICE STABILITY

Order with confidence! Irrespective of any price changes we will honour all prices in this advertisement for two months from issue date provided that this advertisement is quoted with your order E&OE VAT rate changes excluded. All components are brand new first grade full specification devices. All resistors (except where stated) are low noise carbon film types. All printed circuit boards are fibre-glass, drilled, roller tinned and supplied with circuit diagrams and construction layouts.

U.K. Orders. Subject to 12½%* Surcharge for VAT. Carriage free MAIL ORDER ONLY (for at current rate if changed).

Securicor Delivery: For this optional service (Mainland only) add £2.50 VAT

inc per kit.

Overseas Orders: No VAT. Postage charged at actual cost plus 50p packing and handling

DEPT. WW09

POWERTRAN ELECTRONICS

PORTWAY INDUSTRIAL ESTATE ANDOVER, HANTS SP10 3NN

S sland

Malta

Şierra


Soma

la

New

Guinea Italy

AUDIO KIT SUPPLIERS TO THE WORLD



T20 + 20 and our new T30 + 30 20W, 30W AMPLIFIERS

Jincent Uganda Ascension Designed by Texas engineers and described in Practical Wireless the Texan was an immediate success. Now developed further in our laboratories to include a Toroidal transformer and additional improvements, the slimline T20 + 20 delivers 20W per channel of true Hi-Fi at exceptionally low cost. The design is based on a single F/Glass PCB and features all the normal facilities found on quality amplifiers, including scratch and rumble filters, adaptable input selector and head phones socket, In a follow up article in Practical Wireless further modifications were suggested and these have been incorporated into the T30 + 30. These include RF interference filters and a tape monitor facility. Power output of this new model is 30W per channel.

Set of low noise resistors Set of small capacitors Set of power supply capacitors A Set of miscellaneous parts	1.90 3.20	2.80 2.30 3.20	8. Toroidal transformer — 240V prim. e.s. screen. 9. Fibregiass PCB.	3.20 4.20	1
4. Set of miscellaneous parts 5. Set of slide, mains, P.B. switches 6. Set of pots, selector switch 7. Set of semiconductors, ICs, akts.	1.20 2.80	1.20 2.80	11. Set of cables, mains lead 12. Handbook (free with complete kit) 13. Teak cabinet 15.4" x 6.7" x 2.8"	0.40 0.25	i i

SPECIAL PRICES FOR COMPLETE KITS!

T20 + 20£28.25 KIT PRICE only T30 + 30£32.95 KIT PRICE only

2 NEW TUNERS!

WW SFMT II

Following the success of our Wireless World FM Tuner kit we are now pleased to introduce our new cost reduced model, designed to complement the T2O and T3O amplifiers. The frequency meter of the more advanced model has been omitted and the mechanics simplified, however the circuitry is identical and this new kit offers most exceptional value for money. Facilities included are switchable afc, adjustable, switchable muting, channel selection by slider or readily adjustable pre-set push-button controls and LED tuning indication. Individual pack prices in switchable.


KIT PRICE

£45.50

4.80

0.40

0.75



POWERTRAN SFMT

This easy to construct tuner using our own circuit design includes a pre-aligned front end module. PLL stereo decoder, adjustable switchable muting, switchable afc and push-button channel selection. As with all our full kits, all components down to the last nut and bolt are supplied. together with full constructional details

KIT PRICE

CONVERT NOW TO QUADRAPHONICS!



SQM1 - 30

With 100s of titles now available no longer is there any problem over suitable software. No problems with hardware either. Our new unit the SQM1-30 simply plugs into the tape monitor socket of your existing amplifier and drives two additional speakers at 30W per channel. A full complement of controls including volume, bass, treble and balance are provided as are comprehensive switching facilities enabling the unit to be used for either front or rear channels, by-passing the decoder for stereo-only use and exchanging left and right channels. The SQ matrix decoder is based upon a single integrated circuit and was designed by CBS whilst the power and tone control sections are identical to those used in our T30. + 30 amplifier which the SQM1-30 matches perfectly. Kit price includes CBS licence fee



0.0.0.0.0.0.0

offer to T20 + 20 and Te ners) of 120 + 20 and Texan emplifiers. ch have no tape monitor outlet, chasing an SQM 1:30 will be supplied request, a free conversion kit to fit a tape nitoring facility to the existing amplifier. a makes simple the connection to the hy adaptable SQM 1:30 quadrophonic

Wireleas World Amplifier Designs. Full kits are not available for these projects but component packs and PCBs are stocked for the highly regarded Bailey and 20W class AB Linsley Hood designs together with an efficient regulated power supply of our own of design. Suitable for driving these amplifiers is the Bailey Burrows pre-amplifier and our circuit board, for the storeo was of it fleatures 6 inputs scratch and rumble filters and wide range tone consists which may be either rotary or slider operating. For those intending to get out of their speakers we also offer an active filter system described by b. C. Read, which splits the output of each channel from the pre-amplifier into three channels each of which is fed to the appropriate speaker by its own positions and profile and the program of the program o

performance stereo Stuart design Details of Component packs are in our modern	
30W Bailey Amphilier BAIL Pk 1 F / Glass PCB	£1.00
BAIL Pk 2 Resistors, Capacitors, Potentiometer set BAIL Pk 3 Semiconductor set	£4.70
20W Linsley Hood Class AB LHAB Pk 1 F/Glass PCB LHAB Pk 2 Resistor, Capacitor Potentiometer set	£1.05 £3.20
LHAB Pk. 3 Semiconductor set	€3.35
Regulator Power Sypply 60VS Pk 1 F/Glass PCB	£0.85
BOVS Pk 2 Resistor, Capacitor set 60VS Pk 3 Sem-conductor set	€3.10
60VS Pk 6A Toroidal transformer (for use with Balley) 60VS Pk 6B Toroidal transformer (for use with 20W LH)	£8.80 £7.25
Bailey Burrows Stereo Pre-Amp BAPA Pk 1 F / Glass PCB	£2.80
BBPA Pk 2 Resistor, capacitor semiconductor set BBPA Pk 3R Rotary Potentiometer set	€2.85
BBPA Pk: 3S Slider Potentiometer set with knobs Active Filter	€3.10
FILT Pk. 1 F/Glass PCB FILT Pk. 2 Resistor, Capacitor set (metal oxide 2% polystyrene 2½%)	£1.40 £4.20
FILT Pk 3 Semiconductor set 2 off Pks 1, 2, 3 rqd for stereo scrive filter system	€2.25
Read/Texas 20W Amp READ Pk 1 F/Glass PCB	£1.00
READ Pk 2 Resistor, Capacitor set	£1.20
READ Pk. 3 Semiconductor set 6 off pks. 1, 2, 3 required for stereo active filter system	€2.30
Stuart Tape Recorder TRRP Pk 1 Replay Amp F/Glass PCB	€1.30
TRRC Pk 1 Record Amp F/Glass PCB TROS Pk 1 Bias/Erase/Stalilizer F/Glass PCB	£1.70
TROS PK Blas / Erase / Statistics / Statistics Stat	

SQ QUADRAPHONIC DECODERS

Feed 2 channels (200-1000mV as obtainable from most pre-amplifiers or amplifier tape monitor outlets) into any one of our 3 decoders and take 4 channels out with no overall signal level reduction On the logic enhanced decoders Volume, Front-Back, LF-RF balance, LB-RB balance and Dimension controls can all be implemented by simple single gang potentiometers. These state-of-the-art circuits used under licence from CBS are offered in kits of superior quality with close tolerance capacitors, metal oxide resistors and fibre-glass PCBs designed for edge connector insertion. All kit prices include CBS licence fee.

M1 Basic matrix decoder with fixed 10-40 blend 'All components, PCB.

E5.90
M1 Basic matrix decoder with fixed 10-40 blend 'All components PCB.

L1 Full logic controlled decoder with "wave matching" and front back logic." for enhanced channel separation, All components PCB.

L2A More advanced full logic decoder with "variable blend" for increased front back separation. All components

L2A. More advanced full logic decoder with "variable blend" for increased front back separation. All components £22.60 PCB.

13A. Decoder similar to L2A but with discreet component front end with high precision 6-pole phase shift networks for increased frequency response. All components (carbon film resistors), PCB.

Also available with M.O. resistors, cermet pre-set — add.

SEMICONDUCTORS as used in our range of quality audio equipment. TIP29C TIP30C TIP41A TIP42A TIP41B TIP42B 1N914 1N916 BD529 BD530 BDY56 BF257 £0.55 €0.55 €1.60 €0.20 €0.20 €0.25

MJE 521 MPSA05 MPSA12 MPSA12 MPSA13 MPSA65 MPSA66 MPSU05 MPSU05 MPSU05 SBA750A SL301 SL3045 SN72741P SN72748P TL209 TIP29A TIP29A £0.40 £0.45 £0.10 £0.10 £0.10 £0.15 £0.15 £0.10 £0.12 £0.10 £0.12 £0.10 £0.12 £0.10 £0.12 £0.10 £0.10 £0.45 £1.20 £0.09 £0.17 £0.20 £0.11 £0.60 £0.25 £0.25 £0.45 £0.25 £0.35 £0.40 £0.50 £1.90 £1.30 £1.20 £0.40 £0.40 2N3906 2N4062 2N4302 2N5087 2N5210 FM4 SFG10 7MA MJ491

Our Export Department will be pleased to advise on postal costs to any country in the world. Some of the countries to which we sent kits in 1975 are shown

Kenya France St. Martin, Java New Zealand Borneo South Africa Denmark Nigeria Anguilla Fills

Kuwait Netherlands Canada Trinidad Malaya Austria

0

×

*

×

*

* *

*

*

*

For Toshiba say Erie



For top quality, reliable transistors, FETs, diodes, LEDs (single and 7-segment), and ICs, choose Toshiba from Erie. Here's a selection from the wide Toshiba range, with prices for quantities from 1 to 24 inclusive. inclusive.

15% discount applies to all orders for quantities of 25 to 99. If you want 100 or more of any one item, special prices apply—send for price list direct from Erie, or complete the reader service card.

Data sheets for devices ordered are supplied free on request, but if you want data sheets only, please send 10p for each set of device data, to cover costs.

& P of 30p is applicable on all orders up to 100 devices (any mix

VAT Please add 12½% for VAT to all prices, except those marked with an asterisk (*) which are rated at 8% VAT.

NEW SERIES! (TO-92)

Audio Amplifier Small Signal Transistor incorporating the Toshiba perfect crystal technology (P.C.T.) manufacturing process, giving excellent low noise characteristics.

	_						
			∨ _{Сво} (∨)	lc (mA)	P _C (mW)	h _{FE} max	Price Each
Audio Input	BC451	NPN	50	100	300	800	11p
Audio Input	BC452	NPN	30	100	300	800	11p
Low noise	BC453	NPN	30	100	300	800	11p
Driver	BC454	PNP	-50	-100	300	800	12p
Driver	BC455	PNP	-30	-100	300	800	12p
Low noise	BC456	PNP	-30	-100	300	800	12p
(2–5B) Low noise	2001000	NIDN	E0.	400			
			50	100	200	700	16p
Pre Amp. $\int 2$	2501081	NPN	60	50	200	700	16p
Plastic Pow							
	dium P		Amplifi	er Pla	stic	Package	also
incorporati							
Driver	BD135	NPN	45	500	6.5W	250	33.5p
Driver	BD136	PNP	-45	-500	6.5W	250	36.5p
Driver	BD137	NPN	60	500	6.5W	250	36.5p
Driver	BD138	PNP	-60	-500	6.5W	250	40p
Driver	BD139	NPN	-80	500	6.5W		40p
Driver	BD140	PNP	-80	-500	6.5W		44p

LED'S

Erie's range of Toshiba Led's include

		V _R (V)		l _R (μA)	l _F (mA)	P _D (mW)	l _V (mcd)	Price Each
Red Diffused Lens	TLR10	2 4	2	.5	25	75	.1/.5	21.5p
Red Clear Lens	TLR10	3 4	2	.5	35	100		21.5p
Red Diamond Lens 1	TLR 10	5 4	2	.5	35	100	.5/1.7	
Grn. Diffused Lens 1	TLG 10	2 4	2	.5	30	80	.05/.1	
Grn. Clear Lens 1	TLG 10	3 4	2	.5	45	125	.3/3	
Grn. Diamond Lens T	LG 10	5 4	2	.5	45	125	.2/1.8	

NEW! (TO-3) Toshiba introduce the low priced \$2530A/\$2530 equivalent to the BUY69A/BUY69B.

		VCBO (V)	Ic (A)	P _C (W)	hFE	Price
·\$2530	NPN	800	10	100	15	£3.22
•S2530A		1000	10	100	15	£3.48
Also rai	nge of	High Volt	age/Hig	h Power	Switching	Tran-
sistorin	the BU	Series.				

	V _{CEX}	l _C (A) .	P _C (W)	h _{FE} (min)	Price Each				
BU 204	1500	2.5	10	2	£2.05				
BU 205	1650	2.5	10	2	£2.05				
BU 207	1550	5	12.5	2.25	£3.87				
BU 208	1650	5	12.5	2.25	£3.45				
BU 126	750	3	50	15	£2.37				
Note: Ex st	ock Metal I	Power 2N3	3055 Audi	o Power	Amplifier				
Transistor for immediate delivery price 86p. All TO-3 prices inc. H.W.									
INTEGRATE	INTEGRATED CIRCUITS								

INTEGRATED CIRCUITS

S1P 14F	PRICE £1.55
DIP8F	PRICE £1.49
DIP16P	PRICE £2.35
	DIP8F

Common Cathode TLR 301 5.2 x 2.6mm character size, continuous current IF/Segment 20mA, VR3V, VF 2V, power dissipation 400mW. Total Luminous intensity 0.04/0.11 mcd PRICE £1.08

Common Cathode TLR 313 8.3 x 3.8mm character size, continuous current IF/Segment 15mA, VR 3V, VF 2V power dissipation 350mW.
Total luminous intensity 0.04/0.11 mcd PRICE £2.22 Common Anode TLR 315 same characteristics. PRICE £2.22

Common Cathode TLR 308 15 x 9mm character size, continuous current IF/Segment 35mA, VR 3, VF 2V, power dissipation 750mW. Total luminous intensity 0.07/0.3 mcd PRICE £3.08

Common Anode TLR 306 same characteristics.

PRICE £3.08

ERIE ELECTRONICS LIMITED

South Denes, Great Yarmouth, Norfolk. Tel: 0493 56122 Telex: 97421

Components

WW-061 FOR FURTHER DETAILS

ENVIRONMENTAL TEST EQUIPMENT

A Standard Range offering the following facilities:

High temperatures to 500° C Low temperatures to - 75° C

Humidity Cycling Thermal Shock Vibration

¥

*

*

*

k

*

40

* * *

* *

* *

*

*

*

* *

* * *

*

*

*

*

Pressure Cycling Sand and Dust exposure Corrosive Gas exposure Explosion Test

For full information write or phone section W3

WW-092 FOR FURTHER DETAILS





High quality competitively priced Knobs in production quantities only Min. order 1000 Pcs of any one of 266 types

-093 FOR FURTHER DETAILS

NDI MOTORS

We can now offer a range of Mini and Micro Motors with or without gear heads for AC and DC operation



WW-094 FOR FURTHER DETAILS

******** Specialist Stockists of Servomotors, Synchros, Test Equipment, Meters and



24 High St., Lydd, Kent TN29 9AJ. Tel: Lydd 20252 (STD 0679) VAT No. 201-1296-23 Telex 965265

***** **** electronic test instruments 🦫

We are confident that we now have the widest and best range of multitesters available in the UK today with models specifically designed for special applications as well as sound basic general purpose multimeters. We can offer many different types of measuring instruments with a top spares facility at Lydd in Kent

Main Models and Specifications

MODELS	DC VOLTAGE			CD CURRENT			AC VOLTAGE			ОНМ		VOLUME	T			
	RANGES	NO OF RANGES	SENSITIV	ACCURACY ()	RANGES	NO OF RANGES	VOLTAGE DROP.	ACCURACY ()	RANGES	NO OF RANGES	SENSITIVITY	ACCURACY ()	MAXIMUM	NO OF RANGES	RANGES TEAET	PRICE
	-	Ͱ	500k	94.	AA	-	mV 60	15	V	-	77V	16		L	db	
N 501	0 06-1 2k	9	50k	2	2 12	11	300	2	3 1 2k	6	Const	3	200M	6	-20-+63	€48 32
N-201	0 3 3k	9	200k	3	6-3	6	300	3	3 600	5	10k	4	50M	4	-20 +57	€35 06
460-ED	0.3-1.2k	7	100k	2	12-12	7	300	2	3 1 2 h	6	5k	3	50M	1	-20 +63	€35 65
N 301	0 25 1k	8	20k	2	50 10	6	250	2	2.5-1k	15	4 k	3	20M	5	-20 +62	636 10
N 101	0 3 600 0 6 1 2k	6	50k 25k	3	30-300m 60-600m	4	240 480	3	6-600 12 1 2k	4	10k	4	50M	4		
CX-505	0 3-1 2k	7	50k 12 5l	3	30 300m	4	300	3	6 1 2k	5	8k	4	50M	4	10 +63	£29 81
BX 505	0 12 1 2k	7	33 3k	3	30-12	5	30	3	6-1 2k	5	84	4	20M	4	-10+63	(20.10
A 303TR off	0 3-1 2k	8	20h	2.5	60 12	6	300	2.5	6-1 2k	5	8k	3	50M	4	-10 +63	
SH-63TR o II	0 25 1k	7	20k	3	50-250m	4	250	3	10 1k	4	81	4	30M	À		£20 17
K-30D	0.25 1k	7	10h	3	100-500m	4	250	3	10 1k	5	5k	4	10M	4	-20 +62	
YX-350TR	0.1.1k	7	20k	3	50 250m	4	100	3	10 1k	4	8k	4	20M	4	-10-+62	
F-80TR _D	0.25-11	7	25k	3	40.500m	5	250	3	2 5 1k	6	5k	4	50M	4	-10-+62	620.78
U 50 _{DH}	0 1-1k	6	20k	3	50-250m	5	500	3	2 5 1k	5	8 k	4	5 M	4	-20-+62	
SP 10 ₀	0 25-1k	6	4k	2 5	250 500m	3	250	2 5	10 1k	5	4k	3 5	.1M	13	-20.+62	
JP.5 D	10-1k	5	2 k	3	500-500m	3	560	3	10 1k	5	2k	4	184	2		£14.93
P-2	10 lk	5	2k	3	500-250m	3	670	3	10.1k	5	2 h	4	500k	_	-20 + 36	
EM.800	0 3.1 2k	8	12M const	4	0 1 300m	4	300	4	1 2 1 2k	7	1 M consi	4	1000M	4	-20 +63	
EM 300	0 25 1k	2	10M const	4	25 5	5	250	4	2 5 1k	5	1M const	6	500M	4	_10 +62	€28.36

Postage and Packing FREE for CWO otherwise add £1.00 to above prices Cases available as optional extra

No hidden extrast All prices include P&P & VAT
For details of quantity prices phone Ann Reynolds
Electrical Wholesalers and Electricity Boards please contact Malcolm Blount, J.
Harwood Fletcher Ltd., Main Road, Underwood, Nottingham 16 5GP. Tel
Langley Mill 2386.

* QUALITY **ELECTRONICS LTD** k

(Established 1956) Tel: Lydd (0679) 20252

24 High St., Lydd Kent TN29 9AJ

(opposite the Guildhall) Telex 965265 (A/B Servolydd) ★ * * * * * WW-095 FOR FURTHER DETAILS * * * * * *

ANALYTICAL EQUIPMENT
GAS CHROMATOGRAPHY RESEARCH OVEN
PV4051/4056 (other GC items in stock)
A large capacity oven of low thermal mass for use between 35 and 400
Deg C. Provides a forced air circulating system yielding 1000 changes of
air per min. The oven has forced air color douter surfaces when the internal
temperature is high. 210-240V. 50Hz, 2.6KW. €33.50. (C.Pd. England).

IONISATION AMPLIFIER PV4075

A modern high grade low noise solid state amplifier to feed a potentiometer recorder. 18 input ranges from 10 to -12 and 5 to -7A with 5 outputs of InV to 100nW Linearity 0.1% fs. Noise less than 0.5% fs. at mass sensitivity. Back off facility. Dimensions 28 X 10 X 43 cm deep. With operating information £29.50. (C Pd. U K.)
Details of these three and other gas chromatography items, price 25p (C W.O. only). Handbooks (complete) available.

HILGER AND WATTS LARGE QUARTZ

SPECTROGRAPH
ith A.C. spark and D.C. arc source units, rotating sector
imparator, etc. Available for inspection at our Lydd Wor

PANEL DISPLAY RECORDING CAMERA PANEL DISPLAY RECORDING CAMERA
Manulactured A G 1. Specifically for the recording of complex instrument
displays on 2½ ini. x 2½ ini. shots. Fitted 80mm F3 5 lens. Shutter speeds
1/100, 1/50, 1/25 sec. and time exp. Focusing at 1.75 to 501: in 18
steps. Aperture strips F3 5 to F22. Prismatic viewinder and facility for
viewing direct on ground glass screen. Rotating filter attachment. Cord film
advance and shutter cock with septe. Button control and electrical release
facility (24V DC) Spool holds 40 exposures. Camera may be wall mounted
on bracket supplied. Tripod mounting socket provided in wooden case
F/51. Two grades available as new. Grade A £35.50 (Incl. P&P and VAT).
Somewhat used but serviceable Grade B £28.40 (Incl. P&P and VAT).

COMPUTERS AND PERIPHERALS

ICL 7070/2 UNIPLEXER (complete) £150. BRP£ 110 ch/sec. 8-chan. paper tape punches — some sitence covers £120. Mullard AW 3331 16K (25 bit) 2 uS corestores £40. Mullard AW 3795 corestores £30. I8M 729// MTUS — documentation available. £200. Ampex & D R1. digital tape heads (7 & 9 track) P.O.A. ICL 1971 & 1973 servo motors and vacuum blowers P.O.A. CDC/ICL 2802 (£058) disc drives — mechanical spares P.O.A. BCA/ICL 11500 series — electrical and mechanical spares P.O.A. BCA/ICL 11500 series — electrical and mechanical spares P.O.A. Belling-Les R.F. I suppressors — 33 phase 20A (50Hz) £30. STC Sentrycal fire (smoke) detectors — date available £15. Vactric Shaft position encoders type 1 10P101 (10 bit) £15. Tolana Schannel FM instrumentiation recorder (complete) £350. Add 8% VAT and carriage to lems above. We can also design and construct non-standard interfaces between computers, instrumentation and control equipment. I tyo have any problems in this field, do not hesitate to get in touch with us Contact D.P. Manager, Chris Seton (£xtn. 3). GE Optical Tape Readers 5-. 7- and 8-track, 300 ch/sec. built-in amps and cont ccts. Excellent condition Tested £70 inc. P&P and VAT.

AMP PATCHBOARDS Type 695448-3 and 695365-2 £27.50 ea (P&P & VAT inc)

ELECTRIC AND HYDRAULIC

We now have in stock a selection of Electric and Hydraulic Actuators providing both linear and rotary motion. A list fully describing these items is available on receipt of SAE

SHAFT ROTATION INDICATOR
With two concentrically mounted pointers. One reading 0-25 over 360° and the other reading 0-1 in 0-1 divisions over 360°. Black rectangular panel-mounting instrument 3½" square with centrally mounted ½" long drive shaft at the rear £4.25. (P.Pd.) inc. VAT

GEARED MOTORS Mycalex 80 rpm or

TAPE STORAGE CANS

Brand new finished steel cans, originally intended for 1 6mm film but ideal for stogring. Zin treels of tape. Our last supply was quickly exhausted at 30p each, but as a result of a massive new purchase we can now offer a case of 55 at £7.50 inc. P&P and VAT

PLUGS AND SOCKETS

We hold extremely large stocks of R.F. and multiway connectors manufactured by British. American and Continental firms, including Plessey. Ultra. Continental. Painton, Ether-Electromethods. McMurdo, P.E.T. Transradio. Amphenol. Cannon. Hellerman-Deutsch. Belling-Let cas well as standard D.I.N. types. We are particularly interested in quantity enquiries and will be pleased to quote competitively for your requirements.—Irequently being able to offer DELIVERY EX.STOCK. We do not at present issue a connector catalogue but quotations are offered by return.

OVER 300,000 RF AND MULTIWAY **CONNECTORS IN STOCK**



REED SWITCH INSERTS

REED SWITCH INSERTS
Overall length 1 & 85 in (Body length 1 1 in). Diameter 0 14 in to switch up to 500mA or 250V DC. Gold clad contacts 74p per doz. 64.15 per 100. E29.85 per 1,000. All carriage paid U.K.
Operating Coits for 12V supply to accept up to four standard reeds £2.50 per doz. 612.60 per 100. All carriage paid U.K.
Heavy duty type. (Body length 2 in.) Diameter 0 22 in. to switch up to 1A at up to 250V AC. Gold clad contacts £1.45 per doz. £6.95 per 100. £52.00 per 1,000. Changeover Heavy Duty type £2.80 per doz. All carriage paid U.K.
Magneta for HD reeds £1.50 per doz. A few coils available for HD reeds.



LEMANIA AIRCREW CHRONOGRAPHS

CHRONOGHAPTIO

Stainless steel case with screw back. luminous hands and markings One-litth sec sweep hand controlled independently of main movement by press to start stop and return to zero button. 15-jewel movement Many of these watches are a new but all have been completely overhauled and checked for accuracy Fitted strap. White face £18.80. Black face £19.75 inc. P&P.

GS WATCHES

All with brushed stainless steel case with screw back and black faces. Manufactured by TIMOR ETERNA. LEMANIA, VERTEX RECORD. CYMA etc. to a standard specification. Completely overhauled Fitted strap £9.05 (inc. P&P). We also have limited quantities of these watches by BUREN. HAMILTON and IVC at £15.30 inc. P&P SMITHS GS watch with sweep second hand £9.25 inc. P&P & VAT All watches available for Inspection against remittance.



LEMANIA STOPWATCHES, SPLIT MOVEMENT

Fitted with one red and one black sweep hands independently enabling elapsed periods forming part of the main period to be me separately without stopping the measurement of the main time sharp as new. Cleaned and checked. £15 inc. P&P & VAT

0/8 SEC. STOPWATCHES. Overhauled. £7.00. 1/100 SEC. STOPWATCHES, 0.6 sec. £9.00 (inc. P&P & VAT).

EX-STOCK SYNCHROS SERVOMOTORS

MAGSLIP ELEMENTS

VELDOYNE MOTOR GENERATORS and D.C. SPLIT FIELD SERVO MOTORS
In stock for various supply voltages.

PLESSEY GROUND BASED UHF GROUND/AIR TX/RX FOR EXPORT ONLY OR SALE TO LICENSED USERS

ONLY OR SALE TO LICENSED USERS
Single Channel Receiver 5820-99-932-5694
Single Channel Transmiter 5820-99-932-5698
Single Channel Amplifier 5820-99-932-5701
Power Unit for Amplifier 5820-99-932-5700
Cooler Unit 5820-99-932-3995
These assemble into free standing rack unit providing U.H.F. communications over 225.0 to 399-9MHz, the TX/Amplifier unit giving 100 Watts R.F. Output Into 50 Ohms Spare sub-units available. All are guaranteed new and unused. Full details on request.

We hold extremely large stocks of

STANTELUM & CASTANET TANTALUM

CAPACITORS

rrent stock holding exceeds 30,000 pcs and your enquiries for y requirements will receive our immediate attention.

WE HAVE ONE OF THE LARGEST STOCKS IN THE COUNTRY OF INSTRUMENTS AND COMPONENTS F/S MANUFACTURERS. TELEX 865265 RE AVAILABILITY

EXCESS MATERIAL EXCLUDING **ADVANCE ITEM**

SOLARTRON OSCILLOSCOPES
In stock CD1183. CD1212. C01220. and INSTRUMENTS SR151.
152. VP253. OS103. CO546. JX641. JX641A. VF252. JX746.
LM1420. T0980. JX603. JM1600. etc. P.O.A.

HEWLETT PACKARD SAMPLING SCOPE HP185A £324. inc. carr. and VAT. HP185B £357.

400Hz HIGH FREQUENCY ROTARY

400Hz AIGH CONVERTERS

27.5V. 150A, input 115V. 400Hz 2500VA output. Not new but in excellent condition fitted with control box containing switchgear and frequency adjustment circuits. These are extremely small for their capacity only 15m, long and 13m, high overall, including the control box which also carries the circuit diagram. £31.90 (C.Pd. U.K. Mainland). Also others including both DC. & AC input available. E.g. 415V 50Hz to 115V 400Hz 1ph 50w. £37.50 (inc. P&P & VAT).

SPECIAL OFFER OF REED RELAYS

Containing up to 4 make or break reed inserts. Parcel of 20 for £4,25, parcel of 50 for £7.85 (P.Pd U.K inc VAT).

FULL RANGE of Mk IV multiway and co-axial connectors always available to small and large users. Ex-stock delivery at extremely

competitive prices.
AIRLITE TYPE 82 Aircrew Mic Headsets, tested, £8.15 (VAT & P.Fd.

AIRCRAFT INSTRUMENTS

For industrial

UNIVERSAL AVOMETERS

Ranges DC Volts. 2.5. 10. 50. 100. 1.000 (10KD/v). DC current 1mA.

2.5mA. 10mA. 50mA. 100mA. 500mA. 10. 10. 10. 1.000

(100/V). Resistance. 100K() (mid scale 1K). 1M (m.s. 10K). 10M (m.s. 10M). 10M (m.s. 10K). 10M (m

MODEL 8 AVO METERS erhauled £37,50 with case including carriage (U.K.) and

AVO MULTIMINORS

Mk. IV in case in excellent condition £12.50 inc (P&P U K.) VAT

WEE MEGGERS
250V £14.50. RECORD WEE MEGGERS, 500V £16.50. Inc. (P&PULK) VAT

ETHER-ELECTROMETHODS LOW

INERTIA INTEGRATING MOTORS

Available at extremely low prices For 1, 6, 12 and 24V operation in stock

DESSYN TRANSMITTERS AND

RECEIVERS
for 24V.D.C. operation. We have available various types of Transmitters
and Blank Dial Receivers. Please advise us of your approximate
requirements and we will be pleased to quote.


ETHER ELECROMETHODS LOW INERTIA INTEGRATING MOTORS

FLOODLAMPS

For use with back reflectors by internationally famous company 200w. 250V ES —E8.50 per pack of 25 (post paid) Also 300w. 240V G.E.S — E5.50 per pack of 12 (post paid)
These lamps are fitted with front silvered buils to enhance reflection from

the fitting







TY	PE 7	ΓAD)	
48	66	85	118	150
X	Į.	x	I.	
42	50	78		110
£3.73	£3.91	£4.10	£5.00	£ 5.55
E3.44	£3.61	£3.82	€4.72	£5.42
£3.37	€3.54	£3.74	£4.63	£5.33
£3.40	£3.59	£3.77	£4.67	15.30
£3.57	£3.76	£3.94	£4.83	€5.40
	48 x 42 £3.73 £3.44 £3.37 £3.40	48 66 x 1 42 50 £3.73 £3.91 £3.44 £3.61 £3.37 £3.54 £3.40 £3.59	48 66 85 x 1 x 42 50 70 £3.73 £3.91 £4.10 £3.44 £3.51 £3.82 £3.37 £3.54 £3.74 £3.40 £3.59 £3.77	1 1 X 1

VU METERS AVAILABLE

TYPE SA

Dims	43	51	61	82
in	1	x	X	X
DR CTI	4.3	51	61	78
50 uA	£3 62	£3.69	£3.97	€4.22
500 µA	£3.31	£3.38	£3.63	€3.86
1mA	£3.21	€3.28	£3.53	£3.82
15v0C	£3.25	13.32	€3.60	£3.86
300×4C	£3.49	13.56	£3.77	€4.02



VU METERS AVAILABLE

FOR YOUR PRODUCTION REQUIREMENTS USE **ALPS PANEL METERS**

Substantial quantity discounts to manufacturers Remember! We are the sole importers!



	-20	TYPE	3 R	92
4	Oim:	13		
	ia	X	x	X
		56	63	72
	50 uA	£4.03	£4.28	£4.52
	500 uA	£3.68	£3.93	£4.18
	1mA	£3.58	£3.63	€4.08
	15vDC	£3.70	£3.94	€4.19
	300vAC	£3.83	€3.97	€4.32

NEW ADDITIONS to our range of PANEL METERS available at present only in MANUFACTURING QUANTITIES





Above meter forms are for moving coil movements only and house S-meter and VU-meter instruments. WW — 096 FOR FURTHER DETAILS

TELEPRINTER PAPER
Standard rois. 2 ply £6.25 per doz. 3 ply £6.75 per doz. 4 ply £7.00 per doz. Ail P Pd. U.K. Telex your order now.

AUTOMOBILE TEST EQUIPMENT
SERVO AUTOTESTER No. 1, 0-3 2 & 0.16v, 0-80 A-DC & 0.20k
Ohms, dwell angle and speed for 4, 6 & 8 cyc engines and E.H.T. SEC
VOLTS. A substitute capacitor is incorporated Size 26.6 x 14 x 16.5 c
VOLTS. A substitute capacitor is incorporated Size 26.6 x 14 x 16.5 c
VOLTS. A substitute capacitor is incorporated Size 26.6 x 14 x 16.8 c
VOLTS. A substitute capacitor is incorporated Size 26.6 x 14 x 16.7 c
SERVO AUTOTESTER No. 2, 0-16v, 0.80A dwell drigle and speed.for
4 6 & 8 cyc engines Size 16 x 95 x 6.5 cm Wt. 0.45kg. With instins
£12.85 inc. P&P & VAT
SERVO AUTOTESTER No. 3. Simultaneously on separate meters 0-16v
& 0-80A. Size 17 x 10 x 7 cm Wt. 0.45kg. Price £10.50 inc. P&P &
VAT

SERVO AUTOTESTER No. 4. Dwell angle and engine speed. Hand held instr. Size 14 × 8 × 5 cm. Wt. 0.26Kg. Price £6.95 inc. P&P & VAT.

200-250V AC MAINS TO 27V 500mA D.C. STABILISED P.S.U.



With circuit Thise interesting 27V 0.5A units (will happily provide 700mA Indefinitely) are built into an attractive grey-finished instrument case provision being made for base or side mounting. Cable entry grommets are mounted in the base of the unit. The choke capacity smoothed output is solid state stabilised against variation in input voltage and output current, and input and output fuses with spares are fitted. The output operates a builtien S.P.C.O relay to switch for instance an alarm circuit. There is adequate room for other equipment within the ventilated case, which is 12 x 10 x 6 deep.

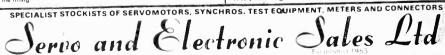
£5.50 EACH (P.Pd U.K.)

PLANNAIR

Axial Flow Fenss (with mounting) Type 6PL-122-331 Mk, 2 6in. 2.800 r.p.m. 400V. 3ph 50Hz. New and boxed £16.50 (C.Pd. U.K.). Also available tested but not new in 220/240V, 50Hz version at £6.50 (C.Pd. U.K.).

CONTINENTAL CUSTOMERS — We have a direct link by air from Lydd to Beauwas (also Channel Islands) and are 35-45 minutes drive from Dover-Folkestone with hovercraft/sea links with France and Belgium.

G.E.C. SEALED RELAYS



24 HIGH ST., LYDD, KENT TN29 9AJ. Tel. Lydd 20252 (STD 0679) VAT No. 201-1296-23. TELEX 965265

Bargains in Semi-Conductors, components, modules & equipment.

B·P·P Packs



Originated in 1959 by the Company's managing director, his were the first semi-conductor and component packs to be marketed in this country, and component packs to be marketed in this country, and indeed, the company's name grew out of "British Industrial Pre-Packed Components". Today, Bi-Pre-Pack continues to occupy a position of pre-eminence in the supply of packs as well as a vastly extended range of products detailed in our latest 24-page A.4 size free catalogue. Send 10p stamped large addressed envelope for your copy, together with our special summer bargains list, by return.

IT'S ALL IN OUR FREE CATALOGUE

Component Packs

CP1	150	Capacitors, mixed bag of paper, silver mica, electrolytics
CP2		etc. Approx. quantity, counted by weight 60p Resistors, mixed bag of different types, values, wattages
CP3		etc Approx, quantity, counted by weight 60p Wirewound resistors, mixed types, values and wattages
CP4	12	Potentiometers, pre-sets, w/wound, carbon, etc. Mixed
CP5	5	types and values 60p Earphones, single low impedance for transistor radios cassettes, etc. Less plugs, for suitable plugs see PAKs CP9
CP6	50	and CP10 60p TO-5 mounting pads, fits between transistor and board, for
CP8	500	Cable clips for G.P.O. 1/s" die cable. Nylon with hardened
CP9	5	steel pin (probably tungsten) per sealed box of 500 60p * 3.5mm plugs, miniature jack, to fit earphones in PAK CP5
CP10	5	
CP11	6	CP5. 60p± Screwdrivers. 1 x mains neon tester, 5 x grub screwdrivers
CP12		80p★ Reed relay inserfs, 1" long 1/2" dia. These will operate from
CP13	10	an external magnet or coil For magnets see PAK CP13 80p+ Magnets of various sizes for operating reed switches on PAK CP12. Ideal for burglar alarms on doors and
CP14	40	windows, etc. 60p+ Potentiometers, presets, wirewounds, carbons, dual gangs with and without switches, etc. Mixed values and
CP15 CP16	12	waitages \$1.20 Standard crocodile clips, screw fixing good quality 60pe PC boards each containing a 8F180 UHF amplifier translator A good basis for building a TV aeral pre-amp
CP17	25	as various parts inc. 60p Electrolytic Capacitors, various values and voltages, made
CP18	1	useful types, from T.V. to transistor radio and HI.FI. 60p. Light activated SCR 60 volts 1.6 amps type L9F. Ready mounted on PC board with gate resistor and leads fitted
CP19	3	Full date and circuit diagrams for 14 projects includes slave photo flash unit, burglar alarm, etc. Micro switches 1 pole change over, standard model 1 ½ 1/1 kg/1/1.

YOUR SUPPLIERS FOR:

Sami-donductors — all popular types. Opto-electronic devices inc. Nizis Tubes, Solder Tools. Tarminals, Switches, Knobs, 8z-0,7-0. Items. Aluminium Soxes, Triecs, Thyristore, Zener Diodes and much more in our catalogue and alop.

CP20 10 Relays, assorted types, Ex.G.P.D and others missed voltages (p8p add extra 30p for this item) C.20 200 Square inches not copper faminate P.C. board in approx. I pieces copp. Square inches to copper faminate P.C. board in approx. 60p. CP27 3. Phitegiass plain printed circuit boards, approx. 25% x.14%

4 Switches, miniature push to make single pole

Semi-Conductors

● TESTED AND GUARANTEED PACKS

3 SN7490 integrated circuits 14 pin dual in line TTL type Decade counter. Get one FREE, these are 60p each in £1.20p+

ALL THE FOLLOWING ARE AT 60p EACH PACK

5 SN7400 integrated circuits, 14 pin dual in line TTL type Quad 2-input NAND gate. Get one FREE, these are 15p

glass type.
TP15 20 OC81 Germanium PNP audio output transistor white glass

TP15 20 OC81 Germanium PNP audio output transistor: white glass year.

P16 20 OC200/1/2/3 transistors. PNP silicon TO.5: unmarked P177 20 1 wate treen diodes mixed voltages 6.8 to 43 volts.

P19 100 1 wate treen diodes mixed voltages 6.8 to 43 volts.

P19 100 2 N3707/8/9/10 transistors. NPN silicon plastic unmarked.

P19 100 Diodes mixture of germanium gold bonded silicon etc. auseful selection of many types marked and unmarked.

P19 100 Mullard OC45 transistors. 1 F. amp. PNP germanium p19 germanium

● UNTESTED PACKS — 60p each Specially for keen bargain hunters

50 PNP germanium transistors. AF and RF. Very good yield 150. Germanium diodes, miniature glass type 40. Zener diodes. 250 mW. OAZ240 range, average 50% good.

UT13 15

40 Zener circles 200 m.n.

25 Zener clodes 1-1½ wait top hat type, mixed voltages

40 NPN silicon planar transistors of the 2N3707-11 range,
low noise amp.

15 Power transistors, PNP germanium and NPN silicon
mostly 70-3 but some olastic and some marked

15 Integrated circuits experimenters pack, dual in line, T0-5
TTL, DTL, marked and unmarked, some definitely good but
old types.

FOR FULL RANGES — SEE CATALOGUE

POWER TRANSISTORS

	Vce	Watts	Amps	Price
40P1	15	20	3	30p+
40N2	40	40	4	30p*
40P2	40	40	4	30p*
90N1 90P1	15	45	4	25p+
90N2	15 40	45 90	4	28p*
90P2	40	90	- 8 8	35p+
Many other		la 4-a= 2 4 4 F	0	35p+

INTEGRATED CIRCUITS

MM5314 Duat in line clock chip LM380/SL60745 Duat in line 2w. audio emp. with data...etc. Duat in line I.C. sockets 8 pin 14p; 14 pin 18p¢; 16 pin 18p¢.

FET6 2N3819 2N4418 MOS FET6 3N141/MEM616	18p 20p 80p	UNI-JUNCTION TRANSISTORS 2N2160 2N2646 TIS43	65p± 48p± 31p±
PUTs 2N26027	50p	LEDs TIL209Red TIL211Green	18p* 33p*

Also Power Diodes, Thyrletors, Triace, Diace-Zener Diodes, Opto-Electronics, etc.

BRIDGE	RECTIFIERS	Plastic encapsulated	ı
m I V	bUv	100v	400v
1 amp	25p+	35p *	48p*
2 amp 4 amp	35p+	45p*	55p+
Samp	45p	50p*	80p*
	50p+ v SKB2/02400	60p+e Ov 1 5 amp 45m+	90p *

WHEN ORDERING

- Don't forget VAT at 121/21% of total value of order unless otherwise marked a pr
- MAKE SURE YOU GET OUR NAME AND ADDRESS RIGHT WHEN ORDERING.

TERMS OF BUSINESS

TERMS OF BUSINESS:

VAT at 1 2½% must be added to total value of order, except for items marked * or (8 %), when VAT is to be added at 8%. No VAT on overseas orders POST & PACKING add 30p for UK orders except where shown otherwise. Minimum mail order acceptable—£1 Overseas orders add £1 for postage. And difference will be credited or charged PRICES.

Subject to alteration without notice. AVAILABILITY All items are available at time of going to press when every effort is made to ensure correctness of information. Cash with order please. Cheques or money orders should be crossed and made payable to Bi-Pre-Pak Ltd.

Sundry

FROM BI-PRE-PAK's RANGE OF

Stirling Sound

POWER SUPPLY UNITS



MODELS TO **CHOOSE FROM**

Not only do these excellent power packs stand up unflinchingly to hard work, inclusion of a take-off point at around 13-15V adds to their usefulness and once again price value is outstanding. Generously rated for or take

SS 312 12V/1A £3.75° SS 334 34V/2A £5.20° SS 318 18V/1A £4.15° SS 345 45V/2A £6.25° SS 324 24V/1A £4.60° SS 350 50V/2A £6.75°

Please add 50p for p/p either model

SS 300 STABILISER UNIT

Add this to your unstabilised supply to obtain a steady working voltage from 12 to 50V for your audio system, workbench etc. Tested and guaranteed. £3.25*

SS 310/50 VARIABLE OUTPUT STABILISED POWER SUPPLY

POWER SUPPLY
Complete with heat sink. Gives stabilised output at any desired voltage between 10 and 50V Protected against short-circuit.
£11.00*

MONEY SAVER FOR CAR OWNERS

The Super Spark Mk.5 Capacity Discharge Ignition Unit, developed out of our original ETI model (of which we have sold well over 9,000) embles you to enjoy this system at a truly economic price. Facilities include simple adaption to pos. or neg. earth, immediate switch back to conventional ignition, anti-burglar immobilisation with all parts in totally enclosed atrona metal case. Very easy to fit and install. With full instructions (P / P add 75p).

"A very good investment indeed" (Practical Wireless, May *78)

KIT £7.95★ READY-BUILT £10.50★

X-44 R.F. CROSS HATCH GENERATOR

A-44 n.F. CHUSS HAI UNI BENEHATOR
Improved version of our famous Mk. 2 model, of which thousands are in
regular use Size 150×75×50mm strong plastic case with
handle fattand, 4 push button operation. 4 patterns Self-contained line
and frame generator and synchro pulse. Pre-set adjust for R F output
and line // trane synch Uses 4 sikaline type 1800 batts. Blank reater
facility. FOR COLOUR AND MONO (P/P add 50p)

£27.50 & Built

TV SIGNAL STRENGTH METER

As described originally in "Television," Dec. 74/Jen-reading of strength of signal received on UHF aerial, or reprints of articles. (P/P 50p.)

To: BIPRE-PAK,	220/224	WEST	RD.	
WESTCLIFF-ON	-SEA, ES	SEXS	SO 9	DF

for which I enclose NAME

ADDRESS

TELEPHONE: SOUTHEND (0702) 46344. FIRST IN U.K. WITH PACKS FOR ELECTRONIC USERS

220 224 WEST ROAD, WESTCLIFF-ON-SEA, ESSEX SSO 9DF.

PANEL LETTERING

....for that professional look

A unique patented system of rub down lettering needing no position marks on artwork or facia panel. This new system ensures correct spacing of characters and a clean finish no matter what the application.

A neat and professional job is assured under our money back guarantee.

Send today for a pack containing capitals, lower case and numerals together with straight edges, spacer carriers, line spacers, applicator pencil, full instructions and order form.

Prices including postage, packing and VAT.


1/8"Complete kit £1.00 1/4" Complete kit £1.00

1/2" Complete kit £2.50

E. R. NICHOLLS

46 LOWFIELD ROAD STOCKPORT CHESHIRE

061-480 2179





IC's

58-60 GROVE RD. WINDSOR, BERKS, SL4 1HS.

ADD 8% VAT TO PRICES MARKED *
ADD 124% VAT TO ALL OTHER PRICES.
SEND CWO (EXCEPT GOVT. DEPTS.) POST & PACKING 20th FOR THE UK

NEW FAST SERVICE, LOW PRICES.
MONEY BACK IF NOT SATISFIED,
ALL BRAND NEW TOP GRADE FULL
SPEC DEVICES, GALLERS WELCOME
NEW CATALOGUE LIF! FREE SAE.
BARCLAYCARD & ACCESS BY POST
OR TELEPHONE ON 15 MINIMUM.

SERVICE



ALL FULL SPEC. DL707 COM.ANODE & DL704 COM.CATHODE 0.3" 0-9DP 89p.ea * 747 JUMBO 0,6" CA

LED DISPLAY £1.75. 3015F 0-9DP £1.25.

DISCO etc STROBE ZENON TUBE (5 ea. • EDS red 12P.

209 STYLE OR 0.2" NO CLIP 11p* TIL209 or 0.2"RED & CLIP 13p* GREEN LARGE/SWALL & CLIP 22p* ORANGE LARGE/SWALL & CLIP 22p* ORP12 57p* 2N5777 33p* TEC12 50p* DIGITAL CLOCKS MM5316 £5*

MM5314 £3,39* MM5311 £5* AY51224 £3,49* PCB £1* CAPACITORS

CERAMIC 22pf-0.1uf 50v 5p.
ELECTROLYTIC:10/50/100 uf 10 or
25v 7P. 50v 9p. 2uf/10v 6p.
1000uf 25v 18p.200/500uf 9p.
POTENTIOMETERS LIN/LOG 16p ea
PRESETS 6p. RESISTORS 1 P ea

HEATSINKS T05/18 7p.T03 15p.
SWITCHES: SPST 19p.DPDT 24p.
DIN PLUGS ALL 12p. SCOKETS 9p.
ALICASES: AB5/AB7 50p AB13 65p
TRANSFORWERS 100mA 89p ca*
\(\frac{1}{2} \) A/1A 8/12 or12/24 \(\frac{1}{2} \) each. NEW AUDIBLE WARNING BLEEPER 11

TRAMPUS FULL SPEC PAKS ALL ET ea PAK A 10 RIP LIDS our choice £1*
PAK B 5 741C OP AMP 8 PIN £1*
PAK C 4 2838055 (1*.D 12 BC109£1*
PAK E 10 BC182 £1.F 11 283704 £1
PAK G 8 BFY51 £1*.H 9 283819£1
PAK J 9 2838053 £1*.K 40 18914 £1

LOW PRICES

100	
703 RF/IF 26p	MC1303 £1,47
709 TO99 22p*	MC1310 £2.09
709 DIL 14 28p*	MC1312 SQ £1.50
710 DIL 14 31p*	MC1318 £2,50
723 Regul'r 45p*	MC1330 75p
741 DIL 8 20p*	MC1339 £1.49
741 DIL 14 31p*	MC1350/1/2 75p
741 TO99 31p*	MC1466 /9 £3
747 2x741 67p*	MFC4000 1W 59p
748 DIL 8 27p*	NE536 FETOPA £2*
7805 5V £1.39*	NE540 £1,10*
7812 12V £1.39*	NE550 2vR' £1 *
7815 15V £1,39*	NE555 TIMER 41p *
7900 Series £3 *	NE556 2x" 84p*
76013 6W AF 75p	NE560 PLL £4.00
CA3046 59p CA3048 £2.20 CA3054 £2	NE561 PLL £4,00
CA3048 £2.20	NE562 PLL £4,00
CA3054 £2	NE563 £2,25
ICL8038 £2.69*	NE565 £2,50
LM300 £1,50*	NE566 £1,55
LM301 OPA 41p*	NE567 £2,20
1.M304 0-40V £3*	SN72741 741 20p*
LM308 Ht Bo 95p*	SN76660 IF 75p
LM309K 5V £1,75*	SN76611 IF £1
LM372 IF £2,00	TAD100 &IF £2
LM377 2x2W £3	TBA800 89p
LM380 60745 89p	TBA810 7WAF 80p
LM381 £2	TBA820 £1.49
LM3900 40PA 63p*	ZN414 RX 99p

£1.49 RX 99p 19N TTL 7474 9p* 27p*

7400 7400 9p*
7401 10p*
7402/3 11p*
7404 13p*
7405/6/7 25p*
7408/9/10 9p*
7413 26p*
7420/30 12p*
7440 12p*
7441 64p* 27p*
37p*
60p*
43p*
43p* 7496 74100 26p*

TRANSISTORS

• • • • •	-					
RICE EACH: -		MATC				20p4
C127 & 128 ¹	Op*	INS.				
		TIP2				43p
C187 & 188 ¹		TIPS		&	32	54p
D149 4		TIP4				63p
D161 & 162 3		TIP4				67p
C107		TIP2				99p
C107B 1	12p*	TIPS				67 p
C108	7p*	TIS				26p
C108B	12p*	ZTX1				11p
C109	8p*	ZTX				20p
C109C	12p*	ZTXS				42p
	9p	2N70				11p
	12p	2N26				38 p
C167/8/9	12p	2N29				20p
	18p	2N29			048	9p
3C182/3/4A&L	10p	2N3				16p
3C212/3/4A&L	12p	2N3				42p
3CY70/1/2	16p*				15₩	37p
3D131 & 132	39p*	2N3				60p
	35p				3/4/	
	14p*				1/8/9	
3FY51	14p*				11	85
BFY52 & 53	14p*				FET	127
BSX19/20/21	16p*	2.13			FET	40p
4J2955 TO3	75p*				FET	16p
MJE2955	89p*	2N3				15p
MJE3055	64p*				nini	31;
MPU131 PUT	49p	21/5	45	7	FET	45p

NEW HOTOROLA CD14533 \$2.33	
CD4001 16p	5*
CD4017 82p* CD4071 17; CD4018 82p* CD4081 17; CD4082 77p* CD4510 11.1; CD4023 16p* CD4511 11.9; CD4024 63p* CD4528 11.1; CD4027 45p* CD4558 12.3;	* 7* 7* 7* 7* 8 9* 9* 0*

TELEPHONE 54525

DIODES

OA81 & OA91 GERMANIUM 5p.
1N4001 1A50V & 1N4002 5p*
1N4004 6p* 1N4007 9p*
1N4148 & 1N914 SILICON 4p.
ZENERS EZY88 400mW 9p.
ZENERS 14W 17P.21Jnoise/IBRIDGE RECTIFIER 1A50 18p
1A400V 25p. 4A100V 45p .eM 5p. 002 5p* 9p*

SCR's TRIACS SCR's TAG1/400 1A400V 50p*
1A50V 38p* 1A 600V 70p*
C106D 4A400V SCR ONLY 47p*
TRIAC SC146D 10A400V 11*
TRIAC DISCO 16A400V 11,75'
DIACS:ST2 20p,BR100 25p

vero 36PINS 28p*FACE CUTTER49p*
COPPERCLAD 0,1 PITCH VERO
2½"\55" 32p* 2½"\x3½" 29p*
3½"\x5" 37p* 3½"\x3½" 32p*
3½"\x17" £1.70*
3½"\x17" PLAIN 0.1"£1.06*
DIL BREADBOARD 6x4" £2*

Bel

DALO ETCH RESIST PEN 69P* FEC ETCH PAK 500gm 89P* 6x4" COPPER BOARD 50P* PCB KIT 3 ITEMS £2* CASSETTE MECHANISM £9 & AS£12

TGS GAS DETECTORS 308etcf2* UIL SOCKETS

TOP QUALITY NYLON SOCKETS 8PIN 12p* # 14PIN 12p*16PIN 12p SOLDERCON PINS: 100 65p*1000 £3.50*



Climax House, 159 Fallsbrook Rd., Streatham London SW16 6ED

Tel: 01-677 2424 Telex: 946 708

BD124 100 Oc220 010 IN4009 0105 2N3914 020 ISN7473 0.41 INTEGRATED SINCE
--

SPECIAL OFFER

Terms of Business: Mon. to Fri. Open for callers 9 a.m. to 5 p.m. Closed Sat. Express postage 15p for 1st valve; 2p each additional valve. Express postage: 15p per order for transistors. Prices on application for any type not listed. Obsolete valves a speciality. Prices correct when going to press. This applies to the U.K.

PROXIMITY SENSOR

TYPE EP45

ANIMAL VEGETABLE OR MINERAL

A new type of dielectric detector which is not limited to metals. Will detect movement of most materials at considerable distances. Variable sensitivity, will detect humans and animals easily up to six feet away and provides a,T.T.L. compatible output pulse of adjustable width. Will count up to 5000 objects per minute.



Applications include security devices, process control and counting, automatic alarm, and hazard warning systems, vehicle security, detection of humans and animals, etc. Power supply requirements 12-15 volts at 30mA.

PHYSICAL & ELECTRONIC LABORATORIES LTD.

MANUFACTURERS OF PRECISION ELECTRONIC EQUIPMENT 28-Athenaeum Road, Whetstone, London N20 9AE. Tel. 01-445 7683



STATE STATE STATE	Brochu BRITI P.O. B	SH	vithou NATI	t obliga ONAL	tion RA	to: DIO	& E	LEC	CTR	ONI	CS S	СНС	OOL	,
100	NAME ADDF												\AAA/	19
2	ADDI	ILS) —										-	_

SINCLAIR AND **CBM CALCULATORS***

CBM CALCULATURS*
Sinclair: Cambridge Scientific £11.45.
Oxford 300 £13.30. Programmable Scientific with free mains unit £24.95.
Mains adaptors for all models £3.20.
CBM: SR7919D 8 digit or 5+2
memory / trig / log/pi/powers £11.90.
796MD 8 digit/%/memory £5.98. ins adaptors £3.20.

FERRANTI ZN414

IC radio chip £1.44. Extra parts and pcb for radio £3.65. Case 90p. Send sae for free leaflet.

BATTERY ELIMINATORS

STABILIZED POWER UNITS
Milleria series. Switched 1 to 30V in
0.1V steps. 1A output: Kit £11.45. Kit + case £14.40. 8uilt £18.40.
2A output: Kit £13.95. Kit + case 2A output: Kit £13.95 £16.90, Built £20.95.

WAY SPE-6-W/

Switched output of 3, 4½, 6, 7½, 9, 12V at 500mA

E5.20. 6-WAY DOUBLE RADIO MODEL Switched output 3+3, 4½+4½, 6+6. 7½+7½, 9+9, 12+12V at 250mA. Also 15, 18, 24V single £6.20. 3-WAY MODEL

itched output of 6 / 7½ / 9V at 250mA

RADIO MODELS

50mA with press-stud battery connectors for radios etc. 6V £3.45. 9V £3.25. 4½+4½V £4.45. 6+6V £4.45. 9+9V £4.45. Also 9V 300mA £3.95.

ASSETTE MAINS UNITS 7½V output with 5 pin DIN plug. 50 model £3.45. 300mA model £3.95. CAR CONVERTERS 50mA

Input 12V DC. Output 6, 7½, 9V DC 1A regulated £4.75 x.

PRINTED CIRCUIT KIT*

Make your own printed circuits. Contains etching dish, 100 sq ins of copper clad board, 11b ferric chloride, etch resist pen, drill bit and laminate cutter £3.95.

SINCLAIR BLACK WATCH*

Fully assembled with black strap £20.95. Bracelet £2.00.

SINCLAIR IC20

IC20 10W+10W stereo amp kit with printed circuit £4.95, PZ20 Power supply for above £3.95. VP20 Control and preamp kit £7.95.

SINCLAIR PROJECT 80

FM tuner £13.25, Q16 £9.50, PZ5 £3.95, PZ6 £8.70, PZ8 £9.10, Trans for PZ8 £5.60, Z40 £5.75, Stereo 80 £11.95, Project 805Q £18.95,

JC12 AMPLIFIER

6W IC audio amp with free data and printed circuit £1 95+

DELUXE KIT FOR JC12

Volume and tone controls and extra part for the pcb. Mono £2.33. Stereo £4.95.

JC12 POWER KIT

Supplies 25V 1Amp £3.55. SEND SAE FOR FREE LEAFLET

S-DECS AND T-DECS*

S-DeC £2.24 T-DeC £4.05 u-DeCA £4.45 u-DeCB £7.85 16 dil IC carriers with sockets £2.21



RATTERY ELIMINATOR KITS

Send sae for free leaflet on range.

100mA radio type: with press stud terminals. 4½V, 6V or 9V £1.95.

100mA double radio type: with press stud terminals. 4½+4½, 6+6 or 9+9V

100mA cassette type: 7½V din plug.

\$\text{Stabilized 8-way types: transistor stabilized to give low hum. 3 / $4\frac{1}{2}$ / 6/ $7\frac{1}{2}$ / 9 / 12 / 15 / 18V 100mA model £3 15 500mA model £4,65.

£3.15. bU0mA model £4.65. Heavy duty 13-way Ytypes: 4½ / 6 / 7 / 8½ / 11 / 13 / 14 / 17 / 21 / 25 / 28 / 34 / 42V 1A £4.40. 2A £6.95. Car converter kit: Input 12V DC. Output •6 / 7½ / 9V DC 1A regulated £2.95.

SWANLEY ELECTRONICS DEPT. WW, PO BOX 68, SWANLEY, KENT BR8 8TQ Post 30p on orders under £2, otherwise free. Prices include VAT. (Overseas customers deduct7% on items marked to otherwise 11%). Official orders welcome

NEW FROM E.S.E.

A full frequency range graphic equaliser YOU can afford!!

For JUST £35.00 plus VAT

noises at seven different fre-

Bring all your recordings, P.A., discos, lead guitar, bass guitar, organ, anything amplified to life at the touch of a slider!!

No more annoying amplifier noises — just clear, true sound!
Frequencies from 60 Hz to 10 kHz! Cut or boost each frequency by

maximum of 15 dB! Hi and lo gain inputs.

Powered by just two PP3 batteries which last for ages. Or built in mains power unit available at £9.50 + VAT.

Try it and you'll buy it - it will change your concept of sound.

Trade enquiries welcomed.

Condensed Technical Spec

You can tune out all unwanted Max. output: terminated to 600% noises at seven different fre-

10 dB>1.6 volts peak to peak, 2.5 volts R.M.S. Signal to noise ratio: input terminated with 47K resistor. All filters at max. better than -70 dB. Frequency response: All filters at central better than ± 2 dB. Filter slope: Better than ± 13 dB per octave. Filter ranges: Max. ± 15 dB at 60, 180, 480 Hz, 1, 2, 4, 5 and 10 kHz.

Name		,	
Addres	s		

WW-070 FOR FURTHER DETAILS

TRANSFORMERS SAME-DAY DESPATCH ALL EX-STOCK -

MAINS ISOLATING
PRI 120/240V SEC 120/240V
Centre Tapped and Screened 12 and/or 24-VOLT Primary 220-240 Volts Amps Ref 24v (Watts) £ 3.10 0.5 36 20 60 .66 .80 1.54 1.86 2.41 2.97 4.43 5.09 65 65 80 80 3.10 4.69 5.33 8.54 10.32 12.47 14.33 95 71 18 150 151 100 1.25 1.53 1.53 1.79 200 70 108 72 116 17 250 350 .95 1.10 1.10 5.50 500 750 1000 5.80 21.94 BRS 7.48 10.91 30.51 34.89 38.92 BRS 16 1.73 1.73 BRS 156 BRS BRS BRS 115 187 20 30 10 15

2000 159 3000 115 or 240 sec only 61.48

158

1500

50 VOLT RANGE

SEC. TAPS 0-19-25-33-40-50V				Ref.	Amps	£	P&P
Ref. 102 103 104 105 106 107 118	Amps 0.5 1.0 2.0 3.0 4.0 6.0 8.0	£ 2.71 3.55 4.95 6.10 7.98 12.71 13.63 17.75	P&P .65 .80 .95 1.10 1.25 1.37 1.73 3RS	112 79 3 20 21 51 117 88 89	0.5 1.0 2.0 3.0 4.0 5.0 6.0 8.0	1.90 2.52 3.77 4.70 5.56 6.73 7.52 10.20 10.36	.65 .80 .80 .95 1.10 1.25 1.37
119	10.0	17.73	2113	0.0			

CO VOLT BANGE

	U VULI	DAIA	
SEC	TAPS 0-24	-30-40-4	18-60V
Ref.	Amps	£	P&P
124	0.5	2.48	.80
126	1.0	3.68	.80
127	2.0	5.33	.95
125	3.0	7.90	1.10
123	4.0	9.19	1.53
40	5.0	10.24	1.37
120	6.0	12.07	1.53
121	8.0	15.75	BRS
122	10.0	19.40	BRS
189	12.0	20.25	BRS
-		1000	

HIGH VOLTAGE

	U 11 -		_			
	MAINS ISOLATING					
		or 400 / 4				
Sec 1	00/120	or 200 /	240			
VA	Ref.	£	P&P			
1.10	243	4.37	1.10			
1.53	247	10.93	1.53			
1000	250	26.31	BRS			
2000	252	44.12	BRS			

TRANS CASES NEW COMBINED WALL &

	- rev	OH 10101	,,,,,,,,,,,,,,,,,,,,,,,,,,,,,,,,,,,,,,,
W	D	H	
5">	41/2	" × 7"	€5.59
6"	< 6''	× 8′	£5.77
		× 9"	£6.52
		× 13"	£7.17
		" x 3"	£9.16
		" ×17"	
		90p VAT	

FREE FITTING

If case and transformer ordered together — fused, with cable in and cable out.

BRIDG	SE R	EC.	TIFIERS	
200v	2A		45	3
400v	2A		55	
200v	4A		65	
500v	10A		£2.3	
:P&P	15p.	VAT	121/2%	

METERS	
AVO8	£61.09
AV072	£24.07
AVOMM5	£20.94
AVO TT169	£24.52
1	C4 2 00

£12.00 U4315 £12.6 (USSR) inc. steel carry case Avo Cases and Accessories P&P £1.25, VAT 8%

STEREO F.M. TUNER

4 Pre-selected stations Switched AFC Supply 20-35v 90Ma Max. £19.95. P&P 25p. VAT 121/2%

MAGNETIC TO CERAMIC CARTRIDGE CONVERTER Operating Voltage 20/45v ONLY £2.65 P&P 18p VAT 121/2%

BSR MINI-DECK

4-speed autochanger Garrard SP25 Mk. IV £18.23 Chassis). **£1** P&P 80p. VAT 12½%

AUTO TRANSFORMERS

30

30 VOLT RANGE

SEC. TAPS 0-12-15-20-25-30V

		~~				
	Ref.	VA		TO TAPS	£	P& P
		Wa				
	113	20	0-115-2	10-240V	1.75	.59
	64	75	0-115-2	10-240V	3.05	.80
	4	150	0.115.2	10-220-240	OV 4.33	.80
	66	300	0		6.11	.95
	67	500			9.36	1.37
					14.36	1.73
	84	1000				
ı	93	1500		.,	19.02	BRS
	95	2000			25.41	BRS
	73	3000			36.84	BRS
L	_					

SCREENED MINIATURES

	SCHEENED MINIMA						
Ref.	mA	Volts	£	P&P			
238	200	3-0-3	1.62	.46			
212	1A. 1A	0-6, 0-6	1.93	.5B			
13	100	9-0-9	1.56	.32			
235	330,330	0-9, 0-9	1.64	.32			
207	500, 500	0-8-9, 0-8-9	2.02	.65			
208	1A. 1A	0-8-9, 0-8-9	3.07	.65			
236	200. 200	0-15, 0-15	1.56	.32			
214	300, 300	0-20, 0-20	2.03	.65			
221	700 (DC)	20-12-0-12-20	2.38	.65			
206	1A, 1A	0-15-20, 0-15-20	3.63	.80			
203	500, 500	0-15-27, 0-15-27	3.15	.B0			
204	1A, 1A	0-15-27, 0-15-27	4.14	.80			
5112	500	0-12-15-20-24-30	1.97	.65			

CASED AUTO TRANSFORMERS

CASED	7010.	1117						
240v main	240v mains lead output and USA 2-pin outlets							
20VA	£3.29.	P&P 80p	Ref.	113W				
150VA	£6.37.	P&P 95p.	Ref.	4W				
500VA	£10.97.	P&P£1.37.	Ref.	67W				
1000VA	£18.39	BRS.	Ref.	84W				
2000VA	£28.71	BRS.	Ref.	95W				

HIGH QUALITY MODULES	
3 watt RMS Amplifier	£2.30
5 watt RMS Amplifier	£2.65
10 watt RMS Amplifier	£2.95
25 watt RMS Amplifier	£3.95
Pre-Amp for 3-5-10w (new)	£6.50
Pre-Amp for 3-5-10w (new)	£13.87
Pre-Amp for 25w	€1.20
Power Supplies for 3-5-10w	€3.00
Power Supplies for 25w	£1.90
Transformer for 3w	
Transformer for 5-10w	£2.30
Transformer for 25w	£2.60
P&P Amps/Pre-Amps/Power Supplies	18p
P&P Transformers	58p
VAT 121/2%	-

NEW STEREO 30

Complete chassis inc. 7+7w r.m.s. amps, pre-amp, power supply, front panel, knobs (needs mains trans.), £15.75. Mains trans. £2.45. Teak veneered cab. £3.65. P&P 88p. VAT 12½ %.

POWER UNITS

CC12-05, Output switched
3. 4.5v, 6v, 7.5v, 9v, 12v at
£4.08, P&P 48p, VAT 12½%. 500mA

ANTEX SOLDERING IRONS

15W £2.90. 18W £2.75. 25W £2.45 Soldering iron kit £3.90 Stand for above £1.13. P&P 25p. VAT 8%

PLEASE ADD VAT AFTER P&P ELECTROSIL AND SEMICONDUCTOR STOCKISTS, AUDIO ACCESSORIES & BARGAIN PAKS CALLERS WELCOME (MON.-FRI.) OR SEND STAMP FOR LISTS

Barrie Electronics Ltd.

3,THE MINORIES, LONDON EC 3N 1BJ TELEPHONE: 01-488 3316/8

NEAREST TUBE STATIONS: ALDGATE & LIVERPOOL ST

HART ELECTRONICS The Only Firm for Quality Audio Kits

J. L. Linsley-Hood High Quality Cassette Recorder



Master Board with one Replay Amo removed

As these circuits in recent issues of "Wireless World" are capable of such an excellent performance we feel that it is not sensible to sacrifice this potential by designing a kit down to a price. We have therefore spent a little more on professional hardware allowing us to design a very advanced modular system. This enables a more satisfactory electrical layout to be achieved, particularly around the very critical input areas of the replay preamps. These are totally stable with this layout and require no extra stabilising components. Many other advantages also come from this system which has separate record and replay amps for each channel plugging in to a master board with gold plated sockets. The most obvious is the reduction of crosstalk and interaction which could cause trouble on a single plane board, with our modular system the layout is compact but there is no component crowding. Testing is very easy with separate identical modules and building with the aid of our component-by-component instructions is childishly simple, but the finished result is a unit designed not to normal domestic standards but to the best professional practice.



LENCO CRV CASSETTE MECHANISM

High Quality, robust cassette transport for Linsley Hood Recorder. Features fast forward, fast rewind, record, pause and automatic cassette ejection facilities. Fitted with Record/Play and Erase Heads and supplied complete with Data and extra cassette ejection spring for above horizontal use. Ex-stock £19.10 \pm £2.38 VAT.

- 71x Complete set of parts for Master Board, includes Bias oscillator, Relay, Controls, etc. £9.83 + £1.23 VAT.
 72x Parts for Motor Speed and Solenoid Control for Lenco CRV Deck.
- £3.52 + 44p VAT.
- 73x Complete set of parts for stereo Replay Amps and VU Meter Drive. £8.02 + £1 VAT

74x Complete set for Stereo Record Amps. £6.64 + 83p VAT

75x Complete set of parts for Stabilised Power Supply including special Low Hum field Mains Transformer. This unit is a separate $3.5^{\prime\prime}$ x $5^{\prime\prime}$ PCB designed so that the motor control board fits above it to save space. £8.29 + £1.03 VAT.

ballistics and built-in illumination, £6.48 \pm 81p VAT PER PAIR

ALL PARTS ARE POST FREE

Please send 9 x 4 SAE for lists giving fuller details and Price breakdowns A suitable Metalwork and Front Plate will be available soon

Penylan Mill, Oswestry, Salop

Personal callers are always welcome, but please note we are closed all day Saturday

The SECOND-USE Computer Specialists

COMPUTER SALES Peripherals and Systems for Data Processing AND SERVICES Systems, Equipment and Components

Mini~Computer Exchange

JUST RECEIVED — SUPERB, hardly used, PDP8E SYSTEM ON VIEW IN OUR SHOW-ROOM NOW AND AVAILABLE FOR IMME-DIATE DELIVERY.

PDPSE 24K Processor complete with CIPHER X100 9-track 800 bpi. Magnetic Tape Unit and control, plus ASR33 Teletype. Mounted in double 5tr. rack calunet complete with AC power distribution unit. Price £4,750 (including full technical documentation and diagnostic tapes).



PDP8I Rack-mounted 8K Processor with Teletype control module

PDP11/20 20K Processor with Dual DECtape and Control, 64K Disk Drive and Control, Real Time Clock, Line Printer

NOVA 840 Rack-mounted 24K System complete with 128K Novadisc. VDU and Real Time Clork PDP11 Interface, DC11-AC Serial Line System Unit, DC11-DA Full Duplex Serial Module Set.

PDP8E Option Modules KD8E Databreak, KP8E Power Fail/Auto Restart, MI8E Bootstrap Loader

- many spares in stock

HEWLETT PACKARD 9830A Programmable Calculator DEC Power Supplies 728A +10/-150V 50Hz

Carriage extra details on request.

DEC Power Supplies 7/28A + 107-150V 5UN2
TERMINALS — LARGE STOCKS AVAILABLE
ASR33 Teletype from £445.00
KSR33 Teletype from £250.00
ASR35 Teletype from £250.00
IBM73 I/O Golfball Typewriter from £275.00
SPECIAL OFFER

Cossor DIDS 401.2 Visual Display Units 13 lines x 40 characters 8½x4½" screen) 64 character repertoire with detachable ASCII keyboard. (Control device required.)

Peripheral Equipment

DEC DF32 Disk Drive & Control
DEC TU60 Dual Cassette Drive & Control
DEC RT02 Single-line Alphanumeric Display & Control
(All above supplied complete with control module for PDP8E/F/M'
series and all connecting cables)

series and all connecting cables)

CALCOMP 555 Digital Incremental Plotter

(CL 2802 8 Meg. Disk Drives (=CDC 9450). Control Units available with multiple orders only. From £450.00

ELLIOTT 803 Film Handlers Bargain price to clear

SANDERS 720 Data Display System 6 ASCIL-coded visual display units Inked via control unit to communications buffer. Complete with all connecting cables, technical manuals, etc. Suitable for use with IBM 360/370 and many other mainframes.

FLETYPE BAPE 110 cps. Synchronous Punch 5/7/8 channel. Self-contained, mains operated unit consisting of punch-unit, base, motor and tape supply spot int consisting of punch-unit, base. Price £145.00. Sound reducing cabinet available at £25.00. Frice £145.00. Sound reducing cabinet available at £25.00 cps. Complete with supply and take-up spools, tape low/cout sensor and large built-in chad box £595.00. Control unit also available.

FALLY P120 panel-mounted perforator. Asynchronous operation up to 10 cps. Integral supply and take-up spools. Price £150.00

TALLY P120 Rack-mounting perforator. Asynchronous operation up to 60 cps. Integral supply and take-up spools. Complete with Model to 5088 transstories drive package £495.00

WELMEC LOW-SPEED PUNCH Magnetically driven up to 17 cps ideal for data logging. Large chad box £45.00

WELMEC R82 solenoid-operated mechanical reader. Low cost low speed caber for speeds up to 17 cps. Compact free-standing unit £45.00

ELLIOTT high-speed photo-electric paper tape readers. 200/250 cps Compact, table-top unit. From £145.00.

cps. Compact, table-top unit. From £145.00.

MINIATURE MATRIX PROGRAMME BOARDS. XY matrix board with 3mm grating. BRAND NEW by Ghielmetti of Switzerland. 20:30 positions (4½" x 3") £15.00: 12x10 (2½" x 2½") £8.00; 3x10 (1¾" x 1") £4.00. P&P 40p. Diode pins available to special order from 40p each.

MAGNETIC TAPES. Manufacturer's surplus stocks just received Brand new in original sealed backs '8" x 2.000 ft. £4 per reel. ¾" x 2.400 ft. £4.50 per reel. P&P extra.

Kevboards

NEW STOCKS CLARE-PENDAR **KEYBOARDS JUST** RECEIVED . . .

ASCII-Coded TTL-compatible 4-bank alphanumeric reed-switch keyboards with ROM encoder chip, strobed output two-key rollover and debounce Standard 7-bit ASCII code (no parity). Supplied complete with circuit diagrams and code charl

Power Supply +5VDC +/-5% 150mA, -12VDC +/-10% 10mA, Output Logic Levels Data Bits 1 through 7, Ov. "O." 45V, 26v." 1-5.25V Fan Out. One standard TTL load. Strobe. 2.6v. "1. 5.25V Fan Out. One standard TTL loads Strobe signal delay 10 milliseconds normal to allow data to stabilise.

KB6: 56-station standard Feletype layout. AS RECOMMENDED FOR PRACTICAL WIRELESS VIDEO-WRITER PROJECT Price £35.00, plus £1.00 P&P + 8% VAT

KB7: Similar to KB6 PLUS 8 additional key-stations (standard ASCII 64 character set) PLUS lower-case Alpha facility Price £42.50, plus £1.00 P&P + 8% VAT

ALSO AVAILABLE --- SPECIAL LOW-COST KEYBOARD KB5: 3-bank alphanumeric Baudot-coded 36-station keyboard TTL-compatible, strobed output. Price £20.00, plus 75p P&P + 8%


Add 8% VAT to all

COMPUTER SALES & SERVICES (EQUIPMENT) LIMITED. Callers welcome Monday to Friday 9 a.m. to 5 p.m.

BENTLEY ACOUSTIC CODDOD ATION I TD

		U	۲	ľÙľ	KÆ	1 /	\mathcal{I}	NI	L		J.				9.70 9.34		0.40	PY800 PY801	0.40 0.40	U31 U33	1.75	IN1124A	0.16	AF139 AF178	0.76	GD8	0.23	OC65	1.31
7.0	6101	ICEST	FR F	ROAD.	LIT	TLEH/	AMP	TON,	SUS	SEX.	Tei.	6743		E1.86	8.60 9.47	PCC85	0.47	PZ30	0.59	U35	1.75	1N4952 2N404		AF180 AF186	9.56° 9.64	GD11 GD12	0.23 0.23	OC70 OC71	0.14 0.13
I ′^	A	LL PR	ICES	SHO	WN	INCL	JDE	V.A.T	. AT	121/2	%		- 1	EL95	0.67		0.61	QP21 QQV03/	1.10	U37 U45	1.20	2N966	18.0	AF239	0.44	GD14	0.58 0.47	OC72 OC74	0.13 0.26
0B2	0.40	6B8G				12AU7	0.34	30P19/	- 1	ATP4	0.50	EBC81	0.45	EL360 EL506	1.80	PCC189	0.52		2.00	U47 U49	8.71	2N1756 2N2147		ASY27 ASY28	0.50 0.38	GD15 GD16	0.47	OC75	0.13
0Z4	0.55	6BA6	0.40	6L7(M)	0.60	2AV6	9.90	30P4 30P16			0.50	EBC90 EBC91	0.50	EM80	0.55	PCC805 PCC806	0.75	QS75/20 QS95/10		U50	0.55	2N2297	0.26	ASY29	0.58	GETI13		OC76 OC77	0.18 0.32
1A3 1A5GT	9.60 9.55	6BC8 6BE6		61.12 61.18		12AX7 12AY7		30P18	0.58	AZ41	0.50	EBF80	0.40		9.69	PCF80	0.40	QS150/1	5 1.80	U52 U76	0.60	2N2369 2N2613		BA102 BA115	0.53 8.16	GET118 GET119		OC78	0.18
1A7GT	0.60	6BG6G	1.00	6L19	2.00	12BA6	9.50	30PL1			0.75	EBF83 EBF89	0.45 0.40		0.45	PCF82 PCF84	0.45 0.70	QV03/1 QV06/2		U78	0.45	2N3053	0.38	BAI16	0.21	GET573	0.44	OC78D OC79	0.18 0.47
1B3GT	1.00	6BH6 6BJ6		6LD12 6LD20		12BE6 12BH7	9.55 9.55	30PL12 30PL13				EBL21	2.00		1.20	PCF86		RII	1 80	U81	0.80	2N3121 2N3703		BA129 BA130	0.14	GET587 GET872		OC81	0.13
1C2 1D5	0.75	6BK7A	0.85	SN7GT		12BY7	0.85	30PL14	1.29		2.00	EC52 EC53	1.00	EM87 EMM903	1.10	PCF87	8.77	R16	2 00	U153 U191	0.40	2N3709	0.23	BA153	0.18	GET873	0.18	OC81D	0.13
1G6	1.00	6BQ5	0.34	3PL12	0.40	12E1	3.50	30PL15 35A3			0.60	EC54	1.00	EY51	0.45	PCF200 PCF201	1.00	R18	1 20	U192	0.40	2N3866	1.16	BCY10 BCY12	9.53 9.58	GET882 GET887		OC82 OC82D	0.13 0.13
IH5GT	0.80	6BQ7A 6BR7		6P15 6Q7G			0.40	35C5	0.80	CV63	1.00	EC86 EC88	9,84 9,84		0.45	PCF800	0.77		8.75 0 68	U193 U251	0.40	2N3988 2S323	0.58	BC Y12	0.23	GET889		OC83	9.23
1LD5	8.78	6BR8	1.25	₫Q7GT	9.58	12K5	1.50	35D5 35L6GT			0.25 1.00	EC92	0.55	EY84	1.20	PCF801 PCF802	0.49		0.48	U281	0.75	AA119	0.18	BCY34	0.26	GET896	0.26	OC84 OC123	9.28 9.26
1LN5 1N5GT	0.70 0.75	6BS7 6BW6	1.70	6Q7M 6R7G	9.65 9.70	12K7GT 12K8	9.75	35W4	0.55	CY31	0.70	ECC32 ECC33	1.00	EY86./7 EY88	9.37 9.55	PCF805	1.00		1.50	U282 U291	0.70 0.50	AA120 AA129		BCY38 BC107	0.26 0.14	GET897 GET898	0.26	OC140	1.111
1R5	0.50	6BW7	0.65	6R7(M)	1.00	12Q7GT	0.50	35Z3 35Z4GT	0.80	D1 D63	0.50	ECC35	2.00	EY91	0.50	PCF806 PCF808	6.53	SP4 SP13C	0.75.	U301	0.55	AAZ13	0.21	BC108	0.14	GEX113	0.21	OC169 OC172	9.26 9.41
1S4 1S5	0.40 0.35	6BX6 6BY7	0.29 0.36	6SA7 6SC7GT		12SA7GT 12SC7	0.50	35Z5GT	0.80	DAC32	0.80	ECC40	0.90 0.34	EZ35 EZ40	0.45 0.52	PCH200	1.00	TH/4B	1.00	U329 U339	0.50	AC107 AC113		BC109 BC113	0.14	GEX35 GEX36	0.26 0.58	OC200	0.55
1T4	0.30	6BZ6	0.60	3SG7	0.50	12SG7	0.55	42 50B5		DAF91 DAF96	0.35	ECC81 ECC82	0.34	EZ41	0.52	PCL82 PCL83	0.40		1.00	U381	0.35	AC114	0.47	BC115	0.18	GEX45	9.38	OC201 OC202	0.53 0.50
1U4 1U5	0.70 0.85	6C4 6C5G	0.40	6SH7 6SJ7	0.55	12SH7 12SJ7	0.50	50C5		DC90	0.70	ECC83	0.34	EZ80 EZ81	0.32	PCL84	0.46	TP22	1.00	U403	0.90	AC126 AC127		BC116 BC118	9.30 9.26	GEX55 GT3	9.87 9.30	OC202	9.35
2D21	0.55	6C6	0.45		9.55	12SK7	0.60	50CD6G	1.20 0.85	DD4 DF33	0.80	ECC84 ECC85	9.35 9.39	EZ90	0.45	PCL86 PCL88	0.54 1.29		1.00	U404 U709	0.73	AC128	0.23	BF154	0.30	MI	0.18	OC204	0.351 0.50
2GK5 2X2	9.75 9.70	6C9 6C10	2.00	SQ7 U4GT	0.60	12SN7G1 12SQ7	0.75 0.80	50EH5 50L6GT		DF91	0.38	ECC86	1.25	FC4 FW4/500	1.00	PCL800			6.70	U801	0.80	AC132 AC154	0.23 0.30	BF158 BF159	0.21	MAT10 MAT10		OC205 OC206	1.05
3A4	0.55	6CB6A	0.50	5U7G	0.55	1250707	0.80	72	9,70	DF96	0.00	ECC88	0.51 0.80	FW4/800	1,50	PCL805	/85 0,60	UBC41 UBC81	0.50 0.55	U4020 VLS492	9.75	AC156	0.23	BF163	0.23	MAT12		OC812	0.47
3B7 3D6	0.55 0.40	6C12 6CD6G	0.35 1.60	6U8 6V6G	0.50	12SŘ7 14H7	0.75	77 85A2	0.45 0.75	DH63 DH76	0.50	ECC804	6.79	GY501	0.85 0.48	PENADO		UBF80	0.50	VP2	1.50	AC157 AC165	0.30	BF173 BF180	0.44	OA9 OA47	0.14	ORP12	
304	0.80	6CG8A		6V6GT	0.55	1457	1.00	85A3	0.75	DH77	0.50	ECC807	7 1.40 9.50	GZ30 GZ32	0.60		1.00		9.39 7.00	VP13C VP23	0.60	AC166	0.30	BF181	0.47	OA70	0.181	1SM103	6 0.58
3Q5GT	0.70	6CL8A	0.75 0.95	6X4	0.45 0.45	18	1.25	90AG 90CG	3.00 2.80	DH81 DK32	0.60	ECF82	0.50	GZ33	1.80	PEN45	1.00 1.80 D		6.50	VP41	0.90	AC167 AC168	0.69 0.44	BF185 BFY50	0.47 0.26	OA73	0.18	ST1276	0.58 0.21
3S4 3V4	0.45 0.80	6CM7	1.08	6Y6G	0.95	19AQ5 19BG6G		90CV	2.80	DK40	6.70	ECF86 ECH21	9.88	GZ34 GZ37	0.75 1.10	PEN46	0.60	UCC84		VRI05 VT61A	0.50	1	0.38	BFY51	0.23	OA79 OA81	0.11	U14706	0.30
4CB6	0.75	6CS6	0.45	6Y7G	1.25	19G6	6.50 4.00	108C1 150B2	8.40 1.00	DK91 DK92	1.00	ECH21	1.60	HABC80	0.80	PEN453	ບບ 2.00			VUIII	1.00	AC176	0.64 0.32	BFY52 BTX34	0.23	OA85	0.11	XZ30 Y543	0.30
5CG8 5R4GY	0.75 1.00	6CU5 6D3	0.75	7A7 7B6	0.80	19H1 N 19Y3	0.40	215SG	0.60	DK96	0.70	ECH42	0.71 0.35	HL13C HL23	0.60	PENA4		UCH21		VU120	1.00		9.30	BIAST	2.31	OA86 -OA90	0.14	Y728	0.21
5T4	1.00	6DE7	0.90	7B7	0.80	20D1	8.78	302 303	1.20	DL63 DL82	0.70	ECH81 ECH83	0.50	HL23DD	0.66	PENDD	1.00	UCH42		VU133	1.00	ACY18	0.23 0.23		0.21	OA91	0.11	_A	LĹ
5U4G 5V4G	0.60	6DT6A	0.85 0.85	7D6 7F8	2.00	20D4 20F2	2.50 0.85	305	1.20	DL92	8.45	ECH84	0.50 0.45	HLAIDD	1.00	PFL200	0.70	UCL82	0.45		0.50			BY101 BY105	0.18 0.21	OA200	0.11	PRI	CFS
5Y3GT	0.55	'6E5	1.00	7H7	0.80	20L1	1.20	807 956	1.10 0.50	DL94 DL96	0.80	ECL80 ECL82	0.40	HLA2DD	1.00	PL33 PL36	0.50		0.70	W107	0.75	ACY21	0.23	.BY114	0.21	OA202	0.12		UDE
5Z3 5Z4G	1.86 0.48	6F) 6F6G	0.80 0.60	7R7	2.00	20P1 20P3	1.00	1625	2.50	DM70	0.80	ECL83	0.74	HN309 HVR2	1.70	PL81	0.41	UF42	0.80		0.36			BY126 BY127	0.18		1.48)	l.T.
5Z4GT	8.55	6F12	0.50	'Y4	0.80	20P4	0.84	1821 5702	1.00	DM71 DW4/350	1.75	ECL84 ECL85	9.65 9.76	HVR2A	1.00	PL81A PL82	0.53 0.37		0.56	XE3	0.60	AD140	8.42	BYY23	1.16	OC23	0.44	NOT	
6/30L2 6ABG	9.79 1.40	6F13	0.90	7Z4 8D2	0.80	20P5 25A6G	1.50 0.70	5763	1.65	DY87/6	0.35	ECL86	0.45	KT2 KT8	0.90	PL83	0.45	UF89	0.45		9.60		0.58 0.53		0.30 0.30		0.44 0.44		
6AC7	0.55	6F15	0.75	8D8	0.45	25L6G	6.70	6057	1.00	DY802 E80CC	0.45 2.50	EF22 EF40	1.00	KT41	1.00	PL84 PL302	0.50		0.70			AD162	0.53	BYZ12	0.30	OC28	0.69	EXI	
6AG5 6AG7	0.35	6F18 6F23	0.60 0.65	9BW6 9D7	0.90 8.70	25Y5 25Z4G	0.50	6060 6067	1.00	E80CF	5.60	EF41	0.75	KT44 KT63	0.60	D1 504 /		UM80	0.60	X41	1.60		1,84	BYZ13	0.39 2.83		0.73 P.50		0
6AH6	6.70	6F24	0.80	10C2	0.70	257.5	0.75	7193	0.60	E80F E83F	2.29	EF42 EF73	0.90 1.75		3.00		0.82 1.55		1.00		1.4			CG12E			1	P/	AY
6AJ5 6AJ8	0.70	6F25 6F26	1.00	10D1 10DE7	9.85 9.88	25Z6G 28D7	0.80	7475 9002	1.20 0.55	E88CC	1.20	EF80	0.29	KT71	1.60	PL508	1.00	0 UU9	9.52	X65	1.60		i e e e	RANSIS	TOP S	ETS	4	-	
6AK5	9.45	6F28	8.74	10F1	0.67	30A5	9.75	9006	0.45	E92CC E180CC	0.70	EF83 EF85	1.25 0.36		2.86 5.75	PL509	1.55 0.74		0.32		0.7	S LPI5 (MED 1	AC154.	AC 157.	, AA120).	61p per	pack.	
-6AK6	8.70 8.40	6F32 6G6G	0.70 0.60	10F9 10F18	0.65 0.65	30C1 30C15	0.40	A1834 A2134	1.00	E180F	1.15	EF86	8.45	KTW61	1.50		0.7		0.50	X719	0.3	5 1 1/OC8	ID and	2/OC81.	50p.				
6AK8	0.17	6GH8/		101.14	0.45	30C15	0.77	A3042	6.00	E182CC	3.00		0.32			PYSI	0.50 2 0.50		9.35		0.67 0.25	8 17OC8	2D and	2/OC45. \$ 1 2/OC82	56p. S	Set of 3/O	C83, 76	ip.	
6AM6	0.50	6GK5 6GU7	0.75 0.90	10LD11		30C18	1.00	AC2PE		E188CC E280F	5.00	EF92	0.56	1.63	0.54	PY 33/4	0.5		4 1.13	Z329	0.7	li watt	Zenne	rs, 2.4v.	2.7v. 3	v. 3.6v. 4.	3v. 4.7v	. 5.1v. 13	3v.
6AM8/ 6AN8	0.70	6H6G7	6.30	10PL12	9.88	30F5 30FL1	1.07		1.00	E1148	0.60		0.46 0.40		0.45	LDVSI		0 U16	1.0	Z719	0.2	15v. 16	v. 18v.	20v. 24v.	30V, I	ωρ each.			
6AQ5	0.47	6J5GT	0.50 0.35	10P14	2.50	30FL2	1.07	AC6/PE AC/P4		EA50 EA76	0.40	EF97	0.90	M8162	1.00														
6AQ8 6AR5	0.43	6J6 6J7G	0.35		9.43 9.65	30FL12 30FL13		AC/PE	N(7)	EABC80			0.96		1.00 6 0.91	Allg	oods	are unuse	d and	subject to	the n	nanufacti	rers	guarante	e				
6AS7	1.00	6J7M	0.65	12AC6	0.80	30FL14	1.00	AC/Th	1.20	EAC91	0.55 0.70		8.36	MKT4	1.2										· · ·	orders be	low £1	I) in valu ared sam	e, add e dav.
6AT6 6AU6	0.50 0.40	6JU8/ 6K7G			0.80	30L1 30L15	0.39 8.75	AL60	1.20	EAF801	0.75	EF804	1.75 0.45		4 1.1 0.9	25pf	or pos	st and pac	King. C	raers ove	LIU	post and	, ac		rcal (ondition	s of sa	le availa	ble on
6AV6	0.50	6K8G	0.50	12AT6	6.45	301.17	0.70	ARP3	0.60	EB34 EB91	0.38		0.46	N339	1.23	TOO IN	parce est. M	a insured	rs in st	t damage ock too n	umer	ous to list	Plea	se enclo	se S.A	E. for re	ply to a	any enqu	iries
6AW8	A 0.84 0.75	6K8G	T 0.55 2.56		0.34 6.50	30P4MF	0.98 8.74			EBC41			0.60	N379	8.5	1								_			_	_	_

MULTIMETER F4313 (Made in USSR)



SENSITIVITY: 1200V DC range: 10,000 Ω/V 1200V DC ranges: $20,000~\Omega/V$ 1200 AC ranges: $6,000~\Omega/V$ 600V AC range: $15,000~\Omega/V$ 300V AC range: $15,000~\Omega/V$ Other AC ranges: $20,000~\Omega/V$

AC/DC current ranges: 60-120-600 μA-3-12-300 mA-1.2-6A , AC/DC voltage ranges: 60-300 mV-1.2-6-30-120-300-600-1200V Resistance ranges: 300Ω-10-100-1000K Accuracy: 1.5% DC; 2.5% AC (of full scale deflection)

Mirror scale and knife edge pointer. Taut suspension of movement. Transistor amplifier is used for all AC ranges thus achieving a common linear scale for both AC and DC ranges.

Meter is fully protected for a transistorised cut-out relay circuit. Range selection is achieved by clearly marked piano keys. Power source: 5 1.5V dry cells. Dimensions: 95 x 225 x 120mm.

PRICE £37.50 plus VAT Packaging and postage £1.10

Tel.: 727 5641



OSCILLOSCOPE CI-5 Made in USSR

Extremely simple and easy to use single beam oscilloscope. Well proved design based on standard oscilloscope. Well proved design based on standard octal valves makes servicing and maintenance straightforward and inexpensive. Because of its bandwidth of 10 MHz the instrument is suitable for general electronic applications and educational purposes where a sophisticated instrument would be both too expensive and delicate. 3-in. tube giving a 50 x 50mm clear display, Amplitude and time base calibrations Sensitivity 30mm/v max. Triggered and free-running time base, suitable for displaying pulses from 0.1 µ sec. to 3 m sec. A.C. mains operation.

Price £55,00 ex. works

Packing and carriage (U K, only £2.50)

			i	ULLY	GÜA	RAN	TEED			'm 500	0.90
0A2	0.45	6SN7GT	0.55	• • • •				KT66	3.40	PL508	
OA3	0.55	12AT7	0.45				77	KT88	3.65	PL509	1.30
082	0.45	12AU7	0.38	_	-		/	PC86	0.65	PL802	1.40
0C3	0.45	12AX7	0.38	1	V	A CY	1	PC88	0.65	PY31	0.50
003	0.45	1284A	0.80	1	$n\nu$	/////	1	PC900	0.55	PY33	0.63
5R4GY	1.00	128A6	0.60	1/4	w	-	6	PCC84	0.45	PY81	0.45
5046	0.55	128E6	0.60	//	-		´ ®	PCC85	0.45	PY82	0.45
5Z4G	0.55	12847	0.60	//				PCC88	0.65	PY88	0.50
5Y36T	0.65	12X4	0.50		V	ALVE	S	PCC89	0.55	PY500A	1.10-
6A84	0.50	19A05	0.75		•			PCC189	0.65	PY800	0.50
6AJ5	0.65	30A5	0.70	ECC83	9.38	EF86	0.40	PCF80	0.40	TT21 .	5.90
6AK5	0.45	35A3	0.70	ECC84	0.35	EF183	0.35	PCF82	0.40	TT22	5.90
6AL5	0.30	35A5	0.80	ECC85	0.45	EF184	0.40	PCF86	0.65	WABC80	0.50
6A05	0.50	3585	0.70	ECC86	1.25	EFL200	0.75	PCF200	0.80	UAF42	0.70
6AT6	0.60	35C5	0.70	ECC88	0.60	EL34	0.70	PCF201	0.85	UBC41	0.50
6AV6	0.50	35A5	0.80	ECC89	0.60	EL36	0.60	PCF801	0.55	UBC81	0.50
6AWBA	0.75	35WA	0.60	ECC189	0.80	EL41	0.80	PCF802	0.55	UBF80	0.50
6AU6	0.40	50AS	1.00	ECF80	0.45	EL81	0.60	PCH200	0.75	UBF89	0.50
58A6	0.38	5085	0.85	ECF82	0.45	EL82	0.60	PCLB1	0.55	UCC84	0.75
68E6	0.45	50C5	0.70	ECF86	0.75	EI83	0.60	PCL82	0.40	UCC85	0.50
68H6	0.75	5763	1.50	ECF801	0.75	EL84	0.35	PCL83	0.70	UCF80	0.75
68J6	0.75	EABC80	0.40	ECF802	0.75	EL90	0.50	PCL84	0.50	UCH42	0.80
68116	0.80	EAC91	0.55	ECH42	0.85	EL95	0.70	PCL85	0.60	UCH81	0.40
6BN8	0.65	EAF42	0.70	ECH81	9.50	EL500	0.80	PCL86	0.60	UCL82	0.70
6BZ6	0.55	EAF801	0.65	ECH83	0.50	EM80	0.55	PCL200	0.75	UCL83	0.75
6BZ7	0.70	EBC41	0.75	ECH84	0.50	EM81	0.60	P0500	1.70	UF41	0.75
6CA	0.40	EBC81	0.50	ECL80	0.40	EM84	0.40	PFL200	0.70	UF42	0.40
6086	0.50	EBF80	0.50	ECL81	0.75	EY51	0.45	PL35	0.60	UF80 UF85	0.50
6EA8	0.75	EBF83	0.50	ECL82	0.42	EY51	0.45	PL36	0.65	UF89	0.50
66K5	0.70	EBF89	0.40	ECL83	0.75	EY87	0.50	PL38	0.55	18L41	0.70
GK6	0.65	EC86	0.75	ECL84	0.60	EY88	0.50	PL61	0.50		0.50
6J4	0.75	EC88	0.75	ECL85	0.65	EZ40	0.60	PLB2	0.50	UL84 UY41	0.55
6J5GT	0.55	EC91	2.60	ECL86	0.55	EZ41	0.75	PL83	0.50	UY42	0.55
GJ6	0.35	ECC40	0.80	ECLLB00	4.50	EZ80	0.30	PL84	0.70	U142 - UY82	0.60
6L6GT	0.60	ECC81	0.45	EF80	0.35	EZB1	0.35	PL95	0.70	UY85	0.50
68L7GT	0.55	ECC82	0.38	EF85	0.45	6Z34	0.75	PL504	u.90	0193	0.00

HIGH GAIN DARLINGTON PAIRS

Plastic 3-Lead Case Dirrington Pairs Typical current gain 30,000 Max collector voltage Vc80 40V Max. collector current 400mA IC80-10nA. 8C516 PNP £0.80

TRANSISTORS FOR T.V.

R2008B R2010B BU126 BU133	0.95 1.65 1.55 1.55 2.00
BU208	2.00

Z & I AERO SERVICES LTD. Head Office: 44A WESTBOURNE GROVE, LONDON W2 5SF

Telex: 261306

Retail Branch: **85 Tottenham Court Road** London W1. Tel: 580 8403





Wireless World Dolby noise reducer

Trademark of Dolby Laboratories Inc.

We are proud to announce the latest addition to our range of matching high fidelity units.

Featuring:

- switching for both encoding (low-level h.f. compression) and decoding
- a switchable f.m. stereo multiplex and bias filter
- provision for decoding Dolby f.m. radio transmissions (as in USA)
- no equipment needed for alignment
- suitability for both open-reel and cassette tape machines
- check tape switch for encoded monitoring in three-head machines

The kit includes:

- -complete set of components for stereo processor
- -regulated power supply components
- -board-mounted DIN sockets and push-button switches
- -fibreglass board designed for minimum wiring
- -solid mahogany cabinet, chassis, twin meters, front panel, knobs, mounting screws and nuts

Typical performance

Noise reduction: better than 9dB weighted

Clipping level: 16.5dB above Dolby level (measured at 1% third harmonic content)

Harmonic distortion 0.1% at Dolby level typically 0.05% over most of band, rising to a maximum of 0.12%.

Signal-to-noise ratio: 75dB (20Hz to 20kHz, signal at Dolby level) at Monitor output.

Dynamic Range > 90dB

.30mV sensitivity.

PRICE: £37.90+VAT

Also available ready built and tested

Calibration tapes are available for open-reel use and for cassette (specify which)

Price £2.00+VAT*

Single channel plug-in Dolby
PROCESSOR BOARDS (92 x 87mm) with gold plated contacts are available with all components

Price £7.20+VAT

Single channel board with selected fet

Price £2.20+VAT

Selected FET's. 60p each+VAT, 100p+VAT for two, £1.90+VAT for four

Please add VAT at $12\frac{1}{2}\%$ unless marked thus when 8% applies We guarantee full after-sales technical and servicing facilities on all our kits









INTEGREX LTD.

Please send SAE for complete lists and specifications


Portwood Industrial Estate, Church Gresley, Burton-on-Trent, Staffs DE11 9PT Burton-on-Trent (0283) 215432 Telex 377106

INTEGREX

S-2020TA STEREO TUNER/AMPLIFIER KIT

SOLID MAHOGANY CABINET

A high-quality push-button FM Varicap Stereo Tuner combined with a 24W r.m.s. per channel Stereo



Brief Spec. Amplifier: Low field Toroidal transformer, Mag. input, Tape In/Out facility (for noise reduction unit, etc), THD less than 0.1% at 20W into 8 ohms. All sockets, fuses, etc., are PC mounted for ease of assembly. Tuner section: uses Mullard LP1186 module requiring no RF alignment, ceramic IF, INTERSTATION MUTE, and phase-locked IC stereo decoder. LED tuning and stereo indicators. Tuning range 88—104MHz. 30dB mono S/N @ $1.8\mu V.THD$ typ. 0.4%PRICE: £53.95+VAT

NELSON-JONES STEREO FM TUNER KIT

A very high performance tuner with dual gate MOSFET RF and Mixer front end, triple gang varicap tuning, and dual ceramic filter / dual IC IF amp.



Brief Spec. Tuning range 88-104MHz. 20dB mono quieting @ 0.75 µV. Image rejection — 70dB. IF rejection-85dB. THD typically 0.4% IC stabilized PSU and LED tuning indicators. Push-button tuning and AFC unit. Choice of either mono or stereo with a choice of stereo decoders.

Compare this spec, with tuners costing twice the price

Mono £29.15+VAT With ICPL Decoder £33.42+VAT With Portus-Haywood Decoder £35.95 + VAT



Sens. 30dB S/N mono @ 1.8μV THD typically 0.4% Tuning range 88-104MHz LED sig. strength and stereo indicator

STEREO MODULE TUNER KIT

A low-cost Stereo Tuner based on the Mullard LP1186 RF module requiring no alignment. The IF comprises a ceramic filter and high-performance IC Variable INTERSTATION MUTE. PLL stereo decoder IC

> PRICE: Mono £26.85+VAT Stereo £29.95+VAT

S-2020A AMPLIFIER KIT



Developed in our laboratories from the highly successful "TEXAN" design. PC mounting potentiometers, switches, sockets and fuses are used for ease of assembly and to minimize wiring

Type Spec. 24+24W r.m.s into 8-ohm load at less than 0.1% THD. Mag. PU input S/N 60dB. Radio input S/N 72dB. Headphone output. Tape In/Out facility (for noise reduction unit, etc.). Toroidal mains transformer.

PRICE: £31.95 + VAT

ALL THE ABOVE KITS ARE SUPPLIED COMPLETE WITH ALL METALWORK, SOCKETS, FUSES, NUTS AND BOLTS, KNOBS, FRONT PANELS, SOLID MAHOGANY CABINETS AND COMPREHENSIVE INSTRUCTIONS

BASIC NELSON-JONES TUNER KIT . £14.28+VAT BASIC MODULE TUNER KIT (Mono) . £14.75+VAT BASIC MODULE TUNER KIT (stereo) £16.75+VAT PHASE-LOCKED IC DECODER KIT £4.47+VAT £4.50 + VAT PUSH-BUTTON UNIT

PORTUS-HAYWOOD PHASE-LOCKED STEREO DECODER KIT

TAV+00.83

SINTEL for MEMORIES-CMOS-DISPLAYS-MPUS-BOOKS

leading manufacturers only

FAST SERVICE

arantee that telephone orders, for goods in stock, received by 4.30 p.m. (Mon.-Fri.) will be despatched the same day. First Class Post.

CMOS fro	m Top M	lanufacturers -	mainly	RCA & Motor	ola			
CMC	S	CD4026	1.79	CD4051	0.97	CD4085	0.74	CLOCK CHIPS
		CD4027	0.55	CD4052	0.97	CD4086	0.74	AY512D2 2.89
CD4000	0.16	CD4028	0.89	CD4053		CD4089	1.61	AY51224 3.50
CD4001	0.16	CD4029	1.16	CD4054	1.20	CD4093	0.89	MK50250 5.00
CD4002	0.16	CD4030	0.56	CO4055	1.37	C04094	1.94	MK50253 5.60
CD4006	1.22	CD4031	2.24	CD4056	1.37	CD4095	1.09	
CD4007	0.17	CD4032	1.11	CD4057	27.95	CD4096	1.09	
CD4008	0.95	CD4033	1.45	CD4059	4.96	CD4D97	3.87	FLAT CABLE
C04009	0.56	CD4034	1.98	CD4060	1.16	CD4099	1.90	20-w 1m 1.00
CD4010	0.56	CD4035	1.22	CD4062	9.07	CD4502	1.29	10m for 8.00
CD4011	0.17	CD4036	3.18	CD4D63	1.14	CD4510	1.41	
CD4012	0.17	CD4037	0.99	CD4066	0.64	CD4511	1.62	
CD4013	0.58	CD4038	1.22	CD4067	3.87	CD4514	2.85	VEROCASES
CD4014	1.05	CD4039	3.09	CD4068	0.22	CD4515	3.25	751410J 2.64
CD4015	1.05	CD4040	1.11	CD4069	0.22	CD4516	1.41	751411D 3.04
CD4016	0.55	CD4041	0.87	CD4070	0.60	CD4518	1.30	751237J 1.72
CD4017	0.99	CD4042	0.87	CD4070	0.22	CD4518		751238D 2.15
CD4018	0.99	CD4042	1.05	CD4077	0.22		1.30	
CD4019	0.56	CD4043	0.97	CD4072	0.22	CD4527	1.64	011110111
CD4020	1.16	CD4045	1.45	CD4075	0.22	CD4532	1.50	SUNORY
CD4021	1.05	CD4045				CD4555	0.94	CA3130 1.14
C04022	1.00		1.39	CD4076	1.61	CD4556	0.94	uA741 0.35
CD4023		CD4047	0.94	C04077	0.60	MC14528		(RCA 8 DIL)
	0.17	CD4048	0.58	CD4078	0.22	MC14552		75491 0.96
CD4024	0.81	CD4049	0.55	CD4081	0.22	MC14553	5.24	75492 1.22
CD4025	0.17	CD4050	0.55	CO4082	0.22	IM6508	8.05	78L12WC 0.77

SOLDERCON IC SOCKET PINS
sellent contact low-cost sockets use ●Excellent contact low-cost sockets used by R&D depts of Univs. Hospitals: Computer manulacturers and thousands of others. Simply cut off lengths you need solder into board and snap off the connecting carrier. Send s. a e for free sample. Strip of 100 pm or 50p. 1.000 for £4. 3.000 for £10.50.

MEMORY IC's
Intel 2102A-5 (new version of 2102-2) 16
pin IC, TTL compatible, Single + 5V supply,
550nsec, 1024 x 1 bit Static NMOS
RAM 6.3.35
Mintel P2112-2 650nSec 256 x 4 bit Static
NMOS RAM 6.4.76
Mintel P2118-2 650nSec 256 x 4 bit Static
NMOS RAM 6.4.76
Mintel P2118-2 650nSec 256 x 4 bit Static
RAM 6.000 CMOS 1024 x 1 bit Static

These Jumbo LED displays take no more current than 0.3" types. Al (DL704, DL750, MAN3640, etc) as they are all electrically identical (but may have different pin-outs). Smillarly our Common Anode digits may be used in place of any other C.A. types (DL707, DL747, RS/Doran BR6/R94) etc.



PND DISplay PCB's also available.

FND B00 C.C.
Red 0 5" £1.02

FND B00 C.C.
TIL321 C.A. £1.30
TIL322 C.C. £1.20



Green 0.6" LED's XAN652 C A. £1.75 XAN654 C.C. £1.75



PULSE GENERATOR MODULES

Output preset to within ±5 ppm. High stability, low current consumption (3mA typical)

50Hx Module: Many uses (see by 50Hz Kii) Order as '671-50 £9.80

100Hx Module: For any system counting in 1/100th sec. Order as '821-100 £12.70

22.758Hz Min. Watch Quarte Crystal

5.10 WHAT Quarte Crystal

5.12 MHz Quarte Crystal

6.3.80

6.3.80

6.4.50 \$Access and Barciycard orders very welcome written or phoned (by phone min £5)

• Export orders very welcome No VAT but add 10% (Europe). 15% (Overseas) for Air Mail p&p. (For export postage rates on books contact us first.)

SINTEL 53c ASTON STREET, OXFORD Reg. if with here







KITS 50Hz CRY

SOHz CRYSTAL TIMEBASE KIT: provides an extremely stable output of one pulse every 20msec. Uses
May be added to all types of digital clocks to improve accuracy, to within a few seconds a month
for sold with battery back-up also makes clocks power-out or switch-off prof
Replacing 50 Hz signal on battery-powered equipment
providing film
synchronisation
Monitoring or improving turntable speed Order as
XTK:

DIGITAL CLOCK KITS WITH CRYSTAL CONTROL & BATTERY BACK-UP



ACK



GCK

These two kits incorporate our Crystal Timebase Kit (XTK), together with components for battery back-up. All components, plus a PP3-type battery, fit neatly in the clock cases. Accurate to within a few seconds a month. If mains power is disconnected (through a power cut, accidental switching off or moving clock) the clocks will still keep perfect time. While on back-up, the displays are off to conserve battery life.

bock-up, the displays are off to conserve battery life
ATTRACTIVE 6-DIGIT ALARM CLOCK: Uses Red 0.5" displays Features bleep alarm.
Touch switch snooze control and automatic intensity control. Alarm remains fully operational while clock is on back-up. Complete kit including case
Order as "ACK" £25.88 £26.80
Kit also available less crystal control and back-up. Order as "ACK" £26.80
SILM GREEN CLOCK. Attractive 4-digit Mantelpiece Clock with bright 0.5" Green display Complete kit including case. Order as "GCK" £19.65
Kit also available less crystal control and back-up. Order as "GCK" £19.65

microprocessors
Microprocessors should only be bought by experienced construct
technical queries or supply data other than from our selection below

M6100CCDL 3080A (2 uS) 3800 SPA/100 (SC/MP) 2650	£58.00 £43.65 £33.87 £18.75 £27.00	MPU.	6820 6850 8224 8228 8251 8255	£17.67 £17.67 £9.76 £12.16 £17.67
		60	8255	£17.67

MICROPROCESSOR MANUFACTURERS' DEVELOPMENT KITS
These include main IC's, PCB, Manuals and Data

These include in MEK680001 — with the 6800 MPU ISP8K/200E — SC/MP Intro Kit MCS-80 Kit C — with 8080A (no PCB)

MCS-8U Kit C — with 8080A (no PCB)

800KS and Datesheets (do not add any VAT)
New 1976 RCA CMOS and Linear IC Combined Databook
New 1976 RCA CMOS and Linear IC Combined Databook
New 1976 RCA Power and Microwave Databook.
1976 National Semiconductor 740 series TTL Databook. c. 200 pages
TTL Pin-Out Card Index. Set of cards with pin-outs (top and bottom views) of TTL range and many other TT. I Cs.
Intel Memory Design Handbook. c. 280 pages
Intel 8080 Microcomputer Systems Users Manual. c. 220 pages
Motorola McMOS Databook (vol. 5. Series A) c. 500 pages
Motorola McMOS Databook (vol. 5. Series A) c. 500 pages
Motorola M6800 Microprocessor Applications Manual. c. 650 pages

Official Orders Welcomed. Terms 30 days for written or phoned orders from Companies. Govt. Depts.. Nat. Industries. Univs.. Polys.. etc. Fast delivery for R&D.





144 pages

UP-DATED PRODUCT & PRICE INFORMATION

40p POST PAID + **40p REFUND VOUCHER**

We have made it just about as comprehensive and up-to-the-minute as possible. Thousands of items from vast ranges of semi-conductors including I.C.s to components, tools, accessories, technical information and diagrams are included as well as a refund voucher worth 40p for spending on orders list value £5 or more SEND NOW FOR YOUR COPY OF CATALOGUE 8, ISSUE No. 2 BY RETURN. It's an investment in practical money-saving and reliability!

+E.V. PRICE STABILIZATION POLICY

This is one of reviewing prices every 3 months rather than trying to keep up with day by day changes as they occur. We have on the whole held prices better than anticipated in following this plan. Next review period starts July 1st.


+E.V. DISCOUNT PLAN

Applies to all tems except the few where prices are shown NETT 5% on orders from £5 to £14.99. 10% on orders value £15 or more +FREE POST & PACKING

In UK for pre-paid mail orders over £2. If under there is an additional handling charge of +QUALITY GUARANTEE

All goods are sold on the understanding that they conform to makers' specifications. No rejects, seconds or sub-standard merchandise

All communications to Dept. 4 / 6 All communications to Dept. 4. 6 28 ST. JUDES ROAD. ENGLEFIELD GREEN. EGHAM. SURREY TW20 OHB Telephone Egham 3603. Telex 264475. Shop hours. 9-5 30 daily. 9-1 p.m. Sats. NORTHERN BRANCH: 680 Burnage Lane. Burnage. Manchester M19 1NA Telephone (IBI) 432 4945. Shop hours. Daily. 9-5 30 p.m. 9-1 p.m. Sats. In U.S.A. you are invited to contact ELECTROVALUE AMERICA. P.O. 337 Peterborough NH03458



When your problem is elimination of R.F.I., space and weight are at a premium and reliable performance is essential, specify Erie Filters.

Erie Technological Products of Canada are the worlds largest volume producer of R.F.I. low pass suppression filters and filter assemblies for aerospace and defence systems. Their position/as world leader in the field of miniature R.F.I. filters is a matter of record, for no other company has comparable capability in-house.

For the latest information on "state of the art" miniature R. F.I. filters contact:-

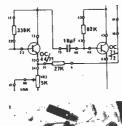
ERIE ELECTRONICS LIMITED, South Denes, Great Yarmouth, Norfolk. Tel: 0493 56122 Telex: 97421

Components

WW - 083 FOR FURTHER DETAILS

SINE WAVE OSCILLATOR

FROM THIS S-DeC **MAKE THIS**





Simplify circuit design, Use S-DeC, Sockets in plastic block are connected in pre-arranged pattern. To build circuit, simply plug in components. Afterwards, unplug components ready to build more circuits. Use same components again and again.


Every S-DeC comes complete with step-by-step instructions, free control panel, and booklet with nine circuits you can build. Sine wave oscillator, radio receiver, binary counter, VHF radio microphone — they re all easy with S-DeC (see free booklet for circuits and instructions)

Send cheque / PO now and start designing the easy way, with S-DeC. Each S-DeC costs only £1.98 plus 37p post, packaging and VAT.

Please rush me S	eCs so that I c	an start design	ing circuits
the easy way. I enclose a	neque/PO for		
Name			
Address			
			, , ww

P.B. Electronics (Scotland) Limited 57 High Street, Saffron Walden, Essex, CB10 1AA Telephone: Saffron Walden (0799) 22876

JOYSTICKS



Precise, reliable, long-life Joystick Control Units, in single, dual or triple axis forms. Sprung to centre, or held by adjustable friction locks. Choice of wirewound, cermet or plastic film potentiometers (all standard %" bush types) — or rotary switches.

Already in quantity production for remote control, TV games, electric wheelchairs, audio control panels, etc., etc. Any quantity from one-off to hundreds per month. Typical one-off prices. Single axis £4.50. Dual £6.50. Triple £11.00 + VAT.

WE WISH TO APPOINT DISTRIBUTORS FOR THE U.K. AND OVERSEAS. Please write for full details of all our products.

See our ad, in January issue for details of all our products.

FLIGHT LINK CONTROL LTD.

Bristow Works, Bristow Road Hounslow, Middlesex, 01-570 4065



juare. + NEW Staff = NEW Super Service



Our kit contains all the printed circuit boards and components necessary to build the complete decoder. The power supply and video switching circuitry are normally installed within the television cabinet and the main decoding control and memory circuitry in a separate cabinet positioned on top of the television. PRICES ARE AS FOLLOWS:

Set of 5 PCBs (incl. PSU & Video Switching)£18.00+VAT=£18.00

Component Kit (incl. PCBs)

Add-on Unit for Lower Case: PCB only

Component Kit (incl. PCBs)

612.65+VAT=£13.75

£2.00+VAT=£2.25 £12.65+VAT=£13.75 £12.00+VAT=£13.50

Component Kit (incl. PCB) Cabinet

Post & Pkg: -PCBs are post free but add £1 for component kit and 50p for

cabinet
Components are also available separately with
Special Prices for Semiconductor kits. SAE for price list

New Delivery of TEXAS X887 CHARACTER GENERATOR due at end of month . . . @ £21.06

CQ, CQ, CO.

Now Open

A superb new showroom devoted exclusively to

Amateur Radio & Electronics

Catronics Limited — the Ameteur Radio Bulk Buying Group people plus of course. VHF
Communications' — and Lowe Electronics (Southern Branch) have pleasure in announcing the
opening of what is without doubt the linest showroom devoted to Amateur Radio anywhere in the
opening of what is without doubt the linest showroom devoted to Amateur Radio anywhere in the
opening of what is without doubt the linest showroom devoted to Amateur Radio anywhere in the
opening of what is without doubt the linest showroom devoted to Amateur Bounds and equipment ever offered to the Radio
Amateur
Open MONDAY TO FRIDAY 9 sm.6 pm. SATURDAY MORNING 9 sm 1 pm CLOSED FOR LUNCH
12 45-1 45

Dept. 629, CATRONICS LTD., COMMUNICATIONS HOUSE,
20 WALLINGTON SQUARE, WALLINGTON, SURREY SM6 8RG
Tal. 01-669 6700

Tel. 01-669 6700

WW - 629 FOR FURTHER DETAILS

Solid State Colour levision Circuits

G. R. WILDING

The book contains, firstly, a clear and concise explanation of how the various semiconductor devices used in solidstate receivers function, and how they are utilized in the complicated and often highly ingenious arrangements of modern designs. Secondly, concentrating on the most modern c.t.v. designs, explanations are given of how these circuits operate, providing excellent back-up material to the manufacturers' service manuals, which can contain only the minimum of 'circuit notes' to aid fault diagnosis,

The information covering the most up-to-date innovations in c.t.v. design in major British, European and Japanese receivers will be useful to service engineers, technicians and students and to amateur enthusiasts as a lucid exposition of the modern design of colour television receiver.

CONTENTS: Devices and Principles, Power Supplies, Timebase Circuits, Sync Separators, Convergence and Degaussing. Tuners and I.F. Amplifiers. Luminance Circuits. Chromi nance Circuits. Burst Gates and Reference Oscillators. Demodulator and PAL Switch Circuitry, Signal Amplifying and Output Stages. Beam Limiters. Index.

1976 208 pages 252 x 160mm 0 408 00228 X £5.75

Order from your bookseller or, in case of difficulty,

NEWNES-BUTTERWORTHS Borough Green, Sevenoaks, Kent, TN15 8PH Telephone 0732 884567



DRILL CONTROLLER

Electronically changes speed from approxi-mately 10 revs to maximum Full power at all speeds by finger-tip control Krl includes all parts, case everything and full instructions £3.45 including post & VAT Made up model £1.00 extra

NUMICATOR TUBES

For digital instruments, counters, timers, clocks, etc. Hi-vac XNII, Price £1.25 each, inc. Post and VAT



RADIO STETHOSCOPE

Easest way to fault find traces-signal from aerial to speaker, when signal stops you we found the fault. Use it on Radio TV amplifier anything Complete kit comprises two special transistors and all pars including probe tube and crystal earpiece. E2.95 Iwin steho-set instead of earpiece inc. VAT & Postage.



MAINS TRANSISTOR PACK

Designed to operate transistor sets and amplifiers. Adjustable output 6v. 9v. 12 volts for up to 500mA (class 8 working) Takes the place of any of the following batteries PP1. P92 PP4 PP6 PP7 PP9 and others. Kit comprises main transformer rectifier, smoothing and load resistor condenses and instructions. Real snip at only £1.90 including Post & VAT.

MOTORISED DISCO SWITCH

With six 10 amp changeover switches adjustable over 360 switches are rated at 10 amp each so a total of 2000w s can be controlled and this would provide a magnificent display for mains operating £4.25 Post & VAT paid Ditto 9 switch £4.85 Post & VAT paid Ditto but 12 switch £4.75 Post & VAT paid

MAINS MOTOR

MAINS MULLUM
Precision made — as used in record decks and tape recorders
— ideal also for extractor fans blower heaters etc. New and perfect. Sing at 95p + VAT & Postage 35p — 1½" stackmotor £1.50 + VAT & Postage 35p — 1½" stackmotor £2 + VAT & Postage 40p



WINDSCREEN CONTROL

Vary speed of your wiper to suit conditions. All parts and instructions to make £3.75 plus post and VAT



EXTRACTOR FAN

Cleans the air at the rate of 10 000 cubic feet per hour. Suitable for kitchens bathrooms, factories changing rooms, etc. It's so quiet it can, hardly be heard. Compact 5½" casing comprises motor, fan blades sheet-steel casing pull switch mains connector and fixing brackets. £5.25 including post & VAT.

Monthly list available free send long stamped envelope

28 R.P.M. GEARED MAINS MOTOR

28 K.P.M. GEARED MAIRS MUTON
This is a substantial motor (I* stack induction type) quit
powerful definately large enough to drive a rotating display
or a tumbler for polishing stones etc. Approximate operasize 4" x 3%" x 29" these are ex-unused equipment
carrying our normal ex-equipment guarantees
PRICE £2.95 POST & VAT PAIO

GLAMORISE YOUR ROCKS

The way to make rock samples stamps etc really shi themselves off is to light them by means of our minitarie tube. This is only 6w's so the electricity costs are negligible Complete kit comprises UV tube and its 2 mounting holde control choke and state.

control choke and starter Total price E3.75 POST & VAT PAIO



TELESCOPIC AERIALS
for portable, car radio or
transmitter. Chrome plated
six sections, extends from 7½ to
47in. 50p + 15p Post & VAT
KNUCKLED MODEL FOR F.M. 80p + 17p
Post & VAT

SPEED CONTROLLED 9V MOTOR
This is a motor with a governor 9v operation intended for record players and tape recorders. These are reversible and electro magnetically and acoustically screened. Sue approx 1½" diameter by 1" deep with good length spindle Japanese made portable replacement in a good many popular cassette and record players.

PRICE 95p inc. POST & VAT



NEED A SPECIAL SWITCH
Double Leaf Contact Very slight pressure closes both contacts 12p each Plastic pushrod suitable for operating 10p each 10 for 68p.

THERMOSTAT WITH THERMOMETER

THERMOMETER
Made by Honeywell for normal air temperatures 40-80 F (5-25 C). This is a procession on stimulation with a differential procession of the stimulation of

SPECIAL PRICES THIS MONTH

MULLARD UNILEX

A mans operated 4 + 4 stereo system Rated one of the linest performers in the stereo field this would make a wonderful gift for almost any one in easy-ti-assemble modular form and complete with a pear of Hi-Fi speakers this should sell at about £30 -- but due to a special bulk buy and as an incentive for you to buy this month we offer the system complete at only £14.00 including VAT and postage



GPO PUSH-BUTTON DIALLING UNIT
Will take the place of the normal rotating diat, has 10 numbered keys so suitable
for other digital systems. A desk mounting unit with rubber feet this is a very
intricate and expensive piece of apparatus. New and unused — our price only 19
each including post and VAT.



TWIN OUTPUT POWER PACKS

These have two separately R C smoothed outputs so can operate two battery radios on a stereo amp without cross mudulation (they will of course operate one radio/tape/cassette/calculator, in fact any battery appliance and will save their cost in a few months! Specs Full wave rectrification, double insulated mains transformer -- total enclosed in a hard P V C case -- three core mains lead-terminal output -- when ordering please state output voltage 4/yv 6v 7/yv, 9v, 12v or 24v Price £3.95. Post and VAT included

MULLARD THYRISTOR TRIGGER MODULE
This produces pulses for phase control triggering, it has two isolated outputs, so one thyristor or two thyristor (in separate arms of bridge) may be controlled by one module. The timing circuit is synchronised to the mains frequency and control is by an external variable resistor or form a voltage or current source Provision is made for feed-back where automatic Control is required. Price £5.95.



THIS MONTH'S SNIP

250 WATT TRANSFORMER

Heavy duty power transformer which can be used for many purposes. Rated at 250 watts it is very well built with frames for upright mounting and is varinsh impregnated. Its primary is for 2307/240 volts 50 cycles. It has four secondaries each 10v very high current windings. Just a few of the circuits it can power are 10-0-10v at up to 12 amps. 20-0-20v at up to 6 amps. single 10v at 25 amps single 20v at 12% amps, single 30v at 9 amps. single 40v at 6 5 amps. The transformer can be used for power circuits (charging etc.) or for amphifiers, there being an earth screen between primary and secondaries. A transformer like this today would cost at teast it.) From the makers however we are making a special offer at £4.50 + 36p post 11 + 8p each. Grab some while you can our stock may not last long.



INFRA RED BINOCULARS

Made for military purposes during and immediately after the last war to enable singers vehicle drivers, etc. to see in the dark. The binoculars have to be fed from a high voltage source (SKV approx.) and providing the objects are in the rays of an infra red beam then the binoculars will enable these objects to be seen. Each binocular eye tube contains a complete optical flens system as well as the infra red cell technical data on which is available. The binoculars are unused believed to be in good order in fact they were never issued and are still in original cases y can hardly be called new. Sold without guarantee. Price

fact they were never issued and are stiff in original cases but since they were made a long time ago they can hardly be called new. Sold without guarantee. Price £17.50 per set

SMITHS CENTRAL HEATING CONTROLLER

SMITHS CENTRAL HEATING CONTROLLER
push-button gives 10 variations as follows (1) continuous hot water and continuous central heating (2)
continuous hot water but central heating off at riight (3) continuous hot water but central heating on only
for 2 periods during the day (4) hot water and central heating both on but day time
only (5) hot water all day but central heating only for 2 periods during the day
hot water and central heating on for 2 periods during the day time only — then for
summer time use with central heating off (7) hot water continuous (8) hot water day
time only (9) hot water twice daily (10) everything off

A handsome looking unit with 24-hour movement and the switches and other parts necessary to select the desired programme of heating. Supplied complete with wiring diagram. Originally sold we believe at over £15 — we offer these, while stocks last at £7.50 each including VAT & Postage.

SHORTWAVE CRYSTAL SET Although this uses no battery it gives really ar

Authough this uses no battery it gives really amazing results. You will receive an amazing assortment of stations over the 19-25-31-29 metre bands. —Kit contains chassis front panel and all the parts. £1.50 — crystal earphones 55p including VAT & Postage.

ELECTRIC MOTORS



ONLY £1.50 FOR SEVEN

7 powerful batt motors as used in racing cars and power models. Output and types vary for use in hundreds of projects. – Tools, toys, models, etc. All brand new reversible and for $1\,\%$ 12v batts. Wring diag. inc. VAT & post paid

LIGHT PIPE

A mans operated travelling light array 24ft long it uses 130 miniature bulbs which flash in sequence to make bands of light move along the tube — The tube can be draped around a particular item or set and cannot fall to attract attention — complete kit russists of ~ 24ft of transfucent tubing ~ 140 min tamps — 8 vds multicore cable — motorised switch — taps for quick connections and full wring instructions

£15.00 FOR COMPLETE KIT POST AND VAT PAID



INSTANT START FLUORESCENT LIGHTING BARGAINS

Starterless control gear complete with tube ends and tube clips for window lighting signs fascias etc. 4ft 40w £1.90; 5ft 65w £2.00; 5ft 80w £2.20; 5ft 80w £2.45; and for pairs as follows -two 2ft 20w £2.55; twin 3ft 30w £3.55; twin 4ft 40w £3.25; twin 5ft 65w £3.25

Terms: When order under £5 please add 40p to offset handling and packing charges. Cash with order except Institutions and Public Companies.

LIST FREE SALE **SEND SAE**

SWITCH TRIGGER MATS

switch on with slight pressure. For burglar alarms shop doors, etc. 24in x 18in £2.33, post & VAT 30p 13in x 10in £1.85, post & VAT 25p



MAINS TRANSFORMERS

All standard 230-250 volt primaries	£Р
1v 1 amp (special)	2.33
2.4v 5 amp	1.05
6.3v 2 amp	1.57
6.3v 3 amp	2.19
9v 1 amp	1.19
9v	3.13
12v	1.85
12v 1 amp	1.00
6.5v-0.6 5v 1 amp	1.25
18v 1 amp	1.85
24v 2 amp	2.82
24v	4.75
12.0-12v 50mA	1.56
6.0-6v 50mA	1.56
8 O-8v ½ amp	
25v	1.85
50v 2 amp & 6.3v 1 amp	5.63
60v 5 amp & 5v 1 amp	9.35
27v 8 amp	5.63
30v 37 amp	27.50
80v tapped 75v & 70v 4 amp	
	6.87
250v-60mA & 6.3v	2.19 2.82
EHT Transformer 5000v	2.82
23mA (intermittent)	6.87
Charger Transformers 6v and 12v 2 amps	4 07
	1.87
6v and 12v	2.82
6v and 12v 5 amps	4.25

Add 30p per £1 to cover postage and VAT

MULTI-SPEED MOTOR



MULTI-SPEED MOTOR

Six speeds are available 500. 850 and 1 100 rp m and 8 000. 12 000 and 15 500 rp m Shaft is 3/m identer and approximately Tinning 230/240 v. Its speed may be further controlled with the use of our Thyristor controller dvry powerful and useful motor size approx. 2m dia x. 5in long. Price €2.00 including post 8 vAT.

SPEED CONTROL SWITCH 50p + 4

SPIT MOTOR WITH CARTER

SPIT MOTOR WITH CARTER GEARBOX
Probably one of the best spit motors made. Originally intended to be used in very high priced cookers however this can be put to plenty of other uses, for instance your garden barbecule or to drive a colour disc for a dance or display or to drive a tumbler for stone polishing in fact there is no end to its uses. Normal mains operation. E3.25 including post & VAT.

SOUND TO LIGHT UNIT

Add colour or white light to your amplifier. Will operate 1 2 or 3 lamps (maximum 450W). Unit in box all ready to work. £7.95 plus. 95p VAT & Posiage.



SMITHS 24-HR. TIMER HEART
Really the "Autoset" without its plastic case. This is a 24-hr twice on, twice off, clock switch which will repeat until re-programmed. Switcher rated at 15 amps. Limited supplies:—£4.45 including VAT & post.

PRESSURE SWITCH
Containing a 15 amp change over switch operated by a disphragm which in turn is operated by air pressure through a small metal tube. The operating pressure is adjustable but is set to operate in approx. 10in. of water. These are quite low pressure devices and can in fact be operated simply by blowing in the inlet tube. Original use was for washing machine to but off water when tube had reached correct level but no doul has many other applications. £1.95 including post & VAT.

DC HIGH CURRENT PANEL METERS

3½" wound wide angle 240 movement meters, flush mounting fitted with external shunts made by Crompton Parkinson, brand new still in maker's cartons. These are a real bargain at £6.00 each including post & VAT Reasonable quantities available in the following ranges. 0.10 amps. 0.20 amps. 0.30 amps. 0.40 amps. 0.50 amps.



PP3/PP9 BATTERY ELIMINATOR

Made in Japan for Bush Radio. This is very neat little transformer driven full wave unit totally enclosed with input mains and output leads. This power supply unit which was originally marketed by Bush at over £6 is offered as this

PRICE £2.75 INCLUDING POST & VAT

MULLARD AUDIO AMPLIFIERS



MAMPLIFIERS

eady built complete with heat sinks is supplied.

Model 1153 500mW power output £1.50 including post & VAT.

Model 1172 Iw power output £1.85 including post & VAT.

Model E19000 4 wait power output £2.90 including post & VAT.

EP9001 I win channel or stereo pre amp £2.90 including post & VAT.

J. BULL (ELECTRICAL) LTD.

(Dept. W.W.), 103 TAMWORTH ROAD **CROYDON CRO IXX**

KINNIE COMPONENTS 10 NELMES WAY. HORNCHURCH, **ESSEX RM11 202 HORNCHURCH 45167**

CIRCUIT BOARD P.C.B. 1/16 1 oz. COPPER **FORMICA**

Dim. 8.4 x 7.7 in 3 pcs. **80p.**Dim. 9.4 x 8.1 in 3 pcs **90p.**Dim. 10.1 x 7.9 in 3 pcs. **£1.00.** Dim. 13.1 x 9.4 in 3 pcs. £1.20. Dim. 17.0 x 9.0 in 2 pcs. £1.20.

P.P. 35p on each pack

BARGAIN PACK 10 pcs. 10.1 x 7.9 in. (Formica) plus free 1/21b etching Xtals, £3.30.

FIBRE GLASS P.C.B.
Dim. 6 x 6 in, 55p each.
Dim. 12 x 6 in, 85p each.
Dim. 12 x 12 in, £1.40 each P.P 15n

FIBRE GLASS P.C.B. DOUBLE SIDED

Dim. 6 x 6 in, **45p** each. Dim. 12 x 6 in, **70p** each. Dim. 12 x 12 in, **£1.30** each. P.P. 15p

ETCH RESIST PENS (55p, P.P. 5p). RESIST COATED P.C.B.

10.1 x 7.9 in, **70p** ea. (Formica). 6 x 6 in, **75p** ea. (Fibre glass).

RI HE P.C.B. INK

Etch resist use with any pen. Much cheaper than ready loaded pens. 50 c.c., **55p**, p.p. 10p.

FERRIC CHLORIDE ETCHING **XTALS**

1lb—1 litre pack, **70p**, p.p. 35p. 5lb—5 litre pack, **£2.20**, p.p. 65p.

PRINTED CIRCUIT KIT

The no-frills-all-value kit containing The no-trills-all-value kit containing 4 pcs 8 x 7 Formica laminate. 1 pce 6 x 6 Fibre glass laminate. 1 lb Etching Crystals, 50 c.c. Resist ink with instructions. £2.40, p.p. 65p.

BARGAIN PACK FIBRE GLASS P.C.B.

200 sq in all usable pieces. €1.40. EDGE CONNECTORS, 54 WAY.

1 Spacing
Vero size, etc. Can be cut to any length.
65p, p.p. 10p. Side guides to suit above. 15p each.

TELEPHONE DIALS

(new), **£1.25,** p.p. 25p

EXTENSION TELEPHONES

(Type 706). Various colours £5.25, p.p. 75p.

MINIATURE UNISELECTOR 12 volt 11-way, 4 bank (3 non-bridging, 1 homing), £2.50, p.p. 35p. 24 volt 11-way, 6 bank (5 non-bridging, 1 bridging), £2.00, p.p. 35p.

UNISELECTORS

(new), 25-way half wipe 12 bank (non-bridging), 68ohms. £6.50, p.p

F.M. FRONT END

Geared tuning. AFC. 88/108 MHz. A.M. gangs fitted. Full circuit diagram and conn. details supplied. £3.50, p.p. 25p.

OUTPUT METER

500 µa 11/2 x 11/2 clear plastic panel type, £1.30.

AM/FM TUNING METER

125-0-125 μα Edgewise, 1½ x ½,

SIGNAL STRENGTH METER

250 µa illuminated edgewise 1 1/2 x 1/2. £1.10.

MINIATURE METERS

500 micro-amp (level-stereo beacon, etc.), scaled half black/half red. Size 1 x 1 in, 65p, p.p. 15p.

3 GANG TUNING CAPACITOR 8 5pf to 320pf, 80p, p.p. 20p.

S.T.C. CRYSTAL FILTERS

(10.7MHz) 445-LQU-901A (50KHz spacing), £3, p.p. 20p: 445-LQU-901B (25KHz spacing), £4.00, p.p. 20p.

V.H.F./U.H.F. POWER TRANSIS-TORS

(Type BLY 38), 3 watt output at 100-500 Mhz, £2.25, p.p. 10p

PANEL METERS

2% in x 1% S8 500mA S1 50µA S9 1 Amp S2 100µA S10 50v a.c. S3 500µA S11 300v

a.c. S4 1mA S12 50/0/50µA S5 10mA S13 100/0/100µA S6 50mA S14 500/0/500µA S7 100mA All at £3.75, p.p. 15p.

PANEL METERS

4½ in x 3¼ L3 200μA L1 50μA L4 500μA L2 100µA — All at £5, p.p. 15p.

> HIGH SPEED MAGNETIC COUNTERS

4 digit (non reset) 24v or 48v, 4 x 1 x 1in, £1, рр. 20р p.p. 20p 5 digit (non reset), 24v, £1.50, p.p. 20p, 3 digit 12v (Rotary Reset), 2¼ x 1¾ x 1¼, £1.40, p.p. 15p, 6 digit (Reset), 240v, mains, £5.00.

RESET COUNTER (BRAND NEW) 6 digit 24v 25 I.P.S . £4, p p. 25p.

BULK COMPONENTS OFFER

Resistors/Capacitors 600 new components, £2.75, p.p. 40p. Trial order 100 pcs, **75p**, p.p. 20p.

HIGH CAPACITY ELECTROLYTICS

250mfd/63 volt 20p p.p. 1,000mfd/100 volt 2,200mfd/100 volt **70p** p.p. 25p **90p** p.p. 25p 4,700mfd/100 volt
6,800mfd/16 volt
10,000mfd/25 volt
25,000mfd/40 volt £1.25 p.p. 30p
47,000mfd/40 volt £2.00 p.p. 50p 100,000mfd/10 volt £1.50 p.p. 50p 160,000mfd/10 volt £2.00 p.p. 50p

BULK COMPONENTS OFFER

Resistors/Capacitors 600 new components, **£2.75**, p.p. 36p. Trial order 100 pcs, **75p**, p.p. 20p.

SMITHS GEARED MOTORS 240V AC

£1.50 p.p. 25p 3 rev. per min. **£1.50** p.p. 25p **£1.50** p.p. 25p 4 rev. per min. 6 rev. per min. 2 rev. per hr. £1.50 p.p. 25p £1.50 p.p. 25p 6 rev. per hr.

SIEMANS MINIATURE RELAYS

6v. 4 c/o, 65p. 24v. 2 c/o, 50p. 24v. 4 c/o, 65p. p.p. 5p

MINIATURE RELAYS

(1 x 11/4 x 1/2), 24v. 4 c/o, 35p, p.p. 5p.

MAINS RELAY 240V A.C.

3 c/o 10 amp. contacts, **80p** with base, p.p 20p.

MINIATURE REED RELAY (1 x 1/4), 12v. 1 c/o, 50p, p.p. 10p.

T-DECS

S-DEC £1.90 U-DEC A. £4.20 T-DEC, £3.60 U-DEC B,

£6.90

S.C.R. - THYRISTORS

1 amp 400 P.I.V., **35p** 5 amp 400 P.I.V., **40p**

POWER UNIT 20V D.C.

500 MA rectified and smoothed by 1250 Mfd. cap and OC25 Trans. circuit, £2.50, p.p. 55p.

POWER UNIT OUTPUT 17 1/2 V RECTIFIED. UNSMOOTHED. £2.00, p.p. 50p.

OVERLOAD CUT OUTS

Panel mounting 800 M / A 1 8 amp. 10 amp **55p** ea.

HD ALARM BELLS

6in. Dome 6/8v. d.c. Heavy cast housing for exterior/interior use ${\bf £3.75}$, p.p. £1.

1,000 TYPE KEY SWITCHES

Single 2 x 6 make locking centre off, **60p**, p.p. 10p BANK of 4-2 x 4 c/o ea. switch (one

£1.30, p.p 25p

TRANSFORMERS

TRANSFORMERS 110/240v. Sec. 400v. 100 M/A. £3, p.p. 65p.

TRANSFORMER. Prim. 240v. Sec. 27-0-27 at 800 M/A

£2.35, p.p. 50p. RMER. Prim. TRANSFORMER. 110/240v. Sec. 50v at 10 amp. £10, p.p. £1.50.

£10, p.p. £1.50.
L.T TRANSFORMER. Prim. 240v.
Sec. 18v at 1.5 amp and 12v at 1 amp.
£2.25, p.p. 65p.
L.T. TRANSFORMER. Prim. 240v.
Sec. 18v. 1 amp. £1.10, p.p. 35p.
L.T. TRANSFORMER. Prim.
110/240v. Sec. 23/24/25v at 10
amps.
£7, p.p. £1.
L.T. TRANSFORMER. Prim.
110/240v. Sec. 20/21/22c. at 8
amp. £6, p.p. £1. £6, p.p. £1.
TRANSFORMER. Prim. amp. L.T. TRANSFORMEH. 110/240v. Sec. 0/24/40v. at 1½ amp. (Shrouded). £1.95, p.p. 50p. amp. (Shrouded). £1.95, p.p. 50p.
L.T. TRANSFORMER. Prim.
200/250c. Sec. 20/40/60v. at 2
amp. (Shrouded). £3, p.p. 70p.
L.T. TRANSFORMER (H.D.). Prim.

200/250v. Sec. 18v. at 27 amp. 40v. at 9.8 amp. 40v. at 3.6 amp. 52v. at 1 amp. 25v. at 3.7 amp. £17.50, p.p. £2.50. £17.50, p.p. £2.50.
L.T. TRANSFORMER. Prim. 240v.
Sec. 20v. at 2.5 amp. £2, p.p. 65p.
L.T. TRANSFORMER ("C" CORE).
200/240v. Secs. 1-3-8-9c. All at 1.5
amp. 50v. at 1 amp. £2.50, p.p. 50p.
L.T. TRANSFORMER ("C" CORE).
L.T. TRANSFORMER ("C" CORE).
200"240v. Secs. 1-3-9-20v.
10 amps. £7.50, p.p. £1.25.
L.T. TRANSFORMER ("C" CORE).
200"240v. Secs. 1-3-9-27v. All at 10
amp. £7.50, p.p. £1.50.
L.T. TRANSFORMER ("C" CORE).
200/240v. Secs. 1-3-9-20v. All at 4
amp. £5.50, p.p. 75p.

200/240v. Secs. 1-3-9-20v. All at 4 amp. **£5.50**, p.p. 75p. LT. TRANSFORMER ("C" CORE). 120/120v. Sec. 1-3-9-9v. All at 10 amp. **£6.50**, p.p. £1.50. LT. TRANSFORMER ("C" CORE). 110/240v. Secs. 1-3-9v 10 amp. 35v. 1 amp. 50v. 750M/A. **£6.50**, p.p. £1.50

£6.50, p.p. £1 50.

MAINS MOTOR

Type used in quality record decks and tape recorders suitable for extractor fans, heaters,

85p. 1" stack. stack, £1.25. p.p. on both 30p.

MAINS MOTOR (EX-EQUIP.)

24 pole as used in quality tape equipment 1360 r.p.m., size 3 ½ x 3 ½, £2.25, p.p. 50p.

MULTICORE CABLE

6-core (6 colours) 14/0076 Screened P.V.C. **30p** per yard 100. yds. at **£16.50**, p.p. 2p a yard. 7-core (7 colours), 7/22 mm. Screened P.V.C. **30p** per yard; 100 yards **£16.50**. P.P. 4p per yard.

MAIL ORDER ONLY : CALLERS BY APPOINTMENT

WW - 088 FOR FURTHER DETAILS

WORKSHOP TEST EQUIPMENT Designed by Mr. J. L. Linsley Hood 1. AUDIO ÖSCILLATOR

Simple design. Very low distortion. 10HZ-100KHZ. Sine/Square output

Kit Form £16.50 Made and tested £20 Tax 8% (pp £1)





His famous 30-75 watt HI-FI AMPLIFIER £65 (tax 121/2%) Distortion is below normal measurement. Available in pack form or made up units

P.L.L. F.M. STEREO TUNER Kit £40 (Tax 121/2%)



We can also supply REG_P.S.V_0.60v, 0.1A±18.00 Tax 8% F.M. SIG/GEN_Wobbulator £12. T.H.D. Analyser £18.50 MVMT£15.25, Blomley & Bailey Amps Detailed leaflets available. Send I cap s a e

TELERADIO ELECTRONICS

325 FORE STREET, EDMONTON, LONDON N.9, 01-807 3719

OUADRAPHONIC KIT MODU

The following modules currently being described in Wireless World, are offered. Each kit comprises of glass fibre PCBs and Components. Each module functions independently, but a universal system may be constructed by means of a master switch into which the boards may be plugged. £32 + VAT (£4.00)



VARIOMATRIX DECODER SYNTHESIZER 528 + £28 + VAT (£3.50)

QS. QS Variomatrix and QS Synthesizer are register SANSUI ELECTRIC COMPANY LIMITED OF JAPAN

DECODER (Type L3A) (Variable Blend + Wave Matching Logic) SQ is the registered trade mark of CBS INC £25.50 + VAT (£3.19)

MASTER SWITCH KIT £8.50 + VAT (£1.06)

Add £1 postage packing and insurance per parcel. Overseas customers neglect VAT, but add £3 20 per kit to cover airmail postage. For enquiries please send S.A.E. to.

COMPCOR ELECTRONICS LIMITED
9 DELL WAY, LONDON W13 8JH
or telephone 01-998 8221 on weekdays between 7.30 p.m. and 10 p.m. only

WW-106 FOR FURTHER DETAILS

COMPONENTS

CARBON RESISTOR PAKS CARBON RESISTOR PARG
These Paks contain a range of Carbon
Resistors, assorted into the following

OT I	upe	·	
		Mixed 100 ohms	
PK. 1	30		
		820 ohms 1/sth W	0.60
R2.	50	Mixed 1K ohms	
		8.2K ohms 1/sth W	0.60
R3.	50	Mixed 10K ohms -	
		82K ohms 1/sth W	0.60
R4.	50	Mixed 100K ohms -	0.00
		820K ohms 1/4th W	0.60
R5.	30	Mixed 100 ohms -	0.00
		820 ohms 1/2 W	0.60
R6.	30	Mixed 1K ohms -	0.00
		8.2K ohms 1/2 W	0.60
R7.	30	Mixed 10K ohms -	0.00
	-	82K ohms ½ W	
Do	20	ozk onms / w	0.60
Kö.	30	Mixed 100K ohms -	
		820K ohms 1/2 W	0.60

These are unbeatable prices.

LOW	COS	T CAPA	CITORS		
500	μF	50 V	Elect	0.09	each
01	μF	400V		0.03	each
1.00	NCO	ALION			

CHORES & COILS
S CHI 2.5mH 0.27
CH3 7.5mH 0.29
CH5 1.5mH 0.26
CH2 5.0mH 0.28
CH4 10mH 0.31
DRXI Crystal set 0.29
DRR2 Dual range 0.42 RF Chokes COILS

CARBON POTENTIOMETERS Log and Lin 4.7K, 10K, 22K, 47K, 100K, 22K, 47K, 100K,

100K Log anti-Log	0.66
	0.20
1K Lin Less Switch	0.20
	0.60
	0.40
Single Less Switch	0.20
Single Lace Suritch	0.20
	Single Less Switch Single D.P. Switch Tandem Less Switch

HORIZONTAL CARBON PRESETS

0.1 Watt 0.09 each 100, 220, 470, 1K. 2.2K. 4.7K, 10K. 22K, 47K, 100K, 220K, 470K, 1M, 2M, 4,7M.

REPANCO TRANSFORMERS *

240V. Primary. Secondary voltages available from selected tappings 4V, 7V, 8V, 10V, 40V, 50V and 25V-0-25V. Amps Price Type MT50/1/a MT50/1 0.48 MT50/2

COIL FORMERS & CORES NORMAN ¼" Cores & Formers ¾" Cores & Formers

SWITCHES DP/DT Toggle 0.28p SP/ST Toggle 0.22p

FURES

20mm. 100mA, 200mA, 250mA, 500mA, 1A, 1.5A. 2A QUICK BLOW *0.05p each Anti-surge 20mm only *0.8p each

VEROBOARDS+

VB 1 containing approx. 30sq. ins. various sizes all 0.1 matrix *0.60p containing approx 30sq. ins. various sizes all 0.15 matrix *60p

ELECTROLYTIC PAKS

Containing a range of miniature electrolytic capacitors assorted into the following values:
El 18 mixed 0.47uf—10uf 60p
E2 18 mixed 10uf—10uf 60p
E3 18 mixed 100uf—680uf 60p

V.A.T.

ALL PRICES EXCLUDE V.A.T.

Please and 8% to all prices marked *. Remainder add 121/2%. Do NOT add V.A.T. to prices marked †.

INSTRUMENT CASES



	1.116			_		
V4	9′′	x	5¼"	х	21/2"	*£1.39
3V3	6"	X	434"	х	11/4"	*£0.92
IV2	11"	x	6"	x	3"	*£1.62
) V I	8	×	3/4	×	2"	°£1.25

ALUMINIUM BOXES

No.	Length	Width	Height	Price			
BAI	51/4" x	21/4" x	11/2"	*0.45			
BA2	4" x	4" x	112"	*0.45			
BA3	4" x	2¼" x	11/4"	*0.45			
BA4	5¼" x	4" x	11/2"	*0.54			
BA5	4" x	21/2" x	2"	*0.45			
BA6		2" x	1"	*0.39			
BA7		5′′ x	21/4"	*0.79			
BA8		6" x	3"	*£1.02			
BA9		4" x	2"	*0.65			
(Each	comple	te, with	1/4" deep	lids &			
screw							
PLEA		20p F	POSTAGE	AND			
PACKING FOR EACH BOX							
			-				

COMPONENT PAKS

COMPONENT PARS	
Pak Qty Description Pric	•
C1 200 Resistors mixed values	
approx. count by weight .6	ſ
C2 150 Capacitors mixed values	٦
approx. count by weight .6	a
C3 50 Precision Resistors mixed	١
values .6	•
C4 75 1/4th W Resistors mixed	U
preferred values .6	^
C5 5 Pieces assorted Ferrite Rods.60	
C6 2 Tuning Gangs. MW/LW	J
Carigo: IttW/LW	
VHF .60 C7 1 Pak Wire 50 metres)
- III THE GO INCLIES	
.or	
)
x standard Switch Type .60)
C. Tall Contactions pic.	
ferred types mixed values .60	
C13 20 Electrolytics Trans. types .60	Į
Nuts/Bolts, Grommets, etc. *.60)
C15 5 Mains Slide Switches,	
2 Amp .60	
C16 20 Assorted Tag Strips Panels .60	
C17 10 Assorted Control Knobs .60	į
C18 4 Rotary Wave Change	
Switches .60	
C19 2 Relays 6-24V Operating #.60	
C20 Sheets Copper Laminate.	
approx. 200 sq. ins. •.60	
Please add 20p post and packing on all	
component packs, plus a further 10p on pack nos. C1, C2, C19 & C20.	
pack nos. C1, C2, C19 & C20,	

AVDEL BOND

SOLVE THOSE STICKY PROBLEMS!



CYANOACRYLATE G2 ADHESIVE The wonder bond which works, in seconds. Bonds plastic, rubber, transiscomponents, permanently, imme

OUR PRICE ONLY 70p *

		ror z ym phiai	
CAI	BLE	S · Per	Metre
CP	1	Single lapped screen	*0.08
CP	2	Twin Common Screen	*0.11
CP	3	Stereo Screened	*0.12
CP	4	Four Core Common	
		Screen	*0.21
CP	5	Four Core individually	
		screened	*0.28
CP	6	Microphone Fully	
		Braided Cable	*0.11
CP	7	Three Core Mains Cable	*0.11
CP	8	Twin Oval Mains Cable	*0.08
CP	9	Speaker Cable	*0.06
CP	10	Low Loss Co-Axial	*0.14



Postage and Packing add 25p unless otherwise shown. Add extra for airmail. Minimum order £1.00

SEMICONDUCTORS ANTEX EQUIPMENT .

SOLDERING IRONS	
X25. 25 watt	*£2.95
Model G. 18 watt	*£3.25
CCN 240. 15 watt	*£3.25
SK2.Soldering Kit	*£4.60
BITS AND SIGNENTS.	

BITS AND ELEMENTS.		
Bit No.		
102 for model CN240	3/32"	*42p
104 for model CN240	3/16"	*46p
1100 for model CCN240	3/32"	*46p
1101 for model CCN240	3/8"	*46p
1102 for model CCN240	1/4"	*46p
1020 for model G240	3/32"	*46p
1021 for model G240	1/8"	*46p
1022 for model G240	3/16"	*46p
50 for model X25	3/32"	*46p
51 for model X25	1/8"	*46p
52 for model X25	3/16"	*46p

ELEMENTS .	
Model ECN	*£1.25
Model EG 240	*£1.60
Model ECCN 240	*£1.60
Model EX 25	*£1.40
POLDERING INON ATANA	

*£1.25 *12p

0.19 0.15 0.15

0.28 0.32

0.20

ST3 Suitable for all models

PLU		PRICE
PS 1	D.I.N. 2 Pin (Speaker)	0.10
PS 2	D.I.N. 3 Pin	0.11
PS 3	D.I.N. 4 Pin	0.14
PS 4	D.I.N. 5 Pin 180°	0.15
PS 5	D.I.N. 5 Pin 240°	0.15
PS 6	D.I.N. 6 Pin	0.16
PS 7		0.17
PS 8		0.17
PS 9		0.11
PS 1	0 Jack 3.5mm Screened	0.17
	1 Jack ¼" Plastic	0.14
	2 Jack ¼" Screened	0.20
	3 Jack Stereo Screened	0.33
	4 Phono	0.09
	5 Car Aerial	0.14
PS 10	6 Co-Axial	0.14
INLI	NE SOCKETS	

PS 21 D.I.N. 2 Pin (Speaker) PS 22 D.I.N. 3 Pin

PS	23	D.1.N. 5 Pin 180°
PS	24	D.I.N. 5 Pin 240°
PS	25	Jack 2.5mm Plastic
PS	26	Jack 3.5mm Plastic
PS	27	Jack 1/4" Plastic
PS	28	Jack 14" Screened
PS	29	Jack Stereo Plastic
PS	30	Jack Stereo Screened
PS	31	Phono Screened
PS	32	Car Aerial
PS	33	Co-Axial

SOCKETS	
PS 35 D.I.N. 2 Pin (Speaker)	0.07
PS 36 D.I.N. 3 Pin	0.09
PS 37 D.I.N. 5 Pin 180°	0.09
PS 38 D.I.N. 5 Pin 240°	0.10
PS 39 Jack 2.5mm Switched	0.11
PS 40 Jack 3.5mm Switched	0.11
PS 41 Jack 4" Switched	0.19
PS 42 Jack Stereo Switched	0.28
PS 43 Phono Single	0.07
PS 44 Phono Double	0.09
PS 46 Co-Axial Surface	0.09
PS 47 Co-Axial Flush	0.19

P.C.B. KITS & PENS

PROFESSIONAL D.I.Y. PRINTED CIRCUIT KIT

Containing 6 sheets of 6" x 4" single sided laminate, a generous supply of etchant powder, etching dish, etchant measure, tweezers, etch resistant marking pen, high quality pump drill with spares, cutting knife with spare blades, 6" metal ruler, plus full easy to follow instructions. follow instructions.

*£7.80 per kit Spare container of etchant for above, complete with instructions *70p

P.C.B. MARKING PENS

2 x quality market pens, specifically designed for drawing fine etchant resistant circuits on copper laminate. Complete with full instructions *£1.53

SLIDER PAK

SPI	6	ing a range of slider pots. mixed values sliders 0.60
		mixed values silders U.M
SP2	6	47OR Lin. sliders 0.60
SP3	6	10K Lin. slider 0.60
SP4	6	22K Lin. sliders 0.60
SP5	6	47K Log. sliders 0.60
SP6	6	47K Lin. sliders 0.60

LOW-NOISE CASSETTES

C60

IT'S NEW-IT'S POWERFU IT'S THE AL250

125 watts R.M.S.

The module has a sensitivity The module has a sensitivity of 450mV and frequency response extending from 25Hz to 20KHz whilst distortion levels are typically below 1%. The use of 4, 115w transistors in the

Specially designed for use Units, P.A. Systems, high po-Sound reinforcement systems use of 4. 115w transistors in the Sound reinforcement systems output stage makes the unit extremely rugged while damage resulting from incorrect or short-circuit loads is prevented by a four transistor protection. Circuit

The unit is intended for use in many applications such as disco units, sound reinforcement systems, background music players, etc.

SPECIFICATION.

Output Power: 125 watt RMS Continuous Operating voltage: 50-80 Loads: 4-16 ohms requency response: 25Hz-20kHz *Measured at 100*

watts Sensitivity for 100 watts output at 1kHz: 450mV Input impedence: 33K ohms

Total harmonic distortion 50 watts into 4 ohms: 01·1% 50 watts into 8 ohms: 0.06%. 0.06%, S/N ratio: better than 80dBs Damping factor, 8 ohms: 65 Semiconductor complement: 13 translators, 5 diodes

POWER AMPLIFIER

Overall size: Heatsink

190mm, length 205mm, height **ONLY £15.95** + 8% VAT

BIR HI-FI ACCESSORIES

DISTILL TAGGESSOF	IIES
REF	PRICE
'D' 2 Hi-Fi Cable & Flex Tidy	*34p
'J' Tape Head Cleaning Kit	72p
P Hi Fi Cleaner	*30p
Model 9 Wire Stripper	•£1.00
23 "Tape Editing Kit	*£1.80
24 ha" Cassette Editing Kit	*£1.84
29A Salvage Cassette	*44p
32A Stylus Balance	£1.28
33 Splicing Tape	*38p
36A Record & Stylus Cleaning K	it *32p
41 8 Track Cartridge Head Carr	rier
	88p
Model 42 Groov-Kleen	*£1.84

42/S Roller & Brush for REF 42 & 2000 *24p *24p *£2.76 98p *72p Record Care Kit Auto Changer Groov-Kleen Spirit level

Auto Change
46 Spirit level 26p
52A Cassette Tray 25h Hi-Fi Stereo Test Cassette
56 Hi-Fi Stereo Test Cassette
57 Hi-Fi Stereo Test Cassette
58 Hi-Fi Hints & Tips Book 21.72
160/S Replacement Brush Velvet Pad
and Base Sticker for Model 60 "24p
20 Cassette Head Cleaner (Liquid) 48p
71 Record Dust Off (Displays of ten)
66p
71 Pubble Pack)

71A Record Dust Off (Bubble Pack)
70p
*21.50

Stylus Cleaner
Cassette Fast Hand Winder
Cassette Title & Container
Casette Title & Container
Ca 83

AUDIO LEADS

S22I 5 pin DIN plug to 4 phono plugs | S221 5 pin Din Fing | E1.08 | length 1.5m | E1.08 | S222 5 pin DIN plug to 5 pin DIN socket | S222 5

S238 2 pin DIN plug to 2 pin DIN Sockets length 5m .88p length 5m pln plug to 3 pin DIN plug 1 & 4 and 3 & 5 length 1.5m £1.00 S270 2 pin DIN plug to 2 pin DIN sockets length 10m .80p S271 5 pin DIN plug to 2 phone plugs connected to pins 3 & 5 length 1.5m .70p .9275 5 pin DIN plug to 2 phono sockets connected to pins 3 & 5 length .23cm .68p .23cm

23cm .eep S318 5 pin DIN socket to 2 phono plugs connected to pin 3 & 5 length 23cm .eep

5 pin DIN plug to 3.5 jack connected to pins 1 & 4 length 1.5m

CERAMIC PAKS

Containing a range of miniature ceramic capacitors in mixed values, unrepeatable value.

MC2 24 ceramic capacitors: 100pF, 120pF, 150pF,180pF, 220pF, 270pF, 330pF, and 390pF 0.60

MAMMOTH I.C. PAK *

APPROX. 200 PIECES

Assorted fall-out integrated circuits, including: Logic, 74 series, Linear, Audio and D.T.L. Many coded devices but some unmarked OUR SPECIAL PRICE £1.00

HANDBOOKS

TRANSISTOR DATA BOOK. DTE 2 227 Pages packed with information on European Transistors. Full specifica-tion including outlines.

tion including outlines.

Price † £2.95 each

TRANSISTOR EQUIVALENT BOOK

BPE 75 256 Pages of cross references
and equivalents for European, American
and Japanese Transistors. This is
the most comprehensive equivalents
book on the market today and has an
introduction in 13 languages.

Price † £2.68 each

DIODE EQUIVALENT BOOK DE 74

144 Pages of cross references and

Price + £2.88 each
DIODE EQUIVALENT BOOK DE 74
144 Pages of cross references and
equivalents for European, American
and Japanese Diodes, Zeners, Thyristors, Triacs, Diacs and L.E.D.s.
Price + £1.98 each
MULLARD DATA BOOK 1974/75
MDB 76 The latest edition of this
popular handbook contains information on Semiconductors, Integrated
Circuits, Television Picture Tubes,
Valves, Capacitors and Resistors,
Included in the 161 informative pages
are 21 pages on Semiconductor
Comparables, Price + £30 peach
TIL DATA BOOK DIC 75 Now
complete Data book of 74 series TIL
(7400-74132) Covering 13 main manufacturers in U.S.A. and Europe, this
book gives full data as well as
equivalents.
THE WORLD'S BROADCASTING
STATIONS WBS 75 An up-to-theminute guide for those interested in
DX-ing. Contains all the wo.1d's
broadcasters on SW, MW and LW, as
well as European FMTV stations.
A full range of technical-books

A full range of technical books available on request

HERTS





High quality modules for stereo, mono and other audio equipment.



PUSH-BUTTON

Fitted with Phase Lock-loop Decoder

The 450 Tuner provides instant program selection at the touch of a button ensuring accurate tuning of 4 pre-selected stations, any of which may be altered as often as you choose, by simply changing the settings of the pre-set controls.

Used with your existing audio equipment or with the BI-KITS STEREO 30 or the MK60 Kit etc. Alternatively the PS12 can be used if no suitable supply is available, together with the Transformer T538.

The S450 is supplied fully built, tested and aligned. The unit is easily installed using the simple instructions supplied

- ★ FET Input Stage
 ★ VARI-CAP diode tuning
 ★ Switched AFC
- Multi turn pre-sets
- * LED Stereo Indicator

Typical Specification: ensitivity 3µ volts Stereo separation 30db Supply required 20-30v at 90 Ma max.

OUR PRICE

£13.50

Enjoy the quality of a magnetic cartridge with your existing ceramic equipment using the new M.P.A. 30, a high quality pre-amplifier enabling magnetic cartridges to be used where facilities exist for the use of ceramic cartridges only

It is provided with a standard DIN input socket for ease of connection Full instructions supplied:



POSTAGE & PACKING

Postage & Packing add 25p unless otherwise shown. Add extra for airmail. Min. £1.00

CHASSIS 7+7 WATTS

The Stereo 30 comprises a complete stereo pre-amplifier, power amplifiers and power supply. This, with only the addition of a transformer or overwind will produce a high quality audio unit suitable for use with a wide range of inputs i.e. high quality ceramic pick-up, stereo tuner, stereo tape deck etc. Simple to install, capable of producing really first class results, this unit is supplied with full instructions, black front panel knobs, main switch, fuse and fuse holder and universal mounting brackets enabling it to be installed in a record plinth, cabinets of your own construction or the cabinet available. Ideal for the beginner or the advanced constructor who requires Hi-Fi performance with a minimum of installation difficulty (can be installed in 30 minch

TRANSFORMER £2.45 plus 62p p &p TEAK CASE £3.65 plus 62p p & p

NEW PA12 Stereo

STEREO PRE-AMPLIFIER

vides a choice of inputs together with two really effective filters for

high and low frequencies, plus tape

MK. 60 AUDIO KIT: Comprising 2 x AL60's. 1 x SPM80. 1 x BTM80. 1 x PA100. 1 front panel and knobs. 1 Kit of parts to include

on/off switch, neon indicator, stereo headphone sockets plus instruction booklet. COMPLETE



Frequency Response + 1dB 20Hz Frequency Response + 1dB 20Hz 20KHz Sensitivity of inputs 1 Tape Input 100mV into 100K ohms 2 Radio Tuner 100mV into 100K ohms 3 Magnetic P.U. 3mV into 50K ohms A top quality stereo pre-amplifier and tone control unit. The six push-button selector switch pro-

P.U. Input equalises to R1AA curve with 1dB from 20Hz to 20KHz. Supply — 20-35V at 20mA.

Dimensions 89mm

AUDIO

The AL20 and AL30 units are similar in their appearance and in their general specification. However, careful selection of the plastic power devices has resulted in a range of output powers from 5 to 10 watts R.M.S.

The versatility of their design makes them ideal for use in record players, tape recorders, stereo amplifiers and cassette and car-

tridge tape players in the home Size: 75mm x 63mm x 25mm

AL30 10w R.M.S. £2.95

Sensitivity for Rated O/P — Vs=25v. RL=8ohm f=1KHz 75mV.RMS

Comprising: Teak veneered cabinet size 1634 x 111/2 x 334 other parts include aluminium chassis heatsink and front panel bracket plus back panel and appropriate sockets etc. KIT PRICE £9.20 plus 62p postage

PRICE £27.55.

TEAK 60 AUDIO KIT:

output

SPECIFICATION:

AL20 5w R.M.S. £2.65

plus 62p

postage

● Harmonic Distortion Po = 3 watts f = 1 KHz 02.5 %

● Load Impedance 8-16ohm

● Frequency response ±3dB Po=2 watts 50Hz-25Hz

25 Watts (RMS)

Max Heat Sink temp 90C. * Frequency response 20Hz to 100KHz * Distortion better than 0.1 at 1KHz * Supply voltage 15-50v * Thermal Feedback * Latest Design Improvements * Load — 3,4,8, or 16 ohms * Signal to noise ratio 80db * Overall size 63mm. 105mm. 13mm.

Especially designed to a strict specification. Only the finest components have been used and the latest solid-state circuitry incorporated in this powerful little amplifier which should satisfy the most critical A.F.

Pre-Amplifier com-pletely redesigned for use with AL 20/30 Amplifier Modules. Features include on/off vol Balance, Bass and Treble controls. Com 20Hz-20KHž

Frequency Response 20Hz-20KHź (-3dB). Bass and Treble range 12dB. Input Impedence 1 meg ohm. Input Sensitivity 300m V. Supply requirements 24V.5mA. Size 152mm

Power supply for AL20/30, PA12, SA450 etc

Stabilised Power Supply Type SPM80

SPM80 is especially designed to power 2 of the AL60 Amplifiers. up to 15 watts (R.M.S.) per channel simultaneously. With the addition of the Mains Transformer BMT80, the unit will provide outputs of up to 1.5A at 35V. Size: 63mm. 105mm. 30mm Incorporating short.circuit protection

Transformer BMT80 £2.60 + 62p postage

nput voltage 15-20v A.C. Output voltage 22-30v D.C Output current 800 mA Max. Size 60mm x 43mm x 26mm

Transformer T538 £2.30

OUR PRICE £1.20

P.O. BOX 6, WARE, HERTS.

SIGNAL SOURCES

unly)
SENERAL RADIO
Unit Dacillator 1209C Freq. 250-920MHz. Accuracy
198 Drift. 0.2% 0.7 pin. [o. 500 hms = 150 mW supplied
with Power Supply Type 1201—C0 as illustrated£215
Unit Oscillator 1218A 900-2000MHz. Power output
"Anno-UN erross band £140

of 200mW across band

MEWLETT PACKARD

FM /A.M. Signal Generator 202H F.M. A.M. C.W. & pulse coverage 54 to 216 MHz R.F. o/p 0 1 \(\pu \) -0.2V

Sobmis Impedance 202H F.M. A.M. C.W. & pulse coverage 54 to 216 MHz R.F. o/p 0 1 \(\pu \) -0.2V

Sobmis Impedance 202H F.M. A.M. Signal Generator 708 E. 200.00

S.H.F. Signal Generator 618C 2.8-7.6GHz 11%

Sobohms U.H.F. Signal Generator 618A 1.8-4.2GHz 4.75

MARCONI INSTS.

FM /A.M. Signal Generator F. 995A/3S .Ministry

Iype No. C1402 1.5MHz-220MHz R.F. o/p

Zuv-200mV Internal & External Mod Facilities V.

good condition

Sobras 10 Ju-200mV F.M. up to 1.20KHz from

SOHz-1SKHz A.M. up to 50% from 100Hz-10KHz

J/p (1) Zuv-200mV (2) with terminating unit av-100mV. Int mod freqs 400Hz 1KHz & 1.5KHz

Distortion (1) on internal F.M. ±25Hz (2) on internal F.M. Signal Generator TF801D/1 Freq range 10.470MHz. R.F. output 0.1±-1V Piston attenuator. Sobohms Impedance Modulation Int. A.M. 1KHz Ext. I.M. 30Hz-20KHz Low spurious F.M. & drift E400-480MHz. Cockillator TF1370A 10Hz-10MHz. Square Wave 10.0480MHz. Square Wave 10.0480MHz. Square Wave 10.0480MHz. Cockillator TF1370A 10Hz-10MHz. Square Wave 10.0480MHz. Square Wave 10.0410Mtz. Rush Distorture up vs. 21.5 U. 20.0410Mz. Square Wave 10.0410Mtz. Square Wave 10.0410Mtz. Square Wave 10.0410Mtz. Square Wave 10.0410Mz. Square Wav n.m. signal Generator TF8010/15 Military Version 10-485MHz. 3 C. Oscillator TF1370A 10Hz-10MHz. Square Wave by to 100KHz high Outputs up to 31.6V ... 289 Phase/A.M. Signal Generator TF 2003 0 4-12MHz

€ Signal Generator TF 801B/3S. 12.485M 7.1V

1 uV-1V
C Oscillator TF1101 Frequency range OMZ-200KHz Output Direct into 600Q0-20V arable Attenuator 0-6dB in 10dB steps. Impedance OQD. Distortion Via 1KHz Filter less than 0.1% interctor via Attenuator Less than 0.5% 50Hz-20KHz ess than 19 & 20Hz-200KHz superb condition 6175 600-4000MHz 0.1 uV-445mV 50ohns. Impeance

unused:
MARCONI
U.H.F.F.M. Signal Generator TF 2012, 400-520MHz
Low Noise & freq. drift. For narrow band f.m. receiver
measurements. Price new ca £1,300 — OUR PRICE
E640

| RUIRHEAD | F | Decade | Oscillator | D880A | 2 | Phase | O1Hz-11 2KHz | E29 | ecade Oscillator | D890A | 1Hz-11.2KHz | E33

Decade Uschlard David HT-112-N2
LEUWIRTH (WEST GERMANY)
HF Synal Generator MS4/U Freq Range 9.6MHz to
300MHz Turret Osc for each band. Accuracy 1.2%
/p 30mW-1-uV Freq Dev 1KHz-100KHz. Amp.

Mod 0-100%
RHODE & SCHWARTZ
S H.F. Generator SMCB-8N 41D42 1700-5000MHz
P.O.A

HEWLETT PACKARD EWLETT PACKARD

Julio Signal Generator 206A 20Hz-20KHz ±2%
curacy Distortion ∠1%

ADIOMETER

ereo signal generator SMG1C. Full spec. on request

NM/FM Generator Type MS27G VAYNE KERR Ideo Oscillator C

VNE NETA 0 Oscillator 0.222 7KHz-8MHz in 6 ranges €75 0 Oscillator 0.220. 10 KHz-10MHz €150

VANDEL & GOLTERMAN

October Oscillator LMS-68 c/w Plug

RECORDERS

RECORD

MULTIMETERS

AVO .exuttiminor Mk. 4 c/w carrying case & teads £17.50 EVERSHED & VIGNOLES 250V Megder Electronic Brokers Ltd. are one of the leading electronic instrumentation companies in the UK, providing a full range of services to Universities, Industry, Colleges and Governments both at home and overseas.

We have the largest stocks of secondhand test equipment in Europe as well as a selected range of new products. These are on display at our London showrooms where customers can examine the equipment of their choice and see

Electronic Brokers Ltd. have fully equipped workshops on the premises to test and report on the majority of equipment we sell.



SEE US AT THE

ELECTRONIC INSTRUMENTS EXHIBITION

LONDON - Bloomsbury Centre 21-23 September 1976

THE WORLD'S REMEMBER LEADING INSTRUMENTS ARE ON EXHIBITION ALL YEAR ROUND AT **ELECTRONIC BROKERS**

OSCILLOSCOPES

COSSOR

35MHz Plug-In Scope Type 3100 5mV/cm
sensitivity, Calibrated sweep delay, Gated Trigger 8 x
10cm display, BRAND NEW CONDITION

6345.00

10nS/cm50e Type 4000 5mV/cm Sensitivity
10nS/cm50e 72/cm implease Calibrated Sweep,
Gated Trigger BRAND NEW CONDITION

6375.00



HAMEG

AMEG
ransistorised compact single beam portable scope andwidth of BMHz. Compensated Y—attenuator 12 anges 50mV.cm to 30V/cm Timebase sweep range if 10Hz to 500Hz and can be triggered from + Ve or -Ve attenuator or internative y internative y internative y internative Y internative to the Act or 10 coupled. Display area 6cm x 4cm. Rise time 44ns. Omensions 203mm x 180mm x 240mm. Wit 5Kg. RAND NEW Type No. HM207.

BRAND NEW Type No. HM207

BRAND NEW Type No. HM207

MARCONI T. V. Scope TF 2200A / 1 c / w TV Diff. plug in TM 6457A DC-30MHz

Portable Scope TF2203

SOLARTRON

Portable Scope DC-6MHz

Double Beam CT436

E95

CT 101 / 3 DC-SMHz

Portable Scope CD 1400c-15MHz

Plug ins available

CX 1441. 1443, 1444, 1448, 1571

E180

Wide Band General Purpose Scope CD 1212 (Min)

Spec. CT484). Plug ins CX1251 & CX1252 (collection only)

Portable transistorised CD 1642

Dual trace DC

15MHz

10mV/cm Sensitivity triggering to 25MHz

Screen 10 X 6cm

E195

DC-40MHz

Scope CT484 Dual Trace Displays

Sensitivity Somy Collection from our premises only 90 day Warranty

HEATHKIT

10-12 Scope Single Beam 50MV/cm AC coupled ByW 4 5MHz 5' Tube Assembled Refurbished 90 day Warranty Our price

HEVLETT PACKARD

EKTRONIX-SDNY
23 Single Channel solid state, portable battery or lains 1 mV/DIV to 20V/DIV 4MHz weighing ca. 7lbs
P.O.A.

TEKTRONIX
Sampling Scope 661 c/w plug ins
453 DC-50MHz Solid state & portable
545 c/w CA Plug-in
TV Waveform Monitor 525 Freq. response Flai —
within 1% between 60Hz & 5MHz. Low Pass — Passes
star steps. climinates Hr High Pass — Passes Hr.
eliminates stair steps IRE — meets IRE standards for TEKTRONIX

level measurements. Sensitivity — Oeffection factor of the vertical amplifier is 0.015V/cm. Vert. Atten. — 1-x. 2-x, 5-x. Keyed Clamp-type DC. Restorer Gain stability within 1%. EC. 155 MHz. Scope 515A. Bandwidth. DC-155 MHz. Risetime 24nS. \$0mV/cm-20V/cm. Timebase 0.2pS/cm. 25 /cm. Timebase 1.0pc. 10 MHz. 10

Storage Scope 564 c/w Plug Ins 3A1 & 2867 Dual Trace 10mV/DN DC-10MHz Risetime 35n5 Sweep delay Trace 10mV/DN DC-10MHz Risetime 35n5 Sweep 6425.00 PRP transistors & dynamic characteristics of a wide range of seconductor devices — 20 Dual Brace Scope 551 2 vertical deflection systems Cooper Scope 551 2 vertical deflection systems Amp Spect analyser Sampling and special purpose Plug-Ins DC-27MHz Price dependent on plug-ins required — P.O.A.

POWER SUPPLIES

PT ELECTRONICS

Ex ICL Computers) 240V I/P

ype 10459/11 — ±10V 7 5A

ype 10459/13 — ±20V 5A

ype 10459/12 — ±10V 3A

3.M. E15.00
Computer Load regulation of 1% or better Low logitimate the state of th DV - 6A 112/115VI/P 6V - 12A 20V - 15A £15.00 £20.00

20V - 15A £20.00 Also stabilised but unregulated 48V — 2 7A . 7 25V 4 8A £8.50 (Ct. Power Supplies (ex-computer) 6V-25A (variable from 4 5V to 8V) 28V-20A (variable from 25.30V)

BRIDGES

SULLIVAN
Contact Resistance Bridge AC 6000 Range 0-99 ohi €90

WAYNE KERR Rado Freq Bridge B601 Universal Bridge B221 c/w Low Impedance Add Q221A £95

he te

V H F Admittance Bridge B701 Component Bridge B521

POWER METERS

BIRD
Termaline Loads Type 884 1000W Z=50 ohms As used by USAF Uncalibrated £150
MARCONI
RF Power Meter TF1152/1
RF Power Meter TF1152A/1
50 ohms DC:500MHz. 10 watt & 25 watt F.S D.
AF Power Meter TF 893A 20Hz/35 KHz 20uW-10W

TELEPHONE TEST EQUIPMENT

SIEMENS Level Meter 3D 332 0 3-1200KHz Level Meter 3D 335 10KHz-17MHz Level Oscillator 3W29 0 3-1200KHz Level Oscillator 3W518 DEL & GOLTERMAN

AMDEL & GOLTERMAN

(e) Transmitter TFPS 42 1 DKHz-14MHz. £375

vel Meter TFPM 43 10KHz-14MHz £375

indel & Goiterman VZM 2 Distortion measuring set
phase and amplitude mod For multichannel FM

dio Systems up to 12MHz base bands £350


SWEEP GENERATORS

HEWLETT PACKARD
Sweep Oscillator 692D 2-4GHz Sweeps from ist
to istopilited SPECIAL OFFER £



49-53 Pancras Road London NW1 2QB Tel: 01-837 7781

ADD 8% VAT TO ALL PRICES



On these pages you will find just the briefest selection from the væst range which we hold in stock at any one time
If you are seeking a specific item and it is not listed, it will pay you to ring us first — we believe we offer the best prices and the best

WORLD WIDE EXPORT

Enquiries and tenders welcome from any part of the world.
HOW TO REACH US . . .

We are easy to reach, ne matter where yeu live. Minutes away from Kings Cross or St. Pancras main-line stations, and a bus ride from Euston; only just over half an hour from Heathrow Airport. Parking is easy too.

49-53 Pancras Rd London NW1 2QB Telephone: 01-8377781

POA

P.O.A.

P.O.A.

P.O.A. Checks digital dication A.T.E

€95

£1250 P.O.A. P.O.A.

€115

Gaussmeter Type 120, complete with Probes P.O.A.

DC Voltage Standard Mod 321 6 Decade Volt. Ranges 10V, 100V, 1000V P.O.A.

tion Bridge 1505, 1504, 1503

c.r.L. Component Comparator CZ457/5 COHU DC V-1



INC connectors. %" tubular 60MHz bendwidth 140MHz centre frag. Brand new £20 Sweep Generator #M 2000 c/w Plug Ins E-3M, #6 5

S4M.

TEKTRONIX

Sq. Wave Gen. *05. Risetime — 13m sacs. Free.

range — 25Hz-1MHz continuously vanabe. Free.

Meter — Direct reading. O / P Amplitude 0 1 000V and

£90

NOLTMETERS

ADVANCE
AC Millivoltmeter 7B. 64-9
GENERAL RADIO
Electronic Voltmeter 1806A. AC DC & CHMS = 25
Accuracy. Wide freg. range up to 150-0MHz = 200.00
HEWLETT PACKARD
DC Vacuum Tuba Voltmeter

MEWLETT PACKARD

OC Vacuum Tube Voltmeter 412A MV-1000V 1%

Accuracy. Can also be used as Christer a

Äccuracy, Can also be used as \$\text{278}\$ Ammeter \$\text{678}\$ Ammeter \$\text{1278}\$ Ammeter \$\text{1278}\$ Ammeter \$\text{1278}\$ Ammeter \$\text{1278}\$ Apple \$\text{1

Freq. coverage 1991; 1UM12, metter nos 1.0 acurfacility (1991) 10418. General Spec. 3-3004 Ac 01KV DC Resistance up to 500Mohrs £30/698 Electronic Voltmeter 1F2604 £28.06 Voltmeter No. 3 CJ 208 1F558. AC 109m-110V Voltmeter No. 3 CJ 208 1

PHILIPS

LF Millivoltmeter 3M.6012 12 ranges mJ-3C0VHd
B scale on meter. Accuracy: 2Hz 5% 54z-100KHd
2.5% 100KHz 1NHz 0.5% Amplif cation available
50.70.

dB scale on meet.

2.5% 100KHz 1 NHz 0.5% Amplification available
50.70.

56.70.

H.F. Millivoltmetes GM 6014 Measuring Ranges
1mV-300mV in 6 ranges Accuracy at 30K tz at 3% o
FSO = Amplitude Char 1KHz-30KHz flat w inn ± 5%
558

NEW PRODUCTS DIVISION

E.B. import and distribute high-grade products from World-renowned manufacturers including:

STROBOSCOPIC **TACHOMETER** Two units in one

STROBOSCOPIC FLASH RATE - 200 to 6,000 flashes per minute. TACHOMETER SPEED RATE — As SPEED ...
above. ACCURACT
— 3% better.
FLASH DURATION
— Approx. 10 to
25 # 50C. HIGH
IMPACT CASE.
WEIGHT — 27 oz.



£49.50

"STROBETTE" Strobo/Tacho



Reads RPM from as far as 24 in. away! Four ranges: 0-1,000, 3,000, 10,000, 30,000 RPM. Battery powered. Mirror Scale. Accuracy 1½% of full scale. Push-button reading.

£89.50 P&P£1

The New 'TAK-ETTE' Digital Hand-Held Tachometer

Batteries 4 HP7 cells £96.50 P&P £1. Complete with leather carrying-case and linear speed wheel.

AC CLAMP VOLT-AMMETER U.91 AC Clamp Volt-ammeter, U.91, Brand New . Spec. Current 10-25-100-250-500 Amps. 300 600V. Accuracy 4%. Used for measure AC Voltages and currents without breaking the Ranges are selected by means of a Rotary

Switzh
MEGOHMMETER TYPE M4100/3
Megohmmeter. Type M4100/3
Se38.50
Nominal o/p Voltage (open cct.) 500V. High
measurements Range (at 500V) 500MΩ (Mid Scale
5M(5, Low measurements Range 1000KΩ. Portable
(7lbs.) and Hand operated c/w carrying case.
PEN RECORDER H-3020 SERIES.

2 and 5 chappel instruments. 2 700 4 fcd. 5 Mr.

1. 3 and 5 channel instruments ±2mA f.s.d. 5Hz natural frequency. 8 chart speeds from 0.1-25mm/second. Supplied complete with transit case and accessories.

ring.

SEE INSIDE BACK COVER FOR DETAILS OF ICE SUPER RANGE OF MULTIMETERS!



Snown on these pages are just a few samples of our huge stock. If the item you require is not shown please give us a

8377781

Power Supply for Noise Source. MW 61 ...
EDDYSTONE 770S Freq 500-1000MHz ... P.O.A. GENERAL RADIO
Inmittance Bridge 1507A Immaculate Condition in
Wooden Transit Case 1000
Unit Null Detector 1212A 20Hz-5MHz. Log Response
with 1204B scale
GRUMDIO GRUNDIG
Stereo Coder SC5
HEWLETT PACKARD
Distortion Analyser 331
Digital Recorder 560A
Digital Recorder 561B
HEWLETT PACKARD
Directional detector 787 HEWLETT PACKARD
Directional detector 788C 3.7-8.3Ghz
Directional detector 788C 3.7-8.3Ghz
MARCON INSTS.
Attenuator TF 1073A/2S
RADIOMETER
Wave Analyser FR2AT3A
Out of Limits Indicator. TF 2404/2M1 (readings from electronic counters and other insts. Local and remote visual and electrical ind suitable for use by unskilled personnel and with

Generator/Sweeper 8601A. Freq. Range: Low 0.1-11MHz, High 1-11MHz. Z=50 Ohms £900.00 **MISCELLANEOUS** AOVANCE Recorder Calibrator HC20 Recorder Calibrator no.20
AVO
AVO
AC/DC Breakdown & Ionisation Tester
P.O.A. RM215 L/1
AIRMEC/RACAL
Wave Analyser 248A. 5-300MHz. E195.E300
Wave Analyser 853 30KHz-30MHz. Sensitivity 1 LV
U 17 U pt 0 20 MHz. 4 LV to 4V up to 30MHz. E95
Wave Analyser 248 Freq Range 5MHz
270MHz. E110 Blank & Sync Mixer TF 2908 Quantization Distortion Tester TF 2343 Probe kit. TM812D/1 X1 for use with v TF2600. Brand new "Q" Meter TF 329G PYE AIRMEC
Modulation Meter 210
AMPEX
F M / Direct Recorder/Reproducer SP 300. 4
Channels Speed 1½ 3¼ 7½ 15 ips. Freq response
Instrumentation 50Hz-40Hz at 15 ips. Audio
S0Hz-18Hz at 15 ips. Special offer £850
BECKMAN Thermocouple test set 7556
RHOOE & SCHWARTZ olyscop Swob II : z=60 ohms BN 18042. Frequency Indicator FK SIGN ELECTRONICS BECKMAN
Transfer Oscillator 7580H DC-15GHz with counter.
7.5MHz-15GHz without counter Sensitivity 100mV.
R.M.S.)
SPECIAL OFFER £250 D F M. Type DM344A . £115
TELONIC
Band Pass Filter: T8A 140-60-5CC1 5 Section. TNC to

Carriage and packing charge extra on all items unless otherwise stated

Please note: All instruments offered are secondhand and tested and guaranteed 12 months unless otherwise stated

124		Wireless World, September 1976
TTIS by TEXAS C-MOS LCs	OP. AMPS	TRANSISTORS
TTLs by TEXAS	#M381 Stereo Preamp	TRANSISTORS P
VOLTAGE REGULATORS - FIXED - PLASTIC	75491 Quad. Segment Driver 14 pin DIL 78p BFX87 3	Op BSX19 20p PUJT BB100 25p
5V 7805 140p 5V 7905 200p 12V 7812 140p 12V 7912 200p 15V 7815 140p 15V 7915 200p 18V 7818 140p 15V 7915 200p 18V 7818 140p 18V 7918 200p 24V 7824 140p 24V 7924 200p LM309K 1 Amp 5V T03 140p LM323K 3 Amp 5V T03 700p DUAL VOLTAGE REGULATOR 1468 ±15V 100mA 16 pin DIL 300p. (Adjustable by resistors from ± 8V min. to ± 20V max.) VARIABLE VOLTAGE REGULATOR 723 2V to 37V 150mA 14 pin DIL 45p	TA/700V Stud 110p C106D	110p available at list prices. (All by TEXAS) S: All items at 8% EXCEPT where marked *
LM305H 4.5V to 30V 20mA T05 120p Basic Data Sheets on Vol. Regs. at 10p each + SAE	16A400V Plastic 180p	TECHNOMATIC LTD.

ANY MAKE-UP OR COPY QUERIES CONTACT JOHN GIBBON OR JAMES KEYS

01-261 8353

Please send me the 100 page Tandy catalogue

Name

Address

Ww/2

Tandy Corporation (Branch UK), Bilston Road, Wednesbury, W. Midlands WSI0 7JN.

electronic

London and Edinburgh Bloomsbury Centre, WC1 21-23 September 1976 Grosvenor Centre, Edinburgh 28-30 September 1976

The Electronic Instruments Exhibitions are organised on behalf of the Electronic Promotion Group in co-operation with the publication

They bring together many of the leading electronics manufacturers of the United Kingdom and give you an excellent opportunity of seeing the new equipment and talking to the people who produce it. Don't miss the EPG show near your

Admission is free

London Show open from 09 30 to 18 00 daily (09 30 to 17 00 on the final day)

Edinburgh Show open from 09 30 to 18 00 daily (09 30 to 17 00 on the

Send for brochure (includes exhibitors and product list) to the Electronic Instruments Exhibition. Industrial and Trade Fairs Limited. Radcliffe House, Blenheim Court, Solihull, West Midlands, B91 2BG Tel 021 705 6707 Telex 337073 Cables Indatta Sc



single source makes *six way* sense

- O CONSERVES YOUR CASH.
 - SOLVES BUFFER STOCK PROBLEMS.
- SAVES TIME.
- SIMPLIFIES ORDERING.
- A PROTOTYPE O NO ORDER TOO SMALL.

So make United-Carr Supplies your SINGLE SOURCE for:-



Electronic Components

Some examples: - Barrier terminal strips. Printed circuit board edge connectors. D Subminiatures. Multi way plugs and sockets. Audio sockets.

United-Carr Supplies Ltd.,

112 Station Road, Ilkeston, Derbyshire, DE7 5LF Tel: Ilkeston 328711 (STD 0602 328711) Telex 377117 WW-101 FOR FURTHER DETAILS

FOR INDUSTRY AND HOBBYIST

TTL	MONTHLY SPECIALS						
MEMORIES 1101 296 Bit Ram MOS 596 520 LEOS 1101 296 Bit Ram MOS 5760 1024 Bit Ram 1 45 150 1	TTL						
101 756 Bit Ram MOS 99							
1702A 2048 Bit Ram 509 MAN 18ED 7 SEG 270 20 of 61 00							
CT5002 Bart Oper 5001 C5002 Bart Oper 5001 C5002 Bart Oper 5001 C5750 18 Prin 6 Dig Mix							
TYL 7400 SERIES 7400	2 75						
7400	3 25 3 50						
7401 0 11 7441 0 60 7486 0 724 74156 0 69 7402 0 11 7442 0 55 7488 2 500 724 74156 0 69 7403 0 11 7443 0 55 7489 1 50 74158 0 69 7403 0 11 7443 0 0 55 7489 1 50 74158 0 69 7405 0 13 7445 0 75 7490 0 40 74160 0 89 7405 0 13 7445 0 75 7491 0 55 74162 0 89 7406 0 22 7446 0 85 7492 0 43 74164 1 0 55 7406 0 12 7446 0 65 7494 0 43 74164 1 0 55 7408 0 14 7488 0 65 7493 0 43 74164 1 0 57 7409 0 14 7448 0 65 7493 0 43 74164 1 0 57 7409 0 14 7440 0 12 7495 0 49 74166 1 0 57 7409 0 14 7440 0 12 7495 0 49 74166 1 0 57 7409 0 14 7440 0 12 7495 0 49 74166 1 0 57 7409 0 14 7440 0 12 7495 0 49 74166 1 0 57 7417 0 7418 0 1 0 1 7419 0 1 7419 0 1 7 7 7 7 7 7 7 7 7 7 7 7 7 7 7 7 7 7							
7406 013 7444 060 7490 040 74160 089 7406 013 7445 075 7491 055 74162 089 7406 022 7446 085 7492 043 74163 089 7407 022 7446 085 7492 043 74163 089 7408 014 7448 065 7493 043 74163 105 7409 014 7450 012 7495 049 74165 105 7409 014 7450 012 7495 049 74165 105 7410 011 7451 013 7496 055 74170 165 7411 016 7453 013 7496 055 74170 165 7411 016 7453 013 7496 055 74170 165 7411 016 7453 013 74100 089 74175 090 7416 022 7460 011 74171 027 74180 080 7417 027 7470 024 74172 037 74181 250 7417 027 7470 024 74172 037 74182 080 7417 027 7470 024 74172 037 74182 080 7417 027 7470 021 74173 055 74183 089 7417 027 7470 021 74173 055 74183 089 7417 027 7470 021 74173 055 74183 089 7417 027 7470 021 74173 055 74183 089 7417 027 7470 021 74173 055 74183 089 7417 027 7475 027 7475 027 74181 059 74198 1290 7417 027 7476 027 7475 027 74181 059 74198 1290 7417 027 7476 027 7475 027 74181 059 74198 1290 7418 027 7418 028 09 74154 105 74198 170 SCHOTTKY 74500 24 7450 25 7450 25 74502 29 74503 29 74503 29 74503 29 74508 35 74522 29 74508 35 74503 29 74503 29 74508 35 74522 29 74508 32 74508							
A406							
7408 0 14 7448 0 65 7494 0 49 74165 1 05 7409 0 14 7450 0 12 7495 0 49 74166 1 05 7409 0 14 7450 0 12 7495 0 49 74166 1 05 7410 0 11 7451 0 13 7495 0 655 74170 1 65 7411 0 16 7453 0 13 7496 0 55 74170 1 65 7411 0 16 7453 0 13 7496 0 65 74170 1 65 7411 0 16 7453 0 13 7490 0 89 74175 0 90 74176 0 22 7460 0 11 74121 0 27 74180 0 80 74175 0 90 74176 0 22 7460 0 11 7472 0 27 74180 2 7 74180 2 7 74180 0 80 74170 0 72 74180 0 80 74172 0 72 74180 0 80 74172 0 72 74180 0 80 74172 0 72 74180 0 80 74172 0 72 74180 0 80 74172 0 72 74180 0 80 74172 0 72 74180 0 80 74172 0 72 74180 0 80 74172 0 72 74180 0 80 74172 0 72 74180 0 80 74172 0 72 74180 0 80 74172 0 72 74180 0 80 74192 0 90 74194 0 85 74194 0 85 74194 0 85 74194 0 85 74194 0 85 74194 0 85 74194 0 85 74194 0 85 74194 0 85 74194 0 85 74194 0 85 74194 0 85 74194 0 85 74194 0 75 74195 0 80 74194 0 75 74195 0 80 74194 0 75 74195 0 80 74194 0 75 74195 0 80 74194 0 75 74195 0 80 74194 0 75 74195 0 80 74194 0 75 74195 0 80 74194 0 75 74195 0 75 741							
7409 0 14 7450 0 12 7495 0 49 74166 1 05 74166 1 05 7417 0 011 7451 0 13 7496 0 55 74170 1 65 7417 0 16 7453 0 13 74100 0 89 74175 0 90 0 80 7413 0 26 7454 0 14 74107 0 77 74180 0 80 7417 0 72 74180 0 80 7417 0 72 74180 0 80 7417 0 72 74180 0 80 7417 0 72 74180 0 80 7417 0 72 74180 0 80 7417 0 72 74180 0 80 7417 0 72 74180 0 80 7417 0 72 74180 0 80 7417 0 72 74180 0 80 7417 0 72 7470 0 72 74180 0 80 7417 0 72 74180 0 80 7417 0 72 74180 0 80 74180 0 72 74180 0 80 74180 0 72 74190 0 80 74180 0 80 74180							
7417 0 16							
7417							
1476 0.23							
1437 0.72							
Mail							
74500 24 74504 29 74570 29 74574 1 35 74570 29							
74503							
74LS00							
74LS04 25 74LS04 33 74LS07 39 74LS10 23 74LS10 23 74LS10 23 74LS10 30 74LS10 39 74LS10 30 75LS 30 74LS10 30 74LS10 30 74LS10 30 74LS10 30 75LS 30 7							
74LS10							
CMOS 4000 SERIES 40000 £ 0 19 4010 19 4015 110 4030 0 50 4072 0 25 4002 0 19 4006 0 90 4016 0 55 4042 0 95 4073 0 25 4007 0 19 4079 1 15 4042 0 95 4073 0 25 4007 0 19 4079 1 15 4044 1 120 4079 0 25 4007 0 19 4070 1 115 4044 1 120 4078 0 25 4008 1 30 4021 1 170 3049 0 48 4081 0 25 4009 0 49 4023 0 199 4050 0 48 4082 0 29 4010 0 49 4024 0 85 4066 0 75 4528 0 85 4011 0 19 4025 0 19 4068 0 75 4528 0 85 4011 0 19 4027 0 75 4068 0 75 4528 0 85 4011 0 19 4027 0 75 4068 0 75 4528 0 85 4011 0 19 4027 0 75 4068 0 75 4528 0 85 1 801 1 7099 £ 0 45 3400 1 7092 £ 175 1 739 A DIP £ 0 65 801 1 7099 0 40 550 A DIP 105 1 742 A DIP 0 22 304 1 7010 0 50 546 V DIP 0 51 1 748 V DIP 0 27 305 1 7099 0 60 550 A DIP 0 55 5566 14566 V DIP 0 44 307 V DIP 0 88 555 V DIP 0 45 5566 14566 V DIP 0 05 1 7099 0 60 550 A DIP 0 55 5566 14566 V DIP 0 05 308 A DIP 0 99 560 8 DIP 2 55 1 75451 V DIP 0 45 3098 1 70 1 70 1 70 1 70 1 70 1 70 1 70 1 7							
March Mar							
## 4002							
M300 1099 £0.45 3000 C097 £1.75 1739 A D1P £0.05	=						
M300 1099 £0.45 3000 C097 £1.75 1739 A D1P £0.05	5						
M 109	Ó						
M 109	ļ						
M 109	CATALOGUE						
102 T.099	Ä						
MS							
1099 0.15 556 8 DIP 0.75 0UN 2111 A DIP 0.95	Щ						
C	3E						
V Moni Dra A IAL Dra B 16L DIP TOUS B Prinking TOUD 10 Prinking TOUD	FIZ						
V Moni Dra A IAL Dra B 16L DIP TOUS B Prinking TOUD 10 Prinking TOUD							
V Moni Dra A IAL Dra B 16L DIP TOUS B Prinking TOUD 10 Prinking TOUD	5						
V Moni Dra A IAL Dra B 16L DIP TOUS B Prinking TOUD 10 Prinking TOUD	FOR						
V Moni Dra A IAL Dra B 16L DIP TOUS B Prinking TOUD 10 Prinking TOUD							
Data sheets supplied on request. Add. 20 excepted as noted.	Ħ						
101 255 Bit Ram Mos 1 79 5002 Cal Chin 1 91	SE						
1103 1024 Bit Raim Mos 2 25 5005 Cal Chip 149 149 1487 1489 (8275) 64 Bit Raim TTL 1 50 5311 Clock Chip 2 95 5260 1024 Bit Raim Low Power 1 95 5312 Clock Chip 2 95 5261 1024 Bit Raim Low Power 1 95 5312 Clock Chip 2 95 5261 1024 Bit Raim Lower 1 95 5313 Clock Chip 2 95 5262 (2048 Bit Raim 1 95 5313 Clock Chip 2 95 5262 (2048 Bit Raim 2 95 5314 Clock Chip 3 95 5310 Clock Chip 3 95 5310 Clock Chip 3 95 5316	•						
2489 (8279) 64 Bit Ram YTL 1.50 5311 Clock Chip 2.95							
5260 1024 Bit Raim Low Power 1 95 5313 Clock Chip 2 95 5261 1024 Bit Raim L Power 1 95 5313 Clock Chip 2 95 5262 2048 Bit Raim 4 95 5314 Clock Chip 3 95 5202 1024 Bit Status Raim 3 25 5316 Clock Chip 3 95 LEOS Raim Red or Clear £ 0 15 Returnstativ Against Purchase MAN I Red 7 Sep 270 130 TRANSISTORS							
5207 2048 Bir Ram 4.95 5314 Glock Chin 3.45 FEOS 1024 Bir Status Ram 325 FEOS 0418 Bir Ram 349 FE							
LEOS MV 5020 Jumbio Red or Clear £ 0.15 MAN 1 Red 7 Seg. 270 1.30 TRANSISTORS							
MAN I Red 7 Seg 270' 130 TRANSISTGRS							
MAN 3A Red Seq. 127 25 2N 22 19A + 1O5 £ 0.37 2N 4124 + TO92 D 10							
MAN 5 Green 7 Seg. 270 1 75 2N 2222 TO18 0 15 2N 4126 TO92 0 10							
MAN 6 6 Solid Seg 2 50 2N 2369 TO 18 0 10 2N 4401 TO 92 0 10 9 Digit Array Fairchild 37 2N 2905A TO 5 0 38 2N 5225 TO 92 0 10							
with clear magnifying tens 2 95 2N 3227 TO18 0 32 2N 5226 TO92 0 10 DISCOUNTS: MIN							
10% on orders over £ 10 OROER All Hems New Branded 15% on orders over £ 25 £ 25 Guaranteed By DEMA ELECTRONICS							
TERMS: PRICES LISTED ARE BRITISH POUNDS & PENCE SEND CHEQUE WITH ORDER. ACCESS CARD							
BANKAMERICARD, BARCLAY CARD ACCEPTED							



(Card # and expiration date requested). TERMS OFFERED TO SCHOOLS & INSTITUTIONS.



POSTAL AND HANDLING CHARGES SHIPMENT VIA AIR MAIL under 4.99 £ 10 and over add .45 5.00-9.99 add .35 No Charge

P.O. Box 407

DEMA ELECTRONICS INTERNATIONAL San Ramon, Ca. 94583 USA Cable OEMAELINTL

ICE TRADING

RELAYS SIEMENS PLESSEY, etc. 85p 95p 85p 85p 85p' 85p

(1) Coil ohms; (2) Working d.c. volts; (3) Contacts. HD=Heavy Duty. All Post Paid. (*Including Base) (4) Price

OPEN TYPE RELAYS

6 VOLT D.C. 1 make con. 45p. Post 15p 9 VOLT D.C. RELAY 3 c/o 5 amp contacts. 70 ohm coil 85p. Post 15p

3 c/o 5 amp contacts, available at state type required **85p.** Post 15p.

24 VOLT D.C. 2 HD c/o 700 ohm coil 85p. Post 15p. 4 c/o 300 ohm coil 95p. Post 15p. 100 VOLT A.C. 2 c/o 75p. 3 c/o 85p. Post 15p.

ENCLOSED TYPE RELAYS 6 VOLT A.C. 3 c/o 85p. Post 15p.

24V D.C. 3 c/o 85p. Post 20p. Base 15p.

M.f.g. 11T 3 h.d. c/o cor
Post 20p. Base 15p extra contacts 65p.

55 VOLT A.C.
Significant of the state of the

230 VOLT A.C. RELAY

220/240 VOLT A.C. RELAY

ARROW 230/240V AC £1.10. Post 20p

CLARE-ELLIOTT Type RP 7641 G8 MANY OTHERS FROM STOCK, PHONE FOR DETAILS

LATCHING RELAY
Twin latching relay, flip.flop, 2 c/o each relay.
Mains contacts, 115 volts A.C. or 50 volt D.C.
operation or 240 volts A.C. with 2.5K resistor 85p.
Post 20p.



*

PRECISION CENTRIFUGAL

BLOWERS
Mfg. by Smiths Industries. Miniature
SF/200. Size 95mm x 82mm. Apr 31mm 12 c.f.m £2.75. Post 50p
Other types available. phone for details.



BLOWER UNIT

German built iet, con rated 200/240V a c precision German built.
Oynamically balanced, quiet, con rated, reversible Consumption 60mA Size 120mm dia x 60mm deep Price £3.50.
Post 50p

230 VOLT FAN ASSEMBLY

Price £1.25. Post 50p



C/O MICRO SWITCH VERY SPECIAL OFFER MIg. by C E M 3 amp 250 vol: 10 amp 125 vol: 50 for £3. Post 36 100 for £5. Post 50p. 1.000 for £45. Post paid.



HONEYWELL TYPE V4-14N18 C/O M/S designed for coin operation 10 for £2.50. Post 50p (Min order 10)

MINIATURE ROLLER
M switch OMRON type V15 FL 22-1C 10 for £2.00

post 50p (Min order 10)



230-250 VOLT A.C. SOLENOID

Approximately 1½lb pull. Size of feet 1%" 1 3/16".
Price £1.00. Post 25p



SOLENOID HEAVY DUTY MODEL 230/250v A.C. Apprx. 10lb. pull, 4" long x 2%" wide x 3" high

24 VOLT D.C. SOLENOIDS
UNIT containing 1 heavy duty solenoid approx. 25 ib. pull at 1 in travel. 2 solenoids of approx. 1 ib. pull at 1 in it ravel. 8 solenoids of approx. 4 or. pull at 9 in travel. Plus 1 24V.0 C.
1 heavy duty 1 make relay. Price. £2.30. Post £1.00.
ABSOLUTE BARGAIN.

240 A.C. SOLENOID OPERATED FLUID VALVE

PLUID VALVE
Rated 1 p.s.: will handle up to 7 p.s.i. Forged brass bustainless steel core and spring ½ in b.s.p. inlet out Precision made. British mig
PRICE £2.25. Post 50p. NEW original packing



600 WATT DIMMER SWITCH

Easily fitted. Fully guaranteed by makers. Will control up to 600 watts of all lighting except fluorescent at mains voltage. Complete with simple instructions. £3.15. Post

SERVICE TRADING CO.

VARIABLE VOLTAGE TRANSFORMERS Carriage extra INPUT 230 v. A.C. 50/60

> 3 **OUTPUT VARIABLE 0/260v. A.C.** BRAND NEW. All types. 200W (1 Amp) fitted A/C



LT TRANSFORMERS

0.6. 12 volt @ 10 amp 0.6. 12 volt @ 10 amp 0.6. 12 volt @ 20 amp 0.6. 12 volt @ 20 amp 0.12. 24 volt @ 10 amp. 0.4. 6.24. 32 volt @ 12 amp 0.6. 12. 17. 18. 20 volt @ 20 amp. Other types to order at short notice. Phone your enquiries.

AUTO TRANSFORMERS

Step up step down 0 115 200 220 240 volts.
At 75 watt £3.00 Post 40p. 150 watt £4.30 Post 50p. 300 watt £6.20. Post 60p. 500 watt £9.20 Post 75p. 1000 watt £13.50 Post 90p.

RING TRANSFORMERS

These multi-purpose Auto Transformers with large centre aperture, can be used as a Double wound current Transformer. Auto Transformer HT or LT. Transformer. by simply hand winding the required number of turns through the centre opening.

E.g. Using the RT 100 V A. Model the output could be wound to 212% Amp. 4V @ 25 Amp. or 2V @ 50 Amp. etc. Price RT 100 VA 3 18 turns per volt. £5.00. Post 75p RT 2KVA 1 5 turns per volt. £21.00. Post £1.50

STROBE! STROBE! STROBE!

HY-LIGHT STROBE Mk. IV

Latest type Xenon white light tube. Solid state timing and triggering circuit. 230/240 volt AC operation. Speed adjustable 1-20 f.ps. Designed for large rooms, halls, act. Light output greater than many (so called 4 Joule) strobes. Price £15.40. Post 7-5p.
Specially designed case and reflector for Hy-Light £8.25. Post \$10.00. * *

XENON FLASH GUN TUBES ×

****** **★ DITRA VIOLET BLACK LIGHT**

* FLUORESCENT TUBES
4ft. 40 watt £6.00 (callers only) 2ft. 20 watt £4.60. Post 60p
4ft. 40 watt £6.00 (callers only) 2ft. 20
4ft. 40 watt £1.75. Post 25p
4ft. 40 watt £1.40. 6in. 4 watt £1.40. Post 25p. Complete ballast
4 unit and holders for either 9" or 12" tube. £2.50. Post 30p (9" x
12" measures approx. 2

* BIG BLACK LIGHT

₩ BIG BLACK LIGHT

400W Mercury Vapour Ultra Violet Lamp Powerful source of UV

P F ballast unit is essential with this lamp Price of bulb and matched ballast unit. £28. Post £2 Spare bulb only £10. Post ₩ 80p ********

SQUAD LIGHT

A new conception in light control. Four channels each capable of handling 750 watts of spotlights, floodlights or dozens of small mains lamps. Seven programs all speed controlled plus flash modulation, effectively giving 14 different displays. Makes sound-to-light obsolete. Completely electrically and mechanically noise free.

Post 75p. S.A.E. (Footscap) for further details.

INIAC
Raytheon Tag symmetrical Triac Type TAG 250 500V 10 amp 500 p i v Glass
passivated plastic triac. Swiss precision product for long term reliability £1.25
Post 10p (inclusive of Date and application sheet). Suitable Diac 18p.

COLOUR WHEEL PROJECTOR

TYPE P150 INTACHANGE es and full range of lenses. £29.95. Post motor plate. Takes intachange accessories £1.35. (Total inc. VAT & Post, £33.70).

INSULATION TESTERS

(NEW)
Test to IEE Spec. Rugged metal construction, suitable for bench or field work, constant speed clutch. Size I.8 in., W.4 in. H.6 in., weight 6 lb. 500 VOLTS 500 megohms
Part ROIL
Secr. 80.00

Post 8Up. 1000 VOLTS 1000 megohms Post 80p





VAT AT 8% MUST BE ADDED TO ALL ORDERS

ST

FOR THE TOTAL VALUE OF GOODS INCLUDING POSTAGE UNLESS OTHERWISE STATED

£4.50. Post 25p £9.00. Post 40p ACCOUNT CUSTOMERS MIN. ORDER £10.00

GEARED MOTORS

100 R.P.M. 115 lbs. ins.!!

115 lb. ins., 110 volt, 50Hz, 2.8 amp, single phase, split capacitor motor, Immense power. Continuously rated Totally enclosed. Fan Cooled. In-line gearbox, Length 250mm. Dia. 135mm. Spindle Dia. 15.5mm. Length. 145mm. ax equipment tested. £12.00. Post £1.50. Suitable transformer 230 / 240 volt £8.00. Post £1.50.



15 R.P.M.

Type SD48 15 r.p.m. 80 lb. ins. Input 100/120 volt A.C. gearbox 270mm. Height 135mm. Width 150mm. Shaft of Weight 8.5 kilos. BRAND NEW. Price £10.00. care; £0.00. 120 volt A.C. Length incl

60 R.P.M. REVERSIBLE 220/240 volt A.C. Small. powerful, continuously rated motor. Mfg BERGER (Germany). Size 80mm x 65mm x 65mm. Spindle dia. 6mm Length 15mm. Weight 125 grams. £6.50. Post 50p

BODINE TYPE N.C.I.

GEARED MOTOR
(Type 1) 71 r.p.m. torque 10 lb. in
Reversible 1/70th h.p. cycle 38 amp (Type
2) 28 r.p.m. torque 20 lb. in:
Reversible 1/80th h.p. 50 cycle 28 amp. The above two precision
made U.S.A. motors are offered in as new conkwn Input voltage of
motor 115v A.C. Supplied complete with transformer for 230/240v
A.C. input.
Price, either type £6.25. Post 75p or less transformer £3.75. Post 65p

(Type 3) 71 r.p.m. 230 Volt A.C. Continuously rated. Non reversible. £6.50 Post 75p

6/9 VOLT D.C. GOVERNED

40mm x 40mm. Spindle 10mm. Dia. 2 mm. £1.00 Post Paid. Two for £1.65 Post Paid.

tinuously rated. Mfg. Mycalex Ex equip. Fully tested

1 R.P.M.

230/240 VOLT A.C. SYNCHRONOUS!!

20 r.p.m. GEARED MOTOR

REVERSIBLE MOTOR 230V A.C.
General Electric 230v A.C. 1,600 r.p.m 0.25 amp. Complete with anti-vibration mounting bracket and capacitor. O/A size 110mm x 95mm. Spindle 5/16" dia. 20mm long. Ex-equipment tested. £3.00. Post 50p.

METERS NEW

*

90mm Diameter
Type: 65CS D.C. M.C. 2. 5. 10, 20, 50 amp. £2.75.
Post 20p. 100 amp £3.25. Post 20p.
Type: 62T2 A.C. M/1 1. 20, 50 amp. £2.50 Post 20p. 0.300 Voit
A.C. M/1 £2.75 and 300 Voit A.C. R/M/C. £3.00 Post 30p.

WHY PAY MORE?!

MULTI RANGE METER. A.C. volts 2.5-500 D.C. volts 2.5-500 [Sensitivity 20000]/V.D.C. & A.C.) D.C. current 0/11/10/100 mA Ohms range Sturdy compact moving coil instrument with 21 ranges, dimensions 120 x 80 x 44mm Weight 0.32 kg. SERVICE TRADING CO. Price £5.00. Incl. leads and battery. Post 50p (Total price inc. VAT & Post £5.94).



ROTARY VACUUM AIR COMPRESSOR

AND PUMP
Carbon vane, oil-less 100/115V A.C. 1/12 h.p. motor 50/60 cycle. 2875/3450 r.p.m. 20"
vacuum 1.25 c.t.m. 10 p.s.i. (approx figures). New unused surplus stock with elect connection of maker's price. £12.00. Post £1.00. Suttable transformer £3.50. Post 50p.



TIME SWITCH

Horstmann Type V Mk. II: Time Switch. 2007/250 volt. A.C. Two on/two off every 24 hours, at any manually pre-set time 30 amp contacts: 36-hour syring reserve in case of power failure. Day omitting device. Fitted in heavy high impact case with glass observation window. Built to highest Electricity. Board specindwidually tested. Price. £7.75. Post 50p. (Total inc. VAT £8.91).



A.C. MAINS

Based on an electric clock with 25 amp, single-pole switch, which can be preset for any period up to 12 hrs ahead to switch on for any length of time. From 10 mins to 6 hrs. then switch off An additional 60 mm audible timer is also incorporated. Ideal for Tape Recorders. Lights Attractive satin copper finish. Size 135 mm x 13(£2.25. Post 40p. (Total inc. VAT & Post £2.87).



POWER RHEOS

25 WATT 10, 25, 100, 150, 250, 500, 1k, 1.5k ohm £1.90, Post 20p, 50 WATT 1, 5, 10, 25, 50, 100, 500, 1k ohm £1.40, Post 25p, 100 WATT 1, 70, 725, 50, 700, 725, 700, 71k, 1.5k, 72, 5k, 5k, ohm £3.70, Post 35p.

Black Silver Skirted knob calibrated in Nos. 1-9, 1½ in dia brass bush ideal for above Rheostats, 22p ea.

PROGRAMME TIMERS

PROGRAMME TIMERS
230 Volt AC Operation 15 or 20 r.p.m
Esch cam operates a c/ or micro switch ideal
for lighting effects, displays, etc. Ex equip
tested Similar to illustration

9 CAM model £5.00 9 CAM model £6.50 12 CAM model £7.50

Post 60p. Also available for 50 volt A.C. operation. Prices as

PERSONAL CALLERS' ONLY

9 LITTLE NEWPORT STREET, LONDON, WC2H 7JJ. Tel.; 01-437 0576







SIGNAL GENERATOR

Range: 15KHz to 30MHz Output 0 4 µV to 4V at 13 or 75 ohms Impe-dance with termindance with termination (supplied).
Built in crystal check facility with handbook, £138 including carriage

HEWLETT-PACKARD AUDIO GENERATOR MODEL 206-A. Freq. 20c to 20 000c matching impedance 50, 150, 600 ohms Price £85.00 carriage £4 00

600 ohms Price 189,00 carriage 14 VO OSCILLOSCOPES 175A with 1750A dual trace vertically plug-in and 1781B delay time base plug-in 50MHz mini-meter band switch at 50 MV-CM Modes of operation Single, mixed, delaying Full spec and price on application.

DIVERSITY SWITCH TYPE MA168B. Solid state

£45.00. REDIFON SSB TRANSMITTER / RECEIVER TYPE GR410. Full particulars and price on request. SOLOTRON REGULATED PSU MODEL SRS 152. 0 1700 DC to 200mA, 160-340v 330-500v and AC 6.3v 5 amp £35.00. Carriage £5.00

RACAL RECEIVERS MODELS. RA17. In fully working and tuned condition. Prices on application RA98A ADAPTOR 885.00.
RACAL FREGUENCY COUNTER SA 550. Measures freq up to 100MHz also period and time £135.00 carriage £4 00.
524B FREGUENCY COUNTER. Measures tasscally to 10MHz. Display on neon lamp 8 decibels. P.D.A.

PHILIPS AUDIO GENERATOR TYPE GM 2308. 0.18ke/s Attenuator 0.0001 0.0003, 0.001 to 1.0003, 0.001 to 1.0003, 0.001 to 1.0003, 0.001 to 1.0003, 0.0003, 0.001 to 1.0003, 0.001 to

ri 4 00 FERRANTI SWEEP GENERATOR LF Mk 2, 0-2 to 20 c.p.s. Band Sweep. 1, 5, 10, 15MHz, Carrier freq. 10-220MHz £55.00 carriage £5,00

BOONTON

AM/FM SIGNAL GENERATOR. TYPE 202E & 202H, 54-216MHz in 2 ranges £275.00.

SIGNAL GENERATOR TS. 497/URS 2-5Mz, 13MHz, 30MHz, 78MHz, 180MHz, 180MH 400MHz 0.1v-1 αν **£150** carriage

Open Monday to Friday 9-12.30, 1.30-5.30 p.m.

BRUEL & KJOER RANDOM NOISE GENERATOR TYPE 1402. Freq resp 20-20,000 c/s, time constant 0.5. 1.5. 5. 15 sec. Matching imped 6. 60. 600 6000 ohms and attenuation 0.4. 0.12. 0.4. 1.2. 4. 4.000 output level 1 to 10. Price £155.00 carriage 13.00.

TRIGGERED VACUUM SPARK GAP TYPE ZR 7512. Capable of switching 15.000 joules at 45KV

7512. Capable of switching 15:000 joules at 45KV E50:00 carriage 12:00. LOW RESISTANCE HEADPHONES TYPE CLR £2:50. 40p postage VAT 25%

12.50. 40p postage VAI 25% CINTEL TYPE 1873 SQUARE WAVE & PULSE GENERATOR. Freq 5c/s to 250KHz Pulse 0 5 usec 0 3 u3 Output to 50v for 1000Ω & to 5v for 100Ω

P.O.A.
RADIOMETER TYPE MS111 SIGNAL GENERATOP: Mash quality Danish production, 10KHz-110MHz

EZOO carriage £5 00
CT480 SIGNAL GENERATOR. 7 KMC/S to 12
KMC/S mod CW FM Pulse £160 carriage £5 00
AVO NOISE GENERATOR CT 410 £30 carriage

E2 00 BRIDGE IMPEDANCE No 5, 0, 1(2)-10M(2), 1pF-1 uF, hall-hill £85 carnage £4 00 EDISWAN STABILIZED POWER UNITS. To 100v 50MA Type R1280 to 300v-15DMA and 300v-75M

30UV-75MH TEKTROMIX OSCILLOSCOPES 535, 545 & 545A, With plug in units CA (33MHz double beam) G(20MHz differential 50mV-20v) and D (high gain differential 1MV-50v) Price on apolication

TECHNICAL MATERIAL CORP EXCITER/TRANSMITTER MODE SELECTOR. Freq 2-32MHz M D and 10 crystal positions Vernier tuning USB LSB var carrier insertion etc. £200 carriage £10.00

truning USB LSB var carrier insertion etc. £200
FSK EXCITER. Freq 1-6 5MHz 0-100Hz
continued frequency shift up to 600Hz switched
freq correction Modes FAX, FS, MSC, CW
ESO.00 carriage±500
AMPLIFIER UNIT TYPE 1430. Dynatron
Production Pulse amplifier with control
Differential and "Integration time constant
OBus to 8u S Attenuation to 20db PO A
PULSE ANALIZER, Made by Dynatron with
discriminator all meter reads, channel width
threshold level POA

RHODE & SCHWARZ. Z-g DIAGRAPH TYPE
ZDU 30-420MHz 50:) Directly measures
multiterminal networks phrase shift phrase
angle with complimentary POWER SIGNAL
GENERATOR TYPE SMLM high freq resolution,
internal external mod up to 3 vou £750.
FREQUENCY SYNTHESIZER TYPE XUA.
30Hz 30MHz with FREQUENCY INDICATOR
TYPE FKM 15-30MHz, 30-100MHz £1,000.

SIGNAL GENERATOR NO 16. Bcm-11cm £85 carriage 4 00

carriage 4 00

SIGNAL GENERATOR NO 13, 20MHz-80MHz, AM, FM CW 1, av-1v £85 carriage ½ 4 00

KAHN SSB ADAPTOR TYPE RSSB — 62 — 18. Designed for receivers with 455-500KHz IF at 100mV (max) input features electronic AFC carrier freq diversity to combat fading 20 see RC memory to maintain tuning during severe fading Individual carrier meters in unshers. 10W distortion production demodulator £65 carriage £5 00.

TF 8018/2. Spec. as for 801D but minor differences Few only left £120 carriage £5 00

BEST PRICES PAID FOR TEST AND COMMUNICATION EQUIPMENT. Single items or quantities. Private or Industrial.



TF 801D/1/S SIGNAL GENERATOR. Range 10.485MHz in 5 ranges RF outbut 0.14V-1V Source CM Dial calibrated in voits decibels and power relative to thermal noise. Piston type attenuator 50.0 output impedance internal modulation at 1KHz at up to 90%, tepth also external sine and pulse modulation Buttin 5MHz crystal calibrator. Separate RF and mod meters. P.O.A. Tr. 106 SIGNAL GENERATOR. Freq. 10.470MHz, with attenuator EMF from 50½ square. —6dB Price on application.

application
TF 1060 SIGNAL GENERATOR 450MHz to
1200MMz with attenuator Output for 0.1 JV to 4V
CW Init A M & Ext. Pulse £200.00 carriage £5.00
TF 1041 B VALVE MULTIMETER. General purpose
measuring DC voltage from 300mV to 1,000V AC
voltage from 300mV to 300V at up to 1,000MMz and
resistance up to 500Mohms. Price £65 carriage £3.00
TF 1370 R.C. OSCILLATOR FOR SQUARE & SINE
WAVE. Freq. —31.6V rms. 10Hz-1MMz square wave
0.73.2pp. 10Hz-100KHz. Attenuator range.—50db to WAVE. Freq. —31.6V rms. 10Hz-1MHz square wave 0-73 2pp. 10Hz-100KHz. Attenuator range —50db to + 10db, impedance 75, 100, 6009 £145 carriage

EMI OSCILLOSCOPE WM8 AC/DC to 15 mc/s Time base 0.15Msec-15Msec £40 duringe £5 00 Time base 0.15Msec-15Msec £40 carriage £5.00 HR 23 TRIPLE DIVERSITY SSB RECEIVERS. Freg 3:275MHz VFO at 6 Xtali positions. Reception of independent single or double side band transceivers Full spec on application £350 carriage £35.00 TF 885A/1 VIDEO OSCILLATOR. 0-30KHz, 5MHz 1MV-316 VEBS carriage £4.00

TF 934 DEVIATION METER, 250MHz £55 carriage


TF 1400S DOUBLE PULSE GENERATOR WITH TM 6600 SECONDARY PULSE UNIT for testing radad nucleonics scopes, counters filters, etc £175 carriage £5 00

500/250 MEDIUM WAVE BROADCAST TRANSMITTERS. Export only Price and details

VAT FOR TEST EQUIPMENT PLEASE ADD 8%

PLEASE SEND STAMP WITH ENQUIRIES

COLOMOR



TF 995A/1 or A/2 or A/2M or A5 SIGNAL GENERATORS. Very high class AM/FM 1 5MHz to 220MHz. De-tailed spec and

TF 958 VALVE VOLTMETER. AC voltage 1 5-150v at up to 100MHz DC voltage 1 5-150v £25 carriage £1 00

PLEASE NOTE Unless offered as "as seen

ALL EQUIPMENT

ordered from us is completely overhauled mechanically and electrically in our own laboratories

SOLOTRON CD 1220

OSCILLOSCOPE
With plug-in units up to 40MHz single beam or 20MHz double beam £175.00 plus £6.00

SOLOTRON

SOLOTRON
DIGITAL VOLTMETERS
LM 14202 2-2.5u-v=1000v in 6 ranges.
Accuracy 0.05% of range ie ± 1 digit.
sensitivity 2.5-v per digit 6320.
LM 1426 Z5mv-1000V in 6 ranges. Acc range 1 in 0.02% £170.
Also available
CD 1420 £170.
CD 1440.2 £220.

AR88 D & LF SPARES. We hold the largest stock in

F METERS, 0.8 amp 2¼" (USA) brand new £1.50

P&P 25p
TELEPHONE TYPE "J" tropicalised
10 LINE MAGNETO SWITCHBOARDS
50 LINE AUTOMATIC PRIVATE TELEPHONE
SWITCHBOARDS
CABLE LAYING APPARATUS No 11. New
Production P.O.A.

FOR EXPORT ONLY **RCA ET 4336**

TRANSMITTERS

700W COLLINS TYPE 2310 4/5KW TRANSMITTER 10 channel, Autotone and manual tuning C13 TRANSMITTERS 38.62 TRANSCEIVERS NO 53 TRANSMITTERS REDIFON 100W SSB TRANSCEIVERS MULLARD C11 HIGH POWER INSTALLATION (1,DOOW)

170 Goldhawk Rd., London, W.12. Tel. 01-743 0899

NEW PRODUCTS

PROTO ROARDS

Build & test circuits as fast as you think!

10 IC cap breadboard kit. 4.5 x 6.0 x 1.3"
10 14-DIP cap. 5-way post. 940 solderless tie
points, 5.8 x 4.5"
12 14-DIP cap. like PB101 with 1.240 tie
points, 7.0 x 4.5"
24 14-DIP cap. 3.5 way posts. 2.250 tie
points, 6.0 x 9.05
32 14-DIP cap. 3.060 solderless tie points
8.0 x 9.76"
PROTO-CLIP €17.45 £28.15 PB102 PB103 £52 35 PB104

£58.50 8.0 x 9 76"

LOGIC MONITOR
Simultaneously displays static and dynamic logic states of DTL, TTL, HTL or CMOS DIP ICS Pocket size, LM.1

E55.00

PROTO-CLIP
FOR power on/hands off signal raceing Bring PC board surface for last trouble processing bring processing states of DTL, TTL, HTL or CMOS DIP ICS Pocket size, PC14

E55.00

PC16

16 pin
E5.25

E5.3.40

WAVEFORM GENERATOR KITS



FUNCTION GENERATOR

Here's a highly versatile instrument at a fraction of the cost of conventional unit. It includes two XR205 IC's data & applications PC board (etclied & drilled ready for assembly) and detailed instructions.

(R-205K £15.75

The Function Generator Kit features sine, triangle and square wave THD 0.5% typ. AM/FM capability. XR-2206KA FUNCTION GENERATOR KIT

£12.50 cludes monolithic function genreator (C PC pard, and assembly instruction magnets) Includes monominate that the board, and assembly instruction manual XR-2206KB FUNCTION GENERATOR KIT £17.50

ame as XR-2206KA above and cludes components for PC board



5	140
	115
10	100
12	90
	70
	50
	35
	25
24	15
	5 8 10

Alf goods new, to full manufacturer's spec. No substandard parts sold... Visitors welcome, by appointment. Colleges. Govt. and Account orders welcomed.

TERMS: Non-Account Customers, Cash with Order, Standard P&P 60p. Please add V A.T. to overall total.

7400 SERIES TTL. SN7400 0.14 0.13 0.12 SN7401 0.14 0.13 0.12

5N7402	0.14	0.13	0.12	5N7478	0.65	0.63	0.61
SN7403	0.20	0.18	0.16	SN7480	0.43	0.41	0.36
SN7404	0.15	0.14	0.13	SN7481	2.99	2.95	2.93
SN7405	0.15	0.14	0.13	SN7482	0.75	0.70	0.62
SN7406	0.10	0.29	0.13	SN7483	0.81	0.80	0.68
SN7407	0.30	0.29	0.28	SN7484	0.90	0.86	0.85
SN7407	0.15	0.13	0.12	SN7485	1.25	1.15	1.00
	0.15	0.13	0.12	SN7486	0.31	0.28	0.25
SN7409			0.12	SN7489	3.50	2.97	2.35
SN7410	0.14	0.13		SN7490	0.45	0.42	0.34
SN7411	0.23	0.22	0.21	SN7490	1.00	0.95	0.78
SN7412	0.20	0.19	0.18	5N7491	0.45	0.42	0.34
SN7413	0.30	0.29	0.28		0.45	0.42	0.35
SN7414	0.71	0.70	0.69	SN7493 SN7494	0.90	0.75	0.35
SN7415	0.30	0.29	0.27				
SN7416	0.28	0.27	0.26	5N7495	0.75	0.70	0.65
SN7417	0.28	0.27	0.26	SN7496	0.97	0.78	0.75
SN7420	0.20	0.19	0.18	SN7497	2.50	2.35	2.25
SN7421	0.45	0.36	0.27	SN74100	1.35	1.30	1.25
SN7422	0.25	0.24	0.23	SN74104	0.45	0.40	0.38
SN7423	0.29	0.28	0.27	SN74105	0.45	0.40	0.38
SN7425	0.26	0.25	0.22	SN74107	0.42	0.33	0.28
SN7426	0.26	0.25	0.22	SN74109	1.00	0.84	0.65
SN7427	0.26	0.25	0.22	SN74110	0.55	0.50	0.45
SN7428	0.39	0.38	0.37	SN74111	0.81	0.80	0.76
SN7430	0.14	0.13	0.12	SN74114	1.00	0.97	0.95
SN7432	0.32	0.30	0.29	SN74115	1.00	0.97	0.95
SN7433	0.38	0.35	0.34	SN74118	1.00	0.95	0.90
SN7437	0.27	0.26	0.22	SN74121	0.31	0.29	0.25
SN7438	0.27	0.26	0.25	SN74122	0.44	0.41	0.35
SN7439	1.10	1.08	1.06	SN74123	0.62	0.58	0.50
SN7440	0.16	0.15	0.14	SN74125	0.49	0.39	0.30
SN7441	0.70	0.68	0.56	SN74126	0.49	0.39	0.30
SN7442	0.63	0.60	0.43	SN74128	1.40	1.35	1.30
SN7443	1.00	0.99	0.90	SN74132	0.93	0.74	0.59
SN7444	1.08	1.07	0.90	SN74136	0.95	0.90	0.85
SN7445	0.85	0.83	0.75	SN74140	2.50	2.45	2.40
SN7446	1.03	1.00	0.85	SN74141	0.90	0.87	0.85
SN7447	1.03	1.00	0.85	SN74145	0.92	0.74	0.58
SN7448	0.85	0.83	0.70	SN74147	2.15	1.70	1.33
SN7450	0.14	0.13	0.12	SN74148	1.33	1.06	0.83
SN7450	0.14	0.13	0.12	SN74150	1.35	1.30	1.07
SN7453	0.14	0.13	0.12	SN74151	0.68	0.62	0.55
SN7454				SN74152	1.55	1.50	1.45
	0.14	0.13	0.12	SN74153	1.10	1.06	1.04
SN7455	0.40	0.39	0.38	SN74153	1.55	1.50	1.45
SN7460	0.14	0.13	0.12	SN74155	0.68	0.62	0.55
SN 7462	0.45	0.44	0.42	5N/4155	0.68	0.62	v.55

'S', 'LS', stocked. 'H', 'L', and a wide range of C-MOS and linears als

SN74162 0.95 0.90 0.80 SN74163 0.96 0.90 0.80 ETC

NPN Silicon Transistor GENERAL ELECTRIC

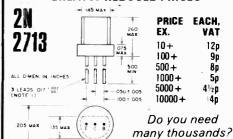
Planar epitaxial passivated silicon transistor

The Transistor 2N2713 is a NPN Silicon Planar Transistor for general purpose applications. It is epoxy-encapsulated (Storage temperature -30°C to +125°C)

This Transistor is particularly useful in output stages where low saturation voltage is desirable. It is also useful for switching applications because of its very small switching time, low saturation voltage, and good current gain at collector currents up to 200 mA.

Just compare the superior characteristics and low cost of this Silicon Transistor with prices and data of Germanium types.

* GREATLY REDUCED PRICES



EX-STOCK NOW



Rastra electronics Ltd.

275-281 King Street - Hammersmith - London W6 9NF - Tel. 01-748 3143/2960 - Telex 24443

20x20 Watt STEREO AMPL

Superb Viscount IV unit in teak-finished cabinet. Black tascia with aluminium rotary controls and pushbuttons, red mains indicator and stereo jack socket. Function switch for mic, magnetic and crystal pick-ups, tape, tuner, and auxiliary. Rear panel features two mains outlets, DIN speaker and input sockets plus fuse, 20+20 watts rms, 40+40 watts peak

CAN SA

£2990

SYSTEM 1B

de luxe plinth and cover

For only £80, you get the 20+20 watt Viscount IV amplifier; a pair of our 12-wattrms Duo Type IIb matched speakers; a BSR MP 60 type deck complete £**80**00 with magnetic cartridge,

+ p & p. £6.50

SYSTEM 2

Comprising our 20+20 watt Viscount IV amplifier; a pair of our large Duo Type III matching speakers which handle 20 watts rms each; and a BSR MP 60 type deck with magnetic cartridge, £9200

de luxe plinth and cover. Carriage surcharge to Scotland: System 1b £2.50, System 2 £5

+ p & p. £7.60

SPEAKERS Two models - Duo IIb. teak veneer, 12 watts rms, 24 watts peak, 18½"× 13½"× 7½"approx. **234** + p & p.£6.50

Duo III, 20 watts rms, 40 watts peak 27"×13"×11%"

£48 £7.50

Popular BSR MP TURNTABLE 60 type, complete with magnetic cartridge, diamond stylus, and de luxe plinth and cover.

£2400





Specially designed by RT-VC for the experience constructor, this kit comes complete in every detail. Same facilities as Viscount IV amplifier. Chassis is ready punched, drilled and formed. Cabinet is finished in teak veneer. Black fascia and easy-to-handle

aluminium knobs. Output 30 + 30 watts rms, 60+60 peak.

£2900 + p & p. £2.10

EREO CASSE

Again, this kit is specially designed for the experienced constructor mounting into his own cabinet Features include solenoid-assisted AUTO-STOP, 3-digit counter, record/replay PC board, mains transformer and input and output controls. AC BIAS £3250 AND ERASE.

+ p & p £1.50



COMPLETE WITH SPEAKERS

Here's real value in DIY! Comprises ready-built amplifier module, 3-speed Garrard auto-return deck, and teak-veneer simulate £2695 cabinets with clear plastic top. Easily built by hobbyists

+ p & p. £4.05

Big value from RT-VC! Two units COMPLETE WITH PLINTHS, First, the popular MP 60 type semi-professional deck. £1750 + p & p. £2.50

Second, the lower-cost C141 automatic unit, fitted with a stereo ceramic cartridge. £1195 + p&p.

Both units have plinths finished in superb teak veneer. Either way, you're on to a bargain from RT-VC.

Build up a 4-watts rms per channel stereo amplifier with Unisound MK2

modules. For only £9.95 you get pre-amp, power amp, and all the control panel parts. Features include IC power chips for low distortion. For the experienced constructor only £**9**95 p & p. £1.55



35-WATT DISCO AMP

Here's the mono unit you need to start off with. Gives you a good solid 35 watts rms, 70 watts peak output. Big features include two disc inputs, both for ceramic cartridges, tape input and microphone input. Level mixing controls fitted with integral push-pull switches. Independent bass and treble £2750 controls and + p & p. £1.50 master volume

100-WATT DISCO AMP

All the big features as on the 70-watt disco amplifier, but with a massive 100 watts rms £6500 200 watts neak output nower Not illustrated

PORTABLE DISCO CONSOLE with built-in pre-amplifiers

Here's the big-value portable disco console from RT-VC! It features a pair of BSR MP 60 type auto-return, single-play professional series record decks. Plus all the controls and features you need to give fabulous disco £5500 performances. Simply connects into your existing slave or external amplifier

70-WATT DISCO AMP Not illustrated

Brilliantly styled for easy disco performance! Sloping fascia, so that you can use the controls without fuss or bother. Brushed aluminium fascia and rotary controls. Five smooth-acting, vertically mounted slide controls - master volume, tape level, mic level, deck level, PLUS INTER-DECK FADER for perfect graduated change from record deck No. 1 to No. 2, or vice-versa. Pre-fade level control (PFL) lets YOU hear next disc before fading it in. VU meter monitors output level.70 £4900 watts rms, 140 watts peak output. + p & p. £3.00

EASY-TO-BUILD, WITH ENCLOSURE

Specially designed by RT-VC for cost-conscious hi-fi enthusiasts, these kits incorporate two teak-simulate enclosures, two EMI 13" imes 8" (approx.) woofers, two 31/4" (approx.) tweeters and a pair of matching crossovers. Easily constructed, using a few basic tools. Supplied complete with an easy-to-follow circuit diagram, and crossover components. Input 15 watts rms, 30 watts peak, £2550 + p & p. each unit. Cabinet size

When you are looking for a good speaker, why not build your own from this kit. It's the unit which we supply with the above enclosures. Size 13" × 8" (approx.) EMI woofer, 31/4" (approx.) tweeter, and £750 + p & p. matching crossover. Power handling capacity
15 watts rms, 30 watts peak.

PER SET

SPEAKER KITS 'COMPACT FOR TOP VALUE

How about this for incredible 15-WATT KIT YOU CAN'T pair of high e IN CHASSIS FORM DO BETTER only £ £7.50 need for low bookshelf value from RT-VC! A pair of high efficiency units for - just what you need for low-power amplifiers. These infinite baffle enclosures come to you ready mitred and professionally finished. Each cabinet measures 12" × 9" × 5" (approx.) deep, and is finished in simulated teak. Complete with two 8" (approx.) speakers £750 for max. power handling of 7 watts p&p £1.70 per pair

20-WATT HI-FI KIT IN CHASSIS FORM

For extra power, choose this super RT-VC kit! EMI 13" × 8" (approx.) triplelaminate-coned woofer with massive 5" (approx.) magnet, plus 5" (approx.) mid-range unit with concentric 2" parasitic tweeter and 23/4" (approx.) magnet. Complete with circuit diagram and crossover components. £1050 PER SET



Minimum order on Access and Barclaycards £15

DO NOT SEND CARD Just write your order giving your credit card number

ALL PRICES INC.VAT

All items subject to availability. Price

correct at 1st July, 1976 and subject to change without notice

For further information, please send stamped addressed envelope



NO GOODS DESPATCHED OUTSIDE UK

21E HIGH STREET, ACTON, LONDON W3 6NG 323 EDGWARE ROAD, LONDON W2

Personal Shoppers EDGWARE ROAD: 9 a.m.—5.30p.m. Half day Thurs ACTON: 9.30a.m.-5p.m. Closed all day Wed

TELETYPE 35RO ASC11 CODE

IN STANDARD FREE STANDING TELETYPE
CASE with SERVICE UNIT, PAPER TAKE UP
ETC. £215 each.

AS PREVIOUSLY ADVERTISED
LIMITED QUANTITY LEFT.
STILL AT £50 ONLY.

A Re-BUILDABLE KEYBOARD. In addition to the conventional kayboard layout there are 21 separate push-button function switches. Circuits of the internal logic and core system are provided. £10 each.

As above but requiring push buttons etc. to be replaced, All parts provided for you to

nn. te eacn.
Another re-buildable keyboard in super modern housing with lamp facilities £20 each.

AVO RE SIGNAL GENERATOR

Frequency range 2 to 250MHz. AM Sine/Square Modulation. High level force output. Attenuator Complete with accessories Superb black anodised front panel, large white dial with black lettering. Suitcase style. Size 15×10×9".

THE LATE MODEL MARCONI **OSCILLATOR** TF855A/1

in superb condition covering 25HZ to 12MHZ sine wave in 3 ranges and 50HZ to 150KHZ square wave. High output 31.6V. Meter scaled in volts and dbs.

SOLARTRON AC MILLIVOLT METER

VF252
1.5MV to 150V full scale in 10 ranges, 6" meter ± 1%, Good Condition.

MARCONI PORTARI F

FREQUENCY METER
TF1026/11 100 to
160MHz. Very fine condi-

ALL ITEMS £22.50 ea. SPECIAL OFFER — pick 3 different items of the 5 for

£60. Carriage £2.50 each or £5

AVO VALVE **TESTED CT160**

"The Suitcase". Size approx. 15" wide x 10" high x 11" deep.

R.F. WATTMETER TS118A **BIRD ELECTRONIC CORPORATION**

FREQ. RANGE 20MHZ TO 1400MHZ. POWER 2 WATTS TO 300 WATTS 4 RANGES IMPEDANCE 50 OHMS. Designed also to be used as a Dummy Load. Small portable instrument. In Superb Condition supplied in transit case with MANUAL AND SPARES. £75 each

MARCONI TF1094 SPECTRUM ANALYSER. Late Model. 3MHZ to 30MHZ. Resolution down to 6HZ Copy of manual Tested, working £60 asch OR £30 asch NOT working, guaranteed complete and repairable Carriage £2.5mt.

RHOOE & SCHWARZ

POLYSCOPE SWOB 1 500KHZ to 400MHZ Very fine condition £650.

GENERATOR BN41022 300-1000MHZ £220.

DIAGRAPH AND GENERATOR 3MHZ to 300MHZ. Very nice condition £750 pair.

AOMITTANCE METER BN3511 As new £75 as.

LARGE Benson-Layner X-Y PLOTTER. Approx 4 x 3 ft table £350.

MARCONI Wde Range Oscillator TE1370 Freq range 10HZ to 10MHZ Sine Wave. 10HZ to 100KHZ Square Wave, High outputs up to 31 6V Fantastic Value at £95 as.

MARCONI Generator TR801 V very fine condition £750 as.

ROYAL INVERTORS manufactured USA 28V DC Input Output 115V AC 400HZ up to 2KVA Brand New Crated £22.50 each.

POLARAO Receiver Model FIM-B2 Complete 1-10GHZ £700.

12-CHANNEL CHART RECORDER FSD 5V 20MA per channel £25.

MARCONI ADAPTOR TM6113 for TF27D0. TF1313. TF8688 £30.

AIRMEC 4 trace scope type 279 Large screen £120.

TELONIC SWEEPER 2000-1 with LA-1M 20HZ-20KHZ £120.

TELONIC SWEEPER 2000-1 with LA-1M 20HZ-20KHZ £120.

MARCONI OSCILLATOR TF1101 20HZ-20KHZ Nice condition Special price £85.

SOLARTRON VF252 AC Millivoltmeter 1 5mv-150V full scale in 10 ranges 6" meter ±1% These have been refurbished by Solartron /Schlumberger and are as new £45.

FLANN SIGNAL GENERATOR type 501 800MHZ to 3GHZ Superb condition £150.

E & H EQUIPMENT

1 off Word Generator Model 1623.
1 off Cabinet complete with 3 Dual Ramp Units Model 1033
4 off Timing Units Model 1221.

CURRENT PRICE £30,000 OFFERS PLEASE

COME AND LOOK ON OUR SHELVES — HUNDREOS OF OTHER ITEMS TO INTEREST YOU. TOO FAR AWAY? THEN SEND FOR LISTS

Our Prices too high — then make us an offer we can consider

VACUUM PUMP by ITT
Twin Cylinder Opposed. with Integral V:HP 220/110V 50HZ Single Phase Motor. Tested and quaranteed £22.50 ea

SOLARTRON CD1212 SB 40meg £85. DB 24meg twice £120. Many other types available SOLARTRON CD1212 SB 40meg £85. DB 24meg twice £120. Many other types available

ONLY £10 £ACH \$TABILISED POWER SUPPLY. 240V 50HZ input Outputs — 15V @ 10A, +15V @
4A, —45V @ 12A, —21 5V @ 15A Sus 16 x 20 x 9". Auto overload trips on each voltage rail with push-button resets. Many OTHER POWER SUPPLIES — call and see
#TELEPHONES. Post 10ffice style 746 Black or two-tone grey £8.50 as. Modern style 706 Black or two-tone grey £8.50 as. P& 75p es.
#TELEPHONE £XCHANG£8. go 15-way automatic (exchange only) from £95.

MUFFIN FANS. 15V Size 5x 5x 13". Superbly quet and reliable Ex-eq but tested. £1.50 as. P&P 75p
AND 200V @ £2.50 as. P&P 75p
PHOTOMULTIPLIER type 331A £4 es. P&P 75p Other types available, also suitable Power Supplies
#POTENTIOMETERS — All 5p ess. P&P 75p Other types available, also suitable Power Supplies
#POTENTIOMETERS — All 5p ess. P&P 75p Other types available, also suitable Power Supplies
#POTENTIOMETERS — All 5p ess. P&P 75p
HOTOMULTIPLIER type 331A £4 ess. P&P 75p Other types available, also suitable Power Supplies
#POTENTIOMETERS — All 5p ess. P&P 25p Other types available, also suitable Power Supplies
#POTENTIOMETERS — All 5p ess. P&P 25p Other types available also suitable Power Supplies
#POTENTIOMETERS — All 5p ess. P&P 25p Other types available also suitable Power Supplies
#POTENTIOMETERS — All 5p ess. P&P 25p Other types available also Suitable Power Supplies
#POTENTIOMETERS — All 5p ess. P&P 25p Other types available also Suitable Power Supplies
#POTENTIOMETERS — All 5p ess. P&P 25p Other 5p Othe

TUBES. All Brand New Boxed. Electrostatic deflection. Type 408A 1½ dia 7½ long Blue Trace £2.50 ea. P&P 75p; Type CV1526 (3EG1) 3" dia. £3 ea. P&P £1, Type DG7/36 3" dia. (Replacement for Teleguipment S31) £12 ea. P&P £1.50; Magnetic deflection. 12DP7 12" round. Blue with yellow after glow. £1 ea. AND FOR THE VDI BUILDER. — The Large Rectangular Screen 30 × 20cm M38-GH Green trace. Superb value, £8, or the more compact type CME 1220 24 x 18cm. White Trace, £9 ea.

Minimum Mail Order £2: Excess postage refunded. Unless stated – please add £2.50 carriage to all units

VALUE ADDED TAX not included in prices — Goods marked with * 121/2 % VAT, otherwise 8%

Official Orders Welcomed. Gov./Educational Depts., Authorities, etc., otherwise Cash with Order

Open 9 a.m. to 5.30 p.m., Mon. to Sat.



7/9 ARTHUR ROAD, READING, BERKS. (rear Tech. College, King's Road). Tel. Reading 582605



FOR EX STOC DELIVERY OF

B.P.O. COMPONENTS

Manufacturers' Trade/Export enquiries only, quoting BPU and or Manufacturers' Reference numbers

TELEPHONE & WIRELESS COMPONENTS LTD

147 The Broadway, London, NW9 7EA

Tel: 01-203 2814

Cables: Telwireco London NW9

WW - 015 FOR FURTHER DETAILS



Audio Connectors

Broadcast pattern jackfields, jackcords, plugs and jacks.

Quick disconnect microphone connectors Amphenol (Tuchel) miniature connectors with coupling nut

Hirschmann Banana plugs and test probes XLR compatible in-line attenuators and

Low cost slider faders by Ruf



Future Film Developments Ltd. 90 Wardour Street London W1V 3LE 01-437 1892/3

WW - 034 FOR FURTHER DETAILS

EXPO DRILLS

Illustrate:-

A TITAN DRILL mounted in a MULTI PURPOSE STAND

This drill is a powerful tool running on 12v DC at approx. 9000 rpm with a torque of 350 grm. gm. Chuck capacity 3.00 m/m

The multi-purpose stand is robustly constructed of steel and aluminium. The base and bracket are finished in hamme

Also available for use in the stand is the RELIANT DRILL which is a smaller version of the Titan. Approx. speed 9000 rpm, 12v DC, torque 35 grm. cm. Capacity 2.4 m/m.

TITAN DRILL

ONLY Cat. No. 175

£9.61 + 35p p & p inc. VAT

RELIANT PRILL

ONLY Cat. ' 1/150

£5:64 + 18p p & p inc. VAT.

MULTI-PURPOSE STAND ONLY Cat. No. 0200

£11.44 + 75p p & p inc. VAT

ADAPTOR COLLAR FOR RELIANT DRILL

Cat. No. 0201

£0.43 + 11pp & p inc. VAT

These are only two examples of the extensive range of power tools designed to meet the needs of development engineers, laboratory workers, model makers and others requiring small precision production aids.

To back up the power tools Expo offer a comprehensive selection of Drills, Grinding Points and other tools.

SEND S.A.E. (foolscap) for full details to main distributors

A. D. BAYLISS & SON LTD.

Pfera Works, Redmarley, Glos GL19 3JU Tel: Bromesberrow (STD 053 181) 273 and 364

Stockists. Richards Electric. Worcester and Gloucester: Hoopers of Ledbury Hobbs of Ledbury. D&D Models Hereford WW 088 - FOR FURTHER DETAILS

ETURN OF POST MAIL ORDER SERVICE

ELAC 9 x 5in HI-FI **SPEAKER** TYPE 59RM

£3.45 Post 35r

This famous unit now available, 10 watts, 8 ohm

RCS LOW VOLTAGE STABILISED

All parts and instructions with Zener diode, printed circuit rectifiers and double wound mains Post 45p transformer. Input 200/240V a.c. Output voltages available, 6 or 7.5 or 9 or 12V d.c. up to 100mA or less. Size 3 x 2½ x 1½in. Please state voltage required.

RCS POWER PACK KIT

12 VOLT, 750mA. Complete with printed circuit board and assembly instructions Post 3 12 VOLT 300mA KIT, £3.15, 9 VOLT 1 AMP KIT, £3.35.

R.C.S. GENERAL PURPOSE TRANSISTOR

PRE-AMPLIFIER — BRITISH MADE Ideal for Mike. Tape. P.U., Guitar, etc. Can be used with 8attery 9-12V or H.T. line 200-300V d.c. operation. Size 1¼ x 1¼ x 1¼ x 1½ x 84 in. Response 25 c/5 to 25 kc/5, 26 dB gain £1.45 For use with valve or transistor equipment. Post 30p Full instructions supplied. Details S.A.E.

ELECTRO MAGNETIC

PENDULUM MECHANISM 1.5V d.c. operation over 300 hours continuous on battery, fully adjustable swing and speed. Ideal disp Ideal displays teaching electro magnetism or for metronome, strobe, etc. 95p 30p

ALL POST MAINS TRANSFORMERS MAINS TRANSFORMERS

50p.
250-0-250 80 70mA, 6.5V, 2A.
250-0-250 80 80mA, 6.3V 3.5A, 6.3V 1A or 5V 2A.
250-0-250 80 80mA, 6.3V 3.5A, 6.3V 1A or 5V 2A.
25.80 300-0-300V 120mA, 6.3V 2A & C. 1.
25.80 300-0-300V 120mA, 6.3V 2A & C. 1.
27.00 MIDGET 220V 45mA, 6.3V 2A & C. 1.
27.00 MIDGET 220V 45mA, 6.3V 2A & C. 1.
27.00 MIDGET 220V 45mA, 6.3V 2A & C. 1.
27.00 MIDGET 220V 45mA, 6.3V 2A & C. 1.
27.00 MIDGET 220V 45mA, 6.3V 2A & C. 1.
27.00 MIDGET 220V 45mA, 6.3V 2A & C. 1.
28.00 MIDGET 220V 45mA, 6.3V 2A & C. 1.
28.00 MIDGET 220V 45mA, 6.3V 2A & C. 1.
28.00 MIDGET 220V 45mA, 6.3V 2A & C. 1.
28.00 MIDGET 220V 45mA, 6.3V 2A & C. 1.
28.00 MIDGET 220V 45mA, 6.3V 2A & C. 1.
28.00 MIDGET 220V 45mA, 6.3V 2A & C. 1.
28.00 MIDGET 220V 45mA, 6.3V 2A & C. 1.
28.00 MIDGET 220V 45mA, 6.3V 2A & C. 1.
28.00 MIDGET 220V 45mA, 6.3V 2A & C. 1.
28.00 MIDGET 220V 45mA, 6.3V 2A & C. 1.
28.00 MIDGET 220V 45mA, 6.3V 2A & C. 1.
28.00 MIDGET 220V 45mA, 6.3V 2A & C. 1.
28.00 MIDGET 220V 45mA, 6.3V 2A & C. 1.
28.00 MIDGET 220V 45mA, 6.3V 2A & C. 1.
28.00 MIDGET 220V 45mA, 6.3V 2A & C. 1.
28.00 MIDGET 220V 45mA, 6.3V 2A & C. 1.
28.00 MIDGET 220V 45mA, 6.3V 2A & C. 1.
28.00 MIDGET 220V 45mA, 6.3V 2A & C. 1.
28.00 MIDGET 220V 45mA, 6.3V 2A & C. 1.
28.00 MIDGET 220V 45mA, 6.3V 2A & C. 1.
28.00 MIDGET 220V 45mA, 6.3V 2A & C. 1.
28.00 MIDGET 220V 45mA, 6.3V 2A & C. 1.
28.00 MIDGET 220V 45mA, 6.3V 20V 42 230V 42 230V 10.
28.00 MIDGET 220V 45mA, 6.3V 220V 42 230V 10.
28.00 MIDGET 220V 45mA, 6.3V 220V 42 230V 10.
28.00 MIDGET 220V 45 230V 42 230V 42 230V 10.
28.00 MIDGET 220V 45 230V 42 230V 42 230V 42 230V 42 230V 10.
28.00 MIDGET 220V 45 230V 42 230V 4

amp . £2.75.
AUTO TRANSFORMERS, 115V to 230V or 230V to 115V 150W £5; 250W £6; 400W £7; 500W £8.
FULL WAVE BRIDGE CHARGER RECTIFIERS.
6 or 12V outputs. 1½ amp 40p; 2 amp 55p; 4 amp 85p.
CHARGER TRANSFORMERS. 1½ amp £2.75; 4 amp £4.60.
12V. 1½A HALF WAVE Selenium Rectifier, 25p.

R.C.S ROSEWOOD SPEAKERS

Size 121/zin. x 91/zin. x 51/zin Response 50 to 14,000 cps 8 watts rms. 3, or 8, or 16 ohms

£12 pair Post 75p

KUBA - KOPENHAGEN

STEREO

TUNER-AMPLIFIER CHASSIS AM-FM 5+5 WATT TUNER-AMPLIFIER CHASSIS AM-FM +5 WATI
This Continental 4-band radiogram chassis uses first class quality
components throughout. Features: Large facia panel with 7 push
buttons for medium, long, short, VHF-FM, AFC, phono, mains
on-off 4-rotary controls, tuning, volume, tone, balance. Facia
size 17 × 4½ niches. Chassis size 17 × 4½ × 5½ inches
DIN-connector sockets for tape record/playback, loudspeakers,
phono pick-up. external FM-AM aerials. Automatic stereo beacon light. Built-in ferrite rod
aerial for medium/longwave. A.C. 240V. mains

638.50
Post £1.50

Circuit supplied.

LOW VOLTAGE ELECTROLYTICS
1, 2, 4, 5, 8, 16, 25, 30, 50, 100, 200mF 15V 10p.
500mF 12V 15p; 25V 20p; 50V 30p. 3000mF 12V 17p; 25V 35p; 50V 47p; 100V 70p. 1000mF 6V 25p; 25V 42p; 50V 57p. 2500mF 50V 62p; 3000mF 25V 47p; 50V 65p. 5000mF 6V 25p; 12V 42p; 25V 75p; 35V 85p; 50V 95p.

5000mF 6V 25p; 12V 42p; 25V 75p; 35V 85p; 50V 95p.

SHORT WAVE 100pF air spaced gangable tuner. 95p.

TRIMMERS 10pF, 30pF, 50pF, 5p. 100pF, 150pF, 15p.

CERAMIC, 1pF to 0 01mF, 5p. Silver Mica 2 to 5000pF, 5p.

PAPER 350V-0.1 7p; 0 5 13p; 1mF 150V 15p; 2mF 150V

15p; 500V-0 001 to 0.05 5p; 0.1 10p; 0.25 13p; 0 47 25p.

MICRO SWITCH SINGLE POLE CHANGEOVER 20p.

SUB-MIN MICRO SWITCH, 25p. Single pole change over

TWIN GANG, 385 + 385pF 50p; 500pF standard 75p; 365

+ 365 + 25 + 25pF. Slow motion drive 65p.

120pF TWIN GANG, 50p; 365pF TWIN GANG, 50p.

NEON PANEL INDICATORS 250V. Amber or red 30p.

RESISTORS. WW. ½W. 1W, 20% 2p; 2W. 10p; 10Ω to 10M.

HIGH STABILITY. ½W 2% 10 ohms to 6 meg. 12p.

Ditto 5%. Preferred values 10 ohms to 10 meg, 5p.

WIRE-WOUND RESISTORS 5 watt, 10 watt. 15 watt. 10 ohms to 100K 12p each

BAKER MAJOR 12" £10.35 30-14,500 c/s, 12in, double cone, woofer and tweeter cone together with a BAKER ceramic magnet assembly having a flux density of 14,000 gauss and a total flux of 145,000 Maxwells. Bass resonance 40 c/s. Rated 25W. NOTE. 3 or 8 or 15 ohms must be stated.

> Module kit, 30-17,000 c/s with tweeter, crossover, baffle £13 and instructions.

Post 60p each Please state 3 or 8 or 15 ohms.

BAKER "BIG-SOUND" SPEAKERS. Post 50p each. 'Group 35' 'Group 25' £8.95 40W £10.50 15in. £19.50 3 or 15 ohm 3 or 8 or 15 ohm 75W 8 or 15 ohm 3 or 8 or 15 ohm

NEW MODEL BAKER LOUDSPEAKER, 12IN, 60
WATT, GROUP 50/12, 8 OR 15 OHM HIGH POWER.
FULL RANGE PROFESSIONAL QUALITY.
30-16.000 CPS
MASSIVE CERAMIC MAGNET
WITH ALUMINIUM PRESENCE
CENTRE DOME

TEAK VENEERED HI-FI SPEAKERS AND CABINETS
For 12n or 10in, speaker 20x13x12in. £12.50 Post 95p
For 13x8in. or 8in. speaker 16x10x7in. £6.95 Post 75p
For 8x5in, speaker 12x8x6in. £4.95 Post 50p

LOUDSPEAKER CABINET WADDING 18in. wide . . R.C.S. 100 watt

VALVE AMPLIFIER CHASSIS

CENTRE DOME



Four inputs. Four way mixing, master volume, treble and bass controls. Suits all speakers. This professional quality amplifier chassis is suitable for all groups. disco, P.A., where high quality power is required. 5 speaker outputs. A/C mains operated. Slave output, Produced by demand for a quality valve amplifier. Send for leaflet.
Suitable carrying cab £14. Price £85 carr. £2.50

Suitable carrying cab £14. Price £05 carr. £2.50

SPEAKER COVERING MATERIALS. Samples Large S.A.E. Horn Tweeters 2-16kc/s, 10W 8 ohm or 15 ohm £3.60

De Luxe Horn Tweeters 3-18kc/s, 30W. 8 ohm. £7.50. CROSSOVERS. TWO-WAY 3000 c/s 3 or 8 or 15 ohm £1.90. 3way 950 cps/3000 cps. £2.20.

LOUDSPEAKERS P.M. 3 OHMS. 7x4in. £1.50; 6½in.. £1.80; 8x5in.. £1.90; 8in.. £1.95. £1.95. Shin.. £1.95; 6½in.. £1.95. Shin.. 2½in. 35 ohm. 3in. 35 chm. 2½in dia., 3in. dia. 5x3in. 8 ohm. 2½in. 3in. 3½in. dia. 6x4in.. 7x4in.. 5x3in.. 3 ohm.. 2½in. 2½in.. 3½in.. dia. 6x4in.. 7x4in.. 5x3in.. 3 ohm.. 2½in. 2½in.. 3½in.. dia. £1.25 each.

PHILIPS LOUDSPEAKER, 8in.. 4 ohms. 4 watts. £1.95 RICHARD ALLAN TWIN CONE LOUDSPEAKERS

Bin. diameter 4W £2.50. 10in. diameter 5W £2.95; 12in. diameter 6W £3.50. 3/8/15 ohms, please state.

VALVE OUTPUT TRANS. 40p; MIKE TRANS. 50.1, 40p. VALVE OUTPUT TRANS. 40p; MI Mike trans. mu metal 100 1 £1.25. MIKE TRANS. 50.1, 40p.

Loudspeaker Volume Control 15 ohms 10W with one inch long threaded bush for wood panel mounting. ¼in. spindle. 65p.

BAKER 150 WATT PROFESSIONAL MIXER AMPLIFIER



All purpose transistorised. Ideal for Groups, Disco and P.A. 4 inputs speech and music. 4 way mixing. Output 8/15 ohm. a.c. Mains. Separate treble and bass controls.

Guaranteed, Details S.A.E.

688 £ 1.00 Carr.

NEW MODEL MAJOR—50 watt, 4 input. 2 vol. Treble and bass. Ideal disco amplifier.

100 WATT DISCO AMPLIFIER CHASSIS

volume, treble, bass controls 500 M.V. or 1 volt input. Four loudspeaker outputs 4 to 16 ohm.

BARGAIN 4 CHANNEL TRANSISTOR MONO MIXER Add musical highlights and sound effects to recordings. Will mix Microphone, records, tape and tuner with separate controls into single output, 9V. £5.20

TWO STEREO CHANNEL VERSION BARGAIN 3 WATT AMPLIFIER. 4 Transistor £3.95 Push-Pull Ready Built, with volume. Treble and bass controls. 18 volt d.c. Mains Power Pack £3.45

BALANCED TWIN RIBBON FEEDER 300 ohms. 7p yd.

JACK SOCKET Std. open-circuit 20p, closed circuit 25p;
Chrome Lead-Socket 45p. Mono or Stereo.
Phono Plugs 8p. Phono Socket 8p.

JACK PLUGS Std. Chrome 30p; Plastic 25p; 3.5mm 15p.
STEREO JACK PLUG 30p. SOCKET 25p.
DIN SOCKETS Chassis 3-pin 10p. 5-pin 10p.
DIN SOCKETS Chassis 3-pin 10p. 5-pin 10p.
DIN SOCKETS FREE 3-pin 25p; 5-pin 25p. DIN PLUGS
3-pin 25p; 5-pin 25p. VALVE HOLDERS, 10p; CANS 10p.

R.C.S. SOUND TO LIGHT KIT
Kit of parts to build a 3 channel sound to light unit.
1,000 watts per channel. £12.50. Post 35p.
Easy to build Full instructions supplied. Cabinet £3.
As featured in December Practical Wireless.

E.M.I. TAPE MOTORS. 240V a.c. 1,200 r.p.m 4 pole 185mA. Spindle 0,187x0.75in Size 3¼ x 2½ x 2¼in. £2. Post 40p 120V Model, £1



.10.25 Post 75p to MP60 with stereo ABINET £4.50 Post 50p AL PLINTHS # out for most B.S.R. wer grey finish. 1/2 x 143/4 x 71/2in. 6 x 133/4 x 7in. £6.95. £5.50 Post 75p ZTE STEREO SYSTEM

120

roudspeakers 13½ x 10 x 3½in Player unit speakers making it extremely compact, overall 3½ x 10 x 8½in, 3 watts per channel, plays all 3 r.p.m. 45 r.p.m. Separate volume and tone controls £22.50 ve Teak finish 240V a.c



SPECIAL OFFER! SMITH'S CLOCKWORK 15 AMP

TIME SWITCH
0—60 MINUTES £2.95 Post 35p
Single pole two-way Surface mounting
with fixing screws. Will replace existing
wall switch to give light for return home.
garage, automatic anti-burglar lights. etc.
Variable knob. Turn on or off at full or
intermediate settings. Brand new and
fully quaranteed. fully guaranteed.



TEAKWOOD LOUDSPEAKER GRILLES will easily fit to baffle board. Size 10½ x 7½in-45p.

R.C.S. "MINOR" 10 watt AMPLIFIER KIT This kit is suitable for record players, guitars, tape playback, electronic instruments or small P.A. systems. Two versions available Mono, £11.25; Stereo, £18, Post 45p. Specification 10W per channel; input 100mV; size 9½ x 3 x 2in approx S.A.E. details, Full instructions supplied. AC mains powered

VOLUME

CONTROLS
5kΩ to 2MΩ. LOG or LIN
L/S 25p. D.P 40p. STEREO
L/S 55p. D.P 75p. Edge 5K
S.P. Transistor 30p.

800hm Coax 8p yd.

STANDARD TYPE VHF FRINGE LOW LOSS Ideal 625 and colour PLUGS 10p. SOCKETS 10p. LINE SOCKETS 18p. OUTLET BOXES 50p.

ELAC HI-FI SPEAKER 8in. TWIN CONE



E.M.I. 131/2 x 8in. SPEAKER SALE! Bass Wooter. With tweeter and crossover 10 watt

State 3 or 8 ohm As illustrated £5.25 Post 35p

£6.95 Post 45p

With tweeter and cross-over. 20 watt Bass res. 25 c p s Flux = 11,000 gauss. B or 15 ohm. 20 to 20,000 c.p.s.

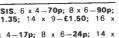
£8.95 Post 45p

Bookshelf Cabinet For EMI 13 x 8 speakers.

£6.95 Post 75p


THE "INSTANT" BULK TAPE ERASER
AND HEAD DEMAGNETISER. Suitable for
cassettes, and all sizes of tape reels. A.C.
mains 200/250V. Leaflet S.A.E. Will also demagnetise small £4.35 tools.





BLANK ALUMINIUM CHASSIS. 6 x 4-70p; 8 x 6-90p; 10 x 7-£1.15; 12 x 8-£1.35; 14 x 9-£1.50; 16 x 6-£1.45; 16 x 10-£1.70.

ALUMINIUM PANELS. 6 x 4-17p; 8 x 6-24p; 14 x 3-25p; 10 x 7-35p; 12 x 8-43p; 12 x 5-30p; 16 x 6-43p; 14 x 9-52p; 12 x 12-68p; 16 x 10-75p.



SPECIAL CAPACITOR KITS
C280 Kit—PC Mounting polyester 250V 5 of each value 0.01. 0.022.
0.047. 0.1. 22µF. 2 of 0.47. 1µF £1.98 net.

C296 Kit—Tubular polyester 400 °C 5 of each value 0.01, 0.022, 0.047, 0.1, 0.22μF, 2 of 0.47μF £2.67 net. U.Z.u.P. Z. 01 U.47µF E.2.67 net. Ceramic Kiti—square plaque 50V 5 of each value 22, 33, 47, 100, 220, 330, 470, 1000µF, 2200, 4700µF, 0.01µF £1.66 net. 250V Paper Kiti—Tubular metal case. 3 of each value 0.05, 0.1, 0.25, 0.5 µpF £1.41 net. 500V Paper Kit—Tubular metal case. 3 of each value 0.025, 0.05, 0.1, 0.025, 0.5 p.F £1.41 net. 1000V Paper Kiti—Tubular metal case. 3 of each value 0.025, 0.05, 0.1, 0.025, 0.5 p.F £1.41 net.

1000V Paper Kit—Tubular metal case, 3 of each value 0.01, 0.025, 0.05, 0.1 of £1.63 net,

B.H. COMPONENT FACTORS LTD.

MULTIMETER HASAS

MULTIMETER U4341

27 Ranges plus Transistor Tester

16, 700Ω/Volt

Vdc.—0 3.—900V in 8 ranges
Vac.—1 5.—750V in 6 ranges
Idc.—0 06.—600mA in 5 ranges
Idc.—0 3.—300mA in 4 ranges.
Resistance.—2 K Ω.—2 M Ω in 4 ranges.
Accuracy—dc.—2 ½ %
ac.—4 % of F S D
infe.—10.—350 in 2 ranges.
Size.—115 x 215 x 90mm
Complete with steel carrying case, test
Isads and battery PRICE £12.10 net P&P 75p

MULTIMETER U4313

33 ranges. Knife edge with mirror scale 20 0001/Vott. High accuracy, mVdc—25m Vdc—1.5—600V in 9 ranges. Vac—1.5—600V in 9 ranges.

Idc.-60--120 microamps in 2 Idc.-0.6--1500mA in 6 ranges

Idc = 0.6 = 1500mA in 6 ranges lac=0.6 = 1500mA in 6 ranges. Resistance = 1K Ω = 1M Ω in 4 ranges db scale = 10 to + 12db Accuracy=dc=-1½% ac=-2½% Size=115 x 215 x 90mm Complete with steel carrying case, test leads and hatters. leads and battery



ldc-0.05-500mA in 5 ranges
Resistance—5()—1M () in 4 ranges
Accuracy—5% of F.S.D.
OSCILLATOR—1 KHz and 465 KHz (A. M.) at approx. 1
Volt Sue—160 x 97 x 40mm
Supplied complete with carrying case, test leads and

pattery PRICE £9.95 net P&P 75p

MULTIMETER 114324

34 Ranges High sensitivity 20 000!? / volt Vdc-0.6-1200V in 9 ranges. vac -3-900V in 8 ranges

Vdc.-0.6—1200V in 9 ranges.
vac-3.—900V in 8 ranges
ldc.-0.06.—3A in 6 ranges
lac.-0.3.—3A in 5 ranges
lac.-0.3.—3A in 5 ranges
Resistance.—25?—5M? in 5 ranges
Accuracy—dc and R-2½% of F S D
ac and db 4% of F S.D.
Size—167 x 98 x 63mm.

Supplied complete with storage case test leads spare diode and battery PRICE £11.72 net P&P 75p

(WW), LEIGHTON ELECTRONICS CENTRE, 59

NORTH STREET, LEIGHTON BUZZARD, LU7 7EG Tel Leighton Buzzard 2316 (Std code 05253)

Wilmslow **Audio**

£9.00

THE firm for speakers!

Baker Group 25, 3, 8, or 15 ohm Baker Group 35, 3, 8 or 15 ohm Baker Deluxe, 8 or 15 ohm £10.75 £12.38 Baker Major, 3, 8 or 15 ohm.
Baker Regent, 8 or 15 ohm.
Baker Superb, 8 or 15 ohm.
Celestion HF1300 8 or 15 ohm. £10.69 £9.00 £16.31 £6.98 Celestion MH 1000 horn, 8 or 15 ohm Decca London and X over £13.50 £36.90 Decca DK30 and X over EMI 5" Mid range £24.70 £3.15 EMI 61/2" d/cone roll surr 8 ohm £3.93 EMI 8 × 5, 10 watt. d/c, roll/s 8 ohm £3.56 EMI 14" x 9" Bass 8 ohm £11.92 Elac 59RM 109 15 ohm, 59RM 1148 ohm £3.38 Elac 6½" d/c roll/s 8 ohm Fane Pop 15 watt 12" £3.83 Fane Pop 15 watt 12"
Fane Pop 33T 33 watt 12"
Fane Pop 50 watt. 12"
Fane Pop 55, 12" 60 watt
Fane Pop 60 watt. 15"
Fane Pop 70 watt 15"
Fane Pop 100 watt. 18" £9.75 £12.50 £15.50 £17.95 £18.75 £27.95 Fane Crescendo 12A or B. 8 or 15 ohm Fane Crescendo 15, 8 or 15 ohm £37.95 £49.95 Fane Crescendo 18, 8 or 15 ohm
Fane 807T 8" d/c, rolls/s, 8 or 15 ohm
Fane 801T 8" d/c roll/s 8 ohm
Goodmans 8P 8 or 15 ohm £67.95 £5.18 £8.96 £6.20 Goodmans 10P 8 or 15 ohm Goodmans 12P 8 or 15 ohm £6.50 £14.95 £16.95 Goodmans 12P-D 8 or 15 ohms Goodmans 12P-G 8 or 15 ohms £16.50 Goodmans Audiom 200 8 ohm Goodmans Axent 100 8 ohm £13.46 £7.60 Goodmans Axiom 402 8 or 15 ohm. Goodmans Twinaxiom 8" 8 or 15 ohm £19.80 £9.50 Goodmans Twinaxiom 10" 8 or 15 ohm £9 86 £5.18 Kef T27 £6.25 £6.75 Kef T15 Kef B110 Kef B200 £7.85 Kef B139 £15.08 £2.08 £5.39 Kef DN8 Kef DN12 Kef DN13 £4.05 Richard Allan HP8B 8" 45 watt Richard Allan CG8T 8" d/c roll/s STC 400 1 G super tweeter £11.93 £7.65 £5.90 STC 400 1 K super tweeter Baker Major Module, each Goodmans Mezzo Twinkit, pair £5 90 £46.50 Goodmans DIN 20, 4 ohm, each £13.28 £26.75 Helme XLK35, pair Helme XLK40, pair £38.50 £21.95 Heime XLK30, pair Kefkit 1, pair £51.00 Kefkit III, each Richard Allan Twinkit, each £46.00 £13.46 Richard Allan Triple 8, each Richard Allan Triple, each £20.25 £25.16 Richard Allan Super Triple, each Richard Allan RA8 kit, pair £29.25 £37.80 Richard Allan RA82 kit, pair £59.40 £21.50 Wharfedale Linton 2 kit (pair) Wharfedale Glendale 3 XP kit, pair Wharfedale Dovedale 3 kit, pair £47.70 £59.40 All Radford, Gauss, Castle, Jordan Watts Eagle

Lowther. Peerless Tannoy units in stock

Prices correct at 15/7/76

ALL PRICES INCLUDE VAT

Cabinets wadding, Vynair, Crossovers etc Send stamp for free booklet: Choosing a Speaker FREE with all orders over £10 — HiFi Loudspeaker Enclosures Book

All units are guaranteed new and perfect

Prompt despatch Carriage Speakers 55p each. 12" and up 85p each, tweeters and crossovers 33p each, kits £1.00 each (£2.00 pair).

WILMSLOW AUDIO

Dept. WW Loudspeakers & Export Dept: Swan Works, Bank Square, Wilmslow, Cheshire SK9 1HF.
Discount HiFi, PA etc: 10 Swan Street,
Wilmslow. Radio, Hi-Fi, TV: Swift of Wilmslow, 5 Swan Street, Wilmslow. Tel. (Loud-Tel. (Loudspeakers) Wilmslow 29599, (HiFi, etc.)

WW-053 FOR FURTHER DETAILS



CBS TAPE Bulk tape-for duplicating

TELCO Telephone answering instruments, RF power amplifiers and CB accessories

GROMMES Public address amplifiers PRECISION and sound systems.

BLONDER Superb quality and per-TONGUE formance—antennas, meters, MATV and CATV products

TRUSONIC Speaker systems for every indoor and outdoor need

IFISH TAPE Premium quality tape available in cassette, 8-track, open reel, video

CONSOLIDATED

WIRE-CABLE AVA—coaxial connectors

UTAM Complete line of hi-fi speakers and accessories

ROBIMS **INDUSTRIES** Audio accessories

SOUTH SHORE Citizens Band and Marine

TRADING Radio Accessories, Lock Mounts

Write for free illustrated catalogs and specifications.

MORHAN Exporting Corp. 270-278 Newtown Road Plainview, N. Y. 11803 Cable Address: Morhanex, NY Telex: 96-7880

WW - 080 FOR FURTHER DETAILS


Appointments

Advertisements accepted up to 12 noon Monday, August 30, for the October issue, subject to space being available. DISPLAYED APPOINTMENTS VACANT: £6.50 per single col. centimetre (min. 3cm). LINE advertisements (run on): £1 per line, minimum three lines.

BOX NUMBERS: 45p extra. (Replies should be addressed to the Box Number in the advertisement, c/o Wireless World, Dorset House, Stamford Street, London SE1 9LU.)

PHONE: Owen Bailey on 01-261 8508

Classified Advertisement Rates are currently zero rated for the purpose of V.A.T.



Radio Officers-now you can enjoy the comforts of home.

Working for the Post Office Maritime Services really makes sense. You still do the work that interests you, but with all the advantages of a shore-based job: more time to enjoy home life, job security and good money. To qualify, you need a United Kingdom Maritime Radiocommunication Operator's General Certificate or First Class Certificate of competence in Radiotelegraphy, or an equivalent certificate issued by a Commonwealth Administration or the Irish Republic.

Starting salaries, at 25 or over, are £2905 rising to £3704 after three years service. Between 19 and 24, the starting salary varies from £2234 to £2627 according to age. In addition, a supplement of £312

p.a. is payable. You'll also receive an allowance for shift duties which at the maximum of the scale averages £900 a year and there are opportunities to earn overtime. There's a good pension scheme, sick pay benefits and prospects of promotion to senior management.

Right now we have a few vacancies at some of our coastal radio stations, so if you're 19 or over, preferably with sea-going experience, write to: ETE Maritime Radio Services Division (L690), ET 17.1.1.2., Room 643, Union House, St. Martins-le-Grand, London ECIA 1AR.

Post Office Telecommunications



TECHNICAL STAFF

334 Euston Road London NW1 3BG 01.387 1043

DEVELOPMENT ENGINEERS PRODUCT ENGINEERS

Grampian, a member of the Telephone Rentals group, manufactures a wide range of electronic and electro-acoustic audio and internal telephone equipment. We have vacancies for Development Engineers to work on all aspects of communications processing and audio distribution systems, and for Product Engineers to turn this work into essential production information, and to provide technical support for existing products.

We are seeking people with suitable experience either of analogue development work or of product engineering within the electronics industry, and who possess a high degree of motivation. In return for initiative we offer competitive salaries and generous Pension and Life Assurance schemes.

For application form or further

Grampian)

details please contact Mr. G.N. Turner
Grampian Reproducers Ltd.
The Hanworth Trading Estate.
Feltham, Middlesex TW13 6EJ
01-894 9141. (6102)

UNIVERSITY OF SALFORD

ELECTRONICS TECHNICIAN

To work in the Electronics Workshop of the Department of Electrical Engineering Work involves the repair and maintenance of a wide range of instrumentation (including minicomputers and their associated electromechanical peripheral equipment) together with the development and construction of special purpose electronics Applicants should possess ONC or equivalent, together with some years' experience relevant to the work involved


Salary scale £2751£3207 Starting salary according to age, qualifications and experience Local Government Superannuation

Letters of application stating age, qualifications and experience together with the names and addresses of two referees should be sent to the Registrar, University of Salford, Salford M5 4WT by 10 September, 1976 quoting reference E/176/WW

(6120)

AVIONICS IN EDINBURGH

With contracts for a variety of advanced avionic projects in the Tornado (MRCA), Sea Harrier, Nimrod Mk2, Mitsubishi FS-T2, Jaguar and the naval Lynx helicopter, Ferranti in Edinburgh are in a position to offer career conscious engineers a wealth of technological experience. Planned expansion through this year and next now requires the appointment of engineers with experience in the following areas:



Design/Development

Opportunities exist for electronic and mechanical engineers with qualifications ranging from HND to Honours degree to join our design teams involved in airborne radars, laser range finding and target seeking equipments, inertial navigation systems and their associated test gear.

Test And Support

To support our design teams we need engineers with qualifications from C & G to HNC, preferably with Test and Quality Assurance experience.

They will become involved in a range of work covering automatic test equipment, fault diagnosis and building special-to-type test equipment.

Technical Authors

Development across all our projects requires parallel expansion in our Technical Publications Group.

Experienced technical authors will find the close association with project design particularly stimulating and for engineers keen to embark on such a career this is an opportunity to train in one of the most authoritative technical writing teams in the country.

Salaries are negotiable. The Company operates a contributory pension and life assurance scheme and incoming employees will qualify for housing under the Scottish Special Housing Association scheme.

Apply in writing, quoting reference WW/1, with particulars of qualifications and experience to:

Staff Appointments Officer, Ferranti Limited, Ferry Road, Edinburgh EH5 2XS.

FERRANTI

OMAN

Dhofar Region Television Service

We are recruiting on renewable one year contracts and have vacancies for

- Very Good Salary
- Free Family Passage
- No Income Tax payable in Oman
- Free Furnished Accommodation
- Special End of Contract Bonus
- We pay Local Education Fees
- Comprehensive Free Insurance, Health, Dental, etc.
- Hard work is necessary

ASS. CHIEF ENGINEER

SECRETARY TO GENERAL MANAGER

SENIOR MAINTENANCE ENGINEER

THESE ARE IMPORTANT POSTS TO BE FILLED

Let us discuss with you your abilities for these interesting and important positions

Phone: Tony Owers, 01-573 8333 for more information



PERSONNEL & ELECTRONICS LTD.

ments

INTERNATION!AL VIDEO SYSTEMS REQUIRE:

SENIOR SUPERVISORY ENGINEER

Experienced in operational TV systems. Knowledge of all colour systems, telecine, Ampex 1200 and video cassettes. Salary £3,000 - £6,000 depending upon experience and qualifications.

OPERATIONAL ENGINEERS

Technically qualified and experienced in operating with video tape and film. Salary approx. £2,500 - £3,500.

The above vacancies are in Mitcham, Surrey.

SALES REPRESENTATIVES

Experienced television equipment and systems, required to sell UK and abroad exclusive equipment and services. Salary approx. £3,000 basic plus commission (Total at least £5,000) based Central London.

Applicants send full details of qualifications, experience and age, to:

G. White, Technical Director, I.V.S. (UK) Ltd. Redan House, One Redan Place London W2 4SA

Tel. 01-727 2783

(6131)

Junior Laboratory Technicians

BBC Engineering Designs Department -London.

A number of posts are available in Central London for enthusiastic and forward thinking young students to train as TECHNICIANS in the laboratories of the BBC's Designs Department.

The work will include assisting engineering and laboratory staff in the development, construction and testing of units of sound and television broadcasting conjugant.

of sound and television broadcasting equipment. The successful candidates will probably be aged 18-20 and have a keen interest in, and possibly some experience of electronics. They will have some 'O' levels two preferably will be scientific and will be either qualified to ONC or City and Guilds part II standard, or have recently commenced the final year of such a course.

Salary according to experience in the range £2514 to £2706 rising to £2994. Good promotion prospects. Pensionable. Good club and restaurant facilities, Please write for application form to:

The Engineering Recruitment Officer, Broadcasting House, London WIA 1AA quoting reference: 76.E.2174 WW and enclosing an addressed envelope at least 5" x-4". Closing date for completed application forms: 14 days after publication

BBC

Looking

for

a

new

job?

Perhaps we can help!

We have regular contact with hundreds of electronics and electrical companies needing qualified electronics engineers and technicians and TV service engineers.

We can, therefore, help you to find an interesting and well paid job. All you need to do is to return the coupon below or give us a ring. Our service is confidential and costs you nothing.

TJB Electrotechnical Personnel Services 12 Mount Ephraim Tunbridge Wells, Kent

Tunbridge Wells (0892) 39388



TJB Electrotechnical Personnel Services is a division of Technical & Executive Personnel Ltd. and is solely concerned with job placement in the Electronics and Electrical Industries

Please note that this service is available only for engineers who are (or will be) available in the U.K. for interview.

Please send me an "Application for Registration" for	orm
NAME	
ADDRESS	
(,	,,,





Anglian Water Authority

BEDFORD WATER DIVISION

MAINTENANCE ASSISTANT

(ELECTRONICS)

Ref. W1G10

(£3,705-£3,996 + supplement of £6 per week

Applications are invited for the above post for the supervision and maintenance of the extensive Supervisory and Instrumentation System of the Authority's Grafham Water Scheme controlling the supply of up to 50 million gallons of potable water per day

Applicants should have a good electronics background, together with previous maintenance experience. The existing system is programmed to be replaced in the near future and the successful applicant will be involved in this work

Relocation expenses are payable in appropriate cases

NJC for Water Service Staffs Conditions of Service apply

Applications with full details of career, including the names of two referees, should reach the Divisional Manager by 30 Sept., 1976

Bedford Water Division Cambridge Road Redford MK42 OLL

(6119)

EALING HAMMERSMITH AND HOUNSLOW AREA HEALTH AUTHORITY ITEACHING

HAMMERSMITH HEALTH DISTRICT(T)

Charing cross Hospital

ELECTRONICS TECHNICIAN

Medical Physics Department £2,970 - £3,891

The person appointed will act as an assistant to the Senior Electronics Technician responsible for the day-to-day maintenance and servicing in the Medical Electronics Section of the Medical Physics Department. The work will include calibration and safety checking of electronic equipment used in this and associated hospitals

A good knowledge of electronic equipment, particularly differential amplifiers, oscilloscopes, power supplies, chart recorders, tape recorders etc., is necessary

Applicants should have a minimum qualification of ONC in Electrical Engineering or equivalent, and have appropriate experience. A knowledge of medical equipment is not essential but would be an advantage.

Application forms from Heather Dann at District Personnel Department Charing Cross Hospital, Fulham Palace Road, London, W6 8RF Telephone 01-748 2040, ext 2997. Closing date for return of completed application forms, 3rd September, 1976

enna

Opportunities in the **ELECTRONICS**

We have selected from many vacancies those which offer ex ceptional career prospects and job interest. If you have experience in design, test, sales or service and wish to progress your career, please telephone Mike Gernat B Sc who is advis ing on these opportunities

E.M.A. Management Personnel Ltd. Burne House, 88/89 High Holborn London WC1V 6LR 01-242 7773

VIDEO SALES REPRESENTATIVES

Due to expansion, we require additional experienced representatives, with proven record of success in previous job, enthusiasm and self-motivation to work in the office and on the road

We offer

1) an excellent salary negotiable

2) company car (where applicable) and expenses
3) permanent and assured future, plus job satisfaction with an established and expanding company

VIDEO HIRE DEPARTMENT

Manager and Manager's assistant, required to work in busy department. Previous experience in video or allied field essential.

Please write in confidence to the Managing Director, M. Murray, REW Audio Visual Company, REW House, 10/12 High Street, Colliers Wood, London SW19 2BE.

These positions are available to either sex.

(6121)

WESTFIELD COLLEGE (University of London)

ELECTRONICS TECHNICIAN

In the College Physics Department. Duties include construction and maintenance of a variety of electronic equipment. Applicants must be educated to A level/ONC/OND or equivalent level and have 3-5 years' relevant experience. Salary scale £2325 x £66 to £2655 plus £465 London Weighting.

Further details and application form from Dr. J. Buckingham, Personnel Officer, Westfield College, Kidder-pore Avenue, Hampstead, London NW3 7ST. (6087)

TECHNICAL TRAINEES FOR TELEVISION

Thames Television is seeking applications for appointments as Technical Operations and Engineering Trainees. The Technical Training Scheme is a one year broad based course which covers all aspects of television operations

Candidates should be between 20 and 25 years of age, possess a degree, Higher National Diploma or similar qualification in electrical or electronic engineering and have a sound knowledge of television engineering principles. A keen interest in the field is also essential.

Applicants should give full details of age, qualifications and experience and must arrive not later than 28th August, 1976.

Training Organiser, Thames Television Limited, Teddington Studios, Teddington Lock, Teddington, Middlesex TW11 9NT.

THAMES

AMPEX SYSTEMS ENGINEER

We are currently seeking a first class systems engineer to fill a vacancy in our offices in Reading. The engineer appointed will be responsible for the execution of contracts for outside broadcast mobiles, which includes designing, planning, liaison with sub-contractors through to check-out and commissioning

Acceptance usually takes the place on the customers site in the U.K. and abroad, and therefore the successful applicant will be required to travel.

Experience in television broadcasting would be an advantage. Salary commensurate with experience, generous overtime payments.

Applications with curriculum vitae should be sent to the Personnel Manager, Ampex Electronics Limited, 72 Berkeley Avenue, Reading RG1 6HZ, quoting ref. RVDL.

(6110)

Studio Systems Engineer

Exceptional opportunity with an international leader in TV Broadcast Engineering



Pye TVT is a leading supplier of professional TV and radio broadcasting equipment. Current contracts include TV outside broadçast vehicles for Denmark, Holland and Nigeria, a major studio installation in Indonesia and a complete radio and TV turnkey project in Oman. Our continually increasing broadcasting systems activity world-wide has created the need for a further Studio Systems Engineer.

You will be technically qualified to
HNC or equivalent standard, and will have spent
several years in TV broadcast engineering, either in
design, installation or operation and maintenance
of studios or outside broadcast vehicles.
As a member of the Marketing Projects Team,
your main activities will be the design of TV studio

systems together with responsibility for the

preparation of technical quotations and

information. You will be based in Cambridge, but may be required to make short visits to any part of the world. Ideally, the position calls for someone dedicated to broadcast engineering, having the ability also to plan, and firmly maintain, target dates. In addition to the usual employee benefits, assistance will be given with relocation expenses.

tenders and related customer

Replies, giving brief details of qualifications and experience to date, should be sent to:

Alan Fergusson, Personnel Manager,



Pye TVT Limited

PO Box 41 Coldhams Lane Cambridge England CB1 3JU Tel: Cambridge (0223) 45115 Telex: 81103

A member of the Pye of Cambridge Group

ppointments 138

LKB INSTRUMENTS LIMITED

ELECTRONICS TECHNICIAN/ **ENGINEER**

required to be responsible for repairs and the general dayto-day running of our workshop. The position offers a wide variety of challenge and opportunity covering all types of modern electronics and small mechanical instruments.

The applicant should possess a good modern electronics background and a mechanical aptitude.

The Company is internationally renowned for the quality of its products and offers excellent working conditions.

Write for application form to:

Service Manager LKB Instruments Ltd. 232 Addington Road Selsdon, South Croydon CR2 8YD or telephone: 01-657 8822



THE INCENTIVE GROUP

(6117)

TELEVISION ENGINEERS

Doric Radio is a fast growing member of the Rediffusion group of companies, selling monochrome and colour T.V. receivers to the retail trade through an increasing network of dealers. A small but effective team is being established to provide a technical service to our customers at home and overseas. This team provides service back up facilities by direct contact with our Doric dealers, helping to solve their problems and completing the link back to our factories where necessary.

Attitude, ability, thoroughness, tact and a willingness to get involved are essential requirements for these positions. This is a challenging opportunity for experienced engineers who wish to become important members of a small successful team working on the latest receivers employing advanced electronic techniques. Prospects for promotion are excellent. Formal qualifications, whilst desirable, are not essential where adequate practical experience on modern colour television receivers can be demonstrated.

Successful applicants will be based at our Chessington laboratories, with their excellent facilities and equipment, but occasional visits to our factories in the North of England and to our dealers' premises. both at home and abroad, may be necessary

Salaries will depend on ability and experience, but will reflect the importance of these new posts. Assistance with relocation expenses will be given where appropriate,

Interested? then write to:-

H. Brearley. Head of Technical Services, Doric Radio Ltd. Chessington Surrey. KT9 1HJ. Telephone 01-397-5411



DORIC RADIO

UNIVERSITY OF WARWICK

ELECTRONICS TECHNICIANS - GRADE 5

in the DEPARTMENT OF **PSYCHOLOGY**

- (1) A Technician is required for a wide range of electronics work with particular emphasis on the ability to participate in the development of microprocessor systems for laboratory measure-ment and control applications. Extensive experience relevant to this field is required and applicants should be qualified to HNC or equivalent level. The post is permanent and pensionable and appointment will be made on the Technician Grade 5 scale: £2,751-£3,207 p.a.
- A Technican is required to work on a three-year. MRC funded research project into the rela-tions between eye movement control and perceived move-ment and stability. The job will include the development, con-struction and maintenance of electronic equipment, and it is hoped that the successful candidate will also want actively to participate in other aspects of the project. We shall be using on-line computer analysis of eye movement responses and on-line control of experimental conditions. A knowledge of mini-computers and programming, and an interest in models of eye movements would be an asset. Starting salary up to £2,934 p.a. on the Technician Grade 5 scale: £2,751-£3,207

p.a.
Further details may be obtained from the Academic Registrar, University of Warwick, Coventry CV4 7AL, to whom applications in writing (no forms) giving full details and the names of two referees should be sent as soon as possible. Please quote Ref. No 51/J/76.

(6111)

UNIVERSITY OF EDINBURGH

SENIOR TECHNICIAN

AND AUDIO VISUAL SERVICES

Duties include the operation and maintenance of a C.C.T.V. studio including telecine and helical scan video tape recording and editing facilities, provision of video and audio recording / replant facilities auticities au recording/replay facilities outwith studio and maintenance of University Department's video and audio equipment.

Applicants must be qualified and have worked for a minimum of 5 years in a C.C.T.V. or broadcast studio complex and have sound knowledge of electronics with diagnosing and repairing experience. The post is one of responsibility and requires drive, initiative and tact in dealing with technicians in the unit and academics using the facilities

Salary on the scale £3666-£4122 p.a Annual holidays, 4 working weeks and 4 days, plus public holidays. The names and addresses of two referees will be required. Applications, quoting post reference no. A196, should be addressed to the Personnel Office. University of Edinburgh, 63 South Bridge, Edinburgh EH1 1LS. Telephone 031-667 1011, Ext. 4510-3.

Systems Test Engineer

Crosfield Electronics Ltd are leaders in the field of sophisticated electronic equipment for the printing industry. We need engineers to work on the final testing of systems using analogue and digital circuitry with a degree of photographic and optical involvement.

The right people will be aged 20 to 32 and either up to HNC standard with three to five years' relevant experience or with a service background. Knowledge and experience of computer software and hardware would be an important advantage.

Starting salary depending on experience will be attractive and benefits are commensurate with those expected of a member of an international group of companies.

For an application form please contact Linda Geers, Crosfield Electronics Ltd, 766 Holloway Road, London N19 3JG. Telephone 01-272 7766.

CROSFIELD ELECTRONICS



ROYAL COLLEGE OF ART

The Department of Environmental Media operates and maintains an information system of all work undertaken in this area.

Applications are now invited from suitably qualified candidates to fill the

TWO DAYS A WEEK TECHNICIAN

in the Department, Salary within the salary range £1448-£1690 p.a. according to qualifications and experience. Applicants should have a working knowledge of the following equipment and have the capacity to undertake routine maintenance of it. or familiarity with elementary information processing systems. 26mm cine projector; 1/2" Sony video rection processing systems. Some video recording and editing facilities; multi-screen encoder/decoder and cross-fade unit; sound recording, mixing and synthesising equipment.

Please write giving full details of age, riease write giving full details of age, qualifications and previous experience to Mr. H. W. Denyer, Assistant Registrar, Royal College of Art, Kensington Gore, London SW7 2EU.

(6124)

APPOINTMENTS

WEST SUSSEX COUNTY COUNCIL FURTHER EDUCATION CRAWLEY COLLEGE OF

TECHNOLOGY College Road, Crawley, Sussex

LECTURER

Grade 1, required as soon as possible for the following courses

RADIO, TELEVISION and
ELECTRONIC MECHANICS (C &
G 222)
BASIC ENGINEERING CRAFT

STUDIES (C & G 200) and ELECTRICAL & ELECTRONIC CRAFT STUDIES (C & G 231)

Suitable applicants will have good practical experience at least a City & Guilds Full Technological Certificate and ability to teach craft students in practical and theoretical subjects.

Salary Scale - £2,469-£4,377 £312 pa supplement + £150 L W

Further details and application forms available on receipt of foolscap s.a.e. from The Principal, Crawley College of Technology, Crawley, Sussex,

Applications to be returned to the ncipal by 1st September, 1976

Grants towards removal and resettlement expenses payable in approved There is a possibility of

LOGIC ENGINEER REQUIRED

Able to troubleshoot digital and analog circuits. Must have working knowledge of solid state television and power supplies. Good mechanical aptitude. Excellent salary and working condition.

Telephone: Ruffler & Deith Limited, 870 5238 and 870 5224 or write to 127 Wandsworth High Street, London SW18 4JB.

(6138

MANCHESTER POLYTECHNIC. Faculty of Art and Design, DEPART-MENT OF COMMUNICATION ARTS AND DESIGN. School of Film and Television. TELEVISION STUDIO ENGINEER. The post is one of responsibility and entails assisting the Semior Engineer with studio operations and maintenance in closed circuit television. Candidates should have experience of broadcasting or educational television operations and should be conversant with both television and sound studio production. Appropriate technical qualifications such as HNC or City and Guilds Certificate would be an advantage, Salary scale: Technician 4 £3,366-£3,702, plus £312 per annum supplement. For further particulars and application form (returnable by 31 August 1976) please send a self-addressed envelope marked "A/253" to the Secretary, Manchester Polytechnic Lower Ormond Street, Manchester M15 6BX.

Electronic Engineers with marketable ideas or inventions to Join well established company with development laboratory and production facilities on salary and profit sharing basis. Preference given to high quality instruments, avionics or telecommunications. Excellent opportunity for right man to build a future with a share in well established electronics company just south of London Airport. Write Box WW 6051.

OPPORTUNITY. Marine U.S.A. OPPORTUNITY. Marine Electronics Field Service technician. Must be experienced in all phases of Marine Communications, Autopilots and radar. Work on world's largest luxury yachts. Please submit résumé and photograph to Electronics for Yachting, 1525 S. E. 16th Street, Ft. Lauderdale, Fla. 33316 U.S.A. (6054)

SOUND SYSTEM ENGINEERS

Join the APAE, the only official Association representing the P.A. Industry - further details:

The Secretariat Association of Public Address Engineers

47 Windsor Road, Slough, Berks., SL1 2EE

(6039).

CAPITAL APPOINTMENTS LTD.

FIELD SERVICE ENGINEERS (ELECTRONICS)

If you're not earning over £3,500 p.a. plus a car — then you had better contact us!

34 Percy Street, London, W.1 01-636 9659 (day) or 550 0836 (evening)

DESIGN TEST FIFLD SERVICE

Immediate vacancies exist in most areas for engineers qualified to BSc/HNC/C&G with analogue, digital or R.F. experience. Phone or write

APEX PERSONNEL 800 FULHAM ROAD LONDON S.W.6

01-731 4353

RADIO TELEPHONE Service Engineer wanted for work-shops in South London. Must be reliable and experienced with Pye, GEC, and other mobile radio equip. Salary Neg. 680-1010. (5329)

ARTICLES FOR SALE

SOWTER TRANSFORMERS

DUND RECORDING AND REPRODUCING EQUIPMENT for to many web known companies, studies, and stafferities and were residented in 1941. Early reprilitive prices, Large of small quantities, Let us

E. A. SOWTER LTD. Jedham Place, Fore Street ch IP4 1JP. Tel. 0473 52794 6042

Instrument case problems? We have OVER 300 SOLUTIONS

See last month's or next month's issue or telephone us

WEST HYDE DEVELOPMENTS LTD. Ryefield Crescent, Northwood Hills Northwood, Middx, HA6 1NN Tel. Northwood 24941/26732 Telex: 923321 (6160)

GREENBANK ELECTRONICS (ESTABLISHED 1970) DIGITAL CLOCK MODULES KITS Further details free on request

E' LED DISPLAYS
DL-704E 0 3"
DL-707E 0 3"
OL-728E 2×0 5"
DL-727E 2×0 5"
DL-727E 2×0 5"
DL-747E 0 6" CLOCK CHIPS AY-5-1224A MK 50253 **OP-AMPS** CA 3130 (COS/MOS) CA 3140 (BIMOS) 741 Minidip SOLDERCON PINS 1000 1000 RED ACRYLIC FILTER For LE 0 displays 157×92×3mm 157×92×3mm 70p DIL SOCKETS 14/16 Pin 15p

PUSH BUTTON SWITCHES Type SW9 Min Push to make 15p CMOS WITH DISCOUNTS! (Any mix disc. 10% 25+, 25% 100+, 335% 1000+)

		ordina (Arry Illia Gr	SC. 1076 2	3 T. 23 % 100 T.	3373%	I O	00+)	
4000/14000	0.20	4045/	1.56	40101/-	1.76		14515/4515	3.47
4001/14001	0.70	4046/14046	1.48	40102/-	2.16		14516/4516	
4002/14002	0.20	4047/	1.01	40103/-	2.16		14517/-	
4006/14006	1.31	4048/	0.60	40104/-	2.26		14518/4518	4 02
4007/14007	0.20	4049/14D49		40107/-	0.66		14519/4019	
4008/14008	1.07	-4050/14050		40108/1458	0.00			
4009/14009	0.60	4051/14051		40109/-	2.21		14520/4520	
4810/14010	0.50	4052/14052		40181/1458	1 3 56		14521/-	2.77
4011/14011	0.20	4053/14053		40182/1458	2 7 22		14522/-	2.15
4012/14012	0.20	4054/	1.29	40194/-	2.26		14526/-	2.15
4013/14013	0.60	4055/	1.46	40257/-	2.26		14527/4527	1.76
4014/14014	1.12	4056/	1.46	4700/-	1.75		14528/4098	1.22
4015/14015	1.12	4057	29.81	7083/-			14529/-	1.72
4016/14016	0.60	4059/	6.20	14410/-	4.25		14530/-	0.95
4017/14017	1.12	4060/	1.24	14410/-	5.70		14531/-	1.74
4018/1401B	1.12	4061/	25.60	14411/-	9.54		14532/4532	1.39
4019/14519	0.60	4062/	10.10		17.07		14534/-	B.15
4020/1402	1 24	4063/-	1.22	14415/-	7.35		14536/-	4 00
1021/14021	1.12	4066/14066		14419/	2.67		14537/-	13.17
4022/14022	1.07	4067/-	0.69	14422/-	4.98		14539 —	1.24
4023/14023	0.20	4068/14068	4.13	14435/-	7.93		14541/	1.62
4024/14024	0.87	4069/14/169	0.24	14440/-	11.58		14543/-	1.82
4025/14020	0.20		0.24	14450/-	2.67		14549/-	4.10
4026/-		4070/14070	0.65	14451/~	2.67		14552/-	10.50
4027/14027	1.92	4071/14(171	0.24	14490/-	6,51		14553/-	4.66
4028/14028		4072/14072	0.24	14160/-	1.18		14554/-	1.67
4028/14028	1.00	4073/14073	0.24	14161/—	1.18		14555/4555	1.01
	1.27	4075/14075	0.24	14162/-	1.18		14556/4556	1.01
4030/14507	0.80	4076/14076	1.21	14163/-	1.18		14557/	4.65
	2.46	4077/14077	0.65	14174/	1.08		14558/-	1.25
1032/14032	1,19	4078/14078	0.24	14175/—	1.04		14559/-	4.10
4033/-	1.55	4081/14081	0.24	14194/→	1.12		14560/-	2.17
4034/14034	2,11	4082/14002	0.24	14501/-	0.20		14561/-	0.70
1035/14035	1.31	4085/-	0.80	14502/4502	1.38		14562/-	5.59
4036/-	3.09	4086/-	0.80 #	14503/-	0.75		14566/-	1.67
4037/-	1.06	4089/-	1.74	14505/	4.38		14568/-	3.15
4038/14038	1.20	4093/14093	0.89	14506/-	0.57		14569/~	3.72
4039/-	3.09	4094/-	2.08	14507/4030	0.60		14572/-	
4040/14040	1.19	4095/-	1.16	14508/4508	3.08		14580/40180	0.27
4041/-	0.93	4096/	1.15	14510/4510	1.51		14581/40181	8.35
4042/14042	0.93	4097/-	4.13	14511/4511	1.74		14582/40182	4.30
4043/14043	1.12	4098/14528	1.22	14512/-	1.03		14583/-	
4044/14044	1.04	4099/-	2.03	14514/4514	3.47		14585/-	0.84
					3.47		14303/-	1 10

Terms: C.W.O. Add VAT to all pricis at 8%. Post etc. U.K. 25p per order: All orders processed same day Official Govt., Varsity, Poly: etc. orders welcomed.

GREENBANK ELECTRONICS (Dept. W9W)

94 New Chester Road, New Ferry, Wirral, Merseyside L62 5AG, England. Tel: 051-645 3391

DIGITAL CLOCK CHIP, AY-5-1224, with data and circuit diagram, £3.66 plus VAT, 'Jumbo' LED digits (16mm high) type economy DL/147 only £2.04 each plus VAT, post free. Greenbank Electronics, 94 New Chester Road, Wirral Merseyside 182.5AC Chester Road, L62 5AG.

C.R.T. REGUNNING PLANT. New and secondhand reconditioned training, demonstration, colour or B/W. Barretts, Mayo Road, Croydon, Surrey, CRO 2QP. (36)

VACUUM is our speciality, new and secondhand rotary pumps, diffusion outfits, accessories, coaters, etc. Silicone rubber or varnish outgassing equipment from £40. V. N. Barrett (Sales) Ltd., 1 Mayı) Road, Croydon. 01-684 9917. (24

16MM B & H 631 Sound projectors C/w speaker and transformers £135. — Hilton Cine, 9 West Hill, Dart-ford -T. 20009.

60KHz MSF Rugby Receiver. BCD TIME OF DAY OUTPUT. High performance, phase locked loop radio receiver. 5V operation with 1 second LED indication. Kit complete with tuned ferrite rod aerial f14.08 (including postage and VAT). Assembled circuit and cased-up version also available. Send for details Toolex, Sherborne (4359), Dorset. (21)

YOUR TAPES TO DISC. Mono or Stereo Cutting Vinylite Pressings. Sleeves/labels. Top professional quality. S.A.E. for photo leaflet. DEROY Records, "Eastwood," Cove Dunbartonshire, Scotland.

PRACTICAL **SOLID STATE** D.C. SUPPLIES

by T. D. Towers. Price £6.00

THE OSCILLOSCOPE IN USE
by I. R. Sinclair PRICE: £2.85
THYRISTOR & RECTIFIER
MANUAL by RCA PRICE: £3.50
IC OP-AMP COOKBOOK
by W. G. Jung PRICE: £8.65
AUDIO AMPLIFIERS FOR THE
HOME CONSTRUCTOR by I. R.
PRICE: £2.65

Sinclair PRICE: £2.65 SOLID STATE COLOUR TELE-VISION CIRCUITS by G. R. Wilding PRICE: £6.25

VISION CIRCUITS by G. R.
Wilding PRICE: £6.25
RCA INTEGRATED CIRCUITS
DATA BOOK by RCA
PRICE: £5.20
ARRL ELECTRONICS DATA
BOOK by ARRL PRICE: £3.10
THE ELECTRONIC MUSICAL
INSTRUMENT MANUAL by A.
Douglas PRICE: £8.00
MICROPROCESSORS NEWS DIRECTIONS FOR DESIGNERS by E. A. Torrero PRICE: £5.90 RADIO VALVE & SEMICON-DUCTOR DATA by A. M. Ball PRICE: £2.50

* ALL PRICES INCLUDE POSTAGE *

THE MODERN BOOK CO

SPECIALISTS IN SCIENTIFIC & TECHNICAL BOOKS

19-21 PRAED STREET **LONDON W2 1NP**

Phone 723 4185 Closed Sat .1 p.m. COLOUR, UHF AND TV SPARES.
Lists on request. "Wireless World"
TV Tuner and FM Tuner Projects
by D. C. Read. Kits of parts available. JAPANESE SOLID STATE
COLOUR CHASSIS for the experimenter. Includes IF, Decoder,
CDA, Timebases. Output stages,
etc. Incl. circuit. Brand new. £20
p/p £1.50. New Cross Hatch kit,
Aerial Input type. No other connections. Battery operated portable. Incl. Sync & UHF Modulator
unuts £11* Add-on Grey Scale kit,
£2.90* p/p 45p. CRT Reactivator
kit for colour and mono. £17.48*
p/p 80p. Signal Strength Meter kit
£18*. p/p 70p. 625 TV IF Unit, for
Hi-Fi amps or tape recording £6.80
p/p 65p. Decca Colour TV Thyristor Power Supply Unit, incl. H.T.,
L.T., etc. Incl. circuits £3.80 p/p
95p. Bush CTV 25 Power Supply
Unit, incl. H.T., L.T., etc. £3.20
p/p £1.20. Bush CTV 25 Convergence panel plus yoke, blue lateral
£3.60 p/p 80p. Philips single stand
convergence units complete, incl 16
controls, £3.75 p/p 75p. Colour
Scan Coils, Mullard or Plessey £6
p/p 80p Mullard AT1023/05 or
Plessey Converg. Yoke £2.50 p/p
55p. Mullard or Plessey Blue Laterals 75p p/p 30p. BRC 3000 type
scan coils £2 p/p 80p. Bush CTV
25 Scan Coils £2.50 p/p 80p. Debay
Limes: DL20 £3.50 DL40 £1.50 DL1E,
DL1 85p p/p 40p. Lum. delay
lines 50p p/p 30p. Bush/Murphy
CTV 25 3/174 EHT quadrupler
£8.50 p/p 75p. Special offer colour
triplers, ITT TH25 1TH £2 GBC 2040
£1.75 p/p 50p. Philips G8 Panels,
part complete, surplus/salvaged:
Decoder panel for spares £3.50 p/p
70p: VARICAP TUNERS. UHF:
£LC 1042 £5.50, Philips VHF
£3.00. Salvaged UHF & VHF
Varicaps £1.50 p/p 75p. Special offer colour
triplers, ITT TH25 1TH £2 GBC 2040
£2.55, T. Base £1 p/p 70p. CRT
Base 75p p/p 30p. GEC 2040
Decoder panel for spares £3.50 p/p
70p: VARICAP TUNERS. UHF:
£LC 1043 £4.20 p/p 70p. Philips
Bush, Decca integrated UHF/VHF
transd. tuners £4.50 p/p 70p. Large
sol-edotin LOPTs, FOPTs available
for most popular makes MANOR
SUPPLION, W.6 Shop permisses Callers welcome. (Nos. 28, 159 buses
or West Hampstead-Bakerloo Lime
and British Rail). Mail Ord

ARTICLES FOR SALE

PRECISION POLYCARBONATE CAPACITORS

All High Stability - Extremely Low

			LEARA	ige .			
148V							
RANGE	: DIM	ENS	10N5				
VALUE (F)	≺m	m)	PRICE	63VRa	nee 19	2%	5%
(T)	27	D	EÁCH:		± .	±	
0.1uF	27	12.	7 51p	0.47nF		50p	± 43p`
0.22uF	33	16	84p	1.0aF	82p	62p	52p
0.25nF	33	16	67p	2.24F		75p	6lp
$0.47 \mu F$	33	19	80p	4.7uF		£1.13	
0.5 ₁₁ F	33	19	87p	6.8nF	€1.96	£1.38	£1.13
0.68uF	50.8	19	93p	10 ₀ F	£2.40	£1.95	£1.64
1.0nF	50.8	19	£1.03	15nF	£3.22	12.79	£2.24
2.0nF	50.8	25.4	£1.44	22uF		€3.68	
*TANT	ALLM	BE	AD C	APACI	TORS	_ V	alues
availabl	e: U.I	, U.2	2, 0.4/	. 1.0.	2.2. 9 7 05	.a. a.i	nr at
15V/25V	√ or 35	V; I	Our at 1	6 V / ZU V	7 OF 23	V , ZZ.	mrat.
6V or 16	V, 33.	UμΓ	at 6V or	100,4	7.0μΓ	# [D A (ЭГ G V , Ст. С1
100.0μF				each 'II	1 tot a	ip. ou i	OF £4.
- Niche	TOD	C P. I					

100,014	40	Car at a-b or					
TRANSISTORS & IC.s							
AC128	14p	*BC268A/	384 10p	OC71	12p		
AC176	16p	*BC547/5	58A12p	*2N2926G			
AD149		BCY72	12p	*2N2926G			
AF178		BD131/1	32 39p	*2N2926Y			
AF239 .		BF115/16		°2N3054	65p		
BC107/8		BF173	24p	2N3055	30p		
*BC114		BF178	26p	2N3702/			
*BC147/8		BF184		3704	Hp		
*BC 153/15		*BF194/19	35°12p	*TIP30A	52p		
*BC157/8		*BF196/19		TIP31A	55p		
BC177		BF200		TIP32A	64p		
*BC182/18		·BF262/20	3°60p	T 1P3055	35p		
·BC 183/1			1/5220p	*MPU131	49p		
*BC184/1			6/8820p	NE555	6lp		
BC212/2				741C	32p		
*BC213/2				ZN414	£1.13		
*BC214/2				SN76013	ND		
DC267	120	1:0C44/0C	45 14p	l .	£L5€		
POPULA	DIO S	DES-IN9	4 6p. 8	or 45p. 18	for,		
POPULAR DIODES—IN914 6p. 8 for 45p. 18 for, 90p; 1N916 8p. 6 for 45p. 14 for 90p; 1S44 5p. 11 for							
50n, 24 for £1,00; [N4]48 5p, 6 for 27p, 12 for 40p;							
1N4001	51 mp; 000	2 6p; 003 6	2p; 004	7p; 006 8p:	007		
8º ap.	-,,						

59p, 24 for ELJ96; IN4148 5p, 6 for 27p, 12 for 49p; IN4001 519; IOC 6p; IOO 34; IOO AF, IOO 6 8p; IOO 7 prof 519; IOO 6p; IIOO 6p; IIIOO
MARCO TRADING

(Dept. D1) The Old School, Edstaston, Nr. Wem Shropshire Tel. Whixall (Shropshire) (STD 094872) 464/5

(Proprs: Minicost Trading Ltd.)



THE QUARTZ CRYSTAL CO.LTD. Q.C.C. WORKS, WELLINGTON CRESCENT, NEW MALDEN, SURREY. 01 942 0334 & 2988

PHOTO ETCH LIMITED

9 LOWER QUEEN STREET PENZANCE, CORNWALL TR18 4DF

Tel

Prototype or long run — we will supply your printed circuit requirements.

Also facilities for Design, Assembly and Test

Prompt and efficient service assured

sentest Bould Webster

PRINZANCE (0736) 4475

EXCLUSIVE OFFER

WORLD-WIDE RANGE **NEVER BEFORE OFFERED**

PHILCO HC-150 POINT-TO-POINT STRIP RADIO HF RECEIVERS 2/30 m/cs. Ten fully tuneable channels to 0.5 kes with synthesisers. Single and diversity reception on ISB, DSB, SSB with 4 sub-bands to each channel. Full details and

HIGHEST QUALITY 19" RACK MOUNTING CABINETS

& RACKS
ENQUIRIES INVITED
FOR NEW STOCK
NOW AVAILABLE

AUDIO AND INSTRUMENTATION-TAPE RECORDER-REPRODUCERS

- Plessey ID33 Digital Units, 7 track
 Plessey M5500 Digital Unit, 7 tracks
 Amper R-1100, 6 speeds, stereo W.
 Amper R-1010, 6 speeds, stereo W.
 Amper R-800, 4 speeds, 7 tracks W.
 Amper R-800, 4 speeds, 1 tracks W.
 EMI TR80 2 speeds, 1 track W.
 EMI TR80 2 speeds, 1 track W.
 EMI TR801, 1 speed, 1 track W.
 EMI R301G, 2 speeds, 2 tracks W.
 EMI R301G, 1 speed, 1 track
 Flicord 1A W. 1W. 7 W. 1 track
 Flicord 1A W. 1W. 7 W. 1 track
 Mincom CMP-100, 6 speeds, 7 tracks W. 4.
 Leevers Rich DA-2P, 2 speeds, 2 tracks W. 4.
 Prices of a hove 6 70 to 6 400
- Prices of above £70 to £400

Also Transport Decks only available

We have a large quantity of "bits and pieces" we cannot list — please send us your requirements, we can probably help — all enquiries answered.

ı.	Collins 500 watt 2/18 mcs. Transmitters . £1000.00
	Collins KWT6 SSB 500w Transceivers £1250.00
k	Collins KWT6 200 m/w AM Transceivers . £750.00
	STC Rx5 2/25 mcs Receivers Diversity £140.00
ž.	Rack Mounting Operator Tables £10.00
	Gaumont Kalee 564 Flutter Meters £75.00
*	Hewlett Packard 616A Sig. Gen. 1.3/4.2 GHz £110.00
*	Hewlett Packard 618B Sig. Gen. 3.8/7.2 GHz £120.00
*	Rohn 95ft masts lattice 12" sides P.U.R.
*	306 Lattice Masts 14" sides
*	30ft Lattice Masts, 14" sides
*	120ft Lattice Masts, 15" sides P.U.R.
*	75/90ft Sky Towers, self-supporting £475
*	Heavy Aerial Rotators P.U.R.
Ŕ	Racal SA 504 Voltage converters £25.00
*	Elliot Recording M/A Meters £75.00
*	Halticrafter 152/174 M/cs Receivers £65.00
*	75ft Aluminium Lattice Masts, 20ft sides . £400.00
*	Pleasey neak distortion meters £35.00
*	Polarad Microwave power meters £55.00
*	Rhode & Schwarz SBR sig gen, 1.6/2.4 gmc . £70.00
*	Airmec 702 sig gen 30 cyc 30 kcs£26.00
*	S.E. 4000 System Units P.U.R.
*	Large Aeriai Turning Units P.U.R.
r	S.T.C. Rx5 Receivers 0.5/25.0 m/cs Dual.
	Diversity £90.00
×	45 feet Uniradio 4 Co-ax 50 ohms £2.00
ŵ	Stelma RTT Y Scopes £20.00
ŧ	Baluns Professional Exterior 600/75 ohms £6.00
ŧ	25ft Telescopic Aerial Masts £24.00
×	Advance LI Signal Generator 300/1000 m/cs £70.00
±	Addo 5/8 Track Tape Punches £48.00
*	Digital Cassette Recorders 1/2" 1000 bps £250.00
Ħ	Quality Weather Vanes 8 contacts (unused) £15.00 BNC Connectors 200 for £42.00
*	
¥	
*	Racal MA-175 I.S.B. Modulators (new) £45.00 Imslide Cabinet Shelf Sliders £3.00
*	DG-7/32 or DG7/5 C.R.T.'s
*	M.V.R. Action Replay 20 sec. Videodisc Unit £750.00
*	Advance H1 Signal Generators, 15/50Kcs £18.00
*	Varian VA175EA Backward Wave
ŧ	Oscillators P.U.R.
_	Tally 5/8 Track Tape Readers 60 cps £48.00
* *	Tally 5/8 Track Tape Readers Track Spooling £65.00
*	2 KVA Auto-Transformers
*	Cintel 2 KV Power Supplies £35.00
÷	Cawkell FU 4 Band Pass Filter Testers £60.00
ï	Avo Geiger Counters (new)
*	Ato Geiger Counters (new)

We have a quantity of Power Transformers 250 watts to 15KVA at voltages up to 40KV. Best quality at low prices. Lists available.

	Racal RA-63 SSB Adaptors, new £70.00	
ir	Racal RA-237 L-W Converters, new £70.00	
Ŀ	19' Blank Rack Panels 8%in high, new £1.00	
k	Aneco Dial a Copy Photo Copier Electrostatic £35.00	
k	Portable Mains Battery Hospital Lights £24.00	
ır	400 Channel Pulse Height Spectrum	
	Analysers	

We have a varied assortment of industrial and professional Cathode Ray Tubes available. List on

COMPUTER HARDWARE

- LINE PRINTER, High speed 1000
- track 800 c.p.m.

 CARD READER 80 col. 600 c.p.m.

Prices on Application PLEASE ADD CARRIAGE AND AT APPROPRIATE RATE TO ABOVE

P. HARRIS ORGANFORD-DORSET

RH16 6BR BOURNEMOUTH (0202) 765051

(6013)

VALVES RADIO TV TRANSMITTING INDUSTRIAL 1936 to 1975, many obsolete types, list 20p s.a.e. for quotation. Postal export service. We wish to buy all types of valves new and boxed. Wholesalers, Dealers, etc. stocks purchased. Cox Radio (Sussex) Ltd., The Parade East Wittering, Sussex, West Wittering 2023. (5392)

RECLAIMED COMPONENTS. Guaranteed full spec CA3089E £1.25. 1310 decoders 95p. TBA 651 95p post free, Box No. W 6045.

ZENITH ROYAL 7000 solid state portable transoceanic chassis 18ZT 4023. As new, perfect. Nearest off-er to £125. Keith Studd, Garry Cottage, Seal Chart Sevenoaks, Kent. Tel: Sevenoaks. (0732) 61441.

FACSIMILE, Helical Scan Recorder. 5in Alden. fair condition. needs servicing. No electronics. as is with carton of 12 rolls paper. £22 carriage. packing £5. Branson. 111 Park Road. Peterborough. (6099)

OSCILLOSCOPE, Tektronix model 564B storage with plug in 2B67 timebase and 3A6 dual trace amplifier, manuals. little used £550. Tel: Erith (Kent) 30556.

Burglar Alarm equipment — safes — D.I.Y. — S.A.E. price list. — Astro Alarms 25 Stockton Road, Sunderland, Tyne & Wear. Tele-phone 77825. (6067)

PYE, GEC, ITT mobile radio equip-PYE, GEC, ITT mobile radio equipment for sale. New and second hand mobiles and base stations exstock. Crystals 2 weeks delivery. Finglas mobile and base station antennas available ex. stock at very competitive prices. While you wait fitting service. Cash waiting for surplus r/t and test equipment. 01-680 1010. (5517)

we invite Enquiries from anywhere in the world. We have in stock several million carbon resistors \$\frac{1}{4}\therefore, \$\frac{1}{4}\therefore, and 1 watt. \$\frac{1}{2}\therefore, million capacitors — 1 million electrolytic condensers — \$\frac{1}{2}\therefore, million transistors and diodes, thousands of potentiometers, and hosts of other components. Write phone or call at our warehouse. — Broadfields and Mayco Disposals Ltd., 21 Lodge Lane, North Finchley, London, N.12. 01-445 0749, 445 2713. (5907)

Linsley-Hood 75 watt amplifier spares. BDY56 £1.65, BD529 55p, BD530 55p, 2N5457 35p, 2N5459 45p, BF258 35p MPSA12 45p BFR39 25p, BFR79 25p, IS920 5p, Interference suppression kit (also reduces preamp noise) with instructions £1.35. Power amp update kit £8.40. Inclusive prices. P&P 10p. All components brand new, guaranteed and despatched promptly. SAE for list, Construction and repair work undertaken. I. G. Bowman (Dept WW), 59 Fowey Avenue, Torquay, S. Devon. (6115)

FIELD STRETH METER. Aveley Electric Type. BN15014 HUZD/60 Watt. Also Vortexion Sound Ampli-fier 3/PRM. Both £600 or nearest offer. 01-845 4676. (6136

TELEQUIPMENT D43A plug ins, as new, £25; Boonton 202H fm/am 54-216mhz. v.g.c. £200. Airmec 314 v.v.. v.g.c. £45. Avo S with leads. v.g.c. £45. Please add VAT at 8 per cent and postage. For all your test equipment requirements. the above is only a sample. Ring Mr "Q" on Yateley (0252) 871048. (6122

EDDYSTONE E.C.10 BATTERY communication receiver, as new, £135. Rank/Bush T/V pattern generator type 55, 405/625. Video/RF £45. type 55, 405 (01-272 1529).

ENAMELLED COPPER WIRE

CRYSTALS

Please send for further details INTERFACE QUARTZ DEVICES LTD., 29 Market Street, Crewkerne, Somerset. Tele-phone: (046031) 2578 Telex: 46283

S.W.G.	1 lb reel	1/2 lb reel.
10 to 19	2 40	1 35
20 to 29	2.45	1.40
30 to 34	2 60	1.50
35 to 40	2.85	1 60

All the above prices are inclusive of postage and packing in UK

COPPER SUPPLIES 102 Parrswood Roed, Withington. Manchester 20 Telephone 061-445 8753

ARTICLES FOR SALE

IBM GOLFBALL 735 1/0 TYPEWRITERS coding similar to EBCDIC Will accept normal or sprocketed paper supplied in working order with photocopy of IBM interface manual Each machine serviced and tested £100 + 8% VAT.

8% VAI.
As above but modified to take office range of golfballs (10 pitch) £125 + 8% VAT (inc. new goffball) UK delivery by Securicor + packing £7.50 + VAT Overseas air freight or surface at cost

ELECTROLYTICS

+ ELECTROLYTICS 10.000 μF 63ν ε1 (30ρ), 2800μF 70ρ (28ρ), 4000μ 70ν 80ρ (25ρ), 4000μ35ν 50ρ (20ρ) 5000μ 60ν 75ρ (25ρ), 10.000μ 16ν 50ρ (18ρ), 2000μ 63ν 38ρ (14ρ), 2500μ + 2500μ 30ν 40ρ (15ρ), 40μ 275ν RMS Motor start cap $\mathbf{50p}$ (20ρ).

+ SMALL ELECTROLYTICS 2 2μ 10v. 10μ 35v, 50μ 40v, 100μ 40v. 100μ 4v. 150μ 10v. 64μ 10v, 300μ 10v. 200μ 10v 12 for 45ρ (12ρ)

+ PIHER PRESETS 100mw 200, 470, 1K, 4K7, 10k, 47k, 100k, 220K 12 for 50p (12p)

+ other presets available in valves 3K (large type) £1/100 470 cermet 10 for 50p (12p)

TRANSFORMERS
31v 330mA 60p (30p), 12v 2A £1.60 (50p), 17v
5A C Core EX Equipt £2.25 (65p) TOROID 20v
0.6A £2.

VARIOUS Humidity switches Mains latching relays 6A .. **80p** (13p) contacts
Relays variey VP4/5A 2500si
4p c/o 4p c/o .
3M plastic self-adhesive magnetic 30p/foot (20p)

" 3" WIDE U2 size 1.25v NICAD recharge

VIDE
hargeable

£1.50 es (20p)
60p (18p)
80p (10p)
90p (10p)
£2.50 (13p)
50v 1.6A 35p (10p) oells €
+ 250 mixed capacitors .

QH Lamps 12v 53µ
12v 100w
250v 500w
Light activated SCR L9F 50v 1.6A
FX2243 Pot core Ex Equipt with 70p (32p)

(25p)
TEXAS CALCULATOR KEYBOARDS P.C. Type new 75p (10p). No buttons

PAPST FANS (or similar) EX. Equipt. Reconditioned 4½ x 4½ x 2in 100 CFM 50/60 c/5
+ REÉD INSERTS 70 mm I/d contacts 10 for £1

(12p) + REED INSERTS 45 mm ... 20 for £1 (12p) Add 12 5% VAT to items marked + others 8%

KEYTRONICS Shop open Monday to

Saturday

9.30 a.m. - 2 p.m. 332 LEY STREET, ILFORD ESSEX. 01-553 1863

RIVERSIDE **ELECTRONICS**

Wholesalers and other large users of consumer electronic components are invited to send for our monthly list of special offers. We stock semi-conductors, i.c.s, capacitors, resistors, etc. Export enquiries welcome

> P.O. BOX 4, WISBECH, CAMBS. Telephone: 0945 4188

EQUIPMENT WANTED

INDUCTION HEATER about 1.5KW. — Barrett, 1 Mayo Road, Croydon CRO 2QP. (6038)

LICENCE OFFERED

ACOUSTICALLY ADJUSTABLE LOUDSPEAKERS. We wish to appoint licensees to manufacture the world's first Monitor Loudspeaker with acoustic adjustability; the revolutionary Omal Ambionic TL6. It has no competition and its many unique features include a variable transmission line (patented) giving uncoloured sound reproduction of outstanding quality. For full details (Principals only) write to:—Managing Director, Omal Group Ltd. Omal House, North Circular Road, London, NW10 7UF, England. **ADJUSTABLE**

QUARTZ CRYSTAL **UNITS** from

1.0-50.0 MHZ · FAST DELIVERY

HIGH STABILITY • TO DEF \$271-A

WRITE FOR LEAFLET AT - 1 McKNIGHT

TEL. HYTHE 848961 STD CODE 0703

CRYSTAL Co. Ltd. HARDLEY INDUSTRIAL ESTATE, HYTHE, SOUTHAMPTON SO4 BZY

Best choice for used TV

Worldwide exporters of colour and mono TV. Unlimited supplies.

Midland TV Trade & Retail Services. Worcester Road, Kidderminster, England. Tel: Kidderminster 61907 or 67390.

ARTICLES WANTED

* MINICOMPUTERS * PERIPHERALS

* INSTRUMENTATION For fastest, best CASH offer, phone

COMPUTER APPRECIATION Godstone (088 384) 3106

WANTED, all types of communica-tions receivers and test equipment. Details to R. T. & I. Electronics Ltd., Ashville Old Hall, Ashville Rd., London, E.11. Ley 4986. (63

SURPLUS COMPONENTS, Equipment and Computer panels wanted for cash. Ring Southampton 772501.

WE BUY new valves, transistors and clean new components, large or small quantities all details, quotations by return. — Walton's, 55 Worcester St., Wolverhampton.

WANTED, surplus or slightly used P.O. type 2 or equivalent heavy duty unislectors, 22-50v 4 to 12 banks. Tel: 0481 57554. (6097)

B-D ELECTRONICS offer prompt settlement for your surplus com-ponents. Our main field of interest is consumer electronics. Please telephone our Miss Hughes, Sandy (0767) 81616. (22

B-D ELECTRONICS offer prompt settlement for your surplus components. Our main field of interest is consumer electronics. Please telephone our Miss Hughes, Peterborough (0733) 265219. (22

The Polytechnic of North London

Full Tech. Cert.

Study in the evenings for your FTC. Courses 271 and 272 are offered to Part III in the following subjects:

Advanced Electronic Switching Principles, Advanced Microwave Principles, Advanced Telecommunications Principles, Radar and Radio Navigational Aids, Sound Studies and Recording, Colour Television, F.M. and Multiplex Stereo, Microelectronic and Semiconductor Technology.

Other courses cover subjects suitable for CEI part II and advanced subjects, generally at postgraduate level.

For further details write to: Secretary, Department of Electronics and Communications Engineering, The Polytechnic of North London, Holloway Road, London N7 8DB.

(6109)

BOOKS

"VINTAGE CRYSTAL SETS, 19221927". Just published by Wireless
World, contains 128 pages. Chapters on the first days of broadcasting. The Crystal Set. Vintage Wireless Trademarks. Also catalogue
sections listing and describing
crystal sets together with their
original prices in £:s:d. A book for
the collector or those interested in
nostalgia. Available from main
bokshops or direct from us. Please
send £2.80 inclusive to IPC Business Press Ltd., Room 11 Dorset
House, Stamford Street, London.
SE1 9LU. (6125)

WIRELESS WORLD, November 1939 to September 1947 complete. Some bound. Reasonable condition. Box No. WW 6122. (1252

RECEIVERS AND AMPLIFIERS

HRO Rx5s, etc., AR88 CR100, BRT400 G209, S640, etc., etc., in stock, R. T. & I. Electronics, Lbd., Ashville Old Hall, Ashville Rd., London, E11. Ley 4986. (65

SIGNAL Generators, Oscilloscopes, Output Meters, Wave Voltmeters, Frequency Meters, Multi-range Meters, etc., etc., in stock, R. T. & I. Electronics, Ltd., Ashville Old Hall, Ashville Rd., London, E.11. Ley 4986.

SERVICE AND REPAIRS

PRINTED CIRCUITS and HARDWARE

Readily available supplies of Constructors hardware. Aluminium sheet and sections. Printed circuit board, top quality for individual or published designs.

Prompt service

Send 15p for catalogue

RAMAR CONSTRUCTOR SERVICES Masons Road, Stratford-on Warwicks. Tel: 4879

AUDIOMASTER
MUSIC . . service, sales. Tape
programmes. P. J. Equipments, 3
Onslow Street, Guildford 4801. (12

LABELS, NAMEPLATES, FASCIAS on aluminium or plastic. Speedy delivery G.S.M. Graphic Arts Ltd., 1-5 Rectory Lane, Guis-borough (02873-4443), Yorks, U.K. (5305)

The Polytechnic of North London

DEPARTMENT OF PHYSICS

B.Sc. (Hons.) The Physics and **Technology of Electronics**

A sandwich course offering specialisation in Microwave Physics, or Theory and Practice of Computers, or Electrical Processes in Gases and Associated Spectroscopy.

HNC in Applied Physics

2-year day-release course with special topics in electronics.

Certificate of Supplementary Study

3 one-term day-release courses (Further Electronics, Nuclear Radiation and Counting Techniques, Experimental Atomic Spectroscopy).

M.Sc. The Physical Basis of Electronics

This course is available as a full-time, part-time or an evening only course for graduates in Physics. Electrical Engineering and allied disciplines.

Specialisation is offered in Semiconductor Physics and Devices, Plasma and Laser Physics, Electromagnetic Waves and Communication Theory.

Details of these courses from

The Head of the Physics Dept. (Ref. WW3) THE POLYTECHNIC OF NORTH LONDON

Holloway Road, London N7 8DB (Tel: 01-607 6767, Ext. 305)

RADIO and Radar M.P.T. and C.G.L.I. Courses. Write: Principal, Nautical College, Fleetwood, FY7

RADIO AMATEURS EXAMINATION, City & Guilds. Pass this important examination and obtain your GS kicence, with an RRC Home Study Course. For details of this, and other courses (GCE, Professional Examinations, etc.), write or phone The Rapid Results College, Dept. JW1 Tuition House, London, SW19 4DS. Tel. 01-947 7272 (Careers Advisory Service), or for a prospectus only ring 01-948 1102 (24-nour recording service). (6040

VALVES WANTED

VALVES. Good prices, Types CV2797, CV2798, CV2792, CV2130, CV2131, CV345, CV450. Phone 021-373 4357.

CAPACITY AVAILABLE

From drawings to completed product

For quality, service and a keen price, contact Mr Price-Smith



Multiform Limited Sing S **Electronics**

22 Portugal Road Woking Surrey GU215JE, Telephone Woking (04862) 70248 (6036)

PRINTED CIRCUIT BOARDS—Quick deliveries, competitive prices, quotations on request, roller tinning, drilling, etc., speciality small batches, larger quantities available Jamiesons Automatics Ltd, 1-5 Westgate, Bridlington, N. Humberside for the attention of Mr. J. Harrison. Tel: (0282) 4738/77877.

PRINTED CIRCUIT BOA High quality, fast delive Phototechniques, 11 Old W. Road, Eynsham, Oxford. Tel. ford (0865) 880645. BOARDS. deliveries. (6077)

CAPACITY available to the Electronic Industry. Precision turned parts, engraving, milling and grinding both in metals and plastics. Limited capacity available on Mathey SP33 jig borer. Write for lists of full plant capacity to C.B. Industrial Engineering Ltd., 1 Mackintosh Lane, E9 6AB. Tel: 01-985 7057.

DESIGN, development, repair test and small production of electronic equipment. Specialist in production of printed circuit assemblies. YOUNG ELECTRONICS LTD., 184 Royal College Street, London NW1 9NN. 01-267 0201. (20

BATCH Production Wiring and Assembly to sample or drawings. Deane Electricals, 19B Station Parade, Ealing Common, London, W.5. Tel: 01-992 8976.

AIRTRONICS LTD., for Coil Winding — large or small production runs. Also PC Boards Assemblies. Suppliers to P.O., M.O.D. etc. Export enquiries welcomed, 3a Walerand Road, London SE13 7PE. Tel: 01-852 1706.

FINE SPOT WELDING, coil winding soldering, mechanical and electrical assembly, light sheet metal and presswork. Contact—Webson (Manchester) Ltd., Shentonfield Road, Sharston, Industrial Estate, Manchester 22, (5376)

COIL WINDING and transformer Manufacturer. Quick deliveries, competitive prices. Raven Trans-formers Ltd. 587 High Road, Ley-ton, E10. 01-556 9467. (6028)

RESEARCH DESIGN & DEVELOP-MENT. We are expanding our Electronics Laboratory and can offer rapid results in all electronic offer rapid results in all electronic departments. We have 15 years experience working for the Government and industry generally. Give our Technical Director, E. A. Falkner a ring on Ashford (69) 53661-2, 6 Wolsey Road, Ashford, Middlesex. TW16 2RB. (6104)

Small batch production wiring, assembly to sample or drawings. Specialists in printed circuit assembly. Rock Electronics 41 Silver Street, Stansted, Essex. Tel. Stansted (0279) 33018/814006. (19

ANNOUNCEMENT

Sinclair DM2 digital multimeter. Important announcement to all users.

Since the introduction of the DM2 Multimeter, certain types of metal-clad PP9 batteries have become available which could, if faulty, give rise to a safety hazard when the meter is used to measure high voltage.

Users of this instrument supplied before 1st July 1976 should get in contact at once with the distributor from whom it was purchased or directly with:

Miss Julie Charles, Sinclair Radionics Ltd, London Road, St Ives, Huntingdon, Cambs., PE17 4HJ Tel: St Ives (0480) 64646 (reverse charges).

The Voice of Iran change frequency

The English Programme of Iran Radio will be broadcast for Europe on 11770 KHZ (25 metre band) as from June 20, 1976, from 20.00 to 23.00 **GMT**

(6025)

EQUIPMENT WANTED

BROADFIELDS AND MAYCO DISPOSALS

21 Lodge Lane, N. Finchley London, N12 8JG Telephone: 01-445 2713


01-445 0749

01-958 7624

ARE INTERESTED IN PURCHASING ALL KINDS OF RADIO, T.V. AND ELEC-TRONIC COMPONENTS AND BULK **EQUIPMENT** IN OUANTITIES. WE PAY PROMPT CASH AND

CLEAR MATERIAL RETURN.

SERVICES



COMPONENTS DISTRIBUTION

DAVALEX ELECTRONICS

One of the world's fastest growing Semiconductor Distributors

55 HIGH STREET, DORCHESTER **DORSET DT1 1UT**

Tel. (0305) 66016. Telex: 417276

DEVICE	1-24	25-99	100-999
CD4015BE	.78	.60	55
4016	39	33	30
4017	.78	60	.55
4024	.68	57	.52
4049	.35	.30	.28
4070	.39	30	20
4520	.89	72	.66
4013	.39	33	30
2N 4410	125	10	075
LM301AH	39	35	31
2N1420	.125	11	085
2N2222A	14	.12	10 (

FOR CLASSIFIED ADVERTISING

RING OWEN BAILEY ON 01-261 8508

and NOW

If you are an Engineer or Buyer in any of the following, write for our Catalogues

Manufacturing, Public Authorities Laboratories, Universities. Contracting, Maintenance.

SERVICE, you can obtain many other Technical Products including Electrical, Mechanical and Tools in addition to the Electronic components that we have been distributing to Industry for over 30 years.

Large duplicate stocks are kept in LONDON and SCOTLAND to give you quick service.



COMPONENTS

Park Avenue, London NW10 7XN

CLASSIFIED ADVERTISEMENTS Use this Form for your Sales and Wants

To "Wireless World" Classified Advertisement Dept., Dorset House, Stamford Street, London, SE1 9LU

PLEASE INSERT THE ADVERTISEMENT INDICATED ON FORM BELOW

Rate 81p PER LINE Average seven words per line Minimum THREE lines. Name and address to be included in charge if used in Box No Allow two words plus 45p Cheques, etc., payable to "Wireless World" and crossed

REMITTANCE VALUE.....

PLEASE WRITE IN BLOCK LETTERS. CLASSIFICATION.......NUMBER OF INSERTIONS......



MICROTEST 80 - I.C.E.

20 000 ohms/Volt 40 RANGES
20 000 ohms/Volt 40 RANGES
20 000 ohms/Volt 40 (A000 ohms/Volt (AC) 79% accuracy
V DC 00mV to 1KV (6 Ranges) 10C 50 .4 to 5A (6 Ranges)
V AC 5V to 1KV (5 Ranges) 1 AC 250 .4 to 2 5A (5 Ranges)
Ohms Low ohms ohms x 1 ohms x 10 ohms x 100 Power Output Measurements 1 5V to 1000V (5 Ranges)
+ 6d8 to 62d8 (5 Ranges)
Capiac ance 25 JF to 25 000 JF (4 Ranges)
Meter movement diode protection (on OHM ranges)
Meter movement diode protection for CHM ranges)
Electronic zero non-parallax mirror scale Unbreakable carrying case and probes supplied
Full Azer 5ales Service available

Price £14.50. Post & Packing 60p VAT @ 8% £1.21 SEND TOTAL £16 31

SUPERTESTER 680R — I.C.E.

20,000 OHMS/VOLT 80 RANGES
20,000 OHMS VOIT 1: 0 C. 2% A C. V. OC. 100mV to 2KV 113 Ranges) V. AC. C. to 2KV 111 Ranges 1: 0 C. 50. A to 10 A. (12 Ranges) 1. AC. 250. A to 5A (10 Ranges) R. 1. x100. x1000. x10.000 and Luw ohms. Detector Reactance 0.10 M. ohms. Freq. Measurement. 0.5000. Hz [2 Ranges]. Deven Outbut 10. 2000 V. (9 Ranges). Decibels. 24. — 70. dB (10 Ranges). Capacitance 0.500.000 pt. [2 Ranges using mains supply). 0.20.000. Ft. [4 Ranges using internal. 3 Voit battery). 1,000 times overload protection on ohms ranges and meter movement diode protection. 10 Fields of Measurement and 80 ranges. Size 128 x. 95. x. 32 m.m. Non parallax mirror scale. Unbreakable carrying case supplied which Contains probes. mains lead crocodite clips and shorting link.

HERET.

Price £22.50 Post & Packing 85p VAT @ 8% £1.87 SEND TOTAL £25 22

THE I.C.E. MEASUREMENT SYSTEM INCLUDES A COMPREHENSIVE RANGE OF ACCESSORIES: SHUNTS, TRANSFORMERS, SPECIALISED PROBES, TRANSISTOR-TESTER, ETC.

E.G. LIGHT METER PROBE, MODEL 24 (2 TO 20,000 LUX), CONVERTS THE MULTI-METER INTO A LIGHT METER. IDEAL FOR THE SERVICE TECHNICIAN. PENSIZED UNIT ELIMINATES THE NECESSITY TO CARRY AN ADDITIONAL INSTRUME PRICE £13.50 (PLUS 50p POST & PACKING, IF SUPPLIED SEPARATELY) PLUS VAT.

49-53 Pancras Road, London NW1 2QB Tel: 01-837 7781 ELECTRONIC BROKERS LTD.

WW-105 FOR FURTHER DETAILS

INDEX TO ADVERTISERS

Appointments Vacant Advertisements appear on pages 132-143

PAGE Acoustical Mfg. Co. Ltd	Gardners Transformers Ltd	Q-Max PAGE 83
Alice (Stancoil) Ltd. 6	Grampian Reproducers Ltd. 17 Greenbank Electronics 139 Greenwood Electronics Ltd. 20 Hall Electric Ltd. 4 Harris Electronics (London) Ltd. 8 & 16	Radford Laboratories Ltd. 23 Radio Component Specialists 130 Raindirk Ltd. 29 Rastra Electronics Ltd. 127
Avo Ltd. 12, 25 Barrie Electronics Ltd. 111 Bauch F. W. O., Ltd. 31 Bayliss, A. D., & Sons Ltd. 129	Harris Electronics (London) Etd. 140	R.C.S. Electronics 14 R.I. Audio 22 Rola Celestion Ltd 97 R.S.T. Valves Ltd 110 RTVC 128
Belling & Lee Ltd. 21 Bentley Acoustic Corp. Ltd. 113 B.H. Component Factors Ltd. 131 Bi-Pak Semiconductors Ltd. 120, 121 Bi-Pre Pak Ltd. 108 Boss Industrial Mouldings Ltd. 29 Brennell Eng 29	100 100	Scopex Instruments Ltd. 32 Semiconductor Supplies Ltd. 34 Semicon Indexes Ltd. 102 Service Trading Co. 126 Servo & Electronic Sales Ltd. 106 & 107
British National Radio and Electronic School	ITF Electronic Instruments Exhibition	Shure Electronics Ltd. Cover III Sintel 116 S.M.E. Ltd. 2 Sowter, E. A. Ltd. 139 The Solartron Electronic Group Ltd. 70
Cambridge Learning 18 Catronics 117 Chiltmead Ltd 129 Colomor (Electronics) Ltd 127 Combined Precision Components Ltd 98, 100, 101 Compoor Electronics 119 Computer Sales & Service 112 Condor Electronics Ltd 32 Croydon Precision Instrument Co 15	Klark Teknik Ltd. 20 Ledon Instruments Ltd. 10 Levell Electronics Ltd. 1 Limrose Electronics Ltd. 24 Lloyd J. J. Instruments Ltd. 22 Lynx (Electronics) London Ltd. 102 Lyons Instruments 12 & 17	Special Products Ltd. 14 Speywood Communications Ltd. 38 Strumech Eng. Ltd. 27 Sugden, J. E., & Co. Ltd. 12 Surrey Electronics. 34 Swanley Electronics Ltd. 111 Swift of Wilmslow. 100
Danavox (G.B.) Ltd. 5 Datong Electronics Ltd. 34 Decon Laboratories Ltd. 9 Dema Electronics International 125 Doram Electronic Comps. Ltd. 33 Drake Transformers Ltd. 6 Dymar Electronics Ltd. 19	MacInnes Laboratories Ltd. 12 McKnight Crystal Co. 141 McLennan Eng. Ltd. 16 Maplin Electronic Supplies 95 Marconi Instruments Ltd. Cover ii Marshall, A., & Sons (London) Ltd. 98 Mills, W. 98 Modern Book Co. 139	Tandy Corporation (U.K.) 124 3M Co. Ltd. 7 Technomatic Ltd. 124 Tektronix (Telequipment) Ltd. 36 Teleprinter Equipment Ltd. 17 Teleradio Hi-Fi. 119 Telford Communications. 21 Trampus Electronics. 109
Eagle International Ltd. 28 ECM (Europe) Ltd. 27 Eddystone Radio Ltd. 96 Electronic Brokers Ltd. 122, 123 & 145 Electronic Services & Products Ltd. 24 Electrosystems & Timing Ltd. 102	Morhan Exporting Inc. 131 Multicore Solders Ltd. Cover iv Natural Sound Systems Ltd. 69 Nicholls, E. R. 109 Nombrex Ltd. 29	Telephone & Wireless Components Ltd
Electrotime Ltd.	OMB Electronics	Valradio Ltd. 22 Vero Electronics Ltd. 21 Vintage Crystal Sets 15
E.S. Electronics	Physical & Elec. Labs. Ltd. 110 Plessey Distributors 83 Powertran Electronics 104 & 105 Precision Instruments Labs. & Instrument Electrical Company 28	Wilmot Breeden Electronics Ltd. 13 Wilmslow Audio 131
Forgestone Colour Developments Ltd. 18 Future Film Developments Ltd. 129 Fylde Electronic Labs Ltd. 8	Precision Petite Ltd. 25 Pulse Electronics Ltd. 10	Z. & I. Aero Services Ltd. 8, 17 & 113 Zettler (U.K.) Division 18

Printed in Great Britain by QB Ltd., Sheepen Foad, Colchester and Published by the Proprietors IPC ELECTRICAL-ELECTRONIC PRESS LTD., Dorset House Stamford St., London, SEI 9LU telephone 01-261 8000, Wireless World can be obtained abroad from the following: AUSTRALIA and NEW ZEALAND: Gordon & Gotch Ltd., INDIA, A. H. Wheeler & Co CANADA. The Wm. Dawson Subscription Service, Ltd., Gordon & Gotch Ltd., SOUTH AFRICA; Central News Agency Ltd.; William Dawson & Sons (S.A.) Ltd. UNITED STATES Eastern News Distributors Inc., 155 West 15th Street, New York, N.W.10011.



M24H: A superb new stereo cartridge ...but that's only half the story.



Shure's new M24H stereo + quadriphonic cartridge offers uncompromised stereo with the bonus of state-of-the-art full four-channel capability for the hi-fi enthusiast in transition from stereo to quadriphony. It features several breakthroughs by Shure: the M24H has exceptionally low (0.39 mg) effective stylus mass for truly outstanding trackability at minimal forces . . . its optimized 20 to 50,000 Hz frequency response curve is essentially flat in the stereo range and rises smoothly to accommodate CD-4's supersonic FM carrier frequencies . . . its hyperbolic "long-contact" stylus tip geometry results in a solid groove-tip interface . . . it has a new "Dynetic® X" high-energy magnet assembly and low-loss laminated electromagnetic structure . . . and high-performance trackability at 1 to 1½ grams. If you are considering adding CD-4 capability, but intend to continue playing your stereo library, this is the one cartridge for you.

Shure Electronics Limited Eccleston Road, Maidstone ME15 6AU Telephone: Maidstone (0622) 59881



The life and efficiency of any piece of electronic equipment can rest entirely on the solder used in its assembly. That is why for utmost reliability leading electronic manufacturers in the USA and in 106 other countries throughout the world insist on using Ersin Multicore Solder. It's the solder they have depended on for consistent high quality for more than 30 years.

If you are not already using Ersin Multicore Solder it must be to your advantage to investigate the wide range of Specifications which are available. Besides achieving better joints — always — your labour costs will be reduced and subsequently savings in overall costs of solder may be possible.

There are well over 1,000 Specifications, made to all International Standards to choose from, and here are just a few of the special solders that we manufacture:

Savbit Alloy – dramatically reduces erosion of copper wires and printed circuits and also reduces the wear of soldering iron bits.

96S Silver Solder — highest strength soft solder. Melting point 221°C. Bright and non-toxic. Replaces high temperature brazing alloys.

95A alloy – Melting range 236–243°C. For electrical connections subjected to peak temp. of approx. 240°C.

H.M.P. alloy – Melting range 296–301°C. Highest melting point soft solder for high service temperature applications.

T.L.C. alloy – Melting point 145°C. Lowest melting point Ersin Multicore solder for making joints on top of other solders and for heat sensitive components.

L.M.P. alloy – Melting Point 179°C. For soldering silver plated surfaces such as ceramic capacitors and soldering gold.

Alu-Sol Multicore Solder – for soldering aluminium.

Arax acid-cored solder — for non-electrical applications or pre-tinning of parts of difficult solderability (flux residue must be removed) which can then be assembled with Ersin Multicore Solder.

Write for Technical Bulletins, on your Company's letterhead, for products which interest you to:



Multicore Solders Ltd.

Maylands Avenue, Hemel Hempstead, Hertfordshire, HP2 7EP Tel: Hemel Hempstead 3636 Telex: 82363

