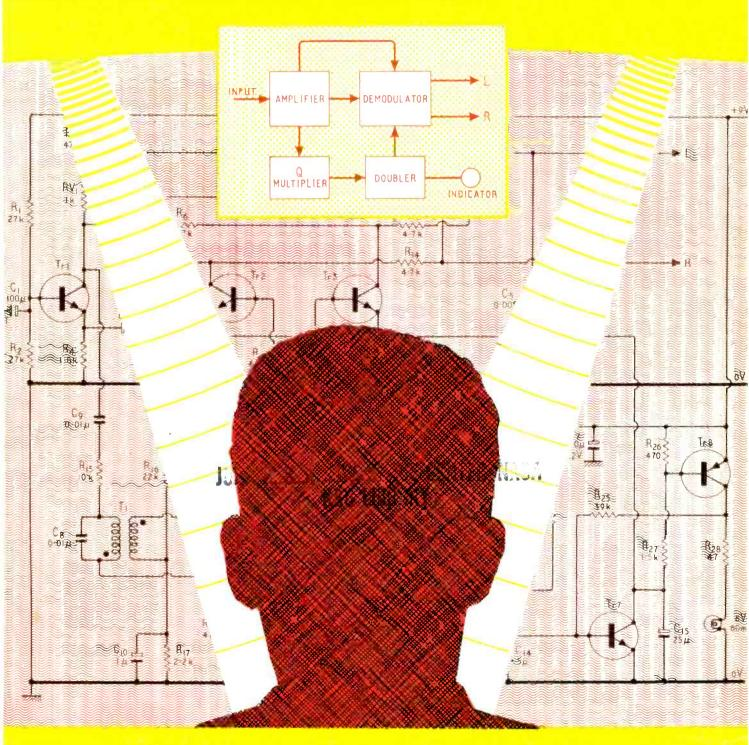
Wireless World

ELECTRONICS • TELEVISION • RADIO • AUDIO

S Brand



RELAYS

ex stock in 7 days

*C.S.A. APPROVED IN CANADA

*N/K



- ★ 3 pole 7.5 amp
- ★ 5 million ops. min.
- * 12/4 each per 1000 Single pole 9/7 per 1000
- ★ 2 pole 5 amp
- ★ 5 million ops. min.
- * 14/8 each per 1000

MM Contactor



- ★ 2 pole 15 amps
- ★ 5 million operations minimum
- * 17/8 each per 1000

*MHP Plug-in relay



- ★ 4 pole, 1 amp
- ★ 100 million operations
- 13/= each per 1000 SOLDER TERMS

2 pole 8/- per 1000

1051



- * Snap action microswitch relay
- ★ 7.5 amp. 1 million operations Also available in plug-in
- ★ 7/5 each per 1000

*MKP Plug-in relay



*MK103

- ★ Single pole 3 amp
- ★ 1 million operations minimum
- * 5/11 each per 1000



MK403P NEW Plug-in relay



- ★ 4 pole 3 amp
- ★ 5 million operations minimum
- ★ 29/- each per 1000 SOLDER TERMS

★ 21/9 each per 1000

RELAYS

made to measure
APPROVALS: C.E.G.B. No. 131 & 92 · B.R.
POST OFFICE KRL · U.K.A.E.A.

P.O. 3000 RELAY

- ★ Manufactured to full G.P.O. specification, also to Industrial Standards
- ★ Contacts up to 30 amp





P33 PLUG-IN RELAY

- ★ Plug-in version to BPO 3000 relay, made to measure for Industrial Applications
- ★ Contact ratings up to 10A/750V
- ★ Positive-lock
- ★ 30 million operations minimum

P.O. 600 RELAY

- Compact version of BPO 3000 relay
- ★ Contacts up to 10A
- ★ Sensitivities down to 30mW
- ★ Up to 18 contact springs



COMPONENT BOARD



- ★ Plug-in component board unit for low cost, easy chassis fabrication
- ★ 15/- each per 500 FROM STOCK

CONTACTOR K700 RELAY

- ★ High-current/highvoltage 3000-typu
- ★ Contact up to 30A240V a.c.
- ★ Sensitivities down to 45mW
- ★ PTFE armature bar/lifting rods



KEYSWITCH

RELAYS

KEYSWITCH RELAYS LIMITED

120/132 Cricklewood Lane · London · NW2 · Tel: Gladstone 3344 Telex: 262754 STD 01-452-3344

WW-001 FOR FURTHER DETAILS.

"Wireless World"
Iliffe Electrical Publications Ltd.,
Dorset House, Stamford Street,
London, S.E.1

Managing Director:

W. E. MILLER, M.A., M.I.E.R.E.

Editor-in-chief:

W. T. COCKING, F.I.E.E.

Editor:

H. W. BARNARD

Technical Editor:

T. E. IVALL

Editorial:

B. S. CRANK

F. MILLS

G. B. SHORTER, B.Sc.

Drawing Office:

H. J. COOKE

Production:

D. R. BRAY

Advertisements:

G. BENTON ROWELL (Manager)

J. R. EYTON-JONES

© Iliffe Electrical Publications Ltd., 1967. Permission in writing from the Editor must first be obtained before letterpress or illustrations are reproduced from this journal. Brief extracts or comments are allowed provided acknowledgement to the journal is given.

VOLUME 73 No. 1 PRICE: 3s.

FIFTY-SIXTH YEAR OF PUBLICATION

Wireless World

ELECTRONICS, TELEVISION, RADIO, AUDIO

JANUARY 1967

1 Symbols: The Common Language

2 A Stereo Decoder

by D. E. O'N. Waddington

8 Colour Receiver Techniques—1

by T. D. Towers

13 Cine Filming Television

by J. M. Hale

23 I.Cs in Communication Equipment

by P. J. Forrest

28 Logical Door-lock

by B. Crank

33 Transistor Metal Locator

by T. E. Estaugh

41 Data Transmission Demonstrations

by N. M. Morris

SHORT ITEMS

- 12 TV Camera with Solid-state Image Sensing
- 17 Tone-operated Switch
- 18 TV Receiver Sound Quality Criticized
- 18 Motorists' Radio-telephone Network
- 40 Video Disc Recording

REGULAR FEATURES

- 1 Editorial Comment
- 18 World of Wireless
- 20 Personalities
- 22 News from Industry
- 27 Conferences and Exhibitions
- 35 Letters to the Editor

- 39 Literature Received
- 40 Books Received
- 45 HF Predictions
- 46 January Meetings
- 47 New Products
- 54 Real and Imaginary by "Vector"

PUBLISHED MONTHLY (3rd Monday of preceding month). Telephone: Waterloo 3333 (70 lines). Telegrams/Telex: Wiworld Iliffepres 25137 London. Cables: "Ethaworld, 'London, S.E.1." Annual Subscriptions: Home £2 6s 0d. Overseas: £2 15s 0d. Canada and U.S.A. \$8.00. Second-class mail privileges authorised at New York N.Y. BRANCH OFFICES: BIRMINGHAM: 401, Lynton House, Walsall Road, 22b. Telephone: Birchfields 4838. BRISTOL: 11, Marsh Street, 1. Telephone: Bristol 21491/2. COVENTRY: 8-10, Corporation Street, Telephone: Coventry 25210. GLASGOW: 123, Hope Street, C.2. Telephone: Central 1268-6. MANCHESTER: 260, Deansgate, 3. Telephone: Blackfriars 4412. NEW YORK OFFICE U.S.A.: 300 East 42nd Street, New York 10017. Telephone: 867-3900.

SİÜÜCDIN IPÜÜINMIP

for audio, radio and hybrid television applications

Mullard now offer a comprehensive range of Silicon Planar Transistors for all new design requirements. These devices are outstanding in performance and are available at competitive prices.

Complete information is available to Design Engineers from:—

Mullard Limited • Entertainment Markets Division Mullard House • Torrington Place • London • W.C.1 Tel: LANgham 6633 • Telex 22281

BC107

Low-frequency high-gain driver.

BC108

Low-frequency high-gain amplifier.

BC109

Low-noise high-gain A.F. amplifier.

BF115

V.H.F. mixer and oscillator for television.

BF167

'Integrated Screen' transistor for television I.F. amplifiers (A.G.C.)

BF173

'Integrated Screen' transistor for large signal television I.F. amplifier stages.

BF180

Low-noise R.F. amplifier for U.H.F. and integrated tuners.

BF181

High-gain mixer and mixer/osc. for U.H.F. and integrated tuners.

BF184

High-gain 1.F. amplifier for A.M., F.M. and television sound.

BF185

R.F. and I.F. amplifier for portable radios.

Mullard

WW-097 FOR FURTHER DETAILS

Wireless World

ELECTRONICS, TELEVISION, RADIO, AUDIO

Symbols: the Common Language

THE Oslo decision, or rather indecision, on colour television last October, tended to obscure other happenings at this meeting of the C.C.I.R. One of these was the recommendation that the unit of frequency should in future be known as a Hertz instead of the familiar and meaningful cycles per second. The Germans and some other Continentals have used the unit, abbreviated Hz, for many years and when one has read an article in, say, a German journal in which the abbreviation is used one has mentally said "cycles per second." Now the Americans have adopted, or are adopting, Hz. What of the U.K.? Although no international decision can be taken on the C.C.I.R. recommendation until the next Plenary Assembly of the I.T.U., which will not be until 1970, some British organizations, including the B.B.C. in certain documents, are already adopting Hz. As will be seen in the advertisements in this journal some manufacturers are also using it, but editorially we have not yet done so.

Some will consider us to be out of step, but what are the pros and cons? Certainly standardization is to be encouraged to facilitate the easy exchange of information; and it also assists in the export field. Any change, no matter how justifiable is bound to raise the ire in some, and there are many in the industry and elsewhere who cannot see the justification for this change. The main criticism is that Hz does not directly indicate the property of frequency as does c/s. However, if the concensus of opinion is to use the name Hertz, to perpetuate the memory of the German scientist who in 1880 discovered "electric waves," then we will, of course, make the change. In the meantime we would welcome comments.

From literal to graphical symbols. A correspondent in *Electronics & Power* condemns some of the symbols introduced in the new British Standard "Graphical Symbols for Electrical Power, Telecommunications and Electronics Diagrams" (BS3939) which he says reduces a circuit diagram to "an amorphous mass." The symbols in this new Standard, to quote from the introduction, "are identical with those internationally agreed within the International Electrotechnical Commission except where established usage in this country makes acceptance of the international standard impracticable at the present time. When in such cases an 'objective symbol' is shown it is intended that it be adopted as soon as practicable in the future, the aim being to achieve complete conformity with the IEC Recommendation as early as practicable." One such "objective symbol" is a rectangle for a resistor in place of the familiar zig-zag. As the correspondent in *Electronics & Power* points out the place for such a rectangle depicting the physical shape of a component without any indication of its function is on the wiring diagram. The same symbol incidentally is also used for resistance in an equivalent circuit.

As graphical symbols are intended to be an international common language, standardization is, of course, of prime importance, but we question the value of a symbol which is as featureless and ambiguous as an open box.

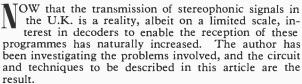
The issuing of a British Standard has come to be regarded largely as a matter of giving formal ratification to what has already become accepted practice in the U.K. Why, we wonder in the case of graphical symbols have B.S.I. suddenly broken away from this well-tried procedure, which few quarrel with (or even notice)? It rather looks as if their lack of initiative has made them too compliant to what, in this case, the Continental members of I.E.C. have already decided.

VOL 73 NO 1 JANUARY 1967

DESIGN USING N-P-N OR P-N-P TRANSISTORS

Circuit based on silicon or germanium transistors -> 30dB channel separation muses 19kc/s Q multiplier shunt transistor switching demodulator III optional RC active filter stereo indicator

By D. E. O'N. WADDINGTON* A.M.I.E.R.E.



Before attempting to design, or build, a decoder, the first essential is to understand the nature of the signal to be processed. ' In the pilot tone system the signal is produced as follows (see Fig. 1). Two basic signals, R corresponding to the audio frequency signal intended for the right-hand loudspeaker and L corresponding to that intended for the left, are obtained from the microphones. L and R are then added in phase and in antiphase to produce the two signals $L+\hat{R}$ and L-R. The L-R signal is then modulated on to a 38 kc/s carrier in a double balanced modulator circuit which ensures that only the modulation products emerge. The L+R signal, the L-R modulation products and a 19 kc/s pilot signal, which is phase coherent with the 38 kc/s subcarrier, are all added together and this forms the signal which is to be transmitted. Fig. 2 shows the spectrum of a signal carrying only 1 kc/s (slightly distorted) in one channel.

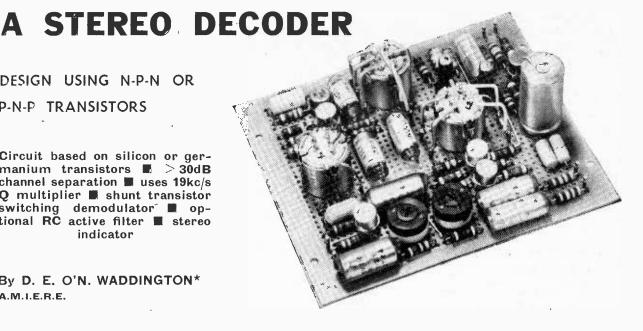
Although the signal is normally made up in this fashion, it could be generated by using a system which sampled the left- and right-hand channels alternately at a 38 kc/s rate using a sine wave (see Fig. 3). This produces the same effect as described above and is, possibly, easier to understand. This sampling concept for the generation of the signal offers an easy solution to the problem of reproducing the left- and right-hand channels information as it is only necessary to use two phasesensitive rectifiers, coherent with the sampling signal. Thus, the tasks of the decoder are as follows:—

1. pick out the pilot tone (19 kc/s),

2. using the pilot tone as a reference, regenerate the sampling signal in the correct phase relationship,

3. extract the left- and right-hand channel information using phase sensitive detectors,

*Marconi Instruments Ltd.



4. matrixing. (As the phase sensitive detectors will not be 100% efficient, it will be necessary to process the signal in order to obtain adequate channel separation.)

Pilot tone extraction

The pilot tone may be extracted by a simple parallel tuned circuit as shown in Fig. 4. This method has the disadvantage that the Q of the circuit is low thus per-

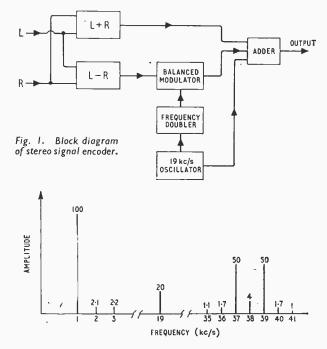


Fig. 2. Frequency spectrum at output of stereo encoder with slightly distorted I kc/s signal in one channel.

mitting other signals, besides the 19 kc/s, through. This, in itself, is no fault as it is possible to improve the quality of the signal by further filtering. However, there is always the possibility that some non-linearity in the circuit may cause the spurious signals to modulate the 19 kc/s tone. The effect of this is to cause a degradation of the channel separation. In order to overcome this problem a Q multiplier circuit³ as shown in Fig. 5 is used. This works as follows. The input signal across the tuned circuit is fed, in phase, via the transformer to the base of the transistor. The output at the emitter is fed directly to the bottom of the tuned circuit, thus causing it to follow the input. At resonance, therefore, the tuned circuit looks like a very high impedance but, as the frequency is changed, its impedance falls off rapidly. As only a moderate improvement in the O of the tuned circuit is necessary, the circuit has been designed to have a fairly wide stability margin.

Sub-carrier or sampling signal regeneration

There are three main methods of doing this, namely: locking a 38 kc/s oscillator to the pilot, feeding the pilot to a tuned frequency doubling circuit or full-wave rectifying the pilot and then filtering. The author has tried out all three methods and has found that, although all three methods work, the first two tend to be unsatisfactory as the input/output phase relationship changes with pilot tone level. This means that the channel separation will be very dependent upon the input signal. The full-wave rectifier system does not suffer from this defect and thus was included in the circuit. It was found convenient to feed the rectified signal direct to a simple limiting amplifier with the collector tuned to 38 kc/s. (See Fig. 9.) The biasing of this amplifier is arranged such that, until the 19 kc/s signal reaches a sufficient amplitude, the transistor is cut off thus preventing any switching signal from reaching the bases of Tr2 and Tr3. When the pilot tone threshold is exceeded, however, the base of Tró becomes forward biased and the switching signal is amplified. At the same time Tr7 is switched on. This removes the reverse bias from the bases of Tr2 and Tr3 and permits them to operate as normal shunt gates. (Normally Tr2 and Tr3 are cut off so that they do not interfere with the mono signals.) This same switching action is used to operate a lamp so as to give an indication when a stereo signal is being received.

Phase sensitive detection

This may be accomplished either by shunt or series gating and either method may be designed to give satisfactory results. Whichever method is used, however, the important requirement of the switching element is

Main Performance Features

Compatible with stereo or mono transmissions. Stereo channel separation: 30 dB or better 50 c/s-15 kc/s.

Stereo gain: 0.3. Mono gain: 0.6.

Input impedance: $>10k\Omega$ Distortion: <0.1% (mono) Noise: mono: $<100^{\circ}\mu$ V

stereo: no satisfactory measurement has been

made.

Power: 9 V, 8 mA mono; 69 mA stereo.

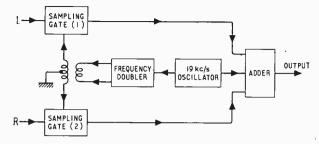


Fig. 3. Sampling method of stereo signal encoding.

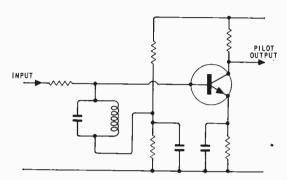


Fig. 4. Simple method of pilot tone extraction.

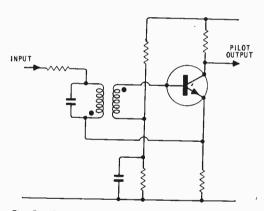


Fig. 5. Q multiplier method of pilot tone extraction.

that it should approximate, as nearly as possible, to a perfect switch, i.e., it should switch between open circuit and short circuit conditions without introducing any distortion or generating any "switch rate" potential in series with the output. While mechanical switches fulfil these requirements, they do not operate fast enough. Thus, we are left with semiconductors (or vacuum tubes) as switching elements.

Diodes—These are very effective switches as they have on/off resistance ratios varying from $10^3:1$ to $> 10^7:1$. However, in the "on" state there is always a potential drop across the diode, approximately 0.2 V for germanium and approximately 0.6 V for silicon. This makes them unsuitable for simple shunt gating as, inevitably, a voltage at the switching frequency is developed in series with the signal. By using two diodes in a series gate,

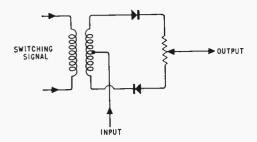


Fig. 6. Balanced diode series gate.

however, it is relatively easy to balance out the diode potentials (Fig. 6).

Bipolar transistors.—These may make very good switches as the on/off ratio is very high. The voltage drop across a transistor in the "on" state may well be less than 10 mV. Thus they are suitable both as series and shunt switches. However, when used as series switches they pose a problem as the current holding the transistor switched on must not be permitted to flow through any impedance in the signal path. This means that a transformer with an isolated secondary winding must be used. (Fig. 7.) The shunt gate poses no such problem and has been used in this design.

Field effect transistors.—These make the best semiconductor switch as the gate requires only a potential to switch the channel on and off and there is no voltage drop between the source and the drain when the device is on. F.E.Ts. may thus be used either as shunt or series gates without the necessity for any of the precautions required by diode and transistor switches. Fig. 8 shows a configuration which was tried, with a considerable degree of success. It was not used in the final version of the decoder because the performance of the bipolar shunt gate was good enough and, at present, the price of field effect transistors is much higher than that for bipolars.

Matrixing

When using phase sensitive detection matrixing is an unfortunate necessity as a certain amount of the L signal will always be present in the R signal and vice versa. Thus if the right hand output is $R+0.1\ L$ it is necessary to add $-0.1\ L$ to this signal to cancel out the unwanted signal. In Fig. 9, it is seen that this

Fig. 7. Transistor shunt gate (right) and series gate (bottom).

SWITCHING SIGNAL OUTPUT

OUTPUT

OUTPUT

antiphase signal is produced at the collector of Trl and is added to the signal at the output.

Construction

The layout of the decoder is not at all critical but the layout shown in Fig. 10 may be used as a guide. The main point to watch is the coil winding as, reversing the phase of T1 will result in the Q multiplier not multiplying and a loss of 19 kc/s gain. Reversing the phase at T3 will invert the channels. The circuit may be used in two forms with either negative or positive earth. Three resistors and the transistors are different, and are specified in the components list.

Setting up

The performance of a decoder, unfortunately, depends very much on the accuracy with which it and the receiver with which it is to be used, have been set up. This setting up consists of three separate parts:—

- 1. Setting the pilot/sub-carrier phasing.
- 2. Adjusting the channel separation.
- 3. Tuning the receiver for optimum phase response.

Phase adjustment.—The test gear necessary to do this is an accurate 19 kc/s source and an oscilloscope. If no other method of checking the 19 kc/s source frequency is available, it is possible to use the transmitted pilot tone as a standard. This involves tuning T1 to approximately 19 kc/s, applying a multiplex signal to the input of the decoder and then, using the signal at the collector of Tr4 as a standard, to set the source to the same frequency (Lissajous figure method)4. Having obtained your accurate 19 kc/s source, the method is as follows. Connect the source to the input of the decoder and, keeping the input level low enough to prevent limiting, adjust T1 for maximum output at the collector of Tr4 and T2 and T3 for maximum output at the collector of Tr6. Increase the input until Tr6 limits when the input should be about 60 mV r.m.s. Compare the phase of the signal at the input with that at the point B by connecting the input signal to the Y input of the oscilloscope and the signal at point B to the X input. It will probably be necessary to adjust T2 in order to obtain the characteristic figure of eight (Fig. 11) which indicates that the phasing is correct.

Channel separation.—As far as the author knows, this may only be set up using a suitable stereo test signal. The technique is to apply a multiplex signal containing only L information to the input and to adjust RV2 for minimum output on the R channel. This is then repeated

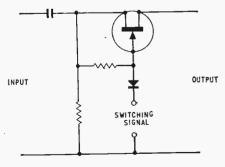


Fig. 8. Series gate using field-effect transistor.

WIRELESS WORLD, JANUARY 1967

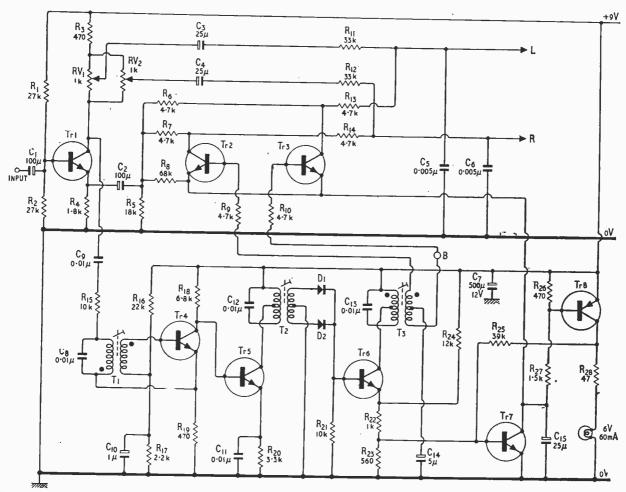


Fig. 9. Stereo decoder circuit (negative earth version). In the positive earth version, polarity of electrolytic capacitors is reversed, resistors R_1 , R_{16} and R_{18} altered in value and p-n-p transistors used (apart from Tr8).

LIST OF COMPONENTS

Resistors

Values as shown in Fig. 9. For the positive earth version $R_1,\ R_{16}$ and R_{18} are $47\,k\Omega,\ 27\,k\Omega$ and $5.6\,k\Omega$ respectively. R_{28} should be made 150 Ω if 40 mA lamp is used.

<u>-</u>		٠.		
Ca	ทล	CH	OF	•

Cap	acitors			
C_1	100 μF 6 V	C_{a}	$0.01~\mu F$	paper
C_2	100 μF 6 V	$\tilde{C}_{10}^{"}$	1 μF	50 V
$\tilde{\mathbf{C}_3}$	25 μF 15 V			
\simeq 3		C_{11}	$0.01~\mu F$	paper
C_4	25 μF 15 V	C_{1} ,	$0.01 \mu F$	⊦1% poly-
C_5	$0.005 \mu F$ paper	-12	5.01 pl	
		_		styrene
C_6	0.005 μF paper	C_{13}	$0.01 \ \mu F$ –	1% poly-
C_7	500 μF 12 V		, -	
C_8	$0.01 \mu \text{F} \pm 1\%$ poly-	_	~ T7	styrene
Og.	0.01 μ1 ±1% poly-	C_{14}	5 μF	15 V
	styrene	C_{15}	$25 \mu F$	15 V

Notes:

- 1. All resistors are $10\% \frac{1}{2}$ -watt types.
- 2. The voltage ratings of the electrolytic capacitors are not critical.
- 3. As mentioned in the text, the direction of winding of T1 and T3 is important. In each case, the dots denote the start of the winding.
- 4. The prototype was built on "Lektrokit" board.

Semiconductor devices

Tr1, Tr4, Tr5	Negative earth version BC108. (2N3706, 2N3707, BCY42,	Positive earth version 2N404. (NKT122, OC42, 2G302.)
Tr2, Tr3	PEP5, 2N914, 2N929, 2N2926.) BC108. (2N914,	2N404. (NKT122,
Tr6, Tr7	OC139, 2N1304.) BC108. (2N3706,	OC45, 2G308, OC201.) OC201. (2N3703,
Tr8	BCY42, PEP5, 2N914.)	NKT20441.)
	ACY22. (OC72, OC83, NKT212, 2N404.)	2N1304. (OC139.)
D1, D2	OA47. (OA5, AAZ13	, HG5004, CG85H.)

Tra	nsformers				
T 1	Primary	112 t	36 s.w.g.	enam.	(7.02 mH)
T2	Secondary Primary	116 t 112 t	36 s.w.g. 36 s.w.g.		tapped at 56 t
Т3	Secondary Primary	112 t 56 t	36 s.w.g. 32 s.w.g.	5+ 55	(7.02 mH) tapped at 56 t tapped at 28 t
All	Secondary coils wound	56 t on Mu	32 s.w.g. llard 18 m	m ferr	(1.755 mH) tapped at 28 t ite core LA 2532.

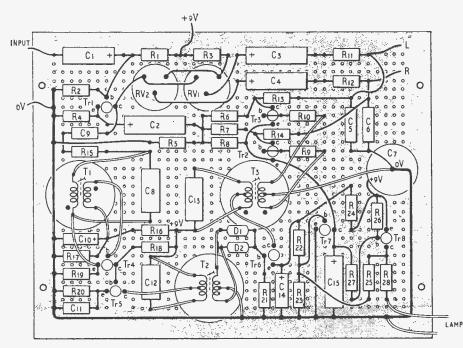



Fig. 10. Diagram to show suggested layout and wiring. The components and wires shown unfilled are on the top side of the board (Lektrokit) and the wires shown solid on the other side, as made clear below Ψ .






Fig. 11. Fattern obtained when phase relationship between 39 kc/s waveform at B (Fig. 9.) and 19 kc/s input is correct.

using R information and adjusting RV1 for minimum output on the L channel. If no test gear is available, setting the controls to midtravel will result in a channel separation of better than 20 dB.

adjustment. — In Receiver addition to the requirement for extra i.f. bandwidth it is desirable that the phase response should be good. A poor phase response results in non-linear distortion of audio frequency signals and also in degradation of the Thus channel separation. there are two relatively simple methods of setting up the phase response, provided always that access is available to suitable test gear.

The first method consists of applying a signal, modulated with a pure tone, to the input of the receiver and monitoring the output with a distortion factor meter. The

tuning of the i.f. and discriminator transformers is then adjusted to give a compromise between maximum output and minimum distortion.

The second method is to apply a signal modulated with a multiplex signal to the input of the receiver. The i.f. and discriminator tuning is then adjusted to give minimum cross talk.

Performance

Although an attempt has been made to draw up a comprehensive list of standard tests to be carried out on stereo decoders, it is difficult to decide which of these are necessary to specify the performance. In view of this, the author decided to treat it, as far as possible, as a simple audio amplifier and to assess the following:—

- (a) frequency response.
- (b) distortion.
- (c) noise.
- (d) maximum output.
- (e) minimum pilot tone level.
- (f) channel separation.

The last two tests are the only ones which are peculiar to stereo decoders.

- (A) The frequency response was plotted with both mono and stereo signals and the results were so startlingly the same that is was only possible to draw one graph which is virtually the 50 µs de-emphasis characteristic.
- (B) Using a 1 kc/s signal to test under mono conditions, the total harmonic distortion was found to be 0.1%. The stereo test was more difficult to carry out satisfactorily as the only multiplex source available had the spectrum shown in Fig. 2. However, the author realized that the test could be carried out using a simulated test signal, i.e. if L=R, then there will be no L-R information and a simple a.f. signal plus a 19 kc/s pilot tone is equivalent to the multiplex signal. This made the test quite easy to carry out and it was found that the distortion, although slightly worse than that for mono, was still less than 0.1%. (It is interesting

to note that the spectrum shown in Fig. 12 is the output corresponding to the test signal shown in Fig. 2.)

(C) Noise was measured using a signal consisting only of the pilot tone. The total output from the decoder was then measured using a broad-band millivoltmeter and was found to be 5 mV. However, it should be appreciated that the output at 19kc/s was 5 mV and at 38 kc/s 3 mV.

(D) Due to the inefficiency of the phase sensitive detectors the maximum output with stereo signals will be about $\frac{1}{3}$ of that with mono. Thus the maximum outputs are 0.3 V for stereo and 1 V for mono.

(E) The minimum pilot tone level required to operate

the decoder (switch Tr7 on) is 40 mV.

(F) The channel separation was fairly difficult to measure accurately as it involved setting up the signal source for maximum separation at each test frequency. Due to distortion in the encoder, it was impossible to set the input channel separation to better than 40 dB with any degree of confidence. Despite this, the separation measured was better than 30 dB from 50 c/s to 15 kc/s (see Fig. 13).

Some practical notes

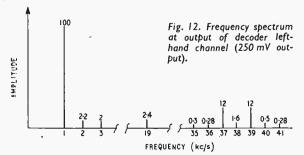
(1) It is advisable to use the decoder with a receiver which has a.f.c. or is crystal controlled. If this is not done, channel separation will depend upon tuning accuracy and will also be liable to drift with the local oscillator.

(2) Although pulse-counting f.m. discriminators are ideal from the point of view of linearity and output, the fact that they use a low intermediate frequency may be an embarrassment. This is because it is possible for harmonics of the 38 kc/s subcarrier to beat with the i.f. signal. Thus an adequate low pass filter should be fitted at the input of the decoder. During tuning in, the decoder is likely to switch on at the instant when the i.f. goes through 19 kc/s.

(3) As the output of the decoder is high impedance (in order to provide de-emphasis simply), it is advisable to run it into an input impedance of not less than 50 k!!.

(4) As there will probably be some variation in the inductance of coils wound by hand, the easiest way to ensure the correct inductance is to wind the secondary on first. The primary is then wound on the outside with a few extra turns added. The transformer may then be connected into the circuits on flying leads and the tuning checked. If the slug needs to be fully out of the coil to achieve resonance, fewer turns are required on the coil and vice versa.

(5) In some cases where the decoder is used in conjunction with a tape recorder, there is the possibility that residual high frequency components of the signal may beat with the bias oscillator producing undesirable "birdies." This may be overcome by connecting a low pass filter in the signal path. Fig. 14 shows the circuit



WIRELESS WORLD, JANUARY 1967

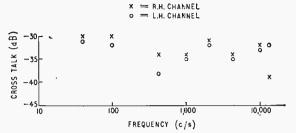


Fig. 13. Channel separation (experimental results).

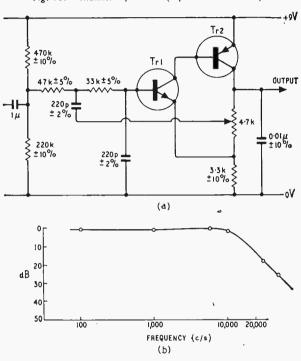


Fig. 14. (a) Active filter to give attenuation of frequencies liable to beat with tape recorder bias frequency (Trl: BC108, 2N929, 2N3707 or 2N2926; Tr2: 2N3703, OC201, NKT2044). (b) Response of filter.

of an active filter which has been designed to be connected directly to the output of the decoder. In order to obtain the frequency response shown, it is necessary to adjust the variable resistor to make the transmission at $10 \, \text{kc/s}$ equal to that at $1 \, \text{kc/s}$. This method of filtering has been chosen because it produces results similar to an LC filter but does not present matching problems.

Acknowledgments.—The author would like to thank Marconi Instruments Ltd. for permission to publish this article and Mullard Ltd., who supplied the necessary semiconductors.

REFERENCES

- Receiving Stereo Broadcasts. Wireless World Sept. 1966.
 Stereophonic Broadcasting and Reception. G. J. Phillips and J. G. Spencer Radio and Electronic Engineer June 1964.
 Active Impedance Converters, F. Butler Wireless World Dec. 1965, p. 601.
- 4. Radio Laboratory Handbook, M. G. Scroggie 6th Edition
- 5. Suggestions Concerning Measurement of Stereophonic F.M. Receivers, A. L. R. Limberg I.R.E. Trans vol. BTR-10, May 1964.

Colour Receiver Techniques

1.—THE COLOUR TELEVISION SIGNAL

By T. D. TOWERS*, M.B.E.

T last it looks as though (touch wood!) we will have A colour television programmes in the United Kingdom in 1967. Many Wireless World readers who have hitherto watched the "battle of the systems" with mild interest and often little understanding now must begin to feel that they cannot any longer put off "finding out what colour television is all about." This article, written with the ordinary mortal in mind, is intended to give some account of the PAL colour television signal currently being put out on a test basis by the B.B.C. (and likely to be what the colour receiver will have to handle when actual programmes start).

Colour television transmissions on the air

At the time of writing, anyone with a suitable colour televis on receiver and near enough to London can tune in to the B.B.C. trade test colour transmissions being put out every afternoon, Monday to Friday, from 2 to 5 p.m., with additional evening sessions from 6.10 to 7 p.m., on Wednesdays, Thursdays and Fridays.

These transmissions, on the 625-line, 50 fields/second standard, are radiated primarily on BBC2 from Crystal Palace in South London, but relay stations at Tunbridge Wells and Hertford also put them out. All three transmissions are on u.h.f. in Band V: Crystal Palace on Channel 33 (565.5-573.5Mc/s), Tunbridge Wells on Channel 44 (653.5-661.5Mc/s) and Hertford on Channel 64 (813.5-821.5Mc/s).

How far from these transmitters satisfactory colour reception will be possible is yet to be seen from field experience with programme material. In the case of black and white on BBC2, a fairly satisfactory picture can in favourable circumstances be obtained in Cambridge, some 60 miles from Crystal Palace. The field strength in Cambridge has been nowhere near the $3,000\mu V/metre$ which some pundits proclaim is necessary in Band V for satisfactory signal/noise ratio in receiving

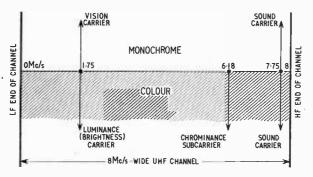


Fig. 1. Location of information carrier frequencies within u.h.f. channel used for both monochrome and colour transmission. This illustrates how black-and-white and sound information carrier frequencies are the same in both transmissions, while colour information in the colour transmission is on a separate subcarrier not present in the black-and-white transmission.

monochrome TV transmissions. Despite this, it has been possible sometimes to use the Crystal Palace BBC2 transmissions for experimental colour receiver work in Cambridge. You can decide for yourself to some extent whether you will be able to receive colour from Crystal Palace now by picking up in black and white on a "normal" BBC2 monochrome receiver the TV colour trade test transmissions mentioned above.

Carrier frequencies in transmission channel

The colour system used has to allow the reproduction of colour transmissions as black-and-white pictures on existing BBC2 monochrome receivers (compatibility). Also, it should reproduce monochrome transmissions on colour receivers as high-quality, black-andwhite pictures (recompatibility). To this end, the colour transmissions use the standard, 8-Mc/s-wide, u.h.f. channels with the sound and picture brightness information on the existing black-and-white frequencies within the channel, and with the colour picture information at a new third frequency.

Fig. 1 shows the location of the carrier frequencies within the channel, measured from the low frequency end, with monochrome and colour shown separately for comparison.

In the case of B.B.C. Channel 33, these standard carrier locations resolve into: (1) 567.25 Mc/s=colour luminance and monochrome vision, (2) 571.68 Mc/s= colour-only chrominance, and (3) 573.25 Mc/s=sound. (For the newcomer to the field," luminance "is the brightness or black-and-white content of the colour signal, while " chrominance " is the colour content in terms of its saturation and hue.)

The carrier frequencies within the channel have been carefully selected in the first instance to ensure the best possible picture from colour transmissions, whether received on monochrome or colour receivers.

From the basic standard specification of 625-lines, 50 fields/second we have:

(a) f_F =field frequency=50 c/s (not locked to mains),

(b) $f_L = line \ frequency = 50 \times 625 = 15,625 \ c/s.$

For the first actual carrier in the channel, reckoning frequency as from the low-frequency end, we have:

(c) $f_{\rm M}$ = colour luminance carrier frequency at 1.75 Mc/s. This spacing from the lower end of the channel is to leave room for the lower sidebands of the vestigial-sidebandtype transmission used on the carrier. The next carrier up the channel is the "colour subcarrier" specified by:

(d) f_C =colour chrominance subcarrier frequency at 6.18 Mc/s.

The actual value of f_C (generated at the transmitter, as distinct from its relative position in the channel) is $4,433,618.75\pm1$ c/s, and since it is a subcarrier superimposed on the main (luminance) carrier, this figure is its spacing from the luminance carrier. The position of f_C in the channel is computed by a formula

 $f_C = f_M + f_F/2 + (284 - 1)f_L$ The detailed basis of this last formula is a little too com-

^{*}Newmarket Transistors Ltd.

plex for discussion here, but it should be noted that the luminance-to-chrominance inter-carrier spacing includes a "half-field offset" in the term $f_F/2$, and a "quarter-line offset" in $(284-1)f_L$.

All that remains now in the channel is the sound carrier. Here the spacing from the low-frequency end is

(e) f_s = sound carrier frequency at 7.75 Mc/s. This carrier is set at f_s = f_M +6 Mc/s, i.e., it is precisely 6 Mc/s offset from the luminance carrier. Also, you can see it lies 0.25 Mc/s below the top end of the channel, and thus falls 2 Mc/s (0.25+1.75) below the luminance carrier of the next higher-frequency "adjacent" channel.

How information is squeezed into the channel

On to the three carrier frequencies (luminance, chrominance and sound) within the passband of the transmission channel, eight vital streams of information are compressed to be sorted out in due course by the colour receiver. These are (1) sound, (2) line sync, (3) field sync, (4) picture brightness (luminance), (5) colour hue, (6) colour saturation, (7) reference colour carrier frequency, and (8) reference colour carrier phase. Each of these will be discussed separately below, but, to give an overall picture of how the information is multiplexed, Fig. 2 shows how the composite carrier amplitude across the channel is made up.

From what has been said already, it will have been gathered that the basic carrier is the luminance one, and that the vision information is conveyed as modulations on this. The luminance video waveform (with line and field sync) is modulated directly on this main carrier. The chrominance is modulated indirectly on to it via a suppressed subcarrier, 4.43 Mc/s from the main carrier ("suppressed" because the subcarrier itself is removed before modulating the main carrier and only the sidebands are transmitted). The a.f. signal sound is modulated onto a sound carrier spaced 6 Mc/s from the main vision carrier.

In the Fig. 2 diagram, (a) shows the band of frequencies

resulting from the luminance modulation, the frequency response of the transmission system being nominally flat to 5.5 Mc/s. With double-sideband transmission this would lead to an 11 Mc/s-wide band centred on the luminance carrier at 1.75 Mc/s from the bottom end of the channel. However, in the vestigial sideband transmission method used for channel-width economy, the lower sidebands are attenuated from 1.25 Mc/s below the carrier and the luminance response is kept within the channel as at (d).

The chrominance modulation is narrower -band than the luminance, and nominally extends out to 1 Mc/s only (the system response being flat over this band), as shown at (b) in Fig. 2. Modulated onto the chrominance sub-carrier, this gives a 2 Mc/s wide band of frequencies within the channel as at (e).

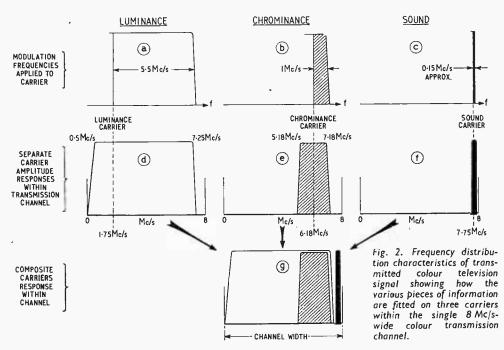
The sound modulation (f.m. with 50 kc/s peak deviation) results in a band of frequencies some 150 kc/s wide as at (c) in Fig. 2. This, modulated on the sound carrier, leads to the response within the channel at (f).

The three modulations are finally combined into the composite channel spectrum shown at (g) in Fig. 2. The immediate thought that springs to mind is: "How is it possible at the receiver to sort out the three lots of information when they fall together in the channel?' This is where the choice of the carrier frequencies is so important. Harking back to the section on carrier frequencies, you will note that the colour subcarrier is spaced from the luminance carrier by a frequency difference which includes a quarter-line frequency and a halffield frequency. As a result of these offsets, the chrominance subcarrier sidebands tend to interleave between the luminance sidebands, and give minimum cross-talk between the two sets of sidebands. Moreover, different modulation methods-amplitude and quadrature amplitude-are used.

As to the sound signals, since these are frequency-modulated with a relatively narrow spread of sidebands, the spacing of the sound carrier at a full 6 Mc/s away from the luminance carrier, and 1.58 Mc/s from the chrominance carrier, reduces interference to acceptable limits.

Information associated with one picture line

Having considered how the luminance, chrominance and sound information is fitted into the transmission channel, let us now consider how it is distributed in time as it arrives at the receiver aerial. The easiest way is to look at the waveform signal which gives rise to one picture line. Fig. 3 shows, simplified somewhat, a diagram of a single line of the 625/50 colour vision signal. Signal voltages are represented by distances measured vertically,



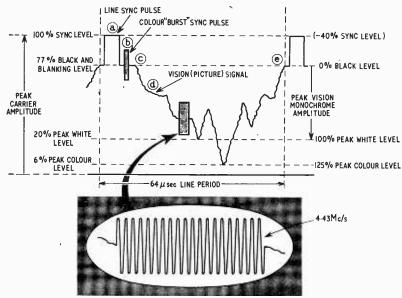


Fig. 3. Waveform of single line of 625-line, 50 fields per second, colour transmission. Detail below shows how an area of strongly saturated colour appears in the waveform.

and time horizontally. (Note that this does not include the sound signal.)

The main serial features of the line waveform in Fig. 3 are the line sync pulse at (a), the colour synchronizing "burst" or pulse at (b) and the vision signal (c, d, e).

In time, the whole line occupies $64 \mu s$. Within this, the line sync pulse takes up about $5 \mu s$, the colour burst $2.5 \mu s$ and the vision signal $52 \mu s$; for the small remaining time, the signal is clamped at black level.

Amplitude-wise, the first significant feature is the inverted, negative modulation of the vision signal. By this, black is represented not as zero carrier, as some might expect, but as 77% of the peak carrier amplitude. Next it will be seen that increasing video amplitude is represented by reducing carrier amplitudes down to a peak colour amplitude of about 6% of the full carrier amplitude.

This picture-information part of the signal is, of course, the voltage resulting from the vectorial addition of the chrominance signal to the luminance (black-and-white) waveform. In Fig. 3 this is illustrated by the short sequence of cycles of subcarrier frequency (magnified below), which would result from a narrow area of strong colour (with luminance, hue and saturation constant across its width) appearing in the picture.

The line sync pulse lies upwards in the "blacker than black" region from the 77% black level to the 100% peak carrier amplitude. The colour burst consists of 10 cycles of sinewave oscillation at the subcarrier frequency, 4.43 Mc/s. It has the same peak-to-peak amplitude as the line sync pulse amplitude, but is located at a lower level, being centred on the black level.

Line sync pulse details

The line sync pulse, discussed briefly above, is important because it controls the start of the line timebase sweep in the receiver and it is worth looking a little more closely at it. Fig. 4 gives an enlarged diagram with more detail. The sync pulse proper is preceded by a $1.55 \,\mu s$ "front porch," (a)-(b), designed to enable the pulse to start from black level, even when bright patches appear towards

the right hand side of the picture, i.e. at the end of the previous line. The $4.7\,\mu s$ sync pulse itself, (b, c, d, e) has a rapid $0.3\,\mu s$ rise time, to establish the timebase trigger point precisely, and a fast, $0.3\,\mu s$, fall time, returning to set the black level in adequate time to clear the colour burst following.

The 2.5 μ s colour burst, (f)-(g), starts 0.8 μ s after the end of the line sync pulse, and lies within the 6 μ s "back porch," (e)-(h). The vision signal starts at the end of the back porch.

Except for the back-porch colour burst, which is peculiar to colour, the line sync pulse waveshape is the same for monochrome and colour.

To complete the picture of the time distribution of the vision signals, Fig. 5 shows how pulses are provided to synchronize the start of each vertical scan or field. "Field" here is taken as 312½ lines, two interlaced fields sequentially making up a complete 625-line picture. The field from line 1 to 312½ is known as "even"

and from line 312½ to 625 as "odd."

Diagram (a) in Fig. 5 shows the frame sync pulses for even fields, i.e., fields in which the vision signal ends on a full line, and which in 625-lines means fields starting at line 1. Up to line 622 of the previous odd field, the regular $4.7\,\mu s$ line pulses and the vision modulation can be seen. From line $623\frac{1}{2}$ the vision signal is blanked out for 20 lines. As soon as the field blanking starts, there comes a train of five short, half-length, $2.3\,\mu s$, equalizing pulses at half-line period of $32\,\mu s$. These equalizing pulses are to cut out the vision signal long enough to ensure that the first of the group of five broad, $27.3\,\mu s$, pulses that constitute the field sync pulse proper

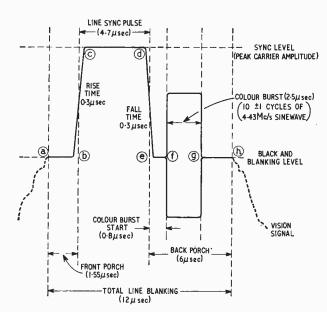


Fig. 4. Details of line sync and colour burst pulses in 625-line, negative picture modulation colour transmission.

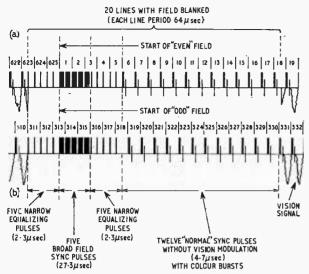


Fig. 5. General details of field sync pulse composition for (a) "even" and (b) "odd" fields.

starts from the true black level. This enables the receiver to start line 1 of the even field at a precise regularly spaced interval to ensure satisfactory interlacing of the lines in different fields. The five broad pulses that constitute the field sync pulse are also spaced at half-line period of $32 \mu s$. They are followed by a further five short, half-line-period-spaced, equalizing pulses to allow the receiver to cut off the field synchronizing pulse at a precisely repeatable point and thus avoid irregularity in the duration of the vertical sweep. From line 6 to the middle of line 18, the normal line sync pulses with colour bursts take up again, but without vision signal. From the middle of line 18 onwards, the vision modulation returns, and we have the full signal again.

To complete the picture (b) in Fig. 5 shows the corresponding field sync pulse provisions for the odd field, i.e., fields with vision information ending on a half line, which on the 625-line system means fields starting on line 312 \frac{1}{2}.

Because 20 lines of vision signal are suppressed out of a total of $312\frac{1}{2}$ per field, 625-line television becomes in reality $625 - 2 \times 20 = 585$ -line only. Similarly, looking back to the line waveform of Fig. 3, we see that vision signal is available for only $52 \mu s$ out of a total of $64 \mu s$.

Except for the colour bursts appearing during the latter part of the field blanking in lines 6-18, and 319-330 (see Fig. 5), the field sync waveforms for the colour transmission are the same as for standard 625/50 monochrome.

Colour burst details

So far, we have seen the colour burst in Fig. 4 as a 2.5 μ s train of 10 cycles of 4.43 Mc/s sinewave, following closely after the line sync pulse, symmetrical about the black level, and with a peak-to-peak value equal to the line sync pulse amplitude. We must examine more closely what it actually does.

We noted earlier that the chrominance information is transmitted on a suppressed chrominance subcarrier at 4,433,618.75 c/s from the luminance carrier. subcarrier is phase-modulated for colour hue and amplitude modulated for colour saturation. When the signal reaches the receiver, the suppressed subcarrier has to be reinserted to enable the hue and saturation information in the sidebands to be extracted for controlling the drives to the colour display tube. To this end, the receiver has a local oscillator (the colour reference oscillator) operating at 4.43 Mc/s. This must be accurately synchronized with the original suppressed subcarrier at the transmitter. The colour burst—a sample of the transmitter subcarrier frequency—is the reference that is used to ensure complete synchronism. The receiver compares the phase of the local carrier reinsertion oscillator with the phase of the colour burst, and produces correcting voltages that bring the local oscillator exactly into phase (and thus frequency) synchronism with the burst waveform and the original subcarrier. Although the colour burst is only sent out for a short period at the beginning of each line, the local oscillator correction circuit works in a sort of flywheel sync arrangement that holds the synchronism throughout the whole line.

It is not the purpose of this article to discuss in detail the PAL system of colour transmission, but it should be noted that the colour picture signal has a composition given by

$$E_{M} = E_{Y} + [0.493(E_{B} - E_{Y})\sin 2\pi f_{c}t \pm 0.877(E_{B} - E_{Y})\cos 2\pi f_{c}t]$$

where $E_Y = 0.30E_R + 0.59E_G + 0.11E_B$ $f_C = \text{chrominance subcarrier frequency, 4.43 Mc/s}$ $E_Y = \text{instantaneous voltage of the luminance signal}$

conveying brightness information E_B , E_G , E_R = instantaneous voltages corresponding to blue, green and red signals.

For the accurate reproduction of colour, the receiver must be able to reinsert a colour subcarrier with the correct frequency and zero phase reference. In some systems, the same zero phase reference is transmitted on every line colour burst, and in these the reference chosen is at 180° (i.e. in opposite phase to the $E_R - E_T$ component). In the PAL system, the $E_R - E_T$ component phase is reversed on every line, as indicated by the \pm sign in the formula for E_M above. In earlier versions of the PAL system, the fixed 180° reference was chosen for the colour burst, but in the present version, a "swinging" colour burst is used. In this, the phase reference on alternate lines is $180^{\circ} \pm 45^{\circ}$, the " + " being for lines with $+(E_R - E_Y)$ component and the "-" for lines with $-(E_R - E_Y)$. The phase reference for the E_M equation then becomes the average of the phase excursions of the colour bursts, i.e. the same 180° used in systems with non-swinging colour bursts. As a result, the burst becomes $\sin(2\pi f_C t + 3\pi/4)$ for $+(E_R - E_Y)$ lines, and $\sin(2\pi f_C t + 5\pi/4)$ for $-(E_R - E_Y)$. To bring together all features of the colour television

signal discussed so far, it might pay to consider the colour bar test signal put out by the B.B.C. at present. This takes the form of eight vertical, equal-width stripes filling the television screen, and ranging from white on the left through yellow, cyan, green, magenta, red and blue to black. You will find that the colours are arranged in decreasing order of luminance.

The line waveform for this test signal (all visible lines will be the same) takes the shape of Fig. 6. The by-nowfamiliar line sync pulse and colour burst will be recognised at the start. The luminance modulation is shown as a thick line, and indicates that with monochrome reception the eight stripes would pass from white to black in progressively darker shades of grey. The chrominance modulation (corresponding to full amplitude 95% saturated primary and complementary colours) "rides on the back" of the luminance and consists of a sequence of equal periods of 4.43 Mc/s oscillation with different



Fig. 6. Diagram showing colour-bar test waveform (for full amplitude 95% saturated primary and complementary colours). Heavy contour shows how signal would be reproduced ideally on a monochrome receiver in bands of progressively darker shades of grey from white to black.

phase angles relative to the reference burst. These are shown as shaded bands centred on the corresponding luminance amplitude levels. The mean luminance amplitude level in any coloured band remains virtually unchanged, but the peak total modulation increases. It should be noted that in the yellow, cyan and green bands the peak carrier amplitude extends down beyond the peak white carrier amplitude limit.

For most purposes, the luminance component of the colour signal can be taken as identical with the black and white signal, although strictly speaking, except for white or shades of grey colours, this is not quite true.

Reception of colour signals in monochrome

Despite the care with which the carrier frequencies for luminance, chrominance and sound are selected to reduce

crosstalk between the signals, certain spurious effects can arise when colour signals are reproduced in black and white on a monochrome receiver.

The most significant spurious effect is the presence of a regular pattern of dots caused by the presence of the colour subcarrier signals. This interference pattern is most obvious in areas of strongly saturated colour in the transmitted picture. The subcarrier also produces additional luminance in such areas owing to the non-linear law of the monochrome display tube.

Another effect observed on colour transmissions reproduced on monochrome receivers arises from the colour burst. This burst, occurring during the post-line synchronizing period, usually forms part of the line flyback period of a monochrome receiver, and thus the subcarrier dots due to the burst are stretched out by the relatively fast retrace scan. This may result in vertical lines or bands down the left hand side of the picture.

The sound carrier may also give rise to spurious picture effects. It forms a beat signal of 1.57 Mc/s with the chrominance carrier and this can give rise to further visible dot patterns.

Further details of B.B.C. colour transmissions

Within the bounds of this article it has been possible only to touch on the main features of the colour television signal. Anyone interested in the more precise technical details should obtain from the Engineering Information Department, B.B.C., Broadcasting House, London, W.1, copies of (a) Information Sheet 4202, "Colour Television," (b) Information Sheet 4002, "625-line Vision Signal Waveform," and (c) Engineering Press Statement 760 "Experimental Colour Television Transmissions."

TV Camera with Solid-State Image Sensing

A FIRST step has been taken towards "a new era of personal TV communication systems" according to RCA, who have just announced delivery of an experimental tubeless television camera, smaller than a man's hand, to the U.S. Air-Force Avionics Laboratory at Dayton, Ohio. The camera's solid-state photoconductive image sensing panel and associated scanning generators have been made by thin-film technology and are the latest outcome of a long-term programme of work in this field by an RCA Laboratories team led by Dr. Paul K. Weimer.* The panel has 32,400 photoconductive elements, deposited on a glass slide, which are scanned by pulse signals applied to a matrix of X and Y thin metal conductors—there being an element deposited at each X-Y intersection. Presumably there are 180 X-conductors and 180 Y-conductors.

An image focused on this array causes each photoconductive element to experience a fall in resistance proportional to the intensity of light falling on it. Orthogonal scanning of the resistance pattern, using the X and Y conductors, then results in a sequence of voltages corresponding to the successive values of the video signal produced by a conventional television camera. Since the process of scanning the resistance (light) pattern is similar to the read-out of digital data

from a computer matrix store, it would be possible to send pictures from the camera directly to a computer for processing or storage.

The image sensing panel is scanned—60 times per second—by two sets of circuits, each containing 540 thin-film transistors (and other components) deposited on a glass slide. On one side the output transistors are connected to the X-conductors of the image panel and on the other slide the output transistors are connected to the Y-conductors. The actual scanning circuitry used is not disclosed, but in the earlier work it was based on shift registers which generated pulses in sequence along a line of output terminals connected to the X and Y conductors. A fourth glass slide in the camera carries thin-film circuitry performing various control functions.

Pictures produced by the camera can be sent directly to a television receiver by a miniature microwave radio transmitter, also developed by RCA. This uses conventional transistors.

At present the resolution, sensitivity and speed of response of the solid-state camera are inferior to those of a conventional television camera, but Dr. Weimer says that his team expects to overcome these limitations in the future by the use of new circuit techniques and by the development of image sensing arrays with 10 times the number of photoconductive elements used in the experimental model.

^{*} See, for example, "Integrated Circuits Incorporating Thin-Film Active and passive Elements" By P. K. Weimer, H. Borkan, G. Sadasiv, L. Meray-Horvath, and F. V. Shallcross, *Proc I.E.E.E.* December 1964. Also a note in W.W., July 1965, p. 350.

CINE FILMING TELEVISION

MODIFYING A 16-MM PROJECTOR TO RECORD VISION AND SOUND FROM A DOMESTIC TV SET

BY J. M. HALE, Ph.D., B.Sc.(Eng.), Grad. I.E.E.

THERE is little doubt that a machine for recording television programmes would form a worthwhile addition to the present-day range of domestic electronic equipment. The video tape recorder appears to be the most attractive solution, but at present the achievement of acceptable performance from reasonably inexpensive equipment still seems some way ahead.

Meanwhile, the availability of magnetically "striped" film stock enables a satisfactory film telerecorder to be made at a reasonable cost and employing well established tecliniques. The construction of such a recorder using a modified cine projector is described in this article.

Choice of film gauge.—In the interests of low running costs the film gauge should be as small as possible consistent with obtaining acceptable results. To avoid undue loss of picture quality the resolution of the film and optical system should be rather better than that of the television system. If we consider a television picture consisting of horizontal black lines on a white background, the 405-line system is capable of displaying a maximum of about 190 lines. Taking the frame height of 16-mm film as 7.5 mm, the film resolution required is better than 25 lines per mm. It is difficult to be too precise about film and lens resolutions, but this is the sort of figure that one might reasonably hope to achieve quite comfortably in practice.

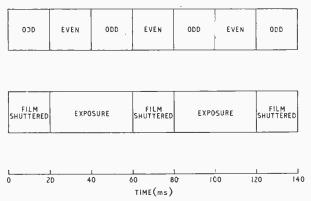



Fig. 1. Cycle of exposure of film to television fields, to give $16\frac{2}{3}$ film frames (complete television pictures) per second.



The complete telerecorder in its light-proof cabinet, showing the amplifier mounted in the trolley.

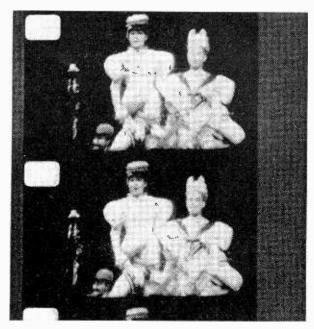
The attractiveness of 8-mm film from the point of view of low running costs and compatibility with other domestic cine equipment is marred by the practice of exposing and processing this gauge in the form of 16-mm (double-8) and slitting it to 8mm before projection. This means that striped single-8 film and facilities for processing it are not normally available.

In addition to the technical difficulties with this gauge, 8-mm projectors with sound are decidedly expensive whereas surplus 16-mm machines are available quite cheaply.

Bearing these factors in mind, it was decided to opt for the 16-mm gauge.

Choice of exposure system.—Having decided on the film gauge, it is then necessary to select a suitable exposure system. There are a number of possible systems for recording television on film, but the one which appears most attractive is the $16\frac{2}{3}$ frames per second system. This was developed by the B.B.C. and described in Wireless World in 1949. The exposure cycle for this system is shown in Fig. 1. The film is first exposed to an even and an odd field. It is shuttered during the next even field, during which time the film is pulled down. The next odd and even fields are then photographed and the film is shuttered and pulled down during the next odd field and so on. Each exposed frame on the film, therefore, consists of a complete television picture, there being $16\frac{2}{3}$ such pictures per second.

This system has a number of advantages for the present application. First, it is a slow pull-down system, the requirements of which can be met by the claw mechanism



Frames from a recording, showing sound stripe on the right.

of a standard projector. The use of $16\frac{2}{3}$ frames per second rather than 24 which is usual for sound films results in economical use of the film stock while the film speed of 5 inches per second is sufficiently high for good quality sound recording. The film can be replayed on a standard magnetic sound projector running at 16 frames per second and using a three-bladed shutter.

Modifications to projector.—There are two reasons why the recording machine must be based on a projector rather than on a camera. First, the provision of a constant speed sound loop which is required for synchronous sound and vision recording is a feature peculiar to projectors. Also the pull-down must not occupy more than one third of the total exposure cycle. This is a condition which is satisfied in most projectors but is unusual in cameras.

The projector chosen was a Gaumont British L516. This machine is available cheaply on the surplus market and the form of its construction makes it ideal for modification. The author also uses one which has been modified for magnetic sound as the replay machine. The required modifications for the recording machine may be placed under four headings: removal of parts of the machine not required after modification; provision of a new shutter; fitting of a synchronous motor drive; and fitting of record and erase heads.

Only the basic projector mechanism has to be retained. Redundant items include the carrying case, the lamp house, the optical sound focusing unit, the motor-blower and its control gear and all the amplifier wiring.

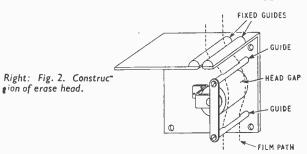
The shutter in the recording machine has to operate between the film and the television screen, whereas originally it is sited between the film and the projector lamp. The main projector shaft has, therefore, to be extended through the front of the machine to take the new shutter, and a hole was drilled in the front plate to allow the shaft to protrude. The machine was dismantled, the clutch mechanism was removed and the original shaft was replaced by a 13-inch length of he-inch


diameter silver steel. To secure additional mechanical smoothing, a flywheel was mounted on the shaft in the position formerly occupied by the lamp house. The shutter assembly was dismantled and put on one side for use with the new shutter. With the $16\frac{2}{3}$ frames per second system, the shutter has a single opaque sector of 120° and is transparent for the remaining 240° . Such an unsymmetrical shutter would set up too much vibration if it were made out of metal in the conventional way. For this reason, the shutter was made from a 5-inch diameter Perspex disc with a 120° black painted sector. The disc was bored out to fit the original shutter assembly. In the finished machine, the shutter rotates just in front of the projection lens.

To provide the 1,000 r.p.m. drive to the projector shaft, a 1,500 r.p.m. synchronous motor was bolted to the main chassis and coupled to the projector shaft via a toothed belt drive giving a 3:2 step down ratio. The particular motor used was rated at 1/75 h.p. which was

more than adequate for the job.

To preserve the standard 28 frame sound-to-picture separation, the magnetic recording head has to be mounted at the point occupied by the optical sound focusing unit on the original machine. A number of mounting arrangements were tried but the one finally adopted was the simplest. The head was bolted on the main plate of the machine with two screws. A rib of metal on the back of the head enables azimuth adjustment to be made by differentially tightening these screws. Positional adjustment is facilitated by having large clearances between the fixing screws and the holes in the fixing lugs of the head. Correct positioning of the head is critical, because of the unfavourable wrap angle inherent in this arrangement where the magnetic stripe is on the convex side of the film. The flexibility in the system is provided by the film, which can bend under the pressure of the head as it is not supported





Left: The erase head mounted on the projector.

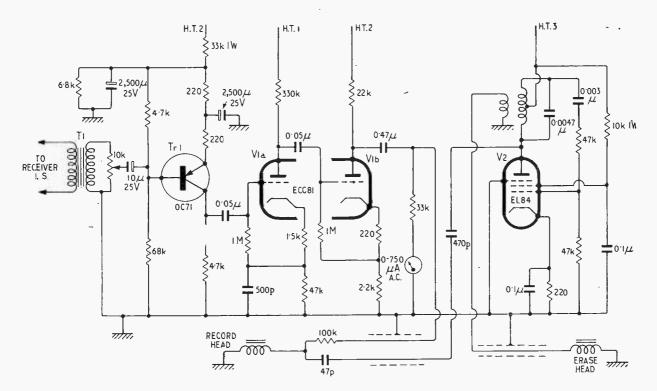


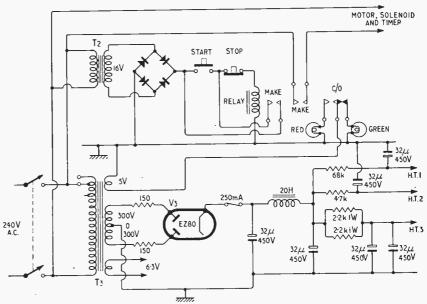
Fig. 3. (Above) Amplifier circuit for sound recording, with (right) the power supply and control unit.

by the sound drum in the region of the stripe. The recording head used was a Reuter bottom track head obtained from the surplus market.

The obvious place to mount the erase head is immediately above the entry rollers. The main problem here is that if the erase head assembly is not to foul the largest spools, there is not much room to get everything in. After one or two attempts, the design adopted was as shown in Fig. 2. All parts were made from scrap metal. The two main guides were formed by filing 16-mm wide slots in 4-inch diameter steel rod. The entry guides were filed into suitable shapes from steel strip material. All the guides were case hardened.

Light-proof box and trolley.—It was required that the recorder should be suitable for use with a conventional television receiver. Accordingly, the machine was built as a self-contained unit, the only connection between it and the receiver being a lead carrying the sound signal from the loudspeaker terminals. The projector is housed in a light-proof box which is mounted on a trolley containing the amplifier and control circuitry.

The light-proof box was made from seven-ply ply-wood and measures $30in \times 30in \times 12in$. With these dimensions, no limitation on spool size is imposed by




the box. The whole of one side of the box forms the door. When closed, the door is held by four bolts against a wooden fillet which runs round the inside of the box. The inside of the box is painted matt black to absorb any light that does get in. The optical connection between the lens and the outside of the box is made by a 3-inch diameter brass tube mounted in the front surface of the box. This is stopped down at the projector end to about 1½in diameter by an annular brass ring soldered into the end of the tube. The required diameter of the tube is a function of the focal length of

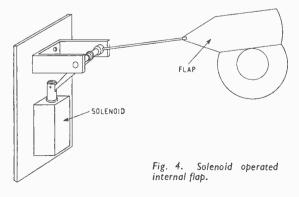
the projector lens, three inches being suitable for a 50-mm lens. For shorter focal lengths, the machine has to stand closer to the set and the tube diameter would have to be increased correspondingly.


The trolley was constructed using square section hardwood for the framework and hardboard for the surfacing. To give the whole machine stability, the trolley was made wider at the bottom (24in) than at the top (12in). It was fitted with castors and also retractable rubber feet which can be screwed down to take the weight of the machine off the castors and so prevent it from moving. The height of the trolley was chosen to bring the optical axis of the projector in line with the centre of the television screen.

Amplifier and control circuitry.—The amplifier chassis fits into an aperture in the sloping surface of the trolley, immediately below the door on the box. The complexity or otherwise of this unit is really a matter of personal preference. The techniques for recording on the magnetic stripe from the circuit design point of view do not differ appreciably from conventional tape recording practice. The circuit diagram of the unit used by the author is shown in Fig. 3. Tr 1 is a straight amplifier. VI (a) provides top lift by frequency dependent degeneration in its cathode circuit. V1 (b) is the output stage and V2 is the bias and erase oscillator. One or two points might be noted. T, is necessary to provide isolation from the live chassis of the television receiver. The sensitivity of the amplifier is about 100 mV for full stripe modulation, which is approximately the voltage across a 3-ohm speaker at normal listening levels. To mini-



Details of projector mechanism.





Rear of amplifier chassis.

mize attenuation of the high audio frequencies due to the capacitance of the interconnecting cable, the network for mixing the bias and audio signals is mounted on the projector. No significance should be attached to the range of the signal level meter; it was used because it was available. As shown on the diagram, the motor is controlled by a push-button operated relay.

Setting-up procedures.—The testing of the sound recording channel does not involve techniques which are different in principle from those applying to conventional magnetic recording and will not be further discussed.

A point that must not be overlooked is the phasing of the claw mechanism with respect to the shutter, which must mask the lens during the whole of the pull-down period.

To adjust the focusing of the projector, a scrap length of processed 16-mm film is put in the gate with the emulsion side facing the lens. Using a temporary light source, an image of the film is displayed on the surface of the television tube. The position of the machine is then adjusted until the picture completely fills the screen. The framing knob on the projector provides a certain amount of up and down adjustment. Focusing is then adjusted to give as sharp a picture as possible on the screen. By dismantling the focusing assembly and replacing it with a set screw, it is possible to lock the focusing. This adjustment only has to be done once. Thereafter, it is a matter of positioning the machine so that it is squarely facing the television screen and is the correct distance away from it.

Loading the machine with film in total darkness is an interesting exercise. One has to ensure that the film is the right way round with the emulsion, stripe and sprocket holes where they should be. After lacing up has been completed, the-film is inched through the machine making sure that the loops are adequate and that the film is securely in the gate. When it is felt (literally) that everything is in order, the door is shut and secured by the fixing bolts.

Rangefinder, shutter and timer.—One or two items which make the machine easier to use will now be described. When setting up the machine for recording,

it is possible to position it with the aid of a tape measure.

Care must be taken to ensure that it is pointing directly at the television screen. If the machine has to be moved out of the way when it is not in use, this setting-up procedure can become tiresome. By the use of a split-image rangefinder mounted on the top of the box, the machine can be moved quickly into position.

When the machine is not in use, light is kept out of the box by an external flap which covers the end of the brass tube. Although it is possible to remove the flap at the same time as starting the machine, this is rather cumbersome. For this reason, a solenoid operated internal flap was also fitted. This covers the other end of the brass tube when the machine is at rest. The solenoid is connected in parallel with the motor and uncovers the end of the tube while the motor is running. The arrangement is shown in Fig. 4.

When making a number of short exposures on a long film, it is desirable to know at any time how much film remains to be exposed. As an alternative to using a stopwatch and keeping notes, it is convenient to mount on the machine an electric timer which is wired in parallel with the motor. By setting the timer after loading the

film, one can always see at a glance how much recording time remains.

Operational experience.—Results obtained during the short time for which the machine has been in operation have been quite encouraging. Initial exposures were made on Tri-X reversal film (about 200 A.S.A.) which proved rather too fast. It is possible to reduce the exposure by placing a piece of card with a hole in it in front of the lens. By stopping down by two stops, satisfactory exposures were obtained. More recently, Plus-X reversal film has been used which is more suitable as it is slower and has a finer grain structure. As always with cine work, running costs are high. With professional processing, it works out at about 15 shillings per minute. The cost of the whole machine was about £70, although no doubt this figure could be improved upon by adopting a less elaborate design.

REFERENCE

"Television Recording," by D. A. Smith, Wireless World, August 1949, pp. 305-306.

TONE-OPERATED SWITCH

USING SIMPLE TWIN-T TUNED A.F. CIRCUIT

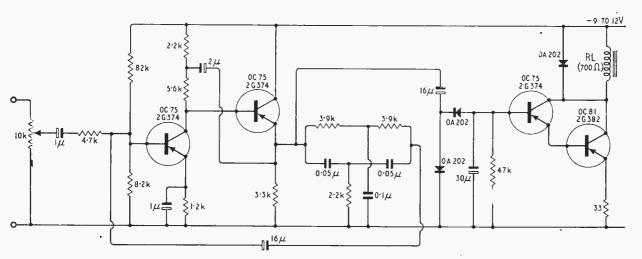
THE circuit shown may be used for applications requiring remote control by a direct sound link, or by modulated ultrasound or light. The circuit is frequency selective, being tuned to about $800\,\mathrm{c/s}$, but other frequencies can be used, provided the twin-T components are altered. Selectivity is provided by a twin-T filter included in a feedback loop. Bootstrapping is used to increase first stage voltage gain, thus giving good Q. The output of the tuned amplifier is rectified and the d.c. component used to actuate a relay. The diode across the relay winding prevents the back e.m.f. from damaging the transistor.

The centre frequency may be altered by changing the twin-T components values according to $f=1/2\pi RC$ but two resistors (3.9k!) in the diagram are restricted to

values between $1.8\,\mathrm{k!2}$ and $8.2\,\mathrm{k!2}$. For frequencies below $100\,\mathrm{c/s}$ the values of coupling and decoupling capacitors must be increased. The rectifier smoothing capacitor may be chosen to give an operating delay, this being about $0.5\,\mathrm{s}$ in the circuit shown. A delay can give some protection against accidental operation by stray tones.

The relay resistance must be greater than $100\,\Omega$, $700\,\Omega$ being used in the prototype, and should pull in with 6 V across it. The emitter resistor is given a value of 1/20th of the coil resistance.

Sensitivity can be increased by reduction of the $4.7 \,\mathrm{k}\Omega$ series resistor at the input, this being included in the original to prevent input impedance falling too low when a number of units were connected in parallel. T. E. E.



Wirelėss World, January 1967

WORLD OF WIRELESS

B.B.C. Men Criticize TV Set Sound Quality

TELEVISION receiver sound reproduction came in for a heavy verbal beating from music critics and B.B.C. music programme producers at a recent seminar on music in television held at the B.B.C. Television Centre, London.

Representing B.R.E.M.A., the set makers' trade association, Mr. M. A. E. Butler said that the manufacturers tried to provide as good sound reproduction as the "cut-throat" market conditions allowed. The recent trend of forward-facing loudspeakers was one improvement. However, he felt that the public was not greatly concerned about the receiver sound channel—picture deficiencies were much more of a problem—and in fact his association had not received any complaints about sound reproduction. A senior B.B.C. television sound engineer then remarked angrily that if the set makers had not received any complaints the B.B.C. certainly had; in fact, the B.B.C. was being unjustly blamed for the poor sound quality. In music programmes much of the

potential enjoyment was in the sound, over which the B.B.C. took a great deal of trouble, but full enjoyment was being denied to the television audience. People simply did not realize how much they were missing because of the deficiencies of their receivers. (Many of the critics present said they used separate television sound tuners and sound reproduction equipment.)

Asked about the possibility of stereophonic sound for television Mr. Butler said he did not consider this an idea worth pursuing and, indeed, he did not see a very big future for stereo on the f.m. sound service.

Humphrey Burton, head of B.B.C. music and arts TV programmes, asked Mr. Butler to convey the criticisms that had been expressed to B.R.E.M.A., in the hope that receivers might be improved in the future. Mr. Butler seemed relieved to escape from a somewhat hostile situation—understandably, for the manufacturers' case was not a very convincing one.

A.A. Radio-telephone Service

ON December 1st the Automobile Association opened their Linkline radio network covering the London-Birmingham section of the M1. This 24-hour service is intended to provide two-way speech communication between the A.A. operations rooms in London and Birmingham and individual motorists. With the six channels at present in use the A.A. estimate that they could cope with 200 users in the area shown on the map.

The transmissions on about 160 Mc/s are spaced 12.5 kc/s apart. The fixed station transmitters, supplied and installed by Pye Telecommunications Ltd., are rated at 25 W r.f. power. The remote stations are linked by G.P.O. landlines to their

(STAFFORD	CHANNEL I
3)	CHANNEL 4
<u> </u>	CHANNEL 6
WOLVERHAMPTON	
STOURBRIDGE	
STOURBRIDGE . TIPE OF	HINKLEY
BIRMINGHAM	
HENLEY-	MARKET HARBOROUGH
WORCESTER NIN-ARDEN	
UPTON ALCESTER WARWICE	K MAS • KETTERING AC
Zerveenam	
DA EVESTIANT DA	VENTRY (NORTHAMPTON
TEWKESBURY	
	NEWPORT PAGNELL
BUCKI	IGHAM (MILE)
	BALDOCK
The map shows the	AYLESBURY
total area covered	LUTON
by the A.A. Linkline	HERTFORD
and the individual	AMERSHAM: 100
	WYCOMBE
THE PROPERTY OF THE PROPERTY O	WINDSOR
the approximate	a) nouronn
position: of the	LONDON C
station and the	WOKING
table gives their	EPSOM FARNINGHAM
trequencies.	ROCHESTER
	WROTHAM HEATH

Station No.	Position	Control Centre	Linkline Channel	Frequen Tx	cy (Mc/s) Rx
1 2 3	Hampstead Crystal Palace Caddington	London	4	160.00	164.45
4 5 6 7 8	Bow Brickhill Cold Ashby Meriden Romsley Hagley Road.	Birmingham	6 1	160.1625 159.95 160.00	164.6625 164.45 164.5

control centres. The rental fee for the car radio-telephone equipment, licence fees, servicing and all radio calls is £180.

Aurorae Studied by Rocket Soundings

PAYLOADS in a series of sounding rocket launchings from the new ESRO range at Kiruna, Northern Sweden, are designed to investigate the effect of aurorae on the physical properties of electrons and ions such as temperature and density. The site is ideal for the study of auroral phenomena since displays occur most frequently at latitudes of 65-70°. Long nights also aid visual observation of auroral phenomena. The rockets will be tracked by radar and slant-range Doppler measurements and trajectory and scientific data will be sent to ESDAC, the ESRO data centre at Darmstadt, Germany.

One of the experiments, a positive ion measuring probe, is sponsored by Professor R. L. F. Boyd, of University College, London. The object is to measure positive ion concentration in the D and E layers of the ionosphere by means of four negatively-biased probes. (In previous launchings of this experiment the rockets did not reach the expected altitude.) Another experiment, sponsored by the Ionosphere Laboratory, Copenhagen, aims to provide information on electron density profiles and collision frequency by passing radio signals of various frequencies to the ground and observing the Faraday rotation. A different technique for electron density profile determination is used in another experiment by the Ionosphere Institute, Breisach, Germany, using an impedance probe in a similar manner to an earlier experiment. Cosmic ray proton flux and far ultra-violet spectra will also be recorded.

Wireless World, January 1967

Radio Show cancelled

ONCE again the London Radio & Television Show has died in embryo. Plans for the 1967 trade and public show made by Industrial & Trade Fairs, last year's organizers, have been abandoned because of lack of support from the domestic

equipment side of the industry.

Some are asking "have we seen the last radio/television show in London or will it now be biennial?" This remains to be seen. However, plans have been made to enlarge the radio communications exhibition sponsored by the R.S.G.B. and we may see some domestic equipment manufacturers taking space at that show which is to be held in one of the Horticultural Society's Halls, Westminster, in September. If so the radio show will have completed a circle, for it was here that the first one was held in 1922!

Communications on tap at home

THE idea that the homes of the future will all have a "communications" supply, laid on with the water, the gas, the electricity and other familiar services, is obviously getting nearer to reality. Mr. Edward Short, the P.M.G., revealed in the House of Commons that the Post Office is already costing a scheme for fitting houses with a single cable that will serve for sound broadcasting, television, telephone, the reading of meters "and so on" (perhaps computing power?). He said it will be tried out in a new town in the near future, but could not give a firm date.

Rugby Refurbished

A DECISION by the Post Office to increase the radiated power, and enhance the capability of the 40-year-old v.l.f. transmitter at Rugby radio station has resulted in a doubling of both radiated power and signalling speed. The Post Office Engineering Department has redesigned and rebuilt this transmitter, which with its famous call-sign GBR is used for world-wide communication with British ships, and for broadcasting Greenwich time signals throughout the day.

The 18 water-cooled valves previously employed have been replaced by three vapour-cooled amplifier valves for use singly or in combination. The modulator circuitry has been redesigned so that frequency shift, as well as c.w. signals can be generated at speeds up to 72 bauds (a speed of 100 bauds was attained during a recent test). The output power from the GBR transmitter, is 450 to 500 kW, and the radiated power is 60 kW at 16 kc/s (18,750 metres). With carrier frequency stability of 5 parts in 10¹⁰ (and an eventual stability of 1 part in 10¹⁰ when an atomic frequency standard such as a rubidium gas-cell is installed), this transmitter resumes its place as an international standard of time and frequency.

I.E.E. New Grades of Membership

CHANGES, foreshadowed some months ago, in the membership structure of the Institution of Electrical Engineers were introduced on December 1st. The new corporate membership structure is now Honorary Fellow (Hon.F.I.E.E.) formerly honorary member, Fellow (F.I.E.E.) formerly member, Member (M.I.E.E.) formerly associate member. A new non-corporate class of Associate Members combining existing graduates and associates has been formed, admission to which is by satisfying the examination regulations. A further new class of non-corporate membership for those interested in "the learned society activities" of the Institution but not eligible for any other class has been introduced and will be known as Associates.

S.D.I. Schemes to be Co-ordinated

LATELY discussions have taken place between representatives of the Royal Society, the Office for Scientific and Technical Information, the National Electronics Research Council, the Institution of Electrical Engineers, the Institution of Electronic and Radio Engineers and other bodies concerning the co-ordination of existing and projected mechanized information retrieval systems.

On the recommendation of Lord Mountbatten, the chairman of N.E.R.C. and initiator of the Council's project on Selective Dissemination of Information (S.D.I.) it has been agreed that the I.E.E. should administer the scheme in view of the projected information activities of the Institution. This arrangement will allow for the closest co-ordination between the S.D.I. project and the proposed scheme for computer production of Science Abstracts by the I.E.E., and subsequently a computer-based information retrieval system.

R.A.E. and University Collaboration.—An agreement has been concluded between the Royal Aircraft Establishment and the University of Southampton for collaboration in teaching, planning and research involving many of the departments in the Faculty of Engineering and Applied Science. A number of scientists from the R.A.E. are to be co-opted to the University staff and receive honorary titles.

R.I.C.-B.R.E.M.A. Merger?—With the retirement of Mr. R. Kelf-Cohen, director and secretary of the Radio Industry Council the council is moving on January 1st to the headquarters of the British Radio Equipment Manufacturers' Association at 49 Russell Square, London, W.C.I. Mr. Sydney E. Allchurch is to combine his present duties as director of B.R.E.M.A. with those of director and secretary of the R.I.C.

Mullard Gold Medal.-Professor P. M. S. Blackett, the president, announced at the anniversary meeting of the Royal Society that Mullard had provided a capital sum of £20,000 to provide each year a gold medal "for achievements directly relevant to the progress of the British economy." The recipient of the medal, to be awarded for the first time next November, will also receive £1,000.

Bournemouth College of Technology is starting two 20week part-time day and evening courses on colour television servicing in January. Each course, which meets the requirements for the City & Guild and R.T.E.B. examination, will consist of $7\frac{1}{2}$ hours study per week (one afternoon and one evening). The fee is £2 4s.

A course of nine lectures on Television Systems will be given in the Department of Electrical Engineering of the University of Aston, Birmingham, on Thursday mornings commencing on January 19th. The syllabus will include design, installation and servicing of television receivers (including colour), camera and studio equipment, transmitter design and international standards.

"Operational Weather Satellites."—The transmission frequencies of NIMBUS 2 and ESSA 2 were unfortunately transposed on p. 592 of the December issue. NIMBUS radiates on 136.95 Mc/s and ESSA on 137.5 Mc/s. Also the number of turns for the helix receiving aerial was not given; it is eight.

"Guide to Broadcasting Stations"

OPERATING frequencies and power of all authorized and unauthorized long- and medium-wave broadcasting stations in Europe are given in the fifteenth edition of "Guide to Broadcasting Stations". Stations are listed both geographically and in order of frequency. In the lists covering the world's short-wave transmitters there are nearly 4,000 entries.

New to this edition are the sections devoted to a selection of the more powerful European television and v.h.f. sound broadcasting stations. In both of these lists all British stations are included. The information on the television stations includes the standard used by each country

The 136-page book was compiled by the staff of Wireless World from information received from various sources and checked against the B.B.C's Tatsfield station's measurements and E.B.U. lists. It costs 6s (postage 9d).

PERSONALITIES

J. A. Ratcliffe, C.B., C.B.E., F.R.S., formerly director of the Science Research Council's Radio and Space Research Station at Slough, has received one of the Royal Society's three Royal Medals for the current year "for his distinguished studies in the ionosphere and on the propagation of radio waves." Mr. Ratcliffe, who is this year's president of the I.E.E., recently received the Institution's Faraday Medal.

P. H. Spagnoletti, O.B.E., B.A., M.I.E.E., director of business development for Standard Telephones and Cables Ltd., has succeeded J. Bell, B.Sc., F.Inst.P., as chairman of the Electronic Valve and Semi-Conductor Manufacturers' Association. Mr. Bell, who had not completed his term of office as chairman of VASCA, resigned because he recently relinquished his position as managing director of the M-O Valve Company and has become managing director of the aerospace and defence division of G.E.C. (Electronics) Ltd.

Edmund E. Webster, M.I.E.R.E., formerly group director of the Components Group of the Plessey Company, has become managing director of the Cambridge Instrument Company Ltd. in succession to the joint managing directors, L. F. Cooke and W. E. Lamb, who are both nearing retirement age. Mr. Cooke and Mr. Lamb remain directors. Mr. Webster, who is 57, started his career with Marconi Marine and after war service in the Air and Supply Ministries joined Plessey in 1950 as chief inspector of the Swindon region.

John Spencer Wills, who has been chairman and managing director of Rediffusion Ltd. since 1947, has relinquished the managing directorship but remains as chairman. Paul Adorian, F.C.G.I., M.I.E.E., M.I.E.R.E., who joined the company as a development

engineer in 1932, has been appointed managing director. He is also managing director of its associated company, Rediffusion Ltd. Mr. Adorian, who entered the industry as a student engineer with Standard Telephones and Cables, has successively been assistant chief engineer, chief engineer and deputy managing director of Rediffusion Ltd. In 1956 he became a founder director of Associated Rediffusion Ltd., and since that year has been managing director of that company and of its successor, Rediffusion Television Ltd. He is also chairman of Redifon and of Redifon-Astrodata.

Maurice Exwood, M.I.E.R.E., who has become deputy managing director of Rediffusion Ltd., joined the staff of a relay company operating in Nottingham as chief engineer in 1933. Two years later that company became a member of the Rediffusion Group. In 1954 he organized a new company, Rediffusion Vision Ltd., which now manufactures the television receivers rented and sold by Rediffusion. He subsequently became managing director, and is now also chairman, of that company and on the boards of a number of other companies in the group.

T. A. Cross, M.I.E.R.E., managing director of Redifon Ltd. for the past four years, has been appointed to the board of Rediffusion Ltd. which he joined as a linesman in 1929. He was manager and chief engineer of the South Wales Rediffusion Service Company at the age of 24. In 1946 Mr. Cross was appointed general manager and chief engineer of the Rediffusion operation in Trinidad, where he was responsible for setting up Radio Trinidad and re-organizing the wired distribution service on the island. In 1953 he went to Canada and until 1962 he was the senior executive of the Rediffusion Group in Canada.

Professor Emrys Williams, B.Eng., Ph.D., M.I.E.E., has been elected president of the Institution of Electronic & Radio Engineers for 1967. A graduate of Liverpool University, he received his doctorate for research in electroacoustics, and after a few years in the Research Laboratories of the G.E.C. started his academic career in 1937 at Kings College, Newcastle-upon-Tyne. Ten years later he was appointed to the chair of electrical engineering at the University College of N. Wales, Bangor. Since 1954 he has occupied the first chair of electrical engineering at the University College of South Wales and Monmouthshire in Cardiff.

Robert C. G. Williams, Ph.D., B.Sc. (Eng.), D.I.C., A.C.G.I., M.I.E.E., chief engineer of Philips Electronic & Associated Industries Ltd., has been appointed chairman of the council of the Institution of Electrical and Electronics Technician Engineers.

Bernard J. O'Kane, Ph.D., B.Eng., A.M.I.E.E., general manager (electronics) of the Marconi Company, is the 1966/67 president of the European Organization for Civil Aviation Electronics (EUROCAE). Dr. O'Kane was one of the architects of this organization, which was formed in 1963 to provide a co-ordinating body for European manufacturers and users of aviation electronics, and he has been chairman of the steering committee since its inception. Dr. O'Kane, who is 54 and a graduate of Liverpool University, was on the staff of the G.E.C. Research Laboratories from 1931 to 1947 although he was seconded to the Telecommunications Research Establishment at Malvern for the major part of the war. In 1947 he became chief engineer of International Aeradio Ltd., and five years later he joined the Marconi Company as chief air radio engineer. In 1965 he was appointed to his present position.



Paul Adorian



Maurice Exwood



T. A. Cross



Dr. B. J. O'Kane

WIRELESS WORLD, JANUARY 1967

Eric Wolfendale, B.Sc.(Eng.), M.I.E.E., has been appointed deputy managing director of Racal Research Ltd. He was formerly technical director of the company. Mr. Wolfendale was head of the Mullard Semiconductor Measurement and Application Laboratory at Southampton until 1962, when he went to Kenya to join the staff of the Royal College, Nairobi. He returned to the U.K. to join Racal last year.

John G. Scott, B.Sc., A.M.I.E.E., has been appointed to the board of Electrosil Ltd., of Sunderland, as technical director. He joined the company in June as engineering manager, having previously been technical manager of Hughes International (U.K.) Ltd. A graduate of St. Andrew's University he was for nine years with Ferranti Ltd., Edinburgh, where he worked on the development of advanced airborne radar systems.

J. M. Carson has rejoined the Marconi International Marine Company as acoustical consultant to its Elettra Sound Systems division, which will shortly be leaving the Marconi Marine headquarters at Chelmsford to occupy separate premises some ten miles away at The Causeway, Maldon, Essex. Mr. Carson began his career with Marconi Marine and was a seagoing radio officer for nine years until 1927 when he joined the staff of the Radio Technical College, Hammersmith, as senior lecturer. He later entered the film industry in which he has since specialized in architectural acoustics and electro-acoustical engineering.

L. W. Owers, Grad.I.E.R.E., has been appointed manager of the Mullard Education Service, in succession to K. E. J. Bowden who has left the company to join the staff at the Northern Polytechnic, London. Mr. Owers was previously a training engineer with Taylor Instrument Companies (Europe) Ltd. and before that was an instructor at the R.E.M.E. School of Electronic Engineering at Aborfield, Berks.

Philip A. L. Harris, B.Sc., A.M.I.E.E., has been appointed marketing manager of S.T.C. Semiconductors Ltd., of Footscray, Kent, the company formed earlier in 1966 to integrate the various semiconductor interests of Standard Telephones and Cables. He recently joined the company from the Industrial Markets Division of Mullard Ltd., where he was responsible for marketing components to the computer industry.

H. Andrewes, O.B.E., M.I.E.E., who in 1964 retired from the Dubilier Condenser Company where he was for many years in charge of the Technical Sales Department, is now acting as a consulting engineer. His home address is 18 Sheldon Avenue, Highgate, London, N.6.

F. D. Roberts, B.Sc., A.M.I.E.E., was recently appointed to the board of Coubro & Scrutton (Holdings) Ltd., and will be responsible for technical policy and management of the group, which includes Associated Aerials Ltd., A. N. Clark, Ltd. (who specialize in telescopic masts) and R.T. Masts Ltd. He becomes managing-director of Coubro &



F. D. Roberts

Scrutton Ltd., and joins the board of directors of the other members of the group. Mr. Roberts entered industry as a graduate trainee with S.T.C. and spent ten years at their New Southgate works before joining Coubro & Scrutton Ltd:

Keith E. Harris, and Desmond A. Malden, Grad.I.E.R.E., were recently appointed to the board of directors of Keyswitch Relays Ltd. Mr. Harris joined Keyswitch in 1961 and was appointed sales manager the following year. He was at one time a technical officer in the Post Office Engineering Department and later in the telecommunications department of Beaverbrook Newspapers. Mr. Malden joined Keyswitch as technical manager in 1960, also from the telecommunications department of Beaverbrook Newspapers. He was a radio officer with the International Marine Radio Company during the war, after which he was appointed resident engineer in Bombay.

Five radio physicists and engineers are among 29 Government research scientists who have recently been awarded "special merit" promotion. The object of the promotions—"to grades which are broadly comparable to the rank of university professor or reader"—is to allow the scientists to continue their research work without the administrative responsibility normally associated with their new grades. The recipients are:—

J. S. Hey, M.B.E., D.Sc., who is promoted to chief scientific officer. After graduating in physics at Manchester University he joined the Army Operational Research Group of which he became head. In 1952 he joined the Royal Radar Establishment and devised the first large radio-telescope in this

country capable of operating down to centimetric wavelengths.

G. F. Clarke, O B.E., B.Sc., who graduated at Birmingham and spent ten years in electronic research in industry before joining the Scientific Civil Service in the then Air Defence Experimental Establishment in 1938, is promoted to deputy chief scientific officer. During the war he worked initially on Army radar and then the problems of control and guidance of guided weapons. Since the end of the war he has been at R.A.E., Farnborough.

Elizabeth A. Killick, B.Sc., of the Admiralty Surface Weapons Establishment, who works on microwave aerials for radar and radio, is promoted senior principal scientific officer.

W. T. Duerdoth, B.Sc.(Eng.), A.M.I.E.E., and D. L. Richards, B.Sc.(Eng.), A.M.I.E.E., of the Post Office Research Station, Dollis Hill, are promoted staff engineers. Mr. Duerdoth was with the team which initially worked on the development of electronic telephone exchanges and more recently has been concerned with integrated switching and transmission systems for digital telephony using p.c.m. Mr. Richards has also been working on pulse code modulation and satellite communication systems.

OBITUARY

Rear-Admiral Sir Philip Clarke, K.B.E., C.B., D.S.O., director of the Naval Electrical Department, Admiralty, from 1951 to 1955, died on November 13th aged 67. Sir Philip, who entered the Royal Navy as a cadet in 1911, was president of the British Institution of Radio Engineers (now I.E.R.E.) from 1954 to 1956.

Eric K. Cole, C.B.E., Hon M.I.E.R.E., who was the founder of the Ekco organization, died on November 18th at the age of 65. Mr. Cole started the company bearing his name in Southendon-Sea, Essex, in 1922 and was chairman and managing director when it was merged with the Pye organization in 1960. He then became deputy chairman of British Electronics Industries Ltd. the joint holding company. He resigned a year later and in 1962 joined Robinson Rentals as advisory chairman but two years later resigned.

Fritz Langford-Smith, B.Sc., B.E., well-known author of the "Radio Designer's Handbook," has died in Sydney aged 62. He came to England from Australia towards the end of 1956 and became chief of the technical publications department of the English Electric Valve Co. He returned to Australia because of ill health in 1963. Prior to coming to this country, Mr. Langford-Smith, who graduated at Sydney University, was with Amalgamated Wireless (Australasia) from 1932 and was for some time engineer-in-charge of the company's valve laboratory.

NEWS FROM INDUSTRY

ANGLO-PORTUGUESE TELEPHONE LINK

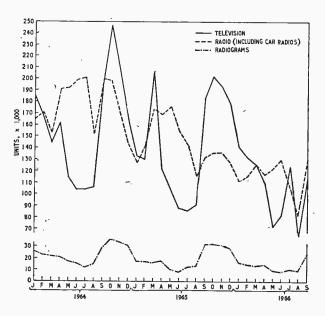
DEEP-SEA solid-state repeaters are to be used with an S.T.C. submarine cable which has been chosen by the Post Office for a telephone link between Great Britain and Portugal. This contract for a 1,000-mile-long telephone cable system is worth £4.25M to Standard Telephones & Cables Ltd. It will be laid between Kennick Sands (near the Lizard in Cornwall) and Sesimbra (20 miles from Lisbon) by the G.P.O. in collaboration with the Companhia Portugesa Radio N arconi. The best possible speech quality is achieved by the use of special equalization techniques. The solid-state repeaters will be laid at 7½-nautical-mile intervals, 133 of these being required. A total of 480 simultaneous telephone channels (4 kc/s) will be carried by the cable. The cable at the shore ends will be heavily armoured type for about 300 miles, the other 700 miles of cable being Post Office Mk. II lightweight 0.99 in. Ten equalizers will be spliced into the cable at various points to achieve optimum transmission quality.

RACAL TO MAKE OWN INTEGRATED CIRCUITS

THE next Racal communications receiver using the Wadley technique, for which the makers are well known, will almost certainly be an integrated-circuit type. The firm are setting up a new group, Racal S.I.C. Division, at their research centre in Tewkesbury, Glos., to investigate the design and manufacture of special i.cs for use "in the first instance" in communications equipment and digital instrumentation. The idea is to establish, in the current jar-gon. an "in-house facility" for making the small quantities of special i.cs that would be uneconomic for semiconductor device manufacturers to produce for them. At the same time Racal expect that they will be using a large proportion of standard i.cs. They also envisage the future use of large-scale integration in equipment manufacture. Incidentally, Racal Communications Ltd. received during the eight-week period up to 5th December a record of export orders for communications equipment valued at "well over £1M."

U.K. RECEIVER DISTRIBUTION

The graph shows the number of sets distributed by manufacturers over the past three years. The monthly figures were supplied by the British Radio Equipment Manufacturers' Association.



Evaluation of Ferranti military lightweight navigators is to be carried out during their installation in a B.O.A.C. Boeing 707 freignter flying between London and North America. A succession of these navigators will undergo trials so that data relating to systems performance and assessment of their long range ferry capabilities can be obtained. They will provide latitude and longitude readouts only during these trials. The four gimbal, all attitude inertial platform carries single-axis rate integrating floating gyroscopes, and three single-axis, force-feedback accelerometers. Later in 1967, a civil version, the FE 700, and a Ferranti Argus 400 digital computer will be installed in a B.O.A.C. VC-10. This integrated digital inertial navigation system provides the extensive navigation, steering, and fix monitoring information necessary for global operation. After all tests have been concluded both on this and other competitive navigational systems, it is expected that B.O.A.C. will select equipment that will be installed in its jet transport fleet in 1968.

Add-a-Vision, the electronic view-finder for a 35 mm film camera introduced by the Livingston Group a few months ago (see March 1966 issue, p. 142) is to be produced for 16 mm cameras. An order for the first three production models has been received from A.B.C. Television Network, New York. Add-a-Vision provides not only a 7-in picture for the camera man instead of the small one by the conventional optical viewfinder, but also by display monitors enables the director and producer to watch scenes as they are being shot.

Correction.—Since Racal's advertisement on p. 45 in this issue went to press it has been pointed out that the figure of 10 MHz is quoted instead of "15".

The recently occupied headquarters of the Livingston Group at Greycaines Estate, North Watford, Herts, were officially opened by J. H. H. Merriman, deputy engineer-in-chief of the Post Office, on November 16th. The group, which now consists of nine companies, operates a printed circuit factory in Bognor Regis, a film and recording studio in Barnet and a cabinet factory in Southall in addition to the new headquarters and factory building.

Pocket radiotelephones for ten thousand policemen will be supplied by Pye Telecommunications Ltd. of Cambridge under a second Home Office contract worth £500,000. Systems using the Pocketfone were installed in London and Glasgow about 18 months ago and have proved satisfactory to both police and Home Office authorities.

Motorola Semiconductor Products Inc. has appointed a second U.K. distributor—Semicomps Ltd., of 78 Stephyns Chambers, Bank Close, Hemel Hempstead, 'Herts (telephone 52318). The company is newly formed and its directors are T. A. Williams and C. M. Yandell. (The other Motorola semiconductor distributor is Celdis Ltd.)

A manufacturing licence agreement has been signed by Photain Controls Ltd., of Leatherhead, Surrey, and Sanken Electric Co. Ltd., of Tokyo, Japan. The agreement will permit Photain Controls to manufacture the Sanken range of solid-state inverters, converters and power supply units. These will be manufactured to a basic design employing U.K. components, and to suit U.K. requirements. The range of inverters and converters has capacities of from 100 VA to 5 kVA. The power supplies vary from 500 mA to 15 A with a range of high and low voltage outputs.

I.Cs in Communications Equipment

USING EXISTING INTEGRATED-CIRCUIT LOGIC UNITS AND OPERATIONAL AMPLIFIERS

By P. J. FORREST,* A.M.I.E.R.E.

Integrated circuit research and development effort has so far been mainly concentrated on the realization of complex digital systems. The techniques evolved permit dramatic improvements in equipment reliability, reduction in volume and reduction in power consumption. Most of all, they allow rigid control of equipment design and repeatability in production. Only recently have attempts been made to apply these circuit techniques to the solution of circuit problems in communications equipments and this article attempts to show how this may be done.

THE basic design requirements of any future communications equipment will be small size and weight, high reliability in severe environments and complex function. These can be realised only by intensive use of silicon integrated and film circuits. The s.i.c. content of such an equipment can be readily broken down into three distinct groups (with a few exceptions):

Operational amplifiers Wide-band amplifiers Digital devices.

The principle of the operational amplifier has been widely publicised recently with the advent of s.i.c. versions. Basically it is a d.c. differential-input amplifier with, ideally, infinite input impedance, zero output impedance and infinite bandwidth and gain. Practically, Z_{in} is typically $100 \text{k}\Omega$, Z_{out} is 100 ohms, bandwidth is 1-10 Mc/s and gain (open-loop) is 70-90 dB.

These amplifiers are offered as single monolithic devices in either TO-5 or flat packages. The circuit functions in which these devices are used are determined by the external feedback conditions applied, so it is necessary to determine the transfer function only—gain being

CERAMIC CHIP OPERATIONAL AMPLIFIER

1/2 in

SCREEN-PRINTED SCREEN-PRINTED RESISTORS

Fig. 1. Film circuit wi h printed passive components and a standard integrated-circuit amplifier.

provided from the device. Amplifiers, filters, oscillators and triggers are all realised using this approach. Many sophisticated devices are now advertised, with equally sophisticated price tags, but it has been found that most circuit requirements can be satisfied by fairly straightforward amplifiers which are easier to handle and comparatively inexpensive. Applications will be given later.

The wide-band amplifiers² are employed in i.f. strips, and have bandwidths of typically 10-90 Mc/s. Each monolithic chip gives about 25 dB-30 dB of current gain and has a built-in a.g.c. facility.

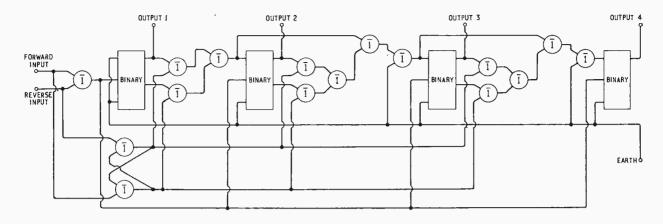
Digital devices can be introduced to realise some functions that would otherwise require discrete linear components. This approach takes maximum advantage of the high packing density attainable and eliminates many of the problems inherent in linear circuit design. The complexity of the circuitry is increased, but the control of the design is simplified, as is the physical and mechanical design of the resulting hardware.

Several factors influence the construction of the equipment. High reliability dictates, among ather things, the reduction to a minimum of interconnections and moving parts (including fans, relays, mechanical controls and moving tunable elements).

Discrete components, to be compatible with the s.i.cs, need to be not only as small as possible, but of minimum practicable height. This indicates the use of film circuits, and, at the moment, screen printing of resistors and interconnections allows the highest packing density (in a ratio of about 4:1 to that given by evaporated films). Ceramic (alumina) is at present the best material for the basic substrate, permitting screen printing of resistors and interconnections and (see Fig. 1) the mounting of the s.i.cs. As well as being a good electrical insulator, it has comparatively good heat conducting properties, approaching those of metals. It is comparatively cheap, can take circuits on both sides with the provision of through-holes and is readily available.

The s.i.cs are, ideally, mounted in flat packs. The equipment circuitry is of a complex nature, so that subdivision into modules is required. Servicing time has to be minimised, so, taking advantage of the greatly reduced component failure rate, throw-away item value can be increased. Potting of modules is undertaken on this basis, further increasing inherent reliability. The

^{*}Plessey Company Ltd.



OUTPUTS		2	3	4
ı	0	0	0	0
2	- 1	0	0 0	0000000
2 3 4 5 6 7 8	0	1	0	0
4	1	1	0	0
5	0	0	1.	0
6	0 - 0 - 0	0		0
7	0	1.		. 0
θ	1 (1		0
9	0	0	0	- 1
10	1	0	0 0	- 1
- 11	0		0	- 1
12	0 0	- 1	0	- 1
13	0	0	1	- 1
14	-1		1	1
15 .	0	!	-1	-1
16		ı	_1_	-1

Fig. 2. Schematic of reversible counter (above), with table (left) showing successive binary patterns from outputs 1, 2, 3 and 4.

method of interconnection varies according to the particular requirement. Where devices are to be attached to ceramic, re-flow soldering is deemed best. For printed-phenolic resin board, welding is used. The metallisation in this case is a cupro-nickel, permitting soldering as well, if required. Where the sub-modules mate to their mother board, wire wrapping can be used and film-wire forms make the inter-module connections. Heat dissipation will be by conduction to the outer case, thence by convection and radiation.

Circuit functions using s.i.cs

The communications equipment designer is primarily concerned with analogue circuit problems. Integrated circuits now permit many of the solutions to these problems to take novel forms, and they also comply with the more stringent specification requirements. Digital methods can now be employed to carry out signal processing, taking advantage of two-state circuits that operate at very low powers and are capable of being compressed into a few chips of silicon. There are requirements for digital-to-analogue and analogue-to-digital conversion, but in most instances these can be supplied by monolithic s.i.c. operational amplifiers.

Control circuits.—The digital-to-analogue conversion requirement can be met using binary counters and summing amplifiers. This method is applied in the digital frequency synthesis system, where a frequency error is represented by a train of pulses derived from a series of digital dividers and a reference signal frequency. Fixing the tuning characteristics of any tunable circuits thus requires no moving parts and but a single crystal. Although this principle has been appreciated for many

years, only since the advent of s.i.cs has it become a practical proposition³.

Fig. 2 shows a four-stage reversible counter capable of operating in sixteen states. A five-stage counter would have thirty-two states and so on. The information appearing on one or other of the input lines as a number of pulses represents the sense and amplitude of the error. The binary outputs, fed to a summing amplifier, produce a staircase voltage, capable of moving in 16 steps (for the 4-stage device) in either direction between zero and maximum voltage. If a voltage capable of varying over a range slightly greater than each step is also applied to the summing amplifier, a smooth output is obtained. This output voltage will be fed to the appropriate circuit to remove the error, at which stage the input pulse rate is zero. Thus, a closed-loop servo system is achieved, the pulse input being the coarse, and the ancillary voltage the fine control. Fig. 3 shows a summing circuit using an s.i.c. operational amplifier. The resistors are evaporated nichrome (thin-film) in order to attain the high degree of accuracy necessary for equal voltage steps.

Analogue-to-digital conversion methods can be simplified using s.i.c. operational amplifiers and gates. Fig. 4 shows a closed-loop servo system requiring four or so s.i.c. devices, a number of film resistors and a few discrete capacitors. The whole of this control circuitry can be accommodated in about one cubic inch and the power consumption would be about 1 W. Owing to the high open-loop gain of the amplifiers (about 70-80 dB), a high degree of stability will be maintained.

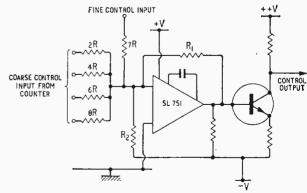


Fig. 3. Summing amplifier for use with Fig. 2 counter. Resistors NR and R_1 and R_2 are evaporated film components.

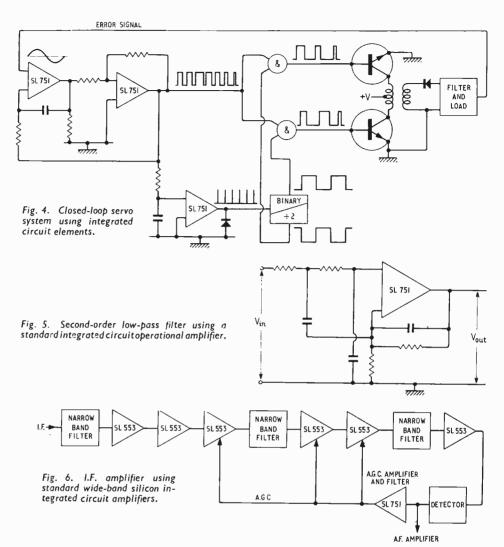
If the input error to the circuit is zero, the output from the squaring amplifier will be a train of pulses of fixed repetition rate and equal markspace ratio. When an error signal is applied, this ratio will change in proportion to the magnitude and direction of the error. A differentiating circuit triggers a binary divider at the same repetition rate as the generator. The complementary outputs from this divider are fed to the two gates, together with the generator output, producing the outputs as shown. The transformed and rectified secondary output is used to eliminate the original error.

By the use of s.i.c. logic elements, interlocked and sequential switching circuitry can be simplified, considerably reduced in volume, and can operate at low power and need no moving parts. It is necessary only to produce the requisite logic levels ("O" or "1") at the appropriate inputs and use the resulting logic level at the terminal points to operate a p-n-p series transistor or n-p-n parallel transistor (for h.t. and earth switching re-(See W.W. spectively). August 1966.) Diodes of

the p-i-n type so operated can be used for switching of r.f. signals, a typical application being common aerial operation in a transmitter/receiver.

Receiver circuits.—Integrated-circuit operational amplifiers ease the design of active filters. Applications for such filters in communications equipments are in a.g.c. amplifiers, a.f. input and output stages and servo loops. As the operational amplifier has a large open-loop gain, high degrees of stability can be achieved by setting the pass-band closed-loop gain fairly low. 1/A will be small, so the gain will be = 1/B. Having set the pass-band gain, the transfer function required to give the specified cut-off frequency, pass-band ripple and degree of attenuation in the stop-band is obtained by solving standard equations and inserting values in the chosen configuration. Fig. 5 shows a second-order low-pass Sallen and Key filter. The pass-band gain and the attenuation characteristic are set by the R and C networks.

In order to achieve high Qs, good Q stability, and the filter characteristics of either high, low or band pass, three series-connected amplifiers can be used. Such a three-stage device with an open-loop gain high enough to achieve Qs of 200 with a high degree of stability is currently being designed on a single silicon chip. Apart



from the easing of design and the improvement in attainable characteristics, such filters would comprise no more than a single s.i.c., some film resistors and, eventually, film capacitors. The whole could thus be made very small—no more than about half a cubic inch.

The appearance of wide-band amplifiers capable of operating up to 120 Mc/s or more has eased considerably the problem of i.f. amplifier design². Such an amplifier, shown in Fig. 6, using six of these devices, has a gain of 110 dB at 50 Mc/s and an a.g.c. capability of about 90 dB. The only other components needed are one load resistor and one 1000 pF coupling capacitor per device. The bandwidth restriction is achieved by the insertion of crystal filters, but tuned stages using printed inductors can be employed equally well

The detector stage can be designed as a monolithic device. A breadboard circuit as shown in Fig. 7, built from three silicon integrated transistors on a single chip and discrete resistors, gives about 1 or 2% distortion from a 100% modulated 50 Mc/s input, with a swing of about 2V peak-to-peak. The diode is a base-to-collector shorted transistor of the same type as the other two.

The a.g.c. amplifier would be an an active filter using an operational amplifier.

Audio frequency amplifiers have been made on single

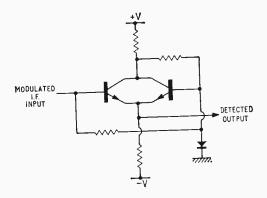


Fig. 7. Possible arrangement for an integrated-circuit detector.

silicon chips, but one of the difficulties has been that of trying to produce good p-n-p integrated transistors of an economical size on the same chip as n-p-ns. There are several methods of producing s.i.c. audio power stages. Complementary pair packs are produced by mounting n-p-n and p-n-p transistors individually and internally connecting them. A system using only n-p-ns can be used to feed a single-ended 50\Omega load and such a device has been bread-boarded. It was capable of giving 300 mW of a.f. power, but suffered from high primary power consumption. The distortion (about 4%) was also higher than could be tolerated. An amplifier is now being developed which will deliver the required 300 mW and is about 50% efficient. It requires, however, a large capacitor on the output.

Integrated circuit methods permit the i.f. amplifier, detector, a.g.c amplifier and a.f. power stage to be designed into a volume of about $2\frac{1}{2}$ -3 cubic inches.

Trends and possible developments

Communications equipments now under development use readily available s.i.c. devices. There are, however, many places where special-purpose design of s.i.c. monolithic circuits is attractive in terms of decreased mechanical complexity and reduction of the number of external interconnections and discrete or film components. Indications are that by so reducing external inter-connections, an improvement in the reliability of the circuit concerned would be achieved. Logic functions are particularly adaptable to this approach. The reversible counter, at present requiring seven or eight separate flat packs, can be made as a single monolithic chip, since only eight connections are required for its function. Logic in the interlock circuitry could be purpose-designed into considerably fewer than the number of devices presently required. Some of the linear functions (the detector and a.f. amplifier for example) can also be designed readily into monolithic form. Already, each decade divider used in a frequency synthesizer, at present comprising about 12 separate s.i.c. devices, is being designed into a single chip, with the ultimate possibility of putting all of the five divider stages into a similar form. This indicates what should be the correct approach to logic system design. The logic function requirement, having been determined, should be bread-boarded using "off-theshelf" devices, such as multiple gates, binaries, and so on, then further designed into the minimum number of distinct packages, the limitations being only the number of input and output loads required.

The optimum size of chip is subject to debate, but something like a 100 thou, square can contain a vast amount of circuitry, particularly with the ever-increasing resolution attainable in the photoetching process allowing smaller and smaller integrated components. A chip of this size could contain about 40-50 transistors and 100k(2) of resistance.

It should be noted that with s.i.cs no further work is required after the circuit has been designed and developed for it to go into large scale production. Once the masks have been made, they are good (within practical limits) for all time. Although the initial costs of design and development of circuits into monolithic form may possibly be higher than designing in discrete component form, they will be absorbed rapidly, even in small quantity production. A requirement for only a thousand or so devices of any one circuit is generally sufficient justification for its design into monolithic form. Each different circuit is purely a variation in two-dimensional geometry—the manufacturing processes are fixed.

New factors in circuit design

The examples considered above show how familiar communications equipment circuit functions can be modified to take advantage of the new techniques available. What was totally impracticable in discrete component form now becomes the optimum solution to many of the problems. There are limitations, of course, but on examination these are found, in many cases, to be advantageous. Low power handling capabilities lead the designer to carry out as much circuit action at low voltage and current levels as possible, only up-rating the power when finally necessary. There are upper frequency limits due to parasitic capacitances inherent in the diffusion processes. The absolute accuracy of values is of the order of only 15-25%, but relative values are much more closely matched. Matching of transistor characteristics on any individual chip is close, eliminating the tedious and often expensive process of attempting to match individual transistors. In many circuit applications, ratios are much more important than absolute values and this feature is now readily available. The same applies to screen printed components, although these can be adjusted after manufacture, which s.i.cs cannot. Evaporated film components (resistors mainly at present) are highly stable and can be very accurately adjusted. They also enjoy very low temperature co-efficients.

Some of the material in this article has resulted from work carried out by engineers under Mr. K. F. Warwick of the Ilford Development Unit, Plessey Company Ltd., Electronics Group. The author wishes to thank them for invaluable assistance given in the preparation of these relevant parts of the article and the directors of the Plessey Company Ltd. for permission to publish it.

REFERENCES

- 1. "SL 700 Series Operational Amplifiers. Issue 2" Semiconductors Ltd. Publication No. S.1201 B.
- 2. "SL 503, A Wideband Amplifier." Semiconductors Ltd. Publication No. S.1210 A.
- 3. "A 28000 Channel Frequency Synthesiser in 10 Cubic Inches," by D. J. Martin. Southampton University Microelectronics Symposium 1965. I.E.E. Conference Publication No. 14.
- 4. "SL 500 series Wideband Amplifiers," Semiconductors Ltd. Publication No. SA1/1209.

CONFERENCES AND EXHIBITIONS

Latest information on events in the U.K. during 1967, is given below. Further details are obtainable from the addresses in parentheses.

LONDON Jan. 23-26 Acoustic Noise and Its Control Savoy Pla	Sept. 27-30 R.S.G.B. Radio Communications Exhibition (P. A. Thorogood, 6 Museum House, Museum St., W.C.1)
(I.E.E., Savoy PI., W.C.2) Feb. 15-16 Technique and Application of Electron Probe Microanalysis (Let P. & Physics 2447 P. Let S. S. W. 1)	Nov. 8-10 M.F., L.F., and V.L.F. Radio Propagation (I.E.E., Savoy Pl., W.C.2)
(Inst. P. & Phys. Soc., 47 Belgrave Sq. S.W.1) Mar. 13-17 Air Traffic Control Systems Engineering (I.E.E., Savoy Pl., W.C.2)	Dec. 5-7 Electrical Methods of Machining and Forming (I.E.E., Savoy Pl., W.C.2) Savoy Place
Mar. 13-17 Earls Cou Medical Engineering & Automation Exhibition (Medea) (Electronic Engineering Assoc., 11 Green St., W.1)	BRISTOL Apr. 11-14 Advances in Computer Control (I.E.E., Savoy Pl., London, W.C.2)
Mar. 14-16 King's Head, Harro Public Address Exhibition (A.P.A.E., 394 Northolt Rd., South Harrow, Middx.)	Mar. 30-31 The University of Kent Transport Properties of Superconductors
Mar. 30-Apr. 2 Audio Festival and Fair. Hotel Russe	
(C. Rex-Hassan, 42 Manchester St., W.1) Apr. 11 & 12 Plastics in Telecommunication Cables (Plastics Institute, 6 Mandeville Pl., W.1)	EASTBOURNE Apr. 11-12 New Developments in Optics and their Applications in Industry (British Scientific Instrument Research Assoc., South Hill, Chislehurst, Kent)
Apr. 17-19 Elementary Particles (Inst. P. & Phys. Soc., 47 Belgrave Sq., S.W.1)	Re EXETER Apr. 12-14 The University The Teaching of Mathematics to Physicists (Inst. P. & Phys. Soc., 47 Belgrave Sq., London, S.W.1)
Apr. 17-20 Physics Exhibition (Inst. P. & Phys. Soc., 47 Belgrave Sq., S.W.1)	GREAT MALVERN
May 8-10 Savoy Place Static Electrification (Inst. P. & Phys. Soc., 47 Belgrave Sq., S.W.1)	Image Describe at D
(and the tripe, open, in Belgiant oq., o.w.i)	HARROGATE
May 22-24 Frequency Generation and Control for Radio Systems (I.E.E., Savoy Pl., W.C.2)	June 7-9 Industrial Physics—The Contribution of Government-Sponsored Laboratories (Inst. P. & Phys. Soc., 47 Belgrave Sq., London, S.W.1)
May 23-26 Radio and Electronic Component Show (R.E.C.M.F., 6 Hanover St., W.1)	a LIVERPOOL
Iuly 3-5 Imperial Colleg	Apr. 5-7 The University Spark Discharges (Inst. P. & Phys. Soc., 47 Belgrave Sq., London, S.W.1)
(Inst. P. & Phys. Soc., 47 Belgrave Sq., S.W.1)	MANCHESTER
July 17-22 Imperial Colleg I.Q.S.Y./COSPAR Joint Scientific Symposium (J.O.S.Y.) Secretarity (C.C.)	e Jan. 4-7 The University Solid State Physics (Inst. P. & Phys. Soc., 47 Belgrave Sq., London S.W.1)
(I.Q.S.Y. Secretariat, 6 Cornwall Terr., N.W.1) July 24-28 COSPAR International Space Science Symposium	July 18-20 The University
(I.Q.S.Y. Secretariat, 6 Cornwall Terr., N.W.1) Sept. 11-15 Industrial Photographic & Television Exhibition (Industrial & Trade Fairs, Commonwealth House, New Oxfor St., W.C.1)	(institution of Electronics, Pennine House, Shaw Rd., Rochdale,
Sept. 11-15 Olympi Engineering Materials and Design Exhibition and Conference (Industrial & Trade Fairs, Commonwealth House, New Oxfor St., W.C.1)	Progress In Automated Assembling
Sept. 13 & 14 High-voltage Insulation in Vacuum (Inst. P. & Phys. Soc., 47 Belgrave Sq., S.W.1)	Apr. 3-5 Resistive and Dielectric Properties of Thin Films (Inst. P. & Phys. Soc., 47 Belgrave Sq., London, S.W.1)
Sept. 26-28 Magnetic Materials and their Applications (I.E.E., Savoy Pl., W.C.2)	READING Apr. 12 & 13 Point Defects in Metals (Inst. P. & Phys. Soc., 47 Belgrave Sq. London, S.W. I.)

27

Place .

Wireless World, January 1967

(Inst. P. & Phys. Soc., 47 Belgrave Sq., London, S.W.I)

OPENED BY SETTING TWO CONSECUTIVE COMBINATIONS ON DECADE SWITCHES: EXTRA SECURITY GIVEN BY TIME LIMITATION FACILITY

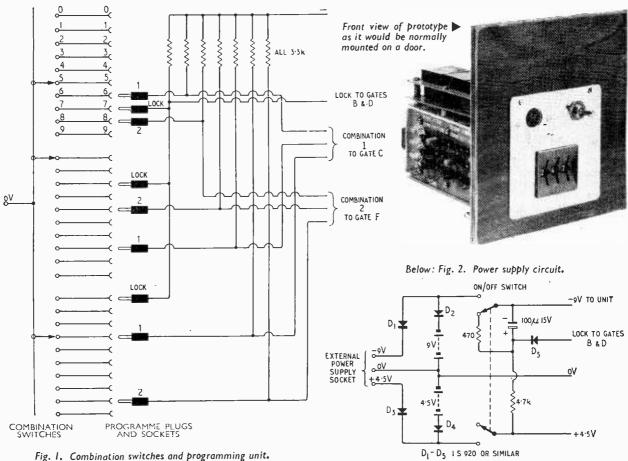
THE combination lock to be described was designed for a number of differing applications. Several versions have been developed, from a very simple basic lock to ones with internal and external alarms. In general the more complex the lock the more protection it affords the user and the more expensive it is to build.

All the locks are, in the main, battery operated and, with one exception only, consume power when being opened or closed. Tampering with any of the leads coming from the unit will not help anyone trying to open the protected building or safe unlawfully; in fact, in most cases it will be very much to his disadvantage. In the event of the internal batteries becoming exhausted, external batteries can be connected by means of an external plug and socket.

To open any of the locks it is necessary to set two consecutive three-figure combinations on three ten-way switches, and in most cases there is a maximum time

B. S. CRANK, who served as a navigational instrument fitter in the R.A.F. for 12 years until last September, is now on the editorial staff of Wireless World. For the last five years of his service he was at R.A.F. Finningley, Yorks, fault finding on electronic equipment in Vulcans. Two of his ideas for modifications to aircraft auto-flight systems have been accepted by the R.A.F.

within which these operations must be completed. Failure to set the two combinations within the specified time limit will result in cancellation of the correctly set first combination, and the sounding of an alarm (if fitted). The combination switches have no stops and can be rotated in either direction continuously. It is necessary to move the switches in the correct direction in order to set the second combination; moving the switches in



WIRELESS WORLD, JANUARY 1967

the incorrect direction will have the same effect as exceeding the time limit.

All the locks described are constructed from Series 40 digital modules manufactured by S.T.C. These modules employ resistor-transistor logic and use conventional components; they are potted in epoxy resin and housed in polystyrene cases. The connection pins are arranged so that they conform to a 0.1 inch matrix, making them suitable for mounting on Veroboard. The functions of the modules used are as follows:—

4 OR 1 Gate. White case.—This module is a four-input OR gate. Any of its inputs going negative (-5 V to -8 V) results in the output also going negative.

4 NOR 3 Gate. Green case.—This four-input NOR gate performs the following function. Any of its inputs going negative will result in the output going to zero volts. The "3" in the type number signifies that it is capable of driving three other modules. If any input is short circuited to 0 volts or open circuit the output will be negative.

Buffer Amplifier. Blue case.—This unit is used as a relay driver in the lock. When the input goes negative a relay connected to the output is energized. The relay must not consume more than 50 mA.

Bistable. Red case.—This module is used as a d.c. set/reset bistable. In this mode it has two inputs and two outputs. The outputs are labelled 0 and 1. When the "set" input goes negative the "1" output also goes negative and the "0" output goes to zero volts. The bistable will remain in this condition until the "reset" input goes negative, then the states of the outputs will change over and remain in this condition until the bistable is once again set.

Flip Flop. Yellow case.—When this module receives an input pulse or a logical change from the zero-volts state to the negative-volts state it is triggered into its quasistable condition for a period of time determined by an external capacitor. At the end of this time, in changing back to its stable state a 200µsec pulse is generated by the module.

Combination switch circuits.—The circuitry associated with the combination switches is shown in Fig. 1. The switches used in the prototype were edgewise thumbwheel switches which could be rotated continuously in either direction. However, conventional switches could be used provided they were not fitted with stops; this would mean a much larger front panel but the lock would be less expensive to build. It can be seen that all positions of the switches are connected to wander sockets, three wander plugs being provided for each switch. Two of these plugs are used to programme the combinations, the third being used to set the direction that the switch must be rotated between the two combinations. There are three outputs from the circuit, combination one, combination two and lock. All these outputs are normally negative-going by virtue of the resistors connected to the negative line. The switch wipers are all connected to 0 V. Should the bottom end of one of the resistors, and therefore an output line, be connected by one of the switches to 0 V then that output line will be zero volts. The first combination set in Fig. 1 is 673 and the second 848. If in moving the switches from the first combination to the second a "lock" position is passed, the effect of setting the first combination will be cancelled. It is therefore the position of the lock Right: Fig. 3. Mains circuit

A

A1

SOLENOID
OPERATING
LOCK
MECHANISM

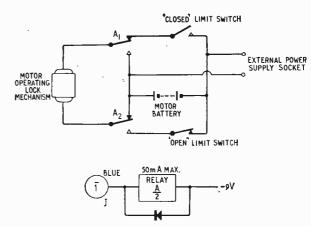



Fig. 4. Battery circuit for bolt actuation.

plugs that determines the direction that the switches have to be moved.

Fig. 2 shows the power supply arrangements, which are formed by two batteries, 9 V and 4.5 V. The diodes D_1 to D_4 isolate the internal batteries from the external power supply socket and vice versa; this ensures that no advantage can be obtained by short circuiting the power supply socket. On switch-on the lock output goes negative for a short period, then as the $100\,\mu\text{F}$ capacitor charges the cathode of D_5 falls through 0V and becomes reverse biased. The lock output can now be considered open circuit. The $470\text{-}\Omega$ resistor discharges the capacitor rapidly at switch-off; this ensures that operating the switch quickly on and off does not affect the operation of the unit.

Bolt actuation and alarm circuits.—There are two bolt actuating circuits, as shown in Figs. 3 and 4. If, in the mains version in Fig. 3 the input to the buffer amplifier, circuit reference I, goes negative, relay A/2 will be energized and the contacts will close, so applying mains voltage to the solenoid which will withdraw the bolt. The diode across the relay prevents the build-up of high voltages that would otherwise damage the buffer amplifier. If the specified solenoid is used it must not be energized for more than ten minutes, time being allowed for it to cool after this. The solenoid is rated at $1\frac{1}{4}$ lb over a stroke of $\frac{1}{2}$ inch.

If an all-battery version of the lock is required the circuit of Fig. 4 is included. Here the bolt is withdrawn by a small suitably geared motor. When relay A/2 is energized the polarity of the supply to the motor is such that it causes the motor to run in the correct direction required to withdraw the bolt until the "open" limit switch is broken. When A/2 is de-energized the supply to the motor is reversed and the bolt is driven home until the "closed" limit switch is broken. Provision



Rear view showing layout of principal parts.

should also be made to connect external batteries if necessary via the external power supply socket.

The other output of the system is the external alarm, and this shown in Fig. 5. A negative signal to a buffer amplifier energizes relay B/2, which then holds on via contact B1. Contact B2 closes and sounds the alarm bell. If an internal alarm system is used a push-to-break switch inside the protected unit de-energizes relay

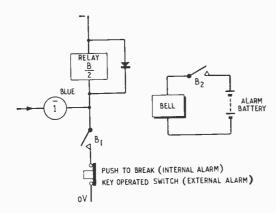
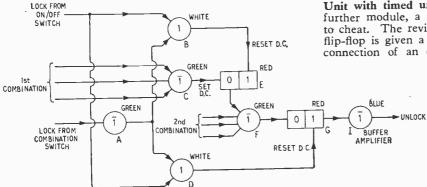



Fig. 5. Alarm circuit.

Fig. 6. Logic arrangement for the basic lock.



Programme patch board. The method of setting combinations can be clearly seen.



B/2. In the external alarm a key-operated switch is used that could be arranged to disconnect the alarm unit's batteries.

Logic for basic lock.—The logical diagram of the basic lock is shown in Fig. 6. On switching on the lock from the on/off switch line goes negative for a short period; this voltage is applied to the reset d.c. inputs of bistables E and G via the OR gates B and D and ensures that both bistables start in the "0" condition. All input lines from the combination switches are negative, resulting in the outputs of the NOR gates A, C and F being at zero volts. On selecting the first combination (673 in Fig. 1) all input lines to NOR gate C go to zero volts and the ouput of C sets bistable E. Because the bistable has now changed into its "1" state, one of the inputs to NOR gate F has gone to zero volts. The second combination (848 in Fig. 1) is now set. Provided that the switches are moved in the correct direction, all input lines to NOR gate F will be at zero volts and bistable G will be set. The input to the buffer amplifier I withdraws the bolt as previously described. If the combination switches had been moved in the incorrect direction the lock line to NOR gate A would have gone to zero volts, the resulting negative signal being applied to the reset inputs of both bistables via OR gates B and D. When the second combination was reached the lock would not open because the ouput of gate F could not go negative because of the negative signal it is already receiving from bistable E. It would now be necessary to set both combinations again to open the lock.

Unit with timed unlock facility.—The addition of one further module, a flip-flop, makes the lock far harder to cheat. The revised circuit is shown in Fig. 7. The flip-flop is given a time constant of 10 seconds by the connection of an external 1,000 µF capacitor. When

bistable E is set by the selection of the first combination, the flip-flop H is also triggered. After the 10-second timing period the 200 μ s pulse output of the flip-flop resets bistable E via OR gate B. This means that the second combination has to be set within 10 seconds of the first to open the lock. This timing period can, if desired, be increased up to 30 seconds by con-

necting larger external capacitors to the flip-flop. It is now virtually impossible to open the lock by sequentially trying all possible combinations.

Unit with internal alarm.—The flip-flop fitted in the last-mentioned unit provides a means of determining whether the lock is being tampered with. The most obvious way for the unenlightened to attempt to open the lock is to select each combination in turn until all possible combinations have been set. Sooner or later the first combination must be hit upon, although there is no outward indication that this has happened. It can be concluded that if the output pulse from the flip-flop arrives before bistable G has been set and the lock opened, the lock is being tampered with.

The extra modules to detect and act on this are shown in Fig. 8. The alarm bistable, L, is reset at switch-on by the lock from the on/off switch line. The output from the flip-flop is normally at zero volts; therefore, the output from NOR gate J is negative and that of K at zero. When the lock is being operated normally, bistable G is set and the output of NOR gate K is held to zero. Should G not be set the negative pulse from the flip-flop results in the output of NOR gate J going to zero and K going negative to set bistable L. Relay B/2 is energized via buffer amplifier M and the internal alarm bell rings. As relay B/2 has its own hold circuit, switching off the control unit does not switch off the bell. This is cancelled by a push-button behind the locked door. When the alarm is sounded, as before bistable E is reset

so it is still necessary to reselect both combinations. It will be noticed that the function of bistable L could just as well be carried out using a flip-flop, its only real purpose being to give the relay time to operate. The difference in price between the two modules is very small, and as the bistable requires some 5 mA less battery current and does not require an additional capacitor the bistable was used. If the combination switches are moved in the incorrect direction between combinations the positive-going level change due to bistable E being reset changes the state of the flip-flop prematurely and sounds the alarm.

If required, a trembler switch could be connected from the negative supply line and via an OR gate to the "set" input of bistable L; then, should the unit be subjected to any rough treatment, the alarm wil be sounded.

Unit with external alarm.—If the cables to an alarm unit could be satisfactorily concealed there is no reason why such an alarm unit could not be mounted externally. Any tampering with the cables to the unit would render the alarm inoperative. To correct this shortcoming the alterations shown in Fig. 9 are made. The price that has to be paid for this added protection is a modified power supply arrangement that results in a small continuous drain on the logic system's battery, separate batteries for the alarm unit that draw current continuously and an additional NOR element. The output to the alarm unit is taken from the "0" output of bistable L instead of the 1 output as before. It is necessary to invert this at the alarm unit, and this is done by the additional NOR module. Should the alarm line ever go to zero the alarm will be sounded. This can be achieved by setting bistable L, cutting the alarm line or by short circuiting it to the common 0 V line that must also go to the external alarm unit.

It follows that when the control unit is switched off the alarm line must not be allowed to go to zero. To prevent this the power supply circuits are modified as shown in Fig. 10. A $3.3\,\mathrm{k}\Omega$ resistor is connected to battery negative before the on/off switch. The bottom end of this resistor is connected to an OR gate formed by the diodes D_6 and D_7 , so that with the main switch off

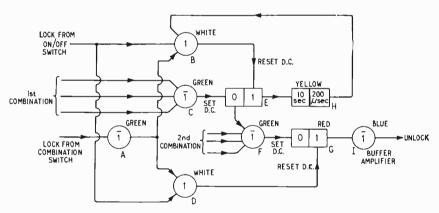
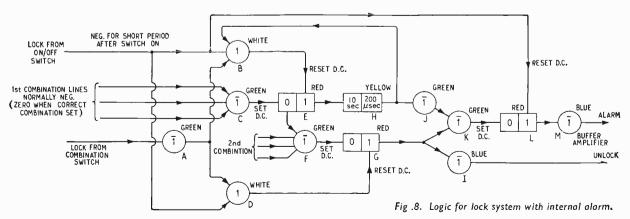


Fig. 7. Logic arrangement for lock with time-limit facility.



WIRELESS WORLD, JANUARY 1967

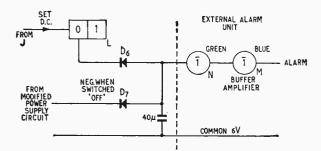


Fig. 9. Arrangement for an external alarm.

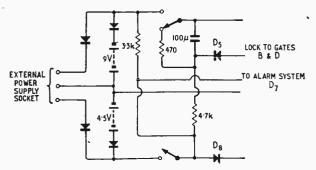


Fig. 10. Modified power unit for use with locks fitted with external

the alarm line is held negative. With the main switch on, the bottom end of the 3.3 k! 2 resistor is connected directly to the positive line so that D_7 becomes reverse biased. The 40 µF capacitor across the alarm line holds the line at negative volts during switch over. D_s prevents the positive line from going negative when the main switch is off. The main disadvantage of the external alarm system is the continuous drain on the batteries, as shown in the table below. This could be overcome by making the alarm unit mains powered, but has been avoided as all that would be necessary would be to turn the mains off to render the alarm system inoperative. Probably the best solution would be to use rechargeable batteries on continuous trickle charge. The method used is best decided when individual circumstances are known, and for this reason the choice is left to the constructor.

Battery consumption of unit with external alarm.—The following figures were taken from the writer's unit, which employed a 1 k!? relay in the logic unit and a 500-12 relay in the alarm.

Condition	Control Unit		External Al	arm Unit
	9 V	4.5 V	9 V	4.5 V
Off On Unlock Alarm	600 _{jt} A 64mA 71mA 64mA	0 5.3mA 5.4mA 5.3mA	6.1 mA 6.1 mA 6.1 mA 26mA	600μΑ 600μΑ 600μΑ 600μΑ

Construction.-No detailed constructional information is given because of the number of variations to the unit that are possible. In the prototype all modules were mounted on Veroboard. It will be found that each module uses the same pins for power supplies and that the pins are staggered; this means that if the modules are mounted in line all the power supply pins are in alignment, greatly reducing the amount of wiring necessary. Pin layout of

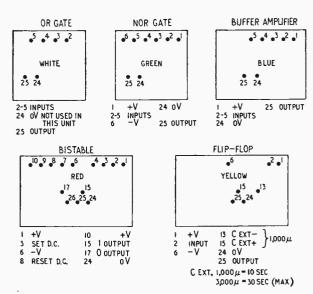


Fig. 11. Connections on the logic modules.

the modules is shown in Fig. 11, only the pins used in this unit being labelled. It is strongly advised that some colour coding of wires should be adopted to avoid confusion. It is also advisable to make sure that the lock is well tested before putting into service, as any malfunction will almost certainly result in the lock becoming impossible to open.

The modules have a nominal operating life of seven years and a sample failure rate of 0.001% per 1,000 module hours. Finally, if one wishes to fit a time switch to the lock so that it can only be opened at certain times, then the time switch could be wired so that when the lock is to be inhibited the inputs to gates B and D are negative.

MAJOR COMPONENTS LIST

Modules

Type 40A, 4 NOR 3 Gate, green case.

40B, 4 OR 1 Gate, white case.

42A, Buffer Amplifier, blue case. ,,

43A, Register/Bistable, red case.

" 43B, Delay/Monostable, yellow case. Electroniques (Standard Telephones & Cables Ltd.) Edinburgh Way, Harlow, Essex.

Combination switches

3 ZN/010 multiswitch wafer (single pole, 10 way).

.. ZN/206 mounting bracket.

.. ZN207 mounting bracket.

.. assembly rods size 3. .. assembly nuts.

Kynmore Engineering Co. Ltd., 19 Buckingham St., London, W.C.2.

Solenoid Type SAM/T/HOR/230/50/3. R. A. Webber Ltd., Knapps Lane, Bristol 5.

30 miniature wander sockets.

9 wander plugs to suit. 100 aF 15 V capacitor. 1000 aF 15 V capacitor.

47012 resistor, \frac{1}{4}-watt.

4.7k\(\Omega\) resistors, \(\frac{1}{4}\) watt.

3.3k\(\Omega\) resistors. Quantity depends on unit being built.

One or two relays. Two-pole make. (2P C/O motor lock.) Minimum coil resistance 1809.

All additional diodes 1S920 or similar.

Double-pole changeover switch.

Push-to-break switch or key-operated switch.

Transistor Metal Locator

By T. E. ESTAUGH

THE metal locator that forms the basis of this article is sufficiently sensitive to detect fairly large masses of metal buried to a depth of two feet or so, and will detect a coin the size of a half-crown when it is buried to a depth of about two inches. In the six months since its construction it has succeeded in locating buried shrapnel, beer cans, scrap iron, and one badly corroded penny of 1905 vintage. It has also proved invaluable in tracing water pipes and heavy cables concealed behind walls or buried underground.

Principle of operation

The basic principle of operation is simple and relies on the fact that the inductance of a coil is changed when it is placed near to any mass of metal; by making a coil form part of the tuned circuit of an LC oscillator, the operating frequency is changed when any metallic object is moved into the field of the coil, and this change in frequency may be used to give either an aural or visual indication of the presence of the metallic object. To detect the presence of metal at a reasonable range, the coil must have a fairly large field, and this means that the coil must have a diameter of several inches; such a coil may be built into a head that may be moved manually to search for the presence of any metallic object.

The block diagram of the system is shown in Fig. 1. The search coil is built into the search head and tuned by the pre-set capacitor C_1 and by the variable capacitor C_2 ,

which is built into the main body of the unit, and this combination is used as the tank circuit of the variable frequency oscillator. To enable small changes in frequency to be detected, the outputs of this variable frequency oscillator and a second, fixed frequency, oscillator are both fed into a common detector or mixer circuit and the high frequency components of the resulting signal are then removed by a filter; the output of the filter is thus a beat frequency that is equal to the difference between the two oscillator frequencies. This beat note is fed to an audio amplifier and is finally heard at reasonable level in a crystal earpiece.

In use, C_1 and C_2 are adjusted to produce a near-zero

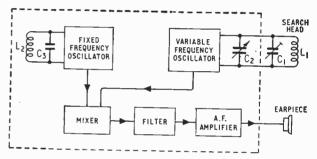


Fig. 1. Block diagram of metal location system.

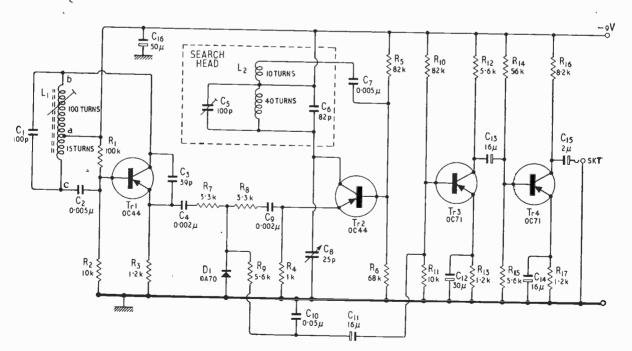


Fig. 2. Metal locator circuit. All resistors are 10% tolerance, ½ W.

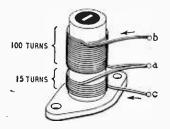


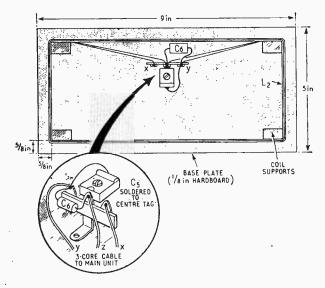
Fig. 3. Details of L₁. Winding consists of 115 turns 38 s.w.g. enamelled wire scramble wound on a $\frac{1}{4}$ in dia. former, with core, and tapped at 15 turns.

beat note in the earpiece in the absence of metal; the search head is then moved over the ground manually, and if any metal is in the area a sharp rise or fall in the beat note will be heard as it enters or leaves the field of the search coil.

It has been pointed out that the search coil should have a diameter of several inches, but since the inductance of a coil with a given number of turns increases as its diameter is increased, its inductance will be quite large if a reasonable number of turns is used. To ensure that the operating frequency is not greatly affected by variations in stray capacitance, this coil should be tuned by a fairly large capacitance, and the resulting tuned circuit will thus have a fairly low operating frequency, too low, in fact, for direct beating of the two oscillator frequencies to be obtained.

This minor snag can be overcome by ensuring that the output of the low frequency oscillator is rich in harmonics, and one or other of these harmonics may then be used to produce the beat note that is required. This system has a number of inherent advantages. If, for example, the circuit operates at a basic frequency of 20 kc/s, and its tenth harmonic is used to produce the beat note, a change in real frequency of only 10 c/s will result in a change of 100 c/s in the beat note, and high sensitivity is attained. In addition, since a large number

Fig. 4. Details of search head, including L_2 , C_5 and C_6 . L_2 should be bunch wound with 50 turns 36 s.w.g. e.s.c. wire, tapped at 10 turns, and varnished. The 3-core cable should be about 5 ft long—screened cable should not be used.



of usable harmonics is available, no great care is required in either designing or constructing the circuitry to operate at some precise frequency.

Circuit description

The complete circuite of the unit is shown in Fig. 2. Here, Trl is wired as the fixed frequency oscillator, with tank coil L_1 centre-tapped to give the necessary phase-reversal required for oscillation, and tuned by C_1 . Tr2 is the variable frequency oscillator, with its centre-tapped tank coil, L_2 , built into the search head and tuned by C_5 , C_6 and C_8 ; C_8 is built into the main part of the unit, and enables the operating frequency to be varied by a small amount during operation.

The output of Tr1 is taken from the emitter, at low impedance, and is fed via C_1 and R_2 to the detector diode; similarly, the output of the variable frequency oscillator is taken from Tr2 emitter and fed via C_n and R_n to the same diode. The resulting signal is then filtered by R_n , C_{10} and fed to the a.f. amplifier. It should be noted than R_2 and R_n are used as buffer resistors to minimize pulling between the two oscillators; if these were not used, the two oscillator signals would tend to lock to one another, and it would not be possible to obtain low frequency beat notes.

Use

When using the unit, the beat note can be set so that the frequency either increases or decreases in the presence of metal, depending upon which side of the "null" point the variable capacitor, C_s , is set. It must be remembered, however, that a certain amount of interaction takes place between the two oscillator circuits, and if the unit is set to give a very low frequency beat signal, of the order of a few tens of c/s, the two oscillators tend to pull together and lock to one another's frequencies, so that the beat frequency falls to zero. For this reason, it is preferable to set the unit so that the presence of metal is indicated by a rise of beat frequency.

When construction of the unit is complete, C_8 should again be set at half-mesh, and C_5 should be adjusted to obtain near-zero beat in the absence of metal. It should be noted that a large number of beat notes can be selected by adjusting C_5 , and this capacitor should be adjusted to tune in to the strongest beat note that is available. Any further adjustments of frequency can now be made on C_8 . (In practice, a larger value of C_5 or C_8 may be necessary.)

"W.W. Diary"

THE 80-page reference section of the 1967 Wireless World Diary gives in tabloid form technical and general information one so often needs but is seldom readily available. The contents of the reference section goes from abbreviations and addresses of organizations through frequency allocations and licence regulations to transistor near equivalents and world television standards. In addition there are, of course, the week-at-an-opening diary pages. It costs 7s 6d (leather) or 6s (rexine).

LETTERS TO THE EDITOR

The editor does not necessarily endorse the opinions expressed by his correspondents

Multivibrators

FURTHER to Mr. J. R. Chew's article in the September issue on obtaining good square waves from a multivibrator, I would like to mention a simple modification to the basic circuit which gives a sharp edged square wave

with a slightly sloping top.

As Mr. Chew points out, with the basic multivibrator, the leading edge of the square wave is rounded because the collector is held down by a capacitor to the opposite base. If a resistor is connected in series with the capacitor this restriction is removed and the collector voltage rises, as fast as the transistors can switch, to a voltage dependent on the values of the collector and capacitor resistors. Thereafter it continues to rise, more slowly than before, to its full value. A convenient value for the capacitor resistance is the geometric mean of the collector and base resistances, when, for typical transistors, the collector voltage will rise to 70 or 80% of its final value.

A disadvantage of this type of circuit is that if the supply is switched very rapidly to its full value both transistors bottom indefinitely. This does not happen in the basic multivibrator provided the transistors have adequate gain at $V_{CB}=0$ but it will happen with both Mr. Chew's modified circuits. A certain method of preventing this is shown on page 530 of the October issue. Another method, which avoids extra loading on the collectors, is to connect the base resistors to the supply through a resistor decoupled to earth. After switch-on the base currents build up slowly and the transistors are unsarurated for long enough for the strong instability of the circuit to tip it one way or the other.

Stewart and Lloyds Ltd., G. C. A. TALBOT, Corby, Northants. (Control Systems Section).

AS Mr. Chew pointed out in his article "Multivibrator Design Difficulties" one of the common methods for correcting the waveform of the basic collector coupled multivibrator is that shown in Fig. 1. The obvious effect of the inclusion of D_1R_2 and D_2R_5 is to isolate the exponentials on C_1 and C_2 from their associated collectors during the off times of each transistor. The result is a clean edged waveform at each collector.

There is however another less obvious effect resulting from the inclusion of D₁ and D₂. Provided certain conditions are fulfilled, the modified circuit exhibits an improvement in timing stability compared with the basic arrangement. This interesting aspect was originally pointed out by Dodgson', although the inclusion of the

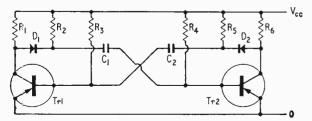


Fig. 1. Waveform corrected, a stable multivibrator.

Wireless World, January 1967

isolating diode waveform corrector is generally attributed to Rozner².

If we select suitably stable passive components in the timing network, the timing stability depends chiefly upon the leakage currents of the transistors, and the variation of base-emitter voltage and bottoming voltage of Tr1 and Tr2. The problem of the transistor leakage currents can be solved, of course, by using silicon transistors. A departure from the well known ideal timing equation occurs if the effect of the V_{be} is taken into account—the influence becoming more marked at low supply voltages. In addition the base and emitter voltages are temperature dependent, and thus compared with the variation in saturation voltage they have the predominant effect on timing stability. It would seem that if their effect could be lessened one might reasonably obtain a substantial improvement in timing stability. A simple analysis of Fig. 1 does in fact show that the inclusion of the diodes helps to achieve this aim.

inclusion of the diodes helps to achieve this aim. Initially assume that Tr1 has just become saturated, then if we neglect the bottoming voltage, the collector goes from $-V_{cc}$ to zero. The cathode of D_1 thus goes from $-V_{cc}$ to $-V_a$, where V_a is the forward voltage drop of diode D_1 . This voltage step is transferred to the base of Tr2 via C_1 and makes it go $[V_{cc}-V_d-V_{be}]$ volts positive with respect to zero. The base of Tr2 now starts to go negative on its appropriate time constant. The maximum swing it could go through is $[2V_{cc}-V_d-V_{be}]$ but as we know Tr2 conducts when the swing has risen by $[V_{cc}-V_d]$ volts. Fig. 2 should make this

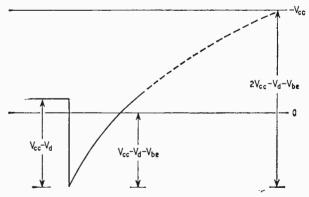


Fig. 2. Base waveform of Tr2 during "off" period.

point clear since it shows the base waveform of Tr2 with the levels marked in.

Let us use the well known formula $V' = V exp\left(-\frac{t}{RC}\right)$

where t is the timing period, V' is the voltage swing during this time and V is the maximum available voltage swing

Since RC is constant and we want t to be constant then V' must be constant.

From Fig. 2
$$\frac{V'}{V} = \frac{V_{cc} - V_d}{2V_{cc} - V_d - V_{bc}}.$$

From Fig. 2 $\frac{V'}{V} = \frac{V_{cc} - V_d}{2V_{cc} - V_d - V_{be}} \cdot$ Ideally, if $V_d = V_{be}$, t becomes independent of the supply voltage giving $\frac{V'}{V} = \frac{1}{2}$.

By applying a similar analysis it is not very difficult to show that in order to remove the temperature dependent effect of the V_{be} on timing stability then $\triangle V_{be} =$ $\triangle V_d$.

In practice it would appear that with only random selection of the diodes one can expect a considerable improvement in the timing stability of these type of circuits.

I have not had the opportunity of performing measurements on a practical circuit but Dodgson¹ publishes convincing curves for the improvement in timing stability of a diode assisted monostable multivibrator against its conventional counterpart.

It would seem that this circuit is quite a versatile and economic arrangement having a little more to it than meets the eye.

Cheadle, Cheshire.

M. HARDING

1. "Improved Multivibrators", P. Dodgson, Electronic Eng'g, Vol. 35, No. 423 (1963). 2. F. Rozner, British Patent No. 790/941.

High Performance Transistor Amplifiers

CONGRATULATIONS to Dr. A. R. Bailey on being one of the first to stress, in a British technical magazine, the necessity of output stage protection. However, here are a few remarks:-

(1) Phase splitting.—Coupling transformers are not the only simple solution. The use of a complementary pair of transistors is another. A glance at recent American, Japanese, German, French and Dutch transistor amplifiers indicates that manufacturers use less and less coupling transformers. Manufacturers such as Dynaco and Mc Intosh, who built their reputation making audio transformers, now produce transformerless transistor amplifiers!

(2) Distortion.—It would be interesting to see distortion curves from zero to full power, as it would indicate whether crossover distortion has been eradicated (this would happen below 5 W output-Fig. 8).

(3) Output impedance.—One would like to know whether the amplifier can be used with 4 to 16 \(\) speakers, and what are its performances at 4 and 8 \O.

(4) Overload recovery.-This is also an important characteristic of audio power amplifiers, and it is useful to know the behaviour of a power amplifier when overloaded.

Brussels, Belgium.

L. GILLAIN

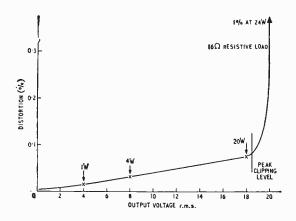
The author replies:-

I was interested to read M. Gillain's letter and would like to reply to his comments in order.

1. The phase splitter design in transistor amplifiers is not very easy if balanced drive is to be obtained for the output transistors. Using the more normal quasicomplementary system for driving the output transistors, a considerable degree of asymmetry normally results. Rather than use expensive matched transistors, it was felt better to use the driver transformer approach.

2. Regarding the distortion of the amplifier, I am appending a graph of its variation with output power. The crossover distortion is virtually non-existent and at levels below 1 W output, the distortion level is very small

indeed.



3. The amplifier can be used with lower impedance loudspeakers; the power output at 8 12 will be somewhat reduced using the present circuit, and for a 20 W amplifier a small revision of component values would be necessary. For driving into 4- Ω loudspeakers, it would be better to use a 2-1 step down transformer to drive the loudspeaker as otherwise a complete re-design of the circuit would be necessary.

4. The overload recovery of the amplifier is quite adequate; a photograph showing the effect of high frequency overdrive appeared in last month's issue (p. 613). performance at low frequencies is very similar, there being only slight overshoot when the overload is removed.

A. R. BAILEY

Noise in Transistors

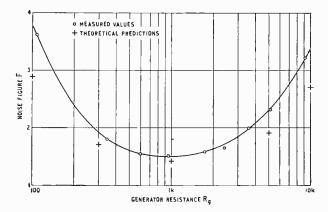
MOST treatments of noise in transistors begin by presenting an equivalent circuit liberally sprinkled with generators which may or may not be correlated. For ordinary mortals a few simple ideas may be more useful.

Consider a common-emitter amplifier in which flicker, frequency and leakage effects are neglected. assume that the following sources of noise are important.

(i) Johnson noise in the resistance of the generator feeding the amplifier and in the base resistance of the transistor.

(ii) Shot noise on the base current which produces a voltage across the generator and base resistances in parallel with βR_e (the input resistance— R_b) that then

Noise figure F against generator resistance R_a for shot noise in an NKT142. $\beta=67$; $R_b\sim150\Omega$; $I_e=0.54$ mA, $V_{ee}=6$ V.



remodulates the emitter current via the mutual conductance of the transistor.

(iii) Shot noise of the collector current.

Then the mean square fluctuation of the collector current is given by:—

$$\begin{aligned} 4kT(R_g + R_b) \triangle f \left(\frac{\beta R_c}{\beta R_e + R_b + R_g}\right)^2 a^2 g_m^2 + \\ 2eI_b \triangle f \frac{(R_g + R_b)^2 \beta^2 R_e^2}{(\beta R_e + R_b + R_g)^2} a^2 g_m^2 + 2eI_e \triangle f. \end{aligned}$$

where k = Boltzmann's constant; T = absolute temperature; $\Delta f = \text{bandwidth}$; e = electronic charge; R_b , R_g , $R_e = \text{base}$, generator and emitter resistances}; $g_m = \frac{1}{2} \left(\frac{1}{2} \frac{$

$$\frac{1}{R_e} = \frac{eI_e}{kT} = \frac{I_e (\text{in mA})}{25}; \text{ and } \beta = \frac{a}{1-a} = \text{common emitter}$$

current gain.

The contribution from Johnson noise in the generator resistance is given by the first half of the first term, dividing by this gives the noise figure F.

$$F = 1 + \frac{R_b}{R_g} + \frac{a(R_g + R_b)^2}{2 \beta R_g R_g} + \frac{(\beta R_e + R_b + R_g)^2}{2a \beta^2 R_g R_g}.$$

F was measured for an NKT142 using a noise diode and a frequency band extending from 10 to 30 kc/s. The results are shown on the graph together with predictions from the formula. The agreement is satisfactory, the predictions being about 2 dB below the measured values. It is interesting that Neilsen's formula* also predicts values about 2 dB low. These ideas were stimulated by a discussion with R. P. Gifford.

Clarendon Laboratory,

GUY PESKETT

Oxford.

Another Simple Low-voltage Receiver

THE receivers described by G. W. Short and G. Wareham in your issues of October and November respectively, while laying no claim to merit for serious listening, raise some points of circuit design which I am sure have greatly interested your readers. Some years ago I experimented with receiver designs for casual listening and evolved the circuit shown in the diagram.

The success of the r.f. portion is dependent on the fact that with modern high β transistors the gain of a resistance-capacitance stage of suitable design can approach that of a fully neutralized stage although, of course, selectivity is lacking. A tuned stage can be shown to

have a maximum power gain $\beta^2 n^2/4$ where $n=\sqrt{[r_0/r_i]}$, $r_0=r_c/2\mu$, and $r_i=\beta r_c/2$, r_e and μ being the usual T parameters. Thus the optimum tuned power gain is $\beta/4\mu$. For an untuned stage, when the input impedance r_i of the following transistor is considerably less than r_0 or the collector load R_L , the power gain is substantially β^2 since, by the above loading conditions, reverse voltage feedback is negligible. Thus the ratio (tuned gain)/(untuned gain) = $4\mu\beta$ which is unity for $\beta=500$ approximately, for a typical value of μ . Among the r.f. transistors used in my design it was easy to find specimens with β greater than 300; nowadays using low current planar types one can do even better. The choice of working current is largely a matter of optimizing for β .

Finally, I should like to comment on two other features of this design which may be of interest: the detector is a transistor whose action is analogous to that of a leaky grid valve detector and gives substantial gain: the resistor R₁ serves both to sensitize this detector by biasing Tr3 to near turn-on, and to provide about 10dB feedback. Since your contributors have dwelt on current consumption, I should add that the quiescent current is 10-15mA, rising to 25mA during average listening and 30-40mA during very loud passages.

Cavendish Laboratory,

N. BETT

Cambridge.

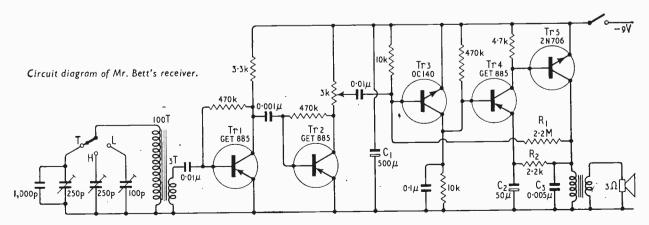
Constant-current Circuits

MAY I express my thanks to Baxandall and Mr. Rudge for their comments in the December issue on the constant current circuit described in my earlier letter (September p. 456). The points they raise form a cogent summary of the characteristics peculiar to this circuit (or should I say

"of this peculiar circuit?").

Mr. Baxandall suggests that positive feedback should not be invoked to explain the operation of the circuit. I have found that it helps some students to approach it via the well-known complementary bistable, having first derived the conditions under which positive feedback results in switching. The possibility of a second stable state in which both transistors are non-conducting is then apparent. I certainly agree with his comments on its performance in the conducting state, and would only add that the negative temperature coefficients of the Zener diodes provide approximate compensation for the V_{loc} drifts. High gain silicon planar transistors would reduce the importance of gain and leakage variations with temperature.

The use of a resistance between the emitters, as Mr.



37

^{*}Nielsen, E. G., Proc.I.R.E., 45, 957, 1957.

Rudge clearly shows, provides compensation for supply variations. Having used this method I can confirm that a very high order of stability can be achieved. A variation in current of less than 1% was observed for a 10:1 range of supply voltages in one version of this circuit. The negative resistance that results from over-compensation leads to a simple, though rough and ready, tunnel diode analogue, with voltage levels large enough for laboratory demonstrations of tunnel diode circuits at low frequencies.

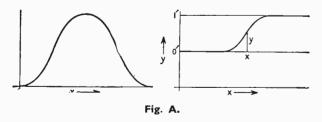
Paisley College of Technology, Renfrewshire.

PETER WILLIAMS

Electronic Probability Distribution Models

RECENTLY I have had occasion to consider the effects of differentiation upon overload conditions of electronic machines with their mechanical analogies. These conditions which have been under consideration approximate to the curve of distribution functions derived mathematically from the postulates of Bernoullian Probability. This means that a rise in say d.c. conditions to overload point and thus to saturation of the circuitry involved if plotted against time can be in many cases normalized to a standard distribution function. Considerable study was undertaken in order that these overload conditions could use the already existing mathematics of probability theory. A common overload device is a simple RC differentiation circuit that will find any increase in conditions and hence upon differentiation will supply a pulse in order to trigger protective devices.

The practical difficulty arises from overshoot of the derived pulse, thus negatively actuating the overload protection device. In order to study this problem practically, it was thought that, using a square wave generator and suitable time constant filters, various shapes of wave could be produced which upon differentiation could be displayed upon an oscilloscope. The maximum amplitude and time constant of fluctuation corresponding to the critical point of zero ringing could be found. This method would enable the designer to see probable responses of systems under various overload conditions without going through the tedium of mathematics previously necessary for such an analysis. In other words it was thought that



it would be possible to consult an electronic curve finder instead of the linear and not so feasible extrapolations previously necessary.

No experimentation has been carried out with the above but it is hoped to do so in the near future. Further consideration upon this subject has brought forward an idea to electronically construct probability distribution curves using the above equipment. In other words when a distribution is experienced the wave of the distribution function giving rise to the corresponding frequency function could be found by matching derived oscillographs with the found distribution, hence allowing the distribu-

tion function to be analyzed by an oscilloscope. It is realized that in practice the square wave thus altered would give rise to two pulses but adequate synchronization of oscillator and oscilloscope would give the desired result. Using a timebase stretching system even analysis of tails would be possible.

The application of the distribution function allows the probability at any ordinate to be reduced to a measurement of the Y ordinate of this curve. For example, suppose a distribution is found upon statistical analysis to be as in Fig. A. The curve to be the nearest fit is found by comparing oscillographs.

Then a translation of axes and normalization of the Y curve would give on direct measurement the probability of the event X.

A further possibility would be to use a scanning system scanning at appropriate intervals along the X axis and being returned to the base line O' B' when synchronized by the voltage derived by the effect of the trace of the distribution function. Such a system could operate on a time lapse measurement of ordinate to print out the required possibilities for each scan value of X. This would reduce the analysis of statistical results to plotting the found results, then matching them with a time constant control and then waiting whilst the machine prints out the probability estimate for each scan point of X, thus reducing the problem of curve analysis to a simple drawing of results in discrete form and then fitting the best continuous curve with the available time constants.

Wellington, New Zealand.

G. H. RAILTON

Bass-reflex Enclosures

THE general physical principle and the advantage of a bass-reflex enclosure for loudspeakers for soundreproduction have been discussed numerous times in different journals, e.g., refs. 1, 2. However, if one contemplates the actual construction of such a device for a given type of speaker, very little pertinent information seems to exist. Innumerable descriptive articles can be found but most of these are based half on theoretical and half on experimental data with very little experimental evidence to rely on.

Searching the literature one very fundamental study by a German physicist published in an American periodical came to light.3 The article seems to have been over-, looked by authors of constructional articles with apparently one exception4.

Starting from the basic differential equations for the

description of the behaviour of the electrical-acoustical transducer Keibs3 derived a complete equivalent circuit and the optimum values for different parameters. He discussed the steady-state situations as well as the optimum damping to obtain the best transient response. Although the author did not intend to give a "cookerybook recipe" careful reading reveals that strikingly simple expressions can be extracted with relation to actual construction and also to testing. This may be summarized in its simplest form as follows:

1. The Q-value of the resonant circuit of the speaker only at the free-field resonance frequency f_o should be Q = 0.83 for constant radiated power down to the lowest possible frequency. Given a speaker with its cone construction, voice-coil resistance and air-gap induction this value can be adjusted only by changing the amplifier's output impedance by feedback arrangements. Alternatively the proper damping may be acquired by the application of absorbing material at the back of the speaker frame.

2. The ratio of the stiffness of the air in the enclosure (with the duct closed) to the stiffness of the speaker-cone suspension should have a prescribed value related to Q. This is easily to be verified by measuring f_0 (in c/s) of the speaker only and the resonance-frequency f_1 of the speaker mounted in the enclosure (duct closed). The correct ratio is:

$$\frac{f_1}{f_0} = 1.56$$

The enclosure with open duct resonates at f_2 equal to f_a . The frequency f_2 is related to f_1 by the Q-factor resulting in the optimum value V:

$$V = 24800 \times \frac{A_1}{(f_o)^2} \text{ (in cm}^3)$$

Here A_1 is the ratio of the effective cone area squared to the effective cone mass. Now this factor A_1 can be determined as one quantity by loading the front of the speaker cone with an hermetically closed volume V' of reasonable size (e.g. 15,000 to 50,000 cm³). The resulting resonance frequency f'_1 is of course again higher than f_0 (for high-compliance speakers quite appreciably). A derivation from the above formula results in:

$$A_1 = 27,77 \times 10^{-6} \times \{(f_1')^2 - (f_o)^2\} \times V' \text{ (in cm}^4/\text{g)}$$

with V' in cm³.

3. The ratio of A_1 (for the cone) to A_2 (for the reflex diaphragm) is again related to speaker Q-value. This results in an expression for the length l of the duct:

$$l = 3778 \times \frac{(R_2)^2}{A_1} - 1.7 R_2 \text{ (cm)}$$

where R_2 is the radius of the duct in cm; l and R_2 are to be chosen within dimensionally reasonable limits.

The above formulae would theoretically result in a power vs. frequency characteristic which is virtually flat with a half-power point very close to f_o . This is about 70% of the - 3dB frequency of the optimum response obtainable with the same speaker in a closed box. The slope of the former response will be about 19 dB/octave. In spite of this the transient response is such that "ringing" should be subjectively unnoticeable as the Q-value has a magnitude below the limits as determined by other research work.

Although Novak does not refer to Keibs' work his nomograms are obviously based on it. Novak's article suggests that the method outlined above is more or less universally applicable. A quick test with a cheap 6in high-compliance speaker that happened to be at hand indicated an optimum volume which was much smaller than would have been considered "normal." With the present-day tendency to very small (closed) volumes for loudspeaker enclosures it would be interesting to know if the outlined procedure could be a guide to better founded and more satisfying home constructions without undue limitations to the power delivered by small, highcompliance loudspeakers.

Voorschoten, Netherlands.

B. C. REITH

REFERENCES

(1) "Vented loudspeaker cabinets," C. T. Chapman. Wireless World, Vol. 55 (1949), p. 398.

(2) "Loudspeaker enclosure design," E. J. Jordan. Wireless World, Vol. 62 (1956), pp. 8 and 75.

(3) "The physical conditions for optimum bass-reflex cabinets," L. Keibs. Journal of the Audio Engineering Society, Vol. 8 (1960), p. 258. (4) "Designing a ducted-port bass-reflex enclosure," J. F. Novak. Electronics World, January, 1966, p. 25.

LITERATURE RECEIVED

"Industrial Cathode Ray Tubes 1966," a 16-page Brimar guide outlines the new tube nomenclature for Brimar tubes screen phospors and equivalents, radar and compass tubes, (radio d.f. applications), oscilloscope tubes (single and double gun), demonstration and monitor tubes. There is also a classification index. Thorn-AEI Radio Valves and Tubes Ltd., 7 Soho Square, W.1. WW 328 for further details

"Modular High-Fidelity Loudspeaker Systems Driving Units" is a 5-page product bulletin by Jordan-Watts Ltd., Benlaw Works, Silverdale Road, Hayes, Middlesex. It contains information on available enclosure systems, con-structional data on 12-W and 25-W reflex enclosures, and installation notes.

WW 329 for further details

Technical data sheets on silver metallising preparations for refactory materials have been issued by Johnson Matthey & Co. Ltd., 78-83 Hatton Garden, London, E.C.1. Intended for applications such as ceramic capacitor discs, mica capacitor plates, crystal oscillators, and piezo electric transducers, the technique is described in the 4-page Electrical Engineering Data sheet 1300-472: firing, covering power, electrical properties, methods of application and soft soldering are mentioned in this sheet. WW 330 for further details

A range of die-cast aluminium housings developed to provide r.f. shielding for small groups of components in such applications as attenuators, filters, networks, voltage dividers, etc., is described in leaflet N1/10/66, from Hatfield Instruments Ltd., Burrington Way, Plymouth, Devon. WW 331 for further details

Engineering Information Report 204 by International Rectifier Co. (G.B.) Ltd., Hurst Green, Oxted, Surrey, is in fact a 67-page handbook on thyristors plus a 25-page data section. It includes definitions and terms, static and dynamic characteristics, rating and associated data, series and parellel operation, voltage and current protection testing, and applications of thyristors. It is available at a cost of 30s, which includes a supplement service.

Data sheet 238-A entitled "Potentiometer Slave Units and Indicators" discusses a simple means of energizing current operated loads from the output of potentiometer type displacement transducers, pressure transducers, and accelerometers. Specific applications and three types of slave unit are described in the data sheet issued by Intersonde Ltd., The Forum, High Street, Edgware, Middlesex. WW 332 for further details

The difficulties and problems peculiar to the measurement of nanosecond and subnanosecond current pulses are considered in a 4-page reprint from Tektronix U.K. Ltd., Beaverton House, Station Approach, Harpenden, Herts. Current transformer requirements, and the transformer versus the non-reactive resistor are discussed under the title "Current Measurements at Nanosecond Speeds. WW 333 for further details

From the Molecular Electronics Division of the Westinghouse Electric Corporation comes a 7-page quick reference functions and design features of each circuit are fully described in this guide received from the U.K. agents Voice and Vision Ltd., 26 Upper Brook Street, London, W.1.

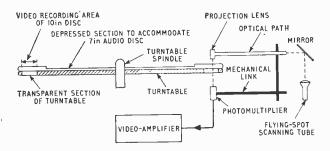
"Micronotes" Vol. 4, No. 3, published by Microwave Associates Inc., Burlington, Massachusetts, U.S.A., is con-Associates inc., buttington, massachastis, corned with the measurement of noise in solid state microwave sources. The origins of f.m. and a.m. noise, measurements of the control of the c ments, and the basic noise measuring equipment are dealt

ww 335 for further details

Video Disc Recording

VARIOUS systems for recording video information on disc have been suggested in the past, but none of these appears to have succeeded in becoming commercially viable. Another system was demonstrated recently in Wolverhampton by C. J. Mason, of Video Records Ltd. In its present form this system (the subject of British and foreign patents applied for three years ago) provides for the recording of video information on the periphery of a 10-in disc. The video disc is cut from a sheet of suitable photographic film, on which the video signal is recorded in photographic form. A 7-in audio disc can be placed on the same turntable as the video disc, and the two signals synchronized.

The video information from the television camera is used to frequency modulate a carrier of 6 Mc/s to a maximum deviation of \pm 4 Mc/s. The signal is then subjected to half-wave clipping, and the resulf is squared, shaped and fed to a monostable multivibrator. The pulse train is then mixed with peak white and peak black pulses (these having been clipped off the modulation video signal at predetermined levels prior to modulation), and the composite signal fed to the recording



The principle of playing back the disc-recorded video information. In the photo below the picture on the television screen is derived from a video disc.



video amplifier, and recorded onto the photographically sensitive 10-in disc. Because of problems connected with the present emulsion, such as grain size and clumping, the result is a form of gradual density modulation and not discrete pulses as intended; however it is stated that the use of non-continuous tone emulsions greatly improves the reduction of video noise, and grain is non-existent. One method described for frame and line synchronization is to incorporate a separate sync pulse disc into the player. An accuracy (between successive line pulses) of $\pm 1~\mu s$ is said to be easily obtainable from such a sync disc used in conjunction with a photo-transistor.

The present method of playing back the recorded video signals is shown in the diagram. The light from the flying spot tube scans the recorded area of the 10-in disc; the light is intensity modulated by this process and passes through the transparent section of the turntable to a photomultiplier and the resulting signal is then fed to a video amplifier and display. Although the resolution of this system has not yet reached an acceptable standard, work is continuing on the develop-

ment of this approach to video recording.

BOOKS RECEIVED

Radio Remote Control and Telemetry and their applications to missiles, by Jean Marcus. Modulation, coding of control information, effects of noise, jamming; systematic errors and distortion, aerials, complete control and telemetry systems, automatic pilots are all discussed. This book, as well as being of interest to engineers wishing to study the subject, should be of use to experimenters in the radio control of models. Pp. 258. Price 70s. Pergamon Press, Headington Hill Hall, Oxford.

Electrical Phenomena in Gases, by R. Papoular (translated from French by B. Jeffrey and edited by Dr. D. L. Jones). This book assumes a knowledge of mathematics to about degree standard and is designed to be of use as a reference work and a means of study. Starting with a review of the structure of matter leading up to a study of basic reactions among sub-atomic, atomic and molecular particles, and the derivation of macroscopic characteristics of gas from microscopic parameters, this book concludes with a section on plasma diagnostics. Pp. 198. Price 45s. Iliffe Books Ltd., Dorset House, Stamford Street, London, S.E.1.

Computer Dictionary, by Charles J. Sippl. Of particular use to those concerned with operating, programming teaching or studying computers this book lists over 5,000 definitions. Its 20 appendices contain discussions on mathematical and statistical definitions, number systems, computer languages, acronyms and other related subjects. Pp. 336. Price 40s. W. Foulsham & Co. Ltd., Slough, Bucks.

Electrical Insulation Measurements, by W. P. Baker. Aimed at the industrial laboratory worker with a degree or H.N.C., this book starts with a description of the physical and chemical nature of insulating materials and the mechanisms of dielectric breakdown. Chapters cover measurement of dielectric loss, special techniques for liquids and tests on complete equipments. Pp. 180. Price 50s. George Newnes Ltd., Tower House, Southampton Street, London, W.C.2.

Outline of Radio and Television, by J. P. Hawker. A useful non-mathematical introduction to radio and television. Early chapters cover fundamental theory leading up to a description of the operation of valves and transistors. Amplifiers, radio receivers, tape recorders, monochrome and colour television are all discussed at some length. A chapter on stereophonic sounds includes a description of the Zenith/G.E. (Pilot-tone) system of stereo broadcasting. Pp. 399. Price 30s. George Newnes Ltd., Tower House, Southampton Street, London, W.C.2.

DATA TRANSMISSION DEMONSTRATIONS

CIRCUITS FOR SHOWING THE PRINCIPLES OF FREQUENCY-DIVISION

AND TIME-DIVISION MULTIPLEX SYSTEMS

By N. M. MORRIS, * B.Sc., A.M.I.E.E., A.M.I.E.R.E.

ANY industries are using various forms of data transmission as the basis of control, monitoring and alarm systems. There is consequently a need to educate people in these techniques, and in this article the author presents some relatively simple units, designed for demonstrating frequency-division and time-division multiplexing to technical college students. Readers may feel that some of the electronic circuits could be simplified by the use of more advanced techniques, but these are beyond the grasp of many students and the author feels fully justified in using the circuits outlined. The systems are limited to on-off applications to restrict their complexity.

FREQUENCY-DIVISION MULTIPLEXING

Fig. 1 shows the basic principle of f.d.m. The input data at frequencies f_1 , f_2 , f_3 etc. are added in a simple linear network, the output being k ($f_1+f_2+f_3+\ldots$) where k is a numeric. At the receiving end the signal is demodulated linearly to give an indication of the signals present at the input. At the outset it was decided to show by visual indication if a signal was or

* North Staffs College of Technology.

Fig. 1. Principle of frequency-division multiplexing.

was not present rather than monitor the output on meters. If metering is required the output from the filter circuits can be measured by a valve voltmeter.

Mixing circuit.—Three audio frequency inputs are used in the demonstration equipment, shown in Fig 2, the frequency difference being sufficient to ensure that they can be filtered by simple circuits at the receiving end. The adding circuit is a useful educational aid in itself to show the principle of linear frequency mixing using star-connected resistors.

Filter circuits.—A block diagram of the demodulator is shown in Fig. 3. In order to ensure isolation between the various stages, each filter is supplied from an emitter follower circuit, details of which are given in Fig. 6(a).

Simple RC filter circuits are used in the equipment to permit the use of elementary filter theory in describing its operation to students. The circuits are shown in Fig. 4.

Visual indication.—For demonstration purposes visual indication is advisable and the method adopted is shown in Fig. 5. The output from each filter circuit is rectified

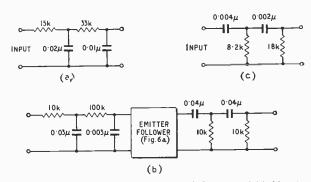
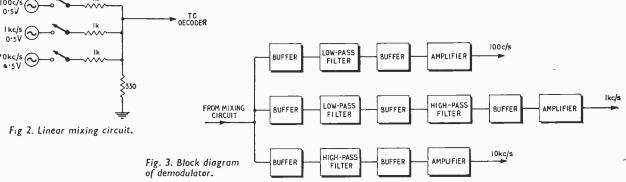


Fig. 4. Filter circuits: (a) 100 c/s, (b) 1 kc/s, and (c) 10 kc/s.



WIRELESS WORLD, JANUARY 1967

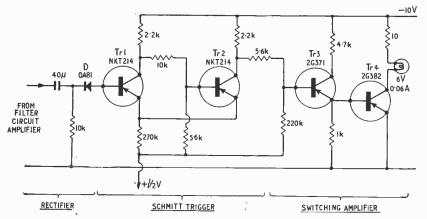
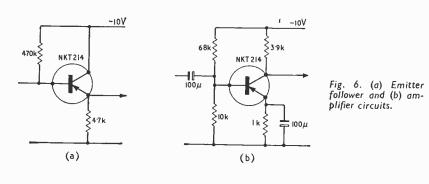
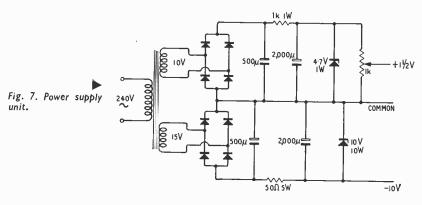


Fig. 5. Lamp drive unit.








Fig. 8. Completed demodulator.

and fed to a Schmitt trigger circuit which converts the rectified signal into a series of pulses. The pulses drive a switching amplifier, lighting a lamp when a signal is present. Since the repetition rate of the pulses is high the lamp appears to be on continuously when a signal is present. If continuous, rather than pulsed operation of the Schmitt trigger circuit is required, the output from the rectifier should be smoothed.

Circuit details.—The buffer and amplifier stages are shown in Figs 6(a) and (b) respectively. It is necessary at the design stage to ensure that the bias condition for each amplifier is correct, otherwise the circuits are quite conventional.

The filter circuits, even with the buffer amplifiers present, suffer slightly from loading effects and the values of R and C used differ from those predicted by theory. It was found that the values of the components used had to be selected carefully, but once this was done no further difficulties arose.

The output from the filter amplifiers is fed to the circuit shown in Fig. 5. The filtered signal appears across the $10\,\mathrm{k}\Omega$ resistor, positive voltages to the base of Tr1 being blocked by diode D. The $+1\frac{1}{2}\,\mathrm{V}$ rail ensures the correct operation of the Schmitt trigger and switching amplifier circuits.

Power supplies.—The $-10\,\mathrm{V}$ and $+\,\mathrm{l}\,\frac{1}{2}\,\mathrm{V}$ supplies should be ripple-free to prevent inadvertent operation of the indicator lamps. The total current taken from the $-10\,\mathrm{V}$ rail is about $0.2\,\mathrm{A}$ when all the lamps are on, which is well within the capabilities of a simple Zener diode circuit. The circuit used, which has adequate smoothing, is shown in Fig. 7.

Construction.—The completed receiving-end equipment is shown in Fig. 8. The electronic components are mounted on a piece of Veroboard approximately 9 in $\times 4$ in, but with careful design this size could be reduced considerably. The components are displayed under a Perspex cover to permit inspection by students. The power supplies are mounted at the back of the Veroboard and the $+1\frac{1}{2}$ V adjustment is brought out at one end.

TIME-DIVISION MULTIPLEXING

In time-division multiplexing the data switches are scanned sequentially and the information is sent along the line as a series of pulses. In addition to the data a synchronizing signal is necessary to identify the start of the train of data signals. The synchronizing signal may be combined with the data and separated at the receiving end by a sync separator, or for simplicity a separate synchronizing line can be used. The latter method is adopted in this case.

The scheme outlined in this article uses electronic logic units to scan the data sequentially, a synchronizing pulse being produced in the process. The basis of the system is shown in Fig. 9, the data being represented by the state of the switches (which give either a negative potential or earth potential) shown on the left-hand side of the diagram. The decoding circuit ignores information transmitted along the data line until it receives a pulse from the synchronizing link. When this occurs the decoding unit scans the information coming along the data link sequentially, and if information is present (corresponding to a closed switch at the transmitting end) the appropriate lamp lights at the receiving end.

Shift register.—A series of scanning pulses at the transmitting end are generated using a shift register. This

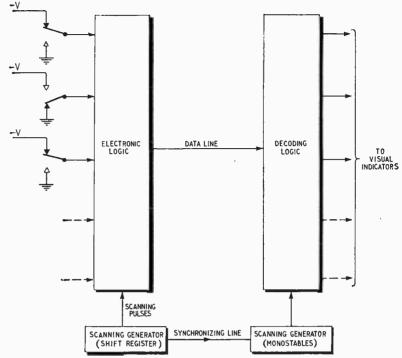
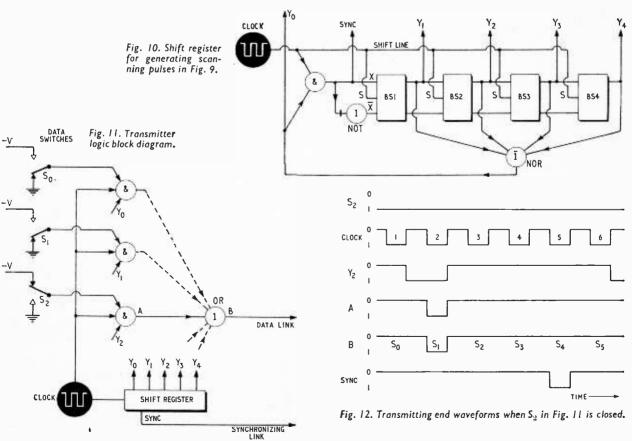


Fig. 9. Principle of time-division multiplexing.



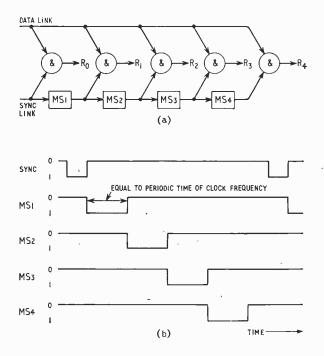
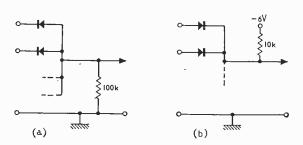


Fig. 13. (a) Decoder logic block diagram and (b) output waveforms from monostable circuits.

comprises four bistable circuits with other logic elements, shown in Fig. 10. Each time the positive going edge of a square wave is applied to the trigger or shift input S of BS1, the voltage at X is reproduced at Y_1 , i.e. it is "shifted in" to BS1. By the same means the voltage at Y_1 is reproduced at Y_2 and so on. Thus information in the register is moved along from one bistable to the next at the end of every clock pulse.

The synchronizing pulse for the data transmission system is obtained from the output of the AND gate which gives one pulse per cycle of the shift register when the clock signal and Y_0 are present simultaneously. At the end of the fifth clock pulse the "1" at the output of the AND gate is shifted into BS1, giving output Y_1 , which resets Y_0 to zero. This cycle is repeated every five clock pulses. Since the inputs to X and \bar{X} of BS1 must be complementary, the ouput from the AND circuit is connected to the X input of BS1 and the \bar{X} input is fed through a NOT gate.

Transmitting circuit.—The transmitting circuit is shown in Fig. 11. If S₂ is switched to the negative supply, all other switches being earthed, an output will appear at A, and therefore at B, only when the clock signal and



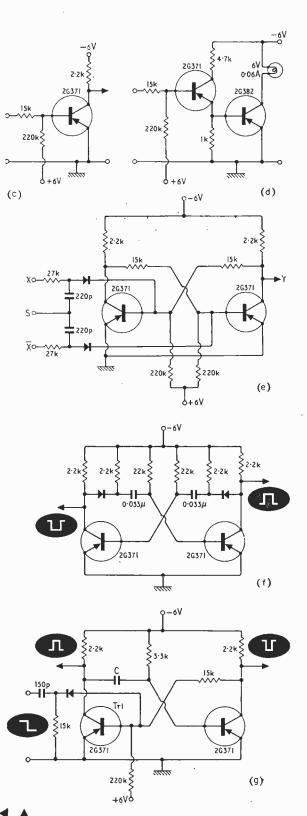


Fig. 14. Logic circuits: (a) OR, (b) AND, (c) NOT, (d) lamp drive, (e) bistable, (f) clock pulse generator and (g) monostable. All diodes are OA81.

 Y_2 are present, as shown in Fig. 12. As the "1" in the shift register moves along, it scans the state of the data switches in time sequence.

Decoding circuit.—The decoding circuit, shown in Fig. 13, consists of a number of AND gates, monostable circuits (MS1, etc.) and lamp drive units (not shown). The sync pulse arrives at the same time as the S_n pulse (see Fig. 12), hence if switch S_n is closed an output appears at R_n and the appropriate lamp lights. Since the outputs from all the monostable circuits are zero, lamp drive outputs R_1 , R_2 , etc. are zero at this instant.

The trailing edge of the synchronizing pulse triggers monostable MS1 into conduction, its output being a pulse of a duration which is arranged to be equal to the periodic time of the clock pulse generator, shown in Fig. 13(b). This ensures that any pulse appearing at a time equivalent to S₁ (Fig. 12) will give an output from the decoding circut at R₁. When the output of MS1 falls to zero it triggers MS2 into conduction, which gives an output at R₂ if a signal is present at S₂. Each monostable triggers the following one in turn until all outputs are zero when MS4 falls to zero.

The signals travelling along the data link are presented to all the decoder AND gates, but only one of these gates will have an input from the sync line (i.e. the sync line itself or one of the monostables) at any time, giving an

output only from the correct AND gate.

Using lamps as the output indicating device and a clock frequency between 1 and 10 kc/s, the repetition rate is high enough to give the appearance of continuous illumination when a signal is present. Loss of synchronization can be demonstrated by either disconnecting the

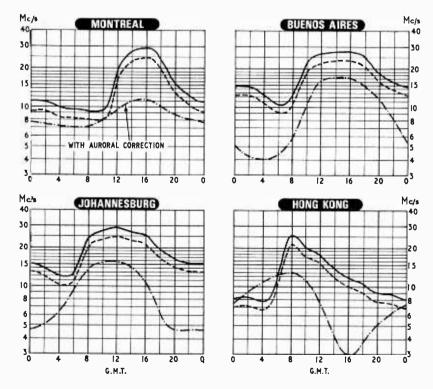
synchronizing link, giving loss of data, or by reducing the time which one of the monostable circuits conducts. The latter case results in incorrect decoding of the incoming data.

Logic circuits.—The circuits shown in Fig. 14 have been used by the author and should prove to be of value to experimenters. The clock pulse frequency is about 1 kc/s, the diodes in the clock generator circuit resulting in a good square wave output. Capacitor C in the monostable circuit has to be adjusted to give the required output pulse width, and a value of about $0.03\,\mu\text{F}$ was used by the author. The switching action of the monostable circuit is improved if a diode is used between the collector of Tr1 and the capacitor as in the clock circuit.

IMPROVEMENTS

The frequency-division and time-division multiplexing systems described here are intended for demonstration purposes, but using small improvements they are capable of much better performance. The filter networks in the frequency multiplexing method could be resonant filters or could contain active feedback circuits, allowing many more channels of communication. Step-by-step operations of the time multiplexing system can be demonstrated by the addition of one more wire between the transmitter and decoder, along which the clock signal is sent. The decoder would then contain some form of shift register to provide the scanning signal in much the same way as it is done at the transmitting end.

The author would like to thank his College for permission to publish this paper and Mr. K. Lawton for invaluable assistance in constructing the equipment.





H.F. PREDICTIONS JANUARY

The prediction curves show the median standard MUF, optimum traffic frequency and the lowest usable frequency (LUF) for reception in this country. Unlike the standard MUF, the LUF is closely dependent upon such factors as transmitter power, aerials, local noise level and the type of modulation. The LUF curves shown were drawn by Cable and Wireless, Ltd. for commercial telegraphy and assume the use of transmitter power of several kilowatts and rhombic type aerials.

The MUF is, by definition, the frequency at which communication should be possible for 50% of the time. Satisfactory communication will, of course, be possible, slightly above the MUF, but only for smaller percentages of time. The optimum traffic frequency is usually taken as 85% of the MUF.

JANUARY MEETINGS

Tickets are required for some meetings: readers are advised, therefore, to communicate with the society concerned

LONDON

3rd. I.E.E., I.Mech.E. & S.I.T.—
"Instrument transducers—a systematic approach" by L. Finkelstein and R. D. Watts at 5.30 at Savoy Pl., W.C.2.

4th. Royal Television Society.—Children's Lecture on "Thunderbirds" by G. Anderson at 2.0 at I.E.E. Savoy Pl., W.C.2. 4th. I.E.E.—Discussion on "Modular construction in electronic instrumentation"

at 5.30 at Savoy Pl., W.C.2.

4th. S.E.R.T.—"Record playing units"
by E. W. Mortimer at 7.0 at R.S.A., John

by E. W. Mortimer at 7.0 at K.S.A., John Adam St., W.C.2.

5th. I.E.E. & I.Mech.E.—Discussion on "Electrically signalled aircraft flying controls" at 6.0 at 1, Birdcage Walk, S.W.1.

trols" at 6.0 at 1, Birdcage Walk, S.W.1.
6th. I.E.E. & I.Mech.E.—Colloquium on
"Methods of interpreting biological signals" at 2.30 at Savoy Pl., W.C.2.
9th. I.E.E.—Discussion on "Recent developments in fuel cells" at 5.30 at Savoy
Pl., W.C.2.
10th. I.E.E.—"Glow and corona discharge tubes" by Dr. F. A. Benson and
others at 5.30 at Savoy Pl., W.C.2.
11th. I.E.R.—Symposium on "Navi-

11th. I.E.R.E.—Symposium on "Navigational aids for ground vehicles" at 10.30 a.m. at Middx. Hospital Medical School, W.1.

W.1.

11th. B.K.S.T.S.—"Audio instruments and measurements" by J. Kuehn at 7.30 at C.O.I., Hercules Rd., S.E.1.

12th. R.T.S.—"Integrated circuits and their applications" by I. Breingan at 7.0 at I.T.A., 70 Brompton Rd., S.W.3.

13th. I.E.E. & I.E.R.E.—Symposium

13th I.E.E. & I.E.R.E.—Symposium Standardization, servicing and maintenance of medical and biological electronic instrumentation" at 10.30 at Savoy Pl., W.C.2.

13th. I.E.E.T.E.—"Semiconductors for power" by K. G. King at 6.0 at I.E.E., Savoy Pl., W.C.2.

power" by K. G. King at 6.0 at 1.E.E., Savoy Pl., W.C.2.
16th. I.E.E.—Discussion on "Laboratory work policy" at 5.30 at Savoy Pl., W.C.2.
17th. I.E.R.E.—Symposium on "Radio microphones" at 6.0 at London School of Hygiene and Tropical Medicine, Keppel St., W.C.1.

18th. I.E.E.—"Multi-access computer systems" by Prof. M. V. Wilkes at 5.30 at Savoy Pl., W.C.2.
19th. I.E.R.E. & I.E.E.—"Practical ap-

19th. I.E.R.E. & I.E.E.—"Practical applications of computer programmes in electronic engineering" at 6.0 at I.E.R.E., 9 Bedford Sq., W.C.1.

24th. I.E.E.—"Coding in the auditory nervous system" by Dr. I. C. Whitfield at 5.30 at Savoy Pl., W.C.2.

25th. B.K.S.T.S.—"An audio noise reduction system" by Dr. R. M. Dolby at 7.30 at C.O.I., Hercules Rd., S.E.1.

26th. I.E.E.—"Ion propulsion" by D. Gignoux and J. Lazar at 5.30 at Savoy Pl., W.C.2.

I.E.E.—Discussion on "Use of 27th.

27th. I.E.E.—Discussion on "Use of electric optic effect for light modulation" at 5.30 at Savoy Pl., W.C.2.
27th. R.T.S.—"Education and closed circuit television" by W. G. Beaton at 7.0 at I.T.A., 70 Brompton Rd. S.W.3.
31st. I.E.E., I.Mech.E. & R.Ac.S.—Colloquium on "Adaptive control for aircraft" at 2.30 at Savoy Pl., W.C.2.
31st. I.E.E.—Discussion on "Some recent developments in servo-operated recent developments.

cent developments in servo-operated re-corders" at 5.30 at Savoy Pl., W.C.2.

BELFAST

BELFAST
10th. I.E.E.—"An introduction to information and communication theory" by Dr. A. M. Rosie at 6.30 at Ashby Institute, Stranmillis Rd., Belfast 9.

BIRMINGHAM

17th. S.E.R.T.—"Post Office Tower, London" by K. J. Lonnon at 7.15 at the University of Aston, Gosta Green.

RRADFORD

31st. I.E.E.—"The entrance requirements for degree courses and final results by Prof. G. N. Patchett at 6.30 at the University.

BRIGHTON
12th. I.E.E.—"The engineer and the law" by H. B. Morton at 6.30 at the College of Technology, Moulsecomb.

"Automation in North Atlantic air traffic control" by H. Cherry at 7.0 at the Uni-

versity.

31st. I.E.E.T.E.—"The future of telecommunications" by D. A. Barron at 7.45 in the Large Conference Room, Council

Tith. I.E.R.E.—"Silicon controlled rectifiers" by R. G. Dancy at 6.30 at the Welsh College of Advanced Technology. 13th. R.T.S.—"Latest developments in camera tubes" by W. E. Turk at 7.30 at

the Angel Hotel.

CHELMSFORD

16th. I.E.E. & I.E.R.E.—" Post Office towers and trunks" by J. H. H. Merriman at 6.30 at the Lion and Lamb Hotel.

20th. I.E.R.E.—"Quality and reliability" by J. G. Alder and D. Newton at 7.0 at North Gloucestershire Technical

EDINBURGH

10th. I.E.E.—"A theory and technique non-linear process identification" by A. B. Gardiner at 6.0 in the Carlton Hotel, North Bridge.

11th. I.E.R.E.—"The use of graphic

11th. I.E.R.E.—"The use of graphic input/output equipment with computers" by E. J. C. Fowell at 7.0 at Dept. of Natural Philosophy, the University.

17th. I.E.E.—"West London area traffic control experiment" by B. M. Cobbe at 6.15 in the Carlton Hotel, North Bridge.

FARNBOROUGH
12th. I.E.R.E.—" Proximity sensing by magnetic induction" by D. Barnard at 7.0 at the Technical College.

9th. I.E.E.—"A theory and technique of non-linear process identification" by A. B. Gardiner at 6.0 in Room 24, the

A, B. Gardiner at 6.0 in Room 24, the University of Strathclyde.

12th. I.E.R.E.—"The use of graphic input/output equipment with computers" by E. J. C. Fowell at 7.0 at Inst. of Engrs. and Shipbldrs., 39 Elmbank Cresc.

26th. I.E.E.—"Displacement capacitance transducer for study of cardiovascular science" by D. N. Smith at 6.0 in Room

24, the University of Strathclyde.

HORNCHURCH

26th. I.E.R.E.—"Some applications of electronics to oceanography" by A. M. East at 6.30 at the College of Further Education, Ardleigh Green Road.

LIVERPOOL

18th. I.E.R.E.—"Modern trends in nuclear electronics and why" by H. Bisby at the College of Technology, Byrom St.

MANCHESTER

MANCHESTER

10th. I.E.E.—"Post Office towers and trunks" by J. H. H. Merriman at 6.15 in the Renold Building, the University's Institute of Science and Technology.

NEWCASTLE-UPON-TYNE
11th. I.E.R.E.—"Micro - miniaturized
S.S.R. transponder" by D. H. Mehrtens at
6.0 at Inst. of Mining and Mechanical
Engrs., Neville Hall, Westgate Rd.
16th. I.E.E.—"Research and development in control engineering" by Prof. J. H.
Westcott at 6.30 at Rutherford College of

Technology. 18th. S.E.R.T.—" Aerials" by F. J. U. Ritson at 7.15 at the University.

NEWPORT, I.O.W.

11th. I.E.E., I.Mech.E. & R.Ae.S.—
"The Council of Engineering Institutions—how does it affect the professional engineer?" at 7.30 at the Red Lion Hotel.

27th. I.E.E.—"Telecommunications in our future society" by Prof. C. Cherry at 6.30 at the Isle of Wight Technical College.

NOTTINGHAM

11th I.E.R.E.—"The engineering of computer control in the engineering industry" by K. A. MacKenzie and B. Revell at 6.30 at Dept. of Physics, the University.

OXFORD

10th. I.Prod.E.—"Lasers and their application" by Dr. D. Walsh at 7.30 in the Dept. of Engineering Science, the University.

PAISLEY
18th. I.E.E.—"Teaching transistor electronics" by V. H. Attree at 6.0 at the College of Technology.

PLYMOUTH

5th. R.T.S.—"Teaching television" by A. M. Jones at 7.30 at the Studios of Westward Television.

11th. I.E.E.T.E.—"Lasers and their uses" by Dr. J. M. Burch at 7.30 at the College of Technology, Anglesea Rd. 25th. I.E.R.E.—"Circuit and systems design by digital computer" by J. S. Reynolds at 6.30 at Highbury Technical College, Cosham.

READING

18th. I.E.R.E.—"Self-adaptive control systems" by P. Atkinson at 7.30 at J. J. Thomson Physical Laboratory, the Uni-

SOUTHAMPTON
10th. I.E.E.—"Electrostatic machines, past, present and future" by Dr. A. W. Bright at 7.0 at the Lanchester Theatre,

the University.

17th. I.E.R.E. & I.E.E.—" Colour television" by S. M. Edwardson at 6.30 at Lanchester Theatre, the University.

STAFFORD

17th. I.E.R.E.—" Electronic exchanges" by E. S. Grundy at 7.15 at the College of Further Education, Tenterbanks.

WOLVERHAMPTON

10th. I.E.E.T.E.—"Microelectronics" by G. W. A. Dummer at 7.0 at the College of Technology, Wulfruna St.

NEW

PRODUCTS

equipment

systems


components


CARTRIDGE PLAYER

AN 8-track stereo cartridge system, for which RCA Victor provides the recorded tapes, is being introduced to Europe by Motorola. The basic player mechanism (overall dimensions $3\times6.125\times6.75$ in with preamplifier) will be supplied by Motorola to British manufacturers for incorporation into car, home or portable reproducers. Using $\frac{1}{4}$ in continuous tape the playing time available would be up to 80 minutes for a 400 ft length and 40 minutes for 200 ft tapes. The tape playing life is said to be 250 hours. Automatic track selection

with manual override selects the required track pair but no particular part of the recording. The player will not stop until the cartridge is withdrawn. Motorola claim that this deck has a tape speed $\pm 2\,\%$ at room temperature of $3\frac{3}{4}$ i.p.s. with total wow and flutter of $0.25\,\%$. Crosstalk is stated to be 45 dB at 1 kc/s and 25 dB at 8 kc/s with 40 dB separation at 1 kc/s and 8 kc/s and 25 dB at 100 c/s. The frequency response is stated to be "flat" from 30 c/s to $10\,$ kc/s.

WW 301 for further details







Autobalance Bridge

THE unusually wide range of measurements that can be undertaken by the Wayne Kerr B331 autobalance bridge is indicated by the extreme values in the various units. Using the 1 kc/s internal source and detector, the overall measurement ranges are 0.0001 pF to 0.25 Farad, 1 picomho to 1 kilomho, 1 milliohm to 1 T(2) (10¹² ohms) and 100 nH to 250 MH (Megahenrys). The full 0.01% accuracy applies from 1 pF to 10 nF, and from 10 nanomhos to 100 millimhos. Two meters provide simultaneous readings of the in-phase and quadrature terms of any component or complex impedance. Push buttons, associated with illuminated in-line displays, permit both readings to be backedoff by three decades, yielding a 6-figure resolution on all ranges. Special circuits are built-in to compensate automatically for the impedance of the measurement leads, which are terminated in an advanced type of Kelvin

clip. Outputs are provided for operating digital voltmeters, printers, recorders, pass/reject mechanisms or control circuits. Sockets for external standards permit comparative measurements and, used with the vernier controls, a discrimination of 10 parts per million can be realised. Wayne Kerr Ltd., Sycamore Grove, New Malden, Surrey.

WW 302 for further details





3-INPUT PLOTTER

FROM Electronic Associates Limited. Burgess Hill, Sussex, comes the 1131 Variplotter, designed for applications requiring simultaneous plotting of two variables against a third. Three independent servo-drive systems are provided, which with a basic sensitivity of 1 mV/in, 18 calibrated ranges, and continuously variable scale-factor potentiometers, provide flexibility in operation. A built-in timebase adds a t-v plotting capability, permitting fullscale sweeps over six calibrated ranges from 0.5 s/in. to 20 s/in. Separate timebase and pen-lift controls allow "dry runs" for scaling, prior to recording. Using solid-state circuitry and a zener diode reference system, the 1131 possesses plug-in ink cartridges, backlighted control switches, plug-in filters for line frequency and noise suppression, and blower type paper hold-down. It has a static accuracy of $\pm 0.1\%$; dynamic accuracy of $\pm 0.2\%$ at 7 in/s; and repeatability of $\pm 0.5\%$. Slewing speed is 17 in/s for the arm and 20 in/s for the pens. Input resistance is 2.5 megohms/V on ranges up to 20 mV/in, and 1 megohm constant on higher ranges. WW 303 for further details

8+8W Amplifier

INTENDED for use with ceramic cartridges, the Series 3 solid-state stereo amplifier with 8W output per channel is produced by the Tripletone Manufacturing Co. Ltd., 241a, The Broadway, Wimbledon, London, S.W.19. Output impedance is 15 Ω and the distortion is stated to be less than 0-2% at 8W r.m.s. The frequency response is flat ± 1.5 dB from 30 c/s to 20 kc/s. Sensitivities for 8W output are: disc 80mV into 2 M Ω ; tape 80 mV into 100 k Ω ; and radio 200 mV into 100 k Ω . The hum and noise level is -60dB referred to 8W. The price is £29 19s 6d.

WW 304 for further details

REED RELAYS

REED relay type 5858 by Hendrey Relays & Electrical Equipment Ltd. is suitable for ground or airborne use, with limiting values of 5 c.p.s. to 2 kc/s at 10 g and 50 g applied in any direction. The energising coil and reed units are encapsulated in a steel case which provides both mechanical and magnetic protection. The encapsulating material is an epoxy resin having excellent electrical characteristics and good temperature performance. The resin also forms the base of the relay carrying the connection pins, thus forming a robust unit unaffected by humidity, and suitable for use in adverse environmental conditions in ambient temperatures from -60°C to +120°C. The reeds are guaranteed to give a minimum of 2×10^h operations on full load, and response time of the contacts is better than 2 ms, with negligible bounce, both making and breaking. Maximum rating is 0.5 A or 30 V d.c. for 10 W resistive loads. Inductive loads should be suitably quenched. Three standard contact arrangements are provided: (a) two normally open; (b) four normally open; (c) two normally open and two normally closed. Coils can be wound for any d.c. voltage up to 100 V d.c. The relay is available in a range of terminations and mountings.

SEVERAL modifications have been

made to the f.m.-a.m. signal generator

MS27, by Radiometer of Copenhagen,

so that it can now accept stereophonic

modulation. Used in conjunction with

the composite output of a stereo genera-

tor such as the Radiometer SMG1 it is

possible to test stereo receivers at both

i.f. and v.h.f. The modulation frequency

response referred to the 1 kc/s level is

within ± 0.5 dB from 10 c/s to 60 kc/s.


WW 305 for further details

Personal Computer

INTENDED as a teaching aid, the Personal Analogue Computer (P.A.C.) by Pastoriza Electronics Inc. has been designed specifically for use by engineering students. This educational in-

strument provides students with a model that is somewhere between an actual dynamic physical system and a mathematical representation of that system. By using it, the student gains experience in associating physical behaviour with solutions of differential equations. P.A.C. consists of a control unit, one adder, two coefficient multipliers, two integrators, and an assortment of patch cords. Export distributor of the computer is the Raytheon Company, International Sales and Services, Lexington, Massachusetts, U.S.A.

WW 306 for further details




WARNING NOTE GENERATOR

BLEEPTONE is the onomatopoeic name of a compact, lightweight sonic generator. With a diameter of $1\frac{7}{8}$ in, and weight of only $1\frac{1}{2}$ oz, this device is intended for use as an audible note generator for warning purposes in commercial vehicles, stationary engines, boats, and for blind persons at pedestrian

crossings. It can be employed in places with heavy background noise and its effect will not be masked. It could be applied to sound a warning in a vehicle driver's cab, when tyre, oil, or brake pressures pass beyond a permitted level. The makers state that the note can be heard at distances up to 500 ft. The frequency at 12 V is 2.5 kc/s, at 16 V it is 2.6 kc/s, and at 2 V it is 2.2 kc/s; these d.c. voltages are nominal, maximum, and minimum, respectively. The current drain is 12-15 mA at 12 V, and a maximum of 20 mA at 16 V. Distortion is not more than 10% total harmonic content at nominal voltage. The drive circuit is similar to that used for self-maintained tuning forks. Two separate coils are arranged in the magnetic circuit, one to drive the rocking armature in the earpiece and the other to pick up the induced signal and provide feedback to the base of a transistor, which, with associated components forms an amplifier circuit. The fundamental frequency of operation is determined basically by the mechanical characteristics of the rocking armature. A. P. Besson and Partner Ltd., St. Joseph's Close, Hove, Sussex.

WW 308 for further details



Stereo Signal Generator


The external modulating voltage requirement has now been considerably reduced and only 3 V is necessary for full f.m. deviation. The main specification details for the MS27 are:—frequency coverage 0-3-240 Mc/s in five direct-reading ranges; there are 16 crystal check points on each range above $15 \, \text{Mc/s}$; incremental frequency 0 to $\pm 50 \, \text{kc/s}$; two output impedances 50 and $75 \, \Omega$; output levels are $0.1 \, \mu V$ to

0.1 V across a matched load; f.m. is 0 to ± 5 , ± 25 and ± 75 kc/s (0 to maximum of ±600 kc/s on the highest band) and a.m. is 0 to 80% directly read on the monitoring meter. The price of the MS27 from the exclusive U.K. agents, Livingston Laboratories Ltd., Livingston House, Greycaine Road, North Watford, Herts, is £363.

WW 307 for further details



WIRELESS WORLD, JANUARY 1967



EDUCATIONAL AFRIAL TEST BENCH

THE Sanders division of Marconi Instruments Ltd., Gunnels Wood Road, Stevenage, Herts., have introduced an aerial test bench. Designated type 6452, the bench enables the polar diagram and gain characteristics of a range of aerials supplied with the bench to be measured as instructional exercises. The aerial types supplied with the 6452 are waveguide horns, dipole feed, horn feed, paraboloid, dielectric end-fire, narrow wall and broad wall shunt slot linear arrays. Polar diagrams are measured by using the aerial on test to transmit and the horn (shown in the photograph) to receive. The resulting signal is then monitored on a v.s.w.r. indicator and noted for that particular position and angular deflection. Most of the aerials are designed to operate at a frequency of 9 Gc/s.


WW 309 for further details

Transistorized Multimeter

THE transistorized multimeter type 1305 by Comark, Littlehampton, Sussex, has input impedances of $1 M\Omega 30 pF$ and 2.2 M(1) 20 pF for the voltage ranges 1 mV to 300 mV and 1 V to 1 kV respectively. The minimum bandwidth 5 c/s-500 kc/s (-3 dB level) is for the a.c. $\times 10$ range and 5 c/s-1 Mc/s (-3 dB level) for the a.c. range. There are facilities to drive a recorder at 200 nA and 440 mV. Accuracies for d.c., a.c. and a.c. × 10 are respectively 2 %, 3 %, 4% with 0.1% per °C temperature variation. The a.c. scale is calibrated in r.m.s. for sine wave only. Two scales for resistance measurements provide linear ranges of from 100 \O f.s.d. up to $1 M\Omega$ f.s.d. and the usual reciprocal maximum readings of 10 ks and 100 M Ω . The size of the multimeter is $6.25 \times 5 \times 3.5$ in and it weighs 2.5lb. It is powered by three RM-12R mercury cells having a total life of 1,000 hours. WW 310 for further details

Digital Readout Device

A DIGITAL readout device, the TNR-50, by Transistor Electronics, U.S.A., is available in eight models to handle 8-wire b.c.d. input in 8-4-2-1 code with inputs as small as 3.5V. Other input codes can be accommodated. A supply voltage of +180V d.c. ± 10 V d.c. at 2 to 12 mA is required. Elements of the rectangular neon readout tube are controlled by internal all-transistor, decoderdriven circuitry that eliminates diode decoders, reducing the number of semiconductor components by 60%. All tube elements may be turned off when no indication is required. The readout utilizes a rectangular, long life Nixie tube with a flat face which brings numerals closer to the front for wideangle viewing. Numerals are 0.610 in high. Life expectancy is stated to be 100,000 to 200,000 hours. The unit measures 13 in high by 1 in wide. Its overall length ranges from 315 in to 432 in depending upon model and ter-



minal type selected. A choice of turret lug terminals or edge connectors is offered. This TNR-50 series may be custom designed to meet special electrical functions such as coded input to octal readout, counters and memories. Litton Precision Products, 503, Uxbridge Road, Hayes, Middlesex.

WW 311 for further details

10 ns Current Driver for Store Testing

DUAL current pulses identical in rise time, fall time, pulse delay and pulse width can be delivered by the model 1720 current driver developed by Computer Test Corporation, 3, Computer Drive, Cherry Hill, N.J., U.S.A. In tests on coincident-current stores, the 1720 can serve effectively as two individual drivers. Output A can drive an X-axis line while output B drives a Y-axis line. Since the current pulse parameters of both outputs are adjusted coincidentally by a single set of controls, the dual output design reduces the test setup time. Current amplitudes of the output pulses can be adjusted independently of one another over a continuous range of 50 mA to 600 mA. The full rated 1 A output of the driver can be achieved by throwing a front panel switch which commons the two outputs internally. The 1720 is also a true bi-polar current driver, providing positive or negative pulses relative to ground by operation of a polarity switch.

The output voltage rating is 60 V, positive or negative, and the driver is capable of withstanding a back e.m.f. of the same magnitude without damage. The 60 V output and the low output capacitance of 40 pF (worst case) combine to equip the driver with the ability to drive large inductive loads. The output current pulse has fast, linear rise and fall slopes, with durations less than 10 ns. Rise and fall times can be adjusted independently of each other.

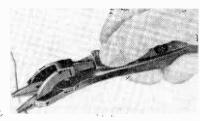
Pulse-shape is square-cornered, without overshoot, ringing or droop. Pulse-width is variable from 10 ns and pulse delay from 0 to 10 \mus. The instrument is both short-circuit stable and open-circuit stable. Automatic current limiting is provided to a maximum average of 200 mA. When this average current is exceeded, trigger pulses to the driver are automatically disconnected within 5 µs. Accordingly, any duty cycle up to approximately 95 % can be achieved with the driver.

WW 312 for further details

Wire Stripper


FOR stripping p.t.f.e. insulation from wire, sizes 7/0.0048, 7/0.0076, 19/0.0076 and 19/0.006, Hellermann have designed the H63 compression wire stripper. It is stated that this tool will strip off insulation without nicking or scratching the wire. Hellermann Electric Ltd., Gatwick Road, Crawley, Sussex.

WW 313 for further details



MINIATURE CERAMIC CAPACITORS

THE C333 series of miniature ceramic capacitors by Mullard are rectangular in shape and are only 1.9 mm thick to allow high packing densities on printed circuit boards using a 0.1 in grid. The capacitors are suitable for use in both domestic and industrial equipment. They consist of a thin plate of metallized ceramic material which is insulated with a protective lacquer to assure satisfactory performance under humid conditions. Each capacitor in this series measures $5 \times 8.5 \times 1.9 \,\text{mm}$ (excluding leads of 13.5 mm). The capacitance range is 3.9 pF to 150 pF, with a tolerance of 0.5 pF or $\pm 2\%$, whichever is the greater. Working voltage is 40 V d.c. over a temperature range of -25° C to +85° C and the insulation resistance measured at 10 V is greater than 1,000 M Ω . The close tolerance and high



stability of the new capacitors is said to make them particularly suitable for use in television i.f. transformers, tuned circuits and other applications calling for low-loss and high performance. Mullard Ltd., Mullard House, Torrington Place, London, W.C.1.

WW 314 for further details

Sweep Generator

THE Grundig (valve) WS3 sweep frequency generator, used in conjunction with an oscilloscope, displays all filter and pass-band response curves over a wide frequency range. Centre frequency ranges are 4 to 230 Mc/s and 470 to 800 Mc/s. The high output level of 500 mV at 60 Ω impedance is suitable for work on amplifiers, one stage at a time. The instrument is also suitable for trimming adjustments on aerials, for investigating cables and for transmission measurements of tank circuits, tank circuit filters, resonant circuits and bandpass filters. The unit comprises a wobbulator, a self-contained marker oscillator and a quartz crystal calibrator. In the u.h.f. range, the output frequency is generated by means of an oscillator with a continuously adjustable centre frequency. In the range 4 to 230 Mc/s, a fixed oscillator and a variable oscillator work via a mixer that supplies the filtered difference frequency simultanecusly to the sockets for direct and The adjustable adjustable outputs. marker generator has its own scale and the purpose of the additional fixed frequency crystal oscillator is to supply a marker pip spectrum with spacing of 2 Mc/s, 5 Mc/s or 10 Mc/s selected by a switch; an off position is included. It is possible to plug in separate crystals having a fundamental frequency within the range 2 to 11 Mc/s in order to produce markers with special spacings. The determination of bandwidth is independent of the position of the centre frequency. This is particularly important in the case of u.h.f., where exact

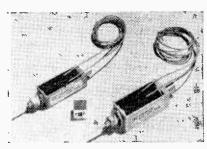
plotting of filter curves is possible by manipulating the fixed markers. The response at and between the picture and sound carriers in television i.f. stages can be accurately determined (irrespective of any sideband reversal) by plugging in a suitable reference crystal as described. Calibration of the adjustable marker-generator can be made with crystal accuracy. Reading errors are minimized by positive indication of the range in use on both the wobbulator (sweep frequency generator) scale and on the marker-generator scale. Grundig (Great Britain) Ltd., Newlands Park, Sydenham, London, S.E.26.

WW 315 for further details

Solenoids

A SERIES of general-purpose solenoids has been developed by the Electro-Mechanical Division of Standard Telephones and Cables, Ltd., Components Group, Footscray, Sidcup, Kent. The smallest unit (size 1) is only 0.5 in³ volume, weighs 1½ oz, and is said to have a performance comparable with that of conventional units 60% larger. Operating under 10% working-cycle conditions, the d.c. version can provide a force of 11 oz over a stroke of $\frac{7}{32}$ in for an input power of 30 W. The d.c. version of the next largest unit in this series (size 2) is 0.8 in³ volume, weighs $2\frac{1}{4}$ oz and, under the same operating conditions, including a $\frac{7}{32}$ in stroke, produces a force of 25 oz for 35 W input. Both units are being life tested and have completed over one million operations under 32 in stroke-10% working-cycle conditions. The new units are available in a.c. or d.c. versions with coils from 6 V to 48 V rated from 5% workingcycle to continuous operation, and are supplied with push or pull plungers. The plungers for pull use have either clevis or tapped-hole coupling facilities; push plungers have a non-magnetic thrust rod.

WW 316 for further details



V.H.F. TRANSCEIVERS


TWO new compact multi-channel v.h.f. low-power transceivers are being produced by G.E.C. They are designed for use as base stations in communications networks utilizing pocket radiotelephones such as the "Courier" and "Lancon." Both f.m. and a.m. versions are available, and each type consists of two items—a transistor transmitter/re-

ceiver measuring approximately $4\frac{1}{2} \times 10 \times 12\frac{1}{2}$ in, and a telephone-type control unit for iocal or extended control up to a distance of 100ft. Frequency range of the equipment is $70-100 \cdot c/s$ and $156-174 \, Mc/s$ for the f.m. model, and $62-88 \, Mc/s$, $79-101 \, Mc/s$ and $156-174 \, Mc/s$ for the a.m. version. Other ranges can be supplied. The equip-



ment is designed for 25 kc/s channel s p a c i n g . G.E.C. (Electronics) Ltd., East Lane, W e m b l e y , Middlesex. Ww 317 for further details

WIRELESS WORLD, JANUARY 1967



CO-AXIAL TERMINATIONS

THE Trio 600 series 2W and 5W terminations are low reflection loads for terminating 50Ω coaxial devices in their characteristic impedance. The frequency range is d.c. to 2.5 Gc/s with the v.s.w.r. of the termination less than 1.03. Maximum average sine wave power rating for the Type 600-2 is 2 W, for the 600-5 it is 5 W. The maximum peak power, with 1 µs pulse length, is 250 W for the 600-2 and 500 W for the 600-5. Termination accuracy is $50 \Omega \pm 1\%$ at d.c. Applications include acting as a matched termination for v.s.w.r. measurements of coaxial components; impedance termination for coaxial devices such as directional couplers and filters; as a dummy load for small transmitters up to 5 W output; and as a reference load for a hybrid junction or a power divider. Trio Instruments Ltd., Burnham Road Trading Estate, Burnham Road, Dartford, Kent.

WW 318 for further details

SUB-MINIATURE MICRO SWITCHES

SUBMINIATURE snap action micro switches from Cemco, U.S.A. are marketed in this country by A. F. Bulgin & Co. Ltd., By-Pass Road, Barking, The MAC 100-500 series operate at approximately 30gm, with small movements, and have a mechanical life of over 1 million operations. Housed in compression moulded phenolic cases, they operate within the temperature range $-65^{\circ}F$ to $+350^{\circ}F$. Electro-plated integral contact tags are easy to solder, and the contacts are silver. These switches meet MIL 6743 requirements, and are approved at up to 250V resistive. This is derateable for capacitive/inductive loads and for longer life. Types within the range are end-button with low force switch; endbutton with wire operator fitted; endbutton with leaf operator fitted, middle button with wire operator fitted, and middle button with leaf operator fitted. WW 319 for further details

RADIO MICROPHONE


RADIO microphones and equipment by S.N.S. Communications Ltd., Tropical Works, 851 Ringwood Road, West Howe, Bournemouth, Hants. now include the Type C Mk 11 system. This system, using phase modulation, permits five radio microphones to be operated simultaneously in the same location without mutual interference. In the transmitter, two stages of audio amplification modulate an overtone crystal oscillator circuit. the output of which is multiplied by a two-stage r.f. amplifier. The d.c. voltages for the oscillator and audio stages are stabilized at 7.5 V to ensure absolute minimum drift right to the end of battery life. The transmitter frequency range is 174.6 to 175 Mc/s in any one

of five channels. Frequency stability is 0.003% from -10° C to $+35^{\circ}$ C. Power output is 12 mW maximum. Audio frequency response is flat ± 2dB from 30 c/s to 8 kc/s. The power supply required is a 9 V battery, PP4 or equivalent.

The receiver has a squelch unit built in to quieten the system when the transmitter is switched off. This is particularly useful in small installations where the user wishes to control the system from the microphone end. A range of up to 50 yds is stated to be possible indoors, and greater distances outdoors. The receiver's bandwidth is ± 20 kc/s and its a.f. response is similar to that of the transmitter. The output can be

100 to 150 mV into $100 \text{ k}\Omega$, or -50 dBm for 30 Ω balanced. The weight of the transmitter is 8 oz including battery, and the weight of the receiver including battery and aerial is 91b. Type C equipment is G.P.O. approved and meets specs W6489 and W6490.

WW 320 for further details




Dual-purpose Transistor

SEVERAL new semiconductor devices are available from SGS-Fairchild Ltd., Planar House, Walton Street, Aylesbury, Bucks. Among them is the 2V435, a dual p-n-p diffused silicon planar epitaxial device. Intended as a medium current switch and v.h.f. amplifier, it is also useful for digital and analogue applications up to 300 mA. A high gain bandwidth product, and high fT at high currents make it a good unit for core store applications. It is also suitable for industrial chopper circuits. There is also a silicon diode for use as a series element in regulated

power supplies. Known as the BD118, it is encapsulated in a TO-3 can, and has a power dissipation of 15W. The VCEO is 60V, and the gain characteristic is said to be virtually linear over a range of current from 100 mA to 2A. A package of 7 matched transistors and 1 diode for 30W hi-fi amplifiers is known as the AF12. An accompanying data sheet includes a recommended amplifier circuit with a guaranteed performance. Full output is 30W into an 8Ω load, and 16W into a 15\Omega load, maintained over the audio range.

WW 321 for further details

Multipole Plug Socket




A QUICK and secure method of connecting miniature cables with up to 12 cores is said to be provided by the Rendar multipole jack plug and socket. In addition to its form as a connector, it can also be supplied with a large number of combinations of make and/or break contacts on the socket. Electrical contact is made by a slight clockwise turn of the plug after insertion, the plug remaining locked in this position. Rendar Instruments Ltd.

WW 322 for further details

WIRELESS WORLD, JANUARY 1967

Spectrum Analyser

THE Tektronix Type 491 is a precision, wide band spectrum analyser designed for rugged environmental conditions and easy mobility. A rack mounted version, the Type R491, is also available which is electrically identical and occupies a rack height of only 7 inches. Resolution and calibrated display dispersion controls are coupled, providing narrow resolution bandwidth at narrow dispersion, and wide resolution bandwidth at wide dispersion. Since dispersion is calibrated, frequency differences can be read directly from the c.r.t. Internal phase



lock provides stable displays even at 1 kc/s per div. dispersion. Other features of the 491 are minimum c.w. sensitivities from -110 to -70 dBm depending upon frequency, display flatness of +1.5 dBm over 100 Mc/s dispersion, trace intensification of high-speed segments of the displayed waveform, long persistence (P7) phosphor, and d.c. coupled recorder output. The oscilloscope-type triggering and sweep circuitry enables triggering from internal, external or line sources, with sweep speeds from 10 µsec/div. to 0.5 sec/div. The carrying handle adjusts for various tilt positions and serves as a support handle. A front panel cover acts as a storage case for all the standard accessories including adapters, cables, waveguide mixers and coaxial attenuators. The cabinet model is 71 in high, 123 in wide (including handle), 203 in deep (including rear feet and front cover). It weighs 40lb with all accessories. Power requirements are 50 watts, at 90 to 272 volts a.c., 48 to 440

WW 323 for further details

Stretch Cable

A NEW "stretch" cable has been announced by Bush Beach & Segner Bayley. Known as the Retraflex range, these cables readily stretch but repeatedly return to the original length without tangling. Retraflex cables are suitable for rack or drawer mounted electronic instruments, shielded microphone cords, cords for headset microphone assemblies, communication and electronic control cable, portable lighting equipment, soldering irons, household appliances and for any application where extensibility is required without the use of coils or excessive weight. The cable is available in continuous lengths on spools or cut lengths with the required terminals. Cables with one or multiple conductors use an elastomeric core and permit repeated stretching of up to 200% (from 100 to 300 ft, for example). Special constructions are available to order.

Three different types of jackets are manufactured for the cables—high strength silicone rubber, specially compounded polyvinyl chloride plastic or co-polymers of butadiene and styrene rubber. The silicone rubber jackets have moisture resistance, low temperature flexibility, and resistance to ozone, radiation, fungus and corona. They are chemically inert and provide protection in corrosive atmospheres. The plastic

compound jackets are oil resistant and have low temperature characteristics. The styrene rubber jackets offer high resilience, good abrasion resistance, low water absorption and good electrical properties. Within the whole range of these three types of jackets, Bush Beach & Segner Bayley, of Marlow House, Lloyds Avenue, London, E.C.3, are able to supply various conductors, bare and tinned copper, cadmium copper, special alloys, etc., and colour codings are available.


WW 324 for further details

Soldering Kit

THE Antex precision soldering kit consists of a durable and rigid plastic "toolbox" with a lift-off cover that can also serve as an iron stand. Contained in the box is an Antex Model CN 240 15 watt precision miniature soldering iron; fitted with a 3 in nickel plated bit. Two spare interchangeable bits (5 in and 3 in) are provided to enable a wide variety of work to be undertaken, with a reel of resin-cored solder, a cleaning pad, and a handy heat sink for soldering transistors, etc. In the kit is a 36-page illustrated booklet on "How to solder." All components of the kit fit neatly into place, with room for the iron to be SUB-MINIATURE TRIMMER

SUB-MINIATURE wire-wound trimmer potentiometer has been added to the range of resistive components manufactured by Pandect. Its physical outline corresponds to that of a standard TO-5 transistor, and the component is intended primarily for use in aeronautical, military and other high-grade electronic equipment meeting rigorous specifications. The new potentiometer is available in resistance values of 5Ω to 15 kΩ. It offers the high power rating of 1 Wat +75°C. Resistance-welding of base to lid ensures 100% environmental proofing over an ambient temperature range of -70 to +150° C. Adjustment of the potentiometer is made by a slotted spindle. The mechanism incorporates a simple slipping-clutch to guard against accidental damage due to excessive force being applied at the extremes of wiper movement. This arrangement is considered to be superior to internal mechanical stops, which are inevitably small and likely to break off under load. A silicone-rubber "O" ring is fitted to maintain the sealing between the case and spindle. Micro-welded connections are used internally to obtain maximum strength under severe vibration. The lead-out wires, which are gold-plated, arc brought out through a glass-tometal seal.

WW 325 for further details




stored complete with mains plug. Price of the kit is £2 9s 6d. Antex Ltd., Grosvenor House, Croydon, Surrey.

WW 326 for further details



WIRELESS WORLD, JANUARY 1967



Miniature Resistors

MADE in W. Germany by L. Siegert, Type RKL 2 carbon film resistors are stated to be among the smallest in the world (see ant in photo) with a body length of 0.102 in, a diameter of 0.035 in, and a weight of 0.011 grams. A carbon deposit, applied by pyrolysis to the ceramic substrate, is extended to coat cavities at the ends of the rod. The leads are soldered to nickel plating overlaying the carbon film in these cavities, and the leads (copper-nickel alloy) are gold plated to facilitate rapid soldering. Solder with a melting point not greater than 180° C should be used. This series of resistors is colour banded to the international colour code. The range is from 47Ω to $100 k\Omega$ with tolerances of $\pm 10 \%$ and $\pm 20 \%$. They have a power rating of 30 mW at 65° C, and a maximum self capacitance of 0.2 pF. Temperature coefficient under 10 kΩ is 250 p.p.m./° C, and from $10 \, \text{k}\Omega$ to $100 \, \text{k}\Omega$ it is 400 p.p.m./° C. Working voltage is 50 V a.c. They have a noise factor of 2 µV/V. In regular production and available through Nutec Electronics Ltd., Mercantor House, 5 East Street, Shoreham-by-Sea, Sussex.

WW 327 for further details

INFORMATION SERVICE FOR PROFESSIONAL READERS

To expedite requests for further information on products appearing in the editorial and advertisement pages of Wireless World each month, a sheet of reader service cards is included in this issue. The cards will be found between advertisement pages 16 and 19.

We invite professional readers to make use of these cards for all inquiries dealing with specific products. Many editorial items and all advertisements are coded with a number, prefixed by WW, and it is then necessary only to enter the numbers on the card.

Postage is free in the U.K. but cards must be stamped if posted overseas. This service will enable professional readers to obtain the additional information they require quickly and easily.

THE HOUSE OF BULGIN AT YOUR SERVICE

NEW RANGE OF DURALUMIN KNOBS











List No. K.542/ B.P.35

List No.

List No. List No. K.541/B.P.35 K.540/B.P.35 K.539/B.P.35

List No. K.538/B.P.35









List No. K.543/B.P.35 K.537/B.P.35

List No.

List No. K.535/B.P.35

List No. K.536/ B.P.35/Lagend

A fine new range of Knobs all turned from solid Duralumin and fitted with Allen set screws as standard. Two styles are available, seven plain circular types with spin finished tops and smooth sides; or two skirted types with "spin" tops and ribbed sides. The latter normally have plain skirts but legending is possible to customers' orders.

For full details send for priced data sheet.

NEW RANGE OF 'MULTI-DESIGN' KNOBS

NO GRUB SCREWS COMPLETELY CONCEALED COLLET FIXING









List No. K.544/1

List No. K.545/1

List No. K.546/1

List No. K.547/1



A unique new range of four beautifully designed Knobs produced to the most exacting standards, and varying from 1in. to $2\frac{1}{4}$ in. The bodies are moulded from black phenolic material, have smooth polished sides and are topped with a "spin" finished decor cap. Fixing is to in. shafts by our well proven four-jaw collet which is completely concealed within the Knob moulding itself (and not hidden by the usual bung). For details of this unique range send for data sheet. Full range of Skirted models (see left) soon available.

A. F. BULGIN & CO. LTD., Bye Pass Rd., Barking, Essex. Tel: RIPpleway 5588 (12 lines) MANUFACTURERS AND SUPPLIERS OF RADIO AND ELECTRONIC COMPONENTS TO RALTY HINISTRY OF WORKS

WW-104 FOR FURTHER DETAILS

"But where's the asterisked horse?"

IKE the page in the Wenceslas carol I have been treading somewhat apprehensively in the footprints of the mighty (see the Editorial, November issue) and doing my home work on the Electronics Economic Development Committee's Report, "Electronics and the Future." You no doubt have done likewise, but if not, then I commend this document to your attention, that is if your taste in literature runs to the macabre.

This Domesday Book is in the finest traditions of our industry, which, if it has no other claims to fame, is truly remarkable in that it harbours more committees than it does personnel. This pre-occupation with conclaves, which is accompanied by a secondary phenomenon known as "self-oscillation using paperwork coupling" is something which only a psychiatrist could adequately explain. The equivalent circuit of its first stage is that of a generator operating into a mismatched load impedance, across the terminals of which somebody has carelessly laid a crowbar. The net effect is, of course, that of a display of energy but little or no useful work done.

Now, nearly sixty names are given as having been in committee on this Report and most of them are top people, with, presumably, commensurate salaries. Behind the scenes, unhonoured and unsung, one darkly suspects the presence of a large number of secretaries and officials who actually did the digging out of the data provided. This formidable tally of expensive man-hours sat for two years and then laid its egg in the form of 35 pages of findings and statistics. One statistic which, regrettably, is not given is how much the two-year stint cost.

Statistics galore

Mind you, in other directions there are figures and tables in abundance; a goodly proportion of them carrying footnotes to the effect that they are conjectural or otherwise unreliable. Nevertheless, to the Managing Director who has had the Official Receiver hammering at his door for the past six months, the assurance that £9,916,000 worth of turntable units was made in 1958 must come as a complete answer to all his worries. (It will at least serve as a useful piece of chit-chat to work off on the Labour Exchange clerk when he signs on.)

But it would have been rather nice if, among the heavy-weight stuff we could have been given some trivia; like the net profit made by the industry last year expressed as a percentage of the capital invested. Or the ratio of directly productive employees to the others, or a graph showing the relative growth rates of the two categories over the past 30 years. I should also have liked to know just why the Electronic Engineering Association has been so cagey about giving a figure of employment for the capital goods side and why it only believes that output per head is £3,000. Can it possibly be that the E.E.A.'s finger is elsewhere than on the pulse? Or is there a more sinister reason?

I don't know what Her Majesty's Government is making of this Report, but the very best of British luck to you, Mr. Prime Minister, sir.

The most apt comment I can make on it is to quote these lines by Roy Campbell: —

You praise the firm restraint with which they write—I'm with you there, of course

They use the snaffle and the bit all right

But where's the bloody horse?

For incredibly, but perhaps not altogether unaccountably, the horse, in the shape of criticism of the industry's internal structure and policies, is conspicuous by its absence. Indeed, Dobbin is patted on its invisible rump—"We believe that the industry is therefore soundly based . . . "The leaks in the stable roof and the parlous state of the tack are shrugged off, although it is true that the Government stable-boy comes in for some well-deserved clips on the ear for various sins of omission, including neglect to supply the necessary fodder.

"Thinking is a prelude to production, not a substitute for it." I forget who said that (I'm sure the next post will remind me) but without doubt ours is the thinkingest industry that ever was. Consider, for a moment, two of the five conclusions reached in the Report concerning the consumer goods section of the industry:—

- (1) Output is static and exports are low in all but a few fields.
- (2) TV and radio receivers manufactured to British standards are not easily exportable to other markets without modifications.


Now, while you are recovering from the explosive impact of these revelations (including the clear implication in (2) that television isn't radio communication), pause and consider that it has taken two years' solid, constructive, coordinated thinking by a committee of 60+x to work that lot out. (What's that from the back of the class? Mr. Harold Wilson could have discovered this by spending ten minutes and two bicarb. tablets in any Works canteen at the mid-day break? Black mark that lad!)

Business acumen?

But the punch line comes in the recommendations which follow. "We have no specific recommendations for [the consumer] industry" says the Report, "since in this field, more than any other, success, both in profit and export performance, depends mainly on business acumen . . .". Since the figures for 1965 show that we exported only 4% of our television sets and 3% of our sound radio receivers, the aforementioned business acumen would appear to have trickled down a crack in the Works floor. But there is still no recommendation; not even the elementary one of designing a set which foreigners would consider to be good value for money.

One would have thought, too, that a warning bell would have been rung about the impact of microcircuits; so it is, up to a point, but the Report says no more (in fact, less) than was being said in Wireless World 18 months ago. And events have moved fast since then. Furthermore . . . but I've run out of space.

Now, the suggestion is not that the committee has loafed its way through two years. On the contrary, they have probably all worked extremely hard; which brings us back to the equivalent circuit and the expenditure of a vast amount of energy without doing anything significantly useful. When are we going to exorcise the "Crowbar Effect"?



'don't monkey with success'

That's what they told us when we wanted to glamourize the Avometer's looks to match its modern-as-tomorrow internal circuitry and meter movement. 'Avometer', they told us, is the household word for a high-sensitivity, accurate and super-rugged multirange meter. You, they told us, like the way Avometers handle, know you can trust their performance, have a genuine affection for them. OK, you win. Get your Model 8 Mk. III (illustrated) or Model 9 Mk. II (with International scales and symbols) from your local supplier or Avo Ltd., Avocet House, Dover, Kent. Telephone Dover 2626. Telex 96283.





Top Performance at rock-bottom prices money-saving Heathkit Instrument

The construction manual provided with the kit ensures successful assembly.

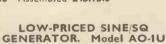


5in. Flat-face GENERAL PURPOSE OSCILLOSCOPE Model 10-12U

An outstanding oscilloscope

An outstanding oscilloscope
"Y" sensitivity 10 mV, r.m.s. per cm. at 1 kc/s.
Bandwidth 3 c/s-4.5 Mc/s. Frequency compensated input attenuator XI, X10, X100, T/B. 10 c/s-500 kc/s. in 5 steps. Two extra switch selected pre-set sweep frequencies in T/B. range. T/B. output approx. 10 v. peak to peak. Built-in IV calibrator. Facility for "Z" axis modulation. Electronically stabilised power supply. Power req. 100-250 v. A.C. 40-60 c/s. 80 watts. Fused. Front panel, silver and charcoal grey. Cabinet, charcoal grey, size 8\frac{1}{2} \times 14 \times 17 in. deep. Net weight 23lb. 56-page construction and operation manual.

Kit.....£35.17.6 Assembled £45.15.0



This inexpensive generator covers 20 c/s-150 kc/s with a choice of sine or square waves, the latter up to 50 kc/s. This generator is ideal for checking the fidelity and distortion of audio amplifiers and radio receivers. Output voltage ranges: Sine-wave 0-100 mV., 0-1 v., 0-10 v. (Dist less than 1 per cent). Squarewave 0-800 mV., 0-8 v., 0-80 v. Dimensions: 9½in. wide × 6½in. high × 5in. deep.

93222

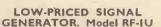
Assembled £21.5.0 Kit.....£14.15.0

3in. PORTABLE SERVICE OSCILLOSCOPE Model OS-2

Modern styling, lightweight and compact size, make this the ideal 'scope for service man, laboratory technician, amateur radio enthusiast or hobbyist. "Y" bandwidth 2 c/s-3 Mc/s. ± 3 dB. Sensitivity 100 mV/cm. TB 20 c/s-200 kc/s. in four ranges. Mumetal c.r.t. screen. Dimensions 5in. wide × 7\frac{3}{2}in. high × 12in. deep. Wt. 9\frac{3}{4}lb.

Kit.....£23.18.0 Assembled £31.18.0

Outstanding value in a low-priced 'Scope.



Provides extended frequency coverage on 6 bands on fundamentals and harmonics. Ideal for the alignment and trouble shooting of RF, IF and audio circuits. Large, easy-to-read dial. Pre-aligned coil and bandswitch assembly. RF output of at least 100 millivoits. 100 kc/s—100 Mc/s. fundamentals, up to 200 Mc/s harmonics. 400 cycle audio signal with 4 v. output. Dimensions 9½in. wide × 6½in. high × 5in. deep.

Kit.....£13.18.0

Assembled £20.8.0



See the full range of Heathkit models in the free catalogue

LOW-COST ANALOGUE COMPUTER. Model EC-IU

Serves a variety of Educational and Industrial needs!
Simple to build and use. Solves complex mathematical problems quickly. Excellent for training Engineering, Physics and Maths students in the principles and applications of analogue computers. Features include: 9 d.c. operational amplifiers with provision for balancing without removing problem setup. 3 meter ranges, built-in power supplies incl. 3 initial condition supplies, repetitive oscillator, 5 co-efficient potentiometers. Assortment of components and leads included for problem setting up. Separate operational manual supplied with kit. Modern styling, compact size 19½in. × 11½in. × 16in. deep. Wt. 36lb.

Kit.....£97.8.0 Assembled £122.0.0

TRANSISTOR TESTER Model IM-30U

Unmatched for quality and performance at the price.

Provides a complete d.c. analysis of PNP and NPN transistors and diodes. D.C. gain (Beta, Alpha) is read direct on calibrated scales. Four level switches facilitate fast, easy, test selection. Internal batteries for tests up to 9 v. Provision for connection to ext. power supply for higher deep × 102in. wide.

Kit.....£25.18.0 Assembled £36.10.0

LOW-PRICED RESISTANCE/CAPACITANCE BRIDGE Model C-3U



This compact, self-contained R/C Bridge is A.C. powered, and will be found equally valuable in the Laboratory, service workshop production line, etc. Measures capacitance from 10 pF—100µF. Polarising voltages from 5—450 volts. Resistance 100 ohms—5 Mohms. All readings are taken from large calibrated scales direct — no calculations required. Magic eye leakage indication. Dimensions: 9½in, wide × 6½in, high × 5in, deep.

Kit.....£11.5.0 Assembled £16.15.0

HARMONIC DISTORTION METER Model IM-12U

Will give fast, accurate noise and distortion measurement in amplifiers, receivers, trans-mission lines, speakers, etc. Measurements are read directly on large meter. High input impedance, precision components and Wien bridge circuit design assure excellent sensitivity

and high accuracy in all applications. Freq: 20 cycles to 20,000 cycles. Distortion: 1, 3, 10, 30, 100% f.s.d. Voltmeter: 0, 1, 3, 10, 30 volts f.s.d. Input resistance $300k\Omega$ Dimensions 13in. \times $8\frac{1}{2}$ in. \times 7in. deep. Weight 11lb.

Kit.....£26.15.0 Assembled £36.0.0

Many other models for Hi-fi enthusiasts, Radio Amateurs etc. See other page for details,

Prices quoted above are Mail Order prices

Prices include free delivery in U.K.

----DAYSTROM

DEPT. W.W.I, GLOUCESTER, ENGLAND
FREE BROCHURE AVAILABLE ON THE BRITISH INSTRUMENT RANGE OF MODELS
ALSO "AMATEUR" RADIO BROCHURE COVERING BRITISH & AMERICAN MODELS

So easy to build



So easy to use

Enjoy the BBC stereo FM transmissions with the New De-Luxe

TRANSISTOR STEREO FM TUNER (Model TFM-IS)

Mono version TFM-IM also available.

Designed to harmonise and match the "International Class" de luxe transistor amplifier, AA-22U

- * Professional, elegant, slim-line styling.
- * Tuning range 88-108 Mc/s.
- * 14 Transistor, 4-diode circuit.
- + Pre-assembled, pre-aligned RF Tuning heart.
- * 4 stage I.F. amplifier.
- * Own built-in power supply.

Available for your convenience in separate parts and can be built for a

Total price kit Model TFM-IM (Mono) £20.19.0 incl. P.T.

Total price kit Model TFM-IS (Stereo) £24.18.0 incl. P.T.

Optional extra: Walnut veneered cabinet £2.5.0.

Trim and brackets for cabinet mounting GMKI. £1.18.0.

The Outstanding 20 + 20 WATT TRANSISTOR STEREO AMPLIFIER Model AA-22U



This "International Class" amplifier offers you a realism and beauty of music never before obtainable at such a competitive price,

- * Professional, elegant, compact, slim-line styling.
- * The best of American transistor techniques in a British amplifier.
- Beautiful walnut veneered, fully finished cabinet available as an optional extra.
- 5 stereo inputs (five on each channel) accommodate pick-up, radio tuner, tape and two other sources.
- * 20 transistor 10 diode circuit.
- ★ Dimensions: 15% in. wide × 3% in. high × 12% in. deep.

Kit £39.10.0 less cabinet

Assembled £59.15.0 Inc. cabinet

Walnut cabinet for free standing use £2.5.0 extra.

Trim and brackets for cabinet mounting GMKI. £1.18.0.

COMPARE ANY HEATHKIT MODEL FOR PRICE, PERFORMANCE, QUALITY

3+3 W HI-FI STEREO AMPLIFIER KIT Model S-33H An inexpensi

fer with the high sensitivity necessary for lightweight miniature ceramic pick-ups (e.g. Decca Deram). De luxe version of the 5-33 with attractive two-tone grey Perspex panel. Kit £15.17.6 Assembled £21.7.6

W HI-FI MONO AMPLIFIER KIT Model MA-5



A low-priced general purpose Hi-Fidelity amplifier based on the popular S-33 for those who do not require a stereophonic system. Separate bass and treble controls. Gram and Radio inputs. Suitable for most crystal pick-ups. A printed circuit simplifies construction. Kit £11.9.6 Assembled £15.15.0

HI-FI MONO POWER AMPLIFIER KIT Model MA-12



odel MA-I2

A compact Hi-Fidelity power amplifier (including auxiliary power supply). 12 watts output. Wide frequency range and low distortion. A variable sensitivity control is fitted enabling it to be used with an auxiliary increase.

stereophonic system. Other applications includes sound reinforcement systems, transmitter modulators, for use with tape recorders, also as a general purpose laboratory amplifier.

Kit £12.18.0 Assembled £16.18.0

STEREO CONTROL UNIT KIT Model USC-I



mono pick-up. Kit £19.19.0 Assembled £27.5.0

HEATHKIT-THOMAS (Transistorized) ELECTRONIC ORGAN KIT (with Color-Glo) Model GD-325E Can be built with no knowledge of electronics Kit £205.0.0 Bench £14.10.0 Bench £14.10.0

(Price includes carriage and duty)

The CAR RADIO you have asked for-Model CR-I



Superb LW, MW entertainment wherever you drive with this compact unit. For 12 v. positive or 12 v. negative earth systems.

- * 8 latest semi-conductors (6 transistors, 2 diodes).
- * Powerful output (4 watts).
- * Very low battery consumption.
- * Pre-assembled and aligned tuning unit.
- Tastefully styled to harmonise with most car colour

Supplied in two units. R.F. amp kit, CR-IT, £1.13.6 incl. PT. IF/AF amp kit, CR-IA, £11.3.6.

TOTAL KIT (excluding LS) £12.17.0 incl. P.T. Quality 8in. x 5in. Loudspeaker £1.18.6 incl. P.T.

HI-FI EQUIPMENT CABINETS A range of equipment cabinets is now available. Designed for maximum operating convenience or for where room space is an

over-riding consideration, this range includes easy-to-build kits or ready-assembled cabinets in the white for finish to own requirements. Prices from £11/18/6 kit.

"MALVERN" (Illustrated) Kit. £18.1.0 (inc. P.T.).
Assembled (left in the white) £23.6.0.

HI-FI STEREO AMPLIFIER KIT Model S-99

Is w. output (9 per channel with 0.2 per cent. distortion at 9 w. per channel). It has ganged controls. Stereo/Mono gram, radio and tape recorder inputs and push-button selection. Ultra-linear push-pull output. P.C. boards. Attractive Perspex front panel with golden surround and grey metal chief. cabinet

Kit £28.9.6

Assembled £38.9.6

AMERICAN HEATHKIT MODELS

Fully illustrated American catalogue with full details of models for home, Amateur, Industry, etc., sent for only l/- post paid.

Deferred Terms available on orders above £10

MONO CONTROL UNIT KIT Model UMC-I

Ideal for use with MA-J2 or similar amplifier. Out-put 0.25 v. Send for full details.

Kit £9.2.6



Assembled £14.2.6

HI-FI SPEAKER SYSTEM KIT Model SSU-I

Model SSG-.

Ducted-port bass reflex cabinet "in the white." Frequency response is 40-16,000 c/s. Power rating 10 watts. Matched speaker units 8in. high flux (12,000 lines) with hyperbolic cone and 4in. hyperbolic cone and 4in. wide angle dispersion type for higher frequencies. Kit (with legs) £12.12.0



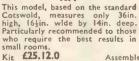
(less legs) £11.17.6 (inc. P.T.)

"COTSWOLD" SPEAKER SYSTEM KIT

This acoustically designed enclosure measures 26 x 23 x 14½in., and houses a special 12in. base speaker with 2in. speech coil, elliptical mlddle

speech coil, elliptical middle speaker together with a pressure unit to cover the full frequency range of 30-20,000 c/s. Its polar-distribution makes it ideal for really Hi-Fi Stereo. Delivered complete with speakers, cross-over unit, level control, grille cloth, etc. Left in the white for finish to personal taste, all parts are pre-cut and drilled for ease of assembly. Kit £25.12.0 Assembled £33.17.0

"COTSWOLD M.F.S." SPEAKER SYSTEM KIT





Assembled £33.17.0

DEPT. W.W.I, GLOUCESTER, ENGLAND

Member of the Schlumberger Group including the Heath Company MANUFACTURERS OF THE WORLD'S LARGEST-SELLING ELECTRONIC KIT-SETS

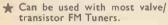
SAVE MONEY BUILDING ANY HEATHKIT MODEL



THE QUALITY KIT-SETS ANYONE CAN BUILD

A new dimension in SOUND! Listen to the BBC FM Stereo broadcasts on your existing tuner by converting it to Stereo with a low-cost transistorised FM DECODER, Model SD-L

Specially designed for use with Heathkit tuners, models FM-4U and AFM-1, but, because it is self-powered, it may also be used with most other makes of FM tuner.



★ Self-powered.

★ Solid state—7 transistor, I silicon diode circuitry.

★ Automatic stereo indicator.

★ Compact—free standing unit.

* So easy to build. So easy to operate.

Complete instructions given in manual for interconnection to Heathkit models and general guidance for other tuners.

KIT £8.10.0

Assembled £12.5.0

Use it with

FM TUNER KIT



Tuning range 88-108 Mc/s Flywheel tuning Attractive perspex front panel in two tone grey with golden trim Thermometer type tuning indicator, prealigned I.F. transformers. Own built-in power supply. Tuning heart model FMT-4U £2/15/- incl. P.T.

LF. amplifier and power supply, Model FMA-4U. Complete with case and valves £13.13.0. Sold separately.

Kit Total £16.8.0

MULTIMETER KIT Model MM-IU

Provides wide voltage, current, resistance and dB ranges to cover hundreds of applications. Sensitivity 20,000 ohms/volt D.C. and 5,000 ohms/volt A.C. Ranges: 0.1.5 v. to 1,500 v. A.C. and D.C.: 0-150µA to 15 A. D.C. measures resistance from 0.2\Omega to 20M\Omega. 4\sin. 50µA meter. A polarity reversing switch eliminates transferring test leads when alternatively measuring + and - voltages.





AUDIO SIGNAL GENERATOR KIT



Model AG-9U

10 c/s. to 100 kc/s., switch selected. Distortion less than 0.1%. 10 v. output metered in wave volts and dBs.

Kit £23.15.0

Assembled £31.15.0

DECADE RESISTANCE BOX KIT

Model DR-IU. Range I-99,999Ω in IΩ Steps. Ceramic switches throughout. Current rating from 500 mA, to 5 mA. according to decades in circuit. Polished wooden cabinet supplied complete.

Kit £10.18.0

Assembled £14.18.0

Prices Include Postage U.K.

BERKELEY Slim-line SPEAKER SYSTEM

A new concept in Heathkit loudspeaker design. The cabinet shell is assembled and finished in superb Queensland walnut veneer. Two specially designed speakers a 12in. bass unit and 4in. mid/high frequency unit and an L.C. cross-over network provide the smooth 30-17;000 c/s. frequency response. Its professional cabinet styling will blend with both traditional and contemporary decors. 15 ohm_nominal impedance. Size 26in. x 17in. x 7\(\frac{1}{4}\) in. deep.

Kit.....£19.10.0

Assembled-£24.

"OXFORD" LUXURY TRANSISTOR PORTABLE Model UXR-2

This superb transistor radio is the ideal domestic or personal portable Medium and Long Wave receiver. Solid leather case and handle. Easy-to-read tuning scale. Extra large loudspeaker. Push-button L, MW and tone. 10 semi-conductors (7 transistors plus 3 diodes). Sockets for personal earphone, tape recorder, car aerial. Internal 9-volt battery (not supplied), lasts for months, Latest printed circuit techniques.



Comprehensive easy-to-follow, fully illustrated Instruction Manual.

Kit......£14.18.0 incl. P. Tax

A.M./F.M. TUNER KIT

Tuning range 88-108 Mc/s. (FM)
16-50, 200-550, 900-2,000 m.
Flywheel tuning. Attractive
Perspex front panel in twotone grey with golden trim.
tuning indicator, pre-aligned
Switched wide and narrow A.M. bandwidths.
TUNING HEART Model AFM-TI £4/13/6 (inc.
P.T.) I.F. AMPLIFIER and Power Unit Model
AFM-AI. Complete with metal cabinet and valves
£22/11/6. Sold separately.

Kit Total £27.5.0

DUAL-WAVE TRANSISTOR PORT-ABLE RADIO KIT Model UXR-I

Presented in elegant real hide case with tasteful gold relief. Can be assembled in 4 to 6 hours and you have a set in the top flight of transistor portables. Pre-aligned 1.F. transformers, printed circuit and a 7In. x 4in. high flux speaker. high flux speaker.

Covers both Long and Medium waves. Dimensions 9½in, x 7½in, x 3¾in.

Kit £12.11.0 (Inc. P.T.)

SINE/SQUARE GENERATOR Model IG-82U

Covers 20 c/s.-I Mc/s. in 5 bands. Simultaneous

Sine and Square Wave outputs. Less than $0.15\mu S$ rise time and on Square Wave. Less than 0.5% distortion on Sine wave. Up to 10 volts output. This attractively styled generator is designed for maximum operating convenience. Size $13\text{in.} \times 8\frac{1}{2}\text{in.} \times 7\text{in.}$ deep.

Kit £25.15.0

Assembled £37.15.0

ELECTRONIC WORKSHOP KIT EW-I

20 exciting experiments can be made with this one kit Kit £7.13.6 (incl. P.T.)

Deferred Terms available on all orders above £10.

45 in. VALVE VOLTMETER KIT

Model V-7A
The world's most popular valve voltmeter with printed circuit and 1 per cent.
precision resistors to ensure consistent
laboratory performance. It has 7 voltage

precision resistors to ensure consistent laboratory performance. It has 7 voltage ranges measuring respectively D.C. volts to 1,500 and A.C. to 1,500 r.n.s. and 4,000 peak to peak. Resistance measurements from 0.1 ohm to 1,000 megohms, with internal battery. D.C. input resistance is 11 megohms and dB measurement has a centre-zero scale. Complete with test prod, leads and standardising battery. Power requirements, 200-250 v. 40-60 c/s. A.C. 10 watts.
H.V. and R.F. Probes available as optional extras.

Kit £13.18.6 Assembled £19.18.6

6in. VALVE VOLTMETER Model IM-I3U

Modern styling. Many extra features. Unique gimbal bracket allows bench, shelf or wall mounting Measures A.C. and D.C. volts 0-1.5, 5, 15, 50, 150, 500, 1,500. Resistance 0.1 to 1,000M2. Size Sin. x 12i4 n. x 42in. Complete with test prod and leads.



Kit £18.18.0 Assembled £26.18.0

DECADE CAPACITOR KIT Model DC-I

Capacity values 100 μμF to 0.11 μF In 100 μμF. steps. Precision silver-mica capacitors and minimum loss ceramic water switches ensures high accuracy. Kit £7.15.0 Assembled £10.18.0

TELEVISION ALIGNMENT **GENERATOR KIT** Model HFW-I

Offers the maximum in performance, flexibility and utility at the lowest possible cost. Several outstanding features have been incorporated in this model which are unusual in instruments in this price range. Frequency coverage 3.6 Mc/s. to 220 Mc/s. on fundamentals. Unique non-mechanical sweep oscillator system. High level output on all ranges. Sweep deviations up to 42 Mc/s. Built-in fixed and variable marker generator (5 Mc/s. crystal supplied).

Kit £38.18.0 Assembled £49.15.0 Kit £38.18.0 Assembled £49.15.0

Prices quoted are Mail Order Prices.

DEPT. W.W.I. GLOUCESTER, ENGLAND Member of the Schlumberger Group including the Heath Company.

MANUFACTURERS OF THE WORLD'S LARGEST-SELLING ELECTRONIC KIT-SETS

Thoroughly

dependable

AMATEUR TRANSMITTER KIT



Model DX-40U

Model DX-40U
Covers all amateur bands from 80 to 10 metres, crystal controlled. Power input 75 watts C.W. 60 watts peak controlled carrier phone. Outpeak controlled carrier phone. Outpeak controlled carrier phone. Outpeak controlled carrier phone. Outpeak controlled carrier phone. Modulator and power supplies are built-in. Single knob band switching is combined with a pin-network output circuit for complete operating convenience. A high-grade moving-coil meter indicates the final grid or anode current. Provision is made for the use of 3 crystals with access through a trap-door in the back of the cabinet. A 4-position switch selects the appropriate crystal or a jack for external VFO which can be used instead of the crystal(s).

Rit ... £29.19.0 Assembled ... £41.8.0

GENERAL COVERAGE RECEIVER KIT RG-I

GRID-DIP METER KIT. Model GD-IU



Functions as oscillator or absorption wavemeter. With plug-in coils for continuous frequency coverage from 1.8 Mc/s to 230 Mc/s.

Kit. £11.9.6 Assembled . £14.9.6

Additional Plug-in Colls Model 341-U extend coverage down to 350 kc/s. With dial correlation curves. 17/6.

TRANSISTOR INTERCOM KITS Models XI-IU and XIR-IU

9 v. battery operated. Up to five remote stations can be operated with each Master. The Master unit can call any one, combination, or all five Remote stations and any Remote station can call the Master.

Model XI-IU (Master)

Kit . . £11.9.6 Assembled . . £17.9.6 Model XIR-IU (Remote) Kit . . £4.9.6 Assembled .. £5.18.0

OSCILLOSCOPE TRACE DOUBLER KIT Model S-3U



This device will extend the use of your single-beam oscilloscope and, at a nominal cost, will give you the advantages of a double (or other multiple) beam 'scope.

Kit £13.10.0 Assembled £19.10.0 OSCILLOSCOPE ACCESSORY KITS

Demodulation Probe kit 337-C £2.17.6 Low-cap Attenuator Probe kit Pk-I £3.12.6 See also Oscilloscope page.

AMERICAN MARINE MODELS Prices include carriage, duty, import levy, etc.
DIRECTION FINDER, MR-21A 3WB transistor circuit, Kit .. £56.0.0 DEPTH SOUNDER MI-IIA Soundings to 200ft. Kit £35 10 0 FUEL VAPOUR DETECTOR MI-25
Transistor circuit. Kit ... £22.0.0 Kit .. £22.0.0 TACHOMETER MI-31A 6, 12, 24 or 32 v. D.C.

Kit .. £13.0.0 Please send for details.

" MOHICAN " GENERAL COVERAGE RECEIVER KIT

Model GC-IU

This fully transistor-



This fully transistorised receiver which includes 4 piezo-electric transfilters, is in the forefront of receiver design. It is an excellent portable or fixed station receiver. The R.F. "front-end" is supplied as a preassembled and pre-aligned unit. Its many features include a 10-transistor circuit, printed circuit board, telescople whip antenna tuning meter, and a large slide-rule dial giving a total length of approximately 70 inches. Housed in a steel cabinet and powered by two 6 volt dry batteries (not supplied), mounted internally, it gives frequency coverage from 580 kc/s to 30 Mc/s. in five bands; thus enabling world-wide reception. coverage from 580 kc/s to 30 mc/s. In five bands; thus enabling world-wide reception. Electrical bandspread covers the amateur bands from 80 to 10 metres—each band having a scale length of approximately 8 inches, BFO tuning and Zener diode stabiliser. Size 6\frac{1}{2}in. \times 12in. \times 10in.

Please write for specification leaflet.

Kit . . £37.17.6 Asmbld. . . £45.17.6

STABILISED POWER PACK Models MSP-IM and MSP-IW



Models MSP-IM and MSP-IW

Specially recommended for industrial and laboratory use, meeting the need for a reliable and versatile stabilised power pack capable of a very high performance. Input 200-250 v. 40-60 c/s., A.C., fully fused. Outputs: H.T. 200-410 v. D.C. at 0-225 mA. in 3 switched ranges. Unstabilised A.C., 6.3 v. at 4.5 A. centre-tapped. Two 3in. "easy-to-read" meters for reading voltage and current simultaneously. Separate L.T. and H.T. supply transformers. All output circuits are isolated. Size 13in. × 8½in. × 9½in.

MSP-IM (with meters) Kit .. £36.12.6 Asmbled .. £43.12.6

MSP-IW (less meters) Kit .. £29.17.6 Asmbid. .. £36.17.6

BALUN COIL UNIT

Model B-IU. Will match unbalanced co-axial lines to balanced lines of either 75 or 300X2 impedance. Frequency range 10-80 m., input up to 200 watts.

Kit .. £5.5.6 Asmbld. .. £5.18.0

TAPE PRE-AMPLIFIER KITS Models TA-IM and TA-IS

Combined Tape The Combined Tape
Record/Replay Amplifier
is available in both
monophonic and stereophonic models. Model TA-IM can be modified
to the stereo version with modification kit



TA-IC

TA-IM Kit £19.18.0 Asmbld. £28.18.0 TA-IS Kit £25.10.0 Asmbld. £35.18.0 TA-IC Kit .. £6.15.0

All prices are mail order and include free delivery in the U.K.

Deferred Terms

are available on all orders above £10

WELCOME TO OUR LONDON HEATHKIT CENTRE

See the British Heathkit range and a selection of American models etc. 233 TOTTENHAM COURT ROAD, W.I Tel: MUSeum 7349 We open MON.-SAT., 9 a.m.—5.30 p.m. THURSDAY II a.m.—2.30 p.m.

When you are in town we hope that you will visit us there.

DAYSTROM LTD.,

Dept. WW1, GLOUCESTER, ENGLAND WW-007 FOR FURTHER DETAILS

AMATEUR TRANSMITTER KIT

Model DX-100U

The World's most popular Amateur TX Kit



Completely self-contained. 150 w. D.C. input.

Built-in highly stable VFO and all Power Supplies.

The KT88 high-level anode and screen modulator stage gives over 100 watts of audio from less than 1.5 mV. Input.

Keying on CW is via the VFO and buffer amplifier cathodes; the other RF valves are biased beyond current.

Provision has been made for remote control operation,
Covers all Amateur bands up to 30 Mc/s, 'phone or
CW.

Assembled . . £106.15.0 Kit ., £81.10.0

AMATEUR BANDS RECEIVER KIT

Model RA-I The Ideal economically priced fixed station, portable or mobile receiver covering the Amateur bands from 160-10 m., each band separately calibrated on a large illuminated slider-rule dial. Features: Signal strength meter, tuned RF amplifier stage, half-lattice filter, adjustable noise limiter. Freq. coverage 160, 80, 40, 20, 15, 10 metre bands, 1.F. 1620 kc/s.

Kit . £39.6.6 Assembled . . . £52.10.0

AMERICAN HEATHKIT SINGLE SIDE BAND EQUIPMENT

Transmitters, Receivers, Transceivers. Send for details of models. Fully illustrated American Catalogue of Heathkit range sent for only 1/-, post-paid.

REFLECTED POWER METER KIT

Model HM-IIU Indicates, reliably but inexpensively, whether the R.F. power output of your transmitter is being transferred efficiently to the radiating antenna. Kit .. £8.10.0 Assembled £10.15.0

VARIABLE FREQUENCY OSCILLATOR KIT. Model VF-IU

Specially designed to meet the demand for the maximum possible flexibility from an amateur Transmitter which would otherwise be subject to certain limitations imposed by crystal control. Calibrated for all Amateur bands 160-10 metres, fundamentals on 160 and 40 m. Ideal for Heathkit DX-40U and similar transmitters.



and similar transmitters,

Kit .. £10.17.6 Assembled . . . £15.19.6 Q MULTIPLIER KIT. Model QPM-I

A reasonably priced Q Amplifier for the amateur and short-wave enthusiast. This self-powered unit (200-250 v. 50/60 c/s) may be used with communications receivers to provide both additional selectivity and signal rejection.




Models QPM-1 for 470 kc/s. IF. QPM-16 for 1.6 Mc/s. I.F. Kit, either model £8.10.0 Assembled £12.14.0

AERIAL TOWER KITS. Model HT-I, HT-IG

Height 32ft., sq. section 3ft. × 3ft. at base (no stays required). Accessories available as extras: HT-IG Kit (galvanised) £43.15.0

HT-I Kit (red oxide) £37.15.0

Please send me FREE CATA	ALOGUE (Yes/No)
Full details of Model(s)	
NAME	



ALPHABETICALLY...we can list the names **GEOGRAPHICALLY...** we can list the countries

All over the world students know that CREL HOME STUDY COURSES are supplying the answer to their need for advanced Technical Education in the field of Electronic Engineering Technology.

CREI PROGRAMMES ARE AVAILABLE IN:

Electronic Engineering Technology Industrial Electronics for Automation Computer Systems Technology **Nuclear Engineering** Mathematics for Electronic Engineers Television Engineering

Radar & Servo Engineering City & Guilds of London Institute: Subject 49

and Supplementary Studies Subject No. 300

Write for free brochures to:

C.R.E.I. (London) (Dept. W.W. 75) WALPOLE HOUSE, 173/176 SLOANE STREET, LONDON, S.W.1 Telephone: Belgravia 8662

NAME ADDRESS ELECTRONICS EXPERIENCE C.R.E.I. (LONDON) (DEPT. WW 75) WALPOLE HOUSE, 173/176 SLOANE STREET, S.W.1

PLEASE SEND ME (FOR MY INFORMATION AND ENTIRELY WITHOUT OBLIGATION) FULL DETAILS OF THE EDUCATIONAL


PROGRAMMES OFFERED BY YOUR INSTITUTE

INTERNATIONAL DIVISION OF CAPITOL RADIO ENGINEERING INSTITUTE WASHINGTON D.C.

WW-008 FOR FURTHER DETAILS

A new





Digital voltmeter DVM1

ADVANCE brings new engineering value to digital voltmeters.

The DVM1 gives you

- AC as well as DC measurement
- Accuracy 0.1% DC, 0.2% AC
- Solid state circuitry
- Range 1mV—2000V
- Millivolt resolution both AC and DC
- High input impedance—500 M/ohms on 2V d.c. range
- Fast resolution time—less than 50 mS.
- Overload protection

Price: £245

You will wish to know more about this new digital voltmeter from Advance. Write now for full specification and/or a demonstration.



ADVANCE ELECTRONICS LTD. (Instrument Division), Roebuck Rd, Hainault, Ilford, Essex, England. Telephone: 01-500-1000 Telegrams: ATTENUATE, ILFORD




45 0 8 65 12 8 67 3

WW-009 FOR FURTHER DETAILS

GOODMANS COMPLETE HIGH FIDELITY LOUDSPEAKER SYSTEMS

GOODMANS M RANGE embraces:-- the MAXIM-the smallest true High Fidelity loudspeaker in the world-the recently introduced MEZZO bookshelf system- the loudspeaker to live with - and the champagne-class MAGNUM-K of studio monitoring quality; each providing the maximum performance possible for its size.



24" x 15" x $11\frac{1}{4}$ " deep. 25 watt. 4-8 ohm. £36. 15. 0.

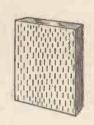


 $10\frac{1}{2}$ " x $5\frac{1}{2}$ " x $7\frac{1}{4}$ " deep. 8 watt. £17. 15. 7. inc. P.T.



Each system is meticulously finished in Teak or Walnut to order.

ELEGANZIA II —the super-slim system. 27" x 20" x $6\frac{1}{4}$ " deep. 15 watt. £27. 10. 0.



ge-The Greatest Name The Greatest Ra

GOODMANS FULL RANGE SINGLE UNIT HIGH FIDELITY LOUDSPEAKERS

Each of the six loudspeakers in this range covers the full audible frequency range, and mounted in an enclosure of the correct design each is a complete High Fidelity system. There is a unit to suit every requirement—amplifier output, room size, pocket and personal taste—from the economical Axiette 8 and TwinAxiette 8, through the more powerful Axiom 10 and Axiom 201, the Axiom 301, the world's most advanced twincone 12" speaker, to the connoisseur quality hand-built Axiom 80 transducer and the triple element Triaxiom 1220c with built-in Treble control.

If you choose an Axiom 201, 301 or 10, the unit's performance can be further enhanced, if desired, by the later addition of Trebax High Frequency and Midax. Mid-range units.



AXIFTTE 8 8"-6 watt £5.5.0. +18/6 P.T

AXIOM 201

£1.1. 8. 9.



TWIN AXIETTE 8 8"-6.watt £5.19.0. +£1.1.0. P.T.



AXIOM 10 10"-10 watt £6.5.0. +£1.2.0. P.T.



AXIOM 80 91"-6 watt £18. 8. 11. +£3.5.1. P.T.



AXIOM 301 -15 watt 12" -20 watt 12' £1680



TRIAXIOM 1220c -20 watt 12"-£15.10.0. £19.19.0.

Impedance of each speaker is 15-16 ohms, unless otherwise stated

Please send MAXAMP 30 booklet and 1967 Hi-Fi Manual together with name and address of my nearest Goodmans Name.

Address.

WW1167

GOODMANS MULTIPLE SPEAKER HIGH FIDELITY SYSTEMS

For a very low distortion, high sensitivity loudspeaker system choose a

Goodmans 3-way system, employing an Audiom Bass unit, and pressure-driven horn-loaded Midax mid-range and Trebax high frequency units, with crossover network and attenuators. Or you can "stage-build" a system, starting with an Axiom 201 or 301 unit, and improving the system in stages by the addition of a high frequency and then a mid-range unit. Advantage: each stage is a complete High Fidelity system improved by adding the next stage. whichever you choose, the range of Goodmans components offers you an

economical High Fidelity system of the finest quality and performance. BASS UNITS

AUDIOM 51 BASS

-15 watt

12"



AUDIOM 81 BASS



AUDIOM 91 BASS 15"-25 watt -50 watt 18"-£25. 6. 3. £28, 11, 10

Standard Versions of all Audiom speakers are available for Public Address work and Musical Instrument amplification (Electric guitars etc.)











Range: 2,500-20,000 c/s. 25 watt £6, 16, 11.

20 watt £7. 13. 9,

TREBRA SN/ZUAL COMPlete Range: with XO and attenuator. Range: 2,500-20,000 c/s.

AUDIOM 61 BASS


£15. 0. 0.

-20 watt

ATTENUATOR

HEAR the Goodmans range at your Goodmans dealer-soon. Or send the coupon for your free copy of Goodmans Manual, giving full specifications of all Goodmans products, recommended enclosure drawings and helpful advice.

A Division of Radio Rentaset Products Ltd.



SILENTBLOC LIMITED

Andre Rubber Co. Ltd. is another Silentbloc Company

MANOR ROYAL .

CRAWLEY

· SUSSEX

Telephone: Crawley 27733 Telegrams: Silentbloc Crawley Telex: 87177
Silentbloc products are also manufactured by Silentbloc (Australia) Pty. Ltd., Melbourne
Broadway/S507

WW--011 FOR FURTHER DETAILS



with the rugged PROVED reliability of the

PYE 'VANGUARD' mobile radio

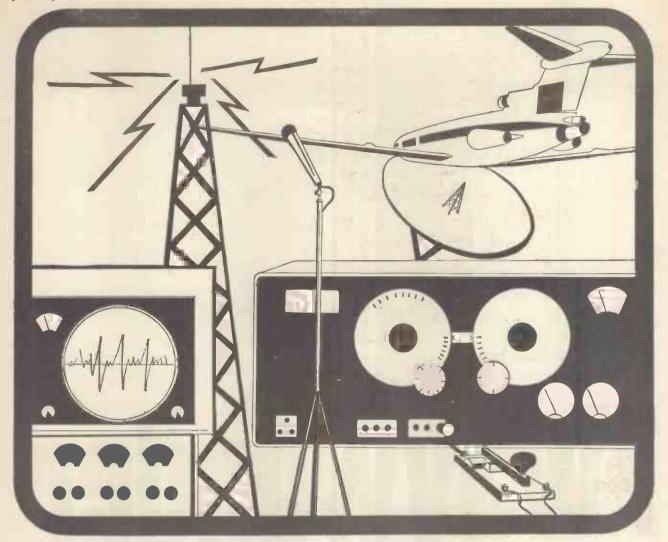
- □ Up to 100W r.f. output □ All-transistor receiver with low current consumption on stand-by \(\square\) Up to 4W audio output
- G.P.O. approved; meets U.S., Canadian and European specifications

 Sealed I.F. block fitters
- ☐ A.M. or F.M. versions ☐ Dust and splash-proof
- \Box Option of $12\frac{1}{2}$ kc/s, 20/25/30 kc/s or 40/50/60 kc/s channel spacing

 1 to 10 channels available

Pye Telecommunications Limited, Cambridge, England Telephone Cambridge 61222. Telex 81166





WHERE THE GOING IS TOUGH, THE NEED FOR QUALITY VITAL GOVERNMENTS AGREE ON TEONEX VALVES.

Governments all over the world have chosen TEONEX Valves for vital civil and military roles requiring compliance to E.V.S. or M.I.L. standards. In spite of rising demand for these valves from government departments the world over, increased production facilities have made it possible to offer the TEONEX range (incorporating the entire range of British-produced valves or their Continental equivalents) for use outside the U.K. only.

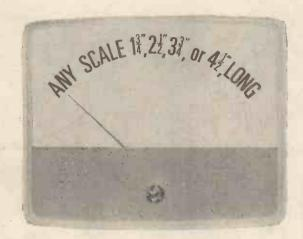
Price list and technical specifications may be obtained from:—

TEONEX LIMITED

2a Westbourne Grove Mews, London, W.11 England.



Export Enquiries Only Please!



7 waywonder

Taylor Fynelines don't just look good. Every one of them gives you 7 invisible but important advantages:

- 1 Proven Centre-Pole Movement
- 2 High Torque-to-Weight Ratio
- 3 Shock-Proof Jewel Bearings
- 4 Magnetic Shielding
- 5 Maximum Coil Clearance
- 6 BS89/54 'Industrial' Accuracy.
- 7 Non-Fading Scales

There are eight different Fyneline ranges to meet a very wide variety of panel meter applications. And in most ranges, full-scale deflection can be produced by 10mV-1000V dc, 10µA-30A dc, 10-1000V ac, 50µA-50mA ac, or thermocouple outputs of 10mA-5A. Maximum currents can, of course, be increased by external shunts or transformers. Both unbreakable fronts and transparent mouldings with coloured insets (as illustrated) are available in every size; all mouldings are completely flat for shadow-free readings. No wonder Taylor Fynelines are setting new standards



in panel meters. For complete technical and price information, write to Taylor Electrical Instruments Ltd., Montrose Avenue, Slough, Bucks., or telephone SLough 21381. Telex 84429.



(Photograph by courtesy of the G.L.C.)

...and in your own armchair

Not so far-fetched with electrostatic loudspeakers and stereo broadcasts.

Properly handled, stereo radio is a vital step towards the closest approach to the original sound.

Watch the Radio Times for that "S".

For details of the QUAD range (including the multiplex decoder for stereo broadcasts) send a postcard to: The Acoustical Manufacturing Co. Ltd., Huntingdon. Tel: Huntingdon 2561/2.



for the closest approach to the original sound

VOLTAGE STABILISATION



What's so special about ADVANCE CVT's?

the men behind them-and proven reliability

The nationwide team of Advance advisory engineers really understand how to remedy unstable power supplies. Behind this team are more men, who designed and developed the Advance formula for voltage stabilisation — proven a million times over during the past twenty years. The men behind Advance Constant Voltage Transformers provide a round-the-clock service. Contact us today, and tomorrow you can have their expert advice—free of charge and uninhibited by any deficiency in products or range. We also have a very good booklet on Voltage Stabilisation. Ask us for a copy.

RANGE DATA As well as the very wide range of Advance standard units, there are thousands of non-standard permutations ready for your emergency call. Advance CVT's give stabilised output to $\pm 1\%$ or better, from input variations of up to $\pm 15\%$. They respond in less than one cycle and are fully protected against short circuit or breakdown in the load equipment.

The standard range covers power ratings from 15W to 1500 W. For true sine wave output, the Advance CVN CVS range offers standard models from 75W to 6000W, with harmonic distortion reduced to as little as 3%.



ADVANCE ELECTRONICS LIMITED

VALVES FOR: Radio and T.V. Retailers T.V. Rental Groups Trade Service Radio Relay Companies Audio Equipment **Electronic Equipment** Instrumentation Computer Manufacturers Aircraft, Marine and Radar Communications Equipment **Public Corporations** Civic Councils Educational Authorities Hospitals and Medical Schools Research and Development Government Departments AIR REGISTRATION BOARD AND MINISTRY OF AVIATION APPROVED

ALWAYS PHONE Primacle FIRST



PINNACLE ELECTRONICS LTD

ACHILLES STREET . NEW CROSS . LONDON S.E.14

Tel: Tideway 7285

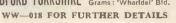


THE LINTON — here you can see exactly what you get for your money when you buy the Linton, compact twin speaker system from Wharfedale. Remember Wharfedale speaker systems are the finest in the world — and the best value for money too! For colour folder giving full details of the Linton write to Dept. WWI Selected for the DESIGN CENTRE LONDON.

> Frequency range 40 c/s - 20,000 c/s Impedance-Suitable for 8 or 15 ohm amplifier

Power handling capacity 10 watts rms (20 watts peak)
Size 19" x 10" x 10" Weight 18 lb
Finished in walnut or teak veneers £18.12.7. (tax pt id)







Wireless World

INFORMATION SERVICE FOR PROFESSIONAL READERS

To obtain further details of any of the coded items mentioned in the Editorial or AdvertIsement pages of this issue, please complete one or more of the attached cards entering the reference number(s). Your enquiries will be passed on to the manufacturers concerned and you can expect to hear from them direct, in due course. Cards posted from abroad require a stamp. These Service Cards are valid for six months from date of publication.

PLEASE USE CAPITAL LETTERS

Pour obtenir tout autre renseignement sur tout article mentionné dans l'Editorial ou dans les pages publicitaires de ce numéro nous vous prions de remplir une ou plusieurs des cartes ci-jointes en inscrivant le numéro ou les numéros de référence. Vos demandes de renseignement seront transmises aux fabricants intéréssés qui, entemps voulu, vous feront parvenir une réponse. Il est nécessaire d'affranchir les cartes postées l'étranger. Ces cartes de service sont valides pendant six mois à partir de la date du publication.

PRIERE D'UTILISER DES CARACTERES D'IMPRIMERIE

Weitere Einzelheiten über irgendwelche Artikel, die auf redaktionellen oder Anzeigenseiten erschienen erhalten Sie, Indem Sie eine oder mehrere der beigefügten Karten ausfüllen und die Kennummer(n) angeben. Ihre Anfrage wird an den Hersteller weitergeleitet, und Sie werden dann direkt von ihm hören. Karten, die im Ausland aufgegeben werden, müssen frankiert werden. Diese Service-Karten sind sechs Monate vom Ausgabetag gültig.

BITTE IN BLOCKSCHRIFT AUSFÜLLEN

Per ulteriori particolari in merito agli articoli menzionat nel testo o nelle pagine pubblicitarie di questo numero. Vi preghiamo di completare una o più delle schede allegate citando il numero o i numeri di riferimento. La Vostra richiesta sarà inoltrata ai fabbicanti interssati che Vi risponderanno direttamente. Le schede dall'estero dovono essere regolarmente affrancate. Questo scontrino di servizioé valido per sei mesi dalla data di pubblicazione.

SI PREGA DI COMPILARE LE SCHEDE STAMPATELLO

Con objeto de obtener más detalles de cualquiera de los artículos mencionados en las páginas editoriales o de anuncios de este número sírvase rellenar una o más de las unidas tarjetas citando el número o numeros de referencia. Sus consultas serán transmitidas a los fabricantes interesados de qulenes tendrán noticias directamente a su deibo tiempo Las tarjetas enviadas desde el extranjero requieren franqueo. Estas tarjetas de servicio son validas durante 6 meses a partir de la fecha de publicación.

SIRVASE ESCRIBIR CON LETRAS MAYUSCULAS

10-12 Watts - 5 kVA

DRAKE TRANSFORMERS

Mains Transformers
Chokes

Audio Output Transformers
Audio Input Transformers
Saturable Reactors
Coils




Current Transformers
Transistor Transformers
Inverter Transformers
Screened Microphone
Transformers

Wide Band R.F. Transformers

DRAKE TRANSFORMERS LTD., BILLERICAY, ESSEX

Billericay 1155

Integrity in Instrumentation



Factory within a factory

Matching the extremely high Sifam standards of manufacture is the service that the company provides. Typical of the lengths to which Sifam go to achieve complete customer satisfaction is the Small Order Section.

Intended primarily to give fast delivery on small orders destined for prototype equipment, this is virtually a factory within a factory. It recreates in miniature Sifam's normal manufacturing, assembly and testing procedures. Independently equipped and staffed, the whole section is a "clean area"; the air supply is filtered and employees change into special dust-free clothing before entering.

Sifam delivery dates are ordinarily extremely good; by enabling these to be cut to a third or even a quarter, the Small Order Section allows manufacturers to obtain instruments for prototype equipment without costly delays.



SIFAM ELECTRICAL INSTRUMENT COMPANY LIMITED

WOODLAND ROAD TORQUAY DEVON ENGLAND

Telephone: TORQUAY 63822

Telegrams: SIFAM TORQUAY


S5G

MICRO SWITCHES IMMEDIATE DESPATCH



* I MILLION OPS. 5 amp. c/o Sub-miniature Micro-switch.

2/5 each per 1,000



★ 10 amp. c/o PUSH BUTTON. Panel mounting. **Buttons** in six colours.

5/4 each per 500.



C-5 LOW TOROUE PRECISION ROTARY SWITCH.

5 amp. c/o.

* 1 million operations.

6/3 each per 1,000. VV-15-1A



★ 15/10 amps. c/o.

★ 100,000 ops. 1/8 each

per 1,000. Single Throw 1/6 each

LIMIT SWITCH WL 10 FGA2



* 10 amp. 2 circuit CASED FOR UNDER ARDUOUS CONDITIONS. MECHANICAL HANDLING. MACHINE TOOLS, LIFT GEAR.

ROLLER LEVER AS ILLUS. As low as 45/5 each



V-10-1B I MILLION

OPERATIONS. ★ 10 amp. c/o.

COMPARE OUR SPEC. & OUR PRICES WITH OTHER SIMILAR

TYPES. Screw Terms 2/2 each per 1,000 V-10-1A Solder Tags 1/11 each per 1,000 VV-5GW-1A44

* LIGHT FORCE

* 4 gms. Wire actuator.

* Designed for coin-operated mechanisms.

4/1 each per 1,000

U.L. APPROVED (Appr. No. 32667)

ALWAYS AVAILABLE FROM STOCK

U.S. MIL. SPEC.

611 T Delay Relay



39/11 each.

- **★** 2, 5, 15, & 25 Delay secs.
- ★ 15 amp. c/o micro-switch fitted.
- * LARGE RANGE OF A.C. & D.C. **OPERATIONS**

SYT MINI-TIMER



AUTOMATIC RE-SET ★ DIAL RANGES 10 secs, to 6 hours. * Mains operation. 5 AMPS. DOUBLE POLE DOUBLE THROW SWITCHING INCORPORATED. Accuracy $\frac{1}{2}\%$. From £9.2.3 each.

STP Sub-Mini Process Timer



Automatic Re-set ★ Plug-in Octal base. * Mains operation. Built-in 2 amp. c/o. switching.

★ 10 secs. to hour. From £5.1.8 each.



AT-10

PNEUMATIC TIMER - delay relay

- Fully adjustable up to 200 seconds. Fitted with 15 amp. S.P.D.T. switch.
- ★ One model provides delay after energise or delay after de-energise.

App. £6.0.0 dependent on quantity.

SWITCH-TL 2 GNA PROXIMITY



- * FOR BATCHING, CONVEYORS, MACHINE TOOL CONTROL, PACKAGING, SORTING,
- SENSES FERROUS AND NON-FERROUS
 - OBJECTS.
 NEEDS NO MECHANICAL FORCE OR
 PRESSURE TO OPERATE.
 SOLID STATE SENSING HEAD, plus Power

From £6.14.5 each.

Latest development: Proximity head: Requiring NO POWER PACK: app. £11.0.0

NORTHERN STOCKISTS AND DISTRIBUTORS: GORDON WILSON (AUTOMATION) LTD. BLACKBURN 59921
SOUTHERN STOCKISTS AND DISTRIBUTORS: EDMUNDSONS ELECTRONICS LTD. NEW CROSS 9731
MIDLAND STOCKISTS AND DISTRIBUTORS: B.P.G. ELECTRO-MECHANICAL SUPPLY CO. LEICESTER 61460

(Dept. W.W.9) OMRON PRECISION CONTROLS

313 Edgware Road, London, W.2

Tel.: Paddington 2370



WW-022 FOR FURTHER DETAILS

CHASSIS and CASES



H. L. SMITH & CO. LTD.

Electronic Components · Audio Equipment

287/289 EDGWARE ROAD, LONDON, W.2. Tel: PADdington 5891/7595

We shall be pleased to quote for all your component requirements.

BLANK CHASSIS

SAME DAY SERVICE

Of over 20 different forms made up to YOUR SIZE. (Maximum length 35in., depth 4in.)

(Maximum length 35in., depth 4in.)


SEND FOR ILLUSTRATED LEAFLETS
or order straight away, working out total area of material
required and referring to table below, which is for four-sided
chassis in 16 s.w.g. aluminium.
48 sq. in. 4/6 176 sq. in. 9/10 304 sq. in. 15/2
80 sq. in. 5/10 208 sq. in. 11/2 336 sq. in. 16/6
112 sq. in. 7/2 240 sq. in. 12/6 368 sq. in. 16/6
112 sq. in. 8/6 272 sq. in. 13/10 and pro rata.
P. & P. 2/6 P. & P. 3/P.
Discounts for quantities. More than 20 sizes kept in stock for

Discounts for quantities. More than 20 sizes kept in stock for

callers.
FLANGES (¿in., ¿in.), 6d. per bend.

STRENGTHENED CORNERS I/- each corner.

PANELS: Any size up to 3ft. at 6/- sq. ft. 16 s.w.g. (18 s.w.g. 5/3). Plus post and packing.



CASES

ALUMINIUM, SILVER HAMMERED FINISH


Type		Price	Type		Price
U	4 x 4 x 4*	10/-	Y	8 x 6 x 6*	 . 26/6
U	51 x 41 x 41	15/6	Y	12 x 7 x 7	 . 41/-
U	8 x 6 x 6	21/-	Y	13 x 7 x 9	 . 46/-
U	15 x 9 x 9	44/6	Y	15 x 9 x 7	 . 48/6
W	8 x 6 x 6	21/-	Z	17 x 10 x 9	 . 66/-
W	12 x 7 x 7	34/-		19 x 10 x 8	
W	15 - 9 - 8	441	*Haint		

Plus post and packing.

Type U has removable bottom or back, Type W removable front, Type Y all-screwed construction, Type Z removable back and front.

THIS IS VSMF

VISUAL SEARCH MICROFILM FILE



This VSMF installation contains over 300,000 pages of fully-indexed data.

VSMF IS INTERNATIONAL

Established 6 years in USA—now being produced in Britain and Japan—soon to be produced in Europe.

VSMF IS EFFECTIVE

Average saving per Installation in USA exceeds \$23,000 per annum, eliminates lost or misfiled data, always up-to-date.

VSMF IS COMPACT

Only 12 sq. ft. of floor space to store 390,000 pages of data.

VSMF IS UNIQUE

Copyright indexing method ensures rapid access to any item.

VSMF is now being produced in Britain by Information Handling Ltd.—a joint subsidiary of the two technical publishing divisions of the International Publishing Corporation—The National Trade Press Ltd. and Kelly-lliffe Ltd. The system is in widespread use throughout the USA and has stood the test of six years' service in critical conditions in defence plants.

The first British file will contain indexed catalogue data on products used in the Electronic, Electrical and Mechanical Engineering Industries. If you manufacture such products VSMF offers an efficient and inexpensive means of placing your data before specifiers.

If you use such products then VSMF can improve your information facilities and cut design costs.

VSMF is now being produced in Britain by Information Handling Ltd., 161/166 Fleet St., London, E.C.4. Telephone: Fleet Street 5011,

Please send information on how product data can	NAME
be inserted into VSMF	COMPANY
Please send information on	ADDRESS
the use of VSMF in industry	Mail to Information Handling Ltd., 161/166 Fleet St., London, E.C.4.

YOU CAN NOW BUY THE WORLD'S FINEST SPEAKER VALUE

The 700 Mark V Range

Specially designed to provide outstanding range, smoothness and uniformity of frequency response with freedom from self generated forms of distortion up to levels more than adequate for domestic listening. The speakers in this range all have a highly developed dual radiating system with optimum termination of both cones - voice coil impedence 15 ohms.



Power handling capacity in appropriate enclosures:-

780 Mk. V

Price £3.19.7 8 in. 6 watts r.m.s. 12 watts peak. (inc.11/7 P.T. and P. & P.)

7100 Mk. V 10 in. 8 watts r.m.s. 15 watts peak. (inc. 13/9 P.T. and P. & P.)

Price £4.14.3

7120 Mk. V 12 in.. 10 watts r.m.s. 18 watts peak. (No P.T. but inc. P. & P.).

Price £4.18.6

Send for full technical data sheet with suggestions for enclosures to:

REPRODUCERS AND AMPLIFIERS LTD. Frederick Street, Wolverhampton England

LOUD SPEAKER MANUFACTURERS TO THE RADIO INDUSTRY SINCE 1930



Elcom complete mixing equipment is designed around the well known Elcom Electronic Fader which provides a noise free stepless fade.

A wide range of equipment is available from the transportable four channel Mono/ Stereo battery/mains units to large multi-channel studio consoles.

Standard equipment can be provided at low cost with an unlimited combination of facilities to customers specification, and we are pleased to discuss specific requirements and submit quotations.



For full details write or phone: ELCOM (NORTHAMPTON) LTD. WEEDON ROAD INDUSTRIAL ESTATE NORTHAMPTON. Tel. Northampton 51873

A member of the Painton group of Companies

WW-026 FOR FURTHER DETAILS

all over coverage!

RECTIFIER offers

NATIONWIDE SERVICE

Large stocks of I.A. products-Off shelf deliveries Normal list prices

HARPER ROBERTSON ELECTRONICS LTD. 97 St. Georges Road, Glasgow C.3* Douglas 2711 INDUSTRIAL ELECTRONIC

CONTROLS (MANCHESTER) LTD. Box 6, Russell Street, Heywood, Lancs. Heywood 60640, 69390

TOWNSEND COATES LTD.
Coleman Road.
Leicester, Leics.
Leicester 68561

SASCO LTD. Gatwick Road, Crawley, Sussex Crawley 28700 also Hitchin 2242 · Cumbernauld 410

LUGTON & CO. LTD. 209/212 Tottenham Court Road, London, W.1 Museum 3261/9

ELECTRONIC COMPONENT SUPPLIES (SLOUGH) LTD. 2 Wellington Street, Slough, Buckinghamshire Slough 26367/8 HARMSWORTH TOWNLEY & CO. Harehill, Todmorden, Lancs. Todmorden 2601

A. C. FARNELL LTD. 81 Kirkstall Road, Leeds 3, Yorkshire Leeds 3511

S.D.S. (PORTSMOUTH) LTD. 67/69 Commercial Road, Portsmouth, Hants. Portsmouth 20465

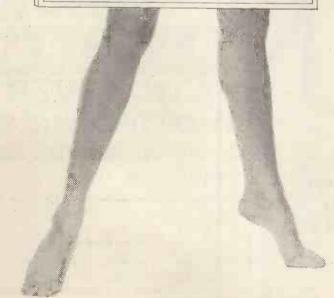
D.T.V. GROUP 126 Hamilton Road. London, S.E.27 Gipsy Hill 6166 EASTERN AERO ELECTRICAL SERVICES LTD. Building 44, London Airport North,

Building 44, London Airport North, Hounslow, Middlesex Skyport 1314 THE ELECTRICAL EQUIPMENT

COMPANY (N.I.) LTD. Kelvin House, 51/53 Adelaide Street, Belfast 2, Northern Ireland Belfast 26222



International Rectifier, Hurst Green, Oxted, Surrey. Tel: Oxted 3215 Telex: Rectifier Oxted 95219



The KEF/BBC Monitor Speaker — manufactured by KEF British Broadcasting Corporation to BBC designs and patents.



Now it can be heard and bought at

You are invited to come and listen to the best loudspeaker in the world.



The monitor loudsneaker used by the British Broadcasting Corporation to judge the quality of its radio and television programmes has been developed by a highly ex-perienced team of research workers and studio engineers over many years. In fact the model in current use is the result of thirty years' continuous experience in operational broadcasting during which period the best brains and ears in Britain have contributed to its evolution.

DESCRIPTION

A monitor speaker must reproduce the programme signal with the greatest possible accuracy without modification of tonal quality and

devoid of coloration. Broadcasting and recording organisations use high quality speakers to assess the aesthetic and technical merits of

their programmes.
The BBC Monitor Speaker represents the best possible compromise between all the various requirements in the present state of the art added to which it has been tested at every stage of its development by subjecstage of its development by super-tive comparison between the re-produced sound and the original. In this regard, this loudspeaker is virtually unique since no other organisation has access to such splendid facilities for both subjecassessment and technical analysis.

The KEF|BBC Monitor Speaker re-tails at £190 including a 35 watt equalized amplifier and stand. A model for wall mounting is also available.

THE NEW STUDIO 99
OPEN 10 A.M. — 9 P.M. INCLUDING SATURDAY.
(Closed all day Thursday).

PARK OUTSIDE-NO METERS.



Studio 99 is the only showroom in the world where you can hear the BBC Monitor Speaker.

STUDIO 99 LTD., 81 FAIRFAX ROAD, SWISS COTTAGE, LONDON, N.W.6. Telephone MAI 8855. HOW TO GET THERE Nearest underground stations: Swiss Cottage and Finchley Road, Buses 2, 2A, 13, 113 WW-028 FOR FURTHER DETAILS



606/ST/300

24v DC Input / 240v AC Output / 50 c/s De-Luxe, 2-Colour, Transportable case

FOR THIS SUPERB **300 VA SINE WAVE**

RANSIP STATIC INVERTER with THYRISTOR Control System

AVAILABLE FOR IMMEDIATE DELIVERY

PRICE £169



INDUSTRIAL STRUMENTS

STANLEY ROAD . BROMLEY . KENT Telephone: RAVensbourne 9212/3.

PLEASE SEND

● Full specification of TRANSIPACK 606/ST


.... TRANSIPACK 606/ST at £169 ea

Remittance enclosed £.....

NAME

ADDRESS

WW-029 FOR FURTHER DETAILS




Everywhere Astralux Voltage Stabilising Transformers outperform and outdate conventional C.V.T. systems

HERE'S WHY ASTRALUX V.S.T. IS REPLACING C.V.T. IN INDUSTRY AFTER INDUSTRY:

Better Performance. That means improved Output Voltage Stabilityoutput voltage maintained within ± 0.5% for input voltage changes of + 10% - 20%. Even when the voltage fluctuation is as great as + 10% to -30% the V.S.T. will maintain the output voltage to within ± 1%. ● Latest Materials. High temperature (Class F) materials give optimum reliability and increased safety margins on operating temperatures. • Low external field. The latest techniques in magnetic core design give improved performance, coupled with high efficiency, while still offering low external fields. Stable Voltage—Stable Prices.

ASTRALUX prices remain stable over long periods, so costing a job ahead is facilitated with this advanced system. Over10,000 models! The ASTRALUX V.S.T. Standard Range consists of ten basic models with over a thousand variations on each. No other manufacturer offers such a choice, or can offer such economical prices. . Low Cost Specials. Youcan order V.S.T. 'specials' at little more than the cost of standard units. Our design department will be happy to prepare prototypes to your specification, for incorporation into equipment under development.

Free illustrated booklet giving full details of ASTRALUX V.S.T. from



ASTRALUX dynamics limited TRANSFORMER DIVISION . BRIGHTLINGSEA : COLCHESTER . ESSEX . TEL: BRIGHTLINGSEA WW-030 FOR FURTHER DETAILS

The first comprehensive range of THIN FILM MICROCIRCUITS Operating from 6-12v D.C. supply voltages

RS Flip Flop JK Flip Flop **Delay Multivibrator** Double and Multi Input 333377 Schmitt Trigger Gates Gate & Buffer **Current Driver** Steering Circuit

Hybrid Microcircuits offer the following advantages:-LOW Cost, Volume (0.07 cub. ins.), Weight (2 gms.) HIGH Noise immunity (approx. 3 volts.), Degree of reliability.

WIDE Operating temperature range. -30°C to +100°C. Choice of standard circuits (and non-standards to order at reasonable prices)

FERRA

FERRANTI LTD · FERRY RD · EDINBURGH 5 · SCOTLAND · Tel: (031) DEAn I2II

WW-031 FOR FURTHER DETAILS

ED/T7

For the professional or Amateur user who likes the Best.



840C £66

Communication receiver at a moderate price. MANUFACTURING STANDARDS OF THE HIGHEST ORDER, 8 B&A valves Superheterodyne circuit. FREQUENCY RANGES:

Range 112.4—30 Mc/s Range 25.2—12.9 Mc/s Range 32.5—6.1 Mc/s Range 4 . . 1.12—2.58 Mc/s Range 5 480—1,150 kc/s

Ranges 4 and 5 include the International Distress Frequencies.

 Model No.
 Cash Price

 EC10
 £48
 0
 0

 840C
 £66
 0
 0
 No. Gash Price £60 6 3 Model No. EB35 940£60 6 3 .£185 0 0 £66 EA12

You can pay by 9 equal monthly payments without any extra charge.

Please write for current rates. A 4d stamp will bring you these and a full range of Eddystone Literature, THE WORLD'S FINEST SETS. Carriage paid per passenger train. SATISFACTION GUARANTEED

SEND FOR LITERATURE TO

The Eddystone

Specialists

SERVICES LTD.

49/51 COUNTY ROAD VERPOOL, 4

Telephone: AINTREE 1445

ESTAB. 1935

TELEPRINTERS -



Codes: Int. No. 2 Mercury/Pegasus Elliot 803, Binery and special purpose Codes.

2-5-6-7-8 TRACK AND MULTIWIRE EQUIPMENT



TELEGRAPH AUTOMATION

AND COMPUTER PERIPHERAL

ACCESSORIES

Picture Telegraph, Desk-Fax, Morse Equipment:
Pen Recorders, Switchboards; Converters and Stabilised
Rectifiers; Tape Holders, Pullers and Fast winders;
Governed, Synchronous and Phonic Motors; Teleprinter Tables and Cabinets; Silence Covers; Distortion and Relay Testers; Send/Receive Low and High
Pass Filters; Teleprinter,
Morse, Teledeltos Paper,
Tape and Ribbons; Polarised and specialised relays
and Bases; Terminals V.F.
and F.M. Equipment;
Telephone Carriers and
Repeaters;
Transmitters; Diversity,
Frequency Shift, Keying Equipment; Line, Mains

Repeaters; Multiplex Transmitters; Diversity, Frequency Shift, Keying Equipment; Line, Mains Transformers and Suppressors; Racks and Consoles; Plugs, Sockets; Key, Push, Miniature and other Switches; Cords, Wires, Cables and Switchboard Accessories; Teleprinter Tools; Stroboscopes and Electronic Forks; Cold Cathode Matrics; Test Equipment; Oscilloscopes; Miscellaneous Accessories and Spares.

W. BATEY & COMPANY

Gaiety Works, Akeman Street, Tring, Herts. Tel.: Tring 3476 (3 lines) Cables: RAHNO TRING STD: OHH 282 TELEX 82362



TRANSISTOR

R. C. OSCILLATORS

TYPES TG150, TG150M

TG150D & TG150DM

Continuous Frequency Coverage from 1.5 c/s to 150 kc/s in 5 Ranges at Decade Intervals

SPECIFICATION:

TRANSISTOR R.C. OSCILLATOR TYPE TG 150

10 1-25

FREQUENCY

1.5 c/s to 150 kc/s ±3%+0.15 c/s.

STABILITY

<0.05% drift after 30 seconds <0.3% drift for 30% fall of supply voltage. <0.05% drift per °C at 1 kc/s.

DISTORTION

<0.1% at 1 kc/s <0.3% from 50 c/s to 15 kc/s <1.5% below 50 c/s and above 15 kc/s.

SINE WAVE OUTPUT

Since Wave OOFFOI Variable up to 2.5V into 600Ω < 1% variation with frequency <0.5% change for 30% fall of supply voltage.

SQUARE WAVE

Variable up to 2.5V Rise time 1% of period +0.2µs.

ATTENUATOR

20dB, 40dB and 60dB; 600Ω.

SUPPLY

Self-contained PP9 batteries, life 400 hours, or, 200/250V A.C. when Power Supply Unit is fitted.

SIZE

10in. high x 6in. wide x 4in. deep.

WEIGHT

6 pounds.						
TYPE	TG150	TGI50M	TGI50D	TGI50DM		
Output Waveforms:	Sine only	Sine only	Sine and Square	Sine and Square		
Output Meter:	None	0-2.5V and dB	None	0-2.5V and dB		
Price with batteries:	£32	£42	£35	£45		



Mains Power Supply Unit £7.10.0

Carrying case

£4.10.0

Fully detailed leaflets are available on our complete range of portable instruments

LEVELL ELECTRONICS LIMITED

PARK ROAD, HIGH BARNET, HERTS — Telephone: 01-449 5028 WW—010 FOR FURTHER DETAILS

TECHNICAL **TRAINING**

in radio television and electronics

Whether you are a newcomer to radio and electronics, or are engaged in the industry and wish to prepare for a recognized examination, ICS can further your technical knowledge and provide the specialized training so essential to success. ICS have helped thousands of ambitious men to move up into higher paid jobs—they can help you too! Why not fill in the coupon below and find out how?

Many diploma and examination courses available, including expert coaching for:

- Institution of Electronics & Radio Engineers (Brit.I.R.E.)
- C. & G. Telecommunication Techns. Certs.
 C. & G. Supplementary Studies
- R.T.E.B. Radio/T.V. Servicing Certificate Radio Amateurs Examination
- P.M.G. Certs. in Radiotelegraphy
- General Certificate of Education, etc.

Examination Students coached until successful

NEW SELF-BUILD RADIO COURSES

Learn as you build. You can learn both the theory and practice of valve and transistor circuits, and servicing work while building your own 5-valve receiver, transistor portable, signal generator and multi-test meter-all under expert tuition. Transistor Portable available as separate course.

POST THIS COUPON TODAY

for full details of ICS courses in Radio, T.V. and Electronics.

INTERNA	TIONAL CO	RRESPONDENC	E SCHOOLS
Dept. 227,	Intertext House,	Parkgate Road,	London, S.W.II
Please send	me the ICS prosp	ectus—free and w	ithout obligation
NAME			.,

INTERNATIONAL CORRESPONDENCE WW-035 FOR FURTHER DETAILS

FRAHM 400 CPS

widely used as standards in many industries because:-

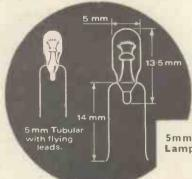
- They are accurate (to $\pm 0.3\%$ or $\pm 0.1.\%$ as specified) They are not voltage or temperature sensitive, within wide limits They are unaffected by waveform errors, load, power factor or phase
- They will operate on A.C., pulsating or interrupted D.C., and superimposed circuits
- They need only low input power
- They are compact and self-contained
- 7) They are rugged and dependable

FRAHM Vibrating Reed Frequency Meters are available in miniature, switchboard and portable forms, in ranges from 10 to 1700 cps. Descriptive literature on these meters, and on FRAHM Resonant Reed Tachometers, freely available from the sole U.K. distributors:-

ANDERS ELECTRONICS LTD. 103 HAMPSTEAD ROAD LONDON NW1 **TELEPHONE EUSTON 1639** MINISTRY OF AVIATION APPROVED

WW-036 FOR FURTHER DETAILS

VITALITY



5mm. Diameter Tubular Lamp with Flying Leads

Highly dependable, this little lamp is extensively used wired direct to printed circuits or potted as an integral part of the equipment. In ratings from 0.75v. 0.17w. to 28v. 1.12w., it is designed for an average burning life of 1,000 hours.

Write for catalogue of standard ratings to: -

BULBS

MINIATURE AND SUB-MINIATURE LAMP SPECIALISTS BEETONS WAY, BURY ST. EDMUNDS, SUFFOLK. TEL: 2071. STD. 0284/2071

WW-037 FOR FURTHER DETAILS

FOR A 6-30 V STABILISED POWER SUPPLY

The TSU-0500 Power Supply Sub-Unit will provide stabilised d.c. output of 0.5 Amps at any fixed voltage in the range 6—30 Volts. Yet it measures only $5\frac{5}{8}$ " x $3\frac{1}{16}$ " x $2\frac{3}{4}$ ". Rated for operation in ambient temperatures up to 45° C, the TSU-0500 incorporates a non-destructive overload protection circuit to ensure that output current is limited to a safe value—even if the load is short circuited. Output voltage changes by less than 0.02% for mains voltage variations up to $\pm 10\%$ of nominal. Its output resistance varies from 0.01 Ohm at 6 Volts output to 0.05 Ohm at 30 Volts. It has an output impedance of less than 0.5 Ohm at


all frequencies up to 500 kc/s and a temperature coefficient of output voltage of 0.05% (500 p.p.m.) per °C.

The TSU-0500 is the smallest unit in the TSU range. There are other units rated for outputs of I Amp, 2 Amps, 3 Amps, 5 Amps and 10 Amps. The 0500 is priced at £25. Full details of our complete range will be sent on request.

	ver supply u	s of the range nits.	OI
NAME			
COMPANY _			-
ADDRESS			

A.P.T ELECTRONIC INDUSTRIES LIMITED


Chertsey Road, Byfleet, Surrey. Phone: Byfleet 41131/2/3/4 P.A.B.X. Grams: Aptran, Byfleet



WW-038 FOR FURTHER DETAILS

MODEL 633

Guaranteed for 3 years



An instrument for the connoisseur . . . Designed to a strict specification Built to endure

- * Three operational speeds: $633-1\frac{7}{8}$, $3\frac{3}{4}$ and $7\frac{1}{2}$ i.p.s. $633H-3\frac{3}{4}$, $7\frac{1}{2}$ and 15 i.p.s.
- 633H—3³/₄, 7¹/₂ and 15 i.p.s. * Monitoring of recorded programme.
- * Comparison by "A-B" switching.
- * Switched bias control.
- * Level meter reads on both record and playback.
- * Mixing facilities with separate gain controls.
- * Modular construction to provide maximum service accessibility.
- * Separate record and replay heads.
- * Separate record and replay amplifiers.
- * Fully compensated input socket for magnetic pick-up.
- * Spot erase.
- * 3 watts undistorted output.

Model 633 120 gns.

Model 633H 125 ans.

The 633 is the latest addition to the Ferrograph range and is intended for the serious home recordist as well as the professional user. Each instrument is supplied with an abstract of actual performance in the form of a test certificate.

Spare parts—as with all Ferrograph instruments—are guaranteed available for at least 10 years.

Interested? Then complete and post this coupon to: THE FERROGRAPH CO. LIMITED
84 Blackfriars Road, London, S.E.1.
Please send me the FREE illustrated Ferrograph leaflets.
Please send me the comprehensive 64-page model 633 Ferrograph Manual, for which lengtose £1—refundable
when I purchase my Ferrograph. (Tick items required in box at left)
NAME
ADDRESS.
W//8 0.0 === 0.01



the incomparable tape recorder



JANUARY, 1967

WW-040 FOR FURTHER DETAILS

transistor circuit design and analysis

E. Wolfendale, B.Sc.(Eng.), M.I.E.E.

This book provides engineers, physicists and undergraduates with a comprehensive introduction to circuit design and analysis and shows how theoretical analysis of circuits and networks can be carried out to enable the final equations to be used in practical circuit design. This book is an essential complement to the author's earlier work The Transistor and the two books together form a fully up-to-date treatise on transistor applications.

292 pp. Illustrated 70s net 71s 3d by post available from leading booksellers

ILIFFE BOOKS LTD

Dorset House, Stamford St., London, S.E.1.

FIVE STAR INSTRUMENTATION By WESTECHNO

- ★ FULLY TRANSISTORISED
- ★ WIDE RANGE, 30 Kc/s TO 30 Mc/s
- * LABORATORY STANDARD SPECIFICATION
- * INTERNAL CRYSTAL CALIBRATION TO .01%
- * MANY ADDITIONAL FEATURES



A.M. SIGNAL GENERATOR MODEL 28 RELEASE DATE JAN 1967 £125 NETT

ALSO AVAILABLE

RELEASE FEB 1967

TRANSISTOR REGULATED POWER SUPPLY
0-25 VOLTS D.C., UP TO 2A

MODEL 23

£30 NETT

WRITE FOR TECHNICAL LEAFLETS

TRADE & EXPORT ENQUIRIES INVITED

WESTECHNO LTD

EXMOUTH DEVON : ENGLAND

TEL: 3515

LITESOLD



SOLDERING INSTRUMENTS

on clip. LITESOLD hollow-spindle construction prevents heat loss Into the handle (which DOES stay cool) and improves performance. Useful

With re-styled moulded nylon handles

SEVEN SIZES, FROM 10 WATTS to 55 WATTS

REPLACEABLE BITS, COPPER AND PERMATIP

EXCELLENT TEMPERATURE REGULATION

COOL, UNBREAKABLE HANDLE

RAPID HEATING

SIMPLE SERVICING

ALL VOLTAGES

LOW COST

instruments are compact and nicely balanced. Bits spring-collet mounted for firmness and easy removal. Copper bits are standard, in sizes from 3/32in. to 13/32in. dia. PERMATIP bits are slightly slower, but eliminate bit face wear. LITESOLD elements are encased in specially preoxidised wire for constant temperature regulation from new-less glamour but honest design, also apparent in the simple, unbreakable handle, with the element unit secured by two self-tapping screws (servicing couldn't be easier) and firm, spring-

LITESOLD accessories include HEAT GUARDS for elements, and BENCH STANDS. Free details of the whole wide range of LITESOLD and ADAMIN soldering equipment in Brochure SP5. LIGHT SOLDERING DEVELOPMENTS LTD., 28 Sydenham Road, Croydon, Surrey. Tel.: CRO 8589 & 4559

WW-043 FOR FURTHER DETAILS



INTRODUCING our new series of precision, air spaced inductors, available in diameters from 3" to 3" and

of air-spaced precision inductors available today on short delivery. Specials to specification can be supplied and prototype samples are available to designers.

Brochure giving data of types/inductance capacity-frequency on request.



CODAR RADIO CO. Bank House • Southwick Square Southwick • Sussex 'phone · Southwick 3149

WW-044 FOR FURTHER DETAILS


THE SECRET IS IN THE SPRING


EWD RANGE EDGE CONNECTORS

FERRANTI

First into the Future

Please write or phone for full details:
FERRANTI LTD., KINGS CROSS RD., DUNDEE. Tel: (ODU2) DUNDEE 87141.





Record it...and hear the play-back simultaneously on the Brenell Mk5 Type M



-and be sure it sounds superb!

Loudspeaker tape monitoring, enabling you to check and adjust your recording as it is being made, is only one of the assets of this outstanding recorder. All the features the discriminating recordist has come to expect from Brenell tape recorders are here—and many others, too. Four speeds (frequency response 40-20,000 c/s at 15 i.p.s.), mixing, superimposing, hinged deck, pause control, safety erase lock, $8\frac{1}{4}$ dia. spools, etc. The price? 93 gns. For the stereo enthusiast there is the STB2, £150.

Write for illustrated leaflet W.WI


The key to Brenell's leadership— The Mark 5 Series 3 Deck

Used on all Brenell models mono and stereo. Provision for 4 heads. Four tape speeds. Wow and flutter content below 0.10 at 7½ i.p.s. Fast rewind and 8½" dia. reel accommodation. (Version available to take up to 10½" NAB reels) Price £34.0.0.



BRENELL ENGINEERING CO. LTD. 231-5 LIVERPOOL ROAD, LONDON, N.1. NOR 8271 (5 tines)

WW-046 FOR FURTHER DETAILS



SOLID STATE MF/HF TRANSCEIVER TEST-SET

AWA's (for Amalgamated Wireless Australasia, Ltd) model A310 is geared to meet any test requirements. Completely portable, this MF/HF Transmitter and Receiver Test-Set was designed to test medium and high-frequency radio communication equipment, especially marine installations. It provides all the facilities required for performance checks on the most important characteristics of auto-alarm systems, medium and high-frequency transmitters and receivers. It maintains an accuracy consistent with existing regulations. The A310 is particularly adapted for the testing of ship borne installations.

Put AWA equipment to the test.



AWA MODEL A310

For further information, contact your nearest AWA agent. Ask him for details on the complete line of AWA Test Equipment,

AMALGAMATED WIRELESS (AUSTRALASIA) LIMITED

P.O. Box 2516, Sydney, N.S.W., Australia

LIVINGSTON LABORATORIES LTD.
BRITAIN

CANADIAN MARCONI COMPANY

WW-047 FOR FURTHER DETAILS



Meters of all descriptions

Round ones, square ones. Large ones, small ones. Pretty ones, plain ones. Ones, dozens, hundreds. Our day starts with a postbag of perms that makes pools plans look like bedtime stories for two-year-olds.

Standard calibrations, special calibrations. Usual ranges, unusual ranges. With mods., without mods. Our day ends with an assortment of outgoing meters that makes a space ship's instrument panel look like the dashboard of a family car.

Our clients get what they want. And we get what we deserve—the same breathless routine all over again tomorrow.

■ Meters of all kinds from stock ■ Meter calibration/Meter modification/Ancillary equipment ■ Custom-designed meter circuitry and components ■ Sole U.K. distributors of FRAHM vibrating reed frequency meters and tachometers and of the EKM range of portable voltmeters, ammeters and wattmeters.

ANDERS METER SERVICE

ANDERS ELECTRONICS LTD · 103 HAMPSTEAD ROAD · LONDON NW1

TELEPHONE EUSTON 1639 MINISTRY OF AMATION APPROVED

WW—048 FOR FURTHER DETAILS



over temperatures -20 to +125°C. at anything like this price

shock-resistant and reliable

positive mechanical end stops.

self-locking shaft.

moisture-proof,

Dust-proof,


50 to 2K 16,6, 5K to 10K 17/6 for 500's. Smaller quantities a shilling or two more. Delivery 3/4 weeks. Many values ex-stock.



For full data write to Miniature Electronic Components Ltd St. Johns Woking Surrey Woking 63621

Trimmer Potentiometers Wire-wound Resistors Miniature Switches Elapsed Time Meters.

WW-049 FOR FURTHER DETAILS



WW-050 FOR FURTHER DETAILS



TRANSVERTERS

(TRANSISTORISED
D.C. CONVERTERS/INVERTERS)

the D.C. conversion specialists since 1935

2 KW. Peak Starting. 750 W. Continuous. 50-60-400 c/s. or D.C.

from 12-24-50v. Battery.
Up to 93% Efficiency. Polarity Reversal Protection. Square or Sinewave. Up to 300% Instant Overload Capacity, Manually Controlled Frequency, Reed Type Indicator, Remote Frequency. Reed Control Facilities.

Applications: Static "No-Break" Standby Power Supplies; For Vital System(s) Protection, e.g. V.H.F. Transmitters; Industrial Processes; Control-Alarm-Warning Systems; Mobile Use of Counters; Sig./Gen Recorders—U/V Sound; Oscilloscopes and Lab. Gear in Marine and Aircraft (K114).

Range of models available. Please write to department with prices from £11-£94.10.0 C.10 for transverter leaflet

VALRADIO LIMITED

BROWELLS LANE · FELTHAM · MIDDLESEX ENGLAND Telephone: FELTHAM 4837-4242

Valradio and Stereosonoscope are the registered trade marks of Valradio Ltd.

WW-051 FOR FURTHER DETAILS

We warn you...

You have only to hear the 'Ditton 10' and you will buy a couple on the spot!

(Your wife has only to see it and she'll be with you all the way)



The Celestion Ditton 10 is the compact 10W high fidelity loudspeaker system that has 'swept the board.' It outsells all others—and in such a critical market as the 'high fidelity' field that is a real achievement. Size? Only $12\frac{3}{4}$ " x $6\frac{3}{4}$ " x $8\frac{1}{4}$ ". Power handling capacity 10 watts r.m.s. Overall frequency response 35–15,000c/s. Impedance 3-4 ohms and 15 ohms. Walnut or Teak finish.



CELESTION LTD. Ferry Works, Thames Ditton, Surrey

Telephone: 01-398 3402

(3-4 ohm model in Teak only).

Price: £19.6.0 inc. P.T. (plus 5/7d. surcharge).

Send the coupon for literature now—or go to your dealer and hear the Ditton 10.

The Ditton 10 is used by international broadcasting authorities as a monitoring unit—and by leading professional sound engineers throughout the world.


Celestion Ltd.	Ferry Work	s, Thames	Ditton, Surrey
Please send me full speakers including the	details of the he 'Ditton 10	Studio Seri	es range of loud-
NAME			
ADDRESS			
***********			A 23
			GD567

NOW! Ranges of up to 100,000 Ω per volt with

MULTI-RANGE TEST METERS

Measuring AC/DC volts, amps, resistance, capacitance, decibels, temperature.

A comfortable handful of high precision test equipment, covering the widest needs of electrical and electronic measurement. Built-in safeguards against overload and mechanical shock. Wide, shadowless scales, and up to 48 measuring ranges without accessories. The Kelvo range of instruments has been developed to combine reliability, precision, versatility, ease of operation and to be of a convenient and handy size. Send for literature.



* High accuracy * Friction-free ligament suspension movement * Continental symbols * Single selection knob * Automatic electrical cut-out * Modern styling.

KELVIN

KELVIN ELECTRONICS COMPANY


A DIVISION OF SMITHS INDUSTRIES LIMITED

Kelvin House, Wembley Park Drive, Wembley, Middlesex Telephone: Wembley 8888. Grams: Keeco, Wembley Telex: 25366

■ KEC 2323

COIL WINDING MACHINES

for coils up to 64" diameter to 6" long, 20-47 S.W.G.




Model "Q" standard.

The feed is fully automatic and the nut is in constant contact with the lead-screw. The reversal of the carriage is obtained by reversing the lead-screw rotation. Two lead-screws are used to give the large range of feeds and a lever on the carriage nut brings either into action. This lever has a neutral position which enables the carriage to be put at any position on the lead-screws. Ball bearing feed wheels are employed. This machine may be fitted for double coil and double end drive, also for "Pyramid Winding."

Enquiries are invited.

ETA TOOL CO. (LEIGESTER) LTD.
29A, WELFORD ROAD, LEIGESTER. Telephone 56386

WW-054 FOR FURTHER DETAILS



MANUFACTURERS

THE HALL MARK
OF QUALITY MOTORS



REGISTERED TRADE MARK

PROMPT & PERSONAL SERVICE

WRITE TODAY FOR DETAILS

COMTEX LTD

DEPT. ww) 566 CABLE STREET, LONDON, E.1, ENGLAND

Telephone: Stepney Green 1400

WW-055 FOR FURTHER DETAILS

12, 24, or 48V 25 pt uniselector 4, 6, or 8 levels

These outstanding switches—the result of decades of service usage and experience—are available in small batches. Facilities include: switch, select count, indicate, monitor, time control, test and programme time intervals and pulses. Ideally suitable for use in small automation control units for machine tools, centralised dictation machines, etc.

For supplies - or full technical details - contact: Thorn Special Products Ltd Great Cambridge Rd. Enfield, Middx.

Amember of the Thorn Electrical Industries Limited group of companies

WW-056 FOR FURTHER DETAILS

A Mullard inspiration

STER



This remarkable pi-mode stereo amplifier has been engineered by Tates to very high standards. Gain experience and enjoyment in the thrill of constructing this superb amplifier. Undoubtedly a piece of electronic precision, the Mullard designed 10+10 costs no more than ordinary equipment, and building can commence for as little as £3.7.6. (Total kit price 38 guineas) Circuits, parts lists and assembly procedure are fully detailed in the 10+10 Construction Manual.



Construction Manual. Send for your copy today, 12/6d. post paid.

Tates Electronic Services Ltd., Waterloo Road, Stockport, Cheshire. Telephone: Stockport 7301.

THIS HIGH-PERFORMANCE

dio Microphone

THE COMPLETE ANSWER FOR MULTI-PURPOSE

Public Address Systems



The popular choice of Public Address Engineers for Theatres, Cinemas, Churches, Large Halls, etc.

This extremely versatile com-This extremely versatile com-munications system (fully transistorised) gives the user complete freedom of move-ment without the incon-venience of long trailing wires. The light-weight microphone, slung from the nerk is connected to microphone, slung from the neck, is connected to a miniature pocket transmitter. The receiver (9in. x 8in. x 4½in.), is crystal controlled to the transmitter. Output is fed to amplifiers and loudspeakers. Particular attention to design ensures high fidelity response to speech.

G.P.O. Approved
Battery operated (9 v.) receiver and transmitter. Normal indoor range 50 yards (100 yards outdoors). Type S—for use by one person at a time. Type C—phase modulated system operates on 5 channels simultaneously.

For Full Specification write to: DEPT. W6

S.N.S. Communications Ltd TROPICAL WORKS · 851 RINGWOOD ROAD · BOURNEMOUTH (Northbourne 4B45)

WW-058 FOR FURTHER DETAILS

HOWELL'S RADIO LTD.

MINISTRY OF AVIATION INSPECTION APPROVED

TRANSFORMERS
STANDARD RANGE OR DESIGNED TO YOUR SPECIFICATION
0-50KVA, "C" CORE, PULSE, 3 PHASE, 6 PHASE,

TOROIDS ETC.

Driver and Mains Transformer for 20W transistor Amplifier (W.W. Nov. 1966).

Driver 2/-Mains 25/6 Carr. 4/6
*HEATER TRANSFORMERS
6.3 v. 1.5 A. 9/6. Carr. 2/6.3 v. 3A 13/-. Carr. 2/6

*MAINS TRANSFORMERS

350-0-350 v. 60 mA., 6.3 v. 2 A. £1/15/-. Carr. 4/6. 500 v. 300 mA. 6.3 v. 4 A., 6.3 v. 1 A. £3/12/6. Carr. 5/6. 500-0-500 v. 0.25 A., 6.3 v. 4 Act., 6.3 v. 3 Act., 5 v. 3 A. £4/10/6. Carr. 6/6.

525-0-525 v. 0.5 A., 6.3 v., 6 Act., 6.3 v., 6 Act., 5 v. 6 A. £5/5/-. Carr. 6/6.

*LOW VOLTAGE

30-0-30 v. 4 A. £2/5/6. Carr. 5/6 15 v. 2 A. £1/12/6. Carr. 3/-, £2/1/-. Carr. 4/6. 15 v. 6 A. 15 v. 10 A £2/15/-. Carr. 5/6.

STEP DOWN TRANSFORMER Primary 0-415-440 v. Sec. 250 v. 1.5 A. £5/5/-. Carr. 6/6. *PRIMARIES 10-0-200-220-240 v.

CHASSIS, CABINETS AND PRECISION METALWORK

ELECTRONICS - DEVELOPMENT AND ASSEMBLY

Carlton Street Manchester 14 Lancashire

Tel: 2263411 & Trunk dialling 061



3 POLE POWER CONNECTOR LI722 P&S

finger-proof shrouds on plug and socket contacts. Rating 7 amp AC 5 amp DC 250 volts. Send for Leaflet P703

STACKING PLUGS

4 mm. 'DZ' contacts — single L1708 double L1706. provide fully shrouded tap-off points for cable and plug-in connections on all types of instruments Send for Leaflet P676

YOU SHOULD KNOW ABOUT THESE **NEW**





BELLING-LEE components


Write for leaflets mentioned above or telephone Miss Woolgar at Enfield 5393 Ext. 27

Belling & Lee Limited · Great Cambridge Road · Enfield · Middlesex · Telephone: Enfield 5393 · Telex: 263265

WW—060 FOR FURTHER DETAILS



SOLDERING




FOR FULL INFORMATION
Apply Direct to:

ADCOLA PRODUCTS LTD.
ADCOLA HOUSE
GAUDEN ROAD
LONDON, S.W.4

Telephone: MACaulay 0291/3

Telegrams: SOLIOINT LONDON S.W.4



JOHN SMITH LTD.

209 SPON LANE · WEST BROMWICH · STAFFS TELEPHONE : WES 2516 (3 lines) WOODS LANE · CRADLEY HEATH · STAFFS TELEPHONE : CR 69283 (3 lines) WW—061 FOR FURTHER DETAILS

SOCKETS Up to 6 at a time

Instantly!



With Lexor DIS-BOARDS. Over 1,000 combinations in all types of fittings and finishes. Available from stock.

Brochure and price list from:

LEXOR DIS-BOARDS LIMITED, ALLESLEY OLD ROAD, COVENTRY, Telephone: 72614 or 72207

WW-062 FOR FURTHER DETAILS

TRANSFORMERS COILS

HOKES LARGE OR SMALL QUANTITIES
TRADE ENQUIRIES WELCOMED

SPECIALISTS IN

FINE WIRE WINDINGS

MINIATURE TRANSFORMERS
RELAY AND INSTRUMENT COILS, ETC.
VACUUM IMPREGNATION TO APPROVED STANDARDS

ELECTRO-WINDS LTD.

CONTRACTORS TO G.P.O., A.W.R.E., L.E.B., B.B.C., ETC.

123-5-7 PARCHMORE ROAD, THORNTON HEATH, SURREY
LIVINGSTONE 2261 EST. 1933

WW-063 FOR FURTHER DETAILS

New from Plessey—PR155 MF/HF receiver speaks for itself

Glossy superlatives are out, here are the facts...

All transistor design for reliability and low power consumption.

Modular construction using printed circuit cards for easy maintenance.

Frequency range: 60 kc/s to 30 Mc/s, continuous coverage.

Ease of operation: Two tuning controls.

Scale length: 70" per megacycle.

Resolution: Better than 100 c/s.

Stability: \pm 5 c/s short term, \pm 30 c/s long term.

Reception modes: CW, MCW, DSB, USB, LSB.


Radiation: Less than 5μV. AGC range: 120 dB—4dB output.

Signal handling capacity: Better than 1V R.M.S. for low intermodulation.

RF protection: 6V R.M.S. without damage.

Write for full technical information to:

The Plessey Company Limited, Radio Systems Division, Ilford, Essex, England Telephone: Ilford 3040. Telex: 23166



PLESSEY Electronics



minitest MULTI-RANGE TEST SET 50uA movement 20,000 ohms per volt

for only £7.17.6. (Trade price) (with leather case £8.12.6)

LOOK AT THESE FEATURES

- * A.C. sensitivity 2,000 ohms per volt
- * D.C. accuracy $\pm 2\frac{1}{4}\%$ F.S.D.
- * A.C. accuracy $\pm 2\frac{3}{4}\%$ F.S.D.
- * D.C. sensitivity 20,000 ohms per volt * A.C. accuracy maintained up to 20 kc/s
 - * Additional decibel scale
 - * Small size $5\frac{3}{4}$ " x $3\frac{3}{4}$ " x $2\frac{1}{8}$ " * Weight 18 ozs. * 20 ranges

Fits into the pocket. The Salford Minitest, a highly sensitive test meter for the measurement of A.C. and D.C. volts, current and resistance. The clarity of the scale is exceptional and the knife edge pointer ensures accurate reading. Housed in a tough Melamine cover, the movement is built into a pressed steel case which effectively screens it from external magnetic fields.

MINITEST	D.C. Amps	D.C. Volts	A.C. Volts	All ranges
	0 - 1 Amp.	01,000	0 - 1,000	are selected by
Ohms	0 - 100 mA.	0 - 250	0 - 250	a single twelve-
0 - 2.000	0 - 10 mA.	0 - 100	0 - 100	position rotary swifch.
		0 - 25	0 - 25	A separate slide switch is
	0 - 1 mA.	0 - 10	0 - 10	provided to change over from
0 -20 Megohms	0 - 50 uA.	0 - 2.5	0 - 2.5	A.C. to D.C. ranges.



SALFORD ELECTRICAL INSTRUMENTS LIMITED

Peel Works · Barton Lane · Eccles · Tel: ECCles 5081 · Telex: 66711 London Sales Office: Brook Green, Hammersmith W.6. Tel: 01 - 603 9292

A Subsidiary of THE GENERAL ELECTRIC COMPANY LTD OF ENGLAND



minitest

AC.Y.

DCIΩ

+IKV.DC

Leaflet request. IKY, AC

WW-067 FOR FURTHER DETAILS

you want an electric motor

For Reliable And Consistent Mechanical Operation.... obviously then, you want

FRACTIONAL H.P. MOTORS LTD. (a member of the Lindustries Group)

Millmarsh Lane, Brimsdown, Nr. Enfield, Middlesex.

Phone: HOWard 4775

only £280 buys the best 10 MHz digital frequency meter in its class... and you can have it now



THE RACAL SA.535 WITH THE SA.548

The Racal SA.535 is a fully portable digital counter/timer, weighing only 9 lb. (4.1 Kg), which provides rapid and simple direct frequency measurement up to 1,2 MHz and time measurement up to 10 4 seconds in steps of 1 micro-second, with an accuracy of \pm 1 count \pm internal crystal stability. In addition multiple period measurement facilities are included to enable extremely accurate measurement of L.F. signals.

A full-view columnar display with six digits combines the advantages of analogue and digital indication of frequency variation. The SA.535 is ideal for use both in the laboratory and industrial fields, for audio and supersonic frequency measurements or as a digital tachometer when used with the Racal range of shaft speed transducers. Single-knob operation and self-checking are features. There is a print-out recorder facility.

The frequency is extended to 10 MHz by the Type SA.548 Divider Unit.

For immediate demonstration and delivery, phone Brian Cuthew at Crowthorne 3763 or write to:—



RACAL INSTRUMENTS LIMITED.

Dukes Ride, Crowthorne, Berkshire, England,
Tel: Crowthorne 2272/3 and 3763. Telex: 84166. Cables: Racal, Bracknell.

WW—069 FOR FURTHER DETAILS

46



NOMBREX TRANSISTORISED INSTRUMENTATION


*	Signal Generator 27		 	 €10.16.9
*	Power Supply Unit 61	***	 ***	 £6.14.6
*	C.R. Bridge 62		 	 £9. 6.9
*	Audio Generator 63	***	 	 £17. 1.9

All prices include battery, post and packing. Prompt Delivery.

S.A.E. FOR TECHNICAL LEAFLETS

★ Inductance Bridge 66

TRADE & EXPORT ENQUIRIES INVITED



R. BRIDGE MODEL 62

INDUCTANCE MODEL 66

ESTUARY HOUSE, CAMPERDOWN TERRACE, EXMOUTH, DEVON. Phone: 3515

... £18. 6.9

WW-070 FOR FURTHER DETAILS

"Q-MAX" sheet metal punches

FOR OUICK AND CLEAN HOLES

- Easiest and quickest way of punching holes in sheet metal (Up to 16 gauge).
- Simple Operation-can be effected in less than a minute-thus saving time and energy.
- 100% British,
 Tried and proved—used for years all
- over the world.
 The trade mark "Q-Max" stands for Quality and Reliability.
- Every punch is specially heat treated to maintain a keen cutting edge.
- Black anti-corrosive surface finish to prevent rusting.

Specially designed to allow for a continuous even load during punching. A virtually burr free hole is produced-no jagged edges

SIZES:

Round:

Square: 11 % 4 1" Rectangular: 21" x 15"

Used by all government services — Atomic, Military, Naval, Air, G.P.O. and Mini-stry of Works, Radio, Motor and Industrial manufacturers, Plumbing and Sheet Metal Trades, Garages etc. (Recommended by B.M.C.)

PROPERTY OF THE PROPERTY OF TH



Holes are punched cleanly and accurately-No filing is necessary

Obtainable from Radio, Electrical & Tool Dealers, Wholesale & Export Enquiries only to:

MAX" (electronics) LTD. Napier House, High Holborn, London, W.C.1.

Patent Nos. 619178 & 938098

WW-071 FOR FURTHER DETAILS



RING?—the complete answer!

Made by ANTEX — makers of the finest precision soldering irons in the world, this Soldering Kit contains everything you need for successful soldering. Unique plastic "tool-box" format (with space for iron stowage with plug) keeps everything where you want it.

ANTEX LTD. GROSVENOR HOUSE, CROYDON, SURREY. MUNicipal 2774/5



NOW UPGRADE YOUR TRANSMITTER CAPABILITY AT LOW COST

15 & 50 KW H.F. (4-26 M8) TRANSMITTERS FOR CW, F.S. RTT, ARQ & FACSIMILE FEATURING:

- Linear amplification. Forced air cooled EIMAC 3CX2500A3 tubes.
 Servo drive mechanisms. Vacuum variable capacitors.
 With F.S. Keyer, 10 channel crystal-controlled oscillator and variable master oscillator.
 ISB/SSB/DSB amplification with suitable exciter.

- Use on 50/60 cycle
 600 ohm balanced transmission line output.
- Spare parts and installation engineering services available.
 Complete technical details on request.

THE MEDITERRANEAN COMMUNICATIONS EQUIPMENT CO. LTD.

P.O. BOX 54, GIBRALTAR

WW-073 FOR FURTHER DETAILS



Only S.M.E. Precision Pick-up Arms offer all these features · Choice of arm length Model 3009 (9in.) or Model 3012 (12in.) for still lower tracking error—of special importance with elliptical styll . Low inertia . High precision ball races and knife-edge bearings for minimum pivot friction . Linear offset chosen for lowest distortion . Automatic slow-descent with hydraulic control . Bias adjuster calibrated for tracking force • Exact overhang adjustment with alignment protractor • Precise tracking force from 4-5 grams applied without a gauge · Shielded output socket . Low capacity 4ft. connecting cable with quality plugs · Light-weight shell · Camera finish in satin chrome, gun-black and anodised alloy . Comprehensive instructions . Rational development—all improvements can be incorporated in any existing Series II arm.

For sales and service ring Steyning 2228.

S.M.E. LIMITED

· STEYNING · SUSSEX · WW-074 FOR FURTHER DETAILS

with the NEW Antex PRECISION

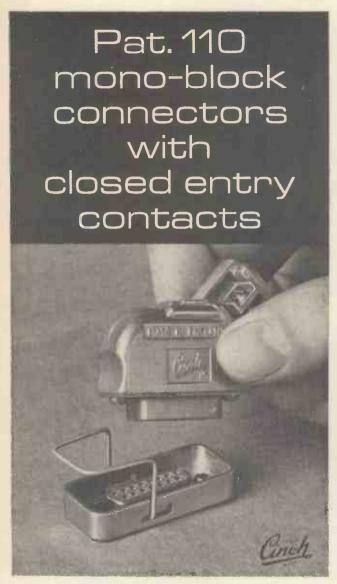
This is what the ANTEX Kit contains:

- Model CN240 15W Precision Iron with 3/16" bit, (used in electronic workshops and factories all over the world)
- Two spare Interchangeable Bits (5/32" and 3/32")
- Reel of resin-cored Solder
- Cleaning Pad Handy Heat Sink

BRING YOUR WORKSHOP UP-TO-DATE with the new ANTEX KIT

Obtainable from radio and electrical shops everywhere.

36-page booklet on "How-to-Solder"-a mine of information for amateur and professional. ANTEX LTD. GROSVENOR HOUSE, CROYDON, SURREY. MUNicipal 2774/5



Designed to comply with D.E.F 5325 PAT. 110, these connectors consist of one-piece Diallyl Phthalate moulding with hard gold plated plug pins, socket contacts, and beryllium copper contact clips. Closed entry contact design eliminates the risk of damage to the sockets by test probes. The shells are of passivated cadmium plated steel and the covers and cable clamps are of die-cast aluminium Grade LM6.

ELECTRICAL RATINGS Working voltage: 750 volts DC Current capacity: 5 amps max per contact

CARR FASTENER GO LTD

the firm with the best connections

Stapleford, Nottingham Telephone: Sandiacre 2661 CARR FASTENER Sales Offices: Wembley, Sale

WW-076 FOR FURTHER DETAILS

even the finest cables.

can be stripped speedily and without damage with PLANSEL Automatic Stripping Pliers - a time and money-saving tool if ever there was one, and a "must" for every electrician. Four alternative jaws deal with all sizes of cable from 0.4 to 4.0 m.m., and the synchronized grip-cut action avoids damage even to the finest cables, M.O.D. approved.



Send for leaflet No. TO5/I

creators limited Sheerwater, Woking, Surrey, England Telephone: Woking 5981 (15 lines) CG a member of the creators group of companies

WW-077 FOR FURTHER DETAILS

VARIABLE D.C. POWER UNIT WITH ACCUMULATOR PERFORMANCE FROM A.C. MAINS

EFFECTIVE RESISTANCE LESS THAN ·1 ohm.



250VRU/30/20 250VRU/60/10 PRICE £131-5-0

FEATURES

0-30 VOLTS Variable up to 20 AMPS.
0-60 VOLTS Variable up to 10 AMPS also available.
RIPPLE CONTENT negligible, IMPEDANCE and REGULATION equivalent to accumulator performance.
RECTIFIERS. Inadvertent "SHORT" protection.
OVERLOAD CAPACITY 200% for short periods.

APPLICATIONS

Operating and Servicing transistorised equipment. 12 v. Mobile radio/tel operation, D.C. Motors, relays, industrial power, etc., from any point of A.C. WITHOUT THE USE OF ACCUMULATORS.

12 v. or 24 v. FIXED OUTPUTS up to 24 Amps. also available. AVOID THE EXTRA EXPENSE OF SUPER REGULA-TION YOU MAY NEVER NEED. Prices £14-16-0 to £131-5-0.



Please write to department C.3h. for current literature.

BROWELLS LANE, FELTHAM, MIDDX.

Tel.: FEL 4837-4242

VALRADIO and STEREOSONOSCOPE are the registered trade marks of VALRADIO LTD.

WW-078 FOR FURTHER DETAILS



new **VARI-STAT**

thermostatic soldering iron

Miniature Model 50 watt Weight 13 oz.

Heating time 20 seconds.

' Push in ' Bit sizes, 32 in., 16 in., 32 in

Yoltage 250-12 v.

High production miniaturemode I D 55/-Heating Time 50 seconds. Weight 12 oz. Watt 50 'Screw on' Bit sizes, Jin., Jin.,

Our range also includes: 70 watt 100 watt 500 Watt Standard instrument model High Production instrument model Industrial model All these irons give excellent bit and element life since te thermostat completely eliminates over-heating and controls reserve heating capacity which makes possible continuous soldering without chilling of the bit. The consistent temperature makes these irons ideal for printed circuit work.

CARDROSS ENGINEERING CO., LTD. Woodyard Road, Dumbarton

Phone: Dumbarton 2655

CECI

WW-079 FOR FURTHER DETAILS

TECHNICAL TRAINING by IN RADIO, TELEVISION AND ELECTRONIC ENGINEERING

First-class opportunities in Radio and Electronics await the I C S trained man. Let I C S train YOU for a well-paid post in this expanding field.

I C S courses offer the keen, ambitious man the opportunity to acquire, quickly and easily, the specialized training so essential to success. Diploma courses in Radio/TV Engineering and Servicing, Electronics, Computers, etc. Expert coaching for:

- INSTITUTION OF ELECTRONIC AND RADIO ENGINEERS.
 C. & G. TELECOMMUNICATION TECHNICIANS CERTS.

- C. & G. SUPPLEMENTARY STUDIES.
 R. T.E.B. RADIO AND TV SERVICING CERTIFICATE.
 RADIO AMATEURS EXAMINATION.
- P.M.G. CERTIFICATES IN RADIOTELEGRAPHY.

Examination Students Coached until Successful

NEW SELF-BUILD RADIO COURSES

Build your own 5-valve receiver, transistor portable, signal generator and multi-test meter—all under expert tuition.

POST THIS COUPON TODAY and find out how I C S can help YOU in your career. Full details of I C S courses in Radio, Television and Electronics will be sent to you by return mail.

MEMBER OF THE ASSOCIATION OF BRITISH CORRESPONDENCE COLLEGES.


INTERNATIONAL CORRESPONDENCE **SCHOOLS**

International Correspondence Schools (Dept. 222), Intertext House, Parkgate Road, London, S.W.II. NAME Block Capitals Please 1.67

WHOLE WORLD OF KNOWLEDGE AWAITS YOU!

WW-080 FOR FURTHER DETAILS

GOODMANS HIGH FIDELIT



The FIRST British All-Silicon Transistorised Stereo Amplifier

"An excellent example of fundamental re-thinking in compact stereo amplifier design. Simple to set up and operate . . . there is no doubt that the Maxamp 30—with its high output in a small compass—is the best value-for-money product in this class which is yet available in the U.K." David Phillips and Donald Aldous "Audio and Record Review," April 1966.

The Maxamp 30 must rate par with the best valve circuits...the amplifier passed its test with flying colours . . . the arrangement of the facilities provided could not be better . . . The quality of workmanship in the amplifier is above criticism . . ." N. Hulley "HiFi News," July 1966.

Clearly a real advance has been made ... the standard is a high and creditable one; to the listener it means clear, firm and well contained reproduction . . . this neat little amplifier is very much a successa significant contribution to modern solid-state equipment." Clement Brown "Records and Recording," May 1966.
"From the measurements taken it will be seen that the makers have

been more than modest in their published specification. It is one of the quietest amplifiers I have used, has more than adequate reserve of power for all domestic conditions and a discreet elegance of design that reflect credit on all concerned." John Gilbert "The Grame phone," July 1966.



MAXAMP 30 can be used with any high quality loudspeaker, such as Goodmans MAXIM, MEZZO and MAGNUM-K systems (see opposite page) It is shown here with MAGNUM-K.

Frequency response: 20 c/s to 20 Kc/s ± tdb.

Total Harmonic Distortion: Less than 0.3% for 15 watts per channel into an 8 ohm load at 1000 c/s.

Loudspeaker Outputs: 4—8—15 ohms.

PRICE: £4

Send the coupon for a free copy of 8 page colour booklet.

PRICE: £49.10.0

Please send MAXAMP 30 booklet and 1987. Hi-Fi Manual together with name and address of my nearest Goodmans dealer. Name

GOODMANS INDUSTRIES · Axiom Works · Wembley · Middx · Tel; WEM 1200 A Division of Radio Rentaset Products Ltd.

WW:161

WW-081 FOR FURTHER DETAILS

TOPOLOGY AND MATRICES IN THE SOLUTION OF NETWORKS

F. E. ROGERS, A.M.I.E.E., A.M.I.E.R.E.

will be invaluable to students following University or comparable Diploma and Professiona courses in Electrical and Electronic Engineering, and also to post-graduate or otherwise professionally trained engineers working in these fields.

Some press opinions of this book

"It is likely that this excellent little book will become a standard text for many modern courses on network theory."

ELECTRONIC ENGINEERING

"Over the past decade, the use of matrix algebra as an aid to solving network problems has become widespread. There is a growing need for an introductory textbook suitable for use by undergraduate and technical-college students, and Mr. Roger's book admirably fills this need as well as being an excellent reference for advanced students."

JOURNAL OF THE INSTITUTE OF ELECTRICAL ENGINEERS

"The book can be recommended to final-year students following degree or degree level courses in electrical engineering and professional engineers wishing to improve their techniques in circuit analysis."

THE MATRIX & TENSOR QUARTERLY

204 pp illustrated 45s net 46s ld by post ww—082 FOR FURTHER DETAILS

available from leading booksellers

ILIFFE BOOKS LTD.

DORSET HOUSE, STAMFORD ST., LONDON, S.E.1.

LUSTRAPHONE

Equipment

wherever better standards are required for SOUND COMMUNI-CATION MICROPHONES and all their accessories "RADIOMIC" SYSTEMS PORTABLE P/A SYSTEMS

with or without

"Radiomic" NOISE CANCELLING INTERCOM-SYSTEMS
AUDIO EQUIPMENT

ACCESSORIES—COMPONENTS—FITMENTS
LUSTRAPHONE

OUTSTANDING IN QUALITY AND PERFORMANCE BRITISH IN DESIGN AND MATERIALS

LUSTRAPHONE LTD.

St. George's Works, Regent's Park Road, London, N.W.I.
Telephone: PRImrose 8844.

WW-083 FOR FURTHER DETAILS

"BECUWE" MINIATURE LEVER KEYS



Designed for use in compact modern equipment for all climates, these stainless-steel Keys are only 0.425" wide by 0.78" long and 1.76" deep behind panel.

BRITEC LTD., 17, CHARING CROSS RD., LONDON WC2

WW-084 FOR FURTHER DETAILS

PARTRIDGE TRANSFORMERS

recommended for all leading published circuits

High quality, superb performance and reliability are the outstanding features of all Partridge transformers. They are specified by designers, used by amateurs and professionals and recommended for all leading

published circuits.

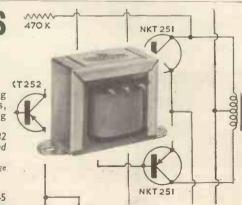
Illustrated is the new Driver Transformertype TG4732 designed for the Mullard 50W.P.A. Transistorised Amplifier. Technical data sheet No. 43 refers. Write or phone today for information on this and other Partridge types for the audio enthusiast.

PARTRIDGE TRANSFORMERS LTD.

Roebuck Road, Chessington, Surrey.

Telephone: LOWer Hook 4353-4-5

WW-085 FOR FURTHER DETAILS





outstanding microphones from the_

PRECISION ENGINEERED · REALISTIC PRODUCTION . LOW, MEDIUM AND HIGH IMPEDANCES · REASONABLY PRICED THE FINEST OF THEIR KIND AT THESE




ment and recording purposes where bi-directional pick-up is an advantage. Frequency response 40-12,000 c/s variable at will by fitting of Variable at will by fitting of "acoustic correction" pads. Low£11/11/-. Med. and High£12/2/-Switched£14/4/- Left-14/14/- Note: Broodcasting version type VRT also available with superlative reproduction over 30-14,000 c/s. Low and Med. only £17/17/-. British Patent No. 793261

TYPE CR2 Especially good rear discrimination at the mid range " presence " frequencies particularly suitable for announcing and public address purposes under difficult acoustical conditions. Low £12/2/-. Med. and High £12/12/-

2 CARDIOD RIBBON

3 PROFESSIONAL RIBBON TYPE SRI For broadcasting and recording studio use. Superb performance 30-16,000 c/s. Low and Med. only £28/7/-





4 PENCIL DYNAMIC TYPE (PDS SWITCHED) For high quality music recording completely free from breath " Pops ", etc. Med. and High £12/10/-Low £11/10/-Switched £13

5 CARDIOD PENCIL DYNAMIC TYPE CPD Unidirectional pick-up well maintained through the audio frequency spectrum. Very suitable for high quality music recording and relay purposes. Low £15/15/-. Med. and High £16/16/-(Non switched version available)

6 ENTERTAINMENT CARDIOD DYNAMIC TYPE ECI Registered design No. 926589 Pronounced unidirectional pick-up "presence" peak and bass roll-off detachable foam nylon acoustic resistance hood Low, Med. and High £18

RESLO also manufacture a complete range of public address amplifiers and loudspeakers, cabinet, line source and reflex horns.



For fuller details and specifications of all Reslo products please write to:

RESLOSOUND LIMITED

Spring Gardens, Romford, Essex. Tel: Romford 49087 and 46645 WW-086 FOR FURTHER DETAILS





The Erie 1200-025 and 1215-000 Broadband R.F.1. Filters are now approved by the Ministry of Aviation for radio frequency interference suppression in military aircraft systems.

These are but two of Erie's 1200 Series Broadband R.F.1. Filters which consists of some two dozen styles, each with a specifically designed performance.

As the Erie 1200 Series are the smallest commercially available filters of their

type, they are used extensively in sophisticated systems such as space research, civil aviation, communications and data processing.

Erie's progressive programme of research and development has shown once again that they are capable of keeping abreast of the constant changes in technology.

Erie take a pride in Performance



Write for catalogue to:

ERIE RESISTOR LIMITED,

Gt. Yarmouth, Norfolk, England. Telephone: Great Yarmouth 4911

Cables: Resistor Great Yarmouth Telex: 97421

SINCLAIR Z.120



OUTPUT POWER-

120 watts sine wave into a 4 ohm load at temperatures up to 55°C .

FREQUENCY RESPONSE— ±0·1 dB from 5 c/s to 100 Kc/s.

TOTAL HARMONIC DISTORTION— 0.5% max. at 120 watts from 10 c/s to 5 Kc/s.

TRANSIENT RESPONSE-

2 microseconds rise time.

SENSITIVITY-

1 volt R.M.S. for 120W. ±0.5 dB at 1 Kc/s.

INPUT IMPEDANCE-

5.6 K ohms.

DAMPING FACTOR-

40 (Output impedance 0.1 ohms).

TEMPERATURE RANGE-

-25°C to +55°C.

WEIGHT-

3½ 1bs.

FOR EXACTING INDUSTRIAL & LABORATORY REQUIREMENTS

This is an all-silicon transistor unit intended for stringent industrial and similar applications. It has an output power of 120 watts continuous at 55°C. The Z.120 is particularly well-suited for use as a vibrator driver and in large-scale high fidelity applications. The inclusion of a full bridge output stage eliminates the need for output transformers and capacitors. The printed circuit board is of fibre glass and has the components mounted on turret lugs. It can be very quickly separated from the aluminium chassis upon which it is mounted if required. The chassis and the heat sinks are finished in matt black. The Sinclair Z.120 is remarkably compact for its power. It measures only $15^{\prime\prime} \times 6^{\prime\prime} \times 3\frac{1}{2}^{\prime\prime} (38 \times 15 \times 9 \, \text{cms.})$ and weighs $3\frac{1}{2}$ lbs. Price per unit, supplied singly, £75.0.0. Quantity prices quoted on application.





LOUDSPEAKERS

A RADFORD loudspeaker is not just another loudspeaker. It is something very special.

Reporting on the 1966 Audio Fair HI-FI NEWS said of the STUDIO model ... Radford amplifiers provided signals for a pair of STUDIO speakers, and the latter gave a purity of sound on singing voices never heard before.

Similarly Donald Aldous commented in A.R.R. "The performance of this big loudspeaker reaches such a high standard of realism that it must be heard-no words can describe the quality."

Four types of loudspeaker are available as described below. Each model has been designed to obtain the maximum possible performance within a size and price classification, In each category the RADFORD loudspeaker will outperform any other make.

BOOKSHELF

Uses two drive units, equalised and integrated by a ten element electrical network. Sealed enclosure loaded with a new sound absorbing material. Sensibly flat response from 60 Hz to 14 kHz. Size 21 x 12 x 8in. (53 x 30 x 20 cms,).

EXECUTIVE

This loudspeaker is identical with the Bookshelf model in respect of the drive units and integrating network; the difference being solely in the styling and size of the enclosure. The larger enclosure enables the low frequency response to be extended to 40 Hz. Delayed responses in the lower mid-range are also reduced due to the increased dimension from front to back. Sensibly flat response 40 Hz to 14 kHz. Size $25\frac{3}{4} \times 15 \times 11\frac{1}{2}$ in. (65 x 38 x 29 cms.).

MONITOR

Three drive units are used in this loudspeaker. The enclosure is identical with that of the Executive.

The moderate size and exceptional performance of this system makes it very suitable for use as a monitor for broadcast and recording where the most accurate low distortion reproduction is essential. All the drive units have a high power capability within their frequency range, and due to the precise filtering, relatively high sound pressure levels may be generated over the whole frequency band when used with amplifiers of sufficient power output. Sensibly flat response 40 Hz to 14 kHz. Size $25\frac{3}{4} \times 15 \times 11\frac{1}{2}$ in. (65 x 38 x 29 cms.).

STUDIO

This loudspeaker uses four drive units. In order to extend the flat response below 40 Hz the rear of the bass driver is loaded with an acoustic transmission line. Sensibly flat response 30 Hz to 25 kHz. Size 35 x $17\frac{1}{4}$ x 15in. (89 x 44 x 38 cms.).

Why not go to your dealer for a demonstration?

RADFORD ELECTRONICS

Ashton Vale Road Bristol 3



Does your hi-fi cause disharmony in the home? Does it clutter up the room? Does it irritate your wife? Why not bring harmony into the home with Record Housing? Our Scan Equipment Cabinet (£8/8/0) with matching Speaker

Enclosure (£8/8/0) and Storage Units £6/17/6) will blend harmoniously into any setting.

Whatever your set up there's a Record Housing cabinet to meet your needs. Amplifiers, tuners turntables, loudspeakers, records, tapes, tape decks - and even a complete tabe recorder-vou name it-we'll house it! Send for fully illustrated catalogue describing over 20 different cabinets and U.K. stockists' list.



RECORD HOUSING (Dept. WWI) Brook Rd., London, N.22 Tel: BOWes Park 7487.

WW-090 FOR FURTHER DETAILS

M. R. SUPPLIES, Ltd. -

(Established 1935)

Known for many years as the most reliable source of the following specialised material-always right up to date. Coroful packing—inunculate delivery. Prices nett.

THERMOSTATS. Open type. Made by Sunvic Controls for building in equipment. Variable from 30 to 80f. 3 degree diff. 15 amps A.C. Switching. 6/6 sa. (des. 2/6.)

EXTRACTOR FANS. Ring mounted all metal construction. T/E induction motor silent operation. 8° Blade, 10° max dfa. 400 C.F.M. 25.15.0. (des. 6/-). Same model 10° Blade, 12° max dfa. 500 C.F.M. 26.6.0 (des. 6/-). Same model 10° Blade, 12° max dfa. 500 C.F.M. 26.6.0 (des. 6/-). Same model 10° Blade, 12° max dfa. 500 C.F.M. 26.6.0 (des. 6/-). ELECTRIC GRINDERS. 200/230 v. A.C. Pitted coarse and fine 3in, grinding wheels. Very handly for many domestic and industrial uses. Poot mounted, overall length 7in. £7/15/-

MINIATURE RUNNING TIME METERS (Sangano). We have great demands for this remarkable unit and can now supply inuncilately from steek, 2007:20 v. 50 c. synchronous. Counting up to 5,999 horns, with 1/10th indicator. Only 14in. square, with cyclometer dial, depth 2in. Many industrial and domestic applications to indicate the running time of any electrical apparatus—casy to install, 60° (toot paid).

SMALL GEARED MOTORS. In addition to our well-known range (List GM 564), we offer small open type 8.P. units, 200/250 v. A.C., 1, 6, 12, 24, 50 r.p.m., approx. 5in. long, with lin. shaft projection. Suitable for display work and many industrial uses. Only 69/6 (des. 3/-).

SYNCHRONOUS TIME SWITCHES (Our very popular speciality). 200/250 v. 50 c. for accurate pre-set switching operations. Bangamo 8.254, providing up to 3 on-off operations per 24 hours at any chosen time with day-omitting device (use optional). Capacity 20-amps. Compactly housed, 4in. dia. 3/in. deep. With full instructions, 25/18/6 (des. 3/-): Also same make, same duy. Domestic Model fitted with 13-amp. plug for easy installation, portable, 24/9/6 (des. 3/-): Other ratings of Time Switches available for special requirements—please enquire.

MINIATURE VARIABLE TRANSFORMERS (Philips). Remarkable and very popular offer from stock. Open type—panel mount, only 31m, dia. input 200/240 v. Gutput 0/240 v. 0.5 mp. continuous, \$23/1856 (dea. 2/6).

AIR BLOWERS. Highly efficient units fitted induction totally enclosed motor 230/260 c. 50 c. 1 ph. Model 89.26, 80 CPM (free air) to 11.5 CPM at 1.6 WG (size approx.) 6 × 6 × 7 in. Outlet 2 [in. square 28/10]- (dec. 5)-). Model 89.27, 120 CPM (free air) to 40 CPM at 1.2 WG, 8 × 7 × 9 in. outlet 2 [in. sqi. 211/15/6 (des. 5)-). Model 89.28, 260 CPM (free air) to 127 CPM at 1.5 WG 11 × 8 × 9 in., outlet 3 in. sq. 213/17/6 (des. U.K.

SYNCHRONOUS ELECTRIC CLOCK MOVEMENTS (as mentioned and recommended in many national journals), 200/230 v. 50 c. Self-starting. Fitted spindles for hours, minutes and central sweep seconds hands. (ventral one-hole fixing. Dia. 2]in. Depth behind dial only lin. With back dust cover, 28/6 (des. 1/6). Set of three brass hands in good plain style. For 3/10n, dial 2/6. For 3/10n, dial 2/6. For 3/10n, dial 2/6.

SYNCHRONOUS TIMER MOTORS (Sangama), 200/250 v, 50 e/s. Self-starting 2in. dia. x 1½in. de-p. Choice of following speeds: (r.p.m., 42 r.p.h., 1 r.p.h., 1 rev. 12 hours, 1 rev. per day. Any one 39/6 (des. 1/6). Also high-torque model (G.E.C.) 2½ x' 2in. x 1½in. 6 r.p.m. 57/6 (des. 1/6).

IMMEDIATE DELIVERY of Stuart Centrifugal Pumps, including stanless steel (most models). Philips Variable Transformers (all models).

M. R. SUPPLIES, Ltd., 68 New Oxford Street, London, W.C.1 (Telephone: MUSeum 2958)





PARIS porte de Versailles FROM 5 TO 10 APRIL 1967

These visitors come from all over the world to take part in the largest meetings of the year:

INTERNATIONAL **EXHIBITION OF**

and international exhibition of

The Electronic Components Exhibition, Inaugurated in 1934, reached international status in 1958, and gathers 900 manufacturers half of them coming from foreign countries.

On the same dates, and in neighbouring halls, the Audio Equipment Exhibition opens its doors to engineers and technicians of all countries.

International conference on electronics and space

Paris - from 10 to 15 April 1967 on application only

This conference aims at investigating how the new constraints imposed by space applications have led to an adaptation or a renovation in the field of electronics.

FARNELL

LABORATORY POWER SUPPLY

short circuit proof. Current restricting device - automatically on removal of overload.

Small and light. Large meter.

Range 0-30V (Variable) 0.5A. Due to amazingly low price of this unit it is specially

suitable for quantity use in educational establishments and for general use in research and development departments.

U.K. Price £38

Power Unit for laboratory and experimental

Range 0-30 volts

at 2 amperes. Overload and short circuit proof by a current limiting device which reduces the output current to a safe

Lightweight in construction, with polished black anodised front panel, sloped to give easy viewing of large meter.







FARNELL

INSTRUMENTS LIMITED

SANDBECK WAY, WETHERBY. YORKSHIRE. Tel: 2691/2/3/4

you can't afford to be without this catalogue



so send for it

Thousands of different types of British and American Plugs, Sockets and Connectors are listed in our new 72 page catalogue including Standard Circular, Miniature Circular, Pygmy, Audio, Blectrical, Miniature, Subminiature, Radio Frequency and Accessories by:

AMPHENOL, BELLING LEE, BENDIX,
BUGGIE, BULGIN, CANNON, CONTINENTAL,
ELECTRO METHODS, ETHER, FILMS & EQUIP.
GREENPAR, HUBBELL, IGRANIC, JONES,
KINGS, MAGNETIC DEVICES, McMURDO,,
NIPHAN, P.E.T., PLESSEY, PAINTON,
PYE, PYLE, SUPER-FLEXIT, THORN, TRANSRADIO, WINCHESTER.

Large stocks held under their INTER SERVICE reference numbers.

AVAILABLE EX-STOCK FOR IMMEDIATE DELIVERY

53 Tottenham Court Road, London, W. I

Telephone: LANgham 3653 (10 lines) Telex: 27931

WW-092 FOR FURTHER DETAILS

N.C.BROWN LTD

MAIL ORDER DIVISION

pacesetters in storage equipment


36-DRAWER UNIT

'SPACESAVER' 36A. Overall size 42" high, 241" wide, 12" deep. 36 drawers. In best quality steel, stove enamelled dark green. £12.0.0.



12-DRAWER UNIT POPULAR 12A

12 drawers in a compact nest measuring 9" high, 35" wide, 12" deepan invaluable storage asset for the very economical price of only £4.15.0.





TO: N. C. BROWN LTD. Dept. E29 Heywood Lancs Tel. 69018 London: Dept. E29 5/6 Staple Inn, W.C.1 Please send me a copy of your free illustrated catalogu Please send me a 36A drawer unit 12A drawer unit Tick where applicable and send cash with order.

ADDRESS

WW-093 FOR FURTHER DETAILS

CALAN WOWMETER TYPE C.100.



This new instrument will be of immediate interest to all con-cerned with the performance of magnetic tape transport systems. Here for the first time is an instrument suitably priced for use in the domestic tape recorder service workshop and the production line. Accurate measurements can be taken of capstan slip and the performance of the back tension system may be easily assessed. The unit is provided complete with 3Kc/s test tapes recorded at any two of the standard tape speeds.

SPECIFICATION

Centre Frequency Set Zero Range Scale Readings

3 Kc/s + or -1% +or -3.5% Minimum. 1% Range + or -30 c/s. F.S.D. Plus or minus 2 c/s. 3% Range + or -90 c/s. F.S.D. Plus or minus 5 c/s. 10% Range + or -300 c/s. F.S.D. Plus or minus 10 c/s.

Full details supplied on request.

PRICE £39.15.0 net U.K.

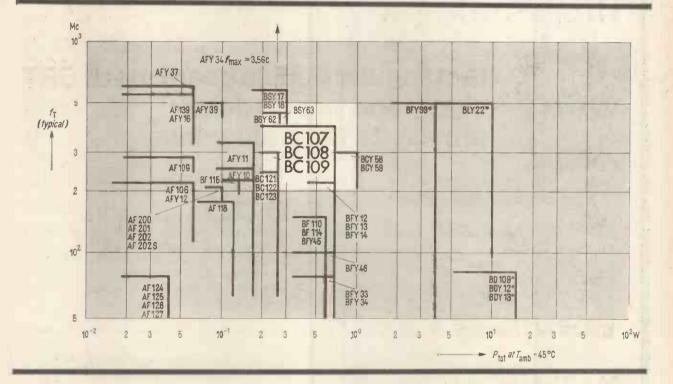
CALAN ELECTRONICS LTD. 8 BUCCLEUCH STREET, DALKEITH, SCOTLAND

Phone: Dalkeith 2344

WW-094 FOR FURTHER DETAILS

3 new low frequency SIEMENS SILICON PLANAR TRANSISTORS





BC 107 For general purpose high gain preamplifier and driver stages, d.c. amplifier and switching applications.

BC 108 For high gain low level amplifier stages, industrial switching and counting and general purpose radio and television applications.

BC 109 For very low noise high gain input stages, preamplifier circuits and high fidelity equipment.

A low priced range selected for hfe groups:

	A	В	C
BC 107	125-260	240-500	
BC 108	125-260	240-500	450-900
BC 109	-	240-500	450-900
	/IC - 2 m	A VCE SVI	

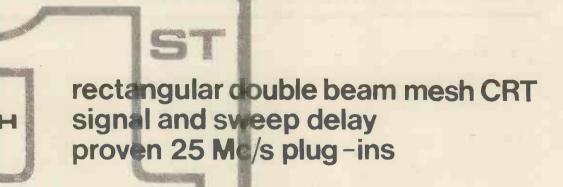
RELIABLE COMPONENTS FOR MODERN ELECTRONICS




COLE FLECTRONICS

MUNICIPAL 4411 CROYDON SURREY

A LOT OF 'SCOPE FOR £221





by Telequipment sets the pace for a new generation of low cost oscilloscopes. By adding this new 'scope to the established S & D43 system, the potentialities of the system have been uplifted. D53 accepts the standard range of amplifiers developed for the Telequipment 43 series plus two additional units types CD & HD which utilise the ·25μ sec. signal delay facilities in the 53.

Type A DC—15 Mc/s, 100 mV/cm; DC—800 Kc/s, 10 mV/cm.

Type B Differential, DC—75 Kc/s, 1 mV/cm; Rejection 10,000:1.

Type CD As type A plus 3 c/s—75 Kc/s, 100 μV/cm.

Type D Envelope Monitor.


Type G Differential, DC—10 Mc/s, 20 mV/cm; DC—500 Kc/s, 2 mV/cm.

Type HD DC—25 Mc/s, 100 mV/cm; DC—5 Mc/s, 10 mV/cm.

D53 anticipates the demands of the electronics industry for a general purpose oscilloscope for years to come.

Prices in U.K. £207-£235, depending on choice of amplifiers.

Send for a detailed description of the new D53, and for a copy of the current Telequipment short form catalogue.



Telequipment Limited · Southgate · London N14 · Tel: FOX Lane 1166

"Wireless World"

Iliffe Electrical Publications Ltd.,
Dorset House, Stamford Street,
London, S.E.1

Managing Director:

W. E. MILLER, M.A., M.I.E.R.E.

Editor-in-chief:

W. T. COCKING, F.I.E.E.

Editor:

H. W. BARNARD

Technical Editor:

T. E. IVALL

Editorial:

B. S. CRANK

F. MILLS

G. B. SHORTER, B.Sc.

Drawing Office:

H. J. COOKE

Production:

D. R. BRAY

Advertisements:

G. BENTON ROWELL

(Manager)

J. R. EYTON-JONES

© Iliffe Electrical Publications Ltd., 1967. Permission in writing from the Editor must first be obtained before letterpress or illustrations are reproduced from this journal. Brief extracts or comments are allowed provided acknowledgement to the journal is given.

VOLUME 73 No. 1 PRICE: 3s.

FIFTY-SIXTH YEAR OF PUBLICATION

Wireless World

ELECTRONICS, TELEVISION, RADIO, AUDIO

JANUARY 1967

- 1 Symbols: The Common Language
- 2 A Stereo Decoder

by D. E. O'N. Waddington

8 Colour Receiver Techniques-1

by T. D. Towers

13 Cine Filming Television

by j. M. Hale

23 I.Cs in Communication Equipment

by P. J. Forrest

28 Logical Door-lock

by B. Crank

33 Transistor Metal Locator

by T. E. Estaugh

41 Data Transmission Demonstrations

by N. M. Morris

SHORT ITEMS

- 12 TV Camera with Solid-state Image Sensing
- 17 Tone-operated Switch
- 18 TV Receiver Sound Quality Criticized
- 18 Motorists' Radio-telephone Network
- 40 Video Disc Recording

REGULAR FEATURES

- 1 Editorial Comment
- .
- 18 World of Wireless
- .

Books Received

20 Personalities

- 45 HF Predictions
- 22 News from Industry
- 46 January Meetings
- 27 Conferences and Exhibitions
- 47 New Products
- 35 Letters to the Editor
- 54 Real and Imaginary by "Vector"

Literature Received

PUBLISHED MONTHLY (3rd Monday of preceding month). Telephone: Waterloo 3333 (70 lines). Telegrams/Telex: Wiworld Hiffspres 25137 London. Cables: "Ethaworld, London, S.E.1." Annual Subscriptions: Home £2 6s 0d. Overseas: £2 153 0d. Canada and U.S.A: \$8.00. Second-class mail privileges authorised at New York N.Y. BRANCH OFFICES: BIRMINGHAM: 401, Lynton House, Walsall Road, 22b. Telephone: Birchfields 4838. BRISTOL: 11, Marsh Street, 1. Telephone: Bristol 21491/2. COVENTRY: 8-10, Corporation Street, Telephone: Coventry 25210. GLASGOW: 123, Hope Street, C.2. Telephone: Central 1265-6. MANCHESTER: 260, Deansgate, 3. Telephone: Blackfriars 4412. NEW YORK OFFICE U.S.A.: 300 East 42nd Street, New York 10017. Telephone: 867-3900.

Silicam Iplamair

for audio, radio and hybrid television applications

Mullard now offer a comprehensive range of Silicon Planar Transistors for all new design requirements. These devices are outstanding in performance and are available at competitive prices.

Complete information is available to Design Engineers from:—

Mullard Limited · Entertainment Markets Division Mullard House · Torrington Place · London · W.C.1 Tel: LANgham 6633 · Telex 22281

BC107

Low-frequency high-gain driver.

BC108

Low-frequency high-gain amplifier,

BC109

Low-noise high-gain A.F. amplifier.

BF115

V.H.F. mixer and oscillator for television.

BF167

'Integrated Screen' transistor for television I.F. amplifiers (A.G.C.)

BF173

'Integrated Screen' transistor for large signal television I.F. amplifier stages.

BF180

Low-noise R.F. amplifier for U.H.F. and integrated tuners.

BF181

High-gain mixer and mixer/osc. for U.H.F. and integrated tuners.

BF184

High-gain I.F. amplifier for A.M., F.M. and television sound.

BF185

R.F. and I.F. amplifier for portable radios.

Mullands | WW-097 FOR FURTHER DETAILS | Planar

Goudenastrina

offers a complete aerial service

(LF to Microwaves)



BROADCASTING
POINT TO POINT
GROUND TO AIR
NAVIGATIONAL AIDS
MARINE AERIALS

MAST AND AERIAL
INSTALLATIONS IN
OVER 200 COUNTRIES

Speciality ranges of the Coubro & Scrutton Companies

LF, MF and HF: Coubro and Scrutton Ltd. VHF and UHF: Associated Aerials Ltd.

Microwaves: Precision Metal Spinnings Ltd.

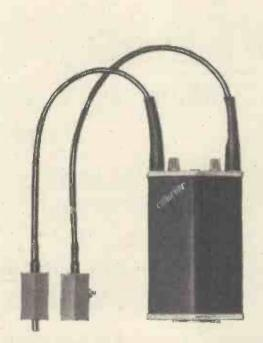
Business Radio: R. T. Masts Ltd.

Telescopic Masts: A. N. Clark (Engineers) Ltd.

The Group's products and services include:

Radio towers Fixed, portable and telescopic masts Co-axial and open-wire feeders
Aerials (LF to HF): rhombics, log periodics, dipoles, quadrants, 'T'-aerials, wide-band
aerials Aerials (VHF to microwave): yagis, ground plane, helices, dipoles, dishes. Filters.
Aerial switches Lead-in panels Earth systems Air-cooled transmitter loads up
to 20 kW Termination networks Propagation surveys Site layouts and installation.

there's nothing pocket-size about the performance of GEC's VHF pocket radiotelephones...





A fully transistorised 3-channel transceiver designed to be inconspicuous in use, and allow full freedom of movement. It gives full operation fitted beneath clothing - microphone and earpiece-speaker units clip behind the lapels. Silicon transistors make the Courier extremely reliable, and suitable for a wide climatic range. Standard rechargeable battery gives 8-hour shift endurance.

An intrinsic-safety version is also available - the first pocket set to be granted an Intrinsic Safety Certificate for use in hazardous atmospheres.

The equipment meets G.P.O. Specification W.6346.

Service: F3 Telephony. Single or two-frequency simplex. Frequency range (one, two or three channels): 71.5 Mc/s to 100 Mc/s, or 156 Mc/s to 174 Mc/s (25 kc/s spacing). (Other ranges to special order.)

Ambient conditions: Temperature -20°C to +50°C. Altitude up to 20,000 ft. a.m.s.l. Relative humidity 0 to 90%. Dimensions of Transmitter/Receiver: $6\frac{7}{16}$ x $4\frac{1}{8}$ x $1\frac{3}{8}$ Weight: With battery 23 oz. Less battery 16 oz.

Power Output: Nominally 500 mW or 400 mW. Modulation Capability: ±5 kc/s deviation (maximum), Sensitivity: 15 dB signal/noise ratio for 1.5µV e.m.f.

Selectivity: Pass Band ±7.5 kc/s at 6dB, Stop Band ±23.5 kc/s at 65 dB min.

S. E.C. ELECTRONICS

GEC am Courier

A fully transistorised 3-channel transceiver for pocket or hand-held operation.

Service: A3 Telephony. Single or two frequency simplex.

Frequency Range: 68-174 Mc/s Band. Number of Channels: Maximum of 3 spaced within $\pm 250 \, \text{kc/s}$ of mean carrier frequency. (25 or 50 kc/s spacing.) Dimensions: $6\frac{5}{16}$ x $3\frac{1}{16}$ x $1\frac{1}{4}$ ($7\frac{1}{16}$ over controls).

(Including standard battery.)

Weight: 24 oz. (including standard battery).

R.F. Output Power: Adjustable 200 mW to 400 mW.

Modulation Capability: 100% (250 mW carrier). 90% (400 mW carrier)

Sensitivity: 2µV (e.m.f.) input modulated 30% at 1 kc/s for 13 dB signal to noise ratio and 150 mW output.

Selectivity: Pass band ±7.5 kc/s at 6 dB. Stop band: +23.5 kc/s at 75 dB min. (2 signal method).

A.G.C. Characteristic: Rise in output less than 4 dB for signal change 2 V to 20 mV.


For full details of both Couriers, please contact us.

G.E.C. (ELECTRONICS) LIMITED Communications Group

Spon Street, Coventry. Telephone: Coventry 24155 A subsidiary of The General Electric Company Limited of England

— Vortexionquality equipment

TYPE C.B.L. TAPE RECORDER



Here is a versatile stereophonic recorder which has no equal in its price group.

IT CAN record monaurally or stereophonically with its own mixed inputs from Gram, Radio or other sources and from high grade low impedance balanced line microphones. With good microphones, etc., the result is a suitable master for disc manufacturers. "Before and After" monitoring is provided together with adjustable metered bias for perfection.

IT CAN also make a recording on one track and then transfer it to the other track while measuring and listening to it and adding one or two more signals also metered. A special PPM type meter is now used.

IT CAN repeat the process and transfer this combined signal to the first track with one or two more signals. Composers use it for this purpose. One track may have music or commentary and the other cueing signals or commentary and either may be altered without the other.

IT CAN playback stereophonically or monaurally with its own amplifiers of $3\frac{1}{2}$ watts each.

Speeds $1\frac{7}{6}/3\frac{3}{4}/7\frac{1}{2}$ i.p.s. Price £172 0s. 0d. Speeds $3\frac{3}{4}/7\frac{1}{2}/15$ i.p.s. Price £180 0s. 0d.

The Vortexion W.V.B. is a high quality monaural machine with "Before and After" monitoring. The recording inputs are a high sensitivity socket for moving coil or ribbon microphone and a high impedance socket for radio, etc., either of which can be selected by a switch. Superimposing and echo work can be done and the playback has reserve gain for abnormal requirements. This model cannot be converted for stereo playback, but it is a thoroughly reliable machine for the engineer specialising on monaural work.

Speeds $1\frac{7}{8}/3\frac{3}{4}/7\frac{1}{2}$ i.p.s. Price £115 10s. 0d. Speeds $3\frac{3}{4}/7\frac{1}{2}/15$ i.p.s. Price £128 0s. 0d.

The Vortexion W.V.A. is a monaural machine which has a performance equal in sound quality to the other models, It possess all the features of the W.V.B. except for "Before and After" monitoring, Dubbing and Echoes. The recording being made can be heard on the internal loudspeaker as in the W.V.B. and C.B.L. The controls are uncomplicated.

Speeds $1\frac{7}{8}/3\frac{3}{4}/7\frac{1}{2}$ i.p.s. Price £96 7s. 0d. Speeds $3\frac{3}{4}/7\frac{1}{2}/15$ i.p.s. Price £107 3s. 0d.

All tape recorders have adjustable bias controls, low impedance mic. inputs for unlimited lengths of cable, highly accurate position indicators and meters to measure recording level and bias.

VORTEXION LIMITED, 257-263 The Broadway, Wimbledon, S.W.19

Telephone: LiBerty 2814 and 6242-3-4

Telegrams: "Vortexion London S.W.19"

Newmarket NKT 230 series

Send for free samples

Newmarket offer you maximum and minimum limit samples for immediate pre-production run evaluation. Also a free matching service for pairs, threes, fours or any multiple! Small quantities immediately available - short delivery for production run orders.

Immediate delivery NKT 241 (ACY 21) transistors available in quantity!

Send for range data sheet and substitution guide



Newmarket, Suffolk Telephone (ONE 8) 3381.

T05 audio transistors with isolated cans and improved heat dissipation

Exact substitutes for Pro-Electron types with superior characteristics and increased reliability

The Newmarket NKT 230 series can meet most germanium alloy medium power pnp TO5 outline needs. No circuit modifications required, NKT 230 series transistors will drop in electrically and mechanically - to existing circuits. They not only conform to ACY 17 and related series specifications but surpass them in two ways:

1 by having electrically isolated cans;

2 by having 20% better free air dissipation (300mW instead of 250mW)

All this in transistors that have installation rejection rates of better than 1%.

NKT 238 (ACY 18): VCBOmax 50V; hFF (300mA) 40-120

NKT 239 (ACY 19): VCBOmax 50V; hFE (300mA) 80-250

(ACY 20): VCBOmax 40V; hFE (50mA) 50-145

NKT 241 (ACY 21): VCBO max 40V; hFF (50mA) 90-250

NKT 242 (ACY 22) : VCBOmax 20V ; hFE (300mA) 30-300

NKT 244 (ACY 40): V_{CBO}max 32V; h_{FE} (300mA) 30-70

NKT 245 (ACY 41): VCBO max 32V; hFF (300mA) 50-250

Industrial semiconductor device manufacturers and solid state engineers

WW-101 FOR FURTHER DETAILS

Marconi complete naval communications


A complete range of communications equipment using s.s.b, i.s.b and all other modes of h.f and m.f transmissions, designed specifically for naval communications systems.

- Simple, precise and highly accurate continuous decade selection of frequencies in 100 c/s steps.
- Rigid stability controlled by a single high accuracy frequency standard.
- Extreme simplicity of operation combined

with versatility of service and high quality performance.


- Synthesizers and wideband amplifiers employed in these systems, which make maximum use of semiconductors.
- NATO codified.
- Complete system planning and installation.

This new range of Marconi equipment has already been used in the modernization of the communications of 10 Navies.



Marconi naval radio and radar systems

AN 'ENGLISH ELECTRIC' COMPANY



THE VARIAC* variable transformer is the most useful and versatile device ever developed for the control of a.c. voltage, or of current, power, heat, light, speed. It provides smooth continuous adjustment of output voltage from zero to line voltage and above, either hand-operated or motor-driven.

Only Variac has Duratrak*—a patented track surface giving longer life, increased overload and surge capacity and maximum economy in maintenance.

There are over 600 Variac models and assemblies to suit virtually every possible requirement, ranging from small units for laboratory or instrument use to large ganged assemblies for high power 3-phase operation. The range includes low-voltage, high-frequency, dual-output and narrow-range types, open, covered, portable, metalclad and oil-immersed constructions, plus many special models. This is the largest range of variable transformers available today.

The technical superiority and dependability of Variac are the result of over 30 years of development and refinement since the introduction of the first Variac models—the *original* variable transformers.

* Variac' and 'Duratrak' are registered trade marks

Variac

the original and best variable transformers

Variacs are made in England by The Zenith Electric Co. Ltd. London, and exclusively distributed in the U.K. Eire and British Colonies by Claude Lyons Ltd.

Write for comprehensive catalogue to Publicity Department, Hoddesdon

CLAUDE LYONS LTD

Valley Works, Hoddesdon, Herts Hoddesdon 67161 Telex 22724
76 Old Hall Street, Liverpool 3 MARitime 1761. Telex 62181

WW-103 FOR FURTHER DETAILS

The most satisfying volume on anybody's bookshelf The new LEAK MINI-SANDWICH

The world's second very low distortion, piston-action loudspeaker is here! It's the Leak Mini-Sandwich, bookshelf version of the first: the Leak Sandwich Loudspeaker that is used in broadcasting studios throughout the world for checking the quality of trans-

At the heart of both-the new "Mini-Sandwich" and the "Sandwich"-are the revolutionary SAND-WICH * cones of the speaker motors. Fantastically rigid, yet no heavier than conventional paper cones, these unique diaphragms are made of thick polystyrene foam, sandwiched in skin-thin aluminium. They respond with piston-like precision to the waveform of the voice coil signals. The rigidity of the Sandwich cone eliminates "cone break-up," the erratic flexing which causes distortion in other speakers.

Result: a remarkable smooth frequency response, free from violent peaks or troughs over a very broad frequency band. Transient response is

If space permits there is only one choice: the Leak "Sandwich." But if space is a problem you will find the "Mini-Sandwich" is a superlative small loudspeaker, designed and made exactly as the standard "Sandwich" and the performance is indistinguishable from the larger model except for the lowest octave.

*U.S. Pat. No. 3,111,187

Ask your dealer for a demonstration.

Sandwich Loudspeaker £39.18.0d.

Size 26 x 15 x 12in.

Mini-Sandwich Loudspeaker

£27.10.0d. Illustrated

Size 181 x 11 x 7in.

FIRST NAME IN HIGH FIDELITY SINCE 1934 H. J. LEAK & CO. LTD., BRUNEL ROAD, WESTWAY FACTORY ESTATE, LONDON, W.3 Telephone: SHEpherds Bush 1173 (PBX). Telegrams: Sinusoidal, London, W.3

Post coupon NOW, for fully illustrated folders on Sandwich loudspeakers, and other Leak Hi-Fi.

Address

AND NOW-STEREO RADIO

By adding the Armstrong Stereo Radio Decoder to any of the current range of Armstrong Stereo Tuner-Amplifiers and Tuners you can receive the BBC's new series of stereo broadcasts. The quality is superb, the stereo is excellent, it's what we have all been waiting for.

Whether you already have one of our models or are about to buy one, the addition of the Decoder is simplicity itself. All stereo models were designed with this in mind. Simply plug it in, plug in the stereo beacon indicator and fix the decoder to the tuner in the space provided—the fixing holes are already there.

M5 STEREO RADIO DECODER £14.10.0

MAKES YOUR STEREO SYSTEM COMPLETE

Stereo now or stereo later, that's your choice with Armstrong Tuners. If you want only the VHF band then you need the 224 FM Tuner, but if you also want good quality medium waveband reception your choice would be the 223 AM-FM Tuner. In FM performance these tuners are identical. High sensitivity, wide bandwidth and an accurate centre-zero meter for spot-on tuning provide you with the best possible results from the BBC's FM broadcasts, whether stereo or mono.

To complete your system choose between the Armstrong 222 and 221. Both of these high fidelity amplifiers provide 10 watts per channel, more than enough for domestic use. 222 is designed for ceramic pickups, and the 221, as well as having certain other extra facilities, is also suitable for higher quality magnetic pickups.





224 FM TUNER

223 AM-FM TUNER (illustrated right)

222 STEREO AMPLIFIER

221 STEREO AMPLIFIER (illustrated left)

221 STEREO AMPLIFIER (illustrated left)

235 10 0

OPTIONAL CASE. Teak and vinyl hide

As Illustrated. All models).

A self-powered decoder (M12, £15/7/6) suitable for older Armstrong models fitted with multiplex connections will be available shortly.

For full details and technical specifications of all models, post coupon or write, mentioning 1 WW67.

Armstrong Audio Limited, Warlters Road, London, N7

telephone North 3213



THE ANTEX RANGE

-an iron for every precision need!



40W. Modelsfor 20 or 24V (mains models available shortly) 5 // bit fitted—alternative bits available. 42/6d



25W. Models for 12, 24,110,220 or 240V supply. ‡ bit fitted— 3 alternative bits available. 35/-



20W. Models for 24, 110, 220 or 240V supply. \(\frac{1}{4}\)" bit fitted— 8 alternative bits available. 35/-



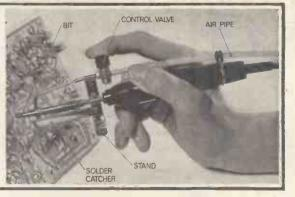
18W.Models for 110, 220 or 240V supply. 3/32" bit fitted __ 3 alternative bits available. 32/6d




15W. Models for 24, 110,200,220 or 240V supply. 3/32" bit fitted — 17 alternative bits available. 32/6d

HOURS of work reduced to SECONDS with the new ANTEX DE-SOLDERING TOOL

Soldered joints can now be easily, speedily and neatly unsoldered. A self-cleaning nozzle, exclusive to the ANTEX de-soldering irons, sucks up malten solder into stainless steel catcher. Operates by compressed air from airline or standard footpump. Type ESS for 240, 220, 110 or 24 volts. Type GSS for 240, 220 or 110 volts. Price complete with connecting tube, flexible lead and adaptors £4. 4. 0.





ANTEX LTD

Grosvenor House, Croydon, Surrey, MUNicipal 2774

WW-107 FOR FURTHER DETAILS

DE-ICER, Controller Mk. 3. Contains 10 relays D.P. changeover heavy duty contacts, 1 relay 4P, C/O. (235 ohms coil). Stud switch 30-way relay operated, one five-way ditto, D.C. timing motor with Chronometric governor 20-30 volts 12 R.P.M.; geared to two 30-way stud switches and two Ledex solenoids, 1 delay relay, etc., scaled in steel case, size $4 \times 5 \times 7$ in. £3 each, post 5/-.

GEARED MOTORS (Reversible).

R3 each, post 5/-.
GEARED MOTORS (Reversible).
28 v. 150 r.p.m., 25/-, post 2/6.
24 v. Open gears with governor approx. 10 r.p.m., 25/-, post 2/6.
24 v. Open gears with governor approx. 10 r.p.m., 25/-, post 2/6.
24 v. D.C. 1.4 r.p.m., reversible with two micro switches inside gear box, silent operation, \$2 each, post 5/-.
A.C. Motor 115v. 50 c/s 1/300 H.P., 3000 r.p.m. Capacitor 1 mfd. 25/-, post 3/-.
A.C. Motor 115v. 50 c/s 1/300 H.P., 3000 r.p.m. Capacitor 1 mfd. 25/-, post 3/-.
A.C. Motor 115v. 50 c/s 1/300 H.P., 3000 r.p.m. cutput 750 W. (approx. 1 h.p.), brand new, £2/10/- each, post 76.
28 v. D.C., 200 r.p.m. (ideally suited for opening garage doors), current consumption approximately 6 amps. Price £3/10/-, postage 7/6.
CONDENSERS. 10 mfd. 1,000 v. 12/6, post 2/6. 8 mfd., 1,500 volts, 17/6, post 2/6. 0.25 mfd., 1,200 volts, 12/6, post 2/6. 8 mfd. 600 volts, 8/6, post 2/6. 0.25 mfd., 2 kv. 4/-, post 1/6.
Vacuum condenser 50 pf. 32 kv. 30/-, post 1/6. 6 pf. 20 kv. 22/6, post 1/6. All the above are new in cartons.

HEADPHONES. DLR.5, 10/- pair, 2/6 post. No. 10 headset and microphone, 15/-, post 2/6.
AUTOMATIC PILOT UNIT Mk. 2. This complex unit of diodes and valves, relays, magnetic clutches, motors and plug-in amplifiers, with many other items, price £7/10/-, £1 carriage.
U.S.A. DESK MICROPHONE CRV/51018/A. Complete with 7 yards of screened cable and universal jack (adjustable), 10/- cach, post 3/-.
AR88 SPARES: Vibrator Unit, 6 v. D.C. New 25/-, post 6/-. Block Condenser 3 · 4 600 v. D.C. 25/-, post 4/-. 0.01 mfd. 400 v. D.C., 4 for 12/6.
Capacitor Air Trimmer, 2-20 pf., box of 3 10/-. Ceramic 1.0. Valve Holder, box of 5 7/6.
SIGNAL GENERATOR TS155c/UP (as new) price £75, carriage £1.

SIGNAL GENERATOR TS155c/UP (as new) price £75, carriage £1.

SIGNAL GENERATOR TS155c/UP (as new) price £75, carriage £1. TS125A, with leads etc., price £25, carriage 10/-. APNI ALTIMETER TRANS/REC., suitable for conversion 420 mc/s complete with all valves 28 v. D.C. Dynamotor and 3 relays, 11 valves, price £3 each, carr. 7/6. RADIO TELEPHONE GR300 V.H.F. 75 Mc/s. two channels, complete with control bex and 12 v. D.C. supply, as new, £50, carr. £1. Control unit for the GR300, £3 each; also power supply unit 12 v. D.C., £3/10/-. carr. 10/-. carr. 10/-.

art. 10/-.

BLOWERS MOTORS. 115 v. A.C., 50 or 60 c/s., 1.80 h.p., 0.2 amps. 3,200 r.p.m., cont., duty, new in cartons £2/10/- each, post 5/-. Smaller type blower 24 v. D.C., 15/-, post 2/6.

RELAYS SEMI ROTARY. 3 pole DT., contacts suitable for 10 amps. (silver), coil 12 volts D.C., new in cartons 12/6 each, post 2/6.

TRANS/RECEIVER UNIT Mk. 3. Freq. 2 to 8 mc/s., RT or CW., MCW., requires external power supply. Complete station £9, carriage 25/-. Trans-rec. cnly £3/10/-, carr. 15/-.

RESISTORS. Variable 3 ohm. 10 amps., 25/-, post 4/-.

ROTARY TRANSFORMERS. 24 v. input, 175 v. at 40 ma. output 25/-, plus 2/- post. EICOR type, 12 v. input, 400 v. at 180 ma. output, 30/-, plus 4/- port. 12 v. input, 225 v. at 100 m.a. output, 25/-, plus 3/-post. (All the above are D.C. only).

MICROPHONES Type T50. Fits the palm of hand with on/off switch and lead (Electro Dynamic) 35/- each, 2/6 post. Type T17 with lead and PL55 plug, 45/-, 3/- post.

lead (Electro Dynamic) 35/- each, 2/0 post. 14vpc 11t with lead and FLDS plug, 45/-, 3/- post.
CANADLAN C52 TRANS./REC., Freq. 1.75 to 16 mc/s. on three bank.
CANADLAN C52 TRANS./REC., Freq. 1.75 to 16 mc/s. on three bank.
R.T., M.C.W. and C.W. Crystal calibrator, etc., power input 12 volt D.C., new condition complete set £50, carr. £2/10/-. Used condition in working order £25, carr. £2/10/-. C52 receiver only (less outer case), £8/10/-, carr. 15/-. Transmitter only £7/10/-, carr. 15/-. Power unit C52 rec., new £3/15/-. Used power units in working order £2/5/-, carr. 10/-.

TRANSFORMERS. 230 to 115 v., isolation 300 va, £4 each, plus 5/-, 230/115 auto 300 watts, £3, post 6/-. 230 v. pri. 24 v. at 2 amp., 22/6, post 5/-.

Post 5/-.

RDO RECEIVER has complete metering of both RF and Audio Circuits. Calibrated Accuracy: 1% approx. Video Output: 25mv into 50 ohms. It utilizes the same plug in RF tuning units as the AN/APR-4 Receiver, and is idealy suited for monitoring and measuring signals in the 38-4,000 mc range. Receiver with three tuning units covering 38-1,000 mc/s. and Panoramic Adaptor. Price £150, carr. 30/-.

OSCILLOSCOPES. Type 1035, Cossor Mk. 1, in very good condition. £35, carr. £1. Hartley type 13a, £25, carr. £1. Type 1049 Mk. 1V, excellent condition, price £50 each, carr. £1.

APN.I CIRSCALE METERS: 0-270 degrees, ideal for making rev. counters etc. Price 25/- each, post 3/-.

CT.53 SIGNAL GENERATOR. Freq. range 8.9-300 mc/s. with calibration at 100 c/s, external modulation 50 c/s-10 Kc/s, 230 v. A.C. Complete with chart etc., price £27/10/-, carr. £1.

MARCONI CR100/2 RECEIVER. Freq. 60-30 mc/s., selectivity 100 db-30 db, complete with bandpass filter switch 100-300-1,200-3,000-6,000 c/s, 2RF stages, crystal filter etc., 230 v. A.C. power supply. Price £30 each, carr. £1.

MICA CAPACITOR: .04 mfd., 1000 volts Peak Wkg., 25 amps. at 1,000

MICA CAPACTION: .04 mid., 1000 voits reak wkg., .20 amps. at 1,000 kc/s., price £3 each, post 5/-.

TRANSMITTER ASSEMBLY UNIT: Complete with 3E29 and 2 × 6AG7 valves and miscellaneous components. Price £2 each, carr. 6/-.

ARC.1 AIRBORNE TRANSCEIVER: 2 way AM radio that provides 10 crystal controlled channels within the frequency range of 100-156 mc/s. Transmitting valves JAN832, power output 8 watts, input voltage 28 v. D.C., 10 amps. No crystals supplied. Price £6/10/- each, carr. 15/-.

ARC.3 TRANSMITTERS: Price £5 each, ARC.3 RECEIVERS: £5 each, carr. an both 15/-.

each, carr, on both 15/-.

ARC.27 TRANS-RECEIVER: 1,750 Channels, price £90 each. CONTROL BOXES available at £10 each.

Complete installations can be quoted for. Please write further details. List available 6d. S.A.E. for all enquiries.



HRO RECEIVER. Model 5T. This is a famous American High Frequency superhet, suitable for CW., and MCW., reception crystal filter, with phasing control. AVC., and signal strength meter. Freq., range 50 kc/s. to 30 mc/s., with set of nine coils. Receiver only in working order, £18/10/-, carr. 15/-. each. Set of nine coils £12/10/-, available only with set. Power unit for HRO., 100/240 v. A.C., £2/15/-, carr. 10/-. CONVERTERS. Type 8a., 24 v. D.C., 115 v. A.C. at 1.8 amps 400 cycles, 3-phase, £6/10/- each, post 8/-.

DALMOTORS: (All ex equipment):
Actuator Type SR-43: 28 v. D.C. 2,000 r.p.m., output 26 watts, 5 inch screw thrust, reversible, torque approx. 25 lbs., rating intermittent, price \$2 each, postage 5/-.
Model PM-4: 28 v. D.C. @ 3 amps, 4,500 r.p.m., output 40 watts, continuous duty complete with magnetic brake. Price \$2 each, postage 41.

Model SR-2: 28 v. D.C. 7,000 r.p.m., duty intermittent, output 75 MODEL SR-2: 28 v. D.C. 19000 r.p.m., duty intermittent, output 19 watts, price 25/- each, postage 4/-.

MOTORISED ACTUATOR: 115 v. A.C. 400 c/s. single phase, reversible, thrust approx. 3 inches complete with limit switches, etc. Price \$2.70/- each, postage 5/- (ex equipment).

D.C. MOTOR: 27 v. D.C. with gear box, 4 r.p.m. Price 25/-, postage

3]- (ex equipment).

GEARED MOTOR: 28 v. D.C. approx. 200 r.p.m. complete with precision potentiometer, 40k plus or minus 3%, 2.5 watts linear plus or minus 0.25%. Price 30]-, postage 4]- (ex equipment.)

TRANS/REC 510/A. This is a lightweight transmitter/receiver principally used for long range communications. Frequency, tunable 2-10 Mc/s. and has facilities for "VOICE" or "CW" working. The operator can set up 4 crystal controlled channels within this band and select the required frequency by means of a switch on the panel of the transmitter. Power requirements 1½ v. and 90-7½ v. The power output is approx. 0.2 watts for "VOICE" (unmodulated) and 0.5 watts for "C.W." Suitable for mobile units or can be used as a base station with improved aerial system. In excellent condition. £15 each, carr. 10/-.

MARCONI TYPE TF-144G SIGNAL GENERATOR. Freq. 85 Kc/s.-25 Mc/s., internal and external modulation, power supplies 200/250 v. A.C. Price £25, carr. 30/-.

Price £25, carr. 30/-.
TS535A/U, Hewlett Packard Co. Signal Generator: freq. on 4 bands 7-16 kc/s., 15-36, 34-80, 70-160 kc/s., with 400 cys. external mod., mi rovolts 0-10 and 0-20 Db., with a 2 inch cathode ray tube for visual indication. Power Supplies 115 v. A.C. Price £75 each, carriage £1.

MARCONI SIGNAL GENERATOR NO. 13. 2 bands, 20-40 mc/s and 40-80 mc/s. FM., AM., and CW. Mod. freq. 300/1000/1600/3000 and external mod. Output voltage is 0.1-10. Power Supplies 110 v. or 250 v. A.C. Price £50, carriage £1. Price £50, carriage £1

MULTPLIERS (CT54 valve volumeter), £2/10/- cach, post 3/-.

HS RELAYS. 1,700/1,700 ohm coil, 17/6 each. 500/500 ohm coil, 15/-each. Postage 2/-.

rach. Postage 2/-.

TACAN Trans/Receiver, same as ARN21, British made, STC, TR9171 complete with five 2C39As with associated valve-holders. As new price 225. Used condition £15, carriage £1.

CONTROL MOTORS. 115/115 v., 2 pole 60 cys., output 5 watts, the tachometer 115v. 1 ph., output volts per 1,000 v.,=6 v., £3/10/-, carr. 4/- each. Type R110-2B-B. 115/115 v. 400 cys., £2/10/-, carr. 4/- each. Type R110-2B-B. 115/115 v. 400 cys., £2/10/-, carr. 4/- each. TELEPHOTO UNITS (Trans-ceiver) Type CNP. Complete with tuning fork and power supplies 115 v. 50 or 60 cys., £30 carr. £2 each.

TELETYPEWRITERS. TT-4 TGXc-2. Also AN/PGC-1 and AN/PGG-2, £35, carr. £1 each.

UNISELECTORS (ex equipment):
8 bank 25 way, 75 ohm coil, price 35/- each, postage 4/-.
3 bank 25 way, with one homing bank, price 25/- each, postage 3/-.

RELAY PANEL: with 4 Leach relays, 28 v., 135 ohm coil, 4.P. C/O, 10 amp. contacts, 4 relays, 28 v., 235 ohm coil, 3 pole C/O plus high speed relay, 16,000 ohm, 1 C/O. Price 30/- each, postage 5/-.

TELEPHONES (PORTABLE) TYPE "F." Suitable for all outdoor

TELEPHONES (PORTABLE) TYPE "F." Suitable for all outdoor activities up to a range of 5 miles, in excellent condition. Price, complete with batteries, \$5/10/- per pair, carriage 10/-.

B.44 MODULATION TRANSFORMER: Ratio 2:1 or as an output transformer 85: 1. Price 25/- each (new in cartons), postage 3/6.

FUEL INDICATOR Type 113R: 24 v. complete with 2 magnetic counters 0 to 9999, with locking and reset controls mounted in a 3 in. diameter case. Price 30/- each, post 5/-. MACHMETERS: Range 0:1 and 0:1.2, 6A/3384 and 5325 respectively,

price 30/- each, postage 5/-.
ALTIMETERS: 40 to 60,000 feet, the ideal instrument for making a baro-

ALTIMETERS: 40 to 60,000 feet, the ideal instrument for making a barometer, price £5 each, post 5/-.

BATTERY CHARGERS: 100-250 v. A.C. Input, 12 v. 15 Amp. Output (2-Rate Charger complete with Sun-vick thermal switch for fast or trickle charge), price £12/10 - each, carr. 30/-.

HEWLETT PACKARD ADAPTOR, Model X281A: Wave guide to co-axial adaptor, freq. 8.20-12.40 km/c., size 1×½in., price 30/-, post 2/-.

AVOMETER MODEL 7: Secondhand condition, £12/10/-. Postage

COMMAND RECEIVERS: 190-550 kc/s, as new, price £6/10/- each, post 5/-. Model 3-6 mc/s and 6-9 mc/s, as new, price £5/10/- each, post 5/-. BC-433-G COMPASS RECEIVER: Freq. 200-1,750 kc/s. in 3 bands, suitable for aircraft, boats, etc. Complete with 15 valves, power supply input 24 v. D.C. at 2 amps. Receiver only £5 each, control box for receiver £1 each, carr. 15/-.

3-B TRULOCK ROAD, TOTTENHAM, N.17

Phone: Tottenham 9213

AC/HL 4/8 ACP4 6/- AC8 PEN 5/-	VES ±1370 b0/- E1415 30/- E1524 12/6	FULLY GUA INDIVIDUALI EHT1 300/- EL32 3/9 EL34 10/-	RANTEED LY PACKED KTZ41 6/- KTZ63 5/- M8100 9/-	PY800 7/- PY801 7/- PZ1-35 9/- PZ1-75 12/- QP21 6/- QP25 5/- QP230 5/- Q8150-15	UABC80 6/- UBC41 8/- UAF42 9/- UBF80 5/6 UBF80 6/6 UBL21 10/- UCC85 6/6 UCF80 9/6 UCF80 9/6	1A3 . 3/- 1A5GT 5 - 1B22 30/- 1C5GT 6/- 1D8GT 6/- 1E7G 7/6 1F2 . 2/6 1G6GT 6/- 114 . 2/6	5B/254M 40/- 5B/255M 35/- 5R4GY 9,- 5T4 . 7/- 5U4G 4/- 5V4G 8/6 5X4G 8/6	6C5G 2/6 6C6GT 6/- 6C6 3/- 6C8G 3/- 6C8G 3/- 6C21 80/- 6CH6 4/6 6CL6 9/- 6CW4 12/-	6Y6G 5/- 6-30L2 8/6 6Z4 . 5/- 7B7 . 7/6 7C5 . 10/- 7C6 . 7/- 7C7 . 6/- 7H7 . 7/- 7Q7 . 7/-	30FL1 10/6 30FL12 19/- 30FL13 6/- 30FL14 13/- 30L15 15/- 30L17 15/- 30P12 9/- 30P10 13/- 30P11 16/-	1512 5/- 1616 3/- 1619 5/- 1625 6/- 1626 3/- 1629 4/6 2051 5/- 4043C 35/- 4063 3/-
AL60 5/- AR8 5/- ARP3 3/-	E2134 16/- EA50 1/- EA73 7/-	EL35 5/- EL37 16/- EL38 17/6	M8142 12/- M8161 7/- M8190 5,-	Q895/10 5/6	TRANS	1LA6 6/-	5¥3Q 4/6	6D6 3/- 6E5 6/- 6F5GT 5/9	78718/- 7V7 5/- 7Y4 8/-	30PL13 15/- 30PL14 15/- 35L6GT 7/-	408C80/- 4313C20/- 5704 9/-
ARP12 2/6 - ARP24 3/6	EAC91 3/6	EL41 8/- EL42 8/-	MH4 5/- MHLD6	OC16 20/-	OC81D 5/-	0C202 15/-	XC142 15:-	6F6G 4/-	724 . 4/8 8D2 . 2/6	35T17/6 35W4 5/-	5726 7/- 6060 5/-
ARTP1 6/- ATP4 2/8	EAF42 8/- EB34 1/6	EL50 8/- EL81 8/-	ML6 . 6/-	OC22 23/-	OC81M 5/-	OC203 12/6	XC155 20/-	6F8G 8/6 6F12 . 4/-	9D2 3/- 9D6 2/-	35Z310/- 35Z4GT 6/-	6064 . 7/- 6065 . 6/-
ATP7 5/6	EB91 3/-	EL84 .: 4/3	N7815/-	OC25 9/6 OC35 12/6	OC82DM 5/-	OC204 17/6 OC206 23/6	XC156 22/6 2N247 9/6	6F13 5/-	10F9 9/-	35Z5GT 6/-	6080 22/-
AU7 55/- AZ31 9/-	EBC33 6/- EBC41 8/6	EL85 7/6 EL91 4/6	NE17 7/- OA2 . 5/9	OC44 6/- OC45 5/-	OC83 5/- OC83B 5/-	AAZ12 6/-	2N412 7/6	6F17 . 5/- 6F32 . 4/-	10P14 15/- 12A6 2 6	37 4/-	6146 25/- 7193 1/9
BD78 40/- B6H 14/-	EBC81 5/- EBF80 6/8	EL95 . 6/- EL360 20/-	OB2 6/- OB3 7/-	OC71 4/6	OC122 5/-	AC128 7/6 BCZ11 7/6	2N502 47/- 2N585 10/6	6F33 20/- 6G6G 2 6	12AH7 5/- 12AT6 5/-	50CD6G27/6 50L6GT 8/-	7475 2/- 8013A 25/-
BL63 10/-	EBF83 7/6	EM80 6/-	OC3 5/-	OC72 5/- OC73 9/-	OC200 10/6	BY38 7/6	2N1090 20/6	6H6M 16	12AT7 4/-	53A 7/6	802015/-
B84 8/- B85 20/-	EBF89 6/9 EBL31 20/-	EM81 7/- EM84 6/3	OD3 5/- OZ4A 5/-	OC81 5/-	OC201 12/6	XC141 10/-	2N1091 29/-	6J4WA 10 - 6J5 6/-	12AT7WA 5/6	57 6/-	9001 3/-
BS84 47/8 BT19 25/-	EC52 4/- EC53 12/6	EN31 10/- ESU74 80/-	P21-35 14/- PC86 9/-	Q81202 8/-	UCL82 '8/- UCL83 9/-	1LC6 7/- 1LH4 4/-	5Y3GT 5/- 5Y3WGTB	6J5G 2/- 6J6 3/6	12AU7 5/-	59 6/- 75 5/6	9003 . 6/-
BT35 25/-	EC70 4/-	ESU208 6/-	PC88 9/-	R3 8/-	UF41 7/-	1N21B 5/-	9/	6J6W 6/-	12AX7 6/-	76 5/-	9006 2/6
BT83 35/-	EC91 3/-	EY86 6/6	PC97 9/8 PC900 12/-	RG1-240 A 25/-	UF89 6/- UL41 7/6	1N43 . 4/- 1N70 . 4/-	5Z4G 6/6 6AB7 4/-	6J7G 5/- 6J7M 8/-	12AY7 10/- 12BA6 5/6	77 6/6	
CC3L 2/- CF23 10/6	ECC81 4/- ECC82 5/-	EY91 3/- EZ40 6/6	PCC84 5/8 PCC89 10/-	RG4/1250 60/-	UL84 5/6 UU5 7/-	1R4 5/- 1R5 3/6	6AG5 2/6	6K6GT 5/6 6K7G 2/-	12BE6 7/- 12BH7 7/-	80 5/8	C.R. Tubes
CV71 3/- CV77 6/-	ECC84 5/6	EZ41 6/6 EZ80 5/6	PCC189 9/8 PCF80 6/3	RK72 6/-	UU9 8/6	184 5/-	6AG7 6/-	6K7GT 4/9 6K8G 3/-	12C83/- 12E1 - 17/6	84 8/- 85A2 8/-	E4504/B/16
CV102 1/-	ECC85 6/6	EZ81 4/6	PCF82 6/6	8P2 8/6 8P41 1/6	UY21 7/6 UY41 6/6	185 . 4/6 1T4 . 3/-	6AH6 10/- 6AJ7 3/-	6K8GT 8/3	12H6 2/-	88D80/-	28/- VCR97 40/-
CV103 4/- CV4004 7/-	ECC91 4/-	F/6057 5/- F/6061 5/-	PCF84 6/- PCF86 6 -	SP61 4/- SP210 3/6	UY85 5/- V1120 4/-	2A35/- 2C26 7/-	6AK5 5/- 6AK6 6/-	6K8M 8/6 6K25 24/-	12J5GT 2/6 12J7GT 6/6	210VPT 7-pin 2/6	VCR138A
CV4014 7/- CV4015 8/-	ECC189 9/6 ECF80 7,-	F/6063 4/- FW4/5006/6	PCF802 9/6 PCF80511/-	STV280/40	V1507 5/-	2C26 A 3/-	6AK7 6/-	6L56 6/- 6L6GA 7/6	12K7GT 2/- 12K8M 10/-	2158G 6/- 220PA 7/-	VCR51750/-
CV4025 7/-	ECF82 7/-	FW4/8008/6	PCF808 12/6	8U2150A	V1923 20/- VP23 3/-	2C34 7/- 2C45 22/6	6AK8 5/9 6AL5 3/-	6L6M 11/-	12Q7GT 3/3	220TH 4/-	VCR517B 55/-
CV4049 6/- CV31 6/6	ECH42 9/- ECH81 5/-	G1/236G29/- G1/370K	PCL81 9/- PCL82 7/-	811E12 10/-	VP133 9,- VR99 8,-	2C46 30/- 2C51 12/-	6AL5W 7/- 6AM5 2/6	6L7G 4/- 6L34 3/-	128A7 7/- 128C7 4/-	225DU 9/- 307A 5/6	VCR517C
D1 1/6 D41 3/8	ECH83 7/6 ECL80 6/-	G50/2G 5/-	PCL83 8/6 PCL84 7/-	T4112/6	VR150,30	2D21 5/-	6AM6 4/-	6LD20 5/9 6N7 . 6/-	128G7 4/6 128H7 3/-	313C 25/- 357A 70/-	3EG1 40/-
1)61 6/-	ECL82 6/3	G1802M	PCL85 8/6	TD04-20 70/-	VU33A 4/-	2X2 3/- 3A4 4/-	6AQ5W 9/-	6N7G 5/9	128J7 5/9	368A8 30/-	3FP7 45/- 5CP1 30/-
D77 3/8 DA30 12/6	-ECL83 10/- ECL86 9/-	GM4 45/-	PCL86 8/- PEN 25 4/8	TP22 5/- TP25 15/-	VU39- 6/- VX3208 5/-	3A/108A 20/-	6A86 4/- 6A86W 9/-	6P25 12/- 6Q7G . 5/-	128K7 5/- 128N7GT5/9	393A 27/6 446A 8/-	5FP7 12/6 Photo Tubes
DAF96 6/- DD41 4/-	EF36 3/6 EF37A 7/-	GTE175M 7/-	PEN 46 3/- PEN 220A	TT11 5/-	VX3256 4/- VX8122 5/-	3A146J 55/- 3A167J 55/-	6A87G 15/-	6R7 5/6 68A7 7/-	128R7 5/- 12Y4 2/-	703A 30/- 705A 10/-	0816 12/6
DET5 8/-	EF40 8/-	GU50 25/-	3/-	TT15 35/- TTR31 45/-	VX8124 5/-	3B7 5/-	6AT6 4/- 6AU6 6/-	68A7GT 6/6	14L77/-	715B50/-	6097C 350/-
DET25 15/-	EF50 2/6	GZ32 10/- GZ34 10/-	PFL20017 6 PL36 9/-	TZ0502 4/- TZ20 16/-	W21 5/- W118 8/-	3B24 9/- 3D6 4/-	6AX4 8/- 6B7 5/-	6807 7/- 6807GT 6/-	148718/- 15D2 6 -	717A 3/- -724A15/-	
DF73 5/- DF91 3/-	EF63 4/6	HK54 22/6 HL2K 2/6	PL38 16/- PL81 . 7/-	U81 8/- U12/14 8/-	W119 2/- X66 7/6	3E2950/- 3Q46/-	6B4G 17/- 6B8G 2/8	68F7 5/6 68H7 3/6	19E215 - 19G340/-	801 . 6/-	Special
DF92 3/- DF96 6/-	EF55 8/- EF71 7/6	HL23 6/- HL23DD5/-	PL82 6/6	U17 5/-	X76M 7/6	3Q5GT 7/8	6BA6 5/-	68J7 5/- 68J7GT 5/6	1907 . 5/-	807 8/-	Valves
DH63 5/-	EF72 5/-	HL41 4/-	PL83 6/- PL84 6/6	U18 6/- U25 13/-	X81M 18/- X118 8/-	384 5/- 3V45/9	6BA7 5/- 6BE6 4/6	68J7Y 6/6	19M1 5/-	81365/-	ACT6 £8 K301 £4
DK92 8/- DK96 6/6	EF73 5/- EF74 4/-	HVR2 9/- K3A 30/-	PL500 13/6 PM24A 5/-	U2613/- U27 8/-	X 145 8 - Y63 5/-	4C27 35/- 4D1 4/-	6BJ6 7/6 6BJ7 7/-	68K7 5/6 68L7GT 5/6	20P4 12/6 21B6 7/-	81535/- 829B50/-	KRN2A £3/10/-
DL92 4/- DL93 4/-	EF80 5/- EF85 4/6	KT8C 22/- KT32 8/-	PT15 13/- PT25H 7/6	U50 4/8	¥65 4/-	5A173G 5/-	6BQ7A 8/-	68N7 . 3/6 68Q7GT 6/-	25L6GT 5/6, 25Y5 6/-	830D . 4/- 832A . 45/-	1B2425/- 2J22 £2/10/-
DL94 5/9	EF86 6/6	KT44 5/9	PT25M 7/8	U52 4/6 U19111/6	Y66 8/- Z800U 20/-	5A174G 5/- 5B251M40/-	6BR7 9/- 6BW6 7/-	6887 2/-	25Z4G 6/6	843 5/-	2.154 #3
DL96 7/- DL810 8/-	EF89 5/- EF91 3/6	KT63 4/-	PX414 - PX25 12/6	U80117/-	Z801U 10/-	5B252M35/-	6C4 2/-	6V6G 5/-	25Z57/6 26Z6GT 8/6	866A14/- 88410/-	WL417A 30/-
DY86 7/6 E80F 23/-	EF92 2/- EF95 5/-	KT67 25/- KT76 8/6	PY33 8/6 PY80 5/6			STOCK include		6V60T 7/6 6V6M 8/-	28D7T 6/- 30 5/-	954 4/8 955 2/8	3J/92/E £37/10/-
E88CC 12/-	EF183 6/6	KT88 22/-	PY81 5/6	£1 P. &	P. 1/-: over £1 2	alves, U.K. orde	P. free,	6X4 3/6	30C1510/-	956 2/-	714AY \$4
E90CC 10/ E1148 2/6	EF184 6/6 EH90 7/6	KTW61 4/6 KTW63 5/-	PY82 5/6 PY83 6/-	C.O.D. 3	6 extra. Overse	as Postage extra	at cost.	6X5G 5/- 6XG5T 5/3	30C1811/- 30F5 . 8/6	957 5/- 958A 4/-	725A 30/- 726A 19

H.R.O. SENIOR TABLE MODEL TYPE M. 50 Kc/s-30 Me/s with "S" meter and crystal filter in excellent fully checked and tested condition together with set of 8 general coverage coils and mains P.5.U. 110-220 v. £26/10/-. Carriage and

mains P.S.U. 110-220 V. E20/10/ packing 30/-.

RACK MODEL also available at the same price.

"S" Meter for H.R.O. Receivers, Brand new £2/10/-. Carriage paid U.K. CRYSTALS for H.R.O. In original National Union Housing, 25/-. P. & P. 2/-.

VARIOMETER for No. 19 sets, 17/6. P. & P. 3/-. TELEPHONE HANDSET. Standard G.P.O. type; new 12/-. P. & P. 2/-. for telephone handset

INSET MICROPHONE for telephone handset 2/6. P. & P. 2/-,

2 KW ULTRASONIC GENERATOR together 2 KW ULTRASONIC GENERATOR together with power supply unit for 200-250 v. A.C. Complete two chassis with interconnecting cables. Frequency 37 to 43 kc/s adjusted by fine control Peak output 12 kw, average output 500 w. Completely new with valves and manual, £65, carriage paid U.K.

A.R.88D. RECEIVERS. Fully reconditioned, £55. Rebuilt model £85. Carriage paid U.K.

SPARES FOR A.R.88D. RECEIVERS
Ask for your needs from our huge selection.

Ask for your needs from our huge selection.

**ULTRA MODERN POWER SUPPLY UNIT
Supply voltage A.C.: 105, 110, 115, 200, 205, 210,

220, 225, 230, 240, 245, 250 v. Available voltages D.C.

(a) 1700-1900 v. Stabilised, adjustable approx. 1 mA.

(b) HT2 approx. 45 mA.

(c) 260-350 v. stabilised, adjustable, approx. 45 mA.

(c) 260-350 v. stabilised, adjustable, approx. 45 mA. (d) 450 v. approx. 30 mA. (e) 50 v. approx. 150 mA. (f) 4.5 v. A.C., 4.5 amp. common earth. (g) 6.3 v. A.C., 4.5 amp. common earth. 5 valves, 7 silicon rectifiers, 4 Solenium HV rectifiers. Brand new, £9/10/-. Carriage 12/-. ARC 27 TRANS-RECEIVER. Aircraft 1750

Channel set. Price on request.

BC 221 FREQUENCY METERS. 125-20,000 kc/s-Accuracy 0.01%. Complete with individual calibration book. Fully tested in as new condition. With headphones, £35. Carriage 10/-.

PHASE MONITOR ME-63/U. Manufactured recently by Control Electronics Inc. Measures directly and displays on a panel meter the phase angle between two applied audio frequency signals within the range from 20-20,000 c.p.s. to an accuracy of ±1.0°. Input signals can be sinusoidal or non-sinusoidal between 2 and 30 v. peak. In excellent condition together with handbook and necessary connector. £45. Carriage 30/-.

CR 150/6 RECEIVER. 2-32 Mc/s in 4 bands. Double conversion. Miniature valves. 8 positions 1st oscillator selector, variable band with 100c-13 kcs. built-in calibrator, 4 kc. bandspread, valve metering and signal indicator. Noise limiter, £40. Original P.S.U. £7/10/-. Carriage 20/-

MAINS P.S.U. for the above, specially built to fit battery compartment, £11/10/- Carriage 5/-.

Bottery compartment, £11/10/- Carriage 5/- BOONTON STANDARD SIGNAL GENERATOR MODEL 80. Frequency 2-400 Mc/s in six ranges. A.M., 400 and 1,000 c/s, and external modulation. Provision for pulse modulation. Piston type attenuator, $0.1\mu V - 100mV$. Separate meter for modulation level and carrier level. Precision flywheel tuning. 117 v. A.C. input, £95. Carriage 30/-.

SIGNAL GENERATOR TYPE TS 418. SIGNAL GENERATOR TYPE TS 418, Signal frequency 400-1,000 Mc/s. direct calibration. Pulse rate 40-400 c (x1 or x10), pulse delay delay variable, less than 3μsec to more than 300μsec. Pulse with variable less than 1μsec, to more than 10μsec. Polarity—internal or external sources, positive or negative pulses, AM & CW. Output attenuator 0.2μV to 200mV. continuously variable. In fully tested condition, £150. Carriage paid.

C.R.100 RECEIVER. 60 kc/s-420 kc/s-, 500 kc/s-30 Mc/s. In 6 bands, 2 HF stages, 3 IF stages, AVC on both phone and CW. Excellent condition, correctly tuned and guaranteed, £31. Carriage 30/-.

P. C. RADIO LTD. 170. GOLDHAWK RD., W.12 SHEpherd's Bush 4946

TEST SET TS 125/AP 5 band RF power meter. Compact battery operated, UHF wattmeter used in checking the relative power output or Radar Tx. Can also be employed in measuring antenna radiation patterns and standing wave ratios. Freq. 2,400-3,335 Mc/s. Consists of a temperature compensated Thermoster Bridge, a multi-wattmeter and a horn type pick-up antenna, £30. Carriage 10/-

and a horn type pick-up antenna, £30. Carriage 10].

32/44FT. AERIALS each consisting of ten 3ft.;

§in. dia. tubular screw-in sections. 14ft. (7 section) whip aerial with adaptor to fit the §in. rod, insulated base, stay plate and stay assemblies, pegs, reamer, hammer, etc. Absolutely brand new and complete ready to erect, in canvas bag, £3/9/6. P. & P. 10/6. MARCONI SIGNAL GENERATOR TYPE

TF 8018/3/S

Frequency range 12-485 Mc/s in five ranges. Directly calibrated frequency dial. Output waveform: C.W. sinewave A.M., pulse A.M. (from ext. source only). Internal modulation frequency [,000 c/s. Output: a, normal—continuously variable directly calibrated from 0.1µx.—0.5 v. b., high; up to 1 v. modulated for 2 v. unmodulated, output impedance 50 ohms. Fine frequency tuning control carrier, on/off switch, built-in crystal calibration for 2 Mc/s and 10 Mc/s. Stabilised voltage supply. In excellent "as new "condition. Laboratory checked and guaranteed. £115. Carr. 30/-. Including necessary connectors, plugs and instruction manual.

MARCONI VALVE VOLT METER TYPE

MARCONI VALVE VOLT METER TYPE
TF 428-8
1.5 v. to 150 v. RMS in five ranges. A.C. and D.C. stabilised power supply. Complete with probe unit for RF measurements. 200-240v. A.C. mains. In new condition and Laboratory tested, £12/10/-Carelaze 10/s. new condition Carriage 10/-

TELETYPEWRITER TEST SET TS 659/UG £15. Carriage 10/


TEST SET CALIBRATION TS 250A. Necessary for repairs and calibration of voltmeters, £12/10/-. P. & P. 10/-.

MARCONI SIGNAL GENERATOR TYPE TF 244G. 85 kc/s-25 Mc/s. Excellent laboratory tested condition, with all necessary accessories, £45. P. & P. 15/-.

Open 9-5.30 p.m. except Thursday 9-1 p.m.

PERSONAL CALLERS WELCOME

QUARNDON - MOUNTED MICROCIRCUITS DECADE COUNTER MODULES



NOW INCLUDE THE DCM 905 10 Mc/s MICROCIRCUIT DECADE COUNTER

AND

DECODER-TUBE DRIVER TYPE DCM 950

A Comprehensive Range of Modules Consisting of

DISCRETE COMPONENT COUNTERS. FREQUENCY STANDARDS, GATING UNITS, DECODERS. MOUNTED S.C.S. FAIRCHILD MICROLOGIC ELEMENTS.

ELECTRONIC

SLACK LANE, DERBY

TELEPHONE 43492/46695 TELEX 37163 WW-110 FOR FURTHER DETAILS

EDITION OF ENGINEERING OPPORTUNITIES

Have you sent for your copy?

ENGINEERING OPPORTUNITIES is a highly informative 132-page guide to the best paid engineering posts. It tells you how you can quickly prepare at home for a recognised engineering qualification and outlines a wonderful range of modern Home Study Courses in all branches of Engineering. This unique book also gives full details of the Practical Radio & Electronics Courses, administered by our Specialist Electronics Training Division—explains the benefits of our Appointments Dept. and shows you how to qualify for five years' promotion in one year.

SATISFACTION REFUND OF

Whatever your age or experience, you cannot afford to miss reading this famous book. If you are carning less then £30 a week, send for your copy of "ENGINEERING OPPORTUNITIES" today-FREE.

BRITISH INSTITUTE ENGINEERING TECHNOLOGY

(Dept. 303B), Aldermaston Court, Aldermaston, Berkshire

WHICH IS YOUR PET SUBJECT?

Mechanical Eng., Electrical Eng., Civil Engineering, Radio Engineering, Automobile Eng., Aeronautical Eng., Production Eng., Building, Plastics, Draughtsmanship, Television, etc.

B.Sc., City & Gullds, Gen. Cert. of Education, Etc., etc.

PRACTICAL EOUIPMENT

Basic Practical and Theore-Basic Fractical and theore-tic Courses for beginners in Radio, T.Y., Electronics, Etc., A.M.I.E.R.E. City & Guilds Radio Amateurs' Exam. R.T.E.B. Certificate P.M.G. Certificate

Practical Radio
Radio & Television Servicing
Practical Electronics Electronics Engineering Automation

INCLUDING TOOLS!

The specialist Electronics Division of B.I.E.T. NOW offers you a real laboratory training at home with practical equipment. Ask for details.

DPPORTUNITIE

DZ CUUZ CZU

POST COUPON NOW!

Please send me your FREE 132-page "ENGINEERING OPPORTUNITIES"

(Write if you prefer not to cut page)

NAME

ADDRESS

THE B.I.E.T. IS THE LEADING ORGANISATION OF ITS KIND

WW-III FOR FURTHER DETAILS.

Y STEREO HE AUDIO FIDEL

A High Fidelity, All Transistor Stereo Amplifier providing 10 watts R.M.S. on each channel

OUTPUT PER CHANNEL

10 watts R.M.S. into 15 ohm load. 15 watts R.M.S. into 3,75 ohm load.

TOTAL HARMONIC DISTORTION
0.1% at 10 watts R.M.S.
1,000 c.p.s.

} Into 15 } Into 15 ohm load.

DAMPING FACTOR 20.

FREQUENCY RESPONSE

+11 db. 20-20,000 c.p.s.

HUM AND NOISE 80 db.

CROSS TALK

42 db. to - 53dh

MAINS INPUT SELECTION 100-110-120-200-210-220-240V.

50/60 c.p.s.

SEMI-CONDUCTORS (per channel) AC107, OC44(3), OC81Z(2), OA5, OC127Z, AD149(2).

INPUT SENSITIVITIES

INPUT SENSITIVITES
(for 10 watts R.M.S. into 15 ohms)
Pick-up Magnetic 3.5 mv. 33 r.p.m.
7 mv. 78 r.p.m.

Pick-up Crystal/Ceramic 400 mv.

Microphone 5 mv.

Tape Head 2 mv.

Aux. (Radio, Tape, Ceramic P.U. etc.) 100 mv.

(Above sensitivities will be doubled when output load is 3-4 ohms).

BASS CONTROLS


+11 db. to -16 db. at 40 c.p.s.

Incorporation of the very latest

Transistors has made possible the really outstanding performance figures of this

brilliant design.

Compare them with other leading makes currently available.



GNS PRICE

THE PRE-AMPLIFIER IS A COMPLETELY NEW DESIGN

MINIMISES THE NECESSITY OF MATCHED INPUTS AND COMPLICATED SWITCHING ARRANGEMENTS. IT ALSO PRODUCES
CONDITIONS OF MINIMUM NOISE AT HIGHEST SENSITIVITIES

TREBLE CONTROLS

+15 db. to -15 db. at 10 kc/s.

EQUALISATION

Gram to standard R.I.A.A. characteristic.
Tape head to standard C.C.I.R. characteristic.

SIZE 121 × 4 × 82 in.

WEIGHT 1211b.

FILTER (Steep Cut) 7 kc/s., 11 kc/s., 15 kc/s

INPUT SELECTOR

p.m., AUX., Mic., Tape Head, INPUT SOCKETS

Magnetic P.U., Crystal/Ceramic Pick-up Aux., Tape Head/Microphone.

Designed for ease of fitting in cabinet or for free standing use. Tested for satisfactory operation in temperatures of up to 50°C. (120°F.).

Built to highest standards employing latest materials and techniques.

PLEASE SEND S.A.E. FOR LEAFLET EXPORT ENOUIRIES INVITED

Designed and developed by the Audio Fidelity Group of Companies.

Manufactured and Distributed by LINEAR PRODUCTS LTD. ELECTRON WORKS, ARMLEY, LEEDS.

WW-112 FOR FURTHER DETAILS



BERCO E 67. 10

EUROPE'S MOST COMPREHENSIVE RANGE OF VARIABLE TRANSFORMERS

OVER 300 MODELS

with trouble free brush gear

With more than 30 years experience in toroidal winding, Berco have built up the most comprehensive range of variable transformers in Europe. Designed to meet every industrial and laboratory application, the Regavolt range covers over 300 models - providing smooth, infinitely variable, reliable control (from zero to line voltage and above) of POWER-HEAT-LIGHT-MOTOR SPEED etc. Supplied for single and three phase supplies, Hand Operated or Motor Driven.

Current ratings range from 0.5 to 127 amps. per phase. For further information send for new illustrated List No. MT/625 to:-

THE BRITISH ELECTRIC RESISTANCE CO. LTD.


QUEENSWAY . ENFIELD . MIDDLESEX




Tel: HOWard 2411 Grams: Vitrohm Enfield



have it!



They call it INTEGRATION NDICATIVE



K.G.M. offer a greater variety of Digital Indicators than any other manufacturer. For years they have been designing and making Mimic Diagrams and Control Consoles. Their combination of know-how and manufacturing resources deserves its own title. Ask for the Indicative Integration brochure and see what we mean.

Surre Phone: RIChmond 7171

WW-114 FOR FURTHER DETAILS

NOT BUILD ONE OF OUR PORTABLE TRANSISTOR RADIOS ...

NEW MELODY MAKER SIX

*\pi 8 stages. Six transistors and two diodes, Covers Medium
and Long Waves and Extra Band for EAMER tuning of
PIRATES, etc. Top grade Sin. Loud-speaker for quality
output. Two R.F. stages for extra boost. High 'Q' 6in.
Perrite Rod Aerial. Approx. 350 Milliwatts push pull output. Handsome pocket size case with gilt fittings. Bize
6\frac{1}{2}\times \frac{1}{2}\times \times \frac{1}{2}\times \times \frac{1}{2}\times \frac{1}{2}\times \times \frac{1}{2}\times \frac{1}{2}\



\$3.9.6 P. A P. 3/6.

Parts price list and easy build plant 2/- (Pree with Mt).

NEW TRANSONA FIVE

↑ 7 Stages—5 transistors and 2 diodes.

Covers M. and L. Waves and Trawler Bands. Incorporating ferrite rod aerial, tuning condenser, volume control, and new type that fone super dynamic 2½in. speaker, attractive case.

Size 6½ ~ 4½ × 1½in. approx.

Total cost of all parts NOW ONLY 42/6 P. & P. 3/6.

P ets price tist and easy build plans 2/-.

POCKET FIVE

★ 7 Stagez 5 transistors and 2 diodes. Covers Medium and Long Waves and Travier Bunds, a feature usually found in only the most expensive radios. On test, Home, Light, Luxembourg and many Continental stations were received toud and clear. Designed round superscutivic ferrite rod aerial and the clore 27in, moving coll speaker, built into attractive black case with red speaker grille. Size 0½×12×3½in, 40∞cs 1289 battery, available anywhere)

available anywhere)
Total cost of all parts NOW ONLY 42/6 P. & P. 3/6. Parts price list and rany build plans 1/8. (Free with Kit.)



ROAMEH SIX NEW!

** 8 Stages—6 transistors and 2 diodes,

** 6 wavebands

** Now with Philocomiero-alloy R.F. transistors,

** Now with Philocomiero-alloy R.F. transistors,

** Now with Philocomiero-alloy R.F. transistors,

Listen to stations half a world away with this 6 waveband portable.

Tunable, on M. and L. Waves, Trawler Band and three Short Waves,

Push-puil output. Sensitive fightle rod aerial and telescopic aerial

for short waves. Top grade transistors, 3-inch speaker, handsonic case

with gift ultitings, Size 7½ × 5½ × 1½ln. * Extra band for easier

tuning of LUX etc.

Total cost of all parts NOW ONLY \$23.19.6

price list and easy balld plans 2/-. (Pree with kit). Carrying strap 1/6 extra. P. & P. 3/6.

NEW! ROAMER SEVEN Mk. IV.

NEW! ROAMER SEVEN Mk. IV.

7 WAVEBAND PORTABLE OR CAR RADIO AMAZING PERFORMANCE AND SPECIFICATION.

** NOW WITH PHILCO MICRO-ALLOY R.F. TRANS-ISTORIS.

** Fully tunable on all wavebands.

** Fully tunable on all wavebands.

** Is stages of transistors and 2 diodes.

Cover M. and L. Waves. Trawlet Isand and three Short Waves to approx. 15 metres. Push-pull output for room-filling volume from rich toned 7in. × 4in. speaker. Air spaced ganged tuning condenser. Ferite rod acrial for M. & L. Waves and telescopic aerial for S. Waves. Real leather look case with gilt trim and shoulder and hand straps. Size 9 77 × 1in. approx. The perfect portable and the kieal car radio, (Uses PP7 batteries available anywhere).

wallable anywhere).

Extra band for easier tuning of pirate stations, etc. Total cost of all parts NOW ONLY £5.19.6 P. & P. 5/6.



Parts price list and casy, build plans 3/-. (Free with kit).

SUPER SEVEN

★ 9 Stages—7 transistors and 2 diodes.
Covers M. and L. Waves and Trawier Band. The ideal radio for home, ear or can be fitted with carrying strap for outdoor use. Oumpletely portable—built-in ferrite rod acrial for wonderful reception. Special create incorporating 2 RF stages, push-pull output. 3ii. speaker (will drive larger speaker). Size 70 × 5 × 14ii. (Sees 9 v, battery, available anywhere).

Total cost of all parts NOW ONLY £3.19.6 Parts price list and casy build plans 2/ . (Free with kit.) P. & P. 3/6.

NEW!! TRANSONA SIX

A top performance receiver covering full M. & L. Waves and Trawler Bauds. Push-pull output. High grade speaker makes listening a pleasure. Ferrite rod aerial. Many stations itseld in one evening including Luxembourg loud and clear. Attractive case in grey with red grille. Size 6½ × 4F × 17in. (Uses PP4 battery, available anywhere.)

Total cost of all parts 59/6 P. & P. 3/6.

Parts price list and easy build plans 2/-. (Free with kit).





MELODY SIX NEW!!

† 3 stages 6 transistors and 2 diodes. Our latest completely portable trunsistor radio covering M. and L. waves, incorporates pre-tagged circuit board, 3in. heavy duty speaker, top grade transistors, volume control, tuning contenser, wave change sides switch, sensitive 6in. ferrite rod acrisi. Push-pull output, Wonderful reception of B.B.C., Home and Likht, 20%, and many Continental stations. Handsome leather look pocket size case, only 6½ × 3½ × 1½n. approx. with gilt speaker griftle and hand and shoulder straps. Total cost of all parts

arts price list and case build plans 2/-. (Free with kit). P. & P. 3/6. eieers may be purchased separately if desired. Parts price lists and easy y at prices stated. OVERSEAS POST 10/-.


SEND S.A.E. for list of COMPONENT BARGAINS

61 HIGH ST., BEDFORD. 'Phone: 52367 Weekdays 9-5 p.m. Sats. 9-12.30 Callers side entrance Barratts Shoe Shop.

WW-115 FOR FURTHER DETAILS

INSTRUMENTS FOR INDUSTRY

One of our "up to the minute " instruments for "up to the minute" requirements. available for speedy delivery in a wide range micro-ammeters, milliammeters' and voltmeters both DC and rectified AC.



This illustration is the "VT," a combination of conventional black front with clear plastic top, to avoid shadow from overhead lighting. Two sizes available.

FULL INFORMATION FROM

HARRIS ELECTRONICS (LONDON) LIMITED

138 Gray's Inn Road, W.C.I.

Phone Terminus 7937

WW-116 FOR FURTHER DETAILS

Out Now!

Wireless World Diary for 1967

Contains a week-at-view Diary and 80 pages of reference material giving a large selection of formulae, charts, Circuit Diagrams etc.

contents

Abbreviations
Acronyms
Addresses of Organizations
Aerials
Amateur Transmissions
Binary Scales
Circuit Diagrams
Coll Winding Data
Colour TV Standards
Component Coding
Conversion Table
Decibel Table
Formulae
Frequency Allocations
Greek Alphabet
Licence Regulations
Logic Symbols


Mathematical Signs
Microwave Bands
Monochrome TV
Standards
Morse Code
Phonetic Alphabet
Resistor Preferred Values
Resistors in Parallel
Square-Wave Testing
Symbols, Graphical
Television Channels
Television Stations
Transmission
Transmission Types
Unit Abbreviations
Valve Connections
Wire Tables
World TV Standards

Prices: Leather 7s. 6d. (overseas 6s. 6d.) post 4d. Rexine 6s. (overseas 5s. 2d.) post 4d.

available from your bookseller


ILIFFE BOOKS LTD. Dorset House, Stamford St., London S.E.1.

WW-117 FOR FURTHER DETAILS




Bullers CERAMICS

for the **ELECTRONIC INDUSTRY** (and Electrical Appliance Manufacture)



Frequelex-for high-frequency insulation.



Refractories for high-temperature insulation



Bullers porcelain for general insulation purposes.

Meticulous care in manufacture, high quality material, with particular attention applied to dimensional precision and accuracy, explain the efficiency and ease of assembly when using Bullers die pressed products. Write today for detailed particulars.

BULLERS LIMITED

Milton, Stoke-on-Trent, Staffs. Phone: Stoke-on-Trent 54321 (5 lines)

Telegrams & Cables: Bullers, Stoke-on-Trent London Office: 6 Laurence Pountney Hill, E.C.4 Phone: MANsion House 9971

THE ELECTRONICS & SCIENTIFIC CENTRE

PBS7 "CONTINENTAL" AM/FM STEREO RADIOGRAM CHASSIS



Outstanding Chassis of advanced design Incorporating famous "Gorler" Tuning Heart for VHF/FM Negative feedback of each collisies. Negative feedback of each collisies. Long Medium and Short, wave and VHF/FM 7 valves, 2 diodes. Controlled by 6 pians key push buttons; ou/off wavechange-gram. Twin concentric controlls. Bockets: A.E. Di-Pole, Stereo P.U. Stereo L.B. Tape "Record-Play" 200-250v. 50 c/s A.C. Bullt-in Ferrite Rod Aerial with simple Di-Pole aerial for VHF/FM 75 ohms. Imp. Dimensions: Chassis 16½ × 8 × 51m. Disl: 16½ × 41m. PRICE: £25/11/- P.P. 10/6. Dial: 161 x 4in. P.P. 10/6.

CADMIUM SULPHIDE POWER PHOTO-CELL





matic Control

A useful photo-conductive device which acts as a light sensitive resistor and becomes more conductive on exposure to light. Strong and reliable they have many applications when fitted as light-staggering devices into simple control circuits, i.e. Tape recorders, Cars, flashing breakdown lights, exposure meters, automatic controls for home or industry. Non polarity conscious, responsive to entire visible light range. A.C. or D.C. ONLY 9/6d. P. 2. 1/6.

PORTABLE FIELD **TELEPHONES**

TELEPHONES

Ideal for intercom. systems, countraction sites
etc. Ringing current to 1,300-ohm
belis supplied by
built-in 100 V,
and cranked
generator and talking current by
two 1.5 v, torch
batteries, Handset, generator, etc., housed
in sturdy carrying case with strap, Simple serve adjustment for changing to
permanent battery system. Size 10 x 8 x
4 m. Weight: 14 lbs. 26/13(6. P. P. 10/200 Yard Drums of TWIN FERX 75/200 Yard Drums of TWIN FERX 75/200 Ward Drums of TWIN FERX 75/200 Ward Drums of TWIN FERX 75/200 Telephones

8 cells, with hand generator in metal
cases with webbing slings.
TELE-E.: PRICE 69/6 per pair, P. P. 10/TELE-E.: PRICE 59/6 per pair,
P. & P. 10/-



SELECTOR

DRIVE

DRIVE
A very interesting item with numerous applications consisting of an electronage tand brass tooth wheel. A switch wafer and carranged, to be on for 10 pulses and off for the next 15. An auxiliary contact is normally on but off for one in every 25 pulses; complete with suppressor resistors and a series contact to hacilitate continuous operation. Absolutely iteal for window displays, switching lamps or models, 12 or 24 v. D.C. Brand new and boxed, 12/6, inc. P. & P.

PBS6 " CONTINENTAL " Push Button AM STEREO RADIOGRAM CHASSIS



Long, Medium and Short wave, 6 vaives, 5 piano key push button control; wave change—Gram on/off. Twin concertic controls, Tone-Tuning, Dual balance volume controls. A.E., Sherce P.U. and Stereo L.S. Sockets (complete with leads), 200–230 volts 65 c/s, A.G. AVC coloured illuminated dial. Size 16‡×śin.; Chassis IX ×81m. Complete with butl4-in Ferrite IX ×81m. lluminated diac. Silluminated di

BRAND NEW GRAM DECKS FROM STOCK

(with Cartridge unless	stal	ted)	
BSR UA 16	£5	9	6
GARRARD			-
1000 (Mono or Stereo)		6 G:	ts.
3000 (Stereo)		8 G	ns.
8P25 (Mono £9/19/6); (Stereo)	£10		6
AT60 (Mono or Stereo)		9	
	£28		6
LAB80 (less Cartridge)	£24		6
	£3		0
WB2 Base	£5	10	3
Postage and packing 5/- on ea	ch.		

BREAKTHROUGH! AT LAST!

9 TRANSISTOR RADIO WITH AIRCRAFT BAND



Attention all enthusiasts, this is history, LIND-AIR first in the field once again! Sanyo Aircraft-Medium. Wave portable radio, 9 Transistors, 2 diodes, 1 thermister, 4×25 in. oval speaker, 107 to 135 metres. Twen outlets for private earphone. 6 penlight batteries. Telescopic serial. Leather carrying case and straps.

OUR PRICE ONLY £17. P.P. 5/-. LIMITED QUANTITY AVAILABLE, SO DON'T MISS IT!



HEAT SOLDER GUN
Ideal for model
makers, home repairs,
electronies, radio, TV,
etc. Unique features
Include Interchingeable tips, extension
barrels, comfortable grip with trigger
control. "U" shaped 3½h. bit to minimise vear. Light beam is automatically
directed on to end of bit when ON/OFF
trigger is in use. 85 watt element with
special ventilation. Complete with 2-pin,
amp. plug 230-250 volts. 49 /6 P.P.

MODEL MAKER'S

Miniature D.C. Motor. Ideal for driving a gear system or can be used as a Tachometer. Bleed 10.900 r.p.m. at 230 mA. 6.3 v. D.C. Housed in black ebonite case, size 11m.x1m. dia. Spindle 1in. long x 3/64in. dia. Offered at two for 15/-. P. & P. 2/6.

LIND:A Electronics

DEPT. WWIS

53 TOTTENHAM COURT ROAD, LONDON W.1.

LANgham 3653

MANY MORE INTERESTING BARGAINS AVAILABLE AT THE SHOP



AVO VALVE CHARACTERISTIC METER. This well known instrument comprehensively tests old and modern types. In very good condition, fully tested, together with a BRAND NEW copy of the Avo Valve Testing Manual (1964 Edition). £30. Carr. £1.

BEAT FREQUENCY OSCILLATORS BEATFREQUENCY OSCILLATORS MARCONI TF 195 M. Covers 10 cps. to 40 Kc/s in two sweeps. 0 to 20 Kc/s and 20 to 40 Kc/s. Output 2 watts into 600 or 2,500 ohms. Panel meter indicates output voltage. A.C. mains operation 100 to 250 volts. First class condition. Fully tested. £20, carr. 30/-.

EVERSHED BRIDGE MEGGER. 500 Volt. Varley and Loop tests. Complete in leather case and in as new condition. £35.

MARCONI "Q" METER. Type 329G. As new Condition and in perfect working order, £65. Carr. 50/-.

BC-221 FREQUENCY METERS and valves. In perfect working order but WITHOUT calibration charts. £9/19/6. Carr. 10/6. Precise (0.001%) dial readings to your requirements at 2/6 per frequency.

MICROAMMETERS

R.C.A. 0-500 microamps. 2½in. circular flush panel mounting. Dials are engraved 0-15 0-600 volts. As used in the American version of the No. 19 set. Brand new and boxed 15/-. P. & P. 1/6.

AR-88 SPARES	
R.C.A. Headphones	12/6
Knobs, Medium size, Set of 8	10/-
Knobs, Large size	5/6
Condenser (3 x 4 mfd). Post 4/6	12/6
Mains Trans. (L.F.) (postage 9/-)	42/6

AR-88D RECEIVERS

A good selection is available for callers at from £30. All are in good condition and are functioning perfectly. Realigned.

LABORATORY pH METER

Marconi type TF.1093/1. Range 0-14 pH direct reading. Full temperature compensation. Scale expansion providing discrimination of 0.01 pH. A.C. mains operation. Brand new complete with electrode stand and manual. Full details on request. £35.

CINTEL OSCILLOSCOPE A 12in, demonstration oscilloscope with all controls at rear, BRAND NEW £80.



SANGAMO WESTON VOLTMETERS Sol. Dual range 0-5 and 0-100 v. D.C. FSD I mA. 3in. scale. Recent manufacture. Ideal for schools. Com-plete in super quality canvas carrying case with test

BRAND NEW. Boxed 32/6. Post 2/6.

ADVANCE TEST EQUIPMENT

H1B Audio Signal Generator..... J1B Audio Signal Generator
J1B Audio Signal Generator
J2B Audio Signal Generator
TT1S Transistor Tester
VM76 AC/DC Valve Voltmeter £35 Λ €37 10 £72 models). Showing a saving of approximately 33½% on nett trade price. BRAND NEW, all in original sealed carton. Carr. 10/- extra per item.

OSCILLOSCOPE TYPE 13A

Double beam. Time base 2 c/s, to 750 Kc/s. Band width up to 5 Double beam. Time base 2 c/s. to /30 Kc/s. Band width up to 5 Mc/s. Calibration markers at 100 Kc/s. and 1 Mc/s. Cathode follower probe for H.F. testing. Operates from A.C. mains 100 to 250 volts. A completely reliable quality instrument. Supplied fully checked with all leads, graticule, visor, circuit etc. £22/10/-. Carr. 30/-.

PCR-1 and PCR-3 RECEIVERS

Brand new condition. 3 wavebands. R.F. stage, 6 valves. PCR-1 860-2080 metres, 190-570 metres, 5.6-18 Mc/s., internal speaker. PCR-3 190-570 metres, 2.3-7.3 Mc/s. 7.0-23 Mc/s. required external 3 ohm speaker. External Power Supply required or can be fitted with internal Mains Power Supply for £2 extra. Circuit supplied. Fully tested prior to despatch, £8/19/6. Carriage 10/6. Fuller details upon request, Brand new external Power Supply Units, Vibrator Unit for operation from 12 v. car battery, for caravans or boats 15/6 or A.C. Mains Units £2. Carriage 5/6.

HAMMARLUND SP-600-JX

20 valve dual conversion superhet receiver covering 540 Kc/s to 54 Mc/s in 6 bands. This is a professional quality receiver of recent design with stability of 0.01% or better. Second channel rejection 74 dB down and spurious responses are at least 100 dB down. Band width from 200 c/s to 13 Kc/s. Crystal filter with crystal phasing control. Operates directly from A.C. mains 90-260 v. 50-60 c/s. Original cost £510. Supplied overhauled and in first class working order. £100. Fuller details on request Fuller details on request.

PRICES NOW REDUCED CINTEL EQUIPMENT.
ELECTROLYTIC CAPACITANCE AND INCREMENTAL INDUCTANCE BRIDGE No. 36601

A modern instrument, all solid state, which accurately measures the capacity of electrolytic condensers from 0.1µF to 1,000µF under operating conditions. Leakage current and polarizing voltage are separately metered. Inductances from 100 mH to 100 H can also be measured with current up to 100 mA. A.C. mains operation. Unused with handbook. List Price £220. Our Price £70.

WIDE RANGE CAPACITANCE BRIDGE. No. 1864. A matching instrument to the above. All solid state. Mains

A matching instrument to the above. All solid state. Mains operation. Measures from 0,002pF to 100µF. Unused with handbook. List Price £250. Our Price £75.

PULSE GENERATOR MARCONI TYPE TF.675.F. Repetition frequency 50 c is to 50 kc/s. Pulse duration 0.15 to $100~\mu$ sec. Variable amplitude positive or negative pulses of up to at least 30 volts peak across a load of $1\text{k}\Omega$ or 50 volts across 100k Ω . Internal 0.1 and 0.5 μ sec. delay lines. BRAND NEW complete with Manual. List price £125. Our price £45.

LOW FREQUENCY GENERATOR MARCON! TYPE TF.1382. Frequency 0.0033 c/s to 1 kc/s in five bends. Sine, Square and Ramp waveforms. Continuous variable output from 0-15 Volts peak to peak into a 2.5KQload. BRAND NEW complete with Manual. List price £195, Our price £75.

DECIMICROSECOND CHRONOMETER CINTEL YPE No. 32211.

TYPE No. 32211. Time range 0.1 μ sec to 1 sec. in 0.1 μ sec steps. Output pulses are available between 10 Mc/s and 10 c.s in seven decade steps with an amplitude of 4 volts peak. Indication by means of seven panel meters. Fully Transistorised. BRAND NEW, complete with Manual. List price £600. Our price £150.

CHARLES BRITAIN (Radio) LTD. II UPPER SAINT MARTIN'S LANE LONDON, W.C.2. TEMple Bar 0545

Near Leicester Sq. Station. Shop hours 9-6 p.m. (9-1 Thursdays). (Opposite Thorn House) Open all day Saturday



PORTABLE OSCILLOSCOPE CT.52 PORTABLE OSCILLOSCOPE CT.52
A compact general purpose instrument with many unusual features. Size 9in, high, 8in, wide, 164in, deep. Time base 10 c/s to 40 Kc/s. Y plate sensitivity 40V per cm. Tube 21in., Frequency compensated amplifier up to 38 dB gain. Band width up to 1 Mc/s. Single sweep facilities Operates from A.C. mains 100-250 voles 50 c/s. Complete with all test leads, metal transit case, instruction book and circuit diagram. BRAND NEW. Tested and guaranteed. £22/10/-. Carr. 10/-

PHASE MONITOR ME-63/U
(AN-URM-69)
Designed to measure directly the phase angle between two applied audio frequency signals of from 20 to 20,000 c.p.s. +1%. Direct indication on a panel meter. Input can be sinusoidal or non-sinusoidal from 2 to 30 volts, peak. Of recent manufacture (1957) by Control Electronics inc. and ex-U.S.A. Air Force. In first class condition with handbook. A complete instrument with 19 valves. £40. Carr. 30/-

METALPACK CONDENSERS. T.C.C. METALPACK CONDENSERS. 0.1 mfd. 500 v. D.C. wkg. at 70°C. Brand new, polythene wrapped, 7 6 doz., or £2 per 100. T.C.C. METALMITE 350v. D.C. wkg 0.1 mfd. (CP37N); 0.05 mfd. (CP35N); 0.01 mfd. (CP32N) all at 5/6 doz. or 32/6 per 100 SPRAGUE METAL CASED CONDENSERS 0.01 mfd. 1,000 v. D.C. wkg., 5/6 doz., or 32/6 per 100.

T.C.C. VISCONAL CONDENSERS.

8 mfd. 800 v. D.C. wkg, at 71°C. CP
152 v. Size 3×1½×5in. high. BRAND
NEW (boxed), 8/6 each. DUBILIER
NITROGOL 8 mfd. 350 v. D.C. wkg.
at 71°C. Size ½×1½×4½in. high. With
fixing clips. BRAND NEW (boxed) 5/each.
T.C.C. or DUBILIER. 4 mfd.
600 v. wkg. CP 130T or similar. 1½×
1½×4½in. high. BRAND NEW (boxed),
4/6 each. All post paid.

STANDARD TRANSFORMERS

Vacuum impregnated interleaved, E.S. screen, universal mounting. Size 4×3½×2½in. ALL BRAND NEW. 24/- each.

23in. ALL BRAND NEW. 24- each. Post 4/6.

Type 1. 250-0-250 v, 80 mA. 6.3 v. 3 a. tapped at 4 v. 4 a. 6.3 v. 1 a. tapped at 4 v. and 5 v. 2 a.

As above but 350-0-350 v.

80 mA. Type 3. Type 3. 30 v. 2 a., tapped at 12, 15, 20 and 24 v. to give 3-4-5-6-3-9-10 v., etc. Type 5. 0-6-9-15 v. 4 a. Ideal for chargers.



LOW CAPACITANCE BRIDGE MARCONI TF. 1342. Range 0.002 pF. to 1,111 pF. Accuracy 0.2%. Three terminal transformer ratio arm bridge allows "in situ" measurements. Internal oscillator frequency 1,000 c/s. 12×17×8½in. Weight 15½ lbs. A.C. mains 200 to 250 and 100 to 150 v. 40-100 c/s. With leads and handbook. ABSOLUTELY BRAND NEW. £45.

important new titles.....

Electronic Equipment in Industry

W. D. Gilmour, B.A. (Oxon), A.M.I.E.E.

All aspects of the subject are examined clearly, concisely and in logical order: Electronic measuring techniques—both analogue and digital types: Communication and Telemetry; Servo-control; Computers; Data logging; Process-control; Phototechniques; Assessing requirements for a given purpose; Designing to meet those requirements; Progress from "breadboard" to production state; and Operational installation, testing and fault finding.

265 pp. Illustrated

50s. net.

51s. Id. by post

obtainable from leading booksellers

ILIFFE BOOKS Ltd

DORSET HOUSE STAMFORD STREET LONDON S E I

The Electron in Electronics

Modern Scientific Concepts for Electronic Engineers. M. G. Scroggie, B.Sc., M.I.E.E.

In The Electron in Electronics, M. G. Scroggie, whose books on radio and electronics have sold over a quarter of a million copies and whose Foundations of Wireless has helped generations of students in their first steps, show his ability to present this intrinsically difficult subject vividly and clearly.

276 pp. Illustrated

45s. net.

46s. Id. by post

Electronics and Instrumentation

Robert L. Ramey

This book begins with a comparatively simple description of the atom, and then discusses excitation and radiation, the electron-volt, ionization, and physics of the solid state. This leads to the subject of electrical conductivity and the physical behaviour of the three circuit parameters: resistance, inductance, and capacitance, followed by a concise account of electrical-circuit analysis which covers the newer applications of topology.

321 pp. Illustrated

55s net.

56s. 5d. by post



Input 230 v. A.C. Output variable 0-260 v. A.C. at 1.5 amp. Fitted in beautifully finished steel case. Complete with voltmeter, pilot lamp, fuse, switch, carrying handle,

£8/10/-. P. & C. 10/-. Also 2.5 amp. as above, £9/17/6. P. & C. 10/-.

OPEN TYPES

Designed for Panel Mounting Input 230 v. A.C. 50/60 Output variable. 0-260 v.

amp. £4 10 0 £5 12 6 amp. 2} amp.





50 AMPS

0-260 v. at 4 amps. 0-260 v. at 5 amps. 0-260 v. at 8 amps. £13 10 0-260 v. at 10 amps. £17 0 0-260 v. at 12 amps. £19 10 0-260 v. at 15 amps. £22 0 0-260 v. at 20 amps. £32 10

I AMP.

0-260 v. at 50 amps. £85 0 15 DIFFERENT TYPES AVAILABLE FOR IMMEDIATE DELIVERY.

5 Amp. AC/DC VARIABLE VOLTAGE OUTPUT UNIT

Input 230 v. A.C.
Output 0-260 v. A.C.
Output 0-260 v. A.C.
Output 0-240 v. D.C.
Fitted large scale ammeter and voltmeter.
Neon indicator, fully fused. Strong attractive metal case 15in. x
8¾in. x 6in. Weight 24
Ib. Infinitely variable, smooth stepless voltage variation over range.
7 Amn. A.C. D.C. My



age variation over range. Price £30 C. & P. £2.

7 Amp. A.C./D.C. Mx. II Variable Output Power Unit Input 230 v. A.C. Output continuously VARIABLE from 0 to 260 v. A.C. OR 0 to 230 v. D.C. at 7 a. Robustly constructed in metal case, complete with safety fuse, neon indicator and voltmeter, ammeter. Size 17in. x 12in. x 7in. Weight 36 lb. Price £39/10/. Carriage 40/-.

CONSTANT

VOLTAGE TRANS-

FORMERS

Input 185-250 v. A.C. Output constant at 230 v. A.C. Capa-city 250 watt. Attractive metal case. Fitted red signal lamp. Rubber feet. Weight 17lbs. Price £11/10/-. P. & P. 10/-.

100 WATT POWER RHEOSTATS

£8 7

0

€9 n

(NEW) Ceramic construction winding embedded in Vitreous Enamel heavy duty brush assembly designed for continuous duty. AVAILABLE FROM STOCK IN THE FOLLOWING 11 VALUES: I ohm

10 a. 5 ohm 4.7 a. 10 ohm 3 a.; 25 ohm 2 a.; 50 ohm 1.4 a.; 100 ohm 1 a.; 250 ohm .7 a.; 500 ohm .45 a.; 1,000 ohm 230 mA.; 1,500 ohm 230 mA.; 2,500 ohm .2 a. Diameter 3\frac{1}{2}\text{in.} Shaft length \frac{2}{3}\text{in.}, dia. \frac{1}{2}\text{ln.} 27/6. P. & P. 1/6.

25 WATT POWER RHEOSTATS

10 ohm 1.5 a.; 25 ohm 1 a.; 50 ohm .75 a.; 100 ohm .5 a.; 250 ohm .3 a.; 500 ohm .2 a.; 1,000 ohm .15 a.; 1,500 ohm .12 a.; 2,500 ohm .1 a.; all at 14/6. P. & P. 1/6.

SLIDER RESISTANCES

1.2 ohm 14 amp. 27/6; 36 ohm 65 to 2.8 amp. tapered winding, geared drive (less knob) 37/6. P. & P. 3/6.

DEMONSTRATION RHEOSTAT

Especially designed for educational use. 0-10 ohm in precision I ohm steps. Max. current 5 amp. Size Height 19in. Width I 12in. Depth 62in. Price £4/19/6. P. & P. 7/6.



SERVICE TRADING COMPA



SERVICE TRADING

LIGHT SENSITIVE SWITCHES Kit and parts including ORP.12 Cad-mium Sulphide Photocell, Relay, Transistor and Circuit. Now sup-plied with new Siemens High Speed Relay for 6 or 12 volt operations. Price 25;-, plus 2/6 P. & P. ORP.12 and Circuit 8/6 post paid.



A.C. MAINS MODEL

Incorporates mains transformer, rectifier and special relay with 3×5 amp mains c/o contacts. Price inc. circuit 47/6, plus 2/6 P. & P.

PHOTO ELECTRONIC COUNTER

Can be set for counts of up to 500 per minute, 210-250 v. A.C. powered. Kit of Components including photo cell, high speed non-resettable counter, transformer relay, etc., together with clear circuit diagram. £3/2/6, plus 3/6 P. & P. LIGHT SOURCE AND PHOTO CELL MOUNTING

Precision engineered light source with adjustable lens assembly and ventilated lamp housing, to take MBC bulb. Separate photo cell mounting assembly for ORP.12 or similar cell, with optic window. Both units are single hole fixing. Price per pair £2/10/plus 3/6 P. & P.

SOLENOID OPERATED MAGNETIC RELAY Type Sc/3944, 4 pole c/o, 10 amp. contacts, 24 volt D.C. operation. 12/6 each. P. & P. 1/6.

SIEMENS SEALED HIGH SPEED RELAYS H96A, 2.2 ohm+2.2 ohm, H96G, 50 ohm+50 ohm, H96C, 145 ohm+145 ohm, H96E, 1,700 ohm+1,700 ohm. All at 12/6 each. P. & P. 1/6 on each Relay. Bases 4/6 each.

P.O. RELAYS, Type 3000

P.O. RELAYS, Type 3000
100 ohm 3 c/o, 2 make, 2 break. 200 ohm, 6 c/o. 500 ohm, 1 Heavy duty c/o. 500 ohm, 4 Heavy duty make. 16,000 ohm, 2 make, 2 break. All at 12/6 each. 20,000 ohm, 2 Heavy duty make. Plus 1/6 P. & P.

SOLENOID. Overall length 3½in., stroke ½in. to ½in. Maximum push 8 oz. 12-24 v. D.C. operation. D.C. resistance 35 ohm. Price 8/6. P. & P. 1/6.

M1069 5,000 ohms, 2 c/o. M1084 180 ohm, 4 c/o. M1092 670 ohm, 4 c/o. M1095 670 ohm, 2 m, 2 b. M1100 670 ohm, 2 c/o. Ex new equipment.

All at 12/6 each, plus 1/6 P. & P.

14,000 OHM SEALED RELAY. High Speed single c/o. Platinum contacts. Super-sensitive, ideal for Transistor circuitry. Will operate on I milliamp, 25/-. P. & P. 1/6.

CARPENTER POLARISED RELAY. Type 5A7TR 2×1,900 turns at 55 ohms. Including Base 25/-. P. & P. 1/6.

COMPACT HEAVY DUTY 6 volt DC RELAY

6-9 volt D.C. operation 30 ohm coil 2×10 amp. c/o contacts, will handle up to 250 volt A.C. Size 1½in. high × 2½in. × 1½in Price 7/6, plus 1/6 P. & P. 3 for 20/- post paid.

LATEST HIGH SPEED MAGNETIC

COUNTERS

4 figure 10 impulses per second. Type 100A, 500 ohm coil. 18-24 v. D.C. operation. Type 100B, 2,300 ohm coil, 36-48 v. D.C. operation. Any type, 15/- each, plus 1/6 P. & P. P.

RESETTABLE HIGH SPEED COUNTER
4 figure 1,000 ohm coil, 36-48 v. D.C. operation. £3/10/-. P. & P. 1/6.
3 figure 700 ohm coil, 24 v. D.C. £2/2/-. P. & P. 1/6.



post paid.
TRANSISTORISED MORSE OSCILLATOR Fitted 2½in. Moving Coil Speaker. Uses type PP3 or equiv. 9 v. battery. Complete with latest design Morse Key. 22/6, plus 1/6 P. & P.

VENNER 14-DAY CLOCKWORK
TIME SWITCH
5 amp. 230 v. contact, I on/off every 24 h. Fitted in
metal case with key. Used but guaranteed. 47/-,
plus 3/2-P. & P.

ALL MAIL ORDERS. ALSO CALLERS AT: 57 BRIDGMAN ROAD, LONDON, W.4. Phone: 995 1560 Closed Saturdays.

230 v. A.C. RELAY. 2 c/o 2 amp. contacts, 9/6, ex new equip. P. & P. 1 6.

HIGH SPEED BLOWER UNIT
200/250 volt A.C. Powerful 2-speed motor, 11,000
and 13,000 R.P.M. 17/6 plus P. & P. 2/6.
AUTO TRANSFORMERS. Step up, step
down. 110-200-220-240 v. Fully shrouded. New.
300 watt type £43 each. P. & P. 4/6. 500 watt
type £4/2/6 each. P. & P. 6/6. 1,000 watt type
£5/5/- each. P. & P. 7/6.

UNIVERSAL DEMONSTRATION TRANSFORMERS A complete



A complete com-A complete com-posite apparatus, comprising a ro-bustly built Trans-former and elec-tro-magnet with removable coils and pole pieces. Coil tapped for

Postage and Carriage shown below are inland only. For overseas please ask for quotation. We do not ssue a catalogue or list.

Complete with all accessories as shown. £17 plus 15/- carr. Leaflet on request.

WIMSHURST ELECTROSTATIC GENERATORS £13/17/6, carr. U.K. (B.R.S.) 18/-. Leaflet on request.



SENSITIVE

GALVANOMETER
Centre zero 300-0-300 microamp., 90 ohm approx. Calibrated 30-0-30 in clear divisions. Mounted in sturdy
sloping front case with top
terminals. Price, £4/10/P. P. 216. P. & P. 2/6.

Matching voltmeter calibrated 0-3 v, and 0-15 v. D.C., £4/10/-. P. & P. 2/6. D.C. Ammeter 0.6 amp. and 0.3 amp., £4/10/-. P. & P. 2/6. Set of 3 matching instruments £12/19/-. P. & P. 4/6.

230 VOLT A.C. GEARED MOTORS
Type D15G & r.p.m. 1.7lb. inch. £2/9/6. P. & P. 3/-.
Type B16G 80 r.p.m. .26lb. inch. £2/2/-. P. & P. 3/-.
Type D16G 13 r.p.m. 1.36lb. inch. £2/2/17/6. P. & P. 3/-.

HELIPOT

Beckman Model A, 1,000 ohm.
10 Turn. Complete with precision dial and Brake £2/10/-. P. & P. 2/-.

NICKEL CADMIUM BATTERY. Sintered Cadmium Type, 1.2 v. 7AH. Size: height 3½in., width 2½in. X 1½in. Weight: approx. 13 ozs. Ex-R.A.F. Tested, 12/6. P. & P. 2/6.

UNISELECTOR SWITCHES, 75 ohm coil, 24 v D.C. 6 bank 25 position, 5 non-bridging, 1 bridging wiper; 6 bank 25 position, 4 non-bridging, 1 bridging wiper; 6 bank arranged to give 3 bank, 50 wiper; 8 bank arranged to give 4 bank, 50 wiper. These switches have been carefully removed from equipment. All at 35/- each. P. & P. 2/6.

BRAND NEW 4 Bank 25 Way Uniselector, 3 Bank + Homing, 25 ohm coll, 12-24v. DC operation, 64/17/6 plus 2/6 P. & P.



SPECIAL OFFER OF FIRST GRADE GUARANTEED TRANSISTORS

OC 83 - 3 for 12/6 OC 81 - 4 for 10/-OC 81D - 4 for 10/-OC 44 — 3 for 10/-OC 45 — 3 for 10/all post paid.

30 AMP D/POLE HEAVP DUTY SWITCH 4/6 PLUS I/- P. & P.

34R SILICON SOLAR CELL 4x.5 volt unit series connected, output up to 2 v. at 20 mA In sunlight. 30 times the efficiency of selenium. As used to power Earth Satellites. 37/6, P. & P. I/-

"SOLAR CELL AND PHOTO-CELL EXPERIMENTERS' GUIDE"
Teaches the principles of light sensitive devices and their application. 26/- post paid.

MOVING COIL HEADPHONES Finest quality soft chamois earmuffs. Superb reproduction. Complete with Jack plug 25/6. P. & P.

2/6. Similar with m/c microphone, with 5-way plug as used in No. 19 Set, 30-. P. & P. 3/-.

"CABY" MULTI-RANGE TEST METER



Model B40. D.C. volt 0.5 v. 2.5 v. at 10,000 ohms_per volt. Ideal for transistor circuit testing. A.C. and D.C. volt, 10 v., 50 v., 250 v., 50 v., 1,000 v. at 4,000 ohms per volt. Resistance 2K ohm, 200 K ohm, 2 megohn. 200 megohus. Bepair service available. Pète includes Test Leads, Battery, Instruc-tion book, packing and post (U.K.). Price 26/2/6. Additional models available. Leadet

L.T. TRANSFORMERS							
All primaries 220-	240 volts.						
Type No.	Sec. Taps	Price	Carr.				
1 30, 32, 34, 36 v	. at 5 amps	€3/5/0	6/-				
2 30, 40, 50 v. at	5 amps	€5/5/0	6/6				
3 10, 17, 18 v. at	10 amps	£3/10/0	4/6				
4 6, 12 v. at 20 at	mps	£4/17/6	6/6				
5 17, 18, 20 v. at	20 amps	£5/12/6	6/6				
6 6, 12, 20 v. at 2			7/6				
7 24 v. at 10 amp			5/6				
A.C. AMMETER							

A.C. AMMETERS 0-1, 0-5, 0-10, 0-15, 0-20 amp. F.R. 2½ in. dia. All at 21/- each. A.C. VOLTMETERS 0-25 v., 0-50 v., 0-150 v. M.I. 2½ in. Flush round all at 21/- each. P. & P. extra. 0-300 v. A.C. Rect. M-Coil 2½ in. 29/-0-300 v. A.C. Rect. M-Coil 3½ in. Type W23. 55/- D.C. AMMETERS 0-5 amp. D.C. M.I. 2½ in. Rnd. 11/6

cessories for carrying out a number of interesting experiments, and full instructions. This instrument is

instructions. This instrument is completely safe, and ideally suited for School demonstrations. Price £6 6/-plus 4/-. P.&P. Lft. on request.

Latest type SIEMENS MINI-ATURE RELAY in Trans-parent Case. 4 c/o 700 ohm 14/6. Base 4/-, 2 c/o 700 ohm coil, size \(\frac{2}{3} \times \frac{1}{3} \times \frac{1}

Similar to above. Mfd. by GRUNER, 4 c/o, 2,400 ohm coil. New, 12/6, less base.



INSULATED TERMINALS Available in black, red, white, yellow, blue and green. New 15/- per doz. green. N. P. & P. 2/-.

BUILD AN EFFICIENT STROBE UNIT FOR ONLY 37/6. We supply a simple circuit diagram and all electrical parts including the NSP2 Strobe tube which will enable you to easily and quickly construct a unit for infinite variety of speeds, from I flash in several seconds to several thousands per minute. 37/6 plus 3/- P. & P. & 230v. A.C. MOTOR & 20-1 REDUCTION GEAR BOX Reversible I/12 h.p. 1,450 r.p.m. §in. dia., Iln. long shaft. Mounted in anti-vibration cradle.

INSULATION TESTERS (NEW



Test to I.E.E. Spec. Rugged metal construction, suitable for bench or feld work, constant speed clutch.
Size L. 8in., W. 4in., H. 6in.
Weight 6 lb. 500 volt, 500
megohms. Price £22 carriage
paid. 1,000 volts, 1,000 megohms, £28 carriage paid.

NEW SOUND POWER OPERATED EX-ADMIRALTY HEAD BREAST SETS AND

Two such sets connected up will provide perfect intercom. No batteries required. Will operate up to 1 mile. Price 17/6 each, plus P. & P. 4/6 or 32/6 per pair.

PERSONAL CALLERS ONLY: 9 LITTLE NEWPORT STREET, LONDON, W.C.2. Tel.: GER 0576 (OFF LEICESTER SQUARE)
Open till I p.m. Thursday and all day Saturday.



-Special Quotations for Quantitles

CLEAR PLASTIC METERS



Type MR.38P.	1 21/8	2in, square fronts.
50µA 50-0-50µA		5 amp 22/ 3V. D.C 22/
100μΑ 100-0-100μΑ	29/6	10V. D.C 22/ 20V. D.C 22/
200μΛ	27/6	50V. D.C 22/ 150V. D.C 22/
500-0-500µA	22/6	300 V. D.C 22 15 V. A.C 22/
1.0.1mA	22/8	50V. A.C 22/
5mA	22/6	150V. A.C 22/ 300V. A.C 22'
50mA		500 V. A.C 22
500mA		8 meter 1mA 29' VU meter 35
		uare fronts.
		20 V. D.C 25

Type MR.45P.	2in. sq	uare fronts.	
50μΑ	39/6	20 V. D.C	
50-0-50uA	35/-	50V. D.C	2
100μΑ	35/-	300V. D.C 15V. A.C	2
100-0-100µA	32/6	15V. A.C	2
500µA		300V. A.C S meter 1mA	2
ImA	23/-	S meter 1mA	3
5mA	25/-	VU meter	3
10mA	25/-	1 amp. A.C.	2
50mA	25/-	5 amp. A.C.	2
100mA	25/-		
1 amp	25/-		2
5 amp		20 amp. A.C.	2
10V. D.C		30 amp. A.C.	2

2115 M	5 I 6K	(3)	
Type MR.52P	. 21in.	square fronts.	
50µA	57 6	10V. D.C	32/5
50-0-50μA	57/6	20 V. D.C	32/
100μΑ		50 V. D.C	32/
100-0-100µA		300V. D.C.	32/
500gtA	37/6	15V. A.C	32/5
1mA	32/6	300 V. A.C	32/6
5mA	32/6	8 Meter LuA	
10mA	32/6	VU Meter	
50mA	32/6	1 amp. A.C.*	
100mA		5 amp. A.C.	
500mA	32/6	10 amp. A.C.*	
1 amp	32/6	20 amp. A.C.	32 6
5 жир	32/6	30 amp. A.C.	32/6
Type MR.85P.	41in.	× 4;in. fronts.	

500 m.A	32/6	10 amp. A.C. 32/6
1 amp		20 amp. A.C. 32 6
5 amp	32/6	30 amp. A.C. 32/6
Type MR.85P.	4{in.	
50µ A	69/6	15 amp 45/-
50-0-50µA	69/6	30 amp 45/-
100μA	59/6	10 V. D.C 45/-
100-0-100µA	59/6	20V. D.C 45/-
200µA	55/-	10 V. D.C. 45/- 20 V. D.C. 45/- 50 V. D.C. 45/- 150 V. D.C. 45/-
500zzA	49/6	150V. D.C. 45/-
500-0-500µA	49/6	300 V. D.C. 45/-
1mA		15V. A.C 45/-
1.0.7mA	45/-	800V. A.C. 45/-
āinA	45/-	VU meter 69/6
10mA	45/-	1 amp. A.C.* 45/-
50mA		5 amp. A.C. 45/-
100mA	45/-	10 amp. A.C. 45/-
500mA		20 amp. A.C. 45/-
1 amp	45/-	
5 amp	45/~	30 amp. A.C. 45/-
Type MR 65P.		× 3in, fronts.
50μA	59/6	20V. D.C 35/-
50-0-50μΑ		50V. D.C 35/-
100μΑ	49/6	
100-0-100µA	49/6	300 V. D.C. 35/- 15V. A.C 35/-
500µA	39/6	15V. A.C 35/-
1mA	35/-	50 V. A.C 35/- 150V. A.C 35/-
5m A	35/-	
10mA	35/-	300 V. A.C. 35/- 500 V. A.C. 35/-
50mA	35/-	
100mA	35/-	VU meter 59/6
500mA		1 amp. A.C. 35/-
1 amp		5 amp. A.C. 35/-
5 amp		10 amp. A.C. 35/-
15 amp		20 amp. A.C. 35/-
30 amp		30 amp. A.C. 35/-
10 V. D.C	00/*	30 amp. A.C. 33/-

RAKELITE PANEL METERS

	72.7		_ F -
Type MR.65.	3in.	square fronts.	
25μA 50μA	65/- 42/6	50 amp 5V. D.C	
50-0-50µA	42/6	10V. D.C 20V. D.C	. 29/6
100-0-100μΑ	39/6	50 V. D.C	. 29/6
500-0-500µA		150V. D.C 300V. D.C	
1mA 1.0.1mA	29/6	30V. A.C.*. 50V. A.C.*.	
5mA 10mA	29/6	150V. A.C. 300V. A.C.	· 29/6
50mA	29/6	1 amp. A.C.	° 29/6
100mA	29/6	5 amp. A.C. 10 amp. A.C.	° 29/6
1 amp 5 amp		20 amp. A.C. 30 amp. A.C.	
15 amp	29/6	50 amp. A.C. VU meter .	° 29/6
			2010



"Moving iron, all others moving coil,

AMERICAN

RECORDING TAPES

First grade quality American

tapes. Brand new and guaranteed

quantities.

MAGNAVOX 363 3 speed 11-31-71 i.p.s. 2-track 210/10/-; 4-track £13/10/-;



MARTIN TAPE RECORD/REPLAY AMPS for 363 DECK



REUTER | TRACK TAPE HEADS As fitted to Collaro Mt. IV and Studio Decks. High imp. record/play back, low imp. erase. Brack arev 19.6 pair. Also Minitux | track, set of 3, 29/6. Bradmatic | track, set of 2, 92/6. Post ex.

CO. (RADIO 3-34 LISLE STREET, LONDON, W.C.2.

ALSO SEE OPPOSITE PAGE

quantities.

3in. 225ft. L.P. acetate
3in. 600ft. T.P. mylar.
5in. 600ft. Std. plastic
6in. 90ft. L.P. acetate
5in. 1,200ft. D.P. mylar
5in. 1,300ft. T.P. mylar
5in. 1,300ft. T.P. mylar
5in. 1,300ft. T.P. mylar
7in. 1,200ft. D.P. mylar
7in. 1,200ft. D.P. mylar
7in. 1,200ft. Std. mylar
7in. 1,200ft. L.P. acetate
7in. 1,800ft. L.P. acetate
7in. 2,400ft. D.P. mylar
7in. 3,600ft. T.P. mylar

TWO-WAY RADIOS

SUPERB QUALITY, BRAND NEW & GUARANTEED

- 3 TRANSISTOR £6/15/- PAIR. 4 TRANSISTOR 27/19 6 PAIR. 5 TRANSISTOR 28/4 - PAIR. 6 TRANSISTOR £9/19/6 PAIR.
- 6 TRANSISTOR DE-LUXE LAFAYETTE £17/10/- PAIR. 10 TRANSISTOR £22/10/- PAIR. 13 TRANSISTOR 50 MW 2-channel 30 gns, PR. 13 TRANSISTOR 1 WATT 2-channel £35 PAIR. POST EXTRA.



HIGH GRADE MULTIMETERS



MODEL 370-E 20.000Ω/volt D.C. volts 20.000 \(\)

A.C. Current 0/250mA/1/ 10 amp. Resistance: 10 amp. Resistance: 0/5k/500/5. meg./50 megohm. £12/10/-. P. & P. 3/6.

 $\begin{array}{lll} {\bf TE-900} & 20.000\,\Omega/{\rm VOLT} \\ {\bf GIANT} & {\bf MULTIMETER} \\ {\bf Gin} & {\bf full} & {\bf tew} & {\bf meter}, \\ {\bf 2} & {\bf colour} & {\bf scale}, & 0/2.5/10/\\ {\bf 250}/1,000/5,000 \cdot V. & {\bf D.C.} \\ {\bf 250}/1,000/5,000 \cdot V. & {\bf D.C.} \\ {\bf 0}/60/4,A710/10/10/6,000 & {\bf ma}, \\ {\bf 10} & {\bf amp}. & {\bf D.C.} & {\bf 02k}/\\ {\bf 200K} & / {\bf 20} & {\bf MFM}. & {\bf OBM.} \\ {\bf 212} & {\bf 19/6}, & {\bf P. & P. 5/-}. \end{array}$



MODEL PT-34, 1,000 Q.P.V. 0/10/50/250/ 500/1,000 c. AC, and D.C. 0/1/100/500 mA. D.C. 0/100 KΩ 30/6.



100 mg 47:0



TE-51. TE-51. NEW 20,000 Ω/ WULTIMETER 0/6/60/120, 1,200 V. A.C. 0/3/30/40/300/600/3,000 V. D.C. 0/60µA/12/300 M A. D.C. 0/60k/6 MEG. 0/60k/6 MEG. 0/50/6. P. & P. 2/6. OHW

TE-12 MODEL



MODEL USOD. WITH METER PROTECTION. 20,000 o.p.v. $(1,1.5/8)^{5/9}$ 260,100 v. D.C. 9/2.5(10/50/280/1,000 v. D.C. 9/2.5(10/50/280/1,000 v. A.C. 9/05/.5/35/0/280 mA. -96K/50K/500K/5 meg. Ω . -9001-22 dB. 25/19/6. P. & P. 3/r.



MODEL ZOM CHECKER

It has the fullest capacity for checking on A. B and Ieo. Equally adaptable for checking diodes, etc. Spec. A: 0.7-0.9967. B: 5-200.

0-50 mlcroamps.

0.5 mA. Resistance for diode $200\Omega + 1$ MEG. Supplied complete with instructions, battery and leads. 26/19 6. P. & P. 2/6.

SOLARTRON OSCILLO-SCOPES

D300 OR CT316 D.C. coupled. Bandwidth 5 Mc/s. T/B 100 m/sec.—.75 µ/sec. Callbrators 10/100/ 1,000 kc/s. 230 v. A.C. Excellent condition. £25. Carr. 20/-.



OS/8B/U OSCILLOSCOPES



SCILLOSCOPES
High quality Portable
American Gosilloscope.
Sin. c.r.t. T/B: 3 c/s. 50
kc/s. X amp; 0.800 kc/s.
Y Amp; 0.20 kc/s.
Y Amp; 0.20 kc/s.
A.C. Supplied in brand
new cond., fully tested.
225, Carr. 10/- Sultable
230/115 v. Trans. 15/6.

LAFAYETTE HI-FI STEREO HEAD-PHONES



Air cushioned headband
Soft rubber ear pads
Frequency response, 25
to 15,000 cycles. A High
sensitivity. Impedance Supplied
complete with all cables,
wires. overload function
box and 3-connection plug.
79/6. P. & P. 2/6.

VARIABLE VOLTAGE TRANSFORMERS

Guaranteed Pully Shrouded. Input 230 v.

50/60 c/s. Output 0-260 v. 1 amp. 2.5 amp. 5 amp. 8 amp. 10 amp. £4/10/-£5/17/6 £9 £13/10/-

12 amp. £19/10/20 amp. £32/10/2.5 amp. portable
metal case with meter
fuses, etc. £9/17/6

HEAVY DUTY AUTO

Step up or step down. Tapped 0-115-230 volts. Brand new. Ex-U.S.A. 3,000 watt. £7/10/-. Carr.10/-. 7,500 watt, £15. Carr. 30/-.

SILICON RECTIFIERS

200 w P I W 200 m A

	200 V. E.S. V. 200 III A
	200 v. P.I.V. 6 amp 5/6
	400 v. P.I.V. 3 amp 7/6
0	1,000 v. P.I.V. 650 mA 7/6
0	800 v. P.I.V. 500 mA 5/6
-	400 v. P.I.V. 500 m.A 3/6
	800 v. P.I.V. 5 amp 7/6
4 10	70 v. P.I.V. 1 amp 3/6
	150 v. P.I.V. 165 mA 1/-
	700 v. P.I.V. 100 amp 49/6
B	150 v. P.I.V. 25 amp 19/6
	Discount for quantities. Post extra.
	THYRISTORS Silicon Control
	Rectifiers. 400 P.I.V. 3 amp 10/-

TRANSISTORISED TWO-WAY TELEPHONE INTERCOM

Operative over amazingly long distances. Beparate call and press to talk buttons. 2-wire connection. 1000s of applications. Beautifully finished in ebony. Supplied complete with batteries and wall brackets. 26/10/- pair. P. & P. 3/6.



SINCLAIR AUDIO EQUIPMENT



79 6. Sterco 25 preamp. 29/19/6. MICRO FM TUBER KIT £5/19/6. MICRO 6 RADIO KIT 58/6. MICRO AMPLIPIER KIT, 28/6. All poet paid.



NOMBREX TRANSISTORISED EOUIPMENT ALL Post Paid With Battery Transistorised

With Battery
Trans ist or is ed
Audio Generator 10100,000 c/s. Sine or
s q u are wave.
Signal Generator 150 kc/s. 230 Mc/s. 210/10/Transistorised resistance capacity bridge 1Ω.
100 Meg. Ω 1 pt.-100µF. £9.
Transistorised Induction bridge 1µH-100H.
£18. Mains operated Transistor power supply
unit, output 1-15 v. up to 100 mA. £6/10/-

TE22 SINE SQUARE WAVE AUDIO GENERATORS



ATORS
Sine: 20 cps to 200 kc/s.
on 4 bands. Square:
20 cps to 30 kc/s. Output impedance 5,000
ohms, 200/250 v. A.C.
operation. Supplied
brand new and guaranteed with Instruction
manual and leads,
£15. Carr. 7/6.

LAFAYETTE TE-46 RESISTANCE CAPACITY ANALYSER

2 P.F. - 2,000 MFD.
2.0hms-200 megohms.
Also checks impedance,
turns ratio, insulatlon, 200/250 v. A.C.
Brand New £15,
carr. 7/6.



SIGNAL GENERATOR TE-20RF



Accurate wide range Accurate wide range signal generator cover-ing 120 kc/s-260 Mc/s. on 6 bands. Directly calibrated. Variable R.F. attenuator. Operation 200/240 v. A.C. Brand new with instructions £12/10/-

ARF-100 COMBINED AR-RE



AF. SINE WAVE 20 - 200,000 cps Square wave 20-30,000 cps. 0/P. HIGH MF, 21v. P/P 600 Ω 3.8v. P/P. TF. 100 ke/s-300 Mc/s. Variable R.F. attenuation Incorporates dual

tion. lnt/Ext. Modulation Incorporates dual purpose meter to monitor AF output. and % mod. on R.F. 220/240 v. A.O. £27/10/-Orr. 7/8.

RUH-6 REFLEX HORN

With built-in driver unit Weatherproof, rustproof. and shock proof. 10 watt rating 16 ohm. 6in. × 6im. length. 380-7,000 сря. Price £3/19/6. P.P. 3/6.



GARRARD RECORD DECKS

SRP12 player mono or stereo	£4	4	- (
1000 changer mono or stereo	£5	5	- (
2000 changer mono or stereo	£6	6	- (
3000 changer mono or stereo	£7	7	- (
A.50 changer mono or stereo	£7	10	(
AT6. Mk. II changer mono or stereo	£8	19	- (
SP.25. player mono or stereo	29	19	- (
AT.60 changer mono or stereo	29	19	- (
A.70. changer less cartridge	£19	19	- (
LAB80 changer kess cartridge	£25	0	(
401. transcription deck	£27	6	(
All plus 5/- P.P.			

BARGAIN! TYPE IJA DOUBLE BEAM OSCILLOSCOPES



A high quality instrument, officred at a fraction of critical at a fra

PORTABLE OSCILLOSCOPE CT.52

A compact (8 × 8 × 164 in.) general purpose scope. T/B 10 c/s. 40 ke/s. bandwidth 1 Mc. Mullari DG7/3 22 CBT. For operation on 100-250 v. A.C. Supplied complete with metal transit case, strap test leads, and visor hood. Brand new and guaranteed. £22/10/-Carr. 10/-. Supplied complete with instructions.

MARCONI TF-195M BEAT-FREQUENCY OSCILLATORS

Laboratory Instruments offered at a fractio¹⁰ of cost. Range 0-40 kc/s. Output 600Ω or 250Ω incorporates output level meter, operation 200/250 v. A.C. Excellent condition, fully tested and checked. £20. Carr. 30/-.

TE-40 HIGH SENSITIVITY A.C. MILLIVOLTMETER

10 ranges: .01/.003/.1/.3/1/3/10/30/100/ 300 v. R.M.S. 5 cps-1.2 Mc/s. Decibels -40 to +50 Supplied brand new db. complete with leads and instructions. Operation 280 v. A.C. £17/10/-. Carr. 5/-



TE-65 VALVE VOLTMETER

42/6.



High quality instrument with 28 ranges.
D.C. volts 1.5-1.500 v.
A.C. volts 1.5-1.500 v.
A.C. volts 1.5-1.500 v.
Bresistance up to 1.000 mggohns.
220/249 v. A.C. operation.
Complete with probe and instructions £15, F.P.
6fr. Additional Probes available: R.F. 35/-; H.V



F.M. WIRELESS MICROPHONE

94-104 Mc/s. Transistorised. Operates from 9 v. battery. Complete with additional secret tie-ellp microphone. List £12/10/-. ONLY £7/10/-P. & P. 2/6.

LAFAYETTE LA-60T 60 WATT SOLID STATE STEREO AMPLIFIER

High quality solid state amplifier with integrated preamplifier. Compact 18/m. × 33/m. × 36/m. mise and minimal heat make for easy installation anywhere. Hum, noise and microphonics are virtually non-existant. Incorporates 19 translators and 4 outputs to meet most audio demands. Electronic short circuit protection against accidents shorting of speaker terminals. Attractive all metal cabinet finished in simulated wainut gold grain with a quality finish extruded alum front panel.

PRICE £37.10.0

Carr. 7/6.



SPECIFICATION

SPECIFICATION
Power supply, 117/220/240 V.A.C. 50/60 CPS.
Power output: 60 watts at 8 ohms, 20 watts per channel.
Outputs: 4, 9 or 18 ohms for speakers plus headphone jack.
Harmonic distortion at 1 watt. 3% at 1ke separation,
50db at 400CPS.
Prequency response: 1 watt 30-40,000 cps ± 2db.
Hun and noise: Phono (low level)—50dB auxiliary—72dB.
Input sensitivity: Phono-meg. 2MV. tape Head 3MV.
ceramic 80MV auxiliary 150MV.
Equalisation: Phono RIAA ± meg. 2dB. Tape NAB ±
2dB.

2015.
Damping Factor: 23.
Tone Coutrols: Blass at 50 cps., boost HdB.; but 10dB., treble at 10Kc., boost 11dB., cut 10dB.
Loudness control: +10dB. at 100CPS + 4dB at 10Kc.



R209 MK. II COMMUNICATION RECEIVER

11 valve high grade communication receiver suitable for tropical use. 1-20 Me/s. on 4 bands. AM/CW/FM operation. Incorporates precision vernier drive. BFO. Aerial trimmer, internal speaker and 12 v. D.O. Internal nawer sunniv. Supplied in excellent condition, fully power supply. Supplied in excellent condition, fully tested and checked. £22 10/-. Carr. 20/-.

P.C.R. RECEIVERS

BRAND NEW CONDITION—FULLY TESTED AND CHECKED BEFORE DESPATCH. 3 WAVE-BAND WITH R.F. STAGE—WON DEBYLU VALUE. 860-2080 metres, 150-570 metres. 5.6-18 Mc/s. Fitted volume control, tone control and perial trimmer. Internal speaker and output for low inp. phones. 28/19/6. carr. 10/6 with circuit. Plug in external power supplies. 250 v. A.C. 35/-, or 12 v. D.C. 19/6.



10100000

HAM-1. 4 BAND COMMUNICATION RECEIVER

4 wavebands covering 535 kc/s. 30 Mc/s., 5 valve superhet circuit. Incorporates 8 meter. BFO BANDSPREAD TUNING. BUILT-IN sin. SPEAKER, FERRITE AERIAL AND EXTER-NAL TELESCOPIO AERIAL. Operation 250/ 240 v. A.C. Supplied brand new with handbook. 216/16/-. Carr. 10/-.

HA-63A COMMUNICATION RECEIVER, OUTSTANDING VALUE High class receiver covering 550 kept-41 Meys, on 4 bands. Incorporates 7 valves plus rectifier. RF stage, illuminated ** meter, 1.5g.v* sensitivity, exceptional bandsyrend on the 80/40/20/15 and 10 metre bands, silde rule dila, serial triumer, BFO note limiter. Output for phones of speaker. Operates on 115/220/240 v. A.C. 8upplied brand new and guaranteed with manual, 24 Gns. Carr. 10/-.



LAFAYETTE KT340 COMMUNICATION RECEIVER-SEMI KIT

Build this wonderful receiver and save pounds:

Supplied semi-completed, main components ready mounted. RF section already whred and aligned. Full and precise instructions supplied. Specification:

Syndres + rectifier, 4 bands covering 550 kcfs.-30 Mcfs.

Broopporates 1 RF and 2 1F stages. "Q" multiplier.

BFO, ANL, "8" nucter, bandspread, aerial trimmer, etc. Operation 116/230 v. A.C.

PRICE 25 GNS, carr. 10/-.

LAYFAYETTE V.H.F. RECEIVERS

HA-55A AIRCRAFT RECEIVERS. 108-136 Mc/s 2 R.F. Stages. Built-in speaker. 115/230 v. A.C. Wonderful value. £19/7/6, Carr. 10/-. HA-55A AIRCRAFT RECEIVERS. 108-136 Mc/s-2 R.F. Stages. Built-in speaker. 115/230 v. A.C. Wonderful value. £19/7/6, Carr. 10/-. HA-52A F.M. RECEIVER. 162-174 Mc/s. Fully tuned R.F. stage and 3 I.F. stages. Juilt-in speaker. 115/230v. A.C. Wonderful value. £20. Carr. 10/-. GROUND PLAKE ANTERNA. Suitable for either of above receivers. 59/8 extra.



SKYKING TRANSISTORISED PORTABLE AIRCRAFT RECEIVER Covers 108-136 Mc/s, and in addition covers Medium and Long Waves, complete with all accessories, 194 Gns., P. & P. 4/-.

AMATEUR EQUIPMENT IN STOCK BY CODAR, WITHERS, GREEN, CONTACTOR SWITCHGEAR, LAFAYETTE, Etc.

-**ALSO** FACING PAGE



Open 9 a.m. - 6 p.m. every day Monday to Saturday. Trade supplied



Wish their customers

WE CORDIALLY INVITE YOU TO SELECT YOUR GIFTS FROM OUR WONDERFUL SELECTION OF BARGAINS • MONO/STEREO HI-FI

DEMONSTRATION STUDIO

Lasky's Radio — established over 30 years offer you the most exciting and up-to-date chain of High Fidelity and Electronics Stores in London with the largest and most comprehensive stocks in Great Britain.

Our branches at 207 EDGWARE RD., W.2 (newly restyled and modernised), 33 TOTTENHAM COURT RD., W.1 and 152/3 FLEET ST., E.C.4, have huge stocks of everything in the "World of Electronics," Mains and Translator Radios, P.A. Equipment Guitar and Hi-Fi Amplifiers, Tuners, Speakers, Microphones, Record Players, Radiograms, Communication Receivers. Test Equipment, Components, Tape Recorders. Tape, Walkie Talkies, Intercoms, Build Yoursell Construction Bargains, Domestic and Electrical Equipment, Transistors, Valves, etc., etc., and thousands of bargains exclusive translations.

Domestic and Discounting to Lasky's.

Our branch at 42 TOTTENHAM COURT RD., W.1 is London's most up-to-date High Fidelity Sound

Our branch at 42 TOTTENHAM COURT RD., W.1 is London's most up-to-date High Fidelity Sound Centre. There you can hear and compare any combination of the finest equipment by all the World's most famous names in High Pidelity sound reproduction. Plus a wide range of high quality equip

ment cabinets and speaker enclosures to suit all styles of decor.

Our branch at 118 EDGWARE RD., W.2 has the widest selection in Great Britain of Mains and Tran sistorised Radios with over 400 different models in stock and over 150 mains and translstorised Tape Recorders—by all the well-known British, Continental, American and Japanese manufacturers. Plus TV, Ili-Fl Audio Equipment, Radiograms, Record Players, all the latest marveleri the "World of Electronics" and a full range of domestic appliances.

If you cannot call at any of our branches please send details of your requirements to our head office and we shall be pleased to quote without obligation. We operate the "Purchase Tax Free" scheme for overseas visitors. Full H.P. terms available,

RECORD PLAYERS



4-SPEED AUTOCHANGERS

AUTOCHANGERS NEW LOW PRICES B.S.R.

All brand new a		ully	guar	rantee	d con	plete	wi	th
UA14 4-speed ma		odel				£4	9	6
UA16 4-speed ma						£4 1	19	6
UA16 9r battery						£5 1	19	6
BA20 4-speed no.	DA IE	nodel				Ø5 1	0.1	R

GARRARD AUTOCHANGERS AT LOWEST. EVER PRICES! AT6 Mono £8 19 6 A1000 with GC8 cartridge £6 6 0

£9 9 0 £7 9 6 £10 9 6 £19 9 0 £14 19 6 £15 19 6 £7 10 0	A2000 with CCS cartridge
	SINGLE PLAYERS
	Auto, start and stop. Complete with pick-up
TEE TO O	and crystal cartridge.
£17 2 11	EMI with Stereo cartridge £3 19 6
	COLLARO JUNIOR 4-speed £3 9 6
	GARRARD SRP12 24 7 6
	GARRARD SRP10 mains model £4 19 6
£15 15 0	GARRARD SRP10 battery model £4 19 6
£29 18 8	
	GARRARD 8P25 Stereo £10 19 6
	PHILIPS AG/1016 £12 12 0
£20 13 2	BRAUN PC4L Stereo £8 19 6
lels available.	Postage on all above 5/- extra-
	£10 9 6 £10 9 0 £14 19 6 £15 19 6 £7 10 0 £30 9 0 £24 19 6 £22 19 6 £22 19 6 £25 4 0 £17 2 11 £22 19 6 £25 4 0 £17 1 9 £19 10 7 £19 10 7 £29 18 8 £21 19 5 £26 5 0 £20 5 8

GREENCOAT RECORD PLAYER

2 speed model 33\frac{1}{2} and 45 r.p.m. 6 v. battery operated. Complete with pick-up and fitted with crystal cartridge. Size only 7\frac{1}{2} in. X6in. Fitted with auto. stop and start. Ideal for use

LASKY'S PRICE 49/6 Post 2/6.



CRYSTAL PICK-UP CARTRIDGES-LOWEST PRICES EVER!

All complete with Styli L.P. and Standard	
fully guaranteed. Standard Fitting will	Ronette Stereo O.V. Turnover with 2 supphires 25/-
at most P.U. Arms and Heads. Post 1/	Ronette Stereo type 105 and 106 with 2 sapphires 25/-
Garrard GC2	Ronette Stereo Type 105 and 106 with diamond
Garrard GC8 15/-	L/P Stereo and sapphire standard
Garrard EV26A 19/6	
Acos G.P. 67/1 10/6	Full range of Goidring and Philips cartridges stocked

ridges stocked AND EVEN LOWER PRICES Save Money! Some of these cartridges are cheaper than styli.
T.I. Mono 2 sapphires 4/11 Collel SCI diamond LP, stereo 10
sllaro 2 sapphires, stereo 15/- Sonotone 2TA mono 15 C.T.I. Mono 2 sapphires Collaro 2 sapphires, stereo 10/6

AMPLIFIERS

We are proud to announce that we have been appointed sole distributors in the United Kingdom for the superb range of SANSUI High Fidelity equipment. Stereo and Mono Tuners, Amplifiers and Tuner/Amplifiers etc. Send S.A.E. for full illustrated literature and price list.


COMPLETE SYSTEMS

A Lasky's "Privilege Parcel Package Deal" allows you to purchase the complete Audio System of your choice at a worthwhile cash saving. We shall be pleased to quote our "Privileged Parcel Package Deal." Prices for any selection of equipment of your own choice. Send us details of your requirements. H.P. Terms can be arranged on "Privilege Parcel Package Deals."

HI-FI FURNITURE

Choose from our extensive range of equipment cubinets and speaker enclosures by Record Housing, Pisher, G.K.D., Design Furniture, etc. A full range is in stock to suft all types of equipment, furnishing styles, etc. Complete installations can be supplied to your choice, and our expet starf will be pleased to advise you.

Record Housing suitable for a wide range of equipment including space for record and tape storage.



SPEAKERS

SPECIAL BARGAINS FROM SCANDINAVIA - S.H.B. SPEAKER SYSTEMS

The stremely advanced design and ministuries tion of components pioneered by this well-known Swedish manufacturer has made possible these wonderful compact speaker systems, with a performance previously impossible in such small enclosures. Both utilise a double layer cone drive system contained in a hermetelly scaled cabinet, giving a very sensitive and smooth response at all levels. Individual details: Mini-B, power handling 8 wats undistorted: impedance 15/16 ohms; frequency response 50-15,000 cps; superbly made cabinet size 10 × 5 ½ × 71n. finished in Seandinavian Tesk—list price £11/13/8. Model B-7, as Mini-B but frequency response 45-15,000 cps, and size 16/½ 11½ × 34in.—List price £12/5/5.

Brand new and fully guaranteed.

LASKY'S PRICE Mini-B 66.19.6 Carriage



TAPE RECORDERS

MAGNAVOX 363 TAPE DECKS

The very latest 3 speed model—12, 31, 73 i.p.s. available with either 1 track or 1 track head. Fratters include: pause control: digital counter; her forward and rewind; new 4 pole fully screened induction motor; interlocking keys. Size of top plate 131 x 11 x 5 fm deep below unit plate. For 200/250 v. A.C. mains, 50 c.p.s. operation. New unused and fully guaranteed.

LASKY'S PRICE i track £10.10.0 Carriage LASKY'S PRICE truck £13.9.6 Packing model 13.9.6 7/6 extra

SPECIAL FOR OVERSEAS GUSTOMERS—the new Magnavox-Collaro 363 Deck for 110/125v. 50 or 60 c.p.s. mains now available, prices as above. Post to any part of the world 35/-.



NEW MARTIN TAPE RECORD REPLAY AMPS.

HI-FI TAPE RECORDER HEADS

stereo record/replay Tape Heads. High Imp. Size $\frac{7}{6}$ in. wide × 1 in. high × 1 in. deep. by single 8 B.A. screw. New and unused. LASKYE PRICE 25/-. Post free.

ed at record low prices

NTERNATIONAL BRAND	TAPE Pully Guaranteed at record low prices
in. Message tape, 150ft	53\text{in. Long play, 1,200ft. Acetate base.} 53\text{in. Standard play, 850ft. P.V.C. base} 53\text{in. Triple play, 2,400ft. Mylar base.} 53\text{in. Triple play, 2,400ft. Mylar base.} 15\text{in. Standard play, 1,200ft. Acetate base 2}\text{16} 7in. Bandard play, 1,200ft. Mylar base.} 12\text{in. Standard play, 1,200ft. Mylar base.} 12\text{in. Double play, 2,400ft. Mylar base.} 12\text{in. Double play, 2,400ft. Mylar base.} 25\text{in. Long play, 1,800ft. Acetate base.} 15\text{in. Triple play, 3,600ft. Mylar base.} 50\text{in. Triple play, 3,600ft. Mylar base.} 50\text{in. Triple play, 3,600ft. Mylar base.} 45\text{in. Triple play, 3,600ft. Mylar base.} 50\text{in. Triple play, 3,600ft. Mylar base.} 50\text{in. Triple play, 3,600ft. Mylar base.} 60\text{in. Triple play, 3,600ft. Mylar base.} 60in. Triple play, 3,600ft.

LASKY'S RADIO FOR FINEST VALUE and COURTEOUS SERVICE PO

Compliments of the Season new the

APE DECKS AND RECORDERS • TRANSISTOR RADIOS—READY OULLT OR FOR BUILDING YOURSELF • RECORDING TAPE • ETC. • ETC. in language and an antique of a company and an analysis and an an antique of an analysis and an an antique of a



TRANSISTOR PORTABLES

IDEAL CHRISTMAS PRESENTS THE STANDARD RADIO "MICRONIC RUBY"

There is only one word for it "amazing"! In size only 2 × 11 × 13/16in. In performance—covers full medium waveband, delivers 85 mW to built in 3 cm Permanent Dynamle speaker. In appearance—suth stainless steel with black trim. The smallest 8 transistor superhet radio in the world—an atmost unbelievable marvel of electronic miniaturisation. A glit that will remain unique and delight for many years. Uses 2 long life mercury cells. Complete with salls lined presentation/carrying case and mercury cells. List price was 17 Gns.







AIWA "HOME COMPANION"

Very high quality set made by one of Japan's most famous manufacturers. Sensitive 8 transistor three band Long/Medium/Short wave receiver—the fdeal "Home Companion." Delightful modern styling, ideal for both home and outdoor use. Drift-Free transistors bring in stations you have never heard before! P.M. speaker. Plastic cabinet size $7^\circ_2 \times 9^\circ_2 \times 2^\circ_{210}$, with chrome netal trin. Strong carrying handle. Internal ferrite rod and 10 section ext. telescopic aerials. Pitted carpiece socket. Use 6 × Ul1 type batteries. Complete with carpiece and batteries. List price 17 gns.

LASKY'S PRICE £9.19.6 Post of

THE "TRANSWAVE" 6 TRANSISTOR POCKET RADIO

Ideal boys and girls pocket companion—covers hill medium waveband. Powerful volume. Black plastic cabinet with anodised silver metal trin size: \$\frac{3}{3} \times 2\frac{1}{2} \times 1 \frac{1}{1} \times 1 \times 2 \times 2 \times 1 \times 1 \times 1 \times 2 \times 2 \times 1 \times 1 \times 2 \times 2 \times 1 \times 1 \times 1 \times 2 \times 2 \times 1 \times 1 \times 1 \times 2 \times 2 \times 1 \times 1 \times 1 \times 2 \times 1 \ti



SUPERB VALUE OFFER-FAMOUS MAKER'S SURPLUS PORTABLE TRANSISTOR RECEIVERS MODEL 2105

TRANSISTOR RECEIVERS MODEL 2105
7 transistor plus 2 diode superhet, 6 waveband portable receiver. Covers the full Medium waveband and Short waveband 31-04M, and also 4 separate switched band-spread ranges, 13M, 16M, 19M, and 25M, with Band Spread Tuning, All Mullard Transistors and Diode. Uses 4 U2 batteries, 5m, Ceramic Magnet P.M. Speaker, 500 MV output. Telescopic aerial and Perite rod aerial. Plastic cabinet, size 10 × 63 × 33 in., thinked in mid-fawn with metal trim and carrying handle. Fully built and factory tested.

LASKY'S PRICE £9.19.6 4 U2 Batteries 3/4 extra. Post 5/-.

THE LATEST MARVELS OF MINIATURISATION TTC B4002 FM WIRELESS MIC.

Highly sensitive—suitable for either static or mobile use. Signal can be picked up by any FM radio or tuner which receives frequencies between 96-104 Mc/s. over [several hundred yards. Size only 3 × 24 × lin. (In leather case). Operates on one FPS type battery. Complete with neck cord, ellipson dynamic extension mike (1 × 3 × ½ m.ln.), and battery.

LASKY'S PRICE 10 GNS. Post Free.

LASKY'S PRICE 10 GNS. Anywhere in the World.

TTC 13/500. More powerful version of above—size 7½ × 1½ × ½in. Operates on one PP3 type battery. LASKY'S PRICE 12 Gns. Post Free. Anywhere in the World.



EXPORT TRANCEIVERS ("WALKIE TALKIES")

All fully transistorised, battery operated with internal speaker and telescopic aerial. Range varies depending on power of unit and area. All complete with batteries—prices shown are for pair. Post FREE anywhere in the world.

TRANSETTE—size 54 × 23 × 13 in. (each unit), with carrying strap.... EXPORT PRICE £6/15/0. FANTAVOX TR-1006—10 transistors; size 7 × 23 × 13 in. (each unit). Comp. with leather care and earphone analysis of the complete size o

A FEW STILL AVAILABLE-FI-CORD 202A

Due to special purchase we are now able to offer this superb portable tape recorder at a fraction of the original cost. Built to professional roving reporter standards. Brief spec.: two speeds—7½ and 3½ 1,p.s.; twin track recording; fast forward and rewind; takes 4in. spools; built in 3in. speaker; powered by either batteries or external mains power pack (available extra). Fitted record level meter. Inputs for moving coil microphone and direct line source. Output provided for Hi-Fi amplifier. Size only 9.5½ x4jin. Complete with tape; empty spool and battery casestets (less batteries). Braud new in maker's sealed cartons—fully guaranteed. List price £68/6/-. Very limited quantity.

LASKY'S PRICE 39 GNS. Carriage & Packing Accessories available

COMMUNICATION RECEIVERS

LASKY'S PRICE 25 GNS.

NEW MODEL SR 150

Covers full medium waveband and 1.6-4.4 Me/s, 4.5-11.0 Me/s, and 11.0-30.0 Me/s, in separate awitched band spread ranges, Two aerials are fitted an internal loop and external telescopic. Controls include: B. F.O. Sensitivity. C.W. A.N.L. tone switch receive/stand-by. S. meter. Easy to read illuminated dial with logging seale. Por 200/250 v. A.O. 4 valve plus rectifier. Fitted with internal speaker and socket for phones or external speaker. Cabinet size 13 × 8 ½ × 5½m. Complete with Juli instruction manual.

LASKY'S PRICE £19.10.0



MODEL KT 320 KIT

H.P. Terms £6/10/- dep. and 11 monthly payments at £1/6/-. Total H.P. £20/16/-. Post 10/-.

MODEL HE30 32 Gns. MODEL HE40 18; Gns. MODEL HE80 59 Gns.

TEST EQUIPMENT

NOMBREX TEST EQUIPMENT

MODEL 27 TRANSISTORISED SIGNAL

MODEL 27 TRANSISTORISED SIGNAL
GENERATOR (illustrated)
Wide range—150 ke/s to 850 Me/s. Accuracy better than 2%.
Direct calibration. AP, BF and MOD. Battery operated. Light
weight and strongly made. Complete with test leads and batt.
LASKY'S PRICE \$10.16.9 Post Free.

MODEL 63. Wide range AUDIO GENERATOR

MODEL 66. Wide range INDUCTANCE BRIDGE

MODEL 66. Wide range INDUCTANCE BRIDGE
1/LH to 100H in 4 ranges. Mcteures Q. £18/6 9. complete with battery.
POWER SUPPLY UNIT 1 to 15 v. D.C. up to 0.1 rang. 230/250 v. A.C. mains. £6.14.6
MODEL 62 RESISTANCE CAPACITY BRIDGE £9.6.9 complete with battery.

THE "MINI-LAB" MULTIMETER

A real mighty midget offering 7 different test facilities—raggedly built and simple to use. Resistance i watt 5% tolerance, ranges 100Ω. 1K, 10K. 100K and 1 Megohm. Capacitance: 5 ranges. 2002—1 mid at 600 v. and 10 mid. (electrolytic) at 350 v. RF Signal Generator: 455—760 Kc/s at 35 m.v. Addlo Generator 490 e/s at 35 m.v. Ad/DC voltmeter: 4,000 O.P.V., ranges 0-15, 50, 150 and 500 v. RF Field Strength: 1.—140 Mc/s. Impact resistant plastic cabinet size only 6 x 3j x 24m. Complete with test leads, 10in, telescopic acrial (for RF field) and battery.

LASKY'S PRICE £5.9.6 PORT 3/6.



HIGH QUALITY TEST METERS Complete with test leads and batts. HAIKI 20,000 O.P.V. £5 19 6
TE-13 1,000 O.P.V. £1 19 6
TMK-500 30,000 O.P.V. £8 17 6
200-H 20,000 O.P.V. £5 5 0
Complete range of Avo and Taylor Meters in stocl P-1 2.000 O.P.V. £2 12 6 P-3 4,000 O.P.V. £4 2 MT-559 50,000 O.P.V- £10 19 6

MISCELLANEOUS

NOW AVAILABLE—OUR NEW BARGAIN BULLETIN. 24 foolscap pages packed with hundreds of bargains for the "hand" and service man—exclusive to Lasky's—plus full list of regular stock items. PRICE 3d. PORT FREE.

TRANSISTORS ALL BRAND NEW AND GUARANTEED

GET 81 GET 85, GET 86 2/6; 837A, 874P, 3/6; OC45, OC71, OC81D,4/6; OC44, OC76, OC76, OC81 (match pair 10/6); 5 6; AF117, OC260, 6/6; OC42, OC43, OC73, OC82D, 7/6; OC201, OC204, 15/-; OC205, OC206, 19/6; OC28, 24/6; OC75, 3/-.

TRANSFILTERS

TO-01B 465 ke/s. ± 2 ke/s. TO-01D 470 ke/s. ± 2 ke/s. TO-02B 465 ke/s. ± 1 ke/s.

By BRUSH CRYSTAL CO. Available from stock.

"HARADA" AUTOMATIC CAR AERIAL

Type MO-12. Heavy chrome plate 4 section motorised car aerial for 12 v. operation. Fully automatic cabin controlled extension/retraction. Extends to 40in. Complete with screened cable and fixing instructions. Absolutely universal fitting for all cars with 12 v. electrical system.

LASKY'S PRICE £7.19.6 Post irec.

LASKY'S FOR D.I.Y. CONSTRUCTION BARGAINS





CONSTRUCTORS' BARGAINS & SPECIAL INTEREST

STOCKS ALWAYS CHANGING-1.000's OF BARGAINS

CONSTRUCTORS BARGAINS

SPECIAL PRE - CHRISTMAS OFFER! 21 reduction off the Skyrover De Luxe to cash customers.



THE SKYROVER DE LUXE

T transistor plus 2 dlode superhet, 6 waveband portable receiver covering the full Medium Waveband and Short Waveband 31-94M and also 4 separate switched bandspread runger, 13M., 16M., 18M., and 28M., with Band Spread Tuning, for accurate Station Selection. The coil pack and tuning heart is completely factory assembled, wired and tested. The remaining assembly can be completed in under three hours from our easy to follow, stage by stage instructions. Superhet, 470 Ke/s. All Mullard Transistors and Diode. Uses 4 U2 batteries. Sin. Ceramic Magnet 1:M. Speaker. Basy to read Dial Scale, 500 M W Output. Telescopic Aertal and Perrite Rod Aertal. Tone Circuit is incorporated with separate Tone Control in addition to Volume Control. Tuning Control and Waveband Selector. In a wood cabinet, size 114 x 64 x 8in. covered with a washable material, with plastic trim and carrying handle. Cur serial socket fitted.

H.P. Ferms: 60/- deposit and Total H.P.P.

H.P. Terms: 60/- deposit and 11 monthly payments of 12/9.

Can now be built for £8.19.6 Post 5/- extra Four U2 batt. 3/4 extra. All components avail, sep. Data 2/6. Refunded if you purchase parcel. LONG WAVEBAND COVERAGE AVAILABLE FOR THE SKYROVER DE LUXE

onal circuit provides coverage of the 1100/1950M band (including 1500M, Light is is in addition to all existing Medium and Short wavebands. All necessary com-struction data. Only 10(-extra. Post Free. This conversion is suitable for receivers already constructed.

NEW! LASKY'S MINIATURE TRANSISTOR AMPLIFIER MODULES

Incorporating the very latest circuitry to provide high sensitivity and good quality in conjunction with extreme small size and compactness. High quality Newmarket translators used throughout. All designed to operate on 9v. ministure battery. Add IJ-P. & P. on each. TYPE LRPC 1. 3 Translators. Input sens. 50mV.

Output 150mW, output imp. 40 \(\text{Q}_1 \), size 2×1×\(\text{q}_1 \), output 330mW, output imp. 15\(\text{Q}_1 \) size \(\text{Q}_1 \)/ 1/1 × fm.

PRICE 27/6

PRIME EXPUSE translator. Input sens. 5mV., output 400mW, output imp. 15 \(\Omega \) size 2\(\graph \) 1 \(\graph \) FRICE 25/-PRICE 25/TYPE LRPC 4. 6 transistor. Input sens. 150mV., output 330mW., output imp. 15 \(\Omega\$, PRICE 25/size 2\frac{1}{2} \times \frac{1}{2} \times \frac{1}{2

6] \times 13 \times 1in. PRIUE 59/6 TTPE LERG 6. Tape record/play back amp. (for use with self-oscillating erase head). Output 750 \times 10 MeV output 1mp. 8 \times 2 \times 11p. LASKY'S PRICE 39/6

erase head). Output 750nW, output Imp. 8Ω, Size 4\cdot\(\frac{1}{2}\) \times 2 th. LASKY'S PRICE 39/6 FULLY EXCAPSULATED MODULES

Special function modules—all one size 1\(\frac{1}{2}\) \times 1\(\frac{1}{2}\) in. Complete with detailed function and installation instructions. Send S.A.E. for specifiestion sheets.

TYPE PA-1. Public address any. for use with curbon, crystal or Dynamic microphones. 3Ω output imp.

TYPE GA-1. Gramophone amp.—provides sufficient power to fill average room. 3Ω output imp.

LASKY'S PRICE 30/
TYPE GA-1. Morse code practice oscillator—for use with morse key and 3Ω speaker.

LASKY'S PRICE 20/
TYPE MT-1. Metronome module—provides audible and visual beat from 30 to 240 beats per minute (for use with 3Ω speaker)

LASKY'S PRICE 22/6

SINCLAIR SUPER MINIATURES We stock the complete range.
Write for details of package deals.



TAPE DECK MOTORS

High quality tape deck capstan motor made by E.M.I. Holland. Bi-directional. Size 4in. dla. x 2in. high. lin. x 1in. spindle.

LASKY'S PRICE 15/11 Post 3/6.

TAPE POSITION INDICATOR

Open type—as used by most makers. With re-set knob. DIGIT 7/6, 4 DIGIT 10/6, post 9d, each

SPECIAL INTEREST

RECEIVE STEREO BROADCASTS THE LATEST "KUBA" IMPORTED AM/FM STEREO RADIOGRAM CHASSIS

Long, medium and short wave-band coverage, plus V.H.F./F.M. Plano.key wavechange. Separate Bywheel tuning on A.M. and F.M. Bass, treble and balance controls. Magle-eye tuning indicator. Ferrite rod acrial. The very latest printed circuitry. Output: 5 watts per channel. Provision for multiplex. 5 valves: line-up: EC285, ECH801, EC283, ELL80, hAF801. Full vision tuning scale size 21 x 8 lin. Overall dimensions 21 x 6 j x 8 lin. Development of the very highest standards.

MULTIPLEX ADAPTOR FOR STEREO RADIO RECEPTION 7 GNS extra.

ARMSTRONG	EQUIPMENT	All the latest models in stock— H.P. Terms available.	
Model 227M Model 223 Model 227 Model 226 Model 222 Araplifier Model 224 Model 221	£52 15 0 £61 0 0 £28 15 0 £25 2 3	127M	240 1 6 23 12 6 21 0 6 £3 10 6 214 10 6

SPECIAL PURCHASE—UHF/VHF/TV TUNERS

Well known British makers' surplus stocks. Now available for the first time to the Home Constructor. Add 2/6 Post and Packing on each.

VALVE UHF MODEL (illustrated)

In metal case, size $4\times6\times1$ in. Fully tunable—complete with PC86 and PC88 valves. LASKY'S PRICE with valves 29/6. Without valves 12/6.

TRANSISTORISED UHF MINIATURE MODEL 1

Shielded metal case, size only \$\frac{3}{4} \times 11n\$. Fully tunable—complete with two AF 139 translators. LASKY'S PRICE 39/6.

TRANSISTORISED UHF TUNER MODEL 2

Shielded metal case 31 (plus spindle) × 21 × 11 in. Fully tunable with slow motion drive. Complete with two AF186 transistors and leads. LASKY'S PRICE 25/-.

TRANSISTORISED VHF TUNER

Sub-miniature turret type fitted with 12 sets of coils and 3 Mullard AF102 transistors. In metal case, 3×1½×2½in. LASKY'S PRICE 37/6.

MAKER'S SURPLUS TELEVISION IF AMPLIFIER

38 Mc/s. Contains a large number of components: IF transformers, resistors, capacitors, etc. and the following valves: $2 \times PCF80$, $1 \times B891$. EF80, EF183 and EF184. Overall size $11 \times 3 \times 4 \times 4 = 10$, then for the experimenters. This IF amplifier when used with the Valve model UHF Tuner (above) provides suitable conversion for B.B.C.2. Circuit supplied.

LASKY'S PRICE 29/6 Post & Packing 2/6.

SPECIAL PACKAGE OFFER

Free standing table cabinet, size 194 x 9 x 5 ln.
finished in medium Mahogany. Scale marked
21 to 48 (UHF band). Designed to accept
the above IF Amplifier with space for a Valve
UHF Tuner.



UMF Tuner.

Gabinet Only 27/6. Post 3/6.
Special Package Offer: IF Amplifier, UHF
Tuner with valves and Table Cabinet.

LASKY'S PACKAGE PRICE 59/6 Post
fig.

MARTIN HI-FI AUDIOKITS

tang specially developed circuits, the resy latest transistors and printed circuits—these kits are all fully checked and tested before leaving the factory.

LASKY'S PRICE £2.7/6

KIT 1. S-stage Matching Input Selector Unit.

LASKY'S PRICE £2.7/6

KIT 2. Pre-amplifier with volume control

LASKY'S PRICE £1/17/6

KIT 3. S-Channel Mixer, with pluy-in adaptors for individually matching each circuit. Adaptors \$\beta \text{each}\$ ach.

LASKY'S PRICE £3/19/6

KIT 4. Pre-amplifier with tone/volume control stages.

LASKY'S PRICE £3/19/6

KIT 5. 10 and 3 watt Main Amplifier.

LASKY'S PRICE £2/19/6

KIT 6. Power supply Converter Unit.

LASKY'S PRICE £2/19/6

KIT 7. 15 ohm version of Kit 5

LASKY'S PRICE £2/19/6

LASKY'S PRICE £2/19/6

LASKY'S PRICE £2/19/6

LASKY'S PRICE £2/19/6

UNIT 16 I Amplifier Strip (FM).

LASKY'S PRICE £5/19/6

UNIT 17 Drive Assembly and Controls (FM).

ALL MAIL ORDERS AND CORRESPONDENCE TO OUR HEAD OFFICE:-3-15 CAYELL STREET, TOWER HAMLETS, LONDON, E.I. Tel: STE 4821/2

ROAD. W.2. Tel: PAD 3271 118 EDGWARE ROAD. W.2. Tel: PAD 9789 33 TOTTENHAM CT. RD., W.1. Tel: MUS 2605

All the above branches Open all day Saturday. Closed I p.m. Thursday.

42 TOTTENHAM CT. ROAD, W.1. Tel: LAN 2573 152/3 FLEET STREET, E.C.4. Tel: FLE 2833 Both the above branches Open all day Thursday. Close I p.m. Saturday, ALL MAIL ORDERS AND CORRESPONDENCE TO 3-15 CAVELL STREET, E.I.

LASKY'S FOR SPEEDY MAIL ORDER SERVICE

BLE VOLTAG TRANSFORM





Output: 0-260 V. Input: 230 V. A.C. 50/60 c.p.s. Shrouded fully variable transformers for bench or panel mounting.

'test-gear readings at all

I Amp. 2.5 Amp. 5 Amp. 10 Amp.

£18. 5.0 £32.10.0 20 Amp.

Inset shows latest type brush Gear providing I volt variation.

C. & P. extra.

AUTOMATIC MAINS STABILISER

ONCE AGAIN WE CAN EXPECT THE USUAL VOLTAGE DROPS DUE TO THE COLD WEATHER Input: 190-270 v. A.C. Output: 240 v. A.C. Accuracy: ±1%. No Attention No Maintenance No Moving Parts Corrected Wave

Accuracy: ±1%.
Capacity: 250 watts.

Maintain Weight: 21 lb. Fitted signal lamp and switch. Size: $11 \times 6\frac{1}{2} \times 6$ in. high.

spot-on

WORLD FAMOUS "SLIDE-TRANS" AVAILABLE ONLY FROM L.M.O. RATED CURRENT CONSISTANT AT ALL POINTS ALONG THE WINDING



£4.10.0

£5.17.6

£9. 0.0

TRANSISTORISED MEGOHMMETER



* PUSH BUTTON TO READ

500v -1000 Megohms. Superb portable instrument. Supplied c w batteries, probes and carrying case.

> £25,0.0 C. & P. 7/6



30 Amp. L.T. SUPPLY UNIT

0 TO 18 v. D.C. WITH SMOOTH STEPLESS VARIATION

Designed for CONTINUOUS use at max. loading.

*Fitted voltmeter and ammeter. Instantaneous overload cut-out Input: Mains A.C. robust construction. 2 tone grey hammer finish. Steel case.

£55.0.0 C. & P. 40/-G.B. (Inland)

ENTIRELY SUITABLE FOR PLATING PLANTS, LABORATORY SUPPLIES,

AC/DC VALVE VOLTMETER



volt. *Il megohms per 5 mV-1,500 V.

★100 mV-1,500 V. D.C. ★0.1 ohm—1,000 0.1 ohm—1,000 Megohms.

Kc Oscillator Test Source. *Complete with

£35.0.0 ONLY BUY DIRECT from MANUFACTURER

36ft. AERIAL MASTS

NEW LATEST PATTERN TUBULAR MAST

Check these vital boints:

★Made from 6×12in. dia. Shera-dized steel sections, for dura-ability and strength.

*Extra strong locating base.

*Top cap with fitted pulley and

★2 sets (8) Rotproof Guys.

Rustproofed Steel Picketing

ONLY £15.0.0 ex works

Carr. 20/-. Returnable wood case 30/-.

PORTABLE TRANSISTOR TESTER

SUITABLE FOR PRODUCTION & LABORATORY USE



SPECIFICATION. Alpha 0.7 to 0.997 Reta 5-300

ICO 0-50µA. 5mA. Capable of measuring GERMANIUM AND SILICON DIODES.

DESIGNED WITH RE-SISTANCE SCALE 200 ohms to I Megohm as an ADDED FEATURE. Housed in heavy duty plastic case, c/w ternal battery.

Only . £7.15.0 Plus 7/6 C. & P.

20 Amp. L.T. SUPPLY UNIT



Plus 40'- C. & P. NOT EX-W.D. G.B. (Inland)

LATEST DESIGN HEAVY DUTY 12/24 VOLT D.C.

Output: Adjustable up to 20 amps. CONTINUOUS at 12/24 volts, Input: 220/230 240V, AC 50

FULLY FUSED, Neon indicator, 0-20 amp meter. Size 16 × 12 × 20in. high, in heavy gauge steel cabinet. Grey Hammer finish. Weight: 50 lbs. ONLY

£32.10.0

FULL SPARES AND SERVICE AVAILABLE

VARIABLE HIGH VOLTAGE SAMPLING TESTER

ELECTRONIC BREAKDOWN TESTER

Range: Infinitely variable up to 3,000 volts, 0.1 amp.

Entirely suitable for continuous testing.

Automatic safety cut-out. Input: Mains voltage. Input and test leads with clips. £15 Model T30

PORTABLE VARIABLE A.C. POWER SUPPLY UNIT

Designed for engineers whose requirements call for a visual indication of volts applied. OUTPUT: 0-260 v. 1½ amps.

230 v. A.C. 50/60 c.p.s. Fitted with fuse, volt-meter, safety indicator, on-off switch and lead. $8 \times 5 \times 5$ in. high.

£8.17.6 C. & P. 12/6 PRICE

5 AMP. A.C. & D.C. VARIABLE SUPPLY UNIT



Specification:

Output: 0-260 v. A.C. 0-240 v. D.C. *Smooth stepless voltage variation from 0-Max.

Current consistent throughout the controlled range.
Ammeter and voltmeter fitted,
and Neon indicator.

Fully fused input and output.

Strong steel case with carrying handle and rubber feet.

11 × 7 × 14in. high. MADE IN ENGLAND.

£30.0.0

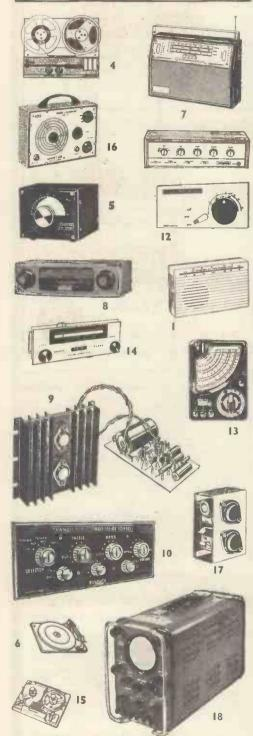
C. & P. 40/-Gt. Britain (Inland)

(ELECTRONICS) LTD.

(Dept. WW11), 313 Edgware Road, London, W.2. PADdington 2233/4



HENRY'S RADIO LTD. CALL 303 EDGWARE RD., LONDON, W.2. IN PADdington 1008/9 (STD:01-723-1008) AND Open Mon. to Sat. 9-6. Thurs. I p.m. S.A.E. 14 page list of transistors, valves etc.



S.C.R'S (SILIGON CONTROLLED RECTIFIERS)

I Amp. 50 p.i.v. 7/6.100 p.i.v. 9/6. 200 p.i.v.

12/6. 300 p.i.v. 15/-. 400 p.i.v. 280 v. RMS)

17/6. 7 amp. 400 p.i.v. 25/-. Brand new.

(I) REGENT-6 MW/LW Poster Rabio 10 Boltzmannistor Superhet. Geared tuning, Push-pull speaker output. Moulded cabinet 5 × 3×1¼in. Phone socket. TOTAL COST 69/6 P.P. TO BUILD 2/-TO BUILD 2/-Full tuning on both bands.

SOLID SLATE IGNI-TION As Sept. "P Electronics." All parts £6/19/6, post 2/6.

(3) FM STEREO DECODER KIT (3) FM STEREO DECODER KIT 7-Transistor printed circuit design with stereo indicator and pre-amp. For use with any valve or transistor FM tuner. Uses Ger, and silicon tran-sistors and pot cores to Mullard design. PRICE 45.19.6 P.

(4) BUILD A QUALITY 2 OR 4 TRACK TAPE RECORDER

NEW 3-SPEED VERSION. Using New '363'
Decks. TWO-TRACK. Deck £10/10/Martin Amplifier £14/19/6. Cabinet and
Speaker 7 gns. Complete kits with FREE 7in,
1,200ft. tape, spare spool. 27 gns. P.P.
Today's value 35 gns.

FOUR-TRACK. Deck £13/10/-. Martin Amplifier £15/19/6. Cabinet and speaker 7 gns. Complete kits with FREE 7in. 1,200ft. tape, spare spool
Today's value 40 gns. 30 gns. P.P.

DEAC RECHARGEABLE BATTERIES *9,6 volt 225 mA/h....20/- P.P. 1/6 DEAC charger for 3.6 and 9.6 volt packs, 45/-. STABILIZED POWER SUPPLY 67/6.

(5) VHF FM TUNER TO BUILD 87/105 Mc/s. "5 transistor Superhet." Geared tuning. Terrific quality and sensitivity. For valve or transistor amplifiers. 4×3½×2½in. Complete with dial plate (The item 3 FM Decoder).

TOTAL COST TO BUILD £6.19.6 P.P. (Cabinet Assembly 20/- extra)

(6) GARRARD DECKS-BRAND NEW, WITH HIGH QUALITY CARTRIDGES Il other makes f decks and car-idges in stock. 1000 mono... £5 19 6 AT5 mono ... £6 9 6 SP25 stereo .. £10 19 SP25 Deram .. £13 10 401 less cart/arm£27 10 AT6 mono, Mk. 2 £8 19 6
AT6 stereo, Mk. 2 £9 10 0
AT6 Deram, Mk. 2£11 19 6
Deccadec Mk. 11 £17 17 0
A70 less cart... £17 17 0
(P. & P. 5/- any type) £6 9 6 AT60 less cart. £10 10 AT60 mono . £10 19 AT60 stereo . £11 10 AT60 Deram . £13 19 LAB80 less cart. £27 0 E of

(7) GLOBEMASTER MW/LW/SW PORTABLE RADIO TO BUILD 6 MULLARD TRANSISTORS
Full 3-waveband tuning. Push-button wavechange. Superhet printed circuit design. Black-chromed cabinet 11 × 7 ± × 3 ± in. (SW 17-50 metres). Ear/Record sockets. 1 watt pushpull output. 6 Mullard transistors. TOTAL COST 7.19.6 P.P. 3/6

(8) TOURMASTER CAR RADIO
7-Transistor MW/LW Car Radio. 12 volt operated. 3 watt output. Push-button wave-change. RF stage. Supplied built, boxed, ready to use with speaker and baffle. Car fixing kit and manulacturers current guarantee. Special Bargain Offer. Buy NOW! LISt Price 15 gns.

OUR PRICE 19.9.0 P.P. 3/6

10 AND 20 WATT MONO AND STEREO TRANSISTOR AMPLIFIERS

(9) POWER AMPLIFIERS. 10 watts RMS output. 100mV input. 30 c/s to 20kc/s±ldB. 6-Transistor Push-pull. Panel size $4\times2\frac{1}{2}\times1$ in. H/S 4×4 in.

TPA10/3 3-5 ohm speaker, £4/10/-. P.P. 2/6 TPA10/15 12-16 ohm speaker £5/5/-, P.P. 2/6 (Mains unit, 1 or 2 amplifiers, 59/6, P.P. 2/6)

The finest High Fidelity at Unbeatable Prices

(10) PREAMPLIFIERS. 8 input selector, Treble, bass, volume, filter controls. I‡mV to 300mV inputs. Battery operated or from Mains Unit. Output up to 150mV RMS.

MP2 Mono 9½×2½×2in. 15/10/-. P.P. 2/6. (grey and gold front panel 8/6).

SP4 Mono/Stereo, 9×3½×1½in., £10/19/6. P.P. 3/6 (front panel plate 12/6).

(11) 25 WATT AMPLIFIER 8-Transistor design. Push-pull output for $7\frac{1}{3}$ to 16 ohm speaker. 160mV input. 30c/s to $20\text{kc/s} \pm 1$ dB. For use with valve or transcript. sistor preamplifiers as Item (10) above
PRICE BUILT
AND TESTED

47.19.6
P.P.
3/-

(Mains unit 79/6, P.P. 2/6). (13) MULTI-METERS. From 39/6—£10/10. Full details on request.

TUNNEL DIODES. Brand new STC from 12/6 each. Send for complete list.

(15) GARRARD BATTERY 2-SPEED
9 VOLT TAPE DECK
Brand New with R/P head, erase/osc. head, tape cassette and instructions. 2 speed 2-track, 9 volt operated. List price 13 gns. Fitted governor. 28.19.6 P. & P. OUR PRICE

(18) MINIATURE OSCILLOSCOPE

(18) MINIATURE OSCILLOSCOPE MODEL CT52
High sensitivity 'scope, fully portable with Mullard DG7/5 2\(\frac{1}{2}\) in, tube. 10 c/s. to 40 kc/s. FREE running Time Base. Single Sweep Pulse Monitoring 50 m/sec. to 0.1 \(\psi\$ sec. Y-Plate sensitivity 40 v. per cm. 3 dB. 25 c/s. to 2 Mc/s. and up to 35 dB. Gain on Amplifier. Full input facilities and controls. 110 to 250 volt A.C. mains operated. Complete in portable case with leads. In new condition. **£22.10.0** Carr. & Pkg. [0].

FULL HANDBOOK AND CIRCUIT.

VHF FM TUNER FMT41
Built Superhet. 6 transistor 3 diode 9 volt. All transistor. Ready to use. £8/10/-. P.P. 2/-.

WE CAN SUPPLY FROM STOCK MOST OF THE PARTS SPECIFIED ON CIRCUITS IN THIS MAGAZINE, SEND FOR QUOTATION

*ALL UNITS BUILT AND TESTED (12) MW/LW QUALITY
TRANSISTOR RADIO TUNER

Fully tunable superhet with excellent sensi-tivity and selectivity. Output up to ½ volt peak. Complete with front panel, etc., 9 volt operated. For use with any amplifier or tape recorder. 3 Mullard transistors. TOTAL COST £3.19.6

(14) VHF FM TUNER
Supplied as 2 preassembled Panels, plus metal work. Superhet design, 88-108 Mc/s. 9 volt operated. 6 Mullard transistors, Total cost £12/17/6. P.P. 2/6.

(16) NOMBREX TEST UNITS

★ 150 kc/s.—350 M/cs. RF. Generator,
£10/10/-. All Transistor.

★ 10 c/s.—100 kc/s. Transistor. £16/19/6.
Audio Generator.

(17) 5 WATT AMPLIFIER
6-Transistor Push-pull, 3 ohms. 6mV. into IK. (2/18 v. supply. 2½ × 2 × 1½ in.
BUILT AND TESTED (optional mains units \$4/-)

1½ watt version 59/6.

Matching Preamplifier, 6 inputs, treble/bass/ selector/volume controls. 6-10 mV. output. 9-18 v. supply. 79/6. P.P. 2/-. For use with any Transistor Amplifier.

LATEST CATALOGUE HAVE YOU A COPY! Fully detailed and illustrated. 150 pages of trated. 150 pages of components, equipment, etc. Over 5,000 stock items. PRICE 6/-, post paid. Free discount vouchers with every catalogue.
YOU CANNOT AFFORD
TO BE WITHOUT A TO BE WITHOUT A



FULL DESCRIPTIVE LEAFLETS AVAILABLE ON ALL ITEMS ON REQUEST.

ORGAN

DETAILED

LEAFLET

ON REQUEST

BUILD THE WORLD'S FIRST ALL TRANSISTOR PORTABLE ORGAN KIT

- * EASY TO BUILD WITH PRINTED CIRCUITS AND FULLY COMPREHENSIVE HANDBOOK
- * CIRCUITS USE 170 TRANSISTORS AND DEVICES
- * 10 SELECTED TONE COLOURS PLUS VIBRATO
- * PORTABLE TWO COLOUR CABINET WITH DE-TACHABLE LEGS, MUSIC STAND, SWELL PEDAL
- THE ONLY COMPLETE KIT AVAILABLE IN THE WORLD-BRITISH DESIGNED AND MADE

SPECIFICATION.

TONE COLOURS (ROCKER TABS), 10 DIFFERENT TONES CAN BE SELECTED ● SWITCHED VIBRATO ● 49 NOTE C - C FULLY SPRUNG KEYBOARD ● 6 OCTAVES OF GENERATORS ● PRESET VOLUME CONTROL ● TONE COLOUR' BLEND CONTROL ● FOOT SWELL PEDAL OUTPUT UP TO ½ VOLT ● 110/255 VOLT MAINS OR 18 VOLT BATTERY ● FULLY POLYPHONIC ● PLUG IN PRINTED CIRCUIT PANELS ● SIMPLE LOCKED-IN TUNING ● DETACHABLE LEGS WITH STOWAGE ● CABINET SIZE 30½ × 15½ × 9in. ● WEIGHT 35 lb. ● FULLY DETAILED INSTRUCTION HANDBOOK WITH PHOTOS, DRAWINGS AND CIRCUITS

BUILD FOR YOURSELF-YOUR FRIENDS-CLUBS AND GROUPS-SAVE POUNDS

TO BUILD YOURSELF IN EASY STAGES. UNBEAT-ABLE FOR PRICE, PER-FORMANCE AND QUALITY

* COMPLETE KIT WITH CABINET **ALL COMPONENTS & HANDBOOK**

- ALL SOLD SEPARATELY PACKET BY PACKET
- H.P. AVAILABLE FOR COMPLETE KIT
- HANDBOOK SEPARATELY 20,- POST PAID



FULL AFTER SALES SERVICE ALL PARTS FULLY GUARANTEED

ACCLAIMED BY EVERYONE. FOR DEMONSTRATION AND SEE FOR YOURSELF

GROUPS - CLUBS - HOBBYISTS - HOME ENTERTAINMENT - SCHOOLS

HENRY'S RADIO LTD.

ELECTRONIC COMPONENT SPECIALISTS

303, EDGWARE ROAD, LONDON, W.2, ENGLAND

PADdington 1008/9 (STD: 01-723-1008).

(Haurs: Monday to Saturdoy, 9 a.m. to 6 p.m. Thursday, 1 p.m.)

MAYFAIR PORTABLE



Cossor type 1035 Cossor type 1032 Airmec type 830 €45 £35 £35 £30 £30 £25 €45

£45 £45 £45 £25 A.C. R208 Sputnick Special, 10-60 Mc/s. National H.R.O.. with five coils, S. Ineter.. Collins TCS13, complete station cables, etc. £12

FATIGUE METERS MK. IB

FATIGUE METERS MK. IB
This extremely light self-contained instrument
measures and records g forces from an accelerometer in the ranges of 0.05g to 1.95g on the six
high speed counters, all counters are clearly marked
with the relative g forces enabling a permanent
record to be kept. The only power required is
12 or 24 v. D.C. for relay operation. Size 6 x 6 x
4in., weight 4 lb. Price £9/19/6.

HELIPOTS 10,000 ohms Colvern ten turn Helipots, 100,000 ohms, new stock, 22/6. P.P. 1/3. Helipot Counters (Colvern), new stock, 15/-. Helipot Counters (Beckman), new stock, 20/-.

RELAYS BPO
3000 type new stocks, all types at 7/6 ea. P. & P. I/20,000 ohms 4 C/O; 6,000 ohms 4 C/O; 5,000 ohms
4 C/O; 2,000 ohms 4 C/O; 1,000 ohms 4 C/O;
2,000 ohms, 2 HD makes; 500+500 ohms, 2 HD makes; 25 ohms I HD make, 2 LD makes; 25 ohms IB HD.

SPECIAL OFFER-RHEOSTATS 3000 ohms 75 watt C/W instrument knob, brand new stocks, 15/-. P.P. 2/-. Also 50 ohms 1.5 amps. 12/6. P.P. 2/-.

BRANDENBURG RF HIGH VOLTAGE GENERATORS

Model A, I-10 kV at 2 mA, type \$.0530. Model E, 5-60 kV at 2 mA. Regulation against full load better than 0.5%. Polarity Positive (i.e. negative grounded). Both models are in excellent condition and tested.

AN/APR4 VHF COMMUNICATIONS AND SEARCH RECEIVERS



For the first time offered in new boxed condition. Frequency Range 38-1,000 Mc/s. Accuracy 1%. Five 1.F. stages. Output impedance 600 or 4,000 ohms. Power supply 115 v. A.C. (internal). Price complete with three tuning units. NEW £90.

GR804 SIGNAL GENERATORS
Frequency 8-330 Mc/s. Directly calibrated. £22.

MARCONI POWER OUTPUT METERS
TYPE TF340
Measures 5 mW-5 watts F.S.D. A small portable instrument in excellent condition. Only £12/10/-. P.P. 7/6.

SELSYN MOTORS 115 v. 50/60 cycle. Makers G.E. 3½in. type, for aerial systems, direction indicators, etc. Brand new, boxed. Price 40/- per pair. P.P. 5/-.

P. F. RALFE

423 GREEN LANES, HARRINGAY, MOUNTVIEW 6939 LONDON, N.4.

ELECTRO METHODS LTD.
LOW INERTIA MOTOR TYPE 901
Supply 6 v. D.C. Contained in foam lined cartons.
Brand new stock. Price 65/-.

COSSOR OSCILLOSCOPES Latest Ministry release. Type 1035 Mk. 3 and 1049 Mk. 3, in as new condition, guaranteed perfect. Price £45. Either model carriage paid.

WAYNE KERR DECADE POTENTIOMETER Five dial type. 300 v. D.C. max., incorporates 5-0-5µA meter. Late type instrument in as new condition. Price 435. P.P. 20/-.

CAPACITANCE BRIDGE ELECTROLYTIC B.P.L. Cat. No. ZD00506. Measures capacitance under full working loads (variable voltage selection), easy to operate. C/W voltmeter, leakage current meter, balance indicator, discharge switch, etc. Range .2 mfd. to 2,200 mfd. A modern instrument in new condition, and guaranteed accurate. Price £35. P.P. 20/-.

PARMECO "C" CORE TRANSFORMERS
Neptune Series. \$10.0-510 @ 275 mA/375-0-375
@ 85 mA + 5 v. @ 9 amps. + 6.3 v. @ 9 amps. +
6.3 v. six times @ 1 amp./2 amp./1.5 amps. Size
6x5x5in., weight 27 lbs. Price £4. P.P. 10/-.

MINIATURE LEDEX ROTARY SWITCHES 5 bank single pole 11 way for 24 v. operation. Brand new stock. Price only 30/-. P.P. 2/6.

WESTON RESISTANCE BULBS
Type S110G. 11533. Length 2½in. Lead length
18in. Brand new stock. Price 50/-.

MUIRHEAD REFERENCE CELLS Type D-845-C. "U" shaped type. Brand mindividual cartons. Price 25/-. P.P. 1/6. Brand new in

RIVLIN CLOSE TOLERANCE RESISTORS
Type 5. Tolerance .1%, ‡ and ‡ watt in the following values: 1k., 3k., 10k., 18k., 27k., 28.6k., 50k, 65.9k., 88.2k., 90k, 100k., 180k., 20k., 247k., 250k., 300k., 400k., 441k., 585k., 1.491m., 1.5m.-ohms. All above are individually polythene wrapped Price 15/- doz. Any values mixed. P.P. 1/-.

BRADFORD 10 North Parade Tel. 25349. (Half-day Wed.) BRISTOL 14 Lower Castle St. (Half-day Wed.) Tel. 22904. (Half-day (Half-day Wed.) Tel. 22904.

BIRMINGHAM 30/31 Gt.

Western Arcade. Opp. Snow
Hill station. Tel. CENtral 1279. (No half-day). Larger premises now open.

DARLINGTON 13 Pos House Wynd (Half-day Wed.).

DERBY 26 Osmaston Rd The Spot. (Half-day Wed.). The Spot Tel. 41361.

EDINBURGH 133 Street. (Half-day Wed.).

GLASGOW 326 Argyle Street, Tel. CITy 4158 (No half-day).

HULL 91 Paragon Street. (Half-day Thursday). Tel. 20505.

R.S.C. STEREO/20 HIGH FIDELITY AMPLIFIER Providing 19/14 WATTS ULTRA LINEAR PUSH-PULL

CUTPUT ON EACH CHANNEL

Peatures include:

Four-position tone and compensating input Selector switch.

Sierce, Means switch so that peak monaural output of 28 watts can be obtained.

Separate "Basn" " Hit" and "out" and troble "lith" and "out" controls.

Noon panel indicator.

Handsome Perspex Frontplate.

Send S.A.E. for illustrated leaflet.

Complete set of parts with point-to-point wiring diagrams and instructions Carr. 14 Gns. or Factory assembled, tested and supplied with our usual 12/6 monthly payments 43/2 (Total 222/4/5). SUITABLE for "MIRE" GRAM., RADIO OR TAPE. FOR HOME OR STUDIO. Employing valves ECCSS, ECLSS, ECL



MAIL ORDERS TO.

102 Henconner Lue:
Bramley, Leeds. 13.
Ternus: C.W.O. or Co.D.

NO C.O.D. under £1.
Postage 3/5 extra under £2.

5/9 extra under £2.

Trade supplied. S.A.E.

with all enquiries please.
Our Hi-F1 Catalogue is now available price 3/3
post paid. Personal shoppers welcomed at our Hi-F1 CERTRES above.

OPEN ALL DAY 8ATS.

Except High Holborn Branch. ORDERS .

ALL LEADING MAKES OF HI-FI EQUIPMENT STOCKED-CASH OR CREDIT TERMS.



MANCHESTER 60A-60B Oldham St. (No half-day). Tel.: CENtral 2778.

MIDDLESBROUGH 106 Newport Rd. (Half-day Wed.) NEWCASTLE 41 Blackett St. (Half-day Wed.) Tel.: 21469. SHEFFIELD 13 Exchange St., Castle Market Bldgs. (Half-day Thursday.) Tel.: 20716.

HIGH FIDELITY LOUDSPEAKER ENCLOSURES

HIGH FIDELITY LOUDSPEAKER ENCLOSURES
All types are of pleasing modern "slimline" design acoustically lined and ported, and in alternative finishes of light teak or medium walnut.

SE8. Designed for optimum performance with any Hi-Fi
8in. speaker. Size 22×15×7½in.

Carr. 7/6. \$5/17/9

SE10. For High-Fidelity Speaker with provision for tweeter. Size 24×15×8;in. Carr 10/.

SE12. For outstanding performance with any 12in. Hi-Fi
speaker. A tweeter cut-out is provided. Size
24×20×8 in.

Carr. 10/.

FHE8. Folded Horn type. Size 27×16×10in. Designed for high flux
8in. speaker with which exceptional quality can be 0.0000

8in. speaker with which exceptional quality can be obtained. Carr. 10/-.

HIGH FIDELITY LOUDSPEAKER UNITS All types have handsome cabinets of latest styling finished in Satin Teak or Walnut, acoustically lined and ported.

MINI-8 8 watt rating. 3 or 15 ohm. Frequency response 50-13,000 c.p.s. Specially designed high flux 5in. speaker with low fundamental resonance. Size 9\(\frac{3}{2} \times \frac{6}{2} \times \frac{6}{2} \frac{19}{11}

"PETITE" Size only 10½ × 6½ × 7½in. Rating 10 watts R.M.S. Frequency range 45-20,000 c.p.s. Fitted specially designed heavy cast 5in. speaker with large pole pieces, extra long voice coil and rubber cone surround. Impedance 3 or 15 ohms. Carr. 7/6.

The GLOUGESTER. 24 × 20 × 8in. 12in. high flux 12,000 line speaker. Crossover unit, and Tweeter. Rating 10 watts smooth response. 40.20,000 c.p.s. Impedance 15 ohms, Carr. 15/-.

The DORCHESTER. Size 24 × 15 × 8in. Fitted Audiotrine HF100D Speaker. Rating 15 watts. Frequency response 30-20,000 c.p.s. Impedance 15 ohms.

Carr. 15/-. 12 Gns.

The BRONTE. Size 22 × 15 × 7\(\frac{1}{2}\) in. Fitted Wharfedale Super 8 RSDD Speaker, with Roll Surround and dual cone. Rating 6 watts. Impedance 15 ohms.

12 Gns.

Terms for above units Deposit 3/- in the £ of quoted price Balance over 9 months. JASON VHF/FM TUNERS FMTI Complete kit with valves
Carr. 5/-. £6/19/11



R.S.C. STEREO 10 HIGH QUALITY AMPLIFIER

Valves E281, EC683, EL64, EL64. Separate bass and treble controls giving "cut" and "boost." Sensitivity 50 mV. 5 watts high quality output on each channel. Can be used as straight 10 watt amplifier. Controls: Stereo, Wonaural switch, gauged volume, ganged treble, ganged bass and balance. Output for 3 ohms speaker. Point-to-point wiring diagrams and instructions. Or assentibled and tested 11 gms. Poposit 364;—and 9 monthly pyts. 25/5 (Total £13/4/9). 8.A.E. for leaflet. Carr. 11/6. \$8/15/0

AUDIOTRINE HI-FI TAPE RECORDER KIT

Build a high quality recorder in the £50 class for only Build a high quality recorder in the £50 class for only Can be assembled in one hour. S.A.E. for leaflet. 4 26½ gns. Cart. track 3 gns. extra OR DEPOSIT 4 gns. and 3 monthly payments of 59/6 (Total 29½ gns.). Cash price if settled in 3 months. INOGREORATING THE LATEST MAGNAYOK TAPE DECK, THE AUDIOTRINE HIGH QUALITY TAPE AMPLIFIER, A HIGH FLUX 7 x 4in. LOUDSPEAKER, Real of Best quality TAPE, Spars Tape Spool, a Portable Cabinet size approx. 17½ x 14½ x 8½ in. finished Grey leather-loth with Silver trim and chrome fittings. Connection diagram for wiring amplifier to deck provided. FRATURES INCLUDE ½ 3-SPEEDS ½ FREQUENCY RESPONSE 50-11,000 co.; £ SWITCHED TOME COMPENSATION FOR EACH SPEED \$ 0-10,000 co.; £ SWITCHED TOME COMPENSATION FOR EACH SPEED DUTY MOTOR ½ TAPE MEASURING & GALIERATING DEVICE ½ TAKES VULL 7in. DIAMETER REELS OF TAPE ½ NEGLIGIBLE HUM ½ ENTIRELY EFFECTIVE AUTOMATIQ ERASURE.



R.S.C. SUPER IS HIFT AMPLIFIER R.S.C. SUPER 30 STEREO AMPLIFIER

FULLY TRANSISTORISED

- ★ 200-250 v. A.C. Mains Operation ★ OUTPUT R.M.S. CONTINUOUS
- 10 WATTS into 15 ohms. 15 WATTS into 3 ohms. Send S.A.E.
- Max. Instantaneous Peak Power Output 28 watts.
- PRINTED CIRCUIT CONSTRUCTION LATEST MULLARD TRANSISTORS AD 149 (2), OC127Z, OC81Z (2), OC44 (3), AC107 (Total of 9).
- 5-POSITION INPUT SELECTOR SWITCH EQUALIZATION to Standard R.I.A.A. and C.C.I.R. Characteristics for Gram and Tape Heads.
- FULL TAPE MONITORING FACILITIES
- SENSITIVITIES: Magnetic P.U. 4 m.v. Crystal or Ceramic P.U. 400 mv. Microphone 4.5 mv. Tape Head 2.5 mv. Radio/Aux. or Ceramic P.U. 110 mv.
- NEGATIVE FEEDBACK 52 dB
- FREQUENCY RESPONSE: 20-20,000 c.p.s. ± 2dB.
- TREBLE Control +15 dB. to −14 dB. at 10 kc/s. BASS Control +12 dB. to −15 dB. at 50 c/s. HARMONIC DISTORTION AT 10 watts R.M.S. 1,000 c.p.s. 0.25%. ★ HUM LEVEL: −75 dB.

TRANSISTORI ED MINIATURE VHF/FM RADIO TUNER Complete with telescopic aeriai, and ready for use \$6.19.11 in plactic case Size approx. 41 × 21 × 11in. \$6.19.11

TECHNICAL SPECIFICATIONS COMPARE MORE THAN FAVOURABLY WITH SIMILAR AMPLIFIERS OFFERED AT TWICE THE COST

Complete Kit of parts with full constructional details and point-to-point wiring dia-grams. Only

II Gns. Carr. 11/-



Unit factory built 15 gns. Terms: Deposit 49/- and 9 monthly payments 33/9 (Total £17/12/9). Or fitted in walnut or teak veneered cabinet as illustrated. 4 gns. extra. Carr. 12/6.

Unit factory built 251 gus. or Deposit 83/9 and monthly payments 56/9 (Total £29/14/6). Fitted cabinet as above.

All parts, point-to-point wiring diagrams and detailed instructions.

181 Gns. Carr. 13/9.

Carr. 15/-. 291 gns. Or Dep. £4/14/9 and 9 mthly. pyts. 65/10. (Total £34/7/3).

AUDIOTRINE HI-FI SPEAKER SYSTEMS

Provides a smooth frequency response from 40-20,000 c.p.s. consisting of 12ln. 12,000 line 16 ohm speaker. Crossover Unit and Tweeter. Highly recommended for use with any High-Fidelity Amplifier.

10 Watt Unit 5 Gns. payments of 11/6 (Total 25/18/6).

20 Watt Unit 7 gns. Carr. 7/6.

AUDIOTRINE HI-FI LOUDSPEAKERS

Heavy cast construction. Latest high efficiency ceramic magnets. Dual Cone for extended frequency range. Plastic treated surround giving low resonant frequency. Response 30-20,000 c.p.s. Impedance 3 or 15 ohms. Carr. 5/f6.

MF8110 Sin. 10 WATT 4 gns. HF101D 10in. 10 WATT 5 gns. HF100D 10in. 15 WATT 55/15/-HF121D 12in. 20 WATT 85/15/-HF12TD 12in. 30 WATT 9 gns.

A DUAL CHANNEL VERSION OF THE SUPER 15 Employing Twin Matched Components.

- Matchen Components.
 Close Tolerance Ganged Pots.
 CROSS-TALK -52 dB. at 1,000 c.p.s.
 CONTROLS: 5 Position Input Selector,
 Bass Control, Treble Control, Volume
 Control, Balance Control, Stereo/Mono
 Switch, Tape Monitor Switch, Mains
 Switch

Switch, 1ape Monitor Switch, Mains

54/14/9 and

Switch.



AUDIOTRINE PLINTHS

for Record Playing units. Teak finish cut for Garrard 1000, 2000, 3000, AT6 Mk. II, AT60, SP25 or Goldring GL68. Or with clear Perspex cover as illustrated, £5/19/11 complete.

RP2 HI-FI SINGLE RECORD PLAYING UNITS. Consisting of the popular Garrard SP25 turntable and Goldring CS90 High compliance Cartridge with diamond stylus. Fitted on Plinth as above and complete with Clear Perspex cover. Ready to 'plug in' to any Hi-Fi amplifier. (Normal Price £25.) Carr. 15/-.

TERMS: Deposit 3 Gns. and 9 monthly

19 1 Gns. payments 43/7. (Total £22/15/3).

TYPE RP3. As above but with Goldring Lenco GL 68 Transcription Unit and CS 90 Cartridge. Normally over £33. Our price 26\frac{1}{2} Gns. Terms available. Carr. 15/-.

R.S.C. TFM1 TRANSISTORISED VHF/FM RADIO TUNER

- ★ 200-250 v. A.C. Mains

- 200-256 v. A.C. Mains operation
 Bigh Sensitivity
 Drith-tree reception
 Sharp A.M. Rejection
 Output ample for any amplifier approx. 450 m V.)
 Simple alicament instructions
 Output available for feeding tuning meter
 Output for feeding Stereo Multi-plexer
 Tuner head naing Silicon Planar Transistors
 Designed for standard 80 ohms co-axial input

parts with de-

12½ Gns.

Carr. 10/-. Or factory built, 15\$ gns. Or in Teak fluished cabinet as illus-trated 19\$ gns. Terms; Deposit £5 and 9 mthly. pymts. 38/-. Total £22/11/-.

Made to match our Super 15 and 30 amplifiers and of the same high standard of per-formance and reliability. The pre-wired tuning head facili-tates speed and simplicity of construction. Printed circonstruction. Frinted cir-cuitry, only first grade tran-sistors and components used. Our latest product giving you the best at half the cost of comparable units.

NEWCASTLE - LONDON

New branches open. See opposite page

LOUDSPEAKERS IN CABINETS

12in. 10 WATT. Walnut Veneered Cabinet. Size 15×15×8in. approx. High quality 12in. 10 watt 12,000 line speaker, 3 ohms or 15







R.S.C. COLUMN SPEAKERS
Covered in two-tone Rexine/Vynair.
Ideal for vocalists and Public
Address. 15 ohm matching.
Type C58, 15-20 WATTS. Pitted
five Sin. high flux speakers. O. Sall
size approx. 42×10×50n.
Or Deposit 44/- and 9
monthly pynais. 31/5.
Crotal £16/6/9).
Type C412, 40 WATTS. Pitted four
12in. 12,100 line 10 watt speakers.
Overall size approx. 21 Gns.
56 x 14 x 6in. Carr. 16/Or Deposit 23/11/- and 9 monthly
payments of 46/7 Crotal £284/10/3). 12in. 30 watt HEAVY DUTY

LOUDSPEAKERS 15 ohm. 7 GNS Terms available. Carr. 12/6

SPECIAL PURCHASE of 15in. 30 watt L/SPEAKERS 15 ohms. £9.19.11 Brand New. Carr. 10/-

15 in. 40 watt LOUDSPEAKERS EXTRA HEAVY DUTY 15 ohms. 1 1 15/Gras

Normally approx. £17. Limited n'ber Normaly approx. 217. Indiced a feet of the State of the S

POWER PACK KITS Pully amouthed output 250 v. 60 mA. H.T. and L.T. 6.3 v. 1.5 amps. Consists of chassis. Double wound Mains Trans. 200-250 v. Rectifier. Choic. Electrolytics and circuit. Or with case in Line Choic. Electrolytics and circuit. Or with case in Line Choice. Electrolytics and circuit. Or with case in Line Choice.

R.S.C. TRANSFORMERS

Fully Guaranteed, interleaved and Impregnated. MAINS TRANSFORMERS. Primaries 200-250 v. 50 c/s. MIDGET CLAMPED TYPE 25 × 25 × 21 ins. 32/9 FILAMENT or TRANSISTOR POWER PACK TRANSFORMERS 12 v. 1 a. 8(9): 6.3 v. 1.5 a. 6(9): 6.3 v. 2 a. 7/9: 6.3 v. 3 a. 9/9: 6.3 v. 6 a. 19/9: 12 v. 3 a. or 24 v. 1.5 a. 19/9: 0-9-18 v. 1½ a. 15/9: 0-26-35-42 v. 2 a. 27/9.

 CHARGER TRANSFORMERS

 0-9-15 v. 1½ a.
 13/9
 0-9-15 v. 6 a.
 25/11

 0-9-15 v. 5 a.
 21/9
 0-9-15 v. 3 a.
 18/9

 0-9-15 v. 2½ a.
 16/9
 0-9-15 v. 8 a.
 31/9
 OUTPUT TRANSFORMERS
Standard Pentode 5,000 Ω to 3Ω or 7,000Ω to 3Ω
Push pull 8 watts EL84 to 3Ω or 15Ω
Push pull 8 watts EL84 to 3Ω or 15Ω
Push pull 10-12 watts 6 V6 to 3Ω or 15Ω
Push pull 10-12 watts 6 to match 6 V6 to 3, 5, 8 or 15Ω
Push pull 10-12 watts to match 6 V6 to 3, 5, 8 or 15Ω
Push pull Ultra Linear for Mullard 5 10, etc.
Push pull 10-18 watts, sectionally wound 6 L6, K T66, etc. for 3 or 15Ω
Push pull 20 watt high-quality, sectionally wound EL34, 6 L6. K T66, etc., to 3 or 15Ω fully shrouded. OUTPUT TRANSFORMERS 29/9

R.S.C. A10 30 watt AMPLIFIER HIGH FIDELITY

ULTRA LINEAR PUSH-PULL OUTPUT SIX VALUES EF86, EF86, EC33, 807, 807, 807, 807.

10. Tone Control Pre-amp. stages are incorporated. Sensitivity is extremely high. Only 12 millivoit minimum input is required for full output. THIS ENSURES THE SUITABLITY 12 millivoit mississes THE SUITABILITY
OF ANY TYPE OF MICROPHONE OR PICK-UP
Separate Bass and Tyele controls give both
"lift" and "cut." Two inputs with separate
vol. controls permit simultaneous use of "mike."
AN OUTPUT SOCKET WI



"Otte " and " cut." Two inputs with separate vol. controls permit simultaneous use of "mike." pick-up, etc., etc. AN OUTPUT SOCKET WITH PLUG IS INCLUDED FOR SUPPLY OF 300 v. 20 mA, and 6.3 v. 1.5 A. FOR A RADIO TUNER. Price in kit form with easy to follow wiring diagram.

ONLY

Cart. 12 GnS. month's guarantee. 15 GnS. TERMS ON ASSEMBLED 12/6.

UNITS. DEPOSIT 22/8/2 and 9 monthly payments of 33/7 (Total £17/10/3). Protective cover with handles available for 21/6.

Type 80/ output valves are used with High Quality Sectionally Wound output transformer specially designed for Ultra Linear operation. Negative feedback of 20 dB. in main loop. GERTIFIED FERFORMANCE FIGURES ARE EQUAL TO. MOST EXPENSIVE UNITS AVAILABLE. Frequency response ±3 dB. 30-20,000 c/s. Tone Controls. 12 dB. at 50 c/s. + 12 dB. to - 6 dB. at 12,000 c/s. hum and noise 70 dB. down. Good quality reliable components used. Chassis finish gold hammer. Overall size 12 x 9 x y yin. approx. Power consumption 150 wates. For A.C. mains 200-250 v. 50 c/s. Output for 3 and 15 ohn speakers. EQUALLY SUITABLE FOR THE CONNOISSEUR OR FOR LARGE HAILS. GLUBS. OR OUTSIDE FUNCTIONS. IDEAL FOR USE WITH MUSICAL INSTRUMENTS SUGR AS STRING BASS, ELECTRONIC GROAN, GUTARR. etc. FOR 'POP' GROUPS, GARRISON THEATRES, etc., etc. We can supply Microphone Speakers, etc., etc. at keen cash prices or on terms with ampliders. EXPORT ENQUIRIES INVITED.

R.S.C. All 12-14 WATT AMPLIFIER HIGH FIDELITY ULTRA LINEAR OUTPUT HIGH FIDELITY ULTRA LINEAR OUTPUT

"BUILT-IN" TONE CONTROL PRE-AMP
STAGES. Two input sockets with associated controls allow mixing of "mike" and gram, etc. High sensitivity. Includes 5 valves ECC33, ECA3, ECA3, ELB4, ELB4, EZB1. High quality section-ally wound output transformer specially designed for Ultra Linear operation. Reliable components. INDIVIDUAL CONTROLS FOR BASS AND TREBLE "Lift" and "Cut." Frequency response ± 3 dB, 30-20,000 c/s. Six negative feedback loops. Hum level 60 dB, down, ONLY 23 millivoits INPI'T required for FULL OUTPUT. For use with all types of pick-ups and mikes. Comparable with the very best designs. For grams, radio or tape. For MUSICAL INSTRUMENTS such as STRING BASS, GUITARS, etc.
OUTPUT SOCKET with plug provides 300 v. 30 mA. and 5.3 v. 1.5 a. For supply of a RADIO TUNER. Size approx. 12 y 9 x 7ln. For A.C. nating 200-230 v. 50 c/s. Output for 3 and 15 ohms speakers. Kit is complete to last nut. Chassis is fully punched. Full instructions and point-to-point wiring diagrams supplied or factory built £11115/s. TERMS: DEPOSIT 36/6 and 58.15.0 Carr. 9 monthly payments of 25/9 (Total £13/6/3). Perforated
COMMUNICATIONS RECEIVER TYPE HE 50

COMMUNICATIONS RECEIVER TYPE HE 50



4 Band 535 ke/s. to 30 Mc/s. Slide Rule Tuning Diad with Bandspread and "8" Meter, A.V.C. Noise Limiter, B.P.O. Phone Jack, Built-in speaker, Stant-by Switch with terminal for transmitter. Bullt-in Antenna for long range reception. High Sensitivity. For 200-250 v. A.C. mains. Handsome chrome decorated eabinet. 138 x 53×821m. Or Deposit £5 19 Gns.

51×83 in. Or Deposit £5 19 Gns. and 9 monthly payments 37/8. (Total £21/19/-). Carr. 11/-.

R.S.C. 4 watt GRAM AMPLIFIER KIT

Complete set of parts to build a good quality compact unit suitable for use with any record playing unit. Mains isolated chassis. Beparate Bass and Treble controls. Output for 2-3 ohms speaker.

For 200-250 v. A.C.

59/11

4/5 WATT AS HIGH GAIN AMPLIFIER

4/5 WATT A5 HIGH GAIN AMPLIFIER
A highly sensitive 4-valve quality amplifier
for the home, small club, etc., suitable for
ull crystal or operanic P.U. heads and
practically all 'mikes.' Separate Bass and
Treble controls giving 'llit' and 'cut.'
Hum level 71 dB down. Negative feedback
13 dB. Reserve power supply 300 v. R.T.
and 6.3 v. L.T. for Radio Tuner or Tape
Deck Pre-amp. For A.C. mains 200-250 v. B.T.
Speaker output 3 ohms. Kit complete in every detail. £4/17/9
Fully punched enamelled chassis, point-to-point
wiring diagrams and instructions. Assembled, ready for usc. £6/6/R.S. C. BATTERY ELIMINATORS
Type BM1. Size 58 v 44 v 2in. approx. Completely
replaces batteries supplying 1.5 v. and 90 v.
where A.C. mains 200-250 v. 50 c/s. is available.
Complete kit with diagrams
Or 59/11 ready for usc.

Port 4/6 49/9



TRANSISTOR SALE Mullard OC71, OC81, OC72 2/11, OC45 OC44 3/11; OC75 7/9; OC71 8/9; AF117 6/9; Ediswan XA101, XA112, XC101A 3/9. Postage 64, for up to 3 transistors.

HEAVY DUTY SELENIUM RECTIFIERS Only 19/9 12v. 15 amps. F.W. (Bridged).

SELENIUM RECT!FIERS F.W. (Bridged)

All 6/12 v. D.C. output. Max. A.C. input 18v. I'a. 3/11; 2 a. 6/11; 3 a. 9/9; 4 a. 12/9; 6 a. 15/9.

HEAVY DUTY BATTERY CHARGER KITS Consisting of Mains Trans., 200-250 v., Rectifier, Ammeter. Variable Charge Rate Selector, Panels, Plugs. Fuses and holders. Fully punched, stove enamelled case and circuit.

6/12 v. 4 a. 49/11 6/12 v. 6 a. 69/11

INTEREST CHARGES on Credit Sale REFUNDED purchases settled in 3 months.



Switch on to Pitman Books

Radio and Electronics Vols. 1 and 2

Edited by J. H. Reyner

The wide and steadily increasing use of electronic techniques propounds a serious problem for the young engineer who wishes to extend his knowledge.

This work is intended to provide both the student and the younger professional engineer with information of an extremely practical nature, avoiding highly theoretical considerations and dealing mainly with basic principles.

Volume I deals in depth with basic principles but is not limited to 'light current' aspects as so often occurs in electronic handbooks. There is a section on engineering mathematics—an essential part of fundamental training. The main section of the book deals with electronic components, thermionic valves, crystal diodes and transistors. Volume II is devoted in the main to practical appli-

available in two-volume set 6 gns. (by post £6/10/-)

Radio Communication

J. H. Reyner and P. J. Rayner

Covering the City and Guilds Telecommunications Technicians Course in Radio Subjects and suitable for the more advanced student to degree level, this work has been heavily revised and much new material added for its second edition. The principle changes are concerned with transistors, their application and components, and a chapter on the basic principles of semi-conductors has been completely rewritten and increased in content.

Approx. 50s net (by post 52/9)

Available from all booksellers or by post from:

NEW ERA BOOKS LTD. 14 NEWTON STREET LONDON, W.C.2



LONDON'S LARGEST SUPPLIERS OF ELECTRONIC EQUIPMENT 9 & 10 CHAPEL STREET LONDON, N.W.1 Tel. PAD 7851 AMB 5125

HOURS 9.30-6 OPEN ALL DAY SAT.

SEND 64. STAMP FOR LIST

ANNOUNCING OUR NEW RANGE STANDARD BRAND NEW MULTI TAPPED TRANSFORMERS

MOST TYPES FULLY SHROUDED AND TERMINAL BLOCK CONNEC-TIONS. ALL PRIMARIES 220-240 VOLTS

*Denotes Unshrouded Types.

Denotes Onshrouded Types.											
TYPE	SEC. TAPS A	MPS.	PRICE	C	ARR.						
1A	. 25-33-40-50	. 15	£7 19	6	9/-						
IB	25-33-40-50	. 10	€5 19	6	7/6						
IC	. 25-33-40-50	. 6	£4 19	6	7/6						
ID	25-33-40-50	. 3	€2 19	6	6/-						
2A	4-16-24-32	. 12	£5 7	6	7/6						
2B	4-16-24-32	. 8	£4 2	6	7/6						
2C	. 4-16-24-32	. 4	£2 12	6	6/←						
2D	4-16-24-32	. 2	£1 15	0	5/-						
3A*	. 25-30-35	. 40	£12 15	0	15/-						
3B*	25-30-35	. 20	£7 19	6	9/6						
3C	. 25-30-35	. 10	£5 10	0	7/6						
3D	25-30-35	5	£3 5	0	6/-						
3E	. 25-30-35	. 2	£2 7	6	4/6						
4A*	. 12-20-24	. 30	£9 15	0	10/-						
4B	12-20-24	. 20	€5 19	6	8/6						
4C	. 12-20-24	. 10	£3 19	6	7/6						
4D	. 12-20-24	. 5	£2 15	0	6/						
5A	. 3-12-18	. 30	£7 5	0	7/6						
5B	3-12-18	. 20	£5 9	6	7/6						
5C	. 3-12-18	. 10	£3 5	0	6/-						
5D	. 3-12-18	. 5	£2 5	0	5/-						
6A	. 48-56-60	. 2	£2 17	6	4/6						
6B	48-56-60	. 1	£1 19	6	4/6						
7A*	6-12	. 50	£7 15	0	9/6						
7B	6-12	. 20	€4 10	0	7/6						
7C			£2 19	6	-6/6						
7D		. 5	€2 2	6	5/-						
9A			19	6	4/6						
10A			19	6	4/6						
HA	. 6-3	. 15	£1 17	6	5/6						

Note: By using the Intermediate Taps many other voltages can be obtained. Example: Range One 7-8-10-15-17-25-33-40-50v

Range Two 4-8-12-16-20-24-32v.

Range Five 3-6-9-12-15-18v

LOW RESISTANCE SMOOTHING

LOW RESISTANCE SMOOTHING CHOKES Shrouded type 0-05 H. 0.75\(\Omega\) 2 amps. 39/6, P.P. 4/-. 0.03 H. 0.4\(\Omega\), 49/6, P.P. 4/6. 0.02 H, 0.25\(\Omega\), 8 amps. 55/-, P.P. 6/-.

SURPLUS L.T. TTANSFORMERS
ALL BY FAMOUS MAKERS
A. Pri. 200-240v. Sec. (1) Tapped 38v., 40v.
10A. Sec. (2,) 6.2, 6.8, 7.3, 7.9, 8.5, 9, 9.5,
10, 10.6v. 18 amps. £7/10/-, Carr. 10/-.
Pri. 240v. Sec. Tapped 53.6, 55.2v. 6 amps.
"C" Core. 72/6, Carr. 7/6.
Pri. 200-240v. E.S. Sec. Tapped 32, 34, 38,
40, 44, 46v. 7 amps. 75/-, Carr. 7/6.
Pri. 200-240v. Sec. 8v. 6 amps. 19/6,
P.P. 4/6.
Pri. 200-240v. Sec. (1) 25v. 34 Sec. (2)

P.P. 4/6.
Pri. 200-240v. Sec. (1) 25v. 3A. Sec. (2) 10v., 0.1A. Sec. (3) 115v. 0.6A., 29/6, P.P. 4/6.
Pri. 240v. Sec. (1) 45v. 25 M/A. Sec. (2) 1v. ½ amp., 15/-, P.P. 3/6.

A.E.I. MINIATURE SELECTOR SWITCHES

Latest Plug-in Type. Nc. 2200C 50 Ω 10 Way. 3 Bank, 3 Wiper. Size 3½ x 2½ x 1½ins. Supplied Brand New. Complete with Base.

£6/19/6. P.P. 2/6.



SOLARTRON POWER SUPPLY SUB-UNIT TYPE A5955/2
A.C. input 100-125 v. and 200-240 v. Stabilised D.C. output continuously variable between 100 and 200 v. at 200 mA. Also two 6.3 v. A.C. at 6 a. and one at 2 a. Supplied BRAND NEW with instruction manual, Manual sent on a returnable deposit of 10/-. £9/19/6. Carr. 10/-.

SMITH'S 4 MINUTE TIMERS

Switch contacts 15 amps. 259 volts A.C., complete with chrome bezel and control knob. Min. operation time 30 seconds, max. 4 minutes. Brand new, 17/6. P.P. 2/6.

SLIDING RESISTORS 1004Ω 1 a. 65/-. P.P. 6/6. 758Ω 0.7 a. 49/6. P.P. 5/-152Ω 2 a. 39/6, P.P. 5/- 30Ω 1.25 a. 27/6. P.P. 3/6. BRAND

BLOCK CAPACITORS New and Guaranteed. Send for List, over 2,000 in stock at a fraction of maker's price.

	LATE	ST ARRI	VALS		
Maker	Mfd.	E.C.V.	Temp.	Price	Carr.
		wkg.			- 1
T.C.C	10	750	60°C	10/6	2/6
T.C.C	10	350	60°C	6/6	2/-
T.C.C	8	1.500	60°C	17/6	3/_1
T.C.C	8	750	60°C	8/6	2/6
T.C.C	8	600	60°C	7/6	2/-
T.C.C	8	400	71°C	6/6	2/_
T.C.C	2	2,000	60°C	12/6	12/-
Dubilier	8	600	60°C	7/6	21-
Dubilier	4	800	71°C	5/6	2/-
Dubilier	i	3,000	100°C	17/6	2/_
Dubilier	0.5	5.000	60°C	17/6	2/-
Dubilier 0.		6,000	71°C	8/6	2/-

FILI	LED C	CAN C		A.C. RATED CAPACITORS					
Mfd.	D.C. wkg.	Price	Post	Mfd.	A.C.	Price	Post		
15 12 10 8	1,000 1,000 1,500 600	22/6 19/6 19/6 8/6	3/6 3/6 3/6 2/6	60 45 25	260 250 300 650	47/6 35/- 25/- 17/6	7/6 5/- 4/-		
7	600	6/6	2/6	5.25	650 400	12/6	3/6 3/- 3/-		

HEAVY CURRENT TRANSFORMERS. Tapped 230-240v. Sec. 76 volts 43.5 amps.

Ex Warehouse,
Pri. 240v. Sec. 6v. 450 amps. £22/10/0. Ex Warehouse,
Pri. 240v. Sec. Tapped 4-6-11 volts. 200 amps. £10/19/6, Carr. 15/-

ISOLATION TRANSFORMERS

Fully shrouded. Terminal block connections. Pri. tapped 220-240 v. Sec. tapped 220-240 v. 1 amp. 75/-, Carr. 5/-, 2 amps. £6/15/-, Carr. 6/6. 3 amps. £7/19/6. Carr. 7/6. 4 amps. £8/10/-, Carr. 7/6.

VARIABLE VOLTAGE TRANSFORMERS 0-260 volts, 1-20 amps, Available from stock,

P.V.C. EQUIPMENT WIRE
23/0076 100-yard Coils. 5 coils Different colours 32/6.
Carr. 5/-.

VARLEY A.C. 200-240v. SOLENOIDS 20lbs. Pull. Spindle length 1½in. Base Size 2½ x 2½ins. Intermittent rating. 25/-. P.P. 2/6.

TEDDINGTON AIR PRESSURE SWITCHES.
Type 13A/AB.
Single Pole. CO 250 volt 15 amp. switch contacts. Approx.
\$\frac{1}{2}\text{lb. pressure.} 3\frac{1}{2}\text{ins. dia. with mounting Bracket.} \text{15}\frac{1}{2}\text{-P.P. 2}/6.

T.C.C. 100MFD. 50 VOLTS ELECTROLYTICS TYPE CE.324DE. Size Iin. dia. Length 2ins. Brand new 18/- per dozen. P.P. 2/6.

AUTO TRANSFORMERS

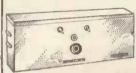


240-110 v. 2,000 watts. Com-pletely enclosed in beautifully finished case. Fitted with 2 two-pin American sockets or terminal blocks. neon indicator, on/off switch, and carrying handle. £10/19/6, carr. 10/-. Also available, completely shrouded, fitted

with 2-pin American sockets or terminal blocks.
Please state which type required.

																,					-
Watta	g	e													P	rice			C	arr	
000,1								٠			٠		,		€4		6			7/	6
500		ŀ	v	b	è					,		٠			£3	15	0			6/1	6
300					٠	٠	۰						٠	٠	£2	9	6			5/-	-
150															£I		6			4/0	5
80		٠		٠		٠	۰		٠	٠	v	٠			£I	12	6			4/-	-

L.T. SUPPLY UNIT TYPE S.E.I



input 200-240 v. D.C. Out-put tapped to give 12 or 24 volts 8 amps. con-

tinuous rat-Fitted with panel fuse. Mains on/off switch ing. Fitted with panel luse. Flains only in switch and D.C. output socket. Built in strong metal base. Size 15 x 6 x 6in. An ideal general purpose L.T. supply unit for operating relays. Contactors, battery charging, etc. £9/19/6, carr. 7/6.

L.T. SUPPLY UNIT TYPE S.E.2
A.C. input 200-240 v. D.C. output 50 volts
5 amps. Built in metal case, size 15 x 6 x 6in.
Fitted with on/off switch, panel fuse and output socket. £9/19/6. Carr. 7/6.

TWIN TURBO BLOWERS



h.p. motor 2,850 r.p.m.

Manufactured by famous makers for computer equipment, in perfect condition.

Completely enclosed. Size 24 x 8 x 8in. Ideal for ventilating and cooling. £6-19-6

PARMEKO H.T. TRANSFORMERS

PARMERO H.T. TRANSFORMERS Brand new. All primaries 230 and 115v. No. 1 Sec. 920v. C.T. 100 mA. 6.3 v. 8 A 6.3 v. 8A., 6.3 v. 8A., 6.3 v. 8A., 5 v. 6A., 5 v. 2A. 69/6. Carr. 7/6 No. 2 Sec. 920v. C.T. 500 mA., 55/-. Carr. 7/6. Both types terminal block connections. Base

mounting. No. 3 950-0-950v. 30 mA. 575-0-575v., 5v. 2A. Completely sealed. Chassis mounting. 49/6. Carr. 7/6.

WESTINGHOUSE L.T. SUPPLY UNITS. A.C. Input Tapped 200-250 volts. D.C. Output. Tapped 24-26 volt. Very conservatively rated at 8 amps. Completely enclosed in Metal Wall Mounting Case. Size 15½ x 9 x 6½ ins. supplied. Brand new. £8/19/6. Carr. 15/-.

HORSTMANN CLOCKWORK TIME

5-Day Jewelled Movement. 250 volt 5 amples witch Once On/Off every 24 hours. Complete with Mounting Bracket and Key. 39/6. P.P. 3/6.



SULTAN represents a siderable advance in solid-state, high fidelity Outstanding performance is stereo amplifiers allied to meticulous construction, comprehensive facilities, installation simplicity and attractive functional styling.

SULTAN performance is a natural result of superb design incorporating the most advanced fully proved semi-conductors, and modular substage construction that permits searcing quality control and precise matching at every stage of assembly. Particular attention has been given to the provision of all the additional input, output, and power take-The comoff facilities ever likely to be required. pact sized, craftsman finished teak cabinet and restrained styling ensures unobtrusive, harmonious matching with almost any decor.

Solid State Integrated Stereo

KIT OF PARTS £29.8.0

Terms: Deposit £9/16/- and 12 monthly payments of £1/16/10. Total credit price

231/18/-.
ASSEMBLED AND TESTED
239/18/-.
Terms: Deposit 213/6/- and
12 monthly payments of
22/8/10. Total credit price
242/12/-.
Carriage and Insurance 8/6.

Descriptive leaflet free on
request.

•Assembly Manual available separately 5/6 incl. P. & P.

Pantiya Group


SEND FOR CATALOGUE

A 1/- P O. brings new 100-page Sound and Science Catalogue of Companies packed with unique items; profusely illustrated.



DUVIDAL DM-391 DYNAMIC 25/- P.A.P.

High grade dynamic insert in black plastic body with grey and silver trim. With pull-out stand for desk use. Direct replacement for many recorders; standard 50 K ohms impedance permits use with most other equipment. Size 22 × 15 × 11n. deep. With 4ft, cable and standard phono plug.



Matching desk sland 12/6 extra.

39/6 P.&P. 2/6

Versitile stick microphone with muting switch, can be used with floor or desk stand, neck cord or in the hand. Finished in chrone and black chamel, supplied complete with lead, neck harness, and removable stand adaptor. High impedance only.

DUVIDAL DM 51 DYNAMIC

Omni-Directional eldeal for high MICROPHONE

26.19.6

A superh, non-directional microphone P, & P, 376 only li extremely expensive professional units. An excellent frequency response of 30-16,000 cycles permits use in high quality recording high-fidelity reproduction and all general microphone usage. Robust, engine turned body has integral silde switch. Beautifully etyled with fluted detachable head; mat black and ratin silver flush. Compilete with desk stand and clamp, floor stand adaptor, and off. lead and plug. In flutted pack. Impedance 50,000 ohus.

3B1 Recorder Case £5 1. & P. 7/8

Houses a complete tape re-corder. Designed to take the Magnavox 363, Stern-Olyme HF/TR3 Tape Ampilier and Power Pack plus 10 x 60n, speaker. Size overall: 19\in, wide \times 14\frac{1}{2}\lin, deep x 10\frac{1}{2}\lin, hlgh.



RECORDING EQUIPMENT ***TAPE



MAGNAVOX 363 tape transporter

Bimple, reliable design employs a single high-duty motor with heavy flywheel. Features include fast wind on and rapid rewind, pause control, 3-speed selection with theribox. Bullt-in revolution indicator, plano key controls. Speeds 1; 3; and 1; i.p.s. Wow and futter 0.15°, 0 on 7; i.p.s. Max. speeds 1; 3; and 1; i.p.s. Wow and futter 0.15°, 0 on 7; i.p.s. Max. speeds size 7in. Playing time up to 120 mins. per truck from 1,200ft, standard tape. Size 13; × 11in. plus 5|iii. below momnting board.

With & track heads £10.10.0 With & track heads £13.10.0

Add 10/- carriage and insurance.

TAPE HEAD 29/6 DEMAGNETISER

A must for serious tape users? Tape heads become permanently magnetized with constant use; effect is cumulative and leads to background noise that prevents the achievement of perfect papilled to recording head and curries magnetic condition through series of hysteresis loops of diminishing amplitude leaving head substantially free of magnetism. Cleans any tape head in seconds.





HF/TR3 TAPE AMPLIFIER



Specially developed by Multard Laboratories for use with high quality veplay systems, and supplied specifically matched for use with high quality veplay systems, and supplied specifically matched for use with the Magnavox 363 Features include: Perroxenbe pot eore inductors for treble equalization, push-pull oscillator incorporating ferroxenbe transformer, adjustable output for matching to existing high-quality amplifier systems, inputs for Mic. Pick-up. Radio, etc. Valves: 3 × 1698, E7282 and EM81. Totally enclosed in case. Size 11; × 6; × 3; in. high (Panel 11; × 3; in.), Power supply of 300° v. d.c. at 25 mA. and 6, 3°, at 1. 5. A. is on separate sub-chassis. Size 6; × 4; × 4; in. high to tacilitate remote location from tape heads. Fre-amp, and power \$14.10.0 tested

price £23.

Easily the best complete tape amplifier available to the home builder. Supplied already matched for the Magnavox 363 tapedeck. Features include switched equalification for all speeds (CCIR standards at 7½ 1, p.s.). Treble boost incorporated during Record, Bass boost during playback, speaker output natcined for 3, 7.5 and 15 ohms, adultional outputs for extension speaker, phone monitoring on Record and Ei-Fi playback through extension peaker, laputs for Mic. pick-up and VBF Bailor, Vaices: EF86, ECC83, EE84, EM81, EZ81. Size overall: 11 × 6 × 6in. (Panel: 13½ × 3in.). Power pack on separate chassis, size 7½ × 3 × 4/in.

Amp. Power pack.

Assembled and tested £20.5.0

Terms: Deposit £6/19/- and 12 monthly payments of £1/7/2. Total Credit Price £23/5/-.

PRICE BREAKTI

TENSILIZED pre-stretched, extra strong.

Full frequency spectrum response.
Guaranteed playing times.
STERN-CLYNE make huge bulk purchases of recording tapes from the world's biggest manufacturers—and hand on the enormous price advantage to their customers. The quality is unequalled: Tenzilized to ensure the most permanent type of base. Highly resistant to breakage, moisture, heat, cold or humidity. Highly polished, splice-free finish. Smooth output throughout entire audio range.

TENSILIZED P.V.C.
3in. 250ft. Long Play...
5in. 600ft. Standard...
5in. 600ft. Long Play...
5in. 900ft. Long Play...
5in. 1,900ft. Long Play...
7in. 1,200ft. Standard...
7in. 1,20ft. Long Play...
TENSILIZED POLVESTER
21b. 600ft. Double Play. . 5/6 Both types 8/6 Post and 10/- Packing 1/-12/6 Four or more 12/6 reels post 15/- free: 3\[\text{in 600ft. Double Play. 11/6} \]
5\[\text{in. 1,200ft. Double Play. 15/-5\[\text{in. 1,800ft. Double Play. 22/6} \]
5\[\text{in. 1,800ft. Double Play. 22/6} \]
7\[\text{in. 2,400ft. Triple Play 37/6} \]
7\[\text{in. 2,400ft. Double Play. 50/-7\]
7\[\text{in. 3,600ft. Triple Play. 50/-} \]

TRIPLE BARGAIN OFFER

2 reel packs of 3 in. Professional quality tape in self mailing boxes with ill-in address label on reverse. Works on all tape recorders, 250 ft. per 13/6 P.&P. reel. Famous Audio Magnetic brand.



DUVIDAL TAPE SPLICER



1/6.

Essential for editing and thaking immaculate joins in broken tape. Twin clamps hold broken ends in perfect alignment; integral cutting tool nakes diagonal spire and trims away surplus splicing tape when join is complete. Size only 3 × 2 × 14in. high.

Mail Order & all enquiries to Dept. WW2, 3-5 EDEN GROVE, LONDON, N.7 Tel. NORth 8161/5

LONDON:

LONDON:
18 Tottenham Court Road, W.1. MUS 5929/0995
23 Tottenham Court Road, W.1. MUSeum 3451
309 Edgware Road, W.2. PADdington 6963
109 Fleet Street, E.C.4. FLEet Street 5812/3
102 Holloway Road, N.7. NORth 7941.
9 Camberwell Church Street, S.E.5. RODney 2875
220 Edgware Road, W.2. PADdington 5607

CROYDON: 12 Suffolk House, George Street. MUNicipal 3250 RRISTOL:

26 Merchant Street, Bristol 1. Bristol 20261 LIVERPOOL: 52 Lord Street. Royal 7450

MANCHESTER . 20/22 Withy Grove, M/c 4. Blackfriars 5379/5246 SHEFFIELD: 125 The Moor. Sheffield 29993

NOTTINGHAM: Eastown House, Lincoln Street. Nottingham 45889

STUPENDOUS OFFER-£11 for £2

Only recently sold for \$10/19/6. Note these features: \(\tilde{\text{Long}} \) and Mcdlum Wave \(\tilde{\text{Long}} \) and Mcdlum Wave \(\tilde{\text{Long}} \) and Mcdlum Wave \(\tilde{\text{Long}} \) and feed back \(\tilde{\text{Perrice}} \) Perrite aerial \(\tilde{\text{Six}} \) is \$1 \text{Lin}\$ with carrying strap. You get everything you need and instructions. 39/6. plus 3/6 post and pack. separately 2/6.

13in. High fidelity loud-

12in. High idelity loud-speaker. High flux permanent magnet type with either 3 or 15 ohm speech coil. Will handle up to 10 watts. Brand new by famous maker. Price 29/6. With bullt-in tweeter 35/-, plus 3/6 post and insurance.



Battery 1/9 extru. Data

PP3 Eliminator-play your pocket

radio from the mains! Save £s. Complete component kit comprises 4 rectliers-mains

dropper resistances, smoothing condenser and instructions. Only 6/6, plus 1/- post. HI-FI SPEAKER BARGAIN

21 kW FAN HEATER

3 heat positions to suit changes in

weather: 1 kW, 11 kW and 21 kW: also blows cold for summer, has

thermostatic safety cut-out. Pro-

per" price £5/17/6. Yours for only £3/15/-, plus 7/6 post and

insurance

MAINS TRANSFORMER. Upright mounting with primary tapped 200, 220, 240 v. H.T. Secondary is 250-0-250 v. at 100 mA and it has two L.T. secondaries of 6.3 v. 1½ amp.—unused (removed from equipment), 15/s., plus 3/6 post and insurance.

"C" CORE POTTED OUTPUT TRANSFORMER. Made by the famous Parmeko company these are the best money can buy, we can offer a bargain 15 wast rating, centre tapped primary with secondary for 3 ohm speaker. Potted and in black stove enamelied case for upright mounting these will make your amplifier or rig look perfect at only 12/6, plus 3/6 carr. and insurance— hurry for these.

MEG. POTS. By Erie. Standard in spindle, 1in. long. 7d. each in doz. lots, otherwise 10d.

MEG, POTS WITH D.P. SWITCH. Again by Eric. Standard size spindle lin. length. 10d, each in doz. lots, otherwise 1/3 each.

MINIATURE PICK-UP. For pop records—this is made by Cosmoord—has a crystal cartridge and Long Play sapphire stylus—offered for less than the wholesale price of the stylus only—namely 3/9 each or 36 - doz.

CAR CHARGER OUTFIT. 3/4 amp. transformer and scienium tall wave rectifier. Only 27/6, plus 3/6 post.

FLUORESCENT LIGHT KITS. Comprising chok lampholders, starter and two chrome tube clips. 20 was 19/6, 40 watt 11/6, 80 watt 17/8, 65 watt 19/6.

SEMI-CONDUCTOR BARGAINS

HEAT AND LIGHT UNIT

Bring luxury to your bathroom-have comforting heat where you now only have light -all the parts to build a full size (16ln. diameter) model are now available---vou will build it in an hour-12in. 750 watt circular silica glass encased element-opal bowl for up to 100 watt lamp-non-rust

spun reflector-white enamelled base heat shield-pull switch, magnificent unit as sold normally at £4/5/-. Only 49/6, plus 5/- post and insurance.

SENSITIVE LAYER FLUORESCENT SCREEN SCREEN WIEWING WINDOW aome interesting experiments. b/- each post 2/-. Date will be supplied with cells, if requested.



SNIPERSCOPE

TUBULAR HEATERS

New and unused made by G.E.C.—rated at 60 watts per it.—these are ideal in airing cupboards, bedrooms, offices, stores, greenhouses, etc., curtains or papers can touch them without fear of soroching or fire. Supplied complete with fixing brackets and available in the following sizes. Prices which are about quarter of list price includes carriage by B.R.S. 8ft. 30/-, 10ft. 36/-, 12ft. 42/-.

Also in twin assemblies (one pipe above the other), 4ft. 40/-, 5ft. 46/-, 6ft. 52/-.

THERMOSTATS

Type "A" 16 amp. for controlling room heaters greenhouse, airing cupboard. Has spindle for pointed knob quickly adjustable from 30-80°F., 9/6, plus 1/post. Sultable box for wall mounting, 5/-, P. & P. 1/-.

Type "B" 15 amp. This is a 17in. long rod type made by the famous Sunvic Co. Spindle adjusts this from 50-550°F. Internal screw alters the setting so this could be adjustable over 30° to 1000°F. Sultable for controlling furnace, over kiln, immersion heater or to make flame-start or fire alarm. 8/6, plus 2/8 post and insurance.

Type "D." We call this the Ice-stat as it cuts in and out at around freezing point. 2/3 amps. Has many uses, one of which would be to keep the loft pipes fron freezing, if a length of our blanket wire (16 yds. 10/-) is wound round the pipes, 7/6. P. & P. 1/1.

Type " E." This is a standard refrigerator thermostat. Spindle adjustments cover normal peratures, 7/6, plus 1/- post. refrigerator tem-

peratures, 1/19, plus sy posses, 1/20, plus sy posses, 1/20, plus standard for controlling the temp. of liquid—particularly those in glass tanks, vats or sinks—thermostat is held (half submerged) by rubber sucker or wire clip—ideal for fish tanks—developers and chemical baths of all types. Adjustable over range 50° to 150°F. Price 18/-, plus 2/- post and insurance.



4 transistors in cluding two in push-pull input for crystal magnetic microphone or pick-up -feedback loops sensitivity

Price 19/6

Post and insurance 2/6. Speakers 3in. 12/6; 5in. 13/6;

PHOTO-ELECTRIC KIT

All parts to make light operated switch/burglar alarm/counter, etc. KIt comprises printed circuit, Laminated Boards and chemicals, Latching relay, Infra-red sensitive Photocell and Hood. 2 Transistors, cond., Terminal block. Plastic case. Essential data, circuits and P.C. chassis plans of 10 photo-electric devices including auto. car parking light, modulated light alarm. Simple lavisible ray switch—counter—stray light alarm—warbling tone electronic alarm—projector lamp stabilier, etc., etc. Only 39/6, plus 2/- poet and insurance.

MULTI-PURPOSE NEON TEST UNIT

Robust, useful and instructive—test insulation—capacity—continuity—resistor—volume controls—also acts as signal injector and L.T. (fault finder. Eff comprises neon indicator, 4-way wafer switch, ebonite tubes, resistors, condensers, terminals, etc., with diag. Only 9/6, plus 2/post and insurance.

Where postage is not definitely stated as an extra then orders over £3 are post free. Below £3 add 2/9

SUPERTONE G.C.V.

like its predecessors this latest Companion has full it performance—such as only a good wooden cabinet and biffus speaker can give, and due to its being partly built you will have it going in an evening. Note these features:

- All Mullard Transistors including 3×AF117.
 Two-tone Cabinet, size 11×8×3in.
 All ctreuit requirements—Push-pull output—A.V.C. and feed back, etc.
- Printed circuit board all wired only connections, e.g. to Volume control—W.C. Switch and Tuning Condenser.



Pre-aligned 1F stages complete with full instructions. Price only £3/19/6 plus 6/6 post and insurance.

THIS MONTH'S SNIP-



INFRA-RED HEATERS



F.M. TUNER

of exceptional quality, giving really fantastic results with virtually no noise. Suitable for mains or battery operation. 6 transistors—three IF stages—double tuned discriminator. Complete, new, and built up all ready to work on chassis. Size 6×4×2in. with tuning scale and slow motion drive. A £12/12/- tuner for only £8/10/-.

NOW INSTANT START CIRCULAR FLUORESCENT

MINIATURE RELAYS with removable covers. Very sensitive (will close on only 20 mA). Coll resistance 10,000 ohms, contacts are three sets: triple set for change-over pair to open circuit and the third pair to close circuit—perfect order unused (removed from equipment), 7/6 each. Brings sunshine into your home. 150 watts of light but uses only 40 w. Beautiful filtings with glass, non-plastic centre, flaorescent tube and choke control.

Also by Philips. Regular price and the control of the con

3M SCOTCH TAPE

 Brand new, unused and guaranteed perfect and not second in anyway—a connoisecurs tape on normal spools.
 Standard Play 5in.
 500tt.
 9/ Long Play
 5in.
 900tt.
 11/6

 5 pln.
 900tt.
 11/6
 5in.
 900tt.
 12/6

 7 ln.
 1,200tt.
 16/ 7ln.
 1,200tt.
 16/ £3 post free otherwise add 2/- post and insurance

MAINS TRANSISTOR POWER PACK

designed to operate transistor sets and amplifiers. Adjustable output 6 v., 9 v., 12 volts for up to 500 mA (class B working). Takes the place of any of the following batterles: PF1, PF3, PF4, PF9, PF9, PF9, PF9, and others. Kit comprises: natha transformer-rectifier, smoothing and load resistor, 5,000 and 500 mfd. condensers, zener dlode and instructions. Real mip at only 14/6, plus 3/6 post.

BATTERY CHARGER-FREE

9 v. Nickel Cadmium Battery type PP3 (fits all popular pocket transistors). Can be recharged 800 limes. Price with transformer type battery charger, only 37/-, post and lns. 3/-. Chargeable replacements also in stock for U7, 12/6; U12, 32/-.

2N1727 2N1728 MAT101 MAT120 MAT121 OA5 OA10 OA47 OA70

Type

Tups No.

0C71
0C72
0C76
0C76
0C76
0C78
0C81
0C81
0C81
0C83
0C83
0C84
0C139
0C140
0C171
0C200
0C201
0C202
0C202
0C203
0CF71
0RP12
0RP60
SB3078 15/-25/-25/-25/-10/-8/6 5/6 5/6 5/6 7/-12/6 15/-15/-14/6 7/9 A0107 A0127 A01217 ACY18 ACY19 ACY21 ACY21 ACY21 AF114 AF115 AF116 AF116 AF117 AF118 1 AF139 1 AF139 1 AF130 1 BO107 1 BY100 BY100 BY100 BY100 OA79
OA81
OA85
OA90
OA91
OA200
OA202
OC22
OC23
OC24
OC26
OC26
OC26
OC36
OC42
OC44
OC46
OC46 9/-12/6 13/6 12/6 19/6 8/6 5/-6/6

The above is a list of the more popular types in stock—we can also supply almost every semi-conductor made—please send 1/6 for comprehensive List and equivalent


ELECTRONICS (CROYDON) LIMITED

(Dept. WW), 102/3 TAMWORTH RD., CROYDON, SURREY (Opp. W. Croydon Stn.)

VIKING TRANSISTOR

40-50 WATT AMPLIFIER

OPERATING INSTRUCTIONS. GENERAL. An extremely reliable lightweight amplifier capable of giving 40-50 watts of undistorted sound, made possible by the use of the latest



40-50 watts of undistorted sound, made possible by the use of the latest semi-conductors (transistors) and techniques which ensure space-age reliability under the most rugged conditions. It is designed as a general purpose amplifier particularly suitable for use with musical instruments that require exceptionally high treble response (not recommended for Bass Guitar). Tremolo facilities are available on Channel I only. INPUTS—CONTROLS—CHANNEL 1 (Tremolo). This contains two high gain input jack sockets controlled by Volume Control I which is mounted directly above the two sockets marked Tremolo. BASS I. Gives a controlled boost to the lower frequencies on Channel I only. TREBLE I. Gives a controlled boost to the lower frequencies on Channel I only. TREBLE I. Gives a controlled boost to the lower frequencies on Channel I only. TREMOLO. This operates on Channel I only and the variations of intensity and speed of the Tremolo beat is adjusted by the controls DEPTH and SPEED. A socket is provided in the rear of the amplifier so that the Tremolo may be switched on and off by the use of a footswitch plugged into the socket. If you wish the Tremolo to be used without the footswitch, this is possible as the footswitch is only used to short out the effect. INPUTS AND CONTROLS—CHANNEL 2 (Normal). This contains two high gain input jack sockets controlled by Volume Control 2 which is mounted directly above the sockets marked Normal. TREBLE. Gives a controlled boost to the treble frequencies on Channel 2 only. MAINS VOLTAGE, Fully adjustable, 200-250 volts, A.C., 50 cycles. POWER OUTPUT 1MPEDANCE 3 ohms. Price 21 gns., plus £1 postage and packing.

WOLSEY U.H.F. AERIAL AMPLIFIER, two-stage, gain 23 dB, noise factor 8 dB.

WOLSEY U.H.F. AERIAL AMPLIFIER, two-stage, gain 23 dB, noise factor 8 dB, power consumption 6 mA at 14 volts. Two AF186 transistors, complete with built-in power supply in metal case, list price 9 gns., our price 4½ gns., plus 2/6 postage and packing.

MAINS TRANSFORMER, primary 200/250 volt, secondary 425/425 volt, 250 mA, 6.3 volt 4 amp, 5 volt 3 amp; fully shrouded, chassis mounting. Price £2/5/-, plus 7/6 postage and packing. Auto transformer step-up-step-down, 240/110 volt 400 watt. Price £1/5/-, plus 7/6 postage and packing.

MAINS TRANSFORMER, 200/250 voit, secondary 250/250 voit 70 mA 6.3 volt, 3 amp. drop-through. Price 12/6, plus 4/6 postage and packing. Elac 10in., 10,000 lines ceramic magnet, 3 or 15 ohms 7 watt. £1/9/6 plus 4/6 postage and packing.



'MAYFAIR' 5-Transistor TAPE RECORDER

Capstan-driven, battery operated 7½ and 3½ i.p.s. Precision made. Push-button controls. High quality 2½in. speaker. Push-pull circuit. Output: 400 mW. Frequency response: 200-7,000 kc/s. Fast rewind up to 1 hour twin track playing time. Automatic erasing for re-recording. Dimensions: 8in. X I lin. X 3\frac{3}{4}in. Weighs only 7lb. Takes 5in. spools.



FIRST QUALITY PVC TAPE 10/6 10/6 25/6 32/6 42/6 5in. L.P. 850ft. 3in. T.P. 600ft. 5in. T.P. 1,800ft. 5}in. Std. 850ft. 7in. Std. 1,200ft. 9/-7in. L.P. 240ft. 4/5½in. L.P. 1,200ft. 11/6 5½in. L.P. 1,800ft. 18/6 7in. L.P. 1,800ft. 18/6 7in. L.P. 1,800ft. 18/6 P. & P. on each 1/6, 4 or more post free


Transistorised SIGNAL GENERATOR NEW

Size 54in. X 34in. X 14in. For I.F. and R.F. alignment and A.F. output. 700 c/s, frequency coverage 460 Kc/s to 2 Mc/s in switched frequencies. Ideal for alignment to our Elegant Seven and Musette. Built and tested. P. & P. 3/6.



POWER SUPPLY KIT

A.C. Mains 200/250 v. Incorporating "C" core type mains transformer, full wave metal rectification and smoothing condenser. Smooth output 250 v., 250 mA and 6.3 v. 4 amp. for Heaters.





'ELEGANT SEVEN' MK

7in. X 4in. P.M. Speaker at no extra charge. Power supply kit to purchasers of "Elegant Seven" parts, incorporating mains transformer, rectifier and smoothing condenser, A.C. mains 200/250 volts. Output 9 v. 100 mA. 7/6 extra.

MA. 7/6 extra.

De luxe grey wooden cabinet size 12½in.

X 8½in. X 3½in.

Horizontal easy to read tuning scale printed grey with black letters, size 11½in.

Printed grey with black-test stage.

X 2in.

High "Q" ferrite rod aerial.

I.F. neutralization on each separate stage.

D.C. coupled push pull output stage with separate A.C. negative feedback.

Room filling output 350 mW.

Ready etched and drilled printed circuit board back printed for foolproof construction.

struction. Fully comprehensive instructions and point-to-point wiring diagrams.

Car aerial socket.
Fully tunable over medium and long wave. 168-535 metres and 1,250-2,000

All components, ferrite rod and tuning

assembly mount on printed board.
Full after sales service.
Parts list and circuit diagrams 2/6, free with parts.

SPECIAL OFFER



£4.4.0 Plus 7/6 P. & P.

Buy yourself an easy to build 7 transistor radio and save at least £10. Now you can built this superb 7 transistor superhet radio for under £4/10/-. No one else can offer such a fantastic radio with so many de luxe star features.

MULTIPLEX

Now is your chance to benefit in full from the new B.B.C. stereo transmissions with our Multiplex Decoder. Design features: Highly efficient Mullard vinkor pot cores. Two semi conductor diodes. Double purpose valve. Printed circuit type construction high input impedance. Specification: Cross talk minus 26 dB at I kc/s. Input requirements 0.5-1.5 RMS. Stability plus or minus 0.1%. Voltage requirements H.T. 190-250 volts. D.C. at 5 mA heaters 6.3 volts. A.C. at 300 mA. Self powered units hortly available, price to be announced. Size 5½in. X 3½in. X lin. Fully built and tested. and tested.

DECODER

For receiving STEREO FM



Price £4.4.0 P. & P. 3/-.



Type E MOTOR

Small A.C. mains motor 230/250 volts complete with gear-15/-P.& P. box. 6 r.p.m. Similar to above motor but without gearbox. 9/6, P. & P. 3/-.

SILICON RECTIFIERS 250 v. P.I.V. 750 milliamps.

> Six for 7/6, post paid.

TRANSISTORISED I WATT AMPLIFIER comprising 2AC, 128, 20C 75 and 2 AA129 separate bass and treble volume controls. Complete with Power Supply AC mains, 240 v., size $7\frac{1}{2} \times 3\frac{3}{4} \times 2$ in. Price 50/-, plus 2/6 p. & p.

3 TO 4 WATT AMPLIFIER

3-4 watt Amplifier built and tested. Chassis size 7 x 3½ x lin. Separate bass treble and volume control. Double wound mains transformer, metal rectifier and output transformer for 3 ohms speaker. Valves ECC81 and 6v6. £2, plus 5/6 p. & p.
The above in Kit Form, 29/6 plus 5/6 p. & p.





8-WATT 4-VALVE PUSH-PULL AMPLIFIER & Metal RECTIFIER

Size: 9in. x 6in. x 1½in. A.C. Mains, 200-250v. 5 valves. For use with Std. or L.P. records, musical instruments, all makes of pick-ups and mikes. Output 8 watts at 5 per cent of total distortion. Separate bass and treble lift control. Two inputs, with controls for gram, and mike. Output transformer tapped for 3 and 15 ohm speech coils. Built and tested, £4/4/-. P. & P 11/-.

CYLDON U.H.F. TUNER

Complete with PC.88 and PC.86 valves. Full variable tuning. New and unused. Size 4½ × 5½ × 1½ in. Complete with circuit diagrams. 35/-



Our new Branch at 323 EDGWARE ROAD, LONDON, W.2 IS NOW OPEN

Personal Shoppers only All orders by post must be sent to our Acton address.

T.V. COMPONENTS (ACTON)

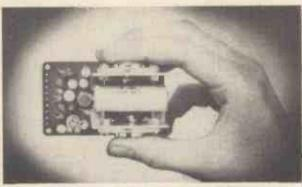
21A HIGH STREET, ACTON, LONDON, W.3 SHOP HOURS 9 a.m.-6 p.m. EARLY CLOSING WEDNESDAY

SINCLAIR Z.12 COMBINED 12 WATT HIGH FIDELITY AMPLIFIER AND PRE-AMP

- 12 WATTS R.M.S. OUTPUT CONTINUOUS SINE WAVE
- SIZE—3" $\times 1\frac{3}{4}$ " $\times 1\frac{1}{2}$ "
- RESPONSE—IS-50,000 c/s ± IdB

For size alone, the Z.12 marks an important advance in quality design, for its amazing compactness opens up exciting new vistas in amplifier use. Combined with this are fantastic power and superb quality which can provide an effortless output of 12 watts R.M.S. continuous sine wave from the unique eight transistor circuit used. Basically intended as the heart of any good mono or stereo hi-fi system, the size and efficiency of this Sinclair unit make it equally useful for a car radio, a high quality radio with the Micro FM, in a guitar, P.A. or intercom system, etc-Other applications are certain to suggest themselves to constructors. The manual included with the Z.12 details mono and stereo tone and volume control circuits by which inputs can be matched (and switched in) to the pre-amp. The size, performance and price of the Z.12 all favour the constructor seeking the finest in transistorised audio reproduction—it is in fact today's finest buy in top grade high fidelity.


Transistorised mains power unit. Will power two Z.12's and Stereo 25 with ease.



IS WATTS R.M.S. MUSIC POWER (30 WATTS PEAK)

- generous neg. feed back.
- ★ Output suitable for 3, 7.5 and 15 ohm loads. Two 3 ohm speakers may be used in parallel.
- ★ Input-2mV into 2K ohms.
- * Signal to noise ratio-better than 60dB.

BUILT, TESTED AND GUARANTEED



BUILT, TESTED £9.19.6
GUARANTEED

SINCLAIR STEREO 25

DE-LUXE PRE-AMP/CONTROL UNIT

For use with two Z.12's or any hi-fi stereo system. The best quality components are used in its construction, whilst the overall appearance of this compact de-luxe pre-amp and control unit reflects the professional elegance which characterises all Sinclair designs. The front panel is in solid brushed and polished aluminium with well styled solid aluminium knobs.

Frequency response 25 c/s to 30 kc/s \pm 1dB connected to two Σ 1.2's. Sensitivity Mic. 2mV into $50k\Omega$: P.U. -3mV into $50k\Omega$: P.U. Radio -20mV into 4.7Ω . Equalisation conserved to within 1 kdB. rect to within ± ldB on RIAA curve from 50 to 20,000 c/s. Size 6½in. × 2½in. × 2½in. plus knobs.

YOUR SINCLAIR GUARANTEE

Should you not be completely satisfied with your purchase when you receive it from us, your money will be refunded in full and at once without question.

Please also see our Advertisement p.53

LAIR MICRO FM

COMBINED FM TUNER RECEIVER

Less than 3in. x 12in. x 2in. and outstanding in every way this is a transistor F.M. Superhet which uses pulse counting discriminator for superb audio quality. Low I.F. makes alignment unnecessary. Tunes 88-108 Mc/s. The telescopic aerial suffices for good reception in all but poorest areas. Signal to noise ratio - 30dB at 30 microvolts. Takes standard 9v. battery. One outlet serves for feeding to amplifier or recorder, the other allows set to be used as a pocket portable. Brushed and polished aluminium front, spun aluminium dial. This is a fascinating set to build which gives excellent reception by any standards.

Transistors, Low I.F. obviates use of relatively large compo-nents and eliminates need for alignment after build-ing. Set operates from a ing. Set operates from self-contained standard 9v. battery. A guaranteed battery. A Sinclair design.

Camplete kit inc. aerial, £5.19.6 case, earpiece instructions



FULL SERVICE FACILITIES AVAILABLE TO ALL SINCLAIR CUSTOMERS • ALL ITEMS GUARANTEED



SINCLAIR RADIONICS LTD., 22 NEWMARKET ROAD, CAMBRIDGE

Telephone 52731









PHOTOGRAPH SHOWS ACTUAL SIZE OF MICROMATIC

SINCLAIR MICROMATIC

TECHNICAL SPECIFICATION

The Sinclair Micromatic is housed in a neat plastic case with attractive aluminium front panel and aluminium tuning dial to match, calibrated in metres and kc/s.

Special Sinclair transistors are employed in a six-stage circuit of exceptional power and sensitivity. Two stages of powerful R.F. amplification are followed by a double diode detector from which the signal tuned in is passed to a high gain three stage audio amplifier. Automatic Gain Control counteracts fading from distant stations. The set is powered by two Mallory Mercury Cells Type ZM.312 which are readily obtainable from radio shops, Boots Chemists, etc., and cost 1/7 each. They give approximately 70 hrs. working life. Inserting the earpiece plug switches the set on, withdrawing it switches off. Special Sinclair transistors are employed

IN KIT FORM

Complete kit of parts to build Sinclair Micro-matic as described in-cluding lightweight earpiece, instructions and guarantee.

BUILT AND TESTED Sinclair Micromatic as



SINCLAIR RADIONICS LTD. NEWMARKET ROAD, CAMBRIDGE

Telephone 52731

This is a brand new design which has behind it the Sinclair world-famous tradition of specialisation in micro-radio circuitry. Performance reaches fantastically high levels in the SINCLAIR MICROMATIC. New circuitry combined with new elegance makes this remarkable set professionally right in every detail whether you build it yourself or buy it ready made complete in presentation case. It is the perfect personal radio, ready to serve wherever required. Smaller than a matchbox, this new set has an elegantly designed aluminium front panel with spun aluminium tuning control. Reception from a wide range of medium wave stations is assured with excellent selectivity and volume. The Micromatic is a set you will be proud to be seen using. It makes an ideal gift too-and it is completely British.

- **★** ONLY ONE CONTROL
- * CALIBRATED DIAL
- ★ SIZE 14" x 136" x 17"
- **POLISHED ALUMINIUM** FRONT PANEL WITH SPUN ALUMINIUM DIAL
- AMAZING RANGE POWER & SENSITIVITY
- * NEW CIRCUITRY
- *, BANDSPREAD FOR EASY RECEPTION OF 'POP' STATIONS
- ★ A.G.C.
- * IN KIT FORM OR READY BUILT
- * 5 YEAR GUARANTEE

If you prefer		s page, please	mention	WW	167
when writing	your order.				

SINCLAIR RADIONICS LTD., 22	NEWMARKET ROAD, CAMBRIDGE
Please send	
	NAME
	ADDRESS /
for which I enclose cash/cheque/money order	
value £sd,	WW167

WW-129 FOR FURTHER DETAILS

AUDIO EO DIVISION

HI FI 10 WT

240 VOLT A.C. MAINS **OPERATED**

Public Address

15 WT

12 VOLT BATTERY **OPERATED**

SOLID STATE DEVICES THROUGHOUT PLUS PROVEN RELIABILITY

FULL DETAILS OF THIS AND EQUIPMENT BY RETURN BY POST

E. K. ELECTRONICS (I.A.) LTD: Brotherton, Knottingley, Yorks.

WW-130 FOR FURTHER DETAILS

VALVES

SERVICE SAME DAY NEW! TESTED! GUARANTEED!

SETS 1R5, 185, 174, 384, 3V4, DAF91, DF91, DK91, DL92, DL94.

				200, 2 101 20, 01	
1A7GT 7/6	10C2 12/-	DH76 3/6	EF91 3/6	PRN36C15/-	UCH81 6/-
1H5GT 7/3	1011 9/9	DH77 4/-	EF92 2/8	PEN383 9/6	
1N5GT 7/S	10P13 8/6	DH81 12/6	EF97 7/6	PFL20014/-	UCL83 8/9
1R5 4/0	12AT7 3/9	DK32 7/9	EF183 6/9	PL36 8/9	UF41 8/-
184- 49	12AU6 4/9	DK91 4/9	EF184 6/-	PL81 6/9	UF80 7/-
	12AU7 4/9	DK92 8/-	EL33 6/6	PL82 6/8	
185 3/9 1T4 2/9	12AX7 4/9	DK96 6/6	EL38 11/9		UL41 8/9
3A5 7/-	12K7GT 8'6	DL33 6/9	EL41 8/6	PL84 6/3	
3Q4 5/6	12K8GT 7/9	DL35 5/-	EL42 7/9	PL500 13/6	UL84 5/9
384 4/9	12Q7GT 3/6	DL92 4/9	EL84 4/9	PL801 7/6	UY21 8/9
3V4 5/6	20F2 11/6	DL94 5/6	EL90 4/9	PX25 7/9	
5U4G 46	20L1 14/0	DL96 6/-	EL95 5/-	P¥31 6/6	UY85 4/9
5V4G 7/9	20P1 9/-	DY86 6/6	EM80 5/9	P¥32 8/6	VP4B 11/-
5Y3GT 4/11	20P3 9/-	DY87 6/6	EM81 7/8	P¥33 8/6	VP1321 21/-
5Z4G 6/9	20P4 13/6	EABC80 6/-	EM84 5/9	PY80 5/3	W76 3/6
6/30L2 9/6	25U4GT11/6		EM87 6/6	PY81 5/3	W77 2/9
6AL5 2 3	30C15 10/6	EB41 4/-	EY51 6/3	PY82 5/-	277 3/6
6AM6 3/6	30C17 11/6	EB91 2/3	EY86 6/-	PY83 59	Transistors
6AQ5 4/9	30C18 8/-	EBC33 6/-	EZ40 6/3	PY88 7/3	AC107 10/-
6AT6 4/-	30F5 9/9	EBC41 7/9	EZ80 3/9	PY800 6/6	AC127 7/8
6BAG 4/6	30FL1 10/6	EBF80 6/-	EZ81 4/-	PY801 6/6	AD140 15/6
6BE6 4/3	30L15 11/-	EBF89 5/9	GZ32 9/-		AF102 18/-
6BJ6 5/6	30L17 12/-	ECC81 3/9	KT61 6/6	R20 12/9	AF115 6/9
6BW6 7/3	30P4 11/6	ECC82 4/9	N18 5/6	U25 9/-	AF116 6/9
6F1 7/9	30P13 979	ECC83 7/=	N78 14/9	U26 8/9	AF117 5/-
6F13. 3/6	30P10 11/8	ECC84 6/3	PC97 6/9	U47 8/6	AF118 13/6
6F14 9/-	30PL1 11/9	ECC85 5/6	PCC84 5/6	U49 9/6	AF124 9/-
6F23 9/9	30PL13 11 9	ECF80 7/6	POC89 9/9	U52 4/6	AF125 8/6
6K7G 1/8	SELGGT 6/3	ECF82 6/9	PCC189 9/-	U78 3/6	AF126 8/-
6K8Q 4/3	35W4 4/6	ECF86 9/-	PCF80 6/6	U191 10/8	AF127 8/-
6K8GT 7/6	35Z4GT 4/8	ECH35 6/-	PCF82 6/-	U301 11/9	OC22 17/6
GL18 7/8	85A2 5-9	ECH42 9/-	PCF86 8/3	U801 16/3	OC25 9/6
6Q7G 5/8	6063 12/6	ECH81 5/-	PCF800 10/6	UABC80 5/9	OC26 6/9
6V6G 3/6	AZ31 8/9	ECH84 8/6	PCF801 9/6		OC44 4/3
6V6GT 6/G	B36 4/6	ECL80 6/-	PCF802 9/6	UBC41 6/9	OC45 3/3
6X4 3/6	B729 10/-	ECL82 6/3	1 CF805 8/-		· OC71 3/6
6X5GT 6/3	DAC32 7/3	ECL86 7/9	PCL82 6/9	UBF89 5/9	OC72 4/9
7B6 10/9	DAF91 3/9	EF39 3/9	PCL83 8/6	UBL21 9/-	OC75 5/9
7B7 7/-	DAF96 6/-	EF41 6/3	PCL84 7/6	UC92 5/6	OC81 3 6
7C5 9/6	DOC90 7/-	EF80 4/9	PCL85 8/3	UCC85 6/6	OC81D 3/6
7C6 8'9	DF33 7/9	EF85 5/-		UCF80 8/3	OC82 5/9
7.17 5/-	DF91 2/9		PCL86 8/6	UCH21 9/8	
7Y4 5/-	DF96 6/-	EF89 5/-	PENA4 6/9	UCH42 8/9	OC170 5/6

READERS RADIO

85 Torquay Gardens, Redbridge, Ilford, Essex. CRE 7441

Postage on I valve 9d. extra. On 2 valves or more, postage 6d. per valve extra.

Any Parcel Insured against Damage in Transit 6d. extra.



RADIO TELEPHONE TYPE T.R.101. MK. 2 MEDIUM POWER

AUSTRALIA RADIO TECHNICIANS TECHNICAL OFFICERS

required for the Australian Department of Civil Aviation. For more details see page 109.

Our Price Only 18Gm £6/9/6

Solve your communication problems with this new 4-Station Transistor Intercom system (1 master and 3 subs), in de-luxe plastic cabinets for desk or wall mounting. Call/talk/listen from Master to Subs and Subs to Master. Operates on one 9 v. battery. On/off Switch. Volume control, Ideally suitable to modernise Office, Factory, Workshop, Warehouse, Hospital, Shop, etc., for instant inter-departmental contacts. Complete with 3 connecting wires, each 66ft, and other accessories. Nothing else to buy. P. & P. 4/6 in U.K.



Why not increase efficiency of Office, Shop and Warehouse with this incredible De-luxe Portable Transistor TELEPHONE AMPLIFIER which enables you to take down long telephone messages or converse without holding the handset. A status symbol? Yes, but very useful one. A must for every telephone user. On/off switch. Volume Control. Operates on one 9 v. hattery which lasts symbol? Yes, but very useful one. A must for every telephone user. On/off switch. Volume Control. Operates on one 9 v. battery which lasts for months. Ready to operate, P. & P. 2/6 in U.K. Add 2/6 for Battery.
Full price refunded if returned in 7 days.

WEST LONDON DIRECT SUPPLIES (W.W.), 169 Kensington High Street, London, W.8 WW-131 FOR FURTHER DETAILS

INTERCOM/BABY ALARM



This wonderful TWO-WAY TRANSISTOR INTERCOM consists of two units—Master and Subin Ivory plastic cabinets with chromium stands. Operates on one inexpensive battery. Call, talk or listen from Master to Sub and Sub to Master. On/off switch. Full Volume Control. IDEAL AS A BABY ALARM. Or communicate with your neighbour or listen for telephone bell in other room. Hundreds of other uses. Indispensable, in Home, Shop, Nursery, Surgery and Office. A boot for spastics and disabled. Saves shouting and walking up and down the stairs. Complete with 60ft. connecting lead. Battery 2/6 extra. Ready operate. P. & P. 2/6 in U.K.

BARGAINS IN MODERN QUALITY KITS, COMPONENTS AND EQUIPMENT

TRS F.M. STEREO DECODER OUTSTANDING TRS VALUE

This outstanding kit is based on the highly successful Mullard design and uses 6 Transistors on a printed circuit size 5½in. x 2½in. A 2 stage transistor Stereo Beacon Indicator is incorporated. Requires a 12 v. supply.

Basic Kit supplied is suitable for Transistor Tuner input and Transistor Amplifier output. With simple mods (data supplied with Kit) this unit easily adapted for use with Valve Tuners and Valve Amplifiers.

Kit and assembly instruction complete with Mullard specified Inductors Type WF2949 and WF 2951. with coils pre-aligned £4.19.6

Packing and postage either model 2/6

F.M. DECODER COILS

Genuine Mullard coils, type WF2949 or WF2951, each 25/-. Pair 49/6, post free.

MISCELLANEOUS

COAX 80 OHM CABLE. High grade low loss Cellular air spaced Polythene—lin. diameter. Stranded cond. Famous mfrs. Only 6d. yd. Bargain Prices - Special lengths:

20 yds. 9/- P. A P. 1/6. 40 yds. 17/6 P. A P. 2/-60 yds. 25/- P. A P. 3/-Coax Plugs 1/-, Sockets 1/-, Couplers 1/3, Outlet Boxes 4/6.

VOLUME CONTROLS—5K-2 Meg. ohms. 3in. Spindles. Morganite Midget Type 1\(\frac{1}{2}\)in. diam. Guar. 1 year. LOG or LIN. ratios less 8w. 3/6. DP. 8w. 5/-. Twin Stereo less 8w. 7/6. 100k to 2M ohms with DP Sw. 9/6.

STEREO BALANCE CONTROLS. Log/Anti-Log 5K, ½, 1 or 2 Meg. 9/- ea.

WAVECHANGE SWITCHES. 1 p. 12-way, 2p. 2-way, 2 p. 6-way, 3 p. 4-way, 4 p. 2-way, 4 p. 3-way, long spindle, 3/6 ea.

3-way, long spindle, 3/6 ca.
TYGAN FRET or Vynair spkr. fabric, 12 × 12in. 2/-; 12 × 18in. 3/-; 12 × 24in. 4/-, etc.
BONDACOUST Speaker Cabinet Acoustic Wadding, approx. 1ln. thick, 18in. wide, any longth on 20 METAL. 6/6 yd. EXPANDED ANO MEED METAL. Attractive git finish it x jin. diamond mesh 4/6 sq. t. Multiple of 6in. cut. Max. size 4/t. x 3/t. 4/7/6 plus carr. ENAMELLED COPPER WIRE—2- oz. reels 14 g.-20 g. 3/-; 22 g.-28 g. 3/6; 30 g.-34 g. 4/3; 36 g.-38 g. 4/9; 39 g.-40 g. 5/-, etc.

TINNED COPPER WIRE, 16-22 g. 4/- 2 oz.

TINNED COPPER WIRE. 16-22 g. 4]-2 oz. VEROBOARD—All sizes including 24 in. x 5 in. 3/6; 24 in. x 5 in. 3/6; 24 in. x 5 in. 3/6; 34 in. x 5 in. 5/2; 34 in. x 5 in. 5/2; 34 in. x 5 in. 5/2; 34 in. x 6 in.

(below 100 onms 2/- ca.).

WIREWOUND RESISTORS. 25 ohms to 10 K.
5 w. 1/3. 10 w. 1/6. 15 w. 2/-. CONDENSERS
Silver Mics. All values 2 pf. to 1/000 pf. 6d. ea.
Ditto cramics 9d. Tub. 450 v. T.C.C. etc.,
001 md to 0.1 9d. and 1/550 v. 10d., 02 mf to
0.1 mf. 500 v. 1/-. 25 T.C.C. 1/6. 5 T.C.C. 1/9. 0.1 mi. 500 % 1/-. 25 T.C.C. 1/6. 5 T.C.C. 1/9. CLOSE TOL. S.MICAS. 10% 5 pi. 500 pi. 94. 600-5,000 pi. 1/-. 1% 2 pi-100 pi. 94. 100 pi. 94. 100 pi. 500 pi. 1/4. 157 pt. 5,000 pi. 1/4. ALUMIN. GHASSIS. 18 g. Plain undrilled; folded 4 sides, 2in. deep, 6in. × 4in. 4/6; 8in. × 6in. 5/9; 10in. × 7in., 6/9; 12in. x 6in. 7/6; 12in. x 8in., 8/- etc. ALUMIN. SHEET. 18 g. 6in. × 6in. 1/-; 6in. × 9in., 1/6; 6in. × 12in. 9/-; 12in. x 12in., 4/6 each.

A UNIQUE TRANSFORMER MANUFACTURING SERVICE

We manufacture all types Radio Mains, Transf. chokes. Quality O/P Trans., etc. Enquiries invited for specials, prototypes for small production runs. Quotations by

6 VALVE AM/FM TUNER UNIT



Med. and VHF 190m-550m., 88 Mc/s.-103 Mo/s., 6 valves and metal rectifier. 8elf-contained power unit A.O. 200/250 v. operation. Magic-eve indicator, 3 push-button controls, on /of Med., VHF. Dlodes and high output Sockets with gain control. Illuminated 2-colour perspex dial 114m x 4m. chasel size 114m. x 4in. x 3/1m. A recommended Fidelity Unit for use with the T.R.S. Mullard "3-3" or "5-10" Amplifiers featured here.

Bargain Price: Complete kit of parts., inc. Power Pack as illustrated. 11 Gns. Carr. 7/6. Ditto less Power pack 10 Gns. Carr. 7/6. Circuit and Const. details, 4/6. Free with kit,

MAKE YOUR OWN INSTANT CIRCUITS WITH "CIR-KIT"

Indispensable for constructors. Enables you to produce "printed circults" quickly and cleanly. Kit No. 3, inc. baseboard processed copper strip and sheet as advertised. 15/-.

TAPE BARGAINS

1500 PT , 7in. REEL . American professional guality tape. Gives 14 hrs. playing per track at 37, rp.s. With learner and stop foils. In attractively presented scaled boxes. Ideal for 2 and 4 track machines, mono or steres. Outstanding value at 17/6 per reel (p. & p. 1) of first reel, 6d. each, after first when ordered at ame time.

UNIQUE DOUBLE SIDED TAPE on 5½h. reels. Superb quality used in normal way. Ideal for experimenters too. 650ft. 9/-; 500ft. 8/6 (p. & p. 1/- per single reel, 6d. for each additional).

6d. for each additional): EMPTY TAPE REELS (Plastic). 3in. 1/3; 4in. 2/-; 5in. 2/-; 5\(\frac{7}{2}\)in. 2/3. 4in. 2/-; 5in. 2/-; 5im. 2/-; 7in. 2/3.
PLASTIC REEL CONTAINERS (Cassettes).

PEAK SOUND STEREO AMP

Model SAB-8 with pre-amp 8.5 w. output per channel. A sturdy unit, easy to build, using Cir-kit and specially compact chassis kyout 14 Transistors. Separate base/treble/volume controls. Ideal for use with high quality ceramic and crystal pick-ups. 21:21:916.
Mains Power Unit for above, 75/-.

A GOOD WAY 3d.

Send 3d. stamp for our latest lists, packed with masses of Items at bargain prices.

DE LUXE RECORD PLAYER KIT FOR ONLY £13.19.6 COMPLETE

Incorporating 4 Sp. Garrard Auto-Slim unit and Mullard latest 3-watt printed circuit amplifier (ECL86 and EZ80), vol., bass and treble controls, with 8 x 5in. 10,000 line speaker. Contemporary styled two-tone cabinet, charcoal grey and off-white with matching blue relief. Size 17½in, x 16in, x 8in. A stylish unit capable of quality reproduction. Circuit and const. details 2/6 (free with kit).

COMPLETE KIT

£13.19.6

Ready wired 30/- extra

Illuminated Perspex control panel escutcheon 7/6 extra. 4 contemporary mounting legs, 6in., 10/6; 9in. 11/6; 12in., 12/6 per set extra.



GARRARD UNITS AND PLINTHS

LM.3000, Autochanger with 9TA stereo cartridge.

8 gns.

9½ gns.

AT60 AUTOCHANGER DE-LUXE, With 12in. cast turntable, less cartridge.

SP.25 DE LUXE. Single playing unit. Less cartridge. Carr. and packing on any of 9½ gns.

GARRARD PLINTH. Suitable for use with any of the units here. Complete with plastic cover (Carr. and pack., £3.15.0

5/-).

GARRARD CARTRIDGES.

All types available. Post free, from Mono at 15/-, to Stereo from We stock Sapphire and Diamond Styll for most plck-ups at attractive prices.

25/-

TRS KITS FOR MULLARD AMPLIFIERS

MULLARD "3-3" 3-vaire Hi-Fi quality at reasonable cost. Bass Boost and Treble controls, quality sections underput randormer 100 my 10 for 3W, less than 1%, distortion. Bronze escutoheon panel, Complete Kit only £7/10/-. Carr. 5/-. Wired and tested £9/10/-.

MULLARD "5-10" 5 valves 10 W., 3 and 15 ohms output. Mullard's famous circult with heavy duty ultra-linear-quality output ttr. Basic amplifier kit price £9/19/6. Carr. 7/8. Ready bullt 11\} Gns.

2 valve pre-amp Mullard Circuit, £6/12/6 (P. & P. 5/6). Assembled £8/10/-------

WE ARE SINCIAIR SPECIALISTS

WE carry full stocks of these world-(annous all-Bitlish designs as advertised and give prompt delivery, including latest releases. MICRO-8 Mix stage vest-pocket rev. (ktt), 59/6. MICRO FM translstor FM tuner-revr. (ktt), 25/19/6. Z.12 combined 12 w. amp and pre-amp built. 89/8. STRREO 25 de luxe pre-amp/control unit (stereo) built, £9/19/6.
PZ3 Mains Power Unit, £3/19/6.

7 VALVE AM/FM R.G. CHASSIS

3 wave-band LM/PM. Permeability tuning on F.M. Large clear dial. A.V.C., good neg. feedback. Magice eys. 3w, output, A.C. 200/250 y. Circuit diagrams available. Alignest, tested and ready for use, £13/19/6. Requires only addition of 3Ω loudspeaker (Carr. and ins. 8/6). 8.A.E. brings full details.

COMPONENTS FOR TRANSISTORS

Midget I.F. trans. fg.m. dia. Weyrad etc., 1st, 2nd or 3rd 1P ea. 5/6. Osc. Osl. fg.m. dia. Med. and L.W., 5/-. Ditto REPANCO Jim. x jin. x jin. 8tandard type ist, 2nd and 3rd 1F. Osc., Med. and Long Wave ea., 6/-. Double Tuned type. ea., 6/9. Miniature Push-Pull Driver Transf. (Type TT46) Ratio 9: 1, 6/-. Ditto Off Transf. to 3 ohna (Type T46) Ratio 8: 16/-. Midget RF Chokes (for M. & L./W.) 2.5 mH, 5 mH, 7.5 mH, 10 mH, es. 2/6.

2.5 mH, 5 mH, 7.5 mH, 10 mH, e2. 2/6. ET TRANSISTOR ELEC-TROLYTICS—TCC etc. 8td. range. all values 1 mfd-50 mfd. 12 v./15 v. working cach. 1/9 . 100 mfd. 12 v. 2/- . 1000 mfd. 1v. 2/3 Special Electron 1000 mfd. 25 v., 3/9 Main Units. 1000 mfd. 25 v., 3/9 2/6. 000 mfd. 50 v. 8/6. 2000 mfd. 75 v.

7/6.
TRANSISTOR CONDENSERS—Hunt's TCC, etc. 150 v. working, 01 mfd. .02 mfd. .03 mfd. .04

mfd., 10d. 05 mfd., 1 mfd., 1/-, 22 mgd., 1/3. 47 mfd. 1/6.

22 mgd., 1/3. 47 mfd. 1/6.

MAINS UNIT for TRANSISTOR
SETS. 200/250 v. A.C. for replacing or reactivating PP3 or PP6 Batt. Units. 24/6 + 1/- post.
Ditto for PP9 Batterles, 29/6 +

JI, post. 1, post. 2, 29, 0 + 1, post. 208 pf + 176 pt. 2,6. ditto with Trimmers. 9/6. 220 pf + 105 pf with concentric slow motion drive, 10/6. Single 885 pf. 7/6. Sub. min. 2ln. J.B. DILEMIN .0003 or .0005

mid., 8/- ea. MIN. Slide Type WAVE CHANGE SW. 1 × 2 2 p. 2 way. 2/6. 3 Way Push Button W/Change Sw. 3 Push Buttons engraved Long. Med., Off. 13 × 1. Mfrs. surplus

bgn., 56.
bgn., 56.
volume controls—Midget
Transistor type. 5K with Switch,
complete with edge Coutrol Knob,
ca. 4/9. Ditto less Switch, ca. 3/9.


PACKING AND CARRIAGE

416.1/-; 11b. 1/9; 31b. 3/-; 81b. 4/6. Send cash with order or pay C.O.D.



COMPONENT SPECIALISTS Established 1946

70 BRIGSTOCK ROAD, THORNTON HEATH, SURREY Tel.: THO, 2188. Hours 9 a.m. - 6 p.m. 1 p.m. Wednesdays



FLECTRONIC ORGAN

NOW ALSO AVAILABLE £105 IN PARTLY BUILT FORM

So easy to build, so delightful to play.

Suited to all types of music.

The Solette. Precision made, pre-tuned units come to you ready to assemble in only 20 hours. Self-contained amplifier and speakers; perfect tone and generous volume, full 5-octave organ keyboard. Five pitches plus solo and melodic bass. Transistorised, portable. Price £118 complete. (Terms if needed.) Details from:—

* Also two-manual and pedal organ kits up to £395.

in missigned in 2 MANUFACTURE OF A

DEPT WW2 CLARION WORKS, NAPIER ROAD, BROMLEY, KENT. RAVensbourne 2122 WW-132 FOR FURTHER DETAILS

OCCULLOCCORE DARCAINC

OSCILLOSCOPE BARGAII	15
Erskine Type 18 D.B.	£19
Mullard Li01/3 D.B.	£35
Cossor 1035 D.B.	£23
Cossor 1049 D.B.	£23
Solartron D.300	£20
Du Mont Type 208 (230 v.)	£15
Ou Mont Type 241 (115 v.)	£10
Cossor 1049 Mk. 4 D.B.	£50
Phillps S.B. Portable GM5659	£18
Cossor Portable D.B.1052	£25
Furzehill D.B. 1684D	£20
Furzehill D.B. D/100	£20
Industrial Electronics. Model 2000	£15
Plessey H F. Receiver. Type No. HFPRS1H Contains separate coils, crystals, own	
power unit, mechanical filter by Collins	
(alone cost £12). Rack mounting	£15
B.F.O. HOPG51. For above. Contains 2 crystals and thermostatically controlled	
oven and usual refinements	£10
Selector Unit. Type No. PF130HF for use with	
stabilised Power Pack, mains, Type No.	£10
P584, for use with above	£15
If all 4 units are purchased together, £40 only, plus postage.	
SPECIAL OFFER	
Receivers Type R1426, inc. carriage	£4

Trainer No. f Contamination Meters, inc. carr. £3

Sundry Instruments & Units

Marconi Noise Generator. TF987/1 (100

Electrolytic Capacitance Bridge, ZD00506. No. 2, Mk. 3 by British Physical Labs. New

kc/s to 100 mc/s.)

R.F. Capacitance Bridge by Electronic Tubes £18 Philips Valve Voltmeter. Types GM0010 and 6014. Philips Pulse Generator. Type GM2314. Bristol Dynomaster Recorder. 12in. chart, 25/0/25 millivolts, with amplifier. New condition £50 Cinatara Industrial Camera (400ft. complete with lens) £50 New Waterworth Hobart Micro Film Reader £15 Klystron Power Supply by Applied Electronics, Airmec etc. £15 Stabilised Power Units. Various outputs, from £8 4 inch Royce Furnace. 4 inch Sintering Furnace. 3 inch. Semi continuous Crystal Growing Oven, 1,0001b. pressure. Platignum liming with control panel. New Headphone and Mike Set in wooden box 14/- post paid 14/- post paid 14/- post paid 14/- post paid Carbon Mikes 6/- post paid.	£12 10	0
Philips Pulse Generator. Type GM2314. Bristol Oynomaster Recorder. 12in. chart, 25/0/25 millivolts, with amplifier. New condition	R.F. Capacitance Bridge by Electronic Tubes . &	18
Philips Pulse Generator. Type GM2314. Bristol Oynomaster Recorder. 12in. chart, 25/0/25 millivolts, with amplifier. New condition 250 Cinatara Industrial Camera (400ft. complete with lens) 250 New Waterworth Hobart Micro Film Reader 215 Klystron Power Supply by Applied Electronics, Airnec etc. 215 Stabilised Power Units. Various outputs, from 28 4 inch Royce Furnace. 4 inch Sintering Furnace. Vacuum Oven with pump, Penning gauge etc. Brass Melting Furnace. 3 inch. Semi continuous Crystal Growing Oven, 1,000lb. pressure. Platignum lining with control panel. New Headphone and Mike Set in wooden box 14/- postage paid Headphones for 10 set 14/- postage paid 14/- post paid. Carbon Mikes 6/- post paid. 6/- post paid.	Philips Valve Voltmeter. Types GM6010 and	
Bristol Dynomaster Recorder. 12fn. chart, 25/0/25 millivolts, with amplifier. New condition £50 Cinetara Industrial Camera (400ft. complete with lens) £50 New Waterworth Hobart Micro Film Reader £15 Klystron Power Supply by Applied Electronics, Airmec etc. £15 Stabilised Power Units. Various outputs, from £8 4 inch Royce Furnace. 4 inch Sintering Furnace. Vacuum Oven with pump, Penning gauge etc. Brass Melting Furnace. 3 inch. Semi continuous crystal Growing Oven 1,000lb. pressure. Platignumlining with control panel. New Headphone and Mike Set in wooden box 14/- postage paid Headphones for 10 set 14/- postage paid Headphones for 10 set 12/6 post paid. Carbon Mikes 6/- post paid. 6/- post paid.	6014.	
25/0/25 millivolts, with amplifier. New condition Cinetara Industrial Camera (400ft. complete with lens) New Waterworth Hobart Micro Film Reader Klystron Power Supply by Applied Electronics, Airmec etc. Stabilised Power Units. Various outputs, from £8 4 inch Royce Furnace. 4 inch Sintering Furnace. Vacuum Oven with pump, Penning gauge etc. Brass Melting Furnace. 3 inch. Semi continuous Crystal Growing Oven, 1,0001b, pressure. Platignum lining with control panel. New Headphone and Mike Set in wooden box 14/- postage paid Headphones for 10 set 12/6 post paid. Carbon Mikes 6/- post paid. 6/- post paid.	Philips Pulse Generator. Type GM2314.	
condition Cinetara Industrial Camera (400ft. complete with lens) New Waterworth Hobart Micro Film Reader Klystron Power Supply by Applied Electronics, Arimee etc. Stabilised Power Units. Various outputs, from 4 inch Royce Furnace. 4 inch Sintering Furnace. Vacuum Oven with pump, Penning gauge etc. Brass Melting Furnace. Syacide Townson Oven Mich Pump, Penning gauge etc. Brass Melting Furnace. Syacide Townson Oven Mich Pump, Penning gauge etc. Brass Melting Furnace. New Headphone and Mike Set in wooden box 14/- postage paid Headphones for 10 set New Headphones New Headphones 12/6 post paid. 12/6 post paid. 12/6 post paid.		
Cinetara Industrial Camera (400ft. complete with lens)		
with lens) New Waterworth Hobart Micro Film Reader Klystron Power Supply by Applied Electronics, Airmec etc. Stabilised Power Units. Various outputs, from 4 inch Royce Furnace. 4 inch Sintering Furnace. Vacuum Oven with pump, Penning gauge etc. Brass Melting Furnace. 3 inch. Semi continuous Crystal Growing Oven, 1,0001b, pressure. Platignum lining with control panel. New Headphone and Mike Set in wooden box 14/- postage paid Headphones for 10 set New Headphones 12/6 post paid. 6/- post paid. 6/- post paid.		υc
New Waterworth Hobart Micro Film Reader \$15 Klystron Power Supply by Applied Electronics, Airmee etc. \$15 Stabilised Power Units. Various outputs, from \$25 4 inch Royce Furnace. 4 inch Sintering Furnace. Vacuum Oven with pump, Penning gauge etc. Brass Melting Furnace. 3 inch. Semi continuous Crystal Growing Oven, 1,000lb. pressure. Platignum lining with control panel. New Headphone and Mike Set in wooden box \$14/- postage paid Headphones for 10 set \$14/- post paid. \$12/6 post paid. \$12/6 post paid. \$12/- post		50
Klystron Power Supply by Applied Electronics, Airmee etc. Stabilised Power Units. Various outputs, from £8 4 inch Royce Furnace. 4 inch Sintering Furnace. Vacuum Oven with pump, Penning gauge etc. Brass Melting Furnace. 3 inch. Semi continuous Crystal Growing Oven, 1,000lb. pressure. Platignum lining with control panel. New Headphone and Mike Set in wooden box 14/- postage paid Headphones for 10 set 14/- post paid. New Headphones 6/- post paid. 12/6 post paid. 6/- post paid.		
Airmee etc. Stabilised Power Units. Various outputs, from £8 4 inch Royce Furnace. 4 inch Sintering Furnace. Vacuum Oven with pump, Penning gauge etc. Brass Melting Furnace. 3 inch. Semi continuous Crystal Growing Oven, 1,000lb. pressure. Platignum lining with control panel. New Headphone and Mike Set in wooden box 14/- postage paid Headphones for 10 set New Headphones Carbon Mikes 6/- post paid. 6/- post paid.		13
Stabilised Power Units. Various outputs, from £8 4 inch Royce Furnace. 4 inch Sintering Furnace. Vacuum Oven with pump, Penning gauge etc. Brass Melting Furnace. 3 inch. Semi continuous Crystal Growing Oven, 1,000lb. pressure. Platignum- lining with control panel. New Headphone and Mike Set in wooden box 14/- postage paid Headphones for 10 set New Headphones Carbon Mikes 12/6 post paid. 6/- post paid.		15
4 inch Royce Furnace. 4 inch Sintering Furnace. Vacuum Oven with pump, Penning gauge etc. Brass Melting Furnace. 3 inch. Semi continuous Crystal Growing Oven, 1,000lb. pressure. Platignum- lining with control panel. New Headphone and Mike Set in wooden box 14/- postage paid Headphones for 10 set New Headphones Headphones Carbon Mikes 12/6 post paid. 6/- post paid.		
4 inch Sintering Furnace. Vacuum Oven with pump, Penning gauge etc. Brass Melting Furnace. 3 inch. Semi continuous Crystal Growing Oven, 1,0001b. pressure. Platignum- lining with control panel. New Headphone and Mike Set in wooden box 14/- postage paid Headphones for 10 set New Headphones 14/- post paid 12/6 post paid. Carbon Mikes 6/- post paid.	an are	
Vacuum Oven with pump, Penning gauge etc. Brass Melting Furnace. 3 inch. Semi continuous Crystal Growing Oven, 1,000lb. pressure. Platignum lining with control panel. New Headphone and Mike Set in wooden box 14/- postage paid Headphones for 10 set New Headphones Carbon Mikes 12/6 post paid. 6/- post paid.		
Brass Melting Furnace. 3 inch. Semi continuous Crystal Growing Oven, 1,000lb. pressure. Platignum lining with control panel. New Headphone and Mike Set in wooden box 14/- postage paid 14/- post paid New Headphones 12/6 post paid. Carbon Mikes 6/- post paid.		
lining with control panel. New Headphone and Mike Set in wooden box 14/- postage paid Headphones for 10 set New Headphones 12/6 post paid. 6/- post paid. 6/- post paid.	Brass Melting Furnace. 3 inch. Semi continuo	118
New Headphone and Mike Set in wooden box 14/- postage paid 14/- post paid 14/- post paid 12/6 post paid. Carbon Mikes 6/- post paid.		m.
Headphones for 10 set 14/- postage paid New Headphones 12/6 post paid. Carbon Mikes 6/- post paid.	lining with control panel.	
Headphones for 10 set 14/- postage paid New Headphones 12/6 post paid. Carbon Mikes 6/- post paid.	New Headphone and Mike Set in wooden bo	xc
New Headphones 12/6 post paid. Carbon Mikes 6/- post paid.	14/- postage pa	id
Carbon Mikes 6/- post paid.		
The state of the part part part		
	The state of the part part part part part part part part	

MAC LTD.

38 MEADOW LANE, LEEDS. Tel.: 26026 Or Works: TROY ROAD, MORLEY. Tel.: 2334

SPECIAL ITEMS

New Redifon V.H.F. Amplifier. Type GA303 with 50 watt F.M. Pye Driver Unit. Output 1 KW over frequency range 70/88 Mc/s. Switching arrangements provide for either 'Local' or 'Remote.' Off/standby/on switching and for low power operation, giving approx. 350 watts output. Of recent manufacture this equipment has been designed to achieve a very high degree of reliability and complies with full tropical specification. All components are generously rated and with the exception of that for the power amplifier, all H.T. supplies are provided by Selenium Rectifiers. The amplifier can therefore be left unattended for long periods.

Philips H.F. Induction Heating Generator. Complete with control unit. Type No. F13/1, 350 Kc/s, 6 KW output, also 10 KW output.

G.E.C. H.F. Induction Heating Generator. 25 KW output.

SUNDRIES

Aerial Tuning Units, 4 switched frequencies 1-2.2. 2-3.5, 3.5-6, 6-10 Mc/s. 16/- post free 19 Set Variometers 16/- post free 19 Set Amplifiers Type 2 with 12 v. P.U., 2 x 807 output £4; or 4 x 807 output £5 post free.

VARIOUS RECEIVERS

AR88's, R107, CR300, CR200, PCR1. \ HF Mobile Receivers by Marconi. VHF Mobile Receivers by Pve.

A. C. SOLENOID TYPE SAM



Now fitted with stainless steel guides—six times the life.

Continuous 14 oz. at 3in. Instantaneous to 51 lb.

Larger and smaller sizes. available

Also Transformers to 8kVA 3-phase.

KNAPPS LANE, CLAY HILL, BRISTOL 5 Phone 65/7228/9

WW-133 FOR FURTHER DETAILS

DO YOU STILL USE A HAMMER AND CHISEL TO CUT A SQUARE IN SHEET METAL?

Don't any more

We have a Hand-operated Tool now to cut any straight sided shape. Square R/Angles slots for Louvres. All you do is simply mark out your shape and follow the lines. You can also convert the Tool to a Punch-Forming and Rivetting Tool.

NO DISTORTION OF METAL ON EITHER SIDE OF CUT

Also a number of Bench Type folding machines
EXPORT ORDERS DESPATCHED IMMEDIATELY

AVONLEA TOOLS. WOODEND MILL, MOSSLEY, LANCASHIRE. **MOSSLEY 2687**

WW-134 FOR FURTHER DETAILS

ENORMOUS PURCHASE GUARAN-APPROX. HALF PRICE. WORLD FAMOUS MAKE

TAPE

We offer you fully tensiled polyester/mylar and P.V.O. tapes of identical quality hi-fi, wide range recording characteristics as top grade tapes. Quality control manufacture. They are truly worth a few more coppers than acetate, sub-standard, jointed or cheap imports. TRY ONE AND PROVE TT YOURSELF.

Postage 1/- reel. Post Free less 5% on three reels. Quantity and Trade enquiries invited. NOTE. Large tape stocks at all branches.

MAINS TRANSFORMERS

All with 6.3 v. windings, high quality 200/ 250 v. 60 mA. 350-0-350 v. 80.mA. 25/-350-0-350 v. 120 mA. 37/6 Transistorised Demonstration



15 Watt TUNER KIT

AMPLIFIER

14 TRANSISTOR

consisting of FMT41 tuner and the
excellent Sinclair Z12 (built) together
with complete integrated control.
Kit consisting complete vol. on/off,
treble and bass, component sets with
complete connecting instructions and
circuits haters was in sreble and bass, component sets with complete connecting instructions and circuits, battery version

£13.19.0

or complete with AC mains power pack £17.18.6. STEREO VERSION with 2 Z112 amplifiers £18.10.0. A.C. STEREO £22.10.0.

This beautifully compact 6 transistor machine (size 6×4×2in.) will give quieter, more interference tree reception. Months of use from a standard 9 volt battery Months of use from a standard 9 volt battery or its small power requirements can be drawn from any amplifier. Low noise frequency changer with smooth 2 gang tuning leeding no less than three L.F. stages coupled to a doubled-tuned discriminator terminating in an L.F. stage giving ample output for all quality amplifiers.

CALLERS WELCOME

avoid disappointment

ER NOW £8-1

GARRARD All Factory Fresh. All with cartridge. EV26 Ceranic Stereo cartridge fitted to any deck for 15/- extra. Model 50 ... Model 1,000 Model 2,000 Model 3,000 AT60 ... A70 ... LAB80 ... B.S.R. BARGAINS 89/-99/-£5.10.0 UA16..... UA25 SUPERSLIM ... CARTRIDGES G.C.2. Garrard Mono
EV26 Garrard Stereo Ceranic
EUPHONIC SUPER Ceranic
Stereo Diamond 100mV Stereo Diamond 10 Output DECCA DERAM Stereo

LATEST

TRANS/CEIVERS

The very latest filtver/Black finish. They give an excellent performance with reliability, long telescopic aerial, crystal controlled. Note a licence is required to transmit. They compare with much dearer nodels. 2/6 p. a.p. 26/19/-These cannot be operated in U.K.

CALLERS. Wide range of Hi-Fi equipment available at all branches. WE OFFER-PACKAGE-DEAL DISCOUNTS.

BARGAIN PARCELS

BARUAIN PARULLS
Including variable condensers, i.f. coils, loudspeaker plugs/sockets, knobe, pots, condensers, realstors, nuts, bolts, cablact fittings, switches, transformer choke, rectifier, ransistors at a small fraction of list value. Due to heavy demand we are now packing them in several slzes—TRY ONE.

3 lbs. (post 3-) 9-7 lbs. (post 5/-) 17/6

4 lbs. (post 6/-) 29/-4 lbs. (post 6/-) 29/-7

AM/FM 9 TRANSISTOR

Portable receivers. Due to enormous purchase we can offer these black's sath chrome receivers normally approx. 15 gna. covering full medium wave and F.M. bands. Built-in aerials, medium size. with 9½ Gns. batt.

ALL BRANCHES have a wide range of transistor sets from 55/- to £70.

ELPICO MONO PRE-AMPS

Latest black/satin chro

TRANSISTORS Guaranteed Top Quality Mullard Matched Output Kits 0C81D and 2-0C81. 9/6 R.F. Kits 0C44, 0C45 (2) 3 9/6 translators.

GERMANIUM DIODES

General Purpose miniature de-tector A.V.C. etc. 6/6 doz. Gold Bonded highest quality, Individually tested 9/6 doz. 1/-

SILICON RECTIFIERS

Guaranteed performance. Top makes. Tested 250 v. working. 120 ma. (3 for 6/6)

7/6 (3 for 19/6) 50 TAG STRIPS 7/6

Mixed sizes 2 to 15 way.

HEAVY DUTY 14/20 watt AMPLIFIER KITS

Famous make consisting integrated controls highflow gain preamp stages feeding ELA Fush Full Output, C core transformers, complete with instructions down to the last bott. current model at fraction 8½ Gns.

SP25 ON PLINTH

OPERATION

BATTERY OR MAINS

Latest Garrard quality single player on Garrard matching plinth, factory fresh, unusual value at 11½ Gns.

NEW!

STABILISED TRANSIS-TOR POWER PACKS

Adjustable 9 v. or 12 v. 1 amp. ripple and voltage stabilised. 2 transistors, 2 new dlodes, high quality unusual value, satisfaction guaranteed. 79/=

TAPE RECORDERS

BULK PURCHASE

Send S.A.E. for list of first class Tape Recorders by famous manufacturer. Recent and current models at truly un-repeatable prices.

2 speed full size mains portable, normally 28 gns. 16 Gns.

Transistorised stereo professional quality machine, 3 speed, 4 track with 2 speakers and 2 microphones. Listed at 288/5/-. 39 Gns. etc., etc.

. 9u - annua annua annua annua - on F.M. MICS.

Dynamic microphone feeding transistor F.M. transmitter tuneable approx. 90-105 m/cs., complete in miniature case with P.F.3 battery, really excellent range £4/19/-

5in. high COMPLIANCE SPEAKER UNITS

As used in expensive bookshelf units, 8 and 8 watts peak high Flux, wide full range response truly unusual value at 49/-

AUTO R./P. KITS

B.S.R. UA14 Autochanger, 2 valve mains amplifier (bullt) high flux speaker in modern portable 2-tone cabinet, value bullt, 15 gms. 9½ Gns. Special limited kit price 9½ Gns.

25 ELECTROLYTICS

Assorted 2 to 500 mfd. 6 to 400. 9/6 volt. LIST VALUE OVER £5.

VALUE IN VALVES

GUARANTEED 3 MONTHS BY RETURN OF POST

Satisfaction or Money Back Guarantee on goods if returned unused within 14 days ALL VALVES ARE NEW UNLESS OTHERWISE INFORMED. FREE TRANSIT INSURANCE POSTAGE 1 valve 9d., 2-11 6d. per valve. Free over 12. 0/9 STROT 0/8 20P4 17/9 FCC88 9/8 GZS4 10/8 SP81 9/9

	1L4	2/3	BESGI		SUP4	11/10	ECC88		0204		pror	218
	1R5	4/9	6L1		25L6G7		ECF80	7/9		12/-		7/-
ŀ	1\$4	49	6L6G		25Z4G	7/-		7/6		5/9		7/8
	1S5.	4/6	6L18	7/9	30F5	9 -		10/			U25	9/6
	1T4	3/	6LD20		30FL1		ECH35		KT88		U26	9/6
	2D21	5/6	6P25	12/-	30L15	11/6	ECH42		KTW6		U35	12/6
	3A5	6/-	6P28		30P4	11/6	ECH81		KTW6		U37	11/-
	3Q4	5/3	6Q7G	7/-	30P12	9			KTZ63		U107	12/6
	5U4G	6/	6Q7GT		30PL1	11/-		5/9			U191	12/6
	5Y3GT	6/6	6SL7GT		35A5		ECL82	7/6			U281	9/6
ı	5Z4G	6/9	6SN7GT		35L6GT		ECL83	10/6			U282	15/-
ı	5Z4GT	9/6	6U4GT	9/6	35W4	6/6	ECL86	9/6	N108		U329	8/6
	6/30L2	9/6	6V6G		35Z4G7		EF36	4/9			U801	19/-
	6A8G	7/6	6V6GT	6/9	30L6GT		EF39	7/+	PC97		UABC8	
	6AK5	4/9	6X4	4/6	80		EF40	10/-			UAF42	7/9
l	6AQ5	5/	6X5G		185BTA			9/-			UB41	6/6
9	6AT6	5/-	6X5GT	6/9	807	9/6	EF50	3/3	PCC88		UBC41	8/9
1	6BA6	5/6	7B6	11/6	955		EF80	4/3			UBC81	6/9
1	6BE6	5/6	7B7		956		EF85		PCC189		UBF80	7/6
}	6BH6	6/6			AZ31		EF86	7/6	PCF80		UBF89	7/6
ĺ	6BJ6	7/-	7C6		CBL31		EF89	6/6	PCF82		UBL21	10/9
L	6BR7	9/6	7H7		DAF96		EF91		PCF86		UC92	6/9
	6BW6	7/6	787		DF96		EF183		PCL82		UCC85	7/3
ļ	6BW7	5/-	7Y4		DK92		EF184		PCL83		UCF80	8/6
	6C4	3/-	10C1		DL96		EF32		PCL84		UCH21	
	6C5	5/6	10C2		DL92		EL33	12/-	PCL85		UCH42	8/6
	6C6	4/-	10F1		DL94		EL34	11/6	PCL86		UCH81	7/-
	6C9	11/-	10LD11				EL35	8/-			UCL82	8/-
	6CD6G	17/-	10P13		EABC8			15/-	PL36		UCL83	10/6
	6D6	4/-	10P14		EAF41		EL41	9/9			UF41	9/-
	6F1	6/6	12AT7		EB41		EL42		PL81		UF42	6/9
	6F6G	5/-	12AU7		EB92		EL84		PL82		UF85	7/6
1	6F13	4.6	12AX7		EBC33		EM80	7/-			UF89	6/9
	6F14	7/6	12J7GT		EBC41		EM81	7/6	PL84		UL41	10/-
	6F15	9/6	12K7GT		EBC91		EM84		PY31		UL44	14/-
	6F23	8/-	12K8GT		EBF80		E¥51	7/6			UL46	10/6
	6J5G	4/-	12Q7GT		EBF89		EY86	7/3	PY33		UL84	6/8
	6J5GT	6/6	1457		EBL21				PY80		UM80	9/6
	6J6	3/3	19AQ5		ECC40		EZ40				UY21	8/9
	6J7G	5/6	20D1		ECC81 ECC82		EZ41	8/6			UY41	7/-
	6J7GT	9/6	20F2				EZ80		PY83		UY85	5/6
	6K7G 6K7GT	2/8	20L1 20P1		ECC83		EZ81		PY88		VR105 VR150	5/-
		5/9					FC4	8/-				5/-
۱	6K8G	5/9	20P3	8/01	ECC85	9/9 [GZ32	19/8	PZ30	8/6	X66	7/9

STEREO PORTABLE CABINETS

CABINETS

Latest black and silver metal finish.
Consisting of centre cabinet size
16 in. x 13in. x 8in. deep with lift up
lid together with two 10 x 6 speaker
cabinets which cilp on ends of main
cabinet size 4jin. x 13in. x 8in. making
overal size of 26 jin. x 13in. x 8in.
High quality chrome fittings.
Will take almost any autochanger or
tape deck. Approx.
half price at
Ditto. but less chrome.

Ditto, but less chrome, takes 7×4 speaker £2/19/9 MONO PORTABLE CABINETS.
B.S.R. tape deck or single record player, new, attractive finish, half price.

19/6 finish, half price.

AUTOCHANGE PORTABLE CABINETS. As used on 18 gms. record
player. Due to fortunate purchase we
offer complete with motor
board and all fittings at only

49/-

PLEASE NOTE. A wide range of cabinets to callers at all branches.

100 HI-STABS 9/6 1% to 5% 100Ω to 5 mΩ. CO-AX, low loss, 6d. yd. 25 yds. 11/6, 50 yds. 22/-; 100 yds. 42/6. Plugs1/3.

100 RESISTORS 6/6 SIZES 4-3 watt. MICROPHONE CABLE. Highest quality, black, grey, white, 9d. per

100 CONDENSERS 9/6 Miniature Ceramic, Silver, Mica, etc. 3pF to 5µF. LIST VALUE OVER £4.

25 POTENTIOMETERS

Including with switch, long and short spindle, pre-sets, log and lin. unused. lk-2mΩ. List VALUE APPROX. £4.

CONNECTING WIRE

P.V.C. Bright Colours. Five 4/-CALLERS. A very wide range of electronic components await you at all branches. Your enquiries welcomed.

ers, Truvox, Ferrograph, Wharfedale, etc.

Stockists of Leak, Quad, Chapman, Goodman, Armstrong, Trip. Post: 1 lb. 1/5, 11 lb. 2/6, 2 lb. 2/9, 4 lb. 3/3, 6 lb. 4/-, 14 lb. 5/6. SPECIAL OFFERS to callers--at all branches

All Mail Orders to Brighton please

All Mail Orders to Brighton please

LONDON 10 Tottenham Court Road, W.1.

BRIGHTON Park Crescent Place

PORTSMOUTH 350-352 Fratton Road Tel. 22034

SOUTHAMPTON 72 East Street Tel. 25851

WORTHING 132 Montague Street

Incorporating ECL86s and duty,

transforme put 4 watts pe channel. Fu tone and volume controls. Absolutely complete.

main

2-VALVE AUDIO AMPLIFIER MODEL HA34



Designed for Hi-Fi reproduction of records. A.C. mains operation. Ready built on plated heavy gauge metal chussis, size 71in. w. x. 4in. d. x. 41in. h. Incorporates ECCS3, ELS3. E.ZS9. valves. Heavy duty, double wound mains transformer and output transformer matched for 3 ohm speaker, separate base, treble extended for remote mounting of controls. The state of them complete with knobs, valves, etc., wreat and tested for only £415i-. P. R. P. 67-0R. 2 MPLIFIER MIT

only £4/5/-. P. & P. 6/-.

HSL "FOUR" AMPLIFIER KIT

3-VALVE, 4 WATT UBING ECCS3, ELS4, EZS0 VALVES for A.C. mains 200/240v.

Special features include: Heavy duty double-wound mains transformer with electrostatic screen, & Separate bass, treble and volume controls, giving fully varishle bonot and cut whe minimum insertion loss & Heavy negative feedback loop over 2 stages ensures high attitude for use with guilar, microphone or record place. & Provision for 'emode mounting of controls of direct on chassa. & All this builds on to a chassles size only 74 in. wide and the provision for 'emode mounting of controls of direct on chassa. & All this builds on to a chassles size only 74 in. wide and seven we will be sufficient to the summary of the summary

but amploys entirely different and advanced circuity.

QUALITY RECORD PLAYER AMPLIFIER
A top-quality record player amplifier. This amplifier (which was used in a 29 gan, record player) employs heavy duty double wound pains and amplifier of the propose heavy duty double wound pains and amplifier controls. Complete with output transformer matched for 3 ohm speaker. Size 71n. w. × 24 in. d. × 54 in. b. Ravily built and teatled. PRICE 69/6. P. & P. 4/9. ALSO AVAILABLE mounted on board with output transformer and 6 in. speaker ready to it into cabinet below. PRICE 89/6. P. & P. 5/9.

OUTSIZE ROUGARD P. P. G. GABLEW.

QUALITY PORTABLE R/P CABINET
Uncut inotor board. Will take above amplifier and B.S.R.
or GARRARD Autochanger or Single Record Player Unit.
Size 18x14x8jin. PRICE £3/9/6. Carr. 7/6.

BARGAIN PRICE ONLY 24/19/6.
P. & P. 6/6.
SUPER DE LUXE version of above incorporating ECL86 valves.
separate bass, treble and balanced controls. Controls and full
negative feedback. 8 Gns. P. & P. 6/6.

HIGH GAIN 4-TRANSISTOR PRINTED CIRCUIT

AMPLIFIER KIT Type TA1

Peak output in excess of 14 wats. • All standard British
components. • Built standard British
components. • Description of the standard British
components. • Description of the standard British
components. • Output
transformer tapped for S ohm and 15 ohm speakers. • Output
transformer tapped for S ohm and 15 ohm speakers. • Transistor (GET 114 or Bl Mullard Oc81D and matched plar of Oc81
o/p). • 9 volt opeation. • Everything supplied, wire, battery,
clips, solder, etc. • Comprehensive casy to follow instructions and circuit diagram 1/6 (Free with Kit). All parts sold
separately. • SPECIAL PRICE 45/2. • P. • P. 3/- Also ready
built and tested 52/6. P. • P. 3/- A pair of TA1s are ideal for
sterce.



ANOTHER HARVERSON SCOOP! FM AM TUNER HEAD Beautifully designed and precision ungineered by Domer and Wadsworth, who supplied roady fitted for AM connection. Prealigned FM section covers 86—102 Mc/s. I. P. output 10.7 Mc/s. Complete with BOOS (6L12) valve and full circuit diagram of tuner head. Another special bulk purchase enables us to offer these at 27/6, each. P. & P. 3/-. Victorial Control of the control

mached Pair all/FM I.F.s. Comprising 1st I.F. and 2nd I.F. discriminator. (465 kc/s / 10.7 Mc/s). Size lin. × 1/in. × 2/in. high. Will match above tuner head. 11/- pair. P. & P. 2/-.

10/14.WATT HI-FI AMPLIFIER KIT

A stylishly finished mon-aural amplifier with an output of 14 watts from 2 EL84s in push-pull Super reproduction of both music and speech, with negligible hum. Separate inputs for mike and announcements output transformer to match 3-15Ω speaker and 2 independent vol-



and 2 independent volume outcols, and separate bass and treble controls are provided giving good lift and cut. Valve line-up: 2 ELS4s, ECC3, EFS6, and EZ80 rectiler. Simple instruction booklet 1/6 (Pree with parts). All parts sold separately. ORLY -27/9/6. P. & P. 8/6. Also available ready built and tested complete with standard input sockets, £9/5. P. & P. 8/6.

4-SPEED PLAYER UNIT BARGAINS All brand new in maker's original packing. SINGLE PLAYERS. Carr. 5/6 on each.

BIRE 8571 OF CRIT DE SEPRICE WHILE SECRET REAL RE LEVE CARRIES B.S. R. MONARDECK (Single speed) 32in. per sec., simple control uses 57in. spaols. 26/15/-, pius 7/6 carr. and ins. Tapes extra. ACOS CEXSTAL MIKES. High imp. For deck or band use. High sensitivity. 13/6. F. & P. 1/6. TELCRYSTAL STICK MIKE. List 45/-. Our price 16/6. P. & P. 1/6. QUALITY PORTABLE TAPE RECORDER CASE. Brand new. Beautifully made. Few only at 49/6. P. & P. 5/-.

WELL-KNOWN MAKER'S SURPLUS!

WELL-KNOWN MAKER'S SURPLUS!

ONE TRANSISTOR PRE-AMP

Sultable for use with Medium or High Impedance mikes, guitars, gram, pick-ups, tupe sleeks, etc.; for operation from 200/300 volt H.T. rail or 9-volt battery. Gain approx. 14: 1. Pully isolated input by Mi-Metal screened transformer. Size 47in. × Iin. × Iin. Ready built complete with full circuit diagram and instructions. ONLY 15/- Post free.

Open all day Saturday Early closing Wed. I p.m.

A few minutes from South Wimbledon Tube Station.

HARVERSON SURPLUS CO. LTD.

170 HIGH ST., MERTON, LONDON, S.W.19 CHERTYWOOD 3985

(Please write clearly)

PLEASE NOTE: P. & P. CHARGES QUOTED APPLY TO U.K. ONLY. P. & P. ON OVERSEAS ORDERS CHARGED EXTRA.

Wilkinsons FOR RELAYS



COMPETITIVE PRICES—VARIOUS CONTACTS DUST COVERS—QUOTATIONS BY RETURN

LARGE STOCKS HELD OF MINIATURE SEALED RELAYS INCLUDING HIGH SPEED ERICSSON G.E.C. — SIEMENS S.T.C. E.M.I. BEST MAKES 25,000 IN STOCK TYPES — DETAILED ON REQUEST LIST - 150

HEAVY DUTY TRANSFORMER. Double wound. Input 209/250 v. Output 90/120 v. 14 amp., £15. MAINS TRANSFORMERS. Output 28/37 v. 3 amps. 42/6. Rectifier for 24 v. D.C. 27/6. Post 7/6. MAINS TRANSFORMER. Output 300-0-300 voits, 250 mA., 0.3 voits, 9 amps. 25/-. Post 6/-. AUTO TRANSFORMERS by S.T.C. Totally enclosed Corpor type 110/250 voits. \$4 tempings. 50 cycles.

C-core type, 110/250 volts, 8 tappings. 50 cycles. 1,000 watts. Size 6½ × 5½ × 5½in., £4. Post 10/6.

SMALL MAGNETIC COUNTERS 3½ × 1in., 10 second with 4 The OOO following D.C. voltages are available, 6 v., 35/-

50 v., or 100v.

YEEDER-ROOT MAGNETIC COUNTERS WITH ZERO
RESET 800 COUNTS PER MINUTE, COUNTING TO
999,999. 230 voits A.C. or 110 v. D.C. 65/-. Post 3/-.
MULTICORE 5-CORE SOLDER on 1 1b. reels, containing 182ft. of 18 SWG 80/40. The cheapest way to buy
solder. Price 15/- per reel, post 2/6, or 5 reels post free,
FUSE HOLDERS 1356. 1 hole fixing, 30/- doz.
SLYDLOK FUSES. 80 amp. with studs, 30/- doz.

POTENTIOMETERS, WIREWOUND AND CARBON including Subminiature. Sealed and Precision types. RESISTORS WIREWOUND AND HIGH STABILITY CARBON inc. Eric 109, 108 and 100, ex stock in CARBON inc. Erie 109, 108 and 100, cx stock in quantity. Write or phone your requirements.

HAIR HYGROMETER. 4in. round, by Negretti & Zambra, scaled 0/100 reading relative percentage lumidity, 65/s. Post 3/s.

EQUIPMENT RACKS 5ts. high, £5 & POST OFFICE STANDARD. 6tt. high with U-channel sides drilled for 19in. panels, heavy angle base £7/10/-. Cgc. 20/-.



BANK OF 5 SWITCHES in strong Bakelite case. Made for aircraft use

SPECIAL 10/6 P.&P.



PORTABLE VOLTMETERS 0/160 Moving Iron AC/DC. 8in. mirror scale, in polished wood case 99/6. Post 6/-. Resistor to double the range 2/6. Post 6/-. Resistor to double the range 2/6. VOLTMETERS with 2 adjustable alarm contacts, scale 55 to 65 v. M.C. 9in. Projection type 150/-. PORTABLE AMMETERS, 0/3 A.C./D.C.3in. 35/-. Post 3/-. AVOMETERS. Model 7, 213/10/-. Post 7/-. FREQUENCY METERS. 45-55 cycles per second, 230 volt: 6in. dia. Flush Round. Brand new, £10/10/-.

230 volt: 6in. dia. Flush Round. Brand new, £10/10/-AVOMETER POWER FACTOR WATTAGE UNIT £7.

WILKINSON (CROYDON) LTD. LONGLEY HOUSE LONGLEY RD. CROYDON SURREY









MULTIMINOR MK. IV

REPAIR SERVICE 7-14 DAYS

We specialise in repair, calibration and conversion of all types of instruments, industrial and precision grade to BSS.89.

Release notes and certificates of accuracy on request.

Suppliers of Elliott, Cambridge and Pye instruments.

LEDON INSTRUMENTS LTD

76-78 DEPTFORD HIGH STREET, LONDON, S.E.8

TEL.: TIDeway 2689

CONTRACTOR TO H.M. GOVT E.I.D. & G.P.O. APPROVED WW-135 FOR FURTHER DETAILS

TR 50 XM TRANSMITTER/RECEIVER INSTALLATIONS

Now available for prompt de-livery to Foreign Governments.

50 w. Output on phone or CW. 1.5-12 mc/s. Choice of five crystal control positions and exceptionally reliable master oscillator.

RECEIVER:

High class superhet, same frequencies as transmitter.



170, GOLDHAWK RD., W.12 SHEpherd's Bush 0899

BENTLEY ACOUSTIC CORPORATION LTD.

38 CHALCOT ROAD, CHALK FARM, LONDON, N.W.1
THE VALVE SPECIALISTS
Telephone PRIMROSE 9090 47 NORFOLK ROAD, LITTLEHAMPTON, SUSSEX. Littlehampton 2043

Please forward all mail orders to Littlehampton ALL GOODS LISTED BELOW IN STOCK

	ALL GO	ODS LISTED	BELOVA IN	STOCK	
OA2 5/9	10C1 12/6	DF96 6/6	EL86 7/3	PY88 7/3	MIDGET
OB2 6/-	10C2 12/-	DF97 10/-	EL91 2/6	PY88 7/3 PY800 5/9	SILICON
OZ4GT 4/3	10D2 11/8	DH76 3/6	EL95 5/-	PY801 6/8	RECTI-
1A5 5/-	10F1 9/9	DK40 15/8	ELL80 14/-	QP21 5/	FIERS
1A7GT 7/- 1C5 4/9	10F9 9/- 10F18 7/9	DK91 4/- DK92 8/-	EL822 22/6 EM71 14/-	QQV03/10 30/-	Type BY100
1D5 6/6	10P13 12/-	DK96 7/6	EM80 6/-	OV04/7 7/-	Output
1D6 9/6	10P14 13/-	DL94 5/-	EM81 7/-	R10 15/-	250 v. at 1
1H5GT 6/9	12A6 2/3	DL96 6/9	EM84 5/9	R16 34/11	amp.
1L4 2/3	12AC6 8/6	DL810 10/6	EM85 12/-	R18 9/6	No larger
1LD5 4/-	12AD6 9/6	DM70 5/- DM71 9/9	EM87 6/6 EY51 5/6	R19 6/9 RK34 7/6	than a shirt
1LN5 4/6 1N5GT 7/6	12AE6 8/- 12AT6 4/6	DY86 6/2	EY51 5/6 EY81 7/3	RK34 7/8 8P61 2/-	6/6 each
184 5/-	12AT7 3/6	DY87 6/9	EV83 9/3	T41 9/-	TRAN-
1T4 2/6	12AU7 4/6	E80F 24/-	EY84 9/6	TDD4 7/6	SISTORS
1U4 5/6	12AX7 4/6	E80CC 33/-	EY86 5/9	TH233 6/9	AND
1U5 5/3	12AU6 5/9	E83F 24/- E88CC 12/-	EY87 6/6 EY88 8/9	TP22 5/-	DIODES
2D21 5/6 2X2 3/-	12AV6 5/9 12BA6 5/3	E180CC 8/-	EY88 8/9 EY91 3/-	TP25 5/- TP2620 7/6	AA129 4/6 AC107 14/6
3A4 3/9	12BE6 4/9	E180F 17/6	EZ40 5/6	TY86F11/10	AC113 8/-
3A5 8/-	12BH7 6/-	EA50 1/6	EZ41 6/3	U12/14 7/6	AC127 9/6
3A5 8/- 3B7 5/-	12E1 16/9	EA76 6/9	EZ41 6/3 EZ80 3/9	U16 15/-	AC154 8/-
3D6 3/9	12J7GT 7 3	EABC80 5/9	EZ81 4/3	U18/20 6/6	AD140 19/-
3Q4 5/3	12K5 10/- 12K7GT 3/6	EAC91 3/3 EAF42 7/6	FC4 8'9 GZ33 12/6	U19 48/6 U22 5/9	AD149 17/6 AF102 27/8
3Q5GT 6/6 384 4/3	12K7GT 3/6 12K8GT 8/6	EB34 1/-	GZ34 10/-	U22 5/9 U25 11/-	AF102 27/8 AF114 11/-
5R4GY 8/6	1207GT 3/6	EB41 4/9	GZ37 14/6	U26 8/6	AF115 10/8
5U4G 4/9	128A7GT6/9	EB91 2/3	HABC80 9/3	U31 6/6	AF116 10/-
5V4G 8/-	128C7 4/-	EBC33 6/-	HL41DD	U33 13/6	AF117 5/6
5Y3GT 4/9	128K7 3/-	EBC41 6/6	19/6	U35 16/6	AF118 20/-
5Z3 6/6 5Z4G 7/6	128Q7GT8/- 13D3 9/-	EBC81 6/3 EBF80 5/9	HL42DD 19/6	U37 34/11 U45 15/6	AF124 11/- AF125 10/6
5Z4G 7/6 6A8G 5/9	14H7 9/6	EBF83 7/3	HN309 26/-	U76 4/6	AF126 10/6
6AG5 2/6	1487 19/6	EBF89 5/9	HVR2 89	U101 19/6	AF127 8/6
6AG7 5/9	19AQ5 7/3	EBL21 10/3	HVR2A 8/9	U191 10/6	ATR130 97/8
6AK5 4/9	20D1 10/-	EC52 4/3	KT38C 6/-	1/281 8/9	AF186 27/6
6AM4 16/6	20D4 20/5 20F2 11/6	EC54 6/- EC91 4/-	KT36 29/1 KT41 19/6	U282 12/3 U301 12/6	AFZ12 23/6 BYZ13 11/6
6AQ5 4/9 6AT6 4/-	20F2 11/6 20L1 14/-	EC92 6/6	KT44 5/-	U329 9/-	BYZ13 11/6 CG12E 5/6
6AU6 5/9	20P1 17/6	ECC31 15/6	KT61 6/9	U403 9/9	MAT100 7/9
6AV6 5/6	20P3 16/-	ECC32 4/6	· KT63 3/9	U404 6/-	MAT101 8/6
6B8G 2/6	20P4 16/-	ECC33 29/1	KT66 12/3	U801 18/-	MAT120 7/9
6BA6 4/6	2015 16/-	ECC34 29/6	KT88 28/-	U4020 6/8	MAT121 3/6
6BE6 4/3 6BH6 5/3	25A6G 7/6 25L6 4/9	ECC35 4/9 ECC40 10/-	KTW61 4/9 KTW62 5/6	UABC80 5/- UAF42 7/9	OA5 5/6 OA10 6/6
6BJ6 5/6	25Z4G 6/6	ECC81 3/6	KTW63 5/8	UB41 10/6	OA70 3/-
6BQ7A 7/8	25Z6GT 8/-	ECC82 4/8	MHLD612/6	UBC41 6/6	OA73 3/-
6BR7 8/3	30C1 6/6	ECC83 4/6	MU14 4/6	UBC81 3/6	OA79 3/-
6BR8 8/-	30C15 10/6	ECC84 5/6 ECC85 5/3	N37 23/3	UBF89 5/9	OA81 3/-
6B87 16/6 6BW6 7/6	30C17 11/6 30C18 7/6	ECC88 8/9	N78 37/10 N108 26/2	UBF89 5/9 UBL21 10/9	OA85 3/- OA86 4/-
6BW7 5/-	30F5 12/-	ECC189 9/-	N839 25/-	UC92 6/3	OA90 3/-
6C9 10/9	30FL1 13/-	ECC807 15/-	PABC80 7/6	UCC84 8/-	OA91 3/-
6CD6G 22/-	30FL12 13/-	ECF80 7/3	PC86 8/6	UCC85 6/6	OA95 3/-
6CH6 6/-	30FL14 10/9	ECF82 6/3	PC88 8/6	UCF80 33	OA200 3/-
6CW4 11/- 6D3 9/6	30L1 5/6	ECF86 10/- ECF80424/-	PC95 6/9 PC97 5/9	UCH21 8/- UCH42 8/-	OA202 4/6 OA210 9/6
6E5 9/6	30L15 12/6 30L17 11/6	ECH21 10/-	PC97 5/9 PC900- 9/6	UCH81 8/-	OA211 13/6
6F1 9/6	30P4 10/-	ECH35 6/-	PCC84 5/6	UCL82 7/3	OAZ20012/6
6F6G 3/9	30P12 10/-	ECH42 8/-	PCC85 6/9	UCL83 9/-	OAZ202 9/6
6F13 3/9	30P19 10/-	ECH81 5/6	PCC88 10/6	UF41 7/9	OAZ203 9/6
6F19 7/6 6F23 9/-	30PL1 13/6 30PL13 13/6	ECH83 7/6 ECH84 9/-	PCC89 10/6 PCC189 8/9	UF42 4/9 UF80 6/3	OAZ204 9/6 OAZ210 .7/6
6F24 10/-	30PL13 13/6 30PL14 13/6	ECL80 6/-	PCF80 6 6	UF85 6/9	OC19 25/-
6F25 10/-	30PL15 13/6	ECL82 6/6	PCF82 6/-	UF86 9/-	OC22 23/- 1
6J5G 3/9	35A5 15/-	ECL83 10/-	PCFR4 8 6	U.P89 5/6	OC23 57/-
6J6 3/-	35L6GT 6/3	ECL84 12/~	PCF86 6/-	UL41 3/9	0025 10/-
6J7G 4/6 6K7G 1/3	35W4 4/6 35Z3 10/-	ECL86 8/- ECLL800	PCF800 11/- PCF801 9/-	UL84, 5/8	OC26 8/- OC28 21/6
6K8G 3/3	35Z4GT 4/6	30/3	PCF80210/-	UM80 3/3	OC29 16/6
6K8GT 8/6	35Z5GT 5/9	EF9 20/6	PCF805 7/8	URIC 6/6	OC35 9/6
6K25 24/-	50B5 6/6	EF22 6,6	PCF80612/-	UU6 19/6	OC36 21/6
6L1 10/- 6L6GT 7/9	50C5 6/6 50CD6G40/9	EF36 3,6 EF37A 7/-	PCF80810/9 PCL81 9/-	UU7 19/6 UU8 16/6	OC41 5/- OC42 6/9
6L6GT 7/9 6L7GTM 5/6	50L6GT 6/-	EF39 5/-	PCL81 8/-	TIVIN 10/9	OC43 12/6
6L18 10/-	72 6/6	EF40 8/9	PCLN3 9/9	UY21 9/-	OC44 4/9
6LD20 6/6	80 5/3	EF41 9/-	PCL84 7/6	UV41 5/9	OC44PM 8/3
6N7OT 7/-	85A2 6/6	EF42 3/9 EF50 2/8	PCL85 8/6	UE85 419	OC45 3/6 OC45M 8/-
6P28 25/- 6Q7G 5/6	90AG 87 8 90AV 67/6	EF50 2/6 EF54 3/-	PCL86 8/6 PEN45 7/-	VP4 14/6	OC45M 8/- OC65 22/6
6Q7GT 7/9	90CG 34/-	EF73 5/-	PEN45DD	VP4B 12/-	OC66 25/-
6R7G 5/8	90CV 33/6	EF80 4/3	19/6	VPISC 7/-	OC70 6/6
68G7GT 4/9	90C1 16/-	EF83 9/9	PEN383 9/6	VP41 5/-	QU71 3/6
68J7GT 4/6	150B2 16/6	EF85 4/6 EF86 6/6	PEN453DD	VP133 9/9 VR105 5/6	0072 8/-
68K7GT 4/6 68L7GT 4/9	807 11/9 5763 7/6	EF86 6/6 EF89 4/6	PENDD 19/6	VR105 5/6 VR150 4/9	OC74 8/-
68N7GT 4/8	A1834 20/-	EF91 3/-	4020 17/8	VT61A 7/-	OC75 8/-
6U4GT 96	AC/VP2	EF92 2/6	PFL20014/6	VU111 5/-	OC76 6/6
6U5G 5/-	12/-	EF97 10/-	PL33 9/-	VU120 10/-	OC77 13/-
6V6G 3/6 6V6GT 5/6	AC/TH1	EF98 9/9 EF183 6/9	PL36 9/- PL38 19/9	W76 3/6	OC78 8/- OC81 4/-
6V6GT 5/6 6X4 3/9	AZ1 8/6	EF184 6/6	PL81 7/9	WAIM 5/9	OC81D 4/-
6X5GT 5/3	AZ31 7/9	EF804 20/5	PL82 5/3	W107 10/6	OC81M 4/-
6Y6G 10/6	AZ41 8/8	EH90 9/6	PL83 6/-	W729 17/6	OC82 10/-
6/30L2 8/9	1336 4/9	EK32 5/9	PL84 6/3	X 41 10/-	OC83 5/6
7B6 12/6	B349 12/6	EL32 3/6	PL500 14/-	X61 6/-	OC84 8/- OC139 12/-
7B7 7/- 7C6 6/9	B163 10/6	EL33 6/6 EL34 9/9	PM84 9/3 PX4 9/-	X61met 12/- X65 5/6	OC139 12/- OC140 19/-
7D6 - 15/-	OCH35 17/6	EL36 8/9	PY31 6/9	X65 5/6 X66 7/6	OC170 8/6
7H7 5/9	CY31 5/9	EL41 7/6	PY32 8/9	X76M 8/8	OC171 9/-
7B7 12/6	D15 13/6	EL42 7/9	PY83 8/9	X78 26 2	OC200 9/-
7 1 8/-	DAF91 3/3	EL81 8/-	PY80 4/9 PY81 5/-		OC201 23/-
7Z4 4/6 9BW6 9/6	DAF96 6/6 DD4 10/6	EL83 6/9 EL84 4/6	PY82 4/9	X81M 29/1 Y63 5/-	OCP71 27/6
9D7 7/6	DF66 15/-	ELS5 7/6	PY83 5/6	Z66 7/3	ORP12 15/-
1/0	27. 77. 201	.10			

All goods are new, first quality brands only, and subject to maker's full guarantee. We do not handle manufacturers' seconds nor rejects, which are often described as "new and tested" but have a limited and unreliable life.

Terms of business: Cash with order only. Post/packing 6d, per item. Orders over 25 post/packing free. All orders cleared on day of receipt. Any parcel insured against damage in transit for only 6d, extra. Callers welcome Mon.-Fri. 9-5 p.m. Satts 9 a.m., 1 p.m. Complete catalogue of valves, transistors and components with conditions of sale, price 6d.



AERO SERVICES LTD

PEN RECORDERS



Elliot portable recording milliam-

meters.
As D.C. recorder: 1 mA. F8D.
Movement resistance 1200Ω.
As A.C. current resistance at 50 cfs.
1860Ω. Sensitivity 1 mA. A.C.
F8D. meter: warver innerlance.

A Social meter: source impodance solut. Range +5 to -10 dB. Frequency response 50 c/s to 15 key. Acc. at tin. and tin. per hour. Movement is itsted with "high" and "low" alarm contacts which can be set for any value of the current. Strip chart 3:1m. wide. Curvilineatrace. PRICE £40 Packing and carriage 15/s.

RECORD PORTABLE RECORDING MILLIAMMETERS

MULTIMETERS.

TYPE 108-1T



TYPE MEIS

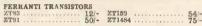
A.C. and D.C. voltage ranges: 0·10·50·250·500·1000 V.
D.C. current ranges: 0·00μA·10·100 mA.
Resistance ranges: 1.00 M Ω·1M Ω
The meter is also cullbrated for Inductance (10·400 H), capacity (0·4μF) and output level measurements.
Sensitivity 2000 Ω V.
Accuracy ±2.5% for D.C. and ±4% for A.C. measurements. Dimensions: 51 × 31 × 14in. Price £3/3/-.



GERMANIUM POINT CONTACT DIODES 1/6 1/6 1/6 2/-4/6 4/-4/-2/- 2/3 3/6 2/-2/3 OA86

OA91 OA95

MICROWA	VE DIODES	
MICRO WA IN21 3.000 mc/s. 4/- IN21B 3.000 mc/s. 4/- IN21B 3.000 mc/s. 4/- IN23B 3.75 mc/s. 4/- IN23B 9.375 mc/s. 6/- IN23B 9.375 mc/s. 20/- IN25 1.000 mc/s. 20/- IN25 1.000 mc/s. 5/- C82A 6.000 mc/s. 5/- C83A 1.000 mc/s. 12/6	CV102 6,000 me/s 5 CV111 12,000 me/s 8	1-1-1-1-
C83B 12,000 mc/s 14/- C84B 12,000 mc/s 35/- C89B 12,000 mc/s 30/- C810 B 9,375 mc/s 70/-	SIM2 12,000 mc/s 37, SIM5 12,000 mc/s 37, VX3136 34.860 mc/s 65	6
		-





aeux VALVES FOR EXPO

- Large scale purchases and expansion of our activities enable us to introduce further cuts in our export prices. This, in conjunction with strict quality control makes our goods most competitive, and our service most efficient.
- Our extensive stocks (over 800,000 valves, tube sand semi-conductors), spread over 2,500 types, include comprehensive range of entertainment and industrial types. Our inspection facilities, approved by the British Air Registration Board, enable us to ensure consistent quality of goods, and to issue test certificates to E.V.S. and M.I.L. standard.
- We do not make extravagant claims regarding quality of our valves. We make sure, however, by selective buying and constant tests and inspection, that only first grade goods, complying with most strict specifications, are supplied.
- Among our customers are: H.M. Government Departments, Foreign Governments, Post Office Departments, Among our customers are: 17.74. Government Deput metro, 10.15. Air Lines, Universities, Research Laboratories, Electronic equipment manufacturers at home and abroad, etc.

BELOW ARE A FEW EXAMPLES OF OUR EXPORT PRICES*. FULL EXPORT PRICE LIST AVAILABLE ON REQUEST.

*For direct export in lots of 100 per type, bulk packed.

OA3 5/-	6AS7G 11/-	6V6GT 2/9	ECL85 3/6	PCL84 3/6	UY85 2/2
					0103 2/2
OC3 4/-	6B4G 12/-	6X5GT 2/6	EF86 2/9	PCL85 3/7	
	6BA6 1/10	7Z4 3/6	EF183 2/6	PCL86 3/6	
					METAL
IB3GT 3/2	6BE6G 1/10	35W4 1/10	EF184 2/9	PL36 4/3	
		50C5 2/6	EL84 2/-	PL83 3/-	VALVES
	6BG66 7/-				417
2C40 50/-	6BW6 4/6	807 5/6	EY51 3/2	PL84 3/-	617 4/6
		829B 45/-	EY86 2/8	PY32 5/-	6K7 3/6
	6C5GT 4/-				
3E29 45/-		884 7/6	KT66 11/6	PY81 2/5	607 3/6
5U4G 2/9	6CY5 4/-	2050 7/6	PC97 4/-	PY800 3/-	6SA7 3/6
	6J4 5/3				
5U4GB 3/6		5654 6/9	PCC84 2/9	PY801 3/-	6SG7 3/6
	6J5GT 3/-	9003 7/-	PCC89 5/2	UBF80 3/8	6SJ7 4/-
	616 2/-			110100 016	
5Z4G 3/6	6J6 2 /-	ECC85 2/3	PCC189 4/8	UCL82 3/6	6SK7 3/6
6AK5 3/-	6L6GB 4/-	ECC88 4/-	PCF80 2/7	UCL83 4/8	6SO7 3/6
6ALS 1/6	6SL7GT 3/3	ECF80 2/10	PCF82 2/7	UF80 4/-	6SR7 3/6
6AS6 4/6	6SN7GT 2/9	ECH81 2/4	PCL82 3/-	UY41 3/-	12507 5/-

In addition to currently manufactured valves we keep large stocks of obsolete and obsolescent types for immediate delivery. However old is your equipment, we may still be able to help you to keep it going.

We still require active agents in various territories. Please apply, giving details to: Z & I EXPORT & WHOLESALE LTD., 44a, WESTBOURNE GROVE, LONDON, W.2.

Head Office:

44a WESTBOURNE GROVE, LONDON, W.2.

Tel: PARK 5641/2/3 Cables: ZAERO LONDON

A R.B. Approved for inspection and release of electronic valves, tubes, klystrons, etc.

Retail branch (personal callers only) 85 TOTTENHAM COURT RD., LONDON W.2. Tel: LANgham 8403



Please send all enquiries, correspondence and Mail orders to Head Office

							FRANS	SISTOR	5						
OC16	25/-	OC70	5/-	OC122	14/-	AC107	10/-	AF114	8/-	A8 Y26	6/6	MAT'101.	8/6	2N1756	15/-
OC23	15/-	OC71	5/-	OC139	8/-	AC127	7/6	AF115	7/-	ASY28	6/6	MAT120	7/9	2N 2068	20/-
OC24	17/6	OC72	5/-	OC140	10/-	AC128	8/-	AF116	7/-	A8Z20	7/6	MAT121	8/6	26002	20/-
OC25	9/6	OC73	9/-	OCI41	22/6	AC176	7/6	AF117	6/-	ASZ21	15/-	8B240	18/-	28003	20/- 20/- 50/-
OC26	8/-	0075	6/-	OC170	6/-	ACY17	8/6	AF118	14/-	(ET103	5/6	T1166	6/-	28004	20/-
OC28	15/6	OC76	6/-	OC171	6/-	ACY18	5/6	AF124	9/-	GET113	5/-	TS4	5/-	28005	50/-
OC29	14/9	0077	8/-	OC200	7/6	ACY19	6/6	AF125	8/6	GET114	4/-	V30/30P	20/-	28006	20/-
OC35	12/6	OC78	5/-	OC201	17/6	ACY20	5/-	AF126	8/-	GET115	8/6	2N410	36	28012	140/-
OC42	5/-	OC78D	5/-	OC202	13/6	ACY21	6/-	AF127	8/-	GET116	12/-	2N412	3/6	28012A	100/-
OC43	9/-	OC81D	5/-	OC203	10/6	ACY22	5/-	AFY10	22/6	GET875	9/6	2N697	13/-	28018	60/-
0C44	5/-	OC81DM OC83	5/-	OC204 OC205	15/-	AD149	16/	AF11Z	177-	GET880	12/-	2N1132	37/-	28103	25/-
			5/-		15/-		16 -								
OC45	4/6	0C84	5/-	OC206	22/6	AF102	18/-	AFZ12	12/6	JTX4A	6/6	2N 1304	6/-	28104	32/-

AC176 is complementary to AC128; 2NH32 is complementary to 2N697

Our new catalogue of valves, tubes and semiconductors is now ready. Apart from listing prices of several thousand types we keep in stock it is a work of reference providing short specifications of semiconductors and special tubes. Please send foolscap S.A.E. (6d. stamp please).

DECADE COUNTER TUBES	
GC10B—scale-of-ten (I.O.)	35/-
(I.C. 10/4B-bi-directional 10-way computing (I.O.)	45/-
GC10D scale-often counter for single pulse operation	
(1.0.)	47/6
GS10C bi-directional 10-way selector tube (B12E).	42/-
GS10D bi-directional 10-way selector tube (B12E).	50/-
GS10E bi-directional 10-way selector tube (B12E)	55/-
GS10H bi-directional 10-way selector tube with	
routing guides (B17E)	40/-

S.T.C. SILICON JUNCTION 3 AMP. HALF-WAVE POWER RECTIFIERS

R8350, 700 p.l.v.	110	R8380, 1120 p.l.v.	10/-
R8330, 420 pd.v. R8340, 560 p.l.v.	7/-	R8370, 980 p.i.v.	9/-
R8320, 280 p.1.v.		R8360, 840 p.1.v.	

MISCELLANEOUS SILICON HALF-WAVE

POWER RECTIFIERS	
18001 200 p.i.v., 750 mA. Wire Ended	3/
18004 600 p.i.v. 750 mA. Wire Ended	7
18113 400 p.i.v. 400 mA. Wire Ended	3/7/7/7/
18115 600 p.l.v., 400 mA. Wire Ended	12/
BY100 700 p.i.v., 450 mA. Wire Ended	7
BYZ10. See 8L800	
BYZ13 200 p.i.v., 6 amps. Stud Mounted	7/
BYZ19, reversed polarity version of BYZ13	71
DD006 400 p.i.v., 500 mA. Wire Ended	6/
DD058 800 p.i.v., 500 mA. Wire Ended	7/
DD226 400 p.j.v., 1 amp. Wire Ended	6/
OA210 400 p.i.v., 500 mA. Wire Ended	6/
	9/
	6/
	5
	8/
SL800 800 p.i.v., 6 amps. Stud Mounted	9
	18001 200 p.l.v., 750 mA. Wire Ended 18004 500 p.l.v., 750 mA. Wire Ended 18113 400 p.l.v. 400 mA. Wire Ended 18115 600 p.l.v. 400 mA. Wire Ended 18115 600 p.l.v., 400 mA. Wire Ended 18115 600 p.l.v., 400 mA. Wire Ended 18120 600 p.l.v., 400 mA. Wire Ended 18120 600 p.l.v., 500 mA. Wire Ended 18121 200 p.l.v., 500 mA. Wire Ended 18121 200 p.l.v., 500 mA. Wire Ended 19125 400 p.l.v., 500 mA. Wire Ended 19125 400 p.l.v., 500 mA. Wire Ended 1912 600 p.l.v., 750 mA. Wire Ended 1820AF 500 p.l.v., 500 mA. Wire Ended 1820AF 500 p.l.v., 750 mA. Wire Ended 18102A 190 p.l.v., 750 mA. Wire Ended

CATHODE RAY TUBES

3GP1—GENERAL PURPOSE OSCILLOSCOPE TUBE, 3in. diameter. Green trace medium persistence screen. Will operate with EHT or 750 v. or higher. USM11 base £2 operate with EHT or 700 v. or higher. USALL Dass £2

46P4—FLAT FAGE PRECISION INSTRUMENT TUBE. 4in.
diameter. White trace medium persistence screen. Post
deflection accelerator. 4000 v. EHT. B.14A base... £5

DG7-5—GENERAL PURPOSE OSCILLOSCOPE TUBE.
2jin. diameter. Green trace medium persistence screen.
Suitable for symmetrical deflection. Maximum E.H.T.
800 v. Sensitivity X-160; Y-200 mm./V. D.C. B9G base.
55/56

DG7-6 Similar to DG7-5, but for ASYMMETRICAL DEFLEC-

Please consult our Valve Catalogue for further details, pin connections, etc., of these and other Cathode Ray Tubes.

THE SECTION BELOW GIVES PRICES OF MOST COMMON RECEIVING and TRANSMITTING VALVES. PLEASE CONSULT OUR CATALOGUE FOR FULL RANGE

OA2 6/-16	SAG7 BL	6CY5	0/-1	68F7	7/4	12J5GT	2/-1	35B5	12/-	5641	19/-	DK32	8/-	ECF86	9/6	EL84	4/3	HL4 5/-	PCF806 ·	QQV07-4	10 IU	CH81	6/3.
OA3 10/- 6			11/-			12J7GT			6/6				11/-	ECH21	9/6	EL85	7/8	HL/23 6/-	12/-	6	0/- T	CL81	9/-
OB2 6/- 6		6D3		68H7		12K5			12/-		7/6	DK91	6/-	ECH22	15/-	EL86		HL23DD	PCF808	Q883/3		CL82	7/3
OB3 6/- 6	BAK5 5/-	6D4	15/-	68J7	7/-	12K7G7	F 7/-	35L6G7				DK92	8/-	ECH35	11/-	EL90	5/6	10/-		Q8150/15		CL83	9/-
OC3 6/- 6			10/-			12K8		35W4	4 6			DK96	7/-	ECH42			2/6		PCL80 10/6		8/- U		10/-
OD3 6/- 6		6DC6				12Q7G1			10/-			DL33		ECH81		EL95		HL94 7/-			5/- U		8/-
1A3GT 5/- 6		6DK6		6BN7GT				35Z4G	4/-	5696		DL35		ECH83			22/-	HR7 15/-			8/- U		9/-
1A7GT 8/- 6		6DQ6G				128C7	4/-	35Z4G7				DL68		ECH84		EL821				R18 R19	7/6	JF80	8/-
1B3GT 8,- 6				68R7		128F50		35Z5G7		5751	12/-	DL91		ECL80			16/-				0/- 0		7/10
1C5GT 5/- 6		6E5GT		68 T 7	8/-	128F7	9/-	40		5763 5814A	10/-	DL92 DL93		ECL81 ECL82		EM35		KT44 5/-			5/- T		9/-
1D5 7/6 6 1G4GT 8/- 6		6EA8	11/-			12807	5/-	45IU		5823	13/-	DL94		ECL83					PCL88 10/6			JF89	7/-
1G6GT 7/- 6		6F4		6V6GT		128H7		50A5	12/-		10/-	DL95		ECL84					PCL80012/-			JL41	9/-
1H5GT 7/- 6		6F5G	8/-	6X4		128J7		50 B5		6060	6/-	DL/96		ECL85					PCL801		2/- U	TL84	6/6
1L5 2/6 6		6F6G	5/-	6X5GT		128K7	5/-			6080	25/-	DM79		ECL86		EM84		KT67 70/-	10/6	TH233	7/- U	M4]	10/-
1N5GT 8/- 6		6F8G	5/-	6Y6G	9/-	12807		50CD60		6112	15/-	DM160	10/-	EF22	7/-				PEN45 7/-			JM80	5/-
1Q5GT 8/- 6		6F11	6/-	7B5	10/-	128R7	5/-		27/6	6146	25/-	DY30		EF36		EM87		KT88 23/-			7/- U		10/-
		6F12	4/-			1487		50L6G1		6158	9/-	DY86		EF37A		EN31	15/-	KTW63 4/-	12/-	TP25		705	8/-
1R5 6/- 6		6F13	6/6			15D1	10/-			6197	20/-					EN91		L63 6/-	PEN46 6/-				10/-
184 5/- 6		6F14	15/-			15D2		55CG	30/-			E180CC	8/-	EF40	9/-	EN92			PEN220A		7/6 U	TU8	7/4
185 4/6 6		6F15	11/-			19AQ5		58CG	45/-		30/-	E182CC	001	EF41	8/6	EY51 EY70		ME91 7/6 MH41 9/-	PEN383			JU10	91-
1T4 3/- 6		6F17 6F18	6/- 7/6			20 D1 20 F2	13/-	75B1	13/-	6463	30/-	E180F		EF42 EF52	11/-	EY81		MHLD6	10/-			TYIN	0/-
1U4 5/- 6	AW8A	6F20	10/-			20L1	13/-			6939	45/-	E810F		EF54	8/-	EY83	9/-	12/8	PEN384 7/-	TZ40 4	0/- U		9/-
1V2 10/- 6		6F22	6/3			20P1	12/-		12/-		15/-	EAC91		EF55	8/-	EY84		MSPEN 8/-	PEN453DD	U12/14		JY41	6/6
1X2B 7/- 6		6F23		9BW6		20 P3	12/-			8136	15/-	EAP42		EF80	5/-	EY86	6/6	MSPENT	10/-	U17	5/- T	TY82	9/6
2026A 7/- 6		6F24	12/-	10C1	13/-	20P4	13/-		25/-		5/6	EBC33	7/-	EF83		EY87	8/-	10/-	PENA4 7/6			JY85	6/-
2C34 7/6 6	3B8G 2/6	6F25	12 -	10C2			11/-			9003	9/-	EBC41		EF85	6/6		10/-		PF86 7/6			1103	8/-
2C39A 80/- 6			10'6			25L6G7						EBC81		EF86	6/3	EZ22]	12/6	NT40 10/-				1507	5/-
2D21 6/- 6		6H6		10F1		25W4G		90AG		A2134	8/-	EBC90		EF89	5/6	EZ35 EZ40	5/6	OCP71 24/- ORP12 12/-	PL38 16/-		9/6 V		10/-
2E24 40/- 6		6J4		1053	8/-		14/6		46/-	A2293	17 6	EBC91 EBF80		EF91 EF92		EZ41		ORP60 10/-				P210	7/-
2E26 22/6 6 2X2A 8/- 6	BG6G 15/-	6J5G		10F9 10F18		25 Y 5 25 Z4G	10/-	90CG		AC/HL		EBF83		EF93	118	EZ80		ORP61 10/-				R105	8/-
3A4 4/- 6		6J6		10L1		25 75		90CV	25/-	AOJILL	8/-	EBF89		EF94		EZ81		PABC80 7/6	PL84 6/6		6/- V		6/-
3A5 7/- 6		6J7	9/-		15/-			150B2		AC/8H				EF95	5/-	EZ90		PC86 11/-	PL302 13/-	U70 4			30/-
3D21A 35/- 6		6K6G			15/-			150B3		AC/TH				EF96	2/6	GD86W			PL500 13/6	U76		7U39	8/-
3E29 60/- 6	BBK7A 9/-	6K7		10 Y	15/-		7/-	211	30/-			EC53		EF97	10/-		10/-	PC97 76				U111	7/6
		6K8		12AC6		29C1		220TH		ARP38	12/-	EC86		EF98		GD90M					2/- 7		12/-
	3BQ7A 7/-			12AD6		30 A5		715A		AZ31				EF183	6/6				PX4 20/- PX25 15/-		2/- V		81-
		6K23		12AE6			12/-	801 A. 803		B65	4/6	EC91		EF184 EF800	6/6	GS18 GTE175	15/-	PCC85 7/- PCC89 11/-		1 403	7/- V		19/-
3V4 6,- 6 4B32 80,- 6		6K25	10/-	12AH70			11 6			DA30	10/-	EC92		EF804	21/-			PCC189			5/- V		10/-
4THA 81-		6L1 6L5G		12AL5		30F5	10/-			DA41	40/-					GTR120		11/-			7/- 3		6/-
		6L6GC		12AQ5			14/-			DA90	4/-			EF812	11/-		5/-	PCC805	PY81 6/-	UABC80	X	K65	7/-
		6L7		12AT6		30FL12				DAC32		ECC40		EF814			25/-	11/-	PY82 5/6		5/3 3	K66	7/-
100/- 6		6L12		12AT7		30FL13			75/-	DAF40	10/-			EFP60		GZ30		PCC806	PY83 6/-		9/- 3		7/6
5R4GY 9/- 6	6C4 2/6	6L17		12AU6		30FL14			35/-	DAF41	10/-	ECC81		EH90		GZ31	6/6	11/-			0/- 1		8/-
5U4GB 6/6 6		6L18		12AU7		30 L1	5/6			DAF91		ECC82		EK2				PCE800			8/- 2		5/-
5V4G 8/8 6		6L34		12AV6			15/-			DAF92	6/-	ECC83		EK32			12/6				8/- Z	166 166	9/-
5 Y 3 GT 5/- 6		6LD20		12AV7		30L17	15/-	866A		DAF96		ECC84		EK90							6/6 Z 7/- Z		35/-
5Z3 7/6 6		6N7		12AW6			9/-	872A	15/-	DC70 DC90	17/-	ECC85 ECC88		EL33 EL34	12/6	HABC8		PCF82 6/6	QF40 100/-				10/-
5Z4G 7/- 6		6P1 6P25		12AX7 12AY7		30P16		955		DCC90	8/-	ECC91		EL35	5/-	LABOO	8/-	PCF87 11/6	QF40 100/-	UC92	6/- Z	55028	42/-
6/80L2 8/6 6 6A8 8/- 6		6P28		12B4A		30P19	13/-			DET5	10/-	ECC189		EL36		HBC90	5/-	PCF800		UCC84	9/- 2		4/-
6AB4 6/6 6	SCD6GA	6Q5G		12BA6			15/-			DF33	8/-			EL38		HBC91	5/6	10/-	QQV02-6	UCC85			6/3
6AB7 4/-	17/-	607		12BE6		30PL13			4/-	DF91	3/-	ECC804		EL41		HF93		DODGO DIO	45/-	UCF80			23/-
6AC7 4/- 6		6R7		12BH7	6/-			959	8/-					EL42	7/6	HF94	01-	PCF801 9/6		www.enwieren			20/-
6AF4 10/- 6		68A7		12BY7	10/-		15/-		20/-	DF92	2/-	ECF80			8/-			PCF802 9/6	001	UCH42			30/-
6AF6G 11/- 6		68C7		1208	4/6-		10/-			DF96	7/-	ECF82				HK90		PCF805	QQV06-40				001
8AG5 2/6	6CW4 12/-	68F5	8/-	12E1	20/-	35A5	10/-	4687	25/-	DH63	6/-	ECF83	12/-	ELSS	7/-	HL2	4/-	11/-	90/-	UCH43	0/- 12	7900.I.	13/-

WHEN ORDERING BY POST PLEASE ADD 2/6 IN £ FOR HANDLING AND POSTAGE. MINIMUM CHARGE 2/-

ADVERTISEMEN CLASSIFIED

DISPLAYED SITUATIONS VACANT AND WANTED: £5 5s per single col. inch. LINE advertisements (run-on): 6/- per line (approx. 7 words), minimum two lines. Where an advertisement includes a box number (count as 2 words) there is an additional charge of 1/-. SERIES DISCOUNT: 15% is allowed on orders for twelve monthly insertions provided a contract is placed in advance.

BOX NUMBERS: Replies should be addressed to the Box number in the advertisement, c/o Wireless World, Dorset House, Stamtord Street, London, S.E.I.

No responsibility accepted for errors.

Advertisements accepted up to JANUARY 4 for the FEBRUARY issue, subject to space being available.

JERSEY, CHANNEL ISLANDS

A vacancy exists for a Telecommunications Technical Officer Grade 3. Applicants must hold City and Guilds of London Certificates in Intermediate Telecommunications Engineering, Telecommunications Principles B, Radio and Line Transmission B, Mathematics for Telecommunications B or their equivalent.

Practical experience is essential in the design, development or maintenance in one or more of the following: Radiocommunications, Radar, Navigational Aids, Police Radio, Geiger Counters and X-Rays and Electronic Instrumentation.

Application forms and details of conditions of service may be obtained from the Establishment Officer, States' Greffe, Jersey, Channel Islands, Closing date 14th January, 1967.

PROJECT/DEVELOPMENT ENGINEERS

Required for design and development of V.H.F. and U.H.F. transistorised equipment for the Private Mobile Radio Services.

Candidates must have recent experience in circuit design of radio communications equipment at an appropriate level. Salary will be negotiable according to experience.

Write to Personnel Manager in first instance.

HUDSON ELECTRONICS LTD.

PEALL ROAD, CROYDON, SURREY. Tel.: THOrnton Heath 9771-6 a division of Standard Telephone & Cables Ltd.

SITUATIONS VACANT

AN OVERSEAS CAREER with International Aeradio Limited.

To meet the requirements of constant growth and expansion, we invite applications from technicians and engineers for an overseas career in North, West and East Africa, the Mediterranean area and the Arabian Guilf. If you have recently completed service in a trade such as Ground Wireless Fitter in the R.A.F., Radio Electrical Artificers in the Royal Navy or R.E.M.E., Army, or have other experience in the maintenance of H.F. and V.H.F. communications, R.T.T. and navigational aids, we should be interested to hear from you. Successful candidates would normally spend six weeks at our Radio Enrineering School, Southall, Middlesex, before proceeding overseas, but in some cases staff with suitable qualifications and experience may be offered immediate posting. Overseas staff recorded in the staff of the AN OVERSEAS CAREER with International Aeradio

APPLY to the Personnel Manager.

131

DUE to continued expansion N.C.R. require additional Electronic and Electro-Mechanical Engineers, for Computer Maniferance, Posts are available for men withing to become Site Engineers, suitably qualified men. H. N.C. Electronics of Caulids Final or equivalent standard welcome, Knowledge of electronic or electro-mechanical equipment necessary, Good Pension and Bonus Plan in operation.

PLEASE write for application form to:—The Personnel Officer, The National Cash Register Co.; Ltd., 206/216.

Service Engineers for tape, projection and Hi-Fi equipment; good remuneration, pension scheme, special benefits; reliable, experienced and conscientious applicants only—Write, Head Office, John King (Films), Limited, Film House, East St., Brighton.

[1629]

RITISH ANTARCTIC SURVEY requires Wireless Castery for service in Port Stanley, Falkland

BRITISH ANTARCTIC SURVEY requires Wireless Operator for service in Port Stanley, Falkland Islands. Candidates must be able to transmit and receive at 20 w.p.m. Salary according to qualifications.—Applications to 30, Gillingham St., London, S.W.I.

Islands. Candidates must be able to transmit and receive at 20 w.p.m. Salary according to qualifications.—Applications to 30, Gillingham St., London, S.W.I.

RADIO ENGINEERS required by the National Guard of Saudi Arabia. Initial contracts for one year, including six weeks paid leave in United Kingdom. Salary and allowances approximately £5,000 per annum net, free of UK tax. Candidates should have good knowledge of modern HF SEB communications equipment and VHF techniques. Previous experience of petrol engines and teleprinters an advantage. Duties involve repair and maintenance of static, mobile and portable radio equipment throughout Saudi Arabia, and training of local personnel as radio mechanics and operators. Frequent air travel is involved. Initial applications, giving full details of qualifications, experience and past employment, should be made to Brigadier He. E. K.Y. Walson C.O. HQ. National Guard applications, giving full details of qualifications contracts. The conditions of service, pay and allowances, local conditions, etc., before being asked to sign contracts.

PADIO Engineers are required by the Government of Zambia, Civil Aviation Department, on contract to one tour of 36 months in the first instance. Salary (including Overseas Addition) according to experience, in scale rising to £1,855. In addition to salary, a supplement of not less than £200 a year is also payable. Gratuity 25% of total salary drawn. Liberal leave on full salary or terminal payment in lieu. Free passages. Quarters at low rental. Children's education allowances. Candidates, aged 28 to 50 years, should have served a five-year apprenticeship or have gained a Services Trade Certificate or an M.O.A. or 11.C.A.O. Certificate of Comprehency (or equivalent) and must rave had eight years post-qualifying experience. They must have sound theoretical knowledge of the passages. Quarters at low rental. Children's education and must rave had eight years post-qualifying experience. They must have sound theoretical knowledge of the passages



VHF TEST ENGINEERS

CAMBRIDGE WORKS LIMITED have vacancies in their expanding Test Organisation for men with experience of VHF Transmitters and Receivers.

Men with Service training in VHF equipment would be suitable.

Progressive rates of pay and promotion and good facilities for training are offered.

Apply: Personnel Manager, Cambridge Works Limited, Haig Road, Cambridge.

TEST gear technician for the detail layout, Construction and wiring of test units for the electrical parts of our control and measuring equipments; the solity to test these units would be an advantage; applicants must have some experience of the assembly and wiring of electronic type equipments and of the components used in them and will be expected to work with a minimum of supervision; salary £18 or upwards depending on experience.—Please write or preferably telephone quoting reference ARN/2, Personnel Officer, Rank Pullin Controls, Great West Rd., Brentford, Middx. Isl.

Newcastle General Hospital (1,040 beds). Sentor Electronics Technician required in the Electronics Laboratory of the Regional Neurological Centre. Candidates will be expected to be of H.N.C. Standard and to have had some experience in design and development work. Conditions of service governed by Whittey Council agreements. Present salary scale £868-£1,106 p.a. Applications, with names and addresses of two referees, to Hospital Secretary, Newcastle General Hospital, Newcastle upon Tyne, 4, within two weeks.

weeks. [1658]
RADIOLOGICAL Protection Service (Ministry of Health and Medical Research Council) requires Electronic Technician for construction of nucleonic equipment. A knowledge of pulse techniques would be an advantage. Qualifications required, G.C.E. "O" level in five subjects plus at least five years' appropriate experience. Salary, according to age, experience and qualifications, in range £432-£1,131 p.a. M.R.C. conditions of employment.—Applications, with the name and address of two referees to the Director, Radiogical Protection Service, Clifton Avenue, Belmont. Sutton, Surrey. [1660]

ELECTRONIC SERVICE ENGINEER

Expanding Company located in Kuwait and holding franchises of major manufacturers, requires Engineer to join an existing Service Department, responsible for installation and maintenance of consumer and industrial electronic equipment. Tax free emoluments not less than £2,000 per annum. Renewable two year contract. Apply in writing to:—

"ESE" Messrs. Bader Al Mulla & Bros., Silver City House, 62, Brompton Rd., London, S.W.3.



rs and £2,112

The Radio Officer who wears this uniform gets £2112 a year, and spends his time aboard one of the more unusual ships that serve the Royal Navy. Unusual, that is, if you've never seen a fast tanker fuelling a warship at 14 knots.

We don't want to boast; but, because of this close contact with the Royal Navy, the RFA carries the most highly sophisticated radio equipment to be found in the merchant fleet. And we give our Radio Officers the specialised training to use it.

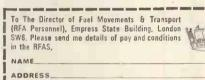
The theoretical and practical side of this training is the Officer's introduction to the next generation of equipment and beyond.

The RFA is expanding, fast, and we are looking for Radio Officers whom we can promote quickly.

Now, if you have a 2nd Class Postmaster General's Certificate or higher, fill in the coupon for details and then come and see us.



The merchant fleet that supports the Royal Navy



Have you considered a Career in THE TECHNICAL CIVIL SERVICE?

POSITION

Royal Air Force Signals Command has a number of vacancies for civilian Engineering Technicians at their Headquarters near Marlow, Bucks.

The Command designs and installs radio and electronic systems in the fields of radar, long range communications, air traffic control and telegraphy. Engineering Technicians work in association with professional engineers engaged on some of the most advanced developments in these fields, including the exploitation of satellites in communication and the use of solid state and computer techniques in telegraph applications.

All appointments carry the opportunity of short visits to overseas RAF stations.

Qualifications. Applicants must be British subjects. They should possess ONC in

electrical engineering or equivalent. Higher qualifications will be an advantage.

Pay. £796 at age 21 increasing by annual increments to £1,129. Age 28 and over start at £1,009. Good prospects of promotion to higher grades carrying salary maxima

up to £1,995.

Holidays, Sickness, etc. Five day week; annual leave 3 weeks 3 days at start increasing to maximum of six weeks; sick leave benefits; canteen facilities.

Pension. Appointments will in the first instance be non-pensionable, but after a probationary period there may be opportunities to compete in Civil Service Commission competitions for established and pensionable posts.

Applications, stating age, qualifications and experience should be sent to the Director of Engineering Design, HQ Signals Command, RAF Medmenham, Marlow, Bucks.

The London Borough of Richmond-upon-Thames— Education Committee

TWICKENHAM COLLEGE OF TECHNOLOGY

Egerton Road, Twickenham, Middx. Tel. No.: POPesgrove 6656 Principal: J. P. WOLFENDEN, M.Sc., C.Eng., M.I.E.E.

DEPARTMENT OF ENGINEERING TECHNOLOGY

Head of Department: M. E. ROSNER, B.Sc.(Eng.) Hons' Lond., C.Eng., M.I.Mech.E., M.I.Prod.E.,

M.I.Mar.E., M.I.Nuc.E., A.M.B.I.M.

POST GRADUATE SPECIAL

ADVANCED LOGICAL DESIGN: Six, weekly evening lectures commencing on Thursday, 12th January, 1967, 7 p.m. to 9 p.m. Content of course: Combinational, Synchronous and Asynchronous

TRANSISTOR CIRCUIT DESIGN: Twelve weekly evening lectures commencing on Monday, 0th January, 1967, 7 p.m. to 9 p.m. Content of course: L.E.D.C. and Wideband Amplifiers, Switching Circuits Logic Gates, Multivibrators and Power Supplies.

BASIC FEEDBACK SYSTEMS: Ten weekly evening lectures commencing on Wednesday, 11th January, 1967, 7 p.m. to 9 p.m. Content of course: The practical and theoretical aspects of linear feedback systems.

ANALOGUE COMPUTER PROGRAMMING: Ten weekly evening lectures commencing on Thursday, 12th January, 1967, 7 p.m. to 9 p.m. Content of course: Introduction to analogue computer. Programming methods. Amplitude and time scaling. Introduction to simulation

Further details and registration forms available from the Principal.

THE University of Leicester require a Technical Assistant for the maintenance and construction of electronic equipment, including test instruments and spectrometers, in the research laboratories. Salary according to age, experience and qualifications to a maximum of £1,180 p.a.—Applications, giving the names of two referees, should be sent to the Senior whom further particulars can be obtained. [1649]

Whom further particulars can be obtained.

**AUTHORS required to prepare Procurement Specifications and Spares Provisioning Lists for extensive Ministry contracts. Senior positions, several vacancies. Qualifications H.N.C. or O.N.C. Elect. and 5-4 years' practical experience in electronics, preferably radar. Salaries to be negotiated in accordance with experience and qualifications. Good working conditions, pension scheme.—Write, Telephone or Telex for interview, Archiprint Services, Ltd., Technical Services Division, 12, Worcester Rd., Malvern. Worcestershire. Tel. Malvern 61551, Telex 338222. [1647]

ELECTRONIC Service Engineers, Ekco Electronics Limited, Rochford, Essex, have vacancies for engineers for installation and service duties in comment and radar. Good theoretical knowledge and nection with nucleonic instruments, electronic equipfault-finding experience desirable. Write, giving full details of experience and age to Personnel Manager.

ADIOLOGICAL Protection Service (Ministry of Health and Medical Research Council), Clifton Avenue, Belmont, Sutton, Surrey, requires Technical Officer to design and construct electronic equipment used in the field of radiation measurements. Knowledge of digital circuits, pulse techniques and transistor circuitry is required. Qualifications—H.N.C. or equivalent, plus at least 7 years' appropriate experience. Salary scale £1,288-£1,867 p.a. plus London Allowance. Medical Research Council conditions of employment.—Applications with the name and address of two professional referees to the Director at the above address. [1659]



We have vacancies for Fault Finders, Testers, and Inspectors to work on in-teresting and advanced equipment includ-ing H.F. SINGLE SIDEBAND, V.H.F. RADIO TELEPHONES, U.H.F. MINI-ATURE EQUIPMENT.

Transistor experience is essential. Vacancies exist at all levels and training will be given where necessary.

Apply: Personnel Manager, CAMBRIDGE WORKS LTD., Haig Road, Cambridge.

WEST London Aero Club invite "A" and B" licensed engineers with capital and/or necessary equipment to commence Radio Workshop. Alternative propositions may be considered. Write full details to—White. Waltham Airfield, near Maldenhead.

Berks.

A N electronics engineer is required to assist in the development, construction and repair of a wide range of electronic apparatus for research and teaching. Applicants should possess or expect soon to obtain H.N.C. or equivalent and should have experience in electronics or telecommunications development work. Initial salary in the range £663-£966 p.a. (technician) or £942-£1,180 p.a. (senior technician) plus London Weighting £660 p.a.) and qualification allowance. Five-day, 371/2-hour week with 25 working days' holiday.—Applications to the Secretary, Queen Elizabeth College (University of London), Campden Hill Rd., W.8, by 7th January, 1967.

Hill Rd., W.8, by 7th January, 1967. [1648]

UNIVERSITY OF BIRMINGHAM.—The Department of Electron Physics seeks three Senior Electronics Technicians for responsible and challenging work in its Space Research programme. The work, which will include some travelling, consists of assisting with the design, development and testing of transistorized circuits of experiment to be string of transistorized circuits for experiment to the string of transistorized circuits for experiment will be given for persons appointed to study for higher qualifications should they so desire. The salary, dependent on age and qualifications. is in the range £850 to £1,250 per annum.—Applications to Professor J. Sayers, Electron Physics Department, University of Birmingham, P.O. Box 363, Edgbaston, Birmingham, 15.

ELECTRONIC ENGINEER

At the Electricity Council's Research Centre, Capenhurst, we wish to increase the number of Research Officers who are tackling problems within the general field of electronics. In particular, we are interested in a well qualified engineer who will work on the design of electronic instruments as needed for the range of the Research Centre's activities.

Other electronic engineers will be required to join the Research Groups working on specific problems such as;

> The Telecontrol of distribution systems; Suppression of harmonic disturbances; Infra-red camera displays.

These are Research Officer appointments and starting salaries will be within one of four salary bands within the overall range of £980-£3,025 depending on ability, experience and age.

Applications, or requests for further information to Mr. D. C. Page, Head of Personnel Services, Electricity Council Research Centre, Capenhurst, Chester, quoting reference No. WW/51



Bath University of Technology TECHNICIAN

A vacancy exists for a Technician in the School of Mathematics to assist in the maintenance and development of ELECTRONIC COMPUTERS and some electro-mechanical devices. Candidates should have experience in electronics and/or qualifications such as ONC or C. & G. (Intermediate) in electrical engineering.

Salary in the range £683-£968 according to age, experience and qualifications.

The laboratories are at present in Bristol but will move to Bath in 1968.

Further details and application form from the Secretary and Registrar (Dept. S), Bath University of Technology, Claverton Down, Bath. Please quote reference No. 66/108.



POST OFFICE EXECUTIVE ENGINEERS

At least 70 posts in London and Provinces for electrical, electronic and mechanical engineers to develop and design communications systems and postal service equipment.

QUALIFICATIONS: Degree or Dip. Tech. in Mechanical or Electrical Engineering, Physics, or Applied Physics or, exceptionally, very high professional attainment.

SALARY: (Inner London): £877-£1,806.

Promotion prospects.

AGE: At least 21 and normally under 35 on the 31st December of the year in which application is made. Some extensions for service in H.M. Forces or Overseas Civil Service. (Reference: S/322.)

ELECTRICAL ENGINEERS

urgently required to fill vacancies in Ministries of Aviation, Defence, Public Building and Works, and Transport, the Diplomatic Wireless Service, the Board of Trade (Civil Aviation) and other Departments. Vacancies in fields of (a) power, including building services, and (b) light currents and electronics.

QUALIFICATIONS: Degree or Dip. Tech. with 1st

QUALIFICATIONS: Degree or Dip. Tech. with 1st or 2nd class honours in Electrical Engineering or Physics, or have passes all examinations for A.M.I.E.E. or

A.M.I.E.R.E.

SALARY (Inner London): £1,143 (at 25)-£1,718.

Promotion prospects.

AGE: Normally at least 25 and under 35 on the 31st December of the year in which application is made. Some extensions for service in H.M. Forces or Overseas Civil Service, (Reference: S/85.)

COMMUNICATIONS—

ELECTRONIC SECURITY DEPARTMENT

Vacancies in N.W. London Laboratories for:-

(i) SCIENTIFIC OFFICERS and SENIOR SCIENTIFIC OFFICERS for research in Telecommunications Engineering. Experience in, or sufficient flexibility to adapt to, one of the following fields of research is required:

Computer and other Data Processing (both Analogue and Digital) for application to Telecommunications; Micro-miniature Techniques; Signal Analysis; Acoustics; Speech Analysis and Perception; Audio-frequency or Pulse Transmission.

QUALIFICATIONS: 1st or 2nd class honours degree, Dip. Tech., or equivalent or higher qualification in Electronic Engineering or Physics and, for S.S.O., at least 3 years' post-graduate experience.

SALARY: S.O. £971-£1,639;

S.S.O. (minimum age 26) £1,809-£2,220.

(ii) EXPERIMENTAL OFFICERS and ASSISTANT EXPERIMENTAL OFFICERS to undertake experimental work in Electronics or Telecommunications in support of research programmes in the above-mentioned fields.

QUALIFICATIONS: Degree, Dip. Tech., H.N.C., or equivalent in Engineering Physics. Under 22, minimum qualification is G.C.E. in five subjects, including two Scientific/Mathematical subjects at 'A' level or equivalent level.

SALARY: A.E.O. £608 (at 18)-£848 (at 22)-£1,067 (at 26 or over)-£1,293; E.O. (minimum age 26) £1,420-£1,799.

Prospects of permanent pensionable appointments. Successful candidates will be appointed to the Royal Naval Scientific Service and be seconded to the Communications—Electronic Security Department.

APPLICATIONS TO: Communications—Electronic Security Department, 8 Palmer Street, London, S,W.1.

MINISTRY OF DEFENCE (ARMY DEPARTMENT) FIGHTING VEHICLES RESEARCH AND DEVELOPMENT ESTABLISHMENT

Chertsey, Surrey

EXPERIMENTAL OFFICER, or ASSISTANT EXPERIMENTAL OFFICER aged at least 22, to be responsible for all aspects of radio interference and suppression on service vehicles and on fighting vehicle electrical/electronic components, and to advise on design matters involving radio communications and radio frequency measurements.

QUALIFICATIONS: Degree, Dip. Tech., H.N.C., or equivalent in appropriate subject: Good knowledge of communications systems over a frequency range of 1-1,000 Megacycles and the problems of instrumentation and measurement essential. Relevant experience and knowledge of modern circuit theory desirable.

SALARY: A.E.O. £803 (at 22)-£1,017 (at 26 or over)-£1,243; E.O. (minimum age 26) £1,365-£1,734.

Prospect of permanent pensionable appointment.

APPLICATIONS to Ministry of Defence, CE2(F) (AD), London, W.C.2.

ENGINEERING DRAUGHTSMEN

Vacancies in Ministry of Public Building and Works, Ministry of Defence, Post Office, and in other Departments for Engineering Draughtsmen in the fields of MECHANICAL, ELECTRICAL, and HEATING and VENTILATING ENGINEERING.

QUALIFICATIONS: O.N.C. (or equivalent) in appropriate subject, three years' training and, in addition, at least one year's drawing office experience.

SALARY (Inner London): £790 (at 20)-£1,220 (at 28 or over)-£1,338. Annual leave allowance 3 weeks and 3 days rising to 6 weeks.

AGE: At least 20. Promotion prospects. Where appropriate, time off for further technical study may be given.


(Reference: S/68.)

TRAINING SCHEMES

There are good opportunities for engineering training in the Post Office and in several Government Departments—Student Apprenticeships, Sandwich Courses, University Scholarships, Graduate Apprenticeships, Engineering Cadetships.

Write to Civil Service Commission for details.

Except where otherwise stated the above posts are pensionable and APPLICATION FORMS are obtainable from the Secretary, Civil Service Commission, Savile Row, London, W.1. Please quote reference where appropriate.



Engineer: now's your chance to use it...

with IBM Ireland. We are looking for young Irishmen with a knowledge of electro-mechanics to train as Data Processing Customer Engineers—a career which calls for a good deal of ambition and confidence. Is this what you're looking for? Here are the facts:—

 As a D.P.C.E. you will eventually work on some of the world's most advanced computer systems.

• Your salary will be very good, with plenty of opportunity for promotion to senior posts. It is IBM policy always to promote on merit.

 There are valuable benefits including a noncontributory pension scheme, free life assurance and sickness benefit.

 You will geta really thorough training on modern computers, and this will include opportunities for advanced computer training in Europe or in the U.S.A.

 To qualify you need to be between 21 and 27 and have some radio/radar or telecommunications experience. (A radar course with one of the armed forces would be ideal).

In short, this is an exciting opportunity to start on a really go-ahead career in a new environment. IBM Ireland is expanding fast so your chances of promotion in a short time are excellent.

Please write, giving details of age, experience and background to: The Personnel Officer, IBM Ireland Limited, 28 Fitzwilliam

Place, Dublin, 2, quoting ref. DP/WW/001.

IBM



TEST ENGINEERS

DIGITAL INSTRUMENTS

We have a number of vacancies for experienced men to work on production testing of digital voltmeters and counters.

Digital experience is not necessary, and to those without it the job offers a good chance to get in on up-to-date techniques. But applicants must be capable of fault diagnosis on transistorised equipment.

Salaries are between £16 per week and £1,350 p.a. according to ability and experience. Conditions are first class. The Company is expanding and, with 50% of its products going for export, the future looks good.

Write to C. S. J. Mardell, Personnel Officer, The Solartron Electronic Group, Ltd., Farnborough, Hants.



TEST ENGINEERS PYE TELECOMMUNICATIONS LTD. CAMBRIDGE

Due to rapid expansion of this Company in the communication field and the progressive promotion within the organization, a number of vacancies exist for engineers.

Ideally we are looking for men capable of fault finding and checking to an exacting specification V.H.F. and U.H.F. communication equipments involving valve and transistor circuitry. Training will be given to all applicants with the right background.

Suitable applicants will join our permanent staff and will enjoy the benefits of a Company which is offering first class financial rewards and rapid advancement within the organization.

Apply to:

The Personnel Manager,
Pye Telecommunications Ltd.,
Newmarket Road,
Cambridge.

Phone: Cambridge 61222.



RADIO TECHNICIANS

A number of sultably qualified candidates are required for permanent and pensionable employment in various parts of the U.K including London, but primarily Cheltenham. There are also opportunities for service abroad.

applicants must be 19 or over and be familiar with the use of frest Gear. They must have had Radio/Electronic workshop experience and offer at least "O" level OCE passes in English Language, Maths and/or Physics, or rold The City & Guilds Telecommunications Technician Intermediate Certificate or equivalent technical qualifications.

Pay according to age, e.g. at 19—x747, at 25—2962 (highest age pay on entry) rising by four annual increment to £1,044.

Prospects of promotion to grades in salary range £1,032-£1,691. There are a few posts carrying higher salarice.

Annual isaeva allowance of 3 weeks 3 days rising to 4 weeks 2 days. Normal Civil Service sick leave regulations apply.

Application forms available from:

Recruitment Officer (RT/3), Government Communications Headquarters, Oakley, Priors Road. CHELFENHAM, Glos.

THE University College of Cape Coast, Ghana, invites applications from suitably qualified persons to the post of Chief Technician in the Faculty of Chief Technician in the Faculty of Chief Technician in the Faculty of Chief Chie

A FULL-TIME technical experienced Salesman required for retail sales; write giving details of age, previous experience, salary required to—The Manager, Henry's Radio, Ltd., 303, Edgware Rd., London. W.2.

TEST and Service Engineer, experienced in testing, commissioning and servicing of relay and solid state logic systems required by company manufacturing machine tool controls, London, W.C.1. Applicants who are prepared to travel in U.K. and abroad should write to—Box WW 1630, Wireless World.

to—Box WW 1630, Wireless World.

UNIVERSITY OF BIRMINGHAM, The Department of Electron Physics seeks three Senior Electronics Technicians for responsible and challenging work in its Space Research programme. The work, which will include some travelling, consists of assistance with the design, developments and testing of transistorized circuits for experiments to be flown in rockets or satellites. Applicants should possess or expect to obtain shouldy their H.N.C. Opportunities are available and every encouragement will be given for persons appointed to study for higher qualifications should they so desire. The salary dependent on age and qualifications, is in the range £850 to £1,250 per annum. Applications to Professor J. Sayers, Electron Physics Department, University of Birmingham, P.O. Box 363, Edgbaston, Birmingham, 15.

Box 363, Edgbaston, Birmingham, 15. [1656]

CIVILIAN Instructor, Grade III Telecommunications. Four posts for men fully experienced in the maintenance of radio and/or terminal channelling equipment (including ancillary equipment such as d.c. telegraph machines and telephone exchanges) to teach Royal Signals technicians and trainees. Possession of appropriate O.N.C., C. & G. Certificate or equivalent could find the control of the control

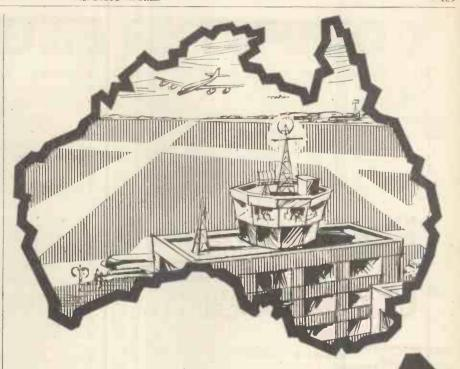
SCOTTISH HOME AND HEALTH DEPARTMENT

WIRELESS TECHNICIAN

I or more unestablished posts in Edinburgh or East Kilbride area for men aged 21 or over QUALIFICATIONS: Sound theoretical and practical knowledge of wireless engineering and wireless communications equipment, including V.H.F. apparatus required. Appropriate C. and G. or similar qualification an advantage. Must be able to

drive private and commercial vehicles. STARTING SALARY: £820 (aged 21) to £962 (age 25 or over): scale maximum

WRITE Establishment Officer, Room 366A, St. Andrew's House, Edinburgh, 1, for application form. Closing date 6th January, 1967.



radio technicia

AUSTRALIAN DEPARTMENT OF CIVIL AVIATION SELECTION TEAM IS NOW IN THE $\upsilon.K.$ INTERVIEWING THROUGHOUT THE COUNTRY.

The Department of Civil Aviation in Australia is responsible for the safety of aircraft operating in an area greater than that of Europe. The Department supplies essential common support services to the ten internal and fourteen international airlines which today use the country's airports

RADIO TECHNICIANS The Department urgently requires technicians for manufacture, assembly and cabling of equipment racks; installation of equipment, racks, transmitters, receivers, navigational aids and ancillary audio and control equipment; necessary tests and adjustments to ensure correct performances. Maintenance duties include regular performance tests to specified standards and the prompt diagnosis and reported faults. repair of reported faults.

TECHNICAL OFFICERS are required to assist professional engineering staff in design, planning and investigation activities associated with the above types of installation.

This is a young, progressive country with an ideal climate and expanding economy, and a stable employment record. For the skilled tradesman there is a real chance to follow a trade in a new country, in a secure industry with a first-class salary structure.

ADDRESS

Salaries: Technicians \$A2397—commencing
Technical Officer Grade 2. \$A3873-\$A4177
Technical Officer Grade 1. \$A3365-\$A3771.
With opportunities for promotion to Senior Technical Officer Grade 2—\$A4827-\$A5193—and beyond this to other senior grades.

Qualifications: City and Guilds Intermediate for Radio Technicians with higher qualifications for the Technical Officer positions.

Passages for successful applicants and their dependants will be arranged.

	If you meet our requirements and would like full details of the opportunitie coupon today to the Civil Aviation Recruitment Officer, Commonwealth of Aust Strand, London, W.C.2.	s available—send this ralia, Australia House,
1	NAME	AGE

TRADE W.W

COMPUTER ENGINEERS

Due to continued expansion NCR require additional ELECTRONIC and ELECTRO-MECHANICAL ENGINEERS for Computer Maintenance. Posts are available for men wishing to become Site Engineers.

Training Courses are arranged for suitably qualified men. H.N.C. Electronics, City & Guilds Final or equivalent standard required. Men from Forces with radar experience welcome.

Knowledge of electronic or electro-mechanical equipment necessary. Good Pension and Bonus Plan in operation.

Please write for application form to The Personnel Officer, The National Cash Register Company Ltd; 206/216 Marylebone Road, London NW1.

Plan your future with

RADAR Engineers required for installation and service duties by Ekoo Electronics, Ltd., for work in the field and their serv.ce laboratories based at Rochford, Essex. Suit ex-service radar technicians. Write, stating age and experience, to Personnel Manager, Ekoo Electronics, Ltd., Southend-on-Sea, Essex. [1657]

BOOKS, INSTRUCTIONS, ETC.

MANUALS, circuits of all British ex-W.D. 1939-45 Wireless equipment and instruments from original R.E.M.E. instructions; s.a.e. for list, over 70 types.— W. H. Bailev. 167a, Moffat Road, Thornton Heath, Sur-rey. CR4.8PZ.

ARTICLES FOR SALE

GOOD secondhand Ferrographs often available.—Reg. 2745 (Lon.).

Save up to 20% on tape recorders and Hi Fi, new and guaranteed cash only; s.a.e. lists.—Microservice, Fourways, Morris Lane, Halsali, Lancs. [165]

OLVERN precision W.W. pots: 50k ohms, clr.: 5505-181, 8011-262, 7334-632, 7331-632, 7037-226, 6505-15; also 40k ohms: 6610-15, 6511-43.—J. Cooper, Outwell, Wisbech, Cambs.

ONE Cossor oscillograph, one Windsor universal meter 88A, one record minor insulation tester. one tester T.M.S. No. I, 100s to 50kc/s with unit scale.—W. & G. (Challow), Ltd., Station Rd., East Challow, Wantage, Berkshire. Tel. Wantage 5315.

Wantage Berkshire. Tel. Wantage 5313.

ALL T/V spares, makers' exact replacements, LOPT's our speciality; e.g., Bush TV55, 79/6; Bush TV80, 95/-; Murphy V270/280, 89/6; V310/350, 410/340, 659/759, 85/-; p. 6, p. 5/-, c.w.o or c.o.d.; all available makes supplied; s.a.e. for enquiries or Telephone TID 5394 (day), 01-674-2481 (night). T.C.S. Mall Order Dept., Manstone, Ltd., 28, Brockley Cross, S.E.4, 1652

19 set Mk. III power units (American manufacture only), state quantity and price; also required, all types of dynamotors, rotary converters, inverters, etc., with 6- or 12-volt input, output between 220 and 300 volts at currents over 100ma; rood prices paid.—Box WW 1645, Wireless World.

SOO voits at currents over 100ma; rood prices paid.—Box WW 1645, Wireless World.

PFTTER deal for cash customers. We do not provide interest free credit but offer very generous
riscounts for cash. Call, write or 'phone—we will quote.
Every item of equipment despatched brand new insealed cartons. Agents for all leading makes, ampliers,
tuners. motors. Pick-ups, loudspeakers and tage recorders.—Audio Services. Ltd., 82. East Barnet Rd. New
Barnet. Herts. Tel. Barnet 6605.

MINIFICUX 4-track stereophonic/monophonic record/
playback heads, list price 6gns., special offer
55/- each, Minifux 4-track stereophonic/monophonic
ferrite erase heads, list price £3/10, special offer 32/6
ach, or supplied together (one of each) at £3/17/6:
all heads are supplied complete with fixing plates and
technical specifications; (send S.A.E. for details). Also
available, PAPST 2-speed direct-drive Capstan motors,
list price £12 special offer £3/10, post pald.—Lee
Electronics, 400, Edgware Rd. Paddington 5521.

NORTH THAMES GAS

ASSISTANT

COMMUNICATIONS OFFICER

Building and Property Maintenance Department at Fulham, S.W.6.

The duties will be in the general field of radio communications particularly, for fixed to mobile, short range hand-held, U.H.F. and V.H.F. fixed to fixed for telemetry and data transmission systems. The ability to analyse and give detailed assessment of circuitry and components and to prepare specifications is particularly required. Relevant experience should be not less than three years.

Salary will be within the range of £1,165 to £1,370 per annum according to age and experience.

Applications, stating age, qualifications and experience, should be addressed to :-Appointments Officer,

> North Thames Gas Board, 30 Kensington Church Street, London, W.8,

quoting reference WW/3022 and should arrive within 2 weeks of the appearance of this advertisement

RADIO COMMUNICATIONS

A ARTICLES WANTED

BUILT-IN radiogram transistorised chassis required for assembling.—Please write to CMS, Box 30589, Signarbit, Kenya.

WANTED.—Cash paid for valves, televisions, radios, any quantity.—S. Willetts, 43, Spon Lane, West Bromwich, Staffs.

WANTED.—Power supply unit with leads for a 1154 transmitter; will pay up to £5 if in working order.—Apply The Advertiser, 75, Franks Ave. New Malden. Surrey.

WANTED. all types of communications receivers and test equipment.—Details to R. T. & I. Electronics, Ltd., Ashville old Hall, Ashville Rd., London, E.11. Ley. 4986.

TELEVISIONS urgently wanted, any condition, large or small quantities, PX sets, slims 70°, 90° BBC2 sets, etc.; will collect S. England, top prices, immed, cash settlement.—Television Centre, Phone OI Far. 3991.

SERVICES OFFERED

EAVE it to us.

FOR all electronic wiring, large or small, metal fabrication, engraving, etc., competitive prices and excellent delivery.

APPLY Contracts Manager, Shirehall Electronics, Ltd., Station Yard, Borough Green, Sevenoaks, Kent. Tel. Borough Green 2612.

JOIN Audio Supply Association, 7/6 p.a. (65-page photographically illustrated, non-advertising) hi-fi catalogues, 4/6; your best guide for safe buying.—10. Clifford St., London, W.1.

THE LONDON SCHOOL OF ECONOMICS AND POLITICAL SCIENCE

Department of Social Psychology **TECHNICIAN**

required in the psychological laboratory. Applicants should be aged 17-23 and have, or be working to get, O.N.C. in electrical or mechanical engineering. The opportunity will be available for further study. The person appointed will work under the supervision of the Senior Technician on the design, development, construction and operation of apparatus for psychological experimentation, and routine maintenance of existing apparatus. A knowledge of either machine tools, CCTV, audio equipment or pulse circuitry would be an advantage. Salary in the range £525 at age 17, rising to £1,028. Applications to D. Nowell, Personnel Department, London School of Economics, Houghton Street Aldwych, London, W.C.2.

So you've thought about a career in computers.

Now think again.

Think about the better future we can offer you as an IBM Data Processing Customer Engineer.

This responsible position involves working in direct contact with customers on some of the world's most advanced Data Processing equipment. It calls for ambitious engineers; men with a confident manner, a pleasing personality and the ability to talk to all levels of customer management. Men who enjoy working largely on their own initiative.

Applicants must have a sound electronic and electro-mechanical background, such as ONC/HNC Electronic or Electrical, or Tele-communications experience, or Radar/Radio/Instrument Fitters course in the armed services.

You will start at £1,100 a year, more for special aptitude or experience. At IBM drive and initiative are rewarded particularly well; promotions are always made on merit and from within the company.

Soifyou want an interesting and rewarding career, are between 21 and 31 and can maintain the tradition of high quality service in one of the fastest growing companies in the country – write to us.

Send details of age, training and experience to Miss S. A. Jones, IBM United Kingdom Limited, 101 Wigmore Street, London, W.1, quoting reference DP/WW/582.

HONEYWELL EDP

Due to the ever-increasing demand for Series 200 Computers, the Test Department at Newhouse, Scotland, is being expanded and the following vacancies have arisen.

TEST ENGINEERS

required to undertake checkout of computer systems and peripheral equipments. An electronic or electromechanical background is desirable, but formal qualifications are not essential. Applicants must be prepared to work shifts.

INSTRUCTORS

required to undertake training of engineers on Series 200 Computers. A computer background is desirable, although not essential and persons with instructional experience are invited to apply.

PROGRAMMERS

required to assist in compilation of diagnostic and systems test programmes. While the programmes will be machine oriented, programmers will be expected to use Honeywell software routines and to keep abreast of developments in software. Applicants with previous programming experience are preferred, but applications from persons with computer experience are invited.

Assistance with housing and removal costs.

Write quoting Ref WW 87N, stating brief details of qualifications and experience to

Personnel Manager, Honeywell Controls Limited, Newhouse Industrial Estate, Motherwell, Scotland,

Honeywell

INSTRUMEN TECHNICIAN

The Electricity Council wishes to appoint an Instrument Technician to be responsible for maintaining a centralised pool of mainly electronic instruments at the Research Centre, Capenhurst, Chester.

The person appointed will be primarily responsible for the arrangement, in accordance with the policy of the Research Centre, of repairs carried out by outside agencies whenever appropriate; all internal repair work and maintaining calibrations and records.

Applicants should be experienced craftsmen with a knowledge of current electronic instruments and preferably qualified to O.N.C. standard.

Appointments will be made in the grade of Laboratory Technician on a scale rising to £1,445 p.a. according to experience and qualifications.

Applications to D. C. Page, Head of Personnel Services, Electricity Council Research Centre, Capenhurst, Chester. Quoting Ref. No. WW/56.

ELECTRICITY COUNCIL RESEARCH CENTRE

NATO ORGANIZATION (ALLIED LONG LINES AGENCY)

seeks

ENGINEER,

Holder of a telecommunications diploma, with considerable practical experience of long lines, in particular knowledge of PTT Techniques and procedures.

Initial place of duty will be Paris, and later, in 1967, Belgium.

Detailed curriculum vitae stating desired salary to be sent to Civilian Personnel Office, SHAPE, PARIS.

TOROIDAL Coil Winding, transformers, transductors, inductors, etc., designed and wound to order; quick delivery, 1 to 1,000.—Magtor, Ltd., 68, Dale St., Manchester, 1. Cen. 3031.

ELECTRONICON, Ltd.—From drawing board to production with minimum delay; let us be your research development, design and prototype department. Pilot production runs a speciality.—176, Lythalis Lane. Coventry. Tel. Nuneaton 2553 or Coventry 85544 [160

SERVICE & REPAIRS

B.B.C.2. TY, RADIO, TAPE REC. SERVICE SPARFS
U.H.F./625, modify your set to B.B.C.2. 1955 to 1963
Umodels covered, manufacturers' complete kits and
tuners, send for free list. Special offer: Pye/Ekco u.h.f.
complete conversion kit incl. tuner, transistorised IF
panel, accessories, circuits, etc., normally 18gns., our
price £8/10, post 5/6. Fireball Tuners, new, tested,
conversion of special manufacturers types suitable
for KB. Ultra, Ferguson, HMV. etc., 75/-, new turret
tuners, Brayhead 3001/3 58/6; Cyldon c/f 30/-; Brayhead 10, 16, 55Mc/s 19/6; KB 16, 55Mc/s 19/6; Ekco
16Mc/s 12/6; post 4/-, many others available. TV
Signal Boosters, transistorised, Pye/Labkear B1/B5 and
u.h.f. battery 75/-, u.h.f. mains 97/5, u.h.f. masthead 105/-, post free; L.O.F.Ts. scan coils, framed out
put transf. mains droppers, etc., for all popular makes
CRTS, 14, T. 19in from £4/5 calers only). Tape recarge sections and the section of the control of the control of the control
supplies, 64, Golders Manor Dr., London, N.W.II;
callers 589B, High Rd., N. Finchley, N.12 (near Granville Rd.). Hil. 9118 (day). Spe. 4032 (evg). [101

The Ministry of Defence (Air Force Department) has vacancies for Examiners in the Radio Division of the Aeronautical Inspection Service at RAF Sealand, Cheshire and RAF Henlow, Beds.

Qualifications. Applicants must be British subjects. They should have appropriate ONC, City and Guilds Intermediate or an equivalent certificate, or be able to show that they possess an equivalent standard of technical knowledge. Medical fitness for flying and service abroad and perfect colour perception are required.

£796 at age 21 increasing by annual increments to £1,129. Age 28 and over start 309. Good prospects of promotion to higher grades carrying salary maxima up at £1,009. to £1,995.

Holidays, Sickness, etc. Five day week; annual leave 3 weeks 3 days at start increasing to maximum of six weeks; sick leave benefits; canteen facilities.

Pension. Appointments will in the first instance be non-pensionable, but after a probationary period there may be opportunities to compete in Civil Service Commission competitions for established and pensionable posts.

Application and further details from

Ministry of Defence (CE3f(Air)) Sentinel House Southampton Row London, W.C.1

Selection is by interview in London. Travelling expenses paid.

MINISTRY OF DEFENCE

(NAVY DEPARTMENT)

Naval Construction Research Establishment, St. Leonard's Hill. Dunfermline, Fife.

ASSISTANT EXPERIMENTAL OFFICER **EXPERIMENTAL OFFICER**

to join a group responsible for the design and maintenance of a wide range of electronic instru-mentation and data processing systems also main-tenance of a computer and peripheral equipment.

OUALIFICATIONS: A University Degree or a Diploma in Technology or a Higher National Certificate in a scientific, engineering or mathematical subject. Applications will be considered from candidates with lesser qualifications but with equivalent experience in electronics and electro-mechanical systems.

SALARY: Assistant Experimental Officer: £803 (at 22) to £1,017 (at 26 or over) to £1,248. Experimental Officer (Minimum age 26) £1,343

The post is temporary, but there are opportunities to compete for permanent appointments.

Applications to include age, details of qualifica-tions and experience, to be addressed to the Chief Scientist at the above address.



ELECTRONICS TECHNICIAN

A technician is required for duties connected with the planning and progress of contracts for the production by outside industry of Harwell designed electronic equipment. This equipment covers many fields including radiation detection, data handling and digital logging. The holder of the post will be required to give technical assistance to contractors at any stage and will need to have an understanding of the detailed operation of the equipment and the appropriate test gear. The successful candidate will work initially at Bracknell and later at Harwell.

QUALIFICATIONS

Applicants must have served a recognised engineering apprenticeship in electronic or light current electrical engineering or have had equivalent training. They should have wide experience of the electronics industry and must possess a Higher National Certificate or equivalent qualification.

SALARY

£1,380 to £1,700 per annum.

TERMS

Five day week, 22 days leave a year plus public and privilege holidays. Sick pay scheme, contributory superannuation scheme, good transport facilities.

HOUSING

Housing, or assistance with house purchase, will be available to married applicants living beyond daily travelling distance.

For further details and an application form, please send a POSTCARD to Appointments Section "E" (E 3335/45) United Kingdom Atomic Energy Authority, A.E.R.E., Harwell, Didcot, Berks.

LEICESTERSHIRE LOUGHBOROUGH TECHNICAL COLLEGE

Principal: Il. Lester, B.Sc., Ph.D., F.R.I.C

DEPARTMENT OF ELECTRICAL **ENGINEERING**

Applications are invited from suitably qualified candidates for the post of Assistant Lecturer Grade 'B' in the Department of Electrical Engineering, Duties will include the teaching of Engineering Drawing (Electrical), Calculations and Sketching, Engineering Materials and and Sketching, Engineering Materials and Electrical Technology in Electrical Technician and Craft courses.

A thorough knowledge of modern electrical materials and drawing office practice is required. Previous full- or part-time teaching experience would be an advantage.

Salary will be in accordance with the Burnham Further Education Award, 1965, viz.: Assistant Lecturer Grade 'B', £955-£1,845, with placing on the appropriate scale according to qualifications and experience.

Further particulars may be obtained from Principal, Loughborough Technical College, Radmoor, Loughborough, Leicestershire, to whom completed applications should be returned by Monday, 16th January,

VALVES

VALVE cartons by return at keen prices; send 1/for all samples and list.—J. & A. Boxmakers, 75a,
Godwin St., Bradford, 1. [116

VALVES WANTED

WE buy valves for cash, large or small quantities, old types or the latest; send details, quotations by return.—Waltons Wireless Stores, 15, Church St.,

TEST EQUIPMENT - SURPLUS AND SECONDHAND

SIGNAL generators, oscilloscopes, output meters voltmeters, frequency meters, multi-range retc., etc., in stock.—R. T. & I. Electronics, Ltd. ville Old Hall, Ashville Rd., London, E.11. Ley:

NEW GRAM AND SOUND EQUIPMENT

GLASGOW,—Recorders bought, sold, exchanged; recorders or vice-versa.—Victor Morris, 343, Argyle St., Glasgow, C.2.

TAPE RECORDING ETC.

TAPE to disc transfer using latest feedback cutters; EPs from 21/-; s.a.e. leaflet.—Det 32, Hest Bank Lane, Lancaster.

32, Hest Bank Lane, Lanusser,

TAPE/DISC/TAPE transfer editing: duplicating; if
quality and durability matter (especially with LPs
from your precious tapes), consult Britain's oldest
transfer service. Fund raising records published for
schools. musical societies (tax free).—Sound News Productions. 10, Clifford St., London, W.1. Reg. 2745.

[108]

TECHNOCRATS

A selective placement service for engineers and technicians. Write or telephone to arrange an Interview, which can be outside working hours. free to the applicant.

Engineers for: Design — Development — Test & Service. Draughtsmen — Technical Writers — Prototype Wiremen -Inspectors.

TECHNOCRATS, 52 SHAFTESBURY AVE., LONDON, W.1 **GERrard** 5316-7

I minute from Piccadilly Circus. Opposite Globe Theatre

SENIOR TELEVISION ENGINEERS **GOVERNMENT OF UGANDA**

Qualifications: Higher National Certificate, City and Guilds full Technological or equivalent Certificate. Extensive experience in operation and maintenance of Vision Trans-mitters and associated F.M. Sound Transmitters; Vidicon Studio Cameras and Telecine and associated essential equipment. Training and control of staff.

Duties: To take charge of up-country station which normally takes network programmes but may need to originate the occasional local live programme. Each station is equipped with an S.K.W. Vista and an I.K.W. Sound Transmitter, a Videon Studio Camera Telecine.

Age Limits: 25-45 years.

Terms of Appointment: On contract for one or two tours of 21-27 months Salary (subject to local income tax) in scale \$23,280-82,619 p.a. according to experience. Terminal gratuity of 25%. Free family passages, educational allowgratuity of 25%. Free ances. Generous leave.

Candidates, who must be Nationals of the United Kingdom or the Republic of Ireland should apply, quoting RC 237/183/012 giving full names, age, qualifications and

MINISTRY OF OVERSEAS DEVELOPMENT.

Room 301, Eland House,

London, S.W.1.

UNIVERSITY OF ST. ANDREWS

SENIOR TECHNICAL OFFICER: **ELECTRONICS AND CHEMICAL** INSTRUMENTATION

Applications are invited from persons holding University degree with specialisation in electronics, or an equivalent technical qualification, for the post of Senior Technical Officer in the Department of Chemistry, St. Salvator's College, St. Andrews. The person appointed will be required to assist with the maintenance development of instruments used in teaching and research, and to be familiar with the high stability power supplies, amplifiers and oscillators as used in I.R., U.V., N.M.R., E.S.R., and Mass Spectrometers. Salary scale £1,500 \times £85 to £1,840 \times £85 to £2,265; initial placing according to qualifications and experience. Superannuation scheme; grant towards expenses of furniture removal. Further particulars may be obtained from the Secretary, St. Andrews, College University of St. Andrews, Fife, to whom applications should be sent with the name of a referee by 31st December, 1966.

TELEVISION ENGINEER GOVERNMENT OF UGANDA

Qualifications: Good educational background, Ordinary National Certificate, Grad. Institution of Electronics and Radio Engineers. Experience of video tape records operation and maintenance, or experience of studio vision equipment with mechanical workshop or instrument training.

Duties; To operate and maintain two Ampex Video Tape Recorders, one in the Kampain Studios and the other in small vehicle fitted with one Vidicon Camera Channel and Ancillary Equipment. The vehicle is used to record events all over Uganda, so candidates must be prepared to travel.

Age Limits: 25 to 45 years

Terms of Appointment: On contract for one or two tours 21-27 months.

Emoluments: Salary (subject to local income tax) in the scale £1,719 to £2,202 according to qualifications and experience. Terminal gratuity also payable. Free family passages, educational allowances. Generous leave.

Candidates, who must be nationals of the United Kingdom or the Republic of Ireland, should apply, quoting RC 237/183/ 014 giving full names, age, qualifications and experience.

MINISTRY OF OVERSEAS DEVELOPMENT

Room 301, Eland House, Stag Place, Victoria, London, 8.W.1.

AIR FORCE DEPARTMENT

ARE YOU INTERESTED IN DOING VITAL WORK ON RAF RADAR AND WIRELESS EQUIPMENT.

A Aged 19 or over and of good educational standard (GCE "O" level passes in English Language, Maths. and Physics or equivalent qualifications (desirable though not essential)).

Experienced in radio/radar servicing, with 3 years training/practical experience.

IF SO, WE OFFER: A first class opening as a Civilian Radio Technician. Starting salary of up to £962 p.a. (according to age), rising to £1,104, and good prospects of promotion (top posts in excess of £2,000 p.a.).

Facilities for Day release on full pay to attend ONC, HNC, City and Guilds, etc., courses at Technical College.

College.

\$ 5-day week and over 5 weeks leave and public holidays at the start, increasing gradually to amlsost 8 weeks, Excellent prospects of a good pension. If you do not qualify for a pension, then you receive a gratuity if you leave after at least 5 years service.

Appointment (through a trade test, which can be taken at a local RAF station and an interview) will be initially at RAF Scaland near Chester, RAF Carlisle or RAF Henlow, near Hitchin, Beds. Later it may be possible, to take up posts in other parts of the country.

Applicants should write to:

MINISTRY OF DEFENCE (CE 3h(Air)), SENTINEL HOUSE, SOUTHAMPTON ROW, LONDON, W.C.1., or call at No. 30 M.U. Sealand between the following times:—Monday-Friday 8.30 a.m. to 4 p.m. Saturday, 8.00a.m. to 12 noon.

W.C.1., or call at No. 30 M.I Saturday, 8.00a.m. to 12 noon.

Radar/Radio Technician

required to undertake maintenance of all ground equipment.

equipment. Experience on Selenia Radar and Valsala Radiosonde is desirable. Annual salary SR. 24,576 net. Plus Housing allowance SR. 3,880 net. Annual leave 45 days, fully paid salary. Transportation provided for candidate plus 3 members of family to and from Saudi Arabia upon ampleyment and termination.

3 members of tamily to and from Saudi Arabia upon employment and termination. (Present rate of exchange one $\mathfrak{L}=\operatorname{SR} 12.7$). (No currency restriction in Saudi Arabia.) Application stating age, education and full details of experience and technical courses attended together with the name and address of two people and one firm at least to whom reference can be made. be made.

To the Director General, Meteorological Directorate, Jeddah, P.O. Box 1358, Saudi Arabia.

University of East Anglia

SCHOOL OF BIOLOGICAL SCIENCES

Applications are invited for the post of TECHNICIAN in the Electronics Work-Duties entail servicing of wide range of electrical and electronic equipment, particularly pulse and nucleonic apparatus. Experience of fault finding in electronic equipment is essential and ability to follow circuit diagrams other than normal radio/ TV is desirable.

Salary scale £683-£968 per annum with supplementary allowance for approved qualifications.

Application forms from Administrative Assistant, School of Biological Sciences, University of East Anglia, Wilberforce Road, Norwich, NOR 77H.

Please quote reference E/W.

LONDON BOROUGH OF RICHMOND UPON THAMES

TWICKENHAM COLLEGE OF TECHNOLOGY,

Egerton Road, Twickenham, Middx.

Principal: J. P. Wolfenden, M.Sc., MIEE

Department of Engineering.

Applications invited for post of Demonstrator in Electronics and/or Electrical Engineering. Person appointed will be required to construct and set up demonstrations and laboratory experiments and maintain equipment with the minimum of supervision. In addition he will be expected to help with students' projects and research. An appropriate National Certificate or similar qualification would be an advantage. Facilities available for further study.

nearton wound be an advantage. Pacinities available for further study.

Salary (Grade A): £730—£1,520 plus London Allowance according to qualifications. Application forms obtainable from the College should be completed and returned to the Principal: (Quote B.134 W.W.)

QUALITY CONTROL & RELIABILITY ENGINEER

This is a newly created position in a fast expanding group of companies. The basic duties involve control of the quality and reliability of equipment and investigation into customers' complaints. An essential qualification is the ability to compile Test Schedules from the parameters laid down in Design Specifications. Minimum qualification H.N.C. and at least five years' experience on transistorised equipment. Salary dependent on qualifications and experience. Applications will be treated in strict confidence and should be addressed to

Mr. W. A. Rose, S.E. Laboratories (Engineering) Ltd., North Feltham Trading Estate, Feltham, Middx.

THE UNIVERSITY OF SUSSEX.

Applications are invited for the post of ELECTRONICS TECHNICIAN in the Chemical Laboratory for the servicing of electronic equipment with opportunity to design and construct new equipment.

Salary scale £653 to £938 per annum, plus supplementary allowance for appropriate qualifications.

Apply, as soon as possible, with full details including qualifications and experience, and the names of two referees, to the Laboratory Superintendent, Chemical Laboratory, the University of Sussex, Falmer, Brighton.

CHEMICAL LABORATORY.

********************* ELECTRONIC DESIGN & DEVELOPMENT ENGINEERS (ALL GRADES) SALARIES UP TO £2,800 p.a. ELECTRONIC TEST & SERVICE ENGINEERS (ALL GRADES) SALARIES UP TO £1,600 p.a. TECHNICAL SALES ENGINEERS (EXPERIENCED) SALARIES UP TO £2,500 p.a. TECHNICAL AUTHORS (ALL GRADES) SALARIES UP TO £1,800 p.a. ALSO

DRAUGHTSMEN, PRODUCTION ENGINEERS

We have over 500 registered vacancies for above types of engineers in the Home Counties and South England areas. If you have had at least 2 years' experience in British Industry and require a job which offers first class prospects, top salaries and interesting work

Phone (anytime day or night) or write to:



ELECTRONICS APPOINTMENTS LTD.,

Norman House, 105-109, Strand, W.C.2. TEMple Bar 5557-8.

ELECTRONIC ENGINEERS

Service Engineers required for Area Offices, throughout the United Kingdom, of well-known Company manufacturing Electronic Desk Calculating Machines. Applicants should possess a sound knowledge of basic electronics with experience in electronics, Radar, Radio and TV or similar field. Position is permanent and pensionable. Comprehensive training, on full pay, will be given to successful applicants. Please send full details of experience to the: Service Manager, Sumlock Comptometer Ltd., 102/108 Clerkenwell Road, E.C.1.

INSTRUMENT MECHANICS required for shift duties at

THORPE MARSH POWER STATION

Barnby Dun, Nr. Doncaster

Applicants should have had experience in the maintenance of modern control equipment and electronic systems. Possession of an appropriate City & Guilds Certificate would be an advantage, ample opportunity will be given to successful candidates to obtain experience on a wide variety of Instrumentation and Automatic Control Systems as applied to a large modern power station.

SALARY: £865 per annum with additions for shift allowance, premium time payments and productivity allowance, produces £22 4s. 9d. per week.

40-HOUR WEEK

OPTIONAL SUPERANNUATION SCHEME EXCELLENT HOLIDAY AND SICK PAY SCHEMES SERVICE INCREMENTS AFTER 2 AND 3 YEARS

APPLY in writing, giving age and details of experience, to the Station Superintendent, Central Electricity Generating Board, Thorpe Marsh Power Station, P.O. Box No. 1, Barnby Dun, near Doncaster.

SAVE on cost of hi-fl. See Audio Supply notice (advert.

MISCELLANEOUS

METALWORK, all types cabinets, chassis, racks. etc., to your own specification, capacity available for small milling and capstan work up to lin bar. PHILPOTT'S METALWORKS, Ltd., Chapman St.,

RECEIVERS AND AMPLIFIERS-SURPLUS AND SECONDHAND

HRO Rx5s, etc., AR88, CR100, BRT400, G209, S640, etc., etc., in stock:—R. T. & I. Electronics, Ltd., Ashville Old Hall, Ashville Rd., London, E.11. Ley, 4986.

TECHNICAL TRAINING

P.M.G. Certificates, City & Guilds Examinations, I.E.R.E. Also many non-examination courses in Radio, TV and Electronics. Study at home with world famous I.C.S. Write for free Prospectus stating subject to—International Correspondence Schools (Dept. 443), Intertext House, Parkgate Rd., London S.W.11:

ASSISTANT CONTROLLER OF TELECOMMUNICATIONS

required by the GOVERNMENT OF BRUNE I on contract for one tour of 30/36 months in the first instance. Salary scale equivalent to £1,708, rising to £3.024, a year including inducement pay. (No personal income tax in Brune) at present). Gratuity at rate of $12\frac{1}{2}$ % of emoluments on satisfactory completion of service. Children's education allowances. Outfit allowance £60. Free passages. Liberal leave on full salary. Partly furnished Government quarters at reasonable rental. Candidates, not over 45 years should preferably have qualifications; equivalent to exemption from the examination of the LE.E., and have a thorough knowledge and at least six years experience in one, or a combination of the following fields.

Radio Systems, H.F., V.H.F., U.H.F., wide and narrow band.

(2) Automatic exchange systems including conversion to state-wide dialling.
(3) External distribution and junction cable schemes.

The selected candidate will be responsible for the planning, provision, installation and maintenance of one of the above categories.

Apply to CROWN AGENTS, M. Dept., 4 Millbank, London, S.W.1, for application form and further par-ticulars, stating name, age, brief details of qualifications and experience, and quoting reference M2T/63300/WF.

London Borough of Richmond Upon Thames

ELECTRONICS LABORATORY TECHNICIAN

reqd. by Twickenham College of Technology for Electronics or Electrical Engineering Laboratories in Department of Engineering. Person appointed will be of Engineering. Person appointed will be reqd. to construct, set up and test circuits and maintain apparatus in well equipped laboratories. Varied and interesting work. National Certificate or equivalent an advantage. Facilities for study available. Salary—Misc. VII £930-£1,050 plus London Weighting (£75 if over 21). Application form (s.a.e.) from the Bursar, Twickenham College of Technology, Egerton Road, Twickenham, Middx., returnable immediately. (Outc. B.122 returnable immediately, (Quote B.122 WW)

YOUNG DESIGNERS

Opportunity for young designers trained in Electronics and Mechanics to enjoy future with progressive Company and further their experience in design of Colour Television Equipment.

Apply to: Personnel Officer,

Pye T.V.T. Ltd., Coldhams Lane, Cambridge.

Tel. Cambridge 45115.



TILALIF

for all your Component needs

WW-138 FOR FURTHER DETAILS

CITY & GUILDS (Electrical, etc.) on "Satisfaction or Refund of Fee" terms. Thousands of passes. For details of modern courses in all branches of electrical engineering, electronics, radio, T.V., automation, etc., send for 132-page handbook—free—B.I.E.T. (Dept. 152K), Aldermaston Court, Aldermaston, Berks. [146]

BECOME "Technically Qualified" in your spare time, guaranteed diploma and exam. home-study courses in radio, TV, servicing and maintenance. R.T.E.B., City & Guilds, etc., highly informative 120-page Guide—free.—Chambers College (Dept. 837K), 148. Holborn. London, E.C.I.

TUITION

I.E.R.E., City & Guilds and R.T.E.B. exams.; specialised I.C.S. home-study course will ensure success; to details of wide range of exam. and diploma courses in radio, TV and electronics, also new practical courses with kits, write to:—I.C.S. (Dept. xxx), Parkgate Rd. London, S.W.11.

London, S.W.11.

ALDERMASTON Court Postal Training for B.S.

Guilds, G.C.E., etc., prepares you privately for bigs pay and security as Technical or example and courses and of practice of the pay and security as Technical or Tarabolists and so passes. For details of exams and courses all branches of Engineering, Building, Electronics, etc. (including latest information on C.Eng.), write for 122 page handbook—free; please state interest.—British Institute of Engineering Technology. (Dept. 151K). Aldermaston Court, Aldermaston, Berks.

TRAIN TODAY FOR TOMORROW

Start training TODAY for one of the many first-class posts open to mechnically qualified men in the Radio and Electronics industry. ICS provide specialized training courses in all branches of Radio, Television and Electronics—one of these courses will help YOU to get a higher paid job. Why not fill in the coupon below and find out how?

- Courses include:
 RADIO/TY ENG. & SERVICING
 AUDIO FREQUENCY
- CLOSED CIRCUIT TV
- ELECTRONICS—many new courses
 ELECTRONIC MAINTENANCE
 INSTRUMENTATION AND
- SERVOMECHANISMS
- COMPUTERS
- •PRACTICAL RADIO (with kits)
- NEW PROGRAMMED COURSE ON ELECTRONIC FUNDAMENTALS

- Guaranteed Coaching for:
 Inst. Electronic & Radio Engs.
- C. & G. Telecom. Techns' Certs.
- C. & G. Supplementary Studies.
- R.T.E.B. Radio/T.V. Servicing Cert.
 Radio Amateurs' Examination
- P.M.G. Certs. in Radiotelegraphy

Start today - The ICS Way

INTERNATIONAL CORRESPONDENCE SCHOOLS

Dept. 230 Parkgate Rd., London, S.W.II.

Please send FREE book on

Name	
Address	

1.67

S.A. all Enquiries please. Mail Order only 46 KENILWORTH ROAD, EDGWARE, MIDDX. Tel.: STOnegrore 9314

RESISTANCE WIRES

EUREKA - CONSTANTAN

Most Gauges Available

NICKEL-CHROME MANGANIN NICKEL-SILVER

COPPER WIRE

ENAMELLED, TINNED, LITZ, COTTON AND SILK COVERED SMALL ORDERS PROMPTLY DESPATCHED B.A. SCREWS, NUTS, WASHERS soldering tags, eyelets and rivets EBONITE and BAKELITE PANELS. TUFNOL ROD, PAXOLIN TYPE COIL FORMERS AND TUBES. ALL DIAMETERS

SEND STAMP FOR LIST. TRADE SUPPLIED. POST RADIO SUPPLIES

33 Bourne Gardens, London, E.4 Phone: Clissold 4688.

WW-140 FOR FURTHER DETAILS

OSMABET LTD.

WE MAKE TRANSFORMERS AMONGST OTHER THINGS

WE MAKE TRANSFORMERS AMONGST OTHER THINGS AUTO TRANSFORMERS, 110-220-240 v. A.C. up/down, up/down, up/down, 101/stouded fitted terminal blocks, 50 v., 22/6, 75 v. 27/6, 100 v. 32/6; 150 v. 37/6; 200 v., 55/-; 300 v., 70/-; 400 v. \$5/-; 500 v., 120/-; 1000 v., 160/-; 1500 v. £12; 2000 v., £17. MAINS ISOLATION TRANSFORMERS. 200/240 v. A.C., 1 : 1 ratio 100 v., 70/-; 200 v., 110/-; 500 v., 240/-.

MAINS TRANSFORMERS. Input 200/240 v. A.C., TX1.425-0-425 250 Ma. 6.3 v. 2 a. ct., 6.3 v. 4 a. ct., 0.5-6.3 v., 3 a., 110/-; TX3.250-0-250 80 Ma.; 6.3 v. 2 a. ct., 6.6 v. 1 a., 45/-; TX6.300-0-300 120 Ma.; 6.3 v. 2 a. ct., 6.3 v. 3 a., 25/-; TX7.250-0-250 80 Ma.; 6.3 v. 2 a. ct., 6.3 v. 2 a. ct., 6.6 v. TX7.250-0-350 40-550 40 Ma.; 6.3 v. 2 a. ct., 6.3 v.

2-6-12 v. 1 a.. 15/- 2 a., 22/6; 4 a., 26/-; 6 a., 32/6. Bridge contact rees, 2 a., 8/6; 3 a., 12/-.

COUNTER TRANSFORMERS. Multi ratio MRT/10, 39 ratios, inc. p.p. 7/10 wr. 25/-; Mullard 5/10 UL 45/-, 3/3, 25/-, etc., etc. Carriage extra all transformers minimum 3/6 to 7/6 each. Comprehensive range of transformers and chokes stocked.

TRANSFORMERS WOUND TO YOUR SPECIFICATION BULK TAPE ERASER and head demagnetiser, 200/250 g. A. BULK TAPE ERASER and head demagnetiser, 200/250 v. A.C., sultable any size spool, any type head, 35/-. Leadet S.A.E. PLUORESCENT LOW YOUTAGE LIGHTING, input 6, 12 or 24 v. D.C., extensive range all fittings and inverters. Liet 8.A.E. LOUDSPEAKERS, SPECIAL OFFER. Brand new, famous make heavy duty, 12in., 15 w., 80/-; 25 w., 90/-; 35 w., 140/-. 3 or 15 ohms, postage all speakers, 8/6 each.

CONDENSERS. Electrolytics 5000/50 v., 15/-; 2500/50 v., 7/6; 5000/12 v., 4/6; 1000/25 v., 3/6; 500/330 v., 10/6; 200/450 v., 5/-; 100 v. 400/275 v., 5/-; 100 v. 200/350 v., 5/-. Minimum postage 1/6.

RADIOGRAM CHASSIS. Many types available. Am; Am/Fm; Stereo, etc. S.A.E. Illustrated catalogue.

SPECIAL OFFER

Garrard Autochangers, new stock to be cleared, 200/250 v. A.C. So c/s. Type 1000 at £5: Type 2000 at £5:15/e. Type 3000 at £5:15/e. Type 3000 at £6:10/e. at less cartridge, slngle player with cartridge BRP 12 at 70/-, ceramic Garrard stereo cartridge EV98 at 12/6. Carriage all changers, 7/6.

WANTED

URGENTLY - FOR CASH T-217/GR TRANSMITTERS MD-129A/GR MODULATORS R-278B/GR RECEIVERS AND SPARES

(PART OF AN/GRC-27)

SUTTON ELECTRONICS SALTHOUSE, HOLT, NORFOLK CLEY 289

WW-142 FOR FURTHER DETAILS

MANUFACTURERS OF ELECTRONIC EQUIPMENT

Can we assist you by manufacturing Control Panels, Assemblies, Sub-Assemblies. Long or short runs. Quality guaranteed.

Rock & Taylor Ltd., Hayes Lane Trading Estate, Lye, Worcs. Tele:- Lye 2807/2822

WW-143 FOR FURTHER DETAILS

SPECIAL OFFER! ARMSTRONG, GARRARD, GOODMAN UNITS, 331% Deposit, Bal. over 12 months. Bal. over 12 months.

A.L. Stamford Ltd. 98 Weymouth Terr.,

London, E.2.



WW-144 FOR FURTHER DETAILS

DINSDALE MK II AMPLIFIERS

Printed circuits and parts for mono and stereo versions. Special new power amp, printed board eliminates earth loop problems.

Multiplex Decoder, 'Hi Fi News' G, D, Browne circuit with new P.C, board, all parts available including coils. Parts for WW 20 watt amplifier including Driver Transformer. SAE for

MULLARD 10W A.B. TRANSISTOR AMPLIFIER. SPECIAL CLEARANCE
Printed Circuit Boards to Mullard specification fully drilled and fluxed. Price 4/- each or 7/- for two post free.

Layout Diagrams 9d each.

List of other parts available sent with each order.

HART ELECTRONICS
321 Great Western Street, MANCHESTER 14

WW-145 FOR FURTHER DETAILS

OLRUS ELECTRONICS LTD.

PAD 1515

9 Norfolk Place (off Praed St.) London, W.2

F	ACTORY	NEW		FULLY GUARANTEED
	Valves	Valves-	_7	Transistors-Diodes-Zener
91	4/6 GZ34	10/- 68N7GTB	-	AF139 15/- OAZ202 8/6 OC59 18/6

DAF91 4/6	GZ34 10/-	68N7GTB	AF139 15/-	OAZ202 8/6	OC59 18/6
DAF96 6/6	PC86 11/-	7/-	AF186 19/6	OAZ203 8/6	OC60 17/8
DF91 3/-	PC88 11/-	6V6GT 6/6	AFY19 22/6	OAZ204 8/6	OC65 22/6
DF96 7/-	PC97 7/6	6X5GT 6/-	AFZ11 17/-	OAZ205 8/6	OC66 25/-
DK91 5/6	PCC84 6/-	25L6GT 6/6	AFZ12 12/6 ASY26 6/6	OAZ206 8/6 OAZ207 9/6	OC70 4/- OC71 4/-
DK92 8/-	PCC89 11/-	30C15 10/-			OC71 4/- OC72 5/-
DK96 7/-	PCC189 11/-	30FL2 10/6 30FL14 11/-	ASY28 6/6 ASZ20 7/6	OAZ208 6/6 OAZ209 6/6	OC72 5/- OC73 7/6
DL92 5/- DL94 5/9	PCF80 7/-	30L15 11/-	GET20 10/-	OAZ210 6/6	OC75 6/-
DL96 7/-	PCF86 8/6	30P12 9/-	GET102 6/-	OAZ211 6/6	OC76 5/-
DY86 6/4	PCL82 7/-	30P19 13/-	GET103 4/6	OAZ212 6/6	OC77 7/-
EBC41 7/6	PCL83 8/6	30PL2 10/6	GET105 8/6	OAZ213 6/6	OC78 5/-
EBC81 6/3	PCL84 7/6	30PL13 12/-	GET113 5/-	OAZ222 9/8	OC78D 5/-
EBC90 4/3	PCL85 9/-	35L6GT 6/-	GET114 4/-	OAZ242 4/6	OC81 5/-
EBF89 6/9	PCL86 8/6	35Z5GT 5/6	GET115 9/-	OAZ245 4/6	OC81D 5/-
ECC81 4/-	PL36 9/-	50L6GT 6/6	GET11612/6	OAZ246 4/8	OC81M 5/-
ECC82 5/-	PL81 7/-	AC107 10/-	NKT213 6/-	OAZ247 4/8	OC81DM 5/-
ECC83 5/6	PL82 6/6	AC126 6/6	NKT216 7/6	OAZ290 9/6	OC81Z 9/-
ECC85 5/-	PL83 6/6	AC127 7/6	NKT251 5/-	OAZ291 9/6	OC82 6/-
ECF80 7/-	PL84 6/6	AC127Z 9/6	NKT255 6/6	OAZ292 9/6	OC82D 5/-
ECH35 10/9	PL500 13/6	AC128 6/6	NKT304 8/-	OC16 20/-	OC82 5/-
ECH42 9/-	PY32 8/6	AC176 7/6	NKT403	OC19 7/6	OC84 6/~
ECH81 5/2	PY81 6/-	ACY17 8/6	17,6	OC22 10/-	OC122 15/-
ECH84 8/10	PY82 5/6	ACY18 5/6	OA5 4/-	OC23 12/8	OC139 7/6
ECL80 7/-	PY83 6/- PY88 7/3	ACY19 6/6	OA7 4/-	OC24 17/6	OC140 9/6
ECL82 -6/3	UBC41 7/6	ACY20 5/-	OA10 3/-	OC25 9/6	OC169 5/-
ECL86 9/-	UBC81 7/6	ACY21 6/-	OA47 3/-	OC26 7/6	OC170 5/-
EF80 5/-	UCC85 6/6	AD140 16/-	OA70 2/-	OC28 12/6	OC171 6/-
EF86 6/3	UCH42 8/6	AD149 16/-	OA73 2/6	OC29 15/-	OC200 7/6
EF183 6/4	UCH81 6/3	AD161 11/-	OA79 2/6	OC35 12/6	OC201 11/6
EF184 6/4	UCL82 7.3	AD162 11/-	OA81 2/6	OC36 12/6 OC41 6/-	OC202 13/6 OC203 10/6
EL34 9/6	UL41 8/6	ADT14015/- AF102 18/-	OA85 3/- OA86 4/-	OC42 5/-	OC203 10/6 OC204 15/-
EL41 8/6	UL84 6/8	AF114 6/6	OA90 2/6	OC43 9/-	OC204 15/-
EL84 4/9 EM84 7/-	UY85 5/6	AF115 6/-	OA91 2/6	OC44 5/-	OC206 22/6
EY51 7/-	U25 9/6	AF116 6/6	OA95 2/6	OC44M 5/6	ORP12 8/6
EY86 6/6	U26 8/6	AF117 5/-	OA200 3/3	OC45 4/-	ORP60 5/-
EZ40 7/6	5U4GB 6/6	AF118 12/6	OA202 4/3	OC45M 4/-	18202 4/6
EZ80 5/-	5Y3GT 5/-	AF124 9/-	OA210 7/6	OC46 5/8	28012 20/-
EZ81 5/-	5Z4GT 8/-	AF125 8/6	OA211 9/6	OC47 7/6	28012A 25/-
EZ90 4/-	6F23 10/-	AF126 8/-	OAZ20011/-	OC57 16/-	28013 20/-
GZ32 10/-		AF127 8/-	OAZ20110/-	OC58 17/6	
		1			

C.W.O. only

P. & P. 2/- in £

1/- minimum

METAL WORK-PANELS-CHASSIS For P.W. P.E. Constructional Projects 8 WATT PUSH-PULL O.P.

AMPLIFIER £5.5.0 (6/- Carr.) 200-240 A.C. mains. Base, treble and vol-controls. EZ80, ECC83 and 2-EL84's. Chassis 12-x 3½ x 3½n. With o.p. trans. for 2-3 ohn speaker. Front panel (normáliy screwed to chassis) may be removed and used as flying panel. With creum/black control as flying panel. With creum/blace panel whole length of front-chassis



STEREO-AMPLIFIER 2 x 4 WATT

Valves ECC83, $2 \times$ EL94, on printed circuit approx. $4 \times$ 4in. Neg. feedback. Controls (vol., treble, bass) on separate panel, $4 \nmid \times$ 5in. Separate power pack with rect., double wound mains trans., connection socket, etc. Supplied fully wired and tested with two O.P. transformers for 3-ohm speakers, only 25 / 10 / (7/8 P. & P.). Two speakers, Sin., 3-ohm for 20 / (-each, post paid, if ordered with above Amp.

DECCA Deram Stereo Cartridge (latest type Blue Tlp), £3 (List £4/1/6). Post 2/-. ORP 12 Cell, 8/- (post 1/-).

"SUPER SIX" L.W. & M.W. TRANSISTOR RADIO

Cabinet vinyl covered, two tone $11\times71\times31$ in., 6 transistors and dlode. Superhet. 6×4 n. speaker. Printed circuit with component positions on reverse, Ferrite aerial, 330 mW output. Booklet 2/-. Complete set of parts £4 (5/- post). P.P.9 but., 3 9. Fully built £6 7/6. Carr. paid.

NEW 6 PUSHBUTTON STEREOGRAM CHASSIS

M.W., S.W.1, S.W.2, V.H.F., Gram, Stereo Gram. Two separate channels for Stereo Gram, with balance control. Also operates with two speakers on Radio. Chagsis size 15x7x5[ih. high. Dial cream and red 15x3in. Valves ECC58, ECH81, EP89, 2x ECL86, EM84 and Rect. 190-500 M; 18-51 M; 40-187 M; 86-100 Mc/s. Price £19/19/carr. paid, or £6/13/- deposit and 5 monthly payments of £2/16/6. Total H.P. price £20/15/6. Cream moulded escutcheon included. Carrlage to N. Ireland 20/- extra.

TAPE AMPLIFIER FOR MAGNAVOX TAPE DECKS

—2 or 4 TRACK (4 TRACK 25/- EXTRA)

Chassis 12½ × 5½ × 4½1n. high. Plastle front panel "gold" flukh—12½ × 4½n., 200-250 A.C.
Record/Playback amp. switch: Off/On-Tone: Vol/Mic. Vol/Gram; Mic. Input; Gram.
Input; Monitor; Speaker conditions of the property of the

85/- (8/- carr.).
3-SPEED MAGNAVOX 2-TRACK TAPE DECK £10/17/6; 4 Track £12/15/-. Complete Recorders (with speed compensation). 2-Track £29, 4-Track £32 (carr. 25/-). Worth £10 more, on normal retail prices.

Send 6d. for 20-page illustrated catalogue. Bulk enquirles invited for Export.

GLADSTONE RADIO

66 ELMS ROAD, ALDERSHOT. HANTS. Aldershot 22240. (1 min. from station and buses. Closed Wednesday afternoon.

The PUNCH you need!

HOLE PUNCHES

Instant Type	
lin. diameter	6/10 ea.
Screw-up Type	
15/32in, diameter Toggle switch	8/6 ea.
in	8/6 ea.
in. ,, B7G	9/- ea.
in. ,, B8A, B9A	9/6 ea.
13 in	10/2 ea
kin.	10/8 ea.
lin. ,,	., 11/8 ea.
1 in. , Int. Octal	13/4 ea.
lin.	16/2 ea.
131-	18/10 ea.
11:- 890	21/8 ea.
131	24/4 ea.
O to the Manager	33/2 ea.
Zin, Pleter	3 6

No extra charge for postage and packing in the U.K.

Tompkins & Longman

237 GIPSY ROAD. WEST NORWOOD, S.E.27 Tel.: Gipsy 5000

HAMMERITE HAMMER PATTERN BRUSH PAINT FOR PANELS, METALWORK, ETC.

3/6 tin e just brush on e withstands 150°C, oil, water etc. COLOURS; Blue, silver, black or bronze. 2\frac{1}{2} oz tins, 3\frac{3}{6}. \frac{1}{2} pint \frac{7}{6}. \frac{1}{2} pint \frac{15}{6}. \frac{1}{2} gallon \frac{35}{6}. \frac{2}{2} oz tins, \frac{3}{6}. \frac{1}{2} pint \frac{7}{6}. \frac{1}{2} pint \frac{1}{2} pint \frac{1}

From component shops or direct from the manufacturer: FINNIGAN SPECIALITY PAINTS (W) Mickley Square, Tel: Stocksfield 2280 Stocksfield, Northumberland,

WW-147 FOR FURTHER DETAILS

KINGSTON-UPON-HULL Education Committee, College of Technology, Principal E. Jones, M.Sc., F.R.I.C. The Courses for P.M.G. certificates and the radar maintenance certificate, also in electrical and electronic engineering.—Information from College of Technology, Queen's Gardens, Kingston-upon-Hull.

STUDY Radio, Television & Electronics with the world's largest home-study organization. I.E.R.E., City & Guilds, R.T.E.B., etc. Also practical courses with equipment. All books supplied. Write for free prospectus stating subject to I.C.S., Intertext House, Parkgate Rd. (Dept. 442), London. S.W.1I. [167]



CAPACITY 15pi to 111 µF RESISTANCE 0.1Ω to 100KΩ INDUCTANCE 1mH to 10H VOLTAGE DIVIDERS and WHEATSTONE BRIDGES

LIONMOUNT & CO. LTD, BELLEVUE ROAD, NEW SOUTHGATE, LONDON, N.II, ENGLAND. Tel: Enterprise 7047.

WW-148 FOR FURTHER DETAILS

MEASURING METHODS AND DEVICES IN ELECTRONICS

PHILIPS TECHNICAL LIBRARY

by A. C. J. Berrens.

Postage 1/3.

TRANSISTOR RANSISTOR BIAS TABLES, by E. Wolfendale. 21/-. Postage 1/-.

SILICON AND GERMANIUM POWER RECTIFIER TECHNOLOGY, by R. Wells. 47/6. Postage 1/6.

TRANSISTOR SPECIFICATIONS AND SUBSTITUTION HANDBOOK, 1967. Tech. Press, 21/-. Postage 1/-.

TAPE RECORDER SERVICING MANUAL, by H. W. Hellyer. 63/-. Postage 2/6.

AUTOMATIC CONTROL SYSTEMS EX-PLAINED, by R. J. G. Pitman, 25/-. Postage

BASIC DIGITAL COMPUTER CONCEPTS. by D. Whitworth, 25/-. Postage 1/-.

CHARACTERISTICS AND LIMITATIONS OF TRANSISTORS. Vol. 4, by R. D Thornton and others. 20/-. Postage I/-.

TRANSISTOR CIRCUIT DESIGN ANALYSIS, by E. Wolfendale, 70/-. Postage

RADIO VALVE DATA, compiled by "W.W." 8th Edition. 9/6. Postage I/-.

THE MODERN BOOK

BRITAIN'S LARGEST STOCKIST

of British and American Technical Books. 19-21 PRAED STREET

LONDON, W.2 'Phone: PADdington 4185

Closed Sat. | p.m.

ww-146 FOR FURTHER DETAILS

LAWSON BRAND NEW TELEVISION THRES

are surplied with every tube.

Terms: C.W.O. Carriage and insurance 8/6.

LAWSON TUBBS

18 CHURCHDOWN RD., MALVERN, WORCS.

Tel. MAL 2100

JURPLUS IA:

1355 set Circuit & Notes
ILE, O. Technical Instructions
38 set Technical Instructions
46 set Working Instructions
86 set Working Instructions
80 set Technical Instructions
80 c.221 Circuit & Notes
Wavemeter Class D. Tech. Ins.
18 set Circuit & Notes
CR.100/B28 Circuit & Notes
CR.100/B28 Circuit & Notes
R.107 Circuit & Notes
A.R.88D Instruction Manual
62 set Circuit & Notes
52 set Sender and Receiver Circuits
52 set Sender and Receiver Circuits
Circuit Diagrams 36 cach post free

Postage Rates apply to U.K. only.

SURPLUS HANDBOOKS

oz Sci. Schulet and Receives American Ground Diagrams 3; cach, post free. R.1116/A. R.1224/A. R.1355, RF.24, 25 & 26, A.1134, T.1154 (all models), BO.342, BO.312, BO.345, E. M.P., R., BO.624, 22 SET Resistor Colour Code Indicator, 1/6, p/p 6d.

WW-150 FOR FURTHER DETAILS

INSTRUCTIONAL HANDBOOK SUPPLIES, DE TALBOT HOUSE, 23 TALBOT GARDENS, LEEDS, 8

Complete fitting instructions The continually increasing demand for tubes of the very highest performance and reliability is now being met by the new Lawson "Century 99" range of C.R.T.s.

> "Century 99" are absolutely brand new tubes throughout, manufactured by Britain's largest C.R.T. manufacturers. They are guaranteed to give absolutely superb performance, needle sharp definition, screens of the very latest type giving maximum Contrast and Light output; together with high reliability and very long life.

> "Century 99" are a complete range of tubes, in all sizes for all British sets manufactured 1947-1964.

> Our stocks are very large and we can supply the EXACT tube you require by return.

WW-149 FOR FURTHER DETAILS

4/6 p/p 6d
4/6 p/p 6d
3/6 p/p 6d
4/6 p/p 6d
6/6 p/p 6d
6/6 post free

Dept. W.W.



12"-£4	*	10	:	0
14"—£5	:	10	:	0
17" 65		19	۰	0

19"-£6:19:0

21"-£7:15:0

QUARTERLY ELECTRIC CHECK METERS, Reconditioned as new, 200/250 v. 10 A. 42/6; 15 A. 52/6; 20 A. 57/6. Other amperages available. 2 years' guarantee: TWIN GONG TELEPHONE, extensions bells, 21/-.

TELEPHONE TYPE HAND GENERATORS, 50 v. bell ringing 9/6 BRASS JACK STRIPS, 20 Jack Sockets in each strip. Size approx. 11×34 in. 17/6. P.P. 4/-.

LONDON CENTRAL

HORTSMANN CLOCKWORK TIME SWITCHES, 5A., one on.

10-WAY PRESS-BUTTON INTER-COM TELEPHONES in Bakelite case with junction box hundset. Thoroughly overhauled. Guaranteed. £6/10/- per Unit.

20-WAY PRESS-BUTTON INTER-COM TELEPHONES in Bakelite case with junction box. Thoroughly overhauled. Guaranteed. 27/15/- per Unit.

Ouranteed. 277,15/- per Unit.

WIRELESS SET No. 38 A.F.V. Freq. range 7.3 to 9.0 Me/sWorking range \(^1_2\) to 2 miles. Size 10\(^1_2\) \times 4 \times 6\(^1_2\) in. Weight 6\(^1_2\) ib.

Includes power supply 8\(^1_2\) may appre valves and vibrator, also tank nerial with base. \(^1_2\) 6 per pair or \(^1_2\) single. P.P. 26\(^1_2\)
ELECTRICITY SLOT METERS (1). In slot) for A.C. mains. Fixed tariff to your requirements. Suitable for hotels, etc. 200/350 v. 10.4 S(9).—15 A. 9(9).—20.4. 10(9).—P.F. 7/8. Other amperages available. Reconditioned as new, 2 years guarantee.

ne off position, complete with key and connected in metal box. 30/-. P.P. 5/-.

P.M. MOVING COLL SPEAKERS. 5in. 9/8; Sin. 3 ohm 10/6. Elliptical 7 × 4in. 3 ohm 10/6. P.P. 3/6.

MOVING COIL HEADPHONES, chamois leather earplece, 25/-.

8-BANK UNISELECTOR SWITCHES. 25 contacts, alternate wiping £2/15/-; 8 bank half wipe £2/15/-; 6 bank half wipe, 25 contacts 47/6. P.P. 3/6.

DESK PHONES. Black Bakelite cases complete with hand set and internal bell, 42/6. P.P. 6/-.

and internal bell, 42/6. P.F. 6/-.

HIGH-SPEED ELECTRO-MAGNETIC COUNTERS. Ex-Govt.

P.C. Size 4×1×1in. Single coll, 2,300Ω. 0-999, 25/50 v. D.C. Size 4×1×1in Single coil 500Ω, 8/6. P.P. 3/6.

EX GOVT. BALANCED ARMATURE THROAT MIKES complete ith plug, new, 7/6. P.P. 3/6

23 LISLE ST. (GER 2969) LONDON W.C.2 Closed Thursday 1 p.m. Open all day Saturday

URGENT, RICHARD G. BIGNELL, age 19, information or whereabouts.—Please write to:—Box WW 97, Wireless World.

ELECTRICAL, mechanical and wiring assembly work undertaken.—Apply A. C. Egerton Engineering, Walters Yard, High Street, Bromley, Kent. 194
AIRTRONICS, Ltd., for coil winding, assembly and wiring of electronic equipment, transistorised subunit, sheet metal work.—3a, Walerand Rd., London, S.E.13 Tel. Lee Green 1706.

EXCHANGES

URGENTLY wanted, manuals or instruction books, data. etc., on American or British Army, Navy or Air Force radio and electrical equipment.—Harris, 93, Wardour St., W.1.

CAPACITY AVAILABLE

BUILDING A "SCOPE"

Indicator unit type 10Q53. One of the finest units to appear on the surplus market, modern manufacturer, 15.B.7.9. and 3.1.0. valves, built in E.H.T. unit producing 3kV to a modern version of the 5in. V.C.R. 97 tube, brilliance, focus, X and Y shift. Controls on front panel ideal for conversion to an oscilloscope, circuit diagram supplied. Size of unit 7in. x 7½in. x 19in. long. Brand new in makers case. 60/- carriage 19/-.

New Catalogue No. 17. Government and manufacturers surplus. Also new components. 3/- Post Free.

SANGER EXCOVI ELECTRICAL SUPPLIES RADIO CONTROL BRIGHTON 65806 WW-153 FOR FURTHER DETAILS

DEIMOSLTD

TAPE RECORDERS FOR RESEARCH, INDUSTRY AND PROFESSIONAL AUDIO

single and multichannel 8 CORWELL LANE, HILLINGDON, MDX.

HAYes 3561 WW-154 FOR FURTHER DETAILS

TV and Radio, City & Guilds, R.T.E.B., Certs., etc., on "satisfaction or refund of fee" terms, thousands of passes. For full details of exams and home training courses (including practical equipment) in all branches of radio. Tv. electronics, etc., write for 132-page handbook—free; please state subject.—British Institute of Engineering Technology (Dept. 150K), Aldermaston Court, Aldermaston Berks.

The ADIO officers see the world. Seaguing and shore

RADIO officers see the world. Sea-going and shore appointments. Trainee vacancies during 1967. Grants available. Day and boarding students. Stamp for prospectus.—Wireless College. Colwyn Bay. 1128

PERSONAL

Grampian

HOUSE names in gold leaf on wood, 4ln×16ln, post free 57/6 from Wood Lodge Studio. Hilltown, N.I.

A GUIDE " III LP. & STEREO RECORDS Coal E. Detto Ltd.

THE ONLY COMPREHENSIVE RANGE OF RECORD MAINTENANCE **EOUIPMENT** IN THE WORLD!

Send stamps value 9d, for 16 page booklet and supplementary data sheet Nos. 1 and 4 giving the fullest and latest

CECIL E. WATTS LIMITED Darby House Sunbury-on-Thames, Middx

WW_IST FOR FURTHER DETAILS

COMPONENTS

POSTAL SERVICE (Sealed DEAC Ni-Cad)

PP3 Equiv.: 9v. 37/- (p. & p. 2/-)
U2 Equiv.: 1.25v. 32/6 (p. & p. 2/-)
U7 Equiv.: 1.25v. 12/- (p. & p. 1/6)
U11 Equiv.: 1.25v. 26/- (p. & p. 1/6)

* TRANSISTORS-OC44, 45, 70, 71, 72.

ELMBRIDGE INSTRUMENTS LTD.

Island Farm Ave., West Molesey, Surrey.

WW-155 FOR FURTHER DETAILS

WORLD RADIO & T.V. HANDBOOK 1967 ED. 32/-

By JOHANSEN. Postage 1/-

Radio Valve Data, new 8th ed. by Wireless World. 9/6. P. & P. 1/-.

Transistor Substitution and Specification Manual, 1967, ed. by Techpress. 22/6. P. & P. 1/-. Hi-Fi Year Book, new 1967 ed. 15/-. P. & P. 1/6. New Sideband Handbook by "CQ". 24/-. P. & P. 1/3.

V.H.F. for the Radio Amateur by "CQ". 28/-. P. & P. 1/3.

Questions and Answers on Electronics by Brown, also on Transistors. 8/6 each. P. & P.

ABC's of Silicon Controlled Rectifiers by Lytel, 16/-, P. & P. 1/-, Amateur Radio Call Book, 1967 ed., by R.S.G.B

Where possible 24-hour service guaranteed

UNIVERSAL BOOK CO. 12 LITTLE NEWPORT ST., LONDON, W.C.2

(Leicester Square Tube Station)



U7

WW-152 FOR FURTHER DETAILS

WOODS Sin. FANS (new, boxed). 110/230 v. A.C., 45/-.

HIGH SPEED MAGNETIC COUNTERS. (4 x 1 x lin.), 4 digit. 12/24/48 v. (state which), 6/6 ea. P.P. I/-. SANGAMO GEARED MOTOR. I r.p.m. 240 v., 27/6 ea. COPPER LAMINATE PRINTED CIRCUIT BOARD. (81 x 5½ x 16in.), 2/6 sheet. 5 for 10/-.

BULK COMPONENT OFFERS

100 Capacitors (latest types), 50 pf. to .5µf. 250 Carbon Resistors, ½ and ¼ watt (transistor

250 Carbon Resistors, a and a wate (verye).
250 Carbon Resistors, \(\frac{1}{2}\) and I watt.
150 Hi-Stab. Resistors, \(\frac{1}{2}\), \(\frac{1}{2}\) and I watt.
100 Capacitors (ceramic), \(2\) pf. to 1,000 pf.
ANY ITEM 10/-. \(\frac{2}{2}\) THE LOT

TIME SWITCHES (Sangamo S.251). 240 v. 20 amp. 50 c/s. Brand new, with solar dial, 67/6 each. P.P. 2/6.

SEALED RELAY. 4 c/o, 6/12 v., 45 ohm., 6/- ea. P.P. 1/6. SEALED RELAY (G.E.C.). 2 c/o., 670Ω, 24 v., 6/- a.

LATEST TELEPHONE DESK SET WITH DIAL (New, boxed). Black or two-tone grey, 95/-. P.P. 5/-. TELEPHONE HANDSET (Latest type), 15/- ea. P.P. 2/6. AMPLIFIED TELEPHONE HANDSET. Latest type with built-in transistor amplifier and volume control, 35/-. P.P. 2/6.

LATEST TELEPHONE DIALS (New and boxed), 17/6 ea.
MOVING COIL HANDSET AND MICROPHONE. 10/- set

P.P. 2/6.

"3000" TYPE RELAYS. 10 for 25/-. P.P. 2/6.

OSCILLOSCOPES. Cossor 1035, £22/10/-. P.P. £2/10/-.

LUSTRAPHONE MOVING COIL MICROPHONES. Type LUSINAPHONE MOVING COIL MICROPHONES. Type VC 152. (New, boxed.) Low or high impedance, 87/6 each. P.P. 2/6.
UNISELECTORS. 8 bank, 25 way, 50 ohm. (New and boxed), 50/- each.

RECISION RESISTORS. .1% 10/- doz. (Several standard values included.) PRECISION RESISTORS.

VITREOUS W/W RESISTORS. 5%. 25 for 10/-VITREOUS W/W RESISTORS. 5%. 25 for 10/-.
TRANSISTORS (New marked stock). OC 44/45/71/81/81D/83, 3/- ea. 4 for 10/-. BCY34 5/-, BSY25 10/-, BSY26 7/6, 25323 7/6. GET 115 (matched pair) 15/-. 25721 10/-, OC 16/24/25/28/29/35 10/- ea.
DIODES, SX632, SX781, 2/- each. 20/- doz. 400 P.I.V. } A. (unmarked diodes), 20/- doz. SILICON CONTROLLED RECTIFIERS. BTY87 (100R), 100 p.i.v. 12 amp. 15/-. BTY91 (150R), 150 p.i.v. 16 amp. 20/-. 2N683, 100 p.i.v. 16 amp. 15/-. SPEAKER BRABGAINS EM II. (13 v. 8); A with double

SPEAKER BARGAINS, E.M.I. (13 x 8in.) with double tweeters, 15 ohm, 65/-. P.P. 5/-.

As above, less tweeters, 3 or 15 ohms, 45/-. P.P. 5/-. Fane 12in., 20 watt, with tweeter (15 ohm), 95/-.

CONNECTORS. 13 WAY "IN LINE" gold plated pins, 4/6 pair. P.P. 6d.

4/9 pair. P.P. 6d.
SILICON BRIDGE UNITS. GEX541, 80 p.i.v. 10 amp. 37/6.
E11BD-RC, 100 p.i.v. 10 amp. 37/6. GA31-A
(germ.), 200 p.i.v. 2 amp. 20/-.
PHOTOFLASH ELECTROLYTIC. 2,000µf. 275 v., 17/6 ea.

P.P. 2/6.

ELECTROLYTICS. 100 μf. 60 v. 3/6; 200 μf. 250 v. 3/6; 100 400 μf. 275 v. 6/6; 500 μf. 100 v. 4/-; 1,000 μf. 50 v. 5/-; 3,000 μf. 100 v. 7/6; 5,000 μf. 50 v. 7/6. P.P. 2/5 in £1.

" VINKORS " L.A.2105/2305/2405, 6/- ea. P.P. 6d. computer BOARD, containing 10 transistors (OC72 or OC76) and 10 diodes type OA10, 10/-. P.P. 2/6. COMPUTER BOARD containing 6 BSY25, 6 2N706, 3B diodes. 17/6 ea. P.P. 2/6. SAMWELL & HUTTON WOBBULATORS. Type 42B, £45.

VOLTMETERS. METAL-CLAD. (6in., edgewise mirror-scale.) New, boxed. 11.0-11 and 110-0-110 v. D.C. (f.s.d. 250 microfamp.), 75/-. P.P. 7/6.
E.M.I. WMSA OSCILLOSCOPE. £45.

E.M.I. 3794 WAVEFORM MONITORS (Trolley mounted)

T.F.144G. SIGNAL GENERATORS. B5 kc/s.-25 Mc/s. £15.

ELECTRIC SLOT METERS (1/-), 25 amp. L.R. 240 v. A.C.

85/- ea. P.P. 5/-QUARTERLY ELECTRIC CHECK METERS. 40 amp. 240 v. 20/- ea. P.P.

TELEPHONE HAND MAGNETOS (70 v. A.C.). Trade enquiries welcomed.

All Goods Previously Advertised Still Available

PATTRICK & KINNIE

81 PARK LANE, HORNCHURCH, ESSEX Tel.: ROMFORD 44473

BI-PAK - VALUE PAKS

NEW-UNMARKED-UNTESTED

120 GLASS GERM. DIODES 10/-

20 MIXED VOLTS. UP TO ZENERS 10/-

25 SILICON NPN TRANSISTORS 10/-

60 SUB-MIN SILICON DIODES 10/-

20 GERM, 1 AMP. RECTIFIERS 10/-

16 TOP HAT SILICON RECT. 10/-

TRANSISTORS 10/-50 MIXED

TESTED NEW VALUE PAKS

15 Red Spot AF Transistors PNP 10/-15 White Spot RF Transistors PNP 10/-

4 OAIO Diodes, Mullard..... 10/-6 Matched Trans. OC 44/45/81/81D 10/-

4 2G417 Trans. EqVt. AFI17 .. 10/-

2 200 m/c NPN Trans. BSY27 10/-4 OA202 Sil. Diodes Sub-min. 10/-

8 OA81 Diodes CV448 Type 10/-1 5 AMP. SCR. 100 Piv..... 10/-

2 Power Trans. OC26/35 10/-

MIN. ORDER 10/-, CASH WITH ORDER PLEASE. ADD 1/- Post and Packing PER ORDER. Full Lists 100's Bargains 6d. In

BI-PAK SEMICONDUCTORS

8 Radnor House, 93-97 Regent St., Mail only. London, W.I.

WW-157 FOR FURTHER DETAILS

BOOKS

ADIO Designer's Handbook." Editor, F. Langtord-Smith, B.Sc., B.E., Sentor Member I.R.E. (U.S.A.), A.M.I.E. (Aust.), a comprehensive reference book, the work of 10 authors and 25 collaborating engineers, containing a vast amount of data in a readily accessible form; the book is intended especially for those interested in the design and application of radio receivers or audio amplifiers. Television, radio transission and industrial electronics have been excluded in order to limit the work to a reasonable size. 657-net from all booksellers. By post 679 from Illife Books, Ltd., Dorset House, Stamford St., London, S.E.I.

A BACS of Nomograms. By A. Giet. Translated**

Books, Ltd., Dorset House, Stamford St., London, S.E.I.

"A BACS of Nomograms." By A. Giet. Translated

"A from the French by H. D. Phippen and J. W. Head. Most engineers have made use of nomgrams at some time in their careers, and are fully alive to the fact that they are a very convenient tool when the same formula has to be solved repeatedly for several sets of variables. It is fair to say, however, that only a small proportion of even those who habitually employ nomograms know how to construct them for their own use. Most of the comparatively small literature on the subject is written for mathematicians and is extremely difficult for the practical engineer to comprehend. This book is essentially practical and not only demonstrates the many and varied applications of the abac of nomogram, but shows how even those without highly specialized mathematical knowledge may construct their own charts. 35% not from lifte Books Ltd., Dorset House, Stamford St., London, S.E.I.



Not a kit a COMPLETE RADIO

VES \$6/19/6 for interference free VHF/FM Transistor Radio. Plus Medium waveband. 9 Transistor. 5 Diode, Superhet, Frequency range VHF 88-108 MC, Medium 353-1008 Kc. 2½In. speaker, telescopic aerial and ferrite aerial. Dimensions 5½in. × 3½in. × 1½in. This is a marvellous set at a ridiculously low price due to bulk purchase. Standard PPS battery, ear-phone, carrying case etc. FREE. Send cheque/P.O. 27/4/- (post paid).

Exchange & Mart of Boscombe (Ref WW) 33 Curzon Road, Bourne-

EXCLUSIVE OFFER

PERMANENT OR TRANSPORTABLE STEEL **60-FOOT AERIAL TOWERS**

As supplied to British and other Governments

★ Unique design.

* Scientific Construction.

having the following remarkable features.



*Entirely self supporting, requiring no guys, stays, foundations, pickets or spikes, or any attachment to the ground.

*Pitted with step ladder to the top and balcony with railines all round (You can walk right round the top with both hands free.)

*12 feet square at base tapering to 6 feet square at top, they are quite sale when subject to gale force winds and will accept 50 square feet superficial area on top at lore of 60 m.p.h. They require ground area of 20 feet square.

will support up to 2 tons of

Will support up to 2 tons of equipment on top, the whole tower can be completely lowered to the ground by 2 men in 20 minutes and raised in the same time.

minutes and raises minutes and raises minutes.

Can be completely received and dismantied by 3 men.

Breaks down for transport by 2 ton small loose parts, no nuis or bolls to get lost of damaged all screws and adjustements are fully protected from rust and so desirned to be free from damage when transported or left loose on the ground.

Poolproof—the Tower cannot be erected it not assembled correctly. So skilled labour is required and no special tools are necessary.

Can be raised and lowered, erected and dismantied and removed as many times as desired.

Everything necessary for the complete Tower to be put into use and raised and lowered is provided; full drawings and instructions.

ings and instructions.

These fine Towers were made in England by B.I.C.C. and cost the Government \$2.200 each. They are BRAND NEW and in maker's original packing. You can see one erected at our premises.

Cost £2,200 Price Brand New £345

40-page list of over 1,000 different items in stock

available— keep one by you.	
* Narda 500 w, Ultrasonic Cleaner	£85 0
* Sliding Shelves rack mounting	£3 0
* Magnetic Recording Wire, -hr. reel	£2 0
* 3M Video Recording Tape, in	£5 10
* Muirhead Decade Oscillator D.105	£25 0
* Marconi S.S.B. Receivers HR-22 2/32 me/s.	£140 0
* 9 foot BC-610 Whip Aerials	£1 15
★ R.C.A. 420 Mc/s. Yagi 5 el. Beams ★ Model 15 Teletype Page Printers	£2 10 £29 10
Model 14 Teletype Tape Readers	£25 0
* Model 14 Teletype Reperforators	£25 0
* R.C.A. 25 watt Projector Loudspeakers, range	200 0
1 mile	£14 10
* Metro-Vickers Vacuum Pumps 230 v. A.C.	£22 10
* Precision Mains Filter Units	10
* E.M.I. Recording Bridges	£12 10
* Avo Geiger Counters	£7 10
* Philos W.S. No. 43 Transmitters 350 W	£75 0
* Metro-Vickers HS.500 Waveform Monitors	£135 0
* E.M.L. 3794 Waveform Monitors on trolleys	£45 0
★ Motorola 6 v. Mobile Transmitters 30, 40 Mc/s. ★ Pen-type Personal Dosemeters	£12 10 15
★ Western Electric Relay Test Sets 1-181	£9 10
& Monitor Type 56 and Power Units	£7 10
Marconi TF 1053 Noise Meters.	£45 0
AN/UPM-17 Spectrum Analysers 10/16000	220 0
Me,s	P.U.R.
+ AN/URM-33, 34, 35 Signal Generators 1000/	
8000 M'es.	P.U.R.
* AN, PDR-27 Radiac Sets	£17 10
SG1A'ARN and MD-83A/ARN V.O.R. Test	
Sets	P,U.R.
Carriage extra at ecst on all above.	

We have a large quantity of "bits and pleces" we cannot list—please send us your requirements— we can probably help—all enquiries answered.

P. HARRIS ORGANFORD DORSET

WESTBOURNE 65051

WW-158 FOR FURTHER DETAILS

VARIABLE TWIN GANG. Solid dielectric 190-210 pF. Min. type 1 x 1 × ½in. 4/6.

11FT. WHIP AERIALS. 6 sections, copperized steel and painted. Dia. ½in.-½in. Complete with moulded base 2½ × 3½in. 9/6 cach. Post 1/6.

TELESCOPIC AERIAL MASTS. Tubular Steel copperized spray finish. Ring cam locking on each section provides for full or any height required. Suitable all fixings and base locations. 20ft.—4 sections. Only 55/-. Carr. 5/-.

3 KVA AUTO TRANSFORMERS 110/250 v. Mounted in steel case with external hand voltage regulator. 7 Taps. Brand New. £12 Carr. 10/-. HEADPHONES Balanced armature, DLR5. Brand New. 9/6 pr. Moving coil type, with ear muffs for noise excluding, 12/6 pr. Same fitted with moving coil mike, 17/6 pr. Carbon hand mike, 7/6 each.

TANNOY LOUDSPEAKERS Ideal for all outdoor uses enclosed in waterproof wooden case, complete

TANNOY LOUDSPEAKERS Ideal for all outdoor uses enclosed in waterproof wooden case, complete with steel baffle designed to produce directional reproduction at 5 watts. 7.5.0. 27/6 each. Carr. 2/6. SMALL GEARED MOTORS Working voltage 12-24 v. D.C. Overall size 4×2×2in. 15/e ea. Carr. 1/6. Miniature blower motor 12-24 v. D.C. 12/6 each. Carr. 1/6. TRANSMITTER BC 625, part of T/R. SCR522. Chassis only. Complete with valves, except 832's and Relay. Range 100-156 Mc/s. 21/e ea. Carr. U.K. 4/-. LINEAR ACTUATOR 24 or 12 v. D.C. Will operate 100 lb. load in either direction. 3in. travel through motor operated gearbox. \$4/10/e each. Carr. 3/6. 38 SETS - 6-9 Mc/s. New condition. Complete with valves. Untested, 21/e ea. Carr. 3/-. 37/6 pr. Carr. 5/-.

SIEMENS MINIATURE RELAYS. Size 1½×1× §in. Res. of coils 250 ohms. 2 pole 2 way contacts. contact rating up to 2 amps. 6/- ea. P.P. 1/-.

contact rating up to 2 amps. 6/- ea. P.P. 1/-.

SIEMENS HIGH SPEED RELAYS. H96B type 50
+50 ohms, 6/- ea.: Type H96D 500+500 ohms.,
6/- ea.; Type H96E 1,700+1,700 ohms, 7/6 each.

"TELE L" TYPE FIELD TELEPHONES. These
telephones are fitted in strong steel case complete with
Hand Gen. for calling each station. Supplied in new
condition and tested. 70/- per pr. Carr. 6/6.

POST OFFICE TYPE RELAYS. 3,000 sers. 2 c/o;
2 m; slugged coil 140 ohms; 2 c/o; 2 m. coil 1,000
ohms; 2 c/o slugged coil 500 ohms. All at 6/- each. D.P.CO. AERIAL CHANGE-OVER RELAY. 12 v.

D.C. coil, heavy silver contacts. American Surplus. 12/6 each. Carr. 1/c. MORSE KEYS complete with leads, terminals and

cover, 6/6 each. PRESSURE GAUGE. 2in. round brass case, 0-160 lb. 9/6 each.

MINIATURE PLUGS AND SOCKETS. 8 way.

Jones, 3/6 pair.
VIBRATORS. 6 v. 4 pin, 12 v. 4 pin; 12 v. 7 pin, All 6/- each

Syn. All 0/- each. ELECTRO MAGNETIC COUNTERS. Register up to 9999, coil res. 300Ω ohms. 5/- ea. ELECTRIC PUMPS. 24 v. D.C. Overall size 7×2½ × 2½in. 7 G.P.H. Brand New. 37/6 ea. Carr. 2/-

X Zŷin. 7 G.P.H. Brand New. 37/6 ea. Carr. 2/-HYDRAULIC RAMS. Miniature. 200 P.S.I. WT ½ lb. ½in. travel 3in. screwed extension. Gimbal fitting one end. 9in. long, cylinder 2¾ × 3½in. Brand new, 30/- ea.

P.O. TYPE Desk Telephones, black only. Brand new, boxed, 27/6. Carr. 2/6. P.O. TYPE TELEPHONE HAND GENERATORS. 38 v. A.C. In black wood cabinets. New. 6/-. Carr.

2/-.
MODULATION TRANSFORMERS. 150 watts, suitable for pair 813s, driving 813s. Size: 6in. × 5in. × 3½in. Brand new, boxed. Price 27/6. Carr. 2/6. WEE MEGGER Insulation Tester 500 v. with Contest range from 0.1 ohm to infinity. Bakelite case with hand gen. £9 ea. Carr. 5/6. CUT OUT 12 v. or 24 v. operation. Heavy duty silver contacts (5c. 849). 7/6 ea.
OSCILLATOR UNIT ARC27. Complete with 10,000 kcs. crystal Oven. Brand new. Manuf. by Collins, U.S.A. 45/- ea.
SUPER LIGHTWEIGHT HEADSET.


U.S.A. 30/2 ea.

SUPER LIGHTWEIGHT HEADSET, complete with Boon mic. made to highest Ministry Spec. Moving coil. Our price 35/2 set. Carr. 3/2. Also Super Lightweight Hand set, 17/6 ea.

200 AMP. 24 v. D.C. GENERATORS, ex Air Ministry, £9/10/- ea. Carr. 10/6.

S.A.E. all enquiries





Important recent ILIFFE books for electronics technologists and students

Elements of Transistor Pulse Circuits.

T. D. Towers, M.B.E., M.A., B.A., B.Sc., Grad. I.E.R.E.

Provides the busy engineer with a practical review of the transistor version of the building bricks commonly used in pulse circuits.

35s net by post 35s 10d 168 pp. 107 illustrations.

Electrical Phenomena in Gases

R. Papoular

illustrations.

illustrated.

Deals with a complex subject in a style that is brief, concise and to the point and is suitable for both study and for reference purposes.

45s net by post 46s ld 198 pp. 125 illustrations.

Network Analysis for **Telecommunications**

R. A. Lampitt, M.I.R.E.E. An invaluable reference book for practising engineers and a textbook for students taking their degree course, professional examinations and equivalent diploma courses.
63s. net by post 64s 2d 280 pp. 135

Mathematical Techniques in **Electronics and Engineering Analysis**

J. W. Head, M.A. (Cantab.), F.Inst. P., A.M.I.E.E., F.I.M.A.

Covers the general mathematical techniques and deals with specialised applications of mathematics to problems in electrical and electronic engineering.
45s net by post 46s ld 224 pp. 67 illustrations.

Problems in Electrical Engineering for Technical Students

B. Hamill, Grad. I.E.E., A.R.T.C.S. Specially written for the student taking the ONC in Electrical Engineering and for those studying the Electrical Science Course, C. 25s net by post 25s 11d 195 pp.

obtainable from leading booksellers

ILIFFE Books Ltd

DORSET HOUSE, STAMFORD STREET. LONDON, S.E.I.

Thanks to a bulk purchase we can offer

RRAND NFW P.V.C. POLYESTER & MYLAR RECORDING TAPES

Manufactured by the world-famous reputable British tape firm, our tapes are boxed in polythene and have fitted leaders, etc. The quality is as good as any other on the market, in no way are the tapes faulty and are not to be confused with imported, used or sub-standard tapes. 24-hour despatch service

Should goods not meet with full approval, purchase price and postage will be refunded.

S.P.	∫3in.	150fc.	2/-	5in. 600ft.	6/-
3.1.		900ft.	7/6	7in. 1,200ft.	9/-
1 - 0	3in.	220ft.	2/3	5in. 900ft.	8/-
L.P.	∫5∄in.	1,200ft.	10/-	7in. 1,800ft.	13/-
-	3in.	400ft.	4/6	5in. 1,200ft.	12/-
D.P.	1 5₹in.	1,800ft.	16/-	7in. 2,400ft.	20/-
	(24 mi.	1,00012.	10/	/ III. 2, 100/LL	AU/-

Postage on all orders 1/6

We can also offer, BRAND NEW PRE-RECORDER LANGUAGE COURSES IN GERMAN, FRENCH, SPANISH AND ITALIAN.

Each course consists of 26 step-by-step lessons recorded at 3½ i.p.s. suitable for and two- and four-track machines and supplied complete with handbook. Normal retail price 59/6.

Our price, 19/6, per course.

STARMAN TAPES

28 LINKSCROFT AVENUE, ASHFORD, MIDDX. ASH 53020

WW-159 FOR FURTHER DETAILS

HI-FI MAIL ORDER SPECIALISTS GOODS DESPATCHED BY RETURN

CARRIAGE & INSURANCE FREE! (UK) A selection from our extensive stock

A selection from our exte	1121AC 2	COCI	Λ.
SPEAKERS			U.S.
Wharfedale Super 8, RS/DD	27 2	0	\$16.80
Wharfedale Super 10, RS/DD	£11 16	8	\$28.00
Goodmans Axiette 8	£6 3	6	\$14.70
Goodmans Maxim Mini System	£17 15	7	\$42.15
Goodmans Magnum K System	£36 15	Ô	\$101.85
Quad Electrostatic Speaker	£57 0	ŏ	\$158.75
Tannoy 12in, Monitor DC Speaker	£30 15	ŏ	\$86.10
Kelly Ribbon H.F., Mk. II	£11 10	ŏ	\$31.50
Lowther PM6 Drive Unit	£18 18	ŏ	\$52.50
MOTORS	210 10	0	*00.00
Thorens TD150 AB, motor/arm/plinth	£35 17	4	\$82.60
Garrard 401 Transcription Unit	£29 17	5	\$71.30
Thorens TD124 Transcription Unit	£40 18	ő	894.95
Connoisseur Classic, 2-speed unit	£14 14	ĭ	\$35.00
Garrard SP25, motor and p/up arm	£13 15	ô	\$32.50
AMPLIFIERS	210 10	0	.00.00
Leak Stereo 30 Transistor Amplifier	£49 10	0	\$138.50
Leak Stereo 20/Varislope 2 Pre-amp		ŏ	\$161.65
Quad 22 and 2 Quad II Power amps.	275 0	ŏ	\$209.25
Armstrong 222 Stereo Integrated Amp		ő	\$80.50
Rogers Cadet III, stereo amp. and control	£31 0	ŏ	\$86.55
Goodmans Maxamp Stereo Amplifier	£49 10	ő	\$138.50
Radford SC22/STA15 Stereo Units	£84 0	ő	\$235.20
TUNERS (Stereo Decoders extra)	£04 U	U	*200.20
Armstrong 223 AM/FM Tuner	£31 0	0	\$74.20
Quad AM II or FM Tuner, each	£28 19	ő	\$66.70
Leak Troughline III FM Tuner		11	\$74.90
PICK-UPS AND CARTRIDGES	Toz 3	11	F74.90
Decca Deram Transcription Cartridge	DA TA	6	\$11.45
Ortoion S15TE Cartridge with trans.	£32 7	1	
S.M.E. 3012/Series II Arm			\$77.00
B.M.E. OULS SELES II ATM	£28 16	10	\$68.30

WORLD WIDE EXPORTERS

OVERSEAS ORDERS SENT FREE OF PURCHASE TAX AND SHIPPED PROMPTLY AT MINIMUM COST

Fully illustrated catalogue 4/6, U.K. (Export 7/- or \$1,00.) Refundable against first purchase value £7 or \$20,00,

C. C. GOODWIN (SALES) LTD. (Dept. W8I) 7 The Broadway, Wood Green, London, N.22

Telephone: Bowes Park 0077/8 I minute from Wood Green Underground. Open 9-6 Monday to Saturday (Thursday 9-1 p.m.)

WW-160 FOR FURTHER DETAILS

GEE'S P.A. SYSTEM

• TUNER/ AMPLIFIER

• SPEAKERS

- MICRO-PHONE

ASTANDS



Ideal for Clubs, Hotels, Factories, and all Outdoor aud

Ideal for Clubs, Hotels, Factories, and all Outdoor and Indoor applications.

RA.30 TÜNER/AMPLIFIER. 40 watts output. Fully tunable over Medium Wave (535-1605 Ke/s.). High class amplifier section with inputs for Mic. 1 (500K ohms), Mic. 2 (500K ohms). Gram. tape and mike mixer. Separate volume control for each input. 10 valves and 1 diode. Tuning meter and output meter. Size 18in. × 10½ in. × 7in. high.

Gee's Price 42 gns.

REFILEX HORN SPEAKERS. Streng and durable, weatherproof, waterproof and shockproof. 20½ in. dia., 25 watts output. Freq. response 100-10,000 c.ps. Give excellent reproduction of speech and music.

Give excellent reproduction of speech and music. Gee's Price 22 gns. PAIR (or £11/19/6 each).

HEAVY DUTY CHROME PLATED TRIFOD STAND. Suitable for above. Extends to 7ft. Gee's Price 6 gns. DYNAMIC MICROPHONE. Suitable for desk, hand or stand. High Imp. 50K chm. Gee's Price 6 gns. TELESCOPIC MICROPHONE STAND. Chrome plated. Gee's Price 3 gns.

Gee's Price 3 gns.
All Brand New and Guaranteed. Supplied as complete
P.A. System or separately if required. Send large
S.A.E. for further details.

COMPACT COMMUNICATIONS RECEIVER CR. 150



The latest design.

Covers 4 wave bands with a continuous frequency range of 540 Ke/s. to 30 Me/s. Will receive all broadcast bands plus shipping, amateur and world-wide short wave. Exceptionally sensitive tuning circuit. Extra large easy to read dial with Bandspread tuning, 'S' meter for fine tuning. Built-in speaker and telescopic aerial. BFO for morse code listening. ANI. for clear reception. Phone output socket. Stand-by switch, etc. Attractively housed in |metal case. A.C. 200/250 volt. Brand new, guarantsed. Gee's Price 16 gns. P. & P.10/-.

GEE'S RECORDING TAPE

	PAULT	actively b	oxeu.	Guarante	eu Di	WILL LICA	
5in.	Std.	600ft.	8/6	5lin.	D.P.	1,800ft.	22/6
7in.	Std.	1,200ft.	12/6			2,400ft.	
5in.	L.P.	900ft.	10/-			600ft.	15/-
5%in.	L.P.	1.200ft.	12/6			900ft.	17/6
7in.	L.P.	1,800ft.	15/-	5in.	T.P.	1,800ft.	35/-
		600ft.			T.P.	2,400ft.	
5in.	D.P.	1,200ft.	15/-	7in.	T.P.	3,600ft.	58/6
		P.	& P.	2/6 per 01	der		

Send s.a.e. for comprehensive tape list

in. COMPUTER TAPE. 2,400ft. on 10½in. NARTB metal spool. British manufacture. Brand new, unused fresh stock. Few only available. £6, post paid.

GARRARD RECORD PLAYER BARGAINS

Braud new with maker's Guarantee. Send S.A.E. for full list of other Garrard



AUTO CHANGERS MODEL 91 GNS. AT60

MODEL 7 GNS.

MODEL 1000 Mono or 5 GNS.

SINGLE PLAYERS MODEL 9 GNS

MODEL 4 GNS.

Carr. 7/6 each. All complete with t/o crystal cartridge. GARRARD BASES. Ready cut, suitable for all above units (except SRP12). Complete with dust cover £3/12/6. P. & P. 3/6.

LONDON, W.C.2 GER. 6794/1453 Open 9-6 Mon-Fri., 1 p.m. Sat. Adjoining Leicester Square Tube

WW-161 FOR FURTHER DETAILS

NEW ELECTRONICS CATALOGUE

The convenient way to shop for all your electronic needs. Everything from single components to complete Hi-fi outfits, all at highly competitive prices.

Send P.O. for 1/6 to :-Dept. WW/2 dca ELECTRONICS LIMITED 28, Uxbridge Road, EALING, W.5.

WW-162 FOR FURTHER DETAILS

ALL

Manufacturers, Wholesalers, Importers, etc. of the Radio and Electronic Indus-

We are spot cash purchasers for all types of redundant and surplus stocks.

Phone or write

Hillside 2713 Stonegrove 7624

Broadfields Disposals Ltd., 8, Broadfields Avenue Edgware, Middx or

Mayco Products Ltd., 21 Lodge Lane, N. Finchley, N.12

WW-163 FOR FURTHER DETAILS

TO INSERT AN ADVERTISEMENT IN THE CLASSIFIED SECTION

TELEPHONE

WIRELESS WORLD WATERLOO 3333 EXT. 210

WELL KNOWN ARMY TRANS-RECEIVER MK. III

RECEIVER MK. III

Range 2-8 Mc/s. R.T. M.C.W. and C.W., approx. size

17 × 7 × 11in. Power required 12 v. L.T. Receiver

H.T. 275 v. T.X. 500 v., set only 45/-, or with 235 Mc/s.

U.H.F. TX/RX section, 15/- extra. Carr. both 10/
Every set checked complete and in reasonable condition. Air tested 10/-. 12 v. D.C. P.U., 15/-. New,

30/-. Carr. both 5/-. Brand New 200/250 v. A.C.

Power Unit for Receiver. In Jouvred metal case, 12 v.

and 275 v., complete with 12-pin plug to set only,

70/-, post 5/-. Similar P.U. for T.X. and R.X., supply
ing 12 v. D.C., 275 v. and 500 v., 27/10/-, post 5/
Brand New Headset and Mike which plugs straight

into set (specially made), 22/6. Brand New Sets

available at 26/10/-. New Aerial tuning units at

20/-, post 7/6. All circuits of units supplied.

TOWNEND RADIO Dept. A 263 Wakefield Rd., Bradford 4, YORKS

WW-164 FOR FURTHER DETAILS



Magnificent "Continental" Stereophonic Radiogram Chassis with piano key switches, built-in ferrite rod aerial. Comes complete with two 10in. elliptical loudspeakers, plus amono/stereo 4-speed automatic record changer. Complete £29/19/6 (Units available separately if required. Chassis only 21 gns). Special terms available of £10/6/0 deposit followed by 18 monthly payments of £11/13 (total H.P. of £34/17/0) plus 15/- P.P. Send £11/1/6 now.

IMPERIAL HI-FI STEREOPHONIC RADIOGRAM CHASSIS



The Imperial stereophonic 4-waveband chassis The Imperial stereophonic 4-waveband chassis has the most advanced specifications yet offered in this country. There is a built-in ferrite rod aerial, seven piano key buttons, controlling mono/stereo-selection. Gram Long-Medium-Short-FM-ON/OFF. The unit comes complete with two 10in. elliptical loud-speakers plus a mono/stereo-4 spead automatic record changer. Complete £41/9/6 Chassis only 29 Gns.
Special terms available of £13/16/6 deposit followed by 24 monthly payments of £1/8/10 (cotal H.P. £48/8/6) plus 17/6 P.P. Send £14/14/0 now.

EMPRESS HI-FI AM/FM STEREOPHONIC CHASSIS



This most advanced Radio-gram chassis with automatic push button selection covers short, medium and long wavebands plus V.H.F./F.M. Offered complete with 2 10×6 speakers, 4 speed Stereo/Mono autochanger, only £35/19/6. Chassis only 255/gns.

Special terms available of £12 deposit followed by 18 monthly payments of £1/11/7 (total H.P. £40/8/6) plus 15/- P. & P. Send £12/15/0 now.

All Lewis Radio equipment including valves are fully guaranteed for one year, free of charge. Send your cheque or P.O. today while stocks last to Dept. W.I7.



WW-165 FOR FURTHER DETAILS

FOR YOUR

OUARTZ CRYSTAL UNITS

in styles B, C, D, J, K, and B7G (Glass) Holders

RING HYTHE 2735

50 kcs to 150 kcs I mes to 20 mes

Crystal Electronics Ltd. HYTHE. SOUTHAMPTON

WW-166 FOR FURTHER DETAILS

SPECIAL OFFER

1 watt S.T.C. 300 Mc/s. N.P.N. Silicon Planar 100% Transistors. Limited stocks, £1 for six, with

3/- each. OC44, OC45, OC70, OC71, OC81, OC81D, OC200, GET16, GET20.

ZENER DIODES

3.9v to 26v all votrs BETWEEN &w 3/6d, 1.5w 5/-7w 6/- each.

4/- each. AFII4, AFII5, AFII6, AFII7, OCI70, OCI71.

Send 6d. for full lists: -Inc. S.C.R., Zeners, etc.

CURSONS. 78 BROAD STREET, CANTERBURY KENT

WW-167 FOR FURTHER DETAILS

R & R RADIO & TV SERVICE

Dept. W.W., MARKET STREET, BACUP, LANCS.

SALVAG	E VA	LVES					
6F13	4/6	10P14	5/-	PL82	3/6	30 P16	5/-
6L18	4/6	20P5	6/6	U801	7/6	PCC84	4/-
EF80	1/6	30P4	7/-	10F1	1/6	PCL83	5/-
ECC82	3/-	6F15	5/-	20F2	5/6	PY81	3/6
ECL80	3/-	EB91	1/-	30FL1	5/-	U301	6/-
30F5	6/-	EF8b	5/-	P Y 32	6/-	10P13	5/6
PL38	6/-	EF37	6/-	6U4GT	5/-	20D1	1/6
PCF80	41-	20P3	6/-	6F1	1/6	30 P12	6/-
PL81	5/-	30PL1	16/-	EY86	4/-	P Y 82	41-
PZ30	5/-	PL36	6/-	20P4	6/6	PY800	5/-
U329	5/-	PCL82	5/-				

10329 99 PC-1022 59-5 Speakers, Ex. TV. 6.×4in. 3/6; 8ln. round 6/-; post 2/-. New Valves. 6KS6, 6K7 4/6 each. 6R7, 6F6, 6BSG 3/- each. Scan Colis, etc. Quote set Model No. with all enquiries and S.A.E. for prompt reply. All goods subject to satisfaction or money refunded.

MW43/69 Tubes, GOOD EMISSION 21. CALLERS ONLY.

DAMAGED METER?

Have it repaired by Glaser

Reduce overheads by having your damaged Electrical
Measuring Instruments repaired by L. Glaser & Co. Ltd.
We specialise in the repair
of all types and makes of
Voltmeters, Ammeters, Microammeters, Multirange Test
Meters, Electrical Thermometers, Recording Instruments,

As contractors to various Government Departments, we are the leading Electrical Instrument Repairers in the Industry. For prompt estimate and speedy delivery send defective instruments by registered post, or write to Dept, W.W.

L. GLASER & CO. LTD.

1-3 Berry Street, London, E.C.1 Tel.: Clerkenwell 5481-2

WW-168 FOR FURTHER DETAILS

Quartz Crystal Units



you can DEPEND on

PRICE ECONOMY

For

Write for illustrated Brochure & Price List

THE OUARTZ CRYSTAL CO. LTD.

Q.C.C. Works, Wellington Crescent, New Malden, Surrey (MALden 0334 & 2988)


WW-169 FOR FURTHER DETAILS

BASIC Mathematics for Radio and Electronics."

By F. M. Colebrook, B.Sc., D.I.C.A.C.4.I., Revised and enlarged by J. M. Head, M.A. (Cantab.), presents in readable form a complete course in basic mathematics for increased importance to radio engineering students of all kinds and leads on to the more advanced branches of mathematics of increased importance to radio engineers. In this edition the chapter covering the application of mathematics to radio has been revised and enlarged, while new subjects covered include Stability. Linear Differential Equations, Elementary Statistics, Short Cuts to Numerical Calculations and an Introduction to Matrices. Will be invaluable to those without previous knowledge of the subject. 17/6 net from all booksellers. By post 18/6 from Ilite Books, Ltd., Dorset House, Stamford St., London, S.E.I.

"TELEVISION Engineering Principles and Practice, vol. III. Waveform Generation," by S. W. Ames, B.Sc. (Hons.), A.M.I.E.E. and D. C. Birkinshaw, M.B.E., M.A., M.I.E.E., The third volume of a comprehensive work on the fundamentals of television theory and practice, written primarily for the instruction of BBC engineering staff. This volume gives the application in television and sinusoidal, rectangular, sawtooth and parobolic waves and shows the mathematical relationship between them. The main body of the text is devoted to the fundamental principles of the circuits commonly used to generate such signals, the treatment beling largely descriptive in nature and therefore less mathematical than that of the previous volume. The work is intended to provide a comprehensive survey of modern television principles and practice, 30/- net from all booksellers. By post 31/- from Ilittle Books Ltd., Dorset House, Stamford St., London, S.E.I.

ADJUSTABLE HOLE & WASHER CUTTERS



Write for illustrated brochure of our full range with straight or Morsetaper 1-4 or Bitstock shank All models available from stock

AKURATE ENGINEERING CO. LTD. Cross Lane, Hornsey, London, N.8

WW-170 FOR FURTHER DETAILS

BARGAINS! BARGAINS!

Ex. Government Equipment.

All items available as previously advertised. Complete List 1/- (S.A.E.)

A. J. THOMPSON (Dept. W.W.) Eiling Lodge, Codicote, Hitchin, Herts. Tel: Codicote 242

WW-171 FOR FURTHER DETAILS

TRANSISTOR BARGAINS

3/- each: OC44, OC45, OC46, OC70, OC71, OC72, OC75, OC76, OC78, OC78D, OC81, OC81D, 4/- each: AF114, AF115, AF116, AF117, AF118, AC126, AC127, AC128, OC170, OC171, OC172, 4/6: AF119, OC169, OC84, 8/-: AC107, OC23, OC26, OC28. All the above are fully tested and guaranteed. Also available untested, unmarked Transistors, 40 for 10/-.

A. MARSHALL & SON

(Dept. W.W.2) 28 Cricklewood Broadway, London, N.W.2 Tel. No. GLA 0161

WW-172 FOR FURTHER DETAILS



For Sound Sense

WEST NORWOOD LONDON SE27 GIPSY HILL 1131

WW-173 FOR FURTHER DETAILS

A GUIDE TO SURPLUS COMMUNICATION RECEIVERS

A detalled guide to thirty-one receivers, including the HRO, AR88, CR100, R107, R1155, PCR, 52 set, etc.

7/6, P. & P. 1/-. Mail order only to:

ADKINS, Dept WW, 72 Courtenay Avenue Harrow, Middlesex.

WW-174 FOR FURTHER DETAILS

AMERICAN

TEST & COMMUNICATIONS EQUIPMENT

AN/APN-9 Loran Rx.

AN/VRC-19

Mobile F.M. Transceivers, Freq. 152/174 Mc/s. P.O. 25W. Supply/V 24. Price £10. AN/URC-4 & AN/URC-11 "Handy-Talkies."

AN/PRC-6

AN/ARN-6 & AN/ARN-44 Compass Receivers

AN/ARN-14 Power supplies DY-66.

AN/FPN-13 X band Radar Beacons.

CU-168/FRR 2/32 Mc/s Antenna Couplers. T-216/GR XTL Controlled Signal Generator 225/399.9 Mc/s.

SM-26A/U Antenna Position Simulators. TS-118A/AP & TS-118/AP RF. Wattmeters.

TS-27/TSM R-C Bridges.

TS-170/ARN-5 I.L.S. Test Set. TS-297/U Multimeters.

TS-382D/U AF/RF Signal Generators, 20 cps/200 kc/s.

TS-497B/UR Signal Generator 2/400 Mc/s. TS-147A)UP Radar Test Sets.

TS-917A/CG (Stelma TDA-2) Telegraph Distortion Analysers. I-177 Tube Testers.

ME-22/PCM Decibel Meters-45/+25 DBM. DuMont 241 5in Oscilloscopes Price £19/10/-.

Hickok 640AF 5in Oscilloscope Dc/5 Mc/s. Leeds & Northrup Resistance Bridge Type 5430A.

Tektronix 541, 543 & 545 spare Tubes Type 5BHP2. Price £14.

★ GENERAL CATALOGUE AN/102 1/- ★

SUTTON ELECTRONICS

Salthouse, Nr. Holt, Norfolk.

WW-175 FOR FURTHER DETAILS

NEW MULLARD TRANSISTORS OC71 6/-; OC72 7/6; OC81D 6/-; OC81 6/-; AF115 8/-; AF114 8/6; OC44 8/-; OC45 8/-; OC171 9/-; OC170 8/6; AF117 7/-; OC26 12/6, AD140 15/-; OC35 15/-; Holders 1/3.

ARDENTE TRANSISTOR TRANSFORMERS
D3035, 7.3 CT: 1 Push Pull to 3 ohms for OC72, OC81..11/D3034, 1.75: 1 CT. Push Pull Driver for OC72, OC81..11/D3058, 11.5: 1 Output to 3 ohms for OC72, OC81...11/-

TRANSISTOR MAINS ELIMINATORS Famous "Power-Mite" 9 volt. Same size as PP9 battery. Fully smoothed, 150mA full-wave circuit.

WEYRAD P50 - Transistor Coils RA2W 6 in, Ferrite Aerial with car aerial coil. . . 12/6 Osc. P/50/A1C 5/4 470 k/cs. 1.F. P50/2CC . . 5/7 Osc. P/50/A1C. 5/4 470 k/cs. I.F. P50/2CC. 5/7 3rd I.F. P50/3CC. 6/-

Spare Cores 6d.
Driver Trans. LFDT4. 9/6
Printed Circuit PCA1. 9/6
J.B. Tuning Gang. 10/6
Weyrad Booklet. 2/-

Volume Controls Long spindles, Midget Size 5 K, ohms to 2 Meg. LOG or LIN, L/S 3/-, D.P. 5/-. STEREO L/S 10/8, D.P. 14/6

80 Ohm Coax 6d. yd. Semi air-spaced Cable
40 yd. 17/6. 60 yd. 24/-.
FRINGE LOW LOSS. 1/6
Ideal 625 lines. yd. 1/6

COAXIAL PLUG 1/-. PANEL SOCKETS 1 -. LINE SOCK-ETS 2/-. OUTLET BOXES. SURFACE OR FLUSH 4/6. BALANCED TWIN FEEDERS 6d. yd., 50 or 300 ohms. TELESCOPIC CHROME AERIAL. 6in. extends to 23in. 6/6.

FULL WAVE SELENIUM RECTIFIERS: 2. 6 or 12°, outputs, 13 amp., 5/9; 2 a. 11/3; 4 a., 17/6. CHARGEE TRANSFORMERS. P. & P. 2/6. Input 200/250 v. for charding at 2. 6 or 12 v., 1½ amps., 15/6; 2 amps., 17/6; 4 amps., 25/-. Circuit included. Amp meter 5 amp., 10/6.

MOVING COLL MULTIMETER TK 25.
0-1,000 v. A.C./D.C., ohms 0 to 100k., etc.
MOVING COLL MULTIMETER EF10K.
0-1,000 v. A.C./D.C., ohms 0 to 3 meg. etc.,
MOVING COLL MULTIMETER EF20K.
0-2,500v.D.(2,00,000 ohms per volt.0-1,00v.A.C.
Ohms 0 to 6 meg. 50 Microamps full scale. 79/6

TV REMOTE CONTROL

For Philips 19TG111A, 121A, 125A, 142A, 23TG111A, 113A, 121A, 131A. Stella ST1033A. 39A. 43A, 53A. Cossor CT1910A, 21A, CT2310A, 21A, 31A. Philips Price 3 gns. Our Price 12/6 Post Free.

Brand New. Includes 11ft. 7-way cable. Mullard OAS1 2 pots, 3 switches, 5 resistors.



99/6

BULK TAPE ERASER AND RECORDING HEAD DEMAGNETISER

200/250 v. A.C.



1967 GRAM CHASSIS £10.10

Three Wavebands:

Long, Med., Short, Gram.

EBC81, ELS4, EZ80.

12-month guarantee. A.C.

200-250 v. Ferrite Aerial

Souths 3 ohms. Chassis 13\(\frac{1}{3}\)in. \(\times\)in. \(\times\

HIGH GAIN TV. PRE-AMPLIFIER BAND I B.B.C. Tunable channels 1 to 5. Gain 13 dB. ECC84 vaive. Kit price 32/6 or 55/- with power pack. Details 6d. BAND III 17.A.—same price. Tunable channels 7 to 13. Band 1 or III. Coils and circuits only. 9/6. Chassis 4/9. B.B.C.2 Super Booster, UHF Transistor Model ready made 75/-

BLANK ALUMINIUM CHASSIS. 18 a.w.r. 22in. sides, ×4im., 5.6; 9×7im. 6.6; 11×3in. 66; 11×7in., 7/6; 3×9in., 9/6; 14×11in., 12/6; 15×14in., 15/-ALUMINIUM PANELS 18 a.w.r. 12×12in. 5/6; 14×9in. 4/6; 12×8in. 3/6; 10×7in. 2/9; 8×6in. 2/-; 6×4in. 1/6.

STELLA RECORD PLAYER AMPLIFIER 4 watt, 2 stage, 3 to 7 ohm. Neg. feedback. UCL88, UY85. 200-250v. A.C. tapped input. Chassis size 8 × 21 × 4in. high. Gold/Walnut knobs. Volume and Tone controls on separate Polished Wood Panel 6 × 2in. Brand new with maker's guarantee. Bargain price. P. & P. 1/6.

ALL PURPOSE TRANSISTOR PRE-AMPLIFIER Gain 14:1, 250v. or 9v. output. Ready built with Mu Metal input transformer for Mikes. Pick Ups, Tuners 15/Instructions and circuit supplied. Post Free.

THE INSTANT

AM TUNER MEDIUM WAVE Three Transistor Superhet Ready built. Printed circuit. Ferrite aerial Size $54 \times 31 + 14$ in. Ideal for Tape Recorders 79 6 3-WATT QUALITY AMPLIFIER 4 Transistor Push-pull. Ready built, with volume control. NEW Manulacturers' SURPLUS OHF BBC-2 AERIALS
BBC-2 Double Gold Rins Set Top Model ... 22.6
BBC-2 Five Element Loit Model ... 32.6
BBC-2 Five Element Outdoor Wall Mounting ... 32.6 alents....10 6 each

WIRE-WOUND 3-WATT
POTS. Ministure T.V.
Values 10 ohms to 30K, 3/3.
Carbon 30 K, to 2 meg., 3/50 OHMS to 100 K, 7/6.

WALVE HOLDERS. Int. Oct. 6d. Mazda Oct. 6d.; B7G, B8A, B8G, B9A Moulded 9d. Ceramie 1 -. B7G, B9A cans 1,-. Valve base plugs B7G, B9A, Int. Oct. 2/3.

C.R.T. BOOSTER TRANSFORMERS for heater cathode short or failing emission, 25% an BOOST, 200/250v. A.C. input. STATE TUBE VOLTAGE REQUIRED, 2 or 8 or 13 v. PRICE

BRAND NEW QUALITY EXTENSION LOUDSPEAKER In tough cream plastic cabinet with 20tt., lead and adaptors. For any transistor radio intercom. mains radio, tape recorder, etc. 3 to 15 ohm matching.

35/Size: 7; × 51 × 3in. 30/FREE
FREE



Minimum P.P. Charge 1/6 unless otherwise stated. C.O.D. 5/- extra. Full List 1/-. CALLERS WELCOME RETURN OF POST DESPATCH

RADIO COMPONENT Written guarantee with every purchase.

SPECIALISTS (Export- Send remittance and extra postage, no C.O.D.)

337 WHITEHORSE ROAD, WEST CROYDON

(Brees 133, 68 pass door), S.R. Stn. Sethurst. Tel. THO 1665

You are interested in Radio and T.V.?-Why not

PUT SOME LETTERS AFTER YOUR NAME

You can rapidly qualify in your spare time by means of an absorbingly interesting Chambers Postal Course. We offer expert and highly personal training backed by a " SATISFACTION-OR-MONEY-BACK " Agreement. Over 75 years' experience . . . thousands of successes.

FREE 100-PAGE GUIDE



Choose from hundreds of Courses— Practical Radio (apparatus supplied), Radio & T.V. Servicing, Applied Electronics, P.M.G. Cert., City & Guilds, R.T.E.B., A.M.I.E.R.E., Radio Amateurs Exam., etc. today for the informative 100-Page Chambers Guide To Success-FREE. (Please state Career, exam. or subject of interest).

Chambers

(Dept. 855F) 148 Holborn, London, E.C.1. WW-176 FOR FURTHER DETAILS

OFRECT PRINTED CIRCUITS

Any quantity Top quality

All design work undertaken, sub contract division will assemble printed circuits and also build any Electronic equipment. Very handy service. Try it. Contact:

Ofrect Electronic Systems Ltd., Lane, Failsworth, Manchester. 061 FAI 6380 Hale Lane, Failsworth, Manchester.

WW-177 FOR FURTHER DETAILS

NYLON · P.T.F.E.

ROD, BAR, SHEET, TUBE, STRIP, WIRE No quantity too small. List on application. BRASS · COPPER · BRONZE ALUMINIUM · LIGHT ALLOYS STAINLESS STEEL H. ROLLET & Co. Ltd. Howie Street, S.W. 11. BATERSE 7872 ALSO AT LIVERPOOL, BIRMINGHAM, MANCHESTER, LEEDS, GLASGOW

WW-178 FOR FURTHER DETAILS

DINSDALE HIGH QUALITY AMPLIFIER Complete sets of Metalwork, engraved Front Panels, Printed Circuits and all 1st grade specified Components for Mono and Stereo Units. Ancillary Equipment. Comprehensive lists available.

Send 6d. in stamps for lists

MALVYN ENGINEERING WORKS

Engineers to the Radio and Electronic Industries
7 CURRIE STREET, HERTFORD, HERTS. TELEPHONE: HERTFORD 2264

SOUND SYSTEMS AUDIO EQUIPMENT MANUFACTURES STANSTED, ESSEX. Phone: STANSTED 3132

WW-179 FOR FURTHER DETAILS

TYPE 3000 P.O. STILL THE BEST REL ALSO TYPE P.O. 600

COMPLETE & GUARANTEED -OR BUILT TO YOUR SPECIFICATION
SPECIALS—24 HOUR SERVICE

SPECIAL OFFER

SPECIAL OFFER
Complete relay with any coil value up to 4000 ohms, with the following lighty duty silver build-ups:—
I MK or I BK or 1 C/O, 7/6 each.
2 MK or I MK and I BK or 2 C/O or similar, 9/- each.
4 MK or 4 BK or 4 C/O or similar, 10/6 each.
4 MK and 4 BK or 6 C/O, 12/6 each.

With higher value coils:
Up to 5,000 ohms, add 1/-.
Up to 12,000 ohms, add 3/-.
With twin coils add 2/-.
The lowest prices in the trade.

SIEMENS HIGH SPEED RELAYS

50/50 ohms, I C/O H.96B, 6/6 each.
250/250 ohms. I C/O H.96B, 7/6 each.
250/250 ohms. I/CO H.96D and 4185 BBM, 7/6 each.
950/850 ohms. I C/O H.96F, 7/6 each.
1000 + 1000 ohms. I C/O H.96F and 4185 BL, 10/6 each.

S.T.C. SEALED RELAYS 700 ohms, 2 C/O 4184GD, 10/6 each. G.E.C. SEALED RELAYS Send for Lists, from 7/6 each

N.B. Postage extra please, 2/- per relay.

DYNAMOTORS. Made in U.S.A. 27 v. D.C. input, 285 v. D.C. (120mA) output, 15/- each. P. & P. 6/-. ROTARY TRANSFORMERS. 12 v. D.C. input, 250 v. D.C. output (approx. 35 watts). Ideal for operating shavers and other universal mains appliances in your car, caravan or boat. 30/- each. P. & P. 7/6. WRITE, CALL OR 'PHONE:

DEPENDABLE RADIO SUPPLIES LTD.

12A TOTTENHAM ST., LONDON. W.1 LANgham 7391 I min. Goodge St. Station Suppliers to Ministries, Universities and many leading companies, etc.

WW-180 FOR FURTHER DETAILS

INDEX TO ADVERTISERS

Appointments Vacant Advertisements appear on pages 104-115

	PAGE
Acoustical Mfg. Co., Ltd. Adcola Products, Ltd. Adkins, K. Advance Electronics, Ltd. Advance Fing Co. Ltd.	. 13 ver iii 122 7, 14
Adcola Products, Ltd. 42, Co Adkins, K. Advance Electronics, Ltd. Akurate Eng. Co., Ltd. Amalgamated Wireless (Australasia), Ltd. Anders Electronics, Ltd. A.N.T.E.X., Ltd. 46, A.P.T. Electronics, Ltd. Armstrong Audio, Ltd. Astralux. Ltd.	34 28, 35
A.P.T. Electronics, Ltd. Armstrong Audio, Ltd. Astralux, Ltd. Audix, B. B., Ltd.	29 68 25 123
Australian Aviation Avo, Ltd. Avonlea Tools	96 1 98
Batey, W., & Co. Belling & Lee, Ltd.	26 41 101
Bentley Acoustic Corpn., Ltd. Bi-Pak Semiconductors Brenell Engineering Co., Ltd. Britain, Chas. (Radio), Ltd. British Electrical Resistance Co., Ltd. Britec, Ltd.	73 50
British Institute of Engineering Technology Broadfields Brown, N. C., Ltd. B.S. Radio & Electrical Store	72 121 56
B.S. Radio & Electrical Store Bulgin, A. F., & Co., Ltd	120 lit. 53 76
Calan Electronics, Ltd. Cardross Eng. Co., Ltd. Carr Fastener Co., Ltd.	56 49 48
Carr Fastener Co., Ltd. Celeston, Ltd. Chambers College Codar Radio Co. Cole, R. H., Ltd.	37 123 32 57
Coubro & Scrutton, Ltd. Comtex, Ltd. Creators, Ltd. C.R.E.I. (London)	61 38 48 6
Crystal Electronics Cursons, B. W.	122 122
Daystom, Ltd. 2, 3 DCA Electronics Demios, Ltd	121 118 123 17
E.K. Electronics (I.A.), Ltd	96 22
Elcom, Ltd. Electronics (Croydon), Ltd. Electro-Winds, Ltd. Elmbridge Insts., Ltd. Erie Resistor, Ltd.	92 42 118 52
Erie Resistor, Ltd. ETA Tool Co., Ltd. Exchange & Mart	38 119
Farnell Instruments, Ltd. Ferranti, Ltd. 2 Ferrograph, Ltd.	55 26, 33 30
Finnigan Speciality Paints, Ltd Fractional Motors, Ltd	117

F	AGE
G.E.C. Electronics, Ltd	62
G.E.C. Electronics, Ltd	121
Genevac, Ltd. Gladstone Radio	20
Gladstone Radio	117
Glaser, L., & Co., Ltd.	122
Glaser, L., & Co., Ltd. Goodmans Industries, Ltd. 8	49
Goodwin, C. C. (Sales), Ltd	120
Grampian Reproducers, Ltd	118
Harmonics (Bromley), Ltd	98
Harris Electronics (London), Ltd	75
Harris, P	119
Hart Electronics	116
Harversons Surplus Co., Ltd	100
Henry's (Radio), Ltd 86	, 87
Howell's Radio, Ltd.	40
Harris Rectronics (London), Edu. Harris P. Hart Electronics Harversons Surplus Co., Ltd. Henry's (Radio), Ltd. Howell's Radio, Ltd. H.P. Radio Services, Ltd.	26
Iliffe Books Ltd 30, 50, 55, 75, 78 I.M.O. (Electronics), Ltd. Industrial Instruments, Ltd. Information Handling, Ltd.	, 96
I.M.O. (Electronics), Ltd	85
Industrial Instruments, Ltd.	24
Information Handling, Ltd	21
instructional Flandbook Supplies	118
International Correspondence Schools	
28, 49,	116
International Rectifier Co., Ltd	23
John's Radio	96
joint 5 magno	/0
K.G.M., Ltd. Kelvin-Smith, Ltd. Keyswitch Relays, Ltd. Cove	74
Kelvin-Smith, Ltd.	38
Keyswitch Relays, Ltd Cove	er ii
Lasky's Radio, Ltd 82, 83,	84
Lasky's Radio, Ltd	84 118
Lasky's Radio, Ltd. 82, 83, Lawson Tubes Leak, H. J., & Co., Ltd.	84 118 67
Lasky's Radio, Ltd 82, 83, Lawson Tubes	84 118 67 101
Levell Electronics, Ltd.	101
Levell Electronics, Ltd.	27
Levell Electronics, Ltd.	101 27 121
Levell Electronics, Ltd. Levell Electronics, Ltd. Lewis Radio Co. Lexor Electronics, Ltd.	101 27 121 42
Levell Electronics, Ltd. Levell Electronics, Ltd. Lewis Radio Co. Lexor Electronics, Ltd.	101 27 121 42
Levell Electronics, Ltd. Levell Electronics, Ltd. Lewis Radio Co. Lexor Electronics, Ltd.	101 27 121 42
Levell Electronics, Ltd. Levell Electronics, Ltd. Lewis Radio Co. Lexor Electronics, Ltd.	101 27 121 42
Ledon Instruments, Ltd. Levell Electronics, Ltd. Lewis Radio Co. Lexor Electronics, Ltd. Light Soldering Developments, Ltd. Lind-Air, Ltd. Lind-Air, Ltd. Lind-Mir, Ltd. Lind-Mir, Ltd. Lind-Mir, Radio Stores	101 27 121 42
Ledon Instruments, Ltd. Levell Electronics, Ltd. Lewis Radio Co. Lexor Electronics, Ltd. Light Soldering Developments, Ltd. Lind-Air, Ltd. Lind-Air, Ltd. Lind-Mir, Ltd. Lind-Mir, Ltd. Lind-Mir, Radio Stores	101 27 121 42 32 76 73 117 118
Ledon Instruments, Ltd. Levell Electronics, Ltd. Lewis Radio Co. Lexor Electronics, Ltd. Light Soldering Developments, Ltd. Lind-Air, Ltd. Lind-Air, Ltd. Lind-Mir, Ltd. Lind-Mir, Ltd. Lind-Mir, Radio Stores	101 27 121 42
Levell Electronics, Ltd. Levell Electronics, Ltd. Lewis Radio Co. Lexor Electronics, Ltd.	101 27 121 42 32 76 73 117 118 50
Ledon Instruments, Ltd. Levell Electronics, Ltd. Lewis Radio Co. Lexor Electronics, Ltd. Light Soldering Developments, Ltd. Lind-Air, Ltd. Lind-Air, Ltd. Linder Products, Ltd. Lindon Central Radio Stores Lustraphone, Ltd. Lyons, Claude, Ltd.	101 27 121 42 32 76 73 117 118 50 66
Ledon Instruments, Ltd. Levell Electronics, Ltd. Lewis Radio Co. Lexor Electronics, Ltd. Light Soldering Developments, Ltd. Lind-Air, Ltd. Lind-Air, Ltd. Linder Products, Ltd. Lindon Central Radio Stores Lustraphone, Ltd. Lyons, Claude, Ltd.	101 27 121 42 32 76 73 117 118 50 66
Ledon Instruments, Ltd. Levell Electronics, Ltd. Lewis Radio Co. Lexor Electronics, Ltd. Light Soldering Developments, Ltd. Lind-Air, Ltd. Lind-Air, Ltd. Linder Products, Ltd. Lindon Central Radio Stores Lustraphone, Ltd. Lyons, Claude, Ltd.	101 27 121 42 32 76 73 117 118 50 66
Ledon Instruments, Ltd. Levell Electronics, Ltd. Lewis Radio Co. Lexor Electronics, Ltd. Light Soldering Developments, Ltd. Lind-Air, Ltd. Lind-Air, Ltd. Linder Products, Ltd. Lindon Central Radio Stores Lustraphone, Ltd. Lyons, Claude, Ltd.	101 27 121 42 32 76 73 117 118 50 66
Ledon Instruments, Ltd. Levell Electronics, Ltd. Lewis Radio Co. Lexor Electronics, Ltd. Light Soldering Developments, Ltd. Lind-Air, Ltd. Lind-Air, Ltd. Lionmount & Co., Ltd. Lionmount & Co., Ltd. Luondon Central Radio Stores Lustraphone, Ltd. Lyons, Claude, Ltd. M.A.C. Malvyn Engineering Works Marconi Company, Ltd. Marshall, A., & Son (London), Ltd.	101 27 121 42 32 76 73 117 118 50 66
Ledon Instruments, Ltd. Levell Electronics, Ltd. Lewis Radio Co. Lexor Electronics, Ltd. Light Soldering Developments, Ltd. Lind-Air, Ltd. Lind-Air, Ltd. Lind-Air, Ltd. Lind-Air, Ltd. Lind-Air, Ltd. Lind-Other Ltd. Lind-Air, Ltd. Lind-Other Ltd. Lind-Other Radio Stores Lustraphone, Ltd. Lyons, Claude, Ltd. M.A.C. Malvyn Engineering Works Marconi Company, Ltd. Marshall, A., & Son (London), Ltd. Mediterrapean Compunication Equip	101 27 121 42 32 76 73 117 118 50 66
Ledon Instruments, Ltd. Levell Electronics, Ltd. Lewis Radio Co. Lexor Electronics, Ltd. Light Soldering Developments, Ltd. Lind-Air, Ltd. Lind-Air, Ltd. Lind-Air, Ltd. Lind-Air, Ltd. Lind-Air, Ltd. Lind-Other Ltd. Lind-Air, Ltd. Lind-Other Ltd. Lind-Other Radio Stores Lustraphone, Ltd. Lyons, Claude, Ltd. M.A.C. Malvyn Engineering Works Marconi Company, Ltd. Marshall, A., & Son (London), Ltd. Mediterrapean Compunication Equip	101 27 121 42 32 76 73 117 118 50 66
Ledon Instruments, Ltd. Levell Electronics, Ltd. Lewis Radio Co. Lexor Electronics, Ltd. Light Soldering Developments, Ltd. Lind-Air, Ltd. Lind-Air, Ltd. Lind-Air, Ltd. Lind-Air, Ltd. Lind-Air, Ltd. Lind-Other Ltd. Lind-Air, Ltd. Lind-Other Ltd. Lind-Other Radio Stores Lustraphone, Ltd. Lyons, Claude, Ltd. M.A.C. Malvyn Engineering Works Marconi Company, Ltd. Marshall, A., & Son (London), Ltd. Mediterrapean Compunication Equip	101 27 121 42 32 76 73 117 118 50 66
Ledon Instruments, Ltd. Levell Electronics, Ltd. Lewis Radio Co. Lexor Electronics, Ltd. Light Soldering Developments, Ltd. Lind-Air, Ltd. Lind-Air, Ltd. Lind-Air, Ltd. Lind-Air, Ltd. Lind-Air, Ltd. Lind-Other Ltd. Lind-Air, Ltd. Lind-Other Ltd. Lind-Other Radio Stores Lustraphone, Ltd. Lyons, Claude, Ltd. M.A.C. Malvyn Engineering Works Marconi Company, Ltd. Marshall, A., & Son (London), Ltd. Mediterrapean Compunication Equip	101 27 121 42 32 76 73 117 118 50 66
Ledon Instruments, Ltd. Levell Electronics, Ltd. Lewis Radio Co. Lexor Electronics, Ltd. Light Soldering Developments, Ltd. Lind-Air, Ltd. Lind-Air, Ltd. Lind-Air, Ltd. Lind-Mary Engineering Ltd. Lind-Ordon Central Radio Stores Lustraphone, Ltd. Lyons, Claude, Ltd. M.A.C. Malvyn Engineering Works Marconi Company, Ltd. Marshall, A., & Son (London), Ltd. Mediterranean Communication Equip. Co. Mills, W. Miniature Elec. Comps., Ltd. Modern Book Co.	101 27 121 42 32 32 76 73 117 118 50 66 98 123 65 122 47 70 36 117
Ledon Instruments, Ltd. Levell Electronics, Ltd. Lewis Radio Co. Lexor Electronics, Ltd. Light Soldering Developments, Ltd. Lind-Air, Ltd. Lind-Air, Ltd. Lind-Air, Ltd. Lind-Mary Engineering Ltd. Lind-Ordon Central Radio Stores Lustraphone, Ltd. Lyons, Claude, Ltd. M.A.C. Malvyn Engineering Works Marconi Company, Ltd. Marshall, A., & Son (London), Ltd. Mediterranean Communication Equip. Co. Mills, W. Miniature Elec. Comps., Ltd. Modern Book Co.	101 27 121 42 32 32 76 73 117 118 50 66 98 123 65 122 47 70 36 117
Ledon Instruments, Ltd. Levell Electronics, Ltd. Lewis Radio Co. Lexor Electronics, Ltd. Light Soldering Developments, Ltd. Lind-Air, Ltd. Lind-Air, Ltd. Lind-Air, Ltd. Lind-Mary Engineering Ltd. Lind-Ordon Central Radio Stores Lustraphone, Ltd. Lyons, Claude, Ltd. M.A.C. Malvyn Engineering Works Marconi Company, Ltd. Marshall, A., & Son (London), Ltd. Mediterranean Communication Equip. Co. Mills, W. Miniature Elec. Comps., Ltd. Modern Book Co.	101 27 121 42 32 32 76 73 117 118 50 66 98 123 65 122 47 70 36 117
Ledon Instruments, Ltd. Levell Electronics, Ltd. Lewis Radio Co. Lexor Electronics, Ltd. Light Soldering Developments, Ltd. Lind-Air, Ltd. Lind-Air, Ltd. Lind-Air, Ltd. Lind-Air, Ltd. Lind-Air, Ltd. Lind-Other Ltd. Lind-Air, Ltd. Lind-Other Ltd. Lind-Other Radio Stores Lustraphone, Ltd. Lyons, Claude, Ltd. M.A.C. Malvyn Engineering Works Marconi Company, Ltd. Marshall, A., & Son (London), Ltd. Mediterrapean Compunication Equip	101 277 1211 422 322 776 73 117 118 50 66 98 123 65 122 47 70 36 317
Ledon Instruments, Ltd. Levell Electronics, Ltd. Lewis Radio Co. Lexor Electronics, Ltd. Light Soldering Developments, Ltd. Light Soldering Developments, Ltd. Lind-Air, Ltd. Lind-Air, Ltd. Lind-Occupied Soldering Ltd. Lind-Occupied Soldering Ltd. Lind-Occupied Soldering Ltd. London Central Radio Stores Lustraphone, Ltd. Lyons, Claude, Ltd. M.A.C. Malvyn Engineering Works Marconi Company, Ltd. Marshall, A., & Son (London), Ltd. Mediterranean Communication Equip. Co. Mills, W. Miniature Elec. Comps., Ltd. Modern Book Co. M. R. Supplies, Ltd. Mullard, Ltd. Mullard, Ltd. Mullard, Ltd.	101 277 1211 422 322 776 73 117 118 50 66 98 123 65 122 47 70 36 317
Ledon Instruments, Ltd. Levell Electronics, Ltd. Lewis Radio Co. Lexor Electronics, Ltd. Light Soldering Developments, Ltd. Light Soldering Developments, Ltd. Lind-Air, Ltd. Lind-Air, Ltd. Lind-Air, Ltd. Lind-Other Ltd. Lind-Central Radio Stores Lustraphone, Ltd. Lyons, Claude, Ltd. M.A.C. Malvyn Engineering Works Marconi Company, Ltd. Marshall, A., & Son (London), Ltd. Mediterranean Communication Equip. Co. Mills, W. Miniature Elec. Comps., Ltd. Modern Book Co. M. R. Supplies, Ltd. Mullard, Ltd. Multicore Solders, Ltd. Vewmarket Transistors, Ltd.	101 27 121 42 32 76 73 117 118 50 66 98 123 65 122 47 70 36 117 54 60 117
Ledon Instruments, Ltd. Levell Electronics, Ltd. Lewis Radio Co. Lexor Electronics, Ltd. Light Soldering Developments, Ltd. Light Soldering Developments, Ltd. Lind-Air, Ltd. Lind-Air, Ltd. Lind-Air, Ltd. Lind-Other Ltd. Lind-Central Radio Stores Lustraphone, Ltd. Lyons, Claude, Ltd. M.A.C. Malvyn Engineering Works Marconi Company, Ltd. Marshall, A., & Son (London), Ltd. Mediterranean Communication Equip. Co. Mills, W. Miniature Elec. Comps., Ltd. Modern Book Co. M. R. Supplies, Ltd. Mullard, Ltd. Multicore Solders, Ltd. Vewmarket Transistors, Ltd.	101 277 121 42 32 766 763 117 118 50 666 98 123 655 122 47 70 366 154 60 17 v
Ledon Instruments, Ltd. Levell Electronics, Ltd. Lewis Radio Co. Lexor Electronics, Ltd. Light Soldering Developments, Ltd. Light Soldering Developments, Ltd. Lind-Air, Ltd. Lind-Air, Ltd. Lind-Occupied Soldering Ltd. Lind-Occupied Soldering Ltd. Lind-Occupied Soldering Ltd. London Central Radio Stores Lustraphone, Ltd. Lyons, Claude, Ltd. M.A.C. Malvyn Engineering Works Marconi Company, Ltd. Marshall, A., & Son (London), Ltd. Mediterranean Communication Equip. Co. Mills, W. Miniature Elec. Comps., Ltd. Modern Book Co. M. R. Supplies, Ltd. Mullard, Ltd. Mullard, Ltd. Mullard, Ltd.	101 27 121 42 32 76 73 117 118 50 66 98 123 65 122 47 70 36 117 54 60 117
Ledon Instruments, Ltd. Levell Electronics, Ltd. Lewis Radio Co. Lexor Electronics, Ltd. Light Soldering Developments, Ltd. Light Soldering Developments, Ltd. Lind-Air, Ltd. Lind-Air, Ltd. Lind-Occupied Radio Stores Lustraphone, Ltd. Lyons, Claude, Ltd. Lyons, Claude, Ltd. M.A.C. Malvyn Engineering Works Marconi Company, Ltd. Marshall, A., & Son (London), Ltd. Mediterranean Communication Equip. Co. Mills, W. Miniature Elec. Comps., Ltd. Modern Book Co. M. R. Supplies, Ltd. Mullard, Ltd. Mullard, Ltd. Mullicore Solders, Ltd. Nombrex, Ltd.	101 277 121 42 32 77 73 117 118 50 66 98 123 65 122 47 70 36 117 54 60 117 60
Levell Electronics, Ltd. Levell Electronics, Ltd. Lewis Radio Co. Lexor Electronics, Ltd. Light Soldering Developments, Ltd. Lind-Air, Ltd. Lind-Air, Ltd. Lionmount & Co., Ltd. Lionmount & Co., Ltd. London Central Radio Stores Lustraphone, Ltd. Lyons, Claude, Ltd. M.A.C. Malvyn Engineering Works Marconi Company, Ltd. Marshall, A., & Son (London), Ltd. Mediterranean Communication Equip. Co. Mills, W. Miniature Elec. Comps., Ltd. Modern Book Co. M. R. Supplies, Ltd. Mullard, Ltd. Mullard, Ltd. Mullard, Ltd. Nombrex, Ltd. Nombrex, Ltd. Ofrect Electronic Systems	101 27 121 42 32 32 76 73 117 118 50 66 66 98 123 65 122 47 70 36 117 54 64 46
Ledon Instruments, Ltd. Levell Electronics, Ltd. Lewis Radio Co. Lexor Electronics, Ltd. Light Soldering Developments, Ltd. Light Soldering Developments, Ltd. Lind-Air, Ltd. Liondon Central Radio Stores Lustraphone, Ltd. Lyons, Claude, Ltd. Lyons, Claude, Ltd. M.A.C. Malvyn Engineering Works Marconi Company, Ltd. Mediterranean Communication Equip. Co. Mills, W. Miniature Elec. Comps., Ltd. Modern Book Co. M. R. Supplies, Ltd. Mullard, Ltd. Multicore Solders, Ltd. Nombrex, Ltd. Ofrect Electronic Systems Olrus Electronics, Ltd.	101 27 121 42 32 76 73 117 118 50 66 98 123 65 122 47 70 36 117 54 60 117 54 60
Levell Electronics, Ltd. Levell Electronics, Ltd. Lewis Radio Co. Lexor Electronics, Ltd. Light Soldering Developments, Ltd. Lind-Air, Ltd. Lind-Air, Ltd. Lionmount & Co., Ltd. Lionmount & Co., Ltd. London Central Radio Stores Lustraphone, Ltd. Lyons, Claude, Ltd. M.A.C. Malvyn Engineering Works Marconi Company, Ltd. Marshall, A., & Son (London), Ltd. Mediterranean Communication Equip. Co. Mills, W. Miniature Elec. Comps., Ltd. Modern Book Co. M. R. Supplies, Ltd. Mullard, Ltd. Mullard, Ltd. Mullard, Ltd. Nombrex, Ltd. Nombrex, Ltd. Ofrect Electronic Systems	101 27 121 42 32 32 76 73 117 118 50 66 66 98 123 65 122 47 70 36 117 54 64 46

Partridge Transformers, Ltd. Pattrick & Kinnea P.C. Radio, Ltd. Pinnacle Electronics, Ltd. Pitman, Sir Isaac & Son, Ltd. Plessey Electronics Post Radio Supplies Pyer Telecommunications, Ltd.	PAGE . 50 . 119 1, 101
Pitman, Sir Isaac & Son, Ltd. Plessey Electronics Post Radio Supplies Pye Telecommunications, Ltd.	. 89 . 43 . 116
Q-Max (Berry's) Quarndon, Ltd. Quartz Crystal Co., Ltd.	. 46
Racal Instruments, Ltd. Radford Electronics, Ltd. Radio & T.V. Components (Acton), Ltd.	. 45 . 54 l. 93
Radio Component Specialists Radio Exchange Co., The Radiospares Ltd	. 123 . 74
Ralfe, P. F. R. & R. Radio	. 122
Record Housing	. 54
Reslosound, Ltd. Rock & Taylor, Ltd. Rollet, H, & Co., Ltd. R.S.C. Hi-Fi Centres, Ltd.	. 116
Salford Blec. Inst. Co., Ltd.	44
Sallis, A. T	. 118
S.D.S.A. Exhibition Service Trading Co. Sifam Electrical Inst. Co., Ltd.	. 55 78, 79
-Silenthloc, L.td.	. 18
Stantate Deliteries Test 52	
Sinclair Radionics, Ltd	94, 95
S.M.E., Ltd. Smith, G. W. (Radio), Ltd.	94, 95 . 47 80, 81
Smith, G. W. (Radio), Ltd. Smith, H. L., Co., Ltd. Smith, John, Ltd.	80, 81 20 42
Smith, G. W. (Radio), Ltd. Smith, H. L., Co., Ltd. Smith, John, Ltd.	80, 81 20 42
Smith, G. W. (Radio), Ltd. Smith, H. L., Co., Ltd. Smith, John, Ltd. S.N.S. Communications Stamford, A. L. Starman Tapes	80, 81 20 42 40 116
S.M.E., Ltd. Smith, G. W. (Radio), Ltd. Smith, John, Ltd. Smith, John, Ltd. S.N.S. Communications Stamford, A. L. Starman Tapes Stern-Clyne, Ltd. Studio 99 Super Electronics	80, 81 20 42 40 116 121 91 24
S.M.E., Ltd. Smith, G. W. (Radio), Ltd. Smith, H. L., Co., Ltd. Smith, John, Ltd. S.N.S. Communications Stamford, A. L. Starman Tapes Stern-Clyne, Ltd. Studio 99 Super Electronics Sutton Electronics	80, 81 20 42 40 116 121 91 24 30
S.M.E., Ltd. Smith, G. W. (Radio), Ltd. Smith, H. L., Co., Ltd. Smith, John, Ltd. S.N.S. Communications Stamford, A. L. Starman Tapes Stern-Clyne, Ltd. Studio 99 Super Electronics Sutton Electronics	80, 81 20 42 40 116 121 91 24 30
S.M.E., Ltd. Smith, G. W. (Radio), Ltd. Smith, H. L., Co., Ltd. Smith, John, Ltd. S.N.S. Communications Stamford, A. L. Starman Tapes Stern-Clyne, Ltd. Studio 99 Super Electronics Sutton Electronics Tannoy, Ltd. Tates Electronics, Ltd. Taylor Electrical Inst. Co., Ltd& Technical Trading Co.	80, 81, 20, 20, 42, 40, 116, 121, 91, 24, 24, 24, 21, 22, 40, 122, 22, 40, 21, 22, 29, 29
S.M.E., Ltd. Smith, G. W. (Radio), Ltd. Smith, H. L., Co., Ltd. Smith, John, Ltd. S.N.S. Communications Stamford, A. L. Starman Tapes Stern-Clyne, Ltd. Studio 99 Super Electronics Sutton Electronics Tannoy, Ltd. Tates Electronics, Ltd. Taylor Electrical Inst. Co., Ltd& Technical Trading Co.	80, 81, 20, 20, 42, 40, 116, 121, 91, 24, 24, 24, 21, 22, 40, 122, 22, 40, 21, 22, 29, 29
S.M.E., Ltd. Smith, G. W. (Radio), Ltd. Smith, H. L., Co., Ltd. Smith, John, Ltd. S.N.S. Communications Stamford, A. L. Starman Tapes Stern-Clyne, Ltd. Studio 99 Super Electronics Sutton Electronics Sutton Electronics Ltd. Tannoy, Ltd. Tates Electronics, Ltd. Taylor Electrical Inst. Co., Ltd& Technical Trading Co. Telequipment, Ltd. Teonex, Ltd. Thompson, A. J. Thorn Special Products, Ltd.	80, 81, 20, 20, 42, 42, 42, 430, 122, 40, 122, 49, 58, 11, 122, 39, 39
S.M.E., Ltd. Smith, G. W. (Radio), Ltd. Smith, H. L., Co., Ltd. Smith, John, Ltd. S.N.S. Communications Stamford, A. L. Starman Tapes Stern-Clyne, Ltd. Studio 99 Super Electronics Sutton Electronics Tannoy, Ltd. Tates Electronics, Ltd. Taylor Electrical Inst. Co., Ltd& Technical Trading Co. Telequipment, Ltd. Teonex, Ltd. Thompson, A. J. Thorn Special Products, Ltd. Tompkins & Longman	80, 81, 20, 20, 42, 42, 416, 121, 91, 42, 40, 122, 40, 122, 122, 40, 12, 12, 12, 12, 12, 12, 12, 12, 12, 12
S.M.E., Ltd. Smith, G. W. (Radio), Ltd. Smith, H. L., Co., Ltd. Smith, John, Ltd. S.N.S. Communications Stamford, A. L. Starman Tapes Stern-Clyne, Ltd. Studio 99 Super Electronics Sutton Electronics Sutton Electronics Ltd. Tannoy, Ltd. Tates Electronics, Ltd. Taylor Electrical Inst. Co., Ltd& Technical Trading Co. Telequipment, Ltd. Teonex, Ltd. Thompson, A. J. Thorn Special Products, Ltd.	80, 81, 20, 20, 42, 42, 416, 121, 91, 42, 40, 122, 40, 122, 122, 40, 12, 12, 12, 12, 12, 12, 12, 12, 12, 12
S.M.E., Ltd. Smith, G. W. (Radio), Ltd. Smith, H. L., Co., Ltd. Smith, John, Ltd. S.N.S. Communications Stamford, A. L. Starman Tapes Stern-Clyne, Ltd. Studio 99 Super Electronics Sutton Electronics Tannoy, Ltd. Tates Electronics, Ltd. Taylor Electrical Inst. Co., Ltd& Technical Trading Co. Telequipment, Ltd. Teonex, Ltd. Thompson, A. J. Thorn Special Products, Ltd. Tompkins & Longman Townend Radio T.R.S. Radio Universal Book Co.	80, 81, 20, 20, 40, 40, 116, 121, 91, 122, 40, 122, 122, 99, 58, 117, 121, 97, 118
S.M.E., Ltd. Smith, G. W. (Radio), Ltd. Smith, H. L., Co., Ltd. Smith, John, Ltd. S.N.S. Communications Stamford, A. L. Starman Tapes Stern-Clyne, Ltd. Studio 99 Super Electronics Sutton Electronics Tannoy, Ltd. Tates Electronics, Ltd. Taylor Electrical Inst. Co., Ltd& Technical Trading Co. Telequipment, Ltd. Teonex, Ltd. Thompson, A. J. Thorn Special Products, Ltd. Tompkins & Longman Townend Radio T.R.S. Radio Universal Book Co. Valradio, Ltd. Vitality Bulbs, Ltd. Vortexion, Ltd.	80, 81 . 20 . 42 . 40 . 116 . 121 . 24 . 30 . 122 . 122 . 122 . 122 . 99 . 11 . 121 . 97 . 118 . 36, 48 . 28 . 63
S.M.E., Ltd. Smith, G. W. (Radio), Ltd. Smith, H. L., Co., Ltd. Smith, John, Ltd. S.N.S. Communications Stamford, A. L. Starman Tapes Stern-Clyne, Ltd. Studio 99 Super Electronics Sutton Electronics Tannoy, Ltd. Tates Electronics, Ltd. Taylor Electrical Inst. Co., Ltd& Technical Trading Co. Telequipment, Ltd. Teonex, Ltd. Thompson, A. J. Thorn Special Products, Ltd. Tompkins & Longman Townend Radio T.R.S. Radio Universal Book Co. Valradio, Ltd. Vitality Bulbs, Ltd. Vortexion, Ltd. Watts, Cecil E., Ltd.	80, 81, 20, 20, 40, 40, 116, 121, 94, 40, 122, 122, 40, 122, 99, 58, 11, 122, 99, 117, 118, 26, 48, 48, 28, 36, 48, 28, 36, 48, 28, 36, 48, 28, 36, 48, 28, 36, 48, 28, 36, 48, 28, 36, 48, 28, 36, 48, 28, 36, 48, 28, 36, 48, 28, 36, 48, 28, 36, 48, 28, 36, 48, 28, 36, 48, 28, 36, 48, 28, 36, 48, 28, 36, 48, 28, 36, 48, 36, 48, 28, 36, 48, 36, 36, 36, 36, 36, 36, 36, 36, 36, 36
S.M.E., Ltd. Smith, G. W. (Radio), Ltd. Smith, H. L., Co., Ltd. Smith, John, Ltd. S.N.S. Communications Stamford, A. L. Starman Tapes Stern-Clyne, Ltd. Studio 99 Super Electronics Sutton Electronics Sutton Electronics Ltd. Tannoy, Ltd. Tates Electronics, Ltd. Taylor Electrical Inst. Co., Ltd& Technical Trading Co. Telequipment, Ltd. Teonex, Ltd. Thompson, A. J. Thorn Special Products, Ltd. Tompkins & Longman Townend Radio T.R.S. Radio Universal Book Co. Valradio, Ltd. Vitality Bulbs, Ltd. Vortexion, Ltd. Watts, Cecil E., Ltd. Webber, R. A., Ltd. West London Direct Supplies	80, 81 20 42 40 116 121 24 30 122 40 122 40 122 40 122 40 122 40 121 99 117 121 97 118 36, 48 28 63 118 96
S.M.E., Ltd. Smith, G. W. (Radio), Ltd. Smith, H. L., Co., Ltd. Smith, John, Ltd. S.N.S. Communications Stamford, A. L. Starman Tapes Stern-Clyne, Ltd. Studio 99 Super Electronics Sutton Electronics Tannoy, Ltd. Tates Electronics, Ltd. Taylor Electrical Inst. Co., Ltd& Technical Trading Co. Telequipment, Ltd. Teonex, Ltd. Thompson, A. J. Thorn Special Products, Ltd. Tompkins & Longman Townend Radio T.R.S. Radio Universal Book Co. Valradio, Ltd. Vitality Bulbs, Ltd. Vortexion, Ltd. Watts, Cecil E., Ltd.	80, 81 20 42 40 116 121 24 30 122 40 122 40 122 40 122 40 122 40 121 99 117 121 97 118 36, 48 28 63 118 96



HEAD OFFICE SALES & SERVICE

ADCOLA PRODUCTS LTD

ADCOLA HOUSE, GAUDEN ROAD, LONDON, S.W. 4.

Telephones: Macaulay 0291/3

Telegrams. SOLJOINT, LONDON, S.W.4

AUSTRALIAN ASSOCIATES: ADCOLA PRODUCTS PTY LTD., 673 WHITEHORSE ROAD, MONT ALBERT, MELBOURNE AGENTS IN ALL LEADING COUNTRIES



SIZE 10

SIZE 12

solder dispensers

Hundreds of tons of Ersin Multicore Solder are used annually in the manufacture of electronic equipment. The same high quality solder is available in convenient packages for workshops and service organisations. Here is a selection from the wide range of specifications available. All, except Sizes 11 and 14, contain Ersin Multicore Solder with 5 cores of extra fast non-corrosive flux. The solder wire is ingeniously coiled in the new, handy dispensers enabling the soldering operation to be made simpler.

- SIZE 5 Contains 12 ft. of 18 s.w.g. Savbit alloy which makes copper soldering iron bits last ten times longer. 2/6 retail.
- SIZE 4A A similar dispenser to size 5, but containing 9 ft. of 18 s.w.g. 60/40 alloy. 2/6 retail.
- SIZE 15 21 ft. of 60/40 alloy 22 s.w.g. contained in a narrow dispenser for soldering small components, transistors, diodes and printed circuits. 3/- retail.
- SIZE 14 Contains 7 ft. coil of 40/60 alloy 16 s.w.g.
 Arax acid cored solder for metal repairs. The
 flux residue may be washed off with water.
 This solder is not suitable for electrical joints.
 3/6 retail.

SIZE 12 102 ft. of 18 s.w.g. Savbit alloy. 15/- retail.

SIZE 10 212 ft. of 22 s.w.g. 60/40 alloy. 15/- retail.

SIZE 11 50 ft. of 16 s.w.g. Arax acid cored solder alloy. 15/- retail.



SIZE 11

Obtainable from all good Electrical and Hardware shops. In case of difficulty write to: MULTICORE SOLDERS LTD., HEMEL HEMPSTEAD, HERTS. TELEPHONE: HEMEL HEMPSTEAD 3636 TELEX: 82363