CHRISTMAS DOUBLE NUMBER 3P

Full details 9 1930 ETHER SEARCHER in this Issue

Sat., Dec. 7, 1929 No. 391 **CONTENTS INCLUDE: MY TELEVISION** By John L. Baird THE RADIO SLEUTH **BEST SETS AND** THEIR CIRCUITS "TALKIES" MY IMPRESSIONS OF U.S.A. PROGRAMMES By Capt. Round BROADCASTING AT HOME HOW YOUR SET WORKS **GENTLE ART OF WIRING** COMEDY BROADCASTING By Tommy Handley

Registered at G.P.O. as a Newspaper.

10 (c)



ii

The Imperial H.F. Choke

WONDERFUL little choke which has appeared in the Cossor Melody Maker as well as in thousands of other sets up and down the country. Can be fitted to most wireless receivers, and gives ease of control enabling you to make the utmost use of your reaction and thus get the loudest possible signals without making your set oscillate or howl.



The self capacity of this choke is extremely low owing to the sectional cross windings given on our own special machines.

It will improve the range, the volume and the stability of the majority of receivers.

EACH

The Imperial Wave Trap

NONNECT a Watmel Wave Trap in series with your aerial lead, and you will be enabled completely to eliminate undesired stations. Four sockets will be noticed on the base, and with these it is possible to obtain no less than 6 different inductance values, thus assuring that you can suit your particular aerial conditions.

Operating the small variable condenser gives you minute control over the tuning, and makes your set highly selective. An ideal present. AS SHOWN

COMPLETE 4-pole Balanced Armature Unit

LREADY famous as "the best of the British Units," this 4-pole Speaker Unit makes an ideal Christmas present. It owes its magnificent reproduction, great sensitivity and even response over all musical frequencies to the great care expended in the selection and assembly of its parts. Aluminium shoes are provided, as shown, for clamping the AS SHOWN Unit at any desired angle.



ASK **BOK**

The Double Range Tuner

A all-purpose tuner, which completely eliminates coil changing. It gives, when

shunted by two .0005 variables, perfect tun-

ing and reaction control over each of two

wave bands. These are 250 to 600 and 1,000

to 2,000 metres, and the change over is

effected by the push-pull switch supplied.

Complete wiring diagram, with each Tuner.

This beautiful instrument, wound with green

silk-covered wire on a paxolin former, and

2/0

mounted on bakelite base,

with terminals and solder tags

costs only

HIGHLY attractive and ultra efficient

WATMEL WIRELESS CO., LTD., Imperial Works, High Street, EDGWARE 'PHONE : EDGWARE 0323

P. & T.

DECEMBER 7, 1929

901

Features that matter

IT'S when you begin to look into J.B. Condensers that you appreciate the skill, the accuracy, the endless patience with which they are designed and made.

This is the Universal Log—one of the new models. It will be the Condenser of the season, and will feature in many of the Star Circuits. The frame construction is such that complete rigidity is assured.

PRICES: '0005 - 9/6 '0003 - 9/-'00025 - 8/9 '00015 - 8/9 This bush is removable, enabling the Condenser to be fixed to Panel either end, left or right hand.

Steel Centre Spindle, adjustable for length and particularly useful for ganging and attaching to Thumb or Drum Control.

Showing thé well-known J.B. adjustable tension to Centre Spindle.

Advertisement of Jackson Brothers, 72, St. Thomas' Street, London, S.E.I. Telephone : Hop 1837.

Mention of "Amateur Wireless" to Advertisers will Ensure Prompt Attention

Amateur Wireless

9.32

DECEMBER 7, 1929

ARE YOU LOOKING

LISSEN'S NEW POWER PENTODE —battery-driven !

Any two-valve set becomes at once a fine loud-speaker set when you put this new Lissen Power Pentode into it. You can use this Power Pentode Valve in any set with one stage only of L.F. amplifica-

tion and you will get full loud-speaker volume on stations previously weak.

And you do not need to make a single other change in your set—you do not need more H.T. current—as long as you have at least 100 volts available—nor does this extra volume that you get cost you any more in running expenses. Because Lissen have produced at last a Power Pentode that is battery driven—the only Power Pentode of its kind on the market, the only Power Pentode Valve that you can economically run off ordinary H.T. batterfes.

Most good dealers also have stocks of the following 2-volt Lissen Valves. H.210 R.C. and H.F. 10/6

H.L.210 General Purpose...... 10/6 L.210 L.F. Amplifier 1st stage 10/6 P.220 Power Valve...... 12/6

Insist upon a Lissen Power Pentode, because no other valve is 'just the same."

> If you have a set with one L.F. stage from which you want more power get a Lissen Power Pentode Valve,

17/6 (2 Volts-Consumption Only 7 M/A.)

LISSEN, LIMITED, WORPLE ROAD, ISLEWORTH, Middlesex. Fectories also at Richmond (Surrey) and Edmonton. (Managing Director, T. N. COLE.)

PROCESS

To Ensure Speedy Delivery, Mention "A.W." to Advertisers

ED

THE REAL PROPERTY.

903

FOR POWER

Amateur Wireless

LISSEN'S SECRET PROCESS BATTERY

There is a secret process and a new chemical combination used only in the Lissen Battery which puts new power into your radio set. It gives to your reproduction of dance music a new liveliness, makes speech distinct, song clear and true.

The current of a Lissen Battery flows smoothly, steadily, sustainedly throughout the longest programme. The large cells have a great oxygen content which gives the battery long life and produces all the time pure power with never a trace of ripple in it, never a sign of hum.

You want pure power for your radio; any good wireless dealer will supply you with the Lissen Battery that will give it to you.

	PRIC	ES.			
60 volt (reads 66)					7/11
00 volt (reads 108)					12/11
20 volt					15/11
36 volt					4/0
60 volt (Super powe:	r)				13/0
100 volt (Super powe					. 22/
9 volt Grid Bias					1/0
414 volt Pocket Batte	ГУ	5d.	each	(4/6)	a doz.
Single Cell Torch Bat	ttery			·	41/4d

LISSEN LIMITED Worple Road, Isleworth, Middlesex. Factories also at Richmond (Surrey) and Edmonton. (Managing Director: T. N. Cole.)

To Ensure Speedy Delivery, Mention "A.W." to Advertisers



Mention of "Amateur Wireless" to Advertisers will Ensure Prompt Attention

Amateur Wireless

FOR EXAMPLE STATIONS

all over Europe were received at loud - speaker strength on this Burndept Screened Four on a short aerial. That is one specific example of the range of this magnificent receiver.



A four-valve receiver with a fivevalve performance-the result of Burndept's skilful use of the Screened-grid valve. No coils to change-a single switch covers wave-lengths 220 to 560 metres or 750 to 2,000 metres. Tuning-in is simple-the left tuning dial is calibrated direct in wavelengths. There is a selectivity control and a volume control. The cabinet is of handsome french-polished mahogany.

PRICE, including valves and royalty £27-18-6

or for first payment of £2-15-6



Pocket & S

Who would be without it ? Certainly not one of the quartermillion users of this famous Three-in-One Meter. Three dis-tinct readings on one dial-L.T.


and H.T. and milliamps, and now

there is a panel-mounting model

THER

THE FAMOUS POPULAR MODEL Crystallised black finish, clearly engraved dial, substantial leads, fully guaranteed. 846; Case 2/6 extra.

IN THE OWNER OF THE OWNER



RADIO TEST METER

too! Can be used as a pole finder and also to test Eliminator voltage. THE STANDARD BATTERY CO., (Dept. A.W.), 184/188, Shaftes-

RANGE OF



ADINGS ON June I metors

0.150 Volts

O-30 muanp RESISTANCS 5,0) obai wons milliamps

0.30

10

Milliammetters. 0-50 or 0-25 M.A. with jewel bearings, 9/6.

IAMPERES

METERS.

B35 Please Mention "A.W." When Corresponding with Advertisers

DECEMBER 7, 1929

NOISE PROOF!

BREAK PROOF!

STRENGTH-Rigidity-Long Life-these three vital features are built-in to the NEW Cossor Screened Grid Valve. Under the Cossor system of Interlocked Construction all the elements are locked rigidly in position — they cannot move. Nothing can mar their perfect alignment. And because the elements in the NEW Cossor Screened Grid Valve are rigidly locked microphonic noises are definitely eliminated. No other make of valve has Interlocked Construction. Use the NEW Cossor in your Screened Grid Receiver, there is no substitute for this exclusive Cossor development.



2-volt type now available.

The NEW Cossor 220 S.G. (2 volts, '2 amp.) Max. Anode volts 150, Impedance 200,000, Amplification Factor 200. **2216** Price

Cossor 4 and 6 volt Screened Grid Valves are also available with similar characteristics at the same price.

A. C. Cossor Ltd., Highbury Grove, London. N.g.

Please Mention "A.W." When Corresponding with Advertisers



"Amateur Wireless" Goes Portable-izing-The "Unseen Eye"-A Cables Accident-More Train Radio-A New Short-waver-See the Searcher!

"Amateur Wireless " Goes Portable-izing-Last week in AMATEUR WIRE-LESS it was described how the running commentary of the recent dirt-track motorcycle race was given from the Wembley Stadium. A correspondent is moved to inquire if there is any connection between this and the fact that he saw a happy party at the track listening-in on what appeared to be strangely like the "Music Leader." Yes, sir, it was a member of the AMATEUR WIRELESS staff, who took the original "Music Leader" to the Stadium to see how it would operate ! It did, despite the barrier put up by the mass of steel-work in the grandstands. It seemed quite unaffected by the metal.


The "Unseen Eye"—The scene is at the Thames Police Court recently, when an elderly man was fined 5s. for using a receiver without a licence. He asked, not unnaturally, if he could be given the names of the people who gave information about him. "You are not entitled to the information," said Mr. Sharpe, the magistrate, "and you must assume that there is an allseeing eye which sees these things." But was the "all-seeing eye" really the G.P.O. van or just a neighbour who had "split"?

A Cables Accident—During the last two weeks there has been a tremendous upheaval of the Atlantic Ocean floor and at least ten out of the twenty-one cables between New York and Nova Scotia are broken. The cable companies are rushing cableships to repair the damage and radio is doing its best to carry on with the tele-

graph business. Our good friends the Radio Corporation of America have been swamped with cable business, so it's an ill wind . . . !

More Train Radio—Recently we described the way in which it is now possible on all large Canadian trains to listen to a radio programme, or to talk to friends via a radio telephone while the train is doing, perhaps, seventy miles per hour. The German Telefunken engineers are trying a similar "stunt," and now we understand that three of the largest French express trains are being fitted up with receivers.

A New Short-waver—Here's a new station to be logged by all you keen radio fans. WGY, Schenectady, has added



The Radio P.C.'s Dream !

another short-wave station to its already large family. In addition to W_2XAF and W_2XAD , there is now W_2XAC , which operates on 34.5 metres.

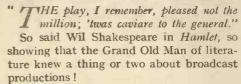
See the Searcher !- The "1930 Ether Searcher," described in this issue, is going to be a winner, and the presentation of this set is such that anybody can make it up, even those who have previously fought shy of wiring up an electric bell ! If you still want convincing, then why not see the set for-yourself. The "Ether Searcher" will be on show next week in four important centres in England. In Messrs. Selfridge & Co., Ltd., in London, the set will be on show in the windows, and a model will also be demonstrated in the radio showrooms. In the branches of Lewis's, Ltd., in Manchester, Liverpool, and Birmingham, the set will also be on show. Take advantage of this great opportunity to see an actual original AMATEUR WIRELESS receiver.

"Situations Vacant "—Somebody has made the bright suggestion, in view of the striking increase in unemployment figures, that the B.B.C. should alleviate matters by regularly announcing a list of "situations vacant." It should be borne in mind, however, that this would only be duplicating what is already done by the daily papers and other existing services. Also, to be of use, the employment bureau would have to be broadcast at a time when the greatest number of listeners might be expected to be switched on—and this would be the time when the microphone would be most needed for entertainment. Amateur Wireless

908

DECEMBER 7, 1929

FDY BROADCASTING Han



What I am most concerned about, however, is not radio plays-which, apart from the big fellows, such as Journey's End and Carnival, are sometimes too "caviare-ish" -but comedy broadcasts. Listeners still say that they get too little real humour.

This is only partly true; there are difficulties from the B.B.C. end, and difficulties from your end, too. Let me explain.

A Lack of Humorists-

For one thing, there isn't, and never was, an over-abundance of humorists-good humorists. In pre-B.B.C. times we were content to let our drawing-rooms be graced at party-times by alleged "funny' men, but their humour isn't good enough, or always sufficiently fresh, to please millions of listeners. You might suggest that the broadcasters should draw on the stage for their humorists, but the stage technique is different, and the funny men of the footlights often fall flat-not literally, of course ! -over the microphone: unless they've adapted their stage training to the new broadcast requirements.

Point Number One, therefore, is that there's hardly enough humorists (or humoristes, for that matter) to go round.

-and a Lack of Humour

Point Number Two is that there's always a shortage of humour. A stage comedian can hear a good joke and repeat it nightly to a theatre-full of different people every night; perhaps a couple of thousand a day -12,000 a week. But the broadcasterhumorist has to give his joke away in one fell swoop to millions of listeners; and if he comes out with one twice in one week his reputation "goes flop." He must be fresh.

New gags, new tricks must be found. And they must depend on words and song alone. On the stage a comic bowler hat or a red

moustache can cause roars, but the knowledge that a broadcaster-comedian has a red moustache which can't be seen, simply draws a red herring across the path of the listener's mirth. The art of the "mike" is to make the listener forget that he is using only his ears, and not his eyes. The trouble was the same with the cinema until talkies came, and television will in like manner solve the lack-of-humour problem.

At least, it will partly solve it. It won't solve the difficulty that artistes will still usually have to give their performances in a studio; I presume that it will be many years before television direct from a theatre is possible. It is killing work to newcomers who try to be funny in front of the microphone; that fact I wish to impress as strongly as possible in listeners' minds.

Where Television Would Come In.

I know it so often happens that one sees a variety turn billed for broadcasting. "Floppie and Floss," you say. "Yes, I remember seeing them at the Colisedeum. They ought to be good.

But "Floppie and Floss" somehow don't sound the same when strained through the loud-speaker as when you saw them clowning on the stage. "Floppie and Floss" are a "flop" to you, but don't blame them; rather blame the medium of broadcasting itself, which places a great and new onus on artistes.

It isn't only that it's difficult to be funny in front of the microphone. It's also difficult to sit and listen to anyone being funny through the loud-speaker. This is where I refer to your end.

So many people don't give a radio set a fair chance; they use the programmes only as a background for conversation. I don't say you do; but if you know anybody who does, then ask them, from me, to stop it ! It's hopeless to be funny to people who won't listen to you.

If people want to talk, then let them switch off the radio set and save the "juice." But if they want to listen, then let them give all the attention they would willingly devote were the performance being given in a theatre, and not in their own homes.

I haven't a Christmas present for you, I'm afraid, but I'm going to ask one of you. It is simply to extract a promise to be polite to the loud-speaker ! Listen to it when it speaks or switch it off entirely.

Perhaps some people's trouble is that their sets give poor reproduction, and are difficult to listen to, anyway !

Have You Heard This?

Anent this, and the subject of getting a good set, did you ever hear of the Scotsman who thought he really would buy a respectable set for Christmas. So he went to the local radio stores.

"I want a grrrramo-rrrradio set, laddie," he said.

"Yes, sir," said the willing showman.

"Here's a nice one--£50, complete with turntable and all doohickies. Or a smaller one, price £40, with only one doohickie or a smaller one still at £20 with no doohickie at all .

The Scot nodded sagely.

"Yes," he said. "I don't think I'll be buying now, though, ye ken. Your prices are all right-but your sets aren't small enough !'

If you've heard it before, please forgive me! I tell you, it's a hard job always to know new ones !

And a happy listening Christmas to you all !



8FM, an experimental station operated by French wireless amateurs and situated in a Paris suburb, transmits a musical entertainment nightly towards II p.m. G.M.T. on 320 metres.

Our special cover design, printed in full colours, is based upon a design submitted in competition for the National Radio Exhibition poster by Mr. R. P. Davies.



The writer of this article, who carries out the constructional work of the "A.W." sets, secured the highest award in an All-Britain Set-building Competition, a distinction which was gaized by careful attention to the points on which he now offers suggestions

help him to make really efficient and neat-looking receivers. Amateur constructors have argued for and against soldering

usually against -- but only because they have failed in their attempt at soldering ! Actually, soldering is a surprisingly easy process if one or two simple rules are adhered to. In the course of this article I am also going to give a few hints on tools to use for soldering and wiring. There is no need for anybody to have to apologise to their friends for the untidy appearance of the wiring of their set.

Perhaps you have often wired up experimental hook-ups in a haphazard

fashion and have found them quite satisfactory in operation. Upon re-wiring neatly in the finished form, the results may not have seemed any better than in the rough hook-up and therefore you ask yourself whether soldering is worth while.

In considering the rough hook-up, you must remember that as such it was only used for a short time. Had you left it in that state permanently it is more than probable that you would have been troubled by crackling noises similar to bad atmospherics. However tight the rough flexible connections may have been screwed, they seem to have an uncanny way of working

loose without this fact being apparent to the eye. Also oxidisation of the surfaces gradually develops and causes high - resistance a contact.

The average set

N this article I propose to give a number has between 70 and 100 joints in its wiring. of tips to the set-builder in order to If each of these is clamped by pressure contact only, the total resistance in the joints will appreciably impair the efficiency of the set.

> You will see on this page two close-up views of commonly used joints. In one

of these, special T pieces are used as they make a very much stronger joint. I have tried to make you see the value of soldering; now let me get down to details. I am often asked whether "square" wiring is worth while. By square wiring I mean the system that is adoped in most of the AMATEUR. WIRELESS sets, whereby every wire is either parallel to, or at right angles with, the panel or baseboard.

Many constructors assert that the

Insulation is best removed with a knife, as shown in the top picture. The tools

required for wiring are indicated in the lower photograph, and the other

picture shows the applica-tion of the iron. Below,


different types of joint are

shown.

square method of wiring introduces losses into the circuit, thereby causing quite avoidable inefficiency. Personally, I do not agree with this assertion. I have always made a practice of wiring my sets neatly, and have never found the set any less efficient for so doing.

There is this to be said for square wiring; firstly the whole appearance of the set is improved and when finished has that professional look so much desired by the amateur constructor. Secondly, you can very easily check up the various circuits without getting hopelessly involved. Thirdly, the wiring is well spaced and there is little chance of your introducing stray capacities between the circuits.

Photographs are shown of the same set wired in three different ways, namely, square wiring, point - to point, and flex. A glance at these views will immediately (Continued at foot of page 911)



DECEMBER 7, 1929


THINGS YOU OUGHT TO KNOW ABOUT THE TALKIES

By BAYNHAM HONRI

WHATEVER the merits or demerits of *A Broadcasting Simile* the talkies are, there is no doubt that they will be the most popular breakingthe-ice topic of conversation at this season's "at homes." The query, "Do you like the talkies?" will be ringing through many a suburban drawing-room, giving new life to a phase of civilisation which has hitherto existed almost solely on weather and servant problems. Arguments are bound to arise, and one can imagine that even the pet aspidistra, long since resigned to its fate as an ashtray, will perk up and take notice of the extraordinary state of affairs. Well, do you like the talkies?

The Ayes and the Noes

You may answer "Yes" or "No," as the case may be, but it is almost certain that




A variable-density film; projector sound "slots" 80 mils wide

your opinion will have been formed on the "face value" of your own experiences-a few visits to your local picture palace. If you are in the "noes," it is almost certain that you have not seen the talkies at their best or visualised the possibilities of their development. Few people will dispute the fact that perfect reproduction of dialogue is infinitely superior to the clumsy "spoken" sub-title. The action part of films will remain as before, with the pos-sible addition of restrained "effects" or musical accompaniment. Therefore, the objections of the "noes" must be based, on absolute prejudice or, more likely, the apparent technical imperfections. Let us try to find out why talking films sometimes go wrong and put incorrect ideas into the heads of you "noes." The reasons are all technical, and as such will certainly be of special interest to readers of AMATEUR WIRELESS.

Few of my readers will dispute the fact that with modern amplifiers and loudspeakers it is possible to obtain well-nigh perfect reproduction of broadcast music and speech. In talking pictures the broadcast transmitter is replaced by the recorder, the film or disc becomes the ether, and the projection apparatus at the cinema takes the place of the receiver. All the other links in the sound chain remain the same. At the cinema studio, microphones which respond evenly to the air pressures of all audible frequencies faithfully pick up the sounds of voices and musical instruments. Here, at the source, every different "set up" of the microphone has its own acoustic problem, a question of echoes and placement in which experience, trial, error and luck all play their parts in achieving the right result. I am a sound-film recorder myself and am well acquainted with these little tricks of fate that daily please or horrify the critical ears of my managing director. For the information of the "noes," very little bad sound recording ever leaves the cinema studio. If a scene is not good it is re-taken until it is entirely satisfactory.


Various Systems

The frequency characteristics of modern sound-film recorders are uniformly good though differing slightly in various systems. The R.C.A. and British Acoustic recorders use an oscillograph for photographing the sound on the film, and both of these systems are capable of dealing with all audible notes. In the case of the R.C.A. system, I have recorded a pure note of approximately 15,000 cycles per second, generated by a beat note oscillator or "squeak." This is nearly an octave



higher than the limit of the average person's audibility. British Talking Pictures, Cinephone, Western Electric, Tobis, and other systems vary the illumination of the film at audible frequencies, thereby pro-

The British Talking Pictures optical system detached from a soundfilm projector. This instrument focusses a strong light on the film sound-track



ducing a sound track of variable density.

British Talking Pictures use a peculiar

A variable-width film

light of which varies according to the voltages applied. Western Electric use a light valve somewhat similar in principle to the air valve of the Creed Stentorphone gramophone, that compressed air instrument of great power in which the sound is "super-charged."

The "Ether "

We will assume that the sound has now been faithfully recorded by one system or another on the film. You will notice that I have not mentioned the disc in connection with recording. This has now been abandoned owing to its practical limitations. Once started, a disc recording must go on and on until it is finished. Short scenes cannot be recorded at odd times on' the same disc. But for reproduction of talking pictures the gramophone disc is still widely used. The sounds, originally recorded on the film, are transferred electrically to the disc, special compensating

DECEMBER 7, 1929

circuits being arranged to deal with possible distortion introduced in making the transfer. There is a loss of quality both in making the disc and printing the original sound at the side of the picture on the positive cinema film. But the loss is chiefly in the very high frequencies.

The Projector

It is when we come to the actual cinema projection machine, the "broadcast re-ceiver" link of the talking picture chain, that we come to the chief cause of dissatisfaction with talking films. The film has to travel evenly at 90 ft. per minute through the projector, and if a disc is used, that has to revolve constantly at 331 revs. per minute. Variable-density sound track is 100 mils. wide, and variable width (oscillograph method) has a track 70 mils. wide. The optical system on the projector has to be accurately set to pick up an area of 80 mils. by I mil. of either track, this pick-up being less in width than the variable-density sound track and greater in width than the variable-width track. A mil. is a thousandth of an inch. A glance at the

"THE GENTLE ART OF WIRING"

(Continued from page 909)

settle which method looks the neatest. It took very little more time and patience to wire up the neat-looking set than was necessary for the other two.

Most component manufacturers fit either permanent or loose soldering tags to their

diagram will give an idea of the straight and narrow path to which the film track has to keep on its progress through the projector. A photo-electric cell responds to the variation of the light projected through the sound track and three stages of resistance-capacity amplification bring the sound up to what is popularly known as "loudphone strength."

Discs

Before passing on to the power amplifiers and loud-speakers, we must consider the possible distortion caused by the common or garden electric gramophone pick-up, used when discs are synchronised with fullwidth picture film instead of film sound track. The resonances of this instrument are fairly well known, and it is a positive fact that little or no measureable pick-up is obtained of frequencies above four or five thousand per second. This accounts for the lack of sibilants in the speech of early talking pictures. To a great extent, this is now compensated for by the introduction during transfer of sound to disc of known resonances which will give a

of generous dimensions. It is in the choice of an iron that many constructors are apt to go wrong; it is often assumed that a very small iron is best for wireless set construction. It is argued that a small iron will be equally useful for heavy or deficate work.

But, as I have said, a necessity of the copper bit is its ability to retain heat to


little more "punch" to the higher frequencies. The disc requires considerably less amplification than the sound film track, and is capable of giving a moderately good result with the minimum of effort on the part of the operator. There are less valves to maintain and, at the present time, the general results are more consistent.

On the other hand, it is possible to achieve almost perfect results with film sound track when everything is in good adjustment. In the long run, there is no doubt that the film sound track will be used exclusively; but that will not happen until cinema operators are more proficient in the art of projecting talking pictures, or the projection equipment becomes as robust and fool-proof as a tram-car motor controller. In the meantime, you "noes" must be patient. If the talkies at your cinema are unpleasant to your ears tell the manager that his apparatus is out of adjustment.

Banhant Forth

ing; many constructors make the mistake of using this file for trimming ebonite panels thereby imparing its utility as a cleaner. What happens is that the ebonite dust clings to the file and tends to dirty the iron and contact surfaces instead of cleaning them.

Now we come to the side-cutting and long-nosed pliers. For cutting wires in



Compare these pictures of different systems of wiring and note the improved appearance of square wiring

products. A glance over the chassis will soon tell you whether all the components have tags; it is a good plan to keep a quantity of these so that they can be fitted when not supplied. Soldering tags can be obtained in various sizes and types.

Suitable Tools

The necessary tools for wiring are those illustrated. These consist of a large and a small soldering iron, a three-corner file, sidecutting and long-nosed pliers and finally a knife. The equipment is completed by a stick of solder and a tin of good flux.

Large soldering irons have a copper bit

melt the solder; the smaller the size of the bit the quicker will its heat be dissipated; consequently the joint-making has to be hurried. From my considerable experience I strongly recommend you to purchase an iron having a bit as large as you can wield with comfort. Whereas the smaller iron is certainly useful for joints that cannot be reached by a very large iron, most set wiring is accessible enough for a large iron.

The three-cornered file in our modest kit of tools is for cleaning before soldering. This file should on no account be used for anything else except for the purpose of cleaning the contact surfaces before solderawkward places I find side-cutting pliers invaluable. These pliers should be a good strong pair as they are often required to cut quite stout wire. A pair of long-nosed pliers are indispensable to the set wirer, for with these the bending of wires is greatly facilitated.

The knife is useful for cutting off insulation at each end of the connecting wires. I find that a potato knife with the blade broken down to about 2 inches long is the most useful.

[The conclusion of this article giving many practical operative hints will be given in next week's issue.—ED.]

ないたいまたをいれていまたをいれたいたいまたをいったいまたをいれたいたいたいたいないないない The Newcomer to Wireless Buys A Valve

(Scene: A wireless shop. At the counter a SALESMAN has just finished packing up some components which an OLD HAND has selected with great care. Enter a NEWCOMER TO WIRELESS.)

NEWC. : Good morning. I want a valve.

SALESM. : What kind of valve?

NEWC. : Well, I don't know. I just want a valve. I've a three-valve set and I broke one of mine the other day.

SALESM. : Which valve was it, the highfrequency, detector, or low-frequency? Newc.: ? ? ?

OLD HAND (to NEWCOMER) : Perhaps you will let me help you, for I see that the salesman here has his hands rather full.

NEWC. : It's most awfully good of you, but I really hardly like to bother you in this way

What OLD H.: Not a bit. is your set?

Newc. : It's a Blankophone.

OLD H. : I wonder if they've got one here. (To SALESMAN): Do you happen to have a threevalve Blankophone here?

SALESM. : Yes, you'll find one on that table over there.

OLD H.: Splendid ! Let's go and have a look at it.

(They go across to the table and the OLD HAND raises the

Now which of these three valves is the one that you've broken?

NEWC. : If you stand facing the set it's the one on the right.

OLD H.: I see. That's what's known distortion. as the output valve. Perhaps I'd better tell you the name of each of the three, power valve? then you'll know what to ask for whenever you want to make another replacement. You needn't bother a bit about so long as you just remember the names. NEWC. : I'll make a note of them.

OLD H.: This one on the left is the this. high-frequency valve, the one in the middle is the detector, and that one on the right is the low-frequency or output set to the loud-speaker. Now, do you negative socket. like big volume or medium volume from your loud-speaker?

a small room and then when I've tuned that you're going to buy. in I have to slacken off that knob (he points to one of the condenser dials) a bit

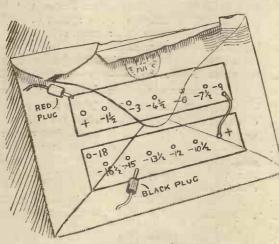
station to its maximum strength?

Newc. : I'd like to do so, but I find that when I'm getting enough volume to fill the big room, both speech and music become rather harsh at times.

OLD H.: I expect that you've been using in the output stage what is known as a small power valve. In a big room that kind of valve is not sufficient since it can't handle the volume.

Newc. : But a power valve sounds as if it ought to be powerful !

OLD H.: A most unfortunate name, for it gives a wrong impression. Actually



The Old-hand's Sketch

lid of the set, a three-value transportable.) output values are of two classes, power valves and super-power valves. The tive grid bias that you want. And here's the power type, but it can handle a good deal more volume without producing the negative plug goes into).

OLD H. : Yes, but you'll have to make the meaning of the terms for the moment of sixteen-and-one-half volts. Or you can purchase another nine-volt battery make. and connect the two together like

> Newc. : these two plugs?

valve. It's called the output valve the socket marked + of the battery because it delivers the output of the and the black one into a suitable rather better quality by using either a

NEWC.: Yes, but which socket?

OLD H. : I'll show you how to discover, frequency valve. NEWC. : As a rule I use the set in quite that as soon as we've selected the valve

Newc. Well, what shall I buy?

because the reproduction is too-powerful, buy a super-power valve of any good

OLD H. : Then you tune in the local make. Has your accumulator one, two. or three cells?

NEWC. : Only one.

OLD H.: Then what you want is a two-volt super-power valve, here it is in the catalogue and you'll see that the makers show what are called characteristic curves:

NEWC. : What formidable looking things !

OLD H. : They're quite simple really. There's only one point that I want to show you about them. Do you happen to know the voltage of your hightension battery?

Newc. : hundred A and twenty.

OLD H.: Then look at this curve marked one hundred and twenty volts.

Newc. : It goes straight down for quite a long way and then bends off towards the bottom.

OLD H. : Put your finger in the middle of the straight portion and then run straight down to the horizontal line at the bottom of the diagram.

NEWC. : That's labelled "Grid Volts."

OLD H. : Yes. And how many volts are shown at the point where your finger meets the line? NEWC. : About fifteen.

OLD H. : That's the amount of negasuper-power valve magnifies less than how you connect up that black wander plug (he shows on the sketch which socket

Newc. : Supposing that I break my Newc. : Then ought I to buy a super- high-frequency valve, what should I ask for when I want to buy another?

OLD H.: A two-volt high-frequency one little alteration in your set. You'll valve. So long as the original valve require a larger grid bias battery-one gave good service and performed well I should buy a replacement of the same

NEWC .: What about the detector? OLD H. (looking into cabinet) : You I see. Then what about may use another H.F. valve here, but since you rely mainly upon the local OLD H. : The red one will go into station for your programmes and obtain ample signal strength you might get valve specially made for detecting, or what is known as a first-stage low-


NEWC. : What's the difference between a good valve and a bad one?

OLD, H.: Every good valve, is most OLD H. : You won't go wrong if you carefully tested before being passed into stock.



JARLEY MAKE IT

Amaucur Wireless



The Varley Compound Mass Suspension Pickup incorporating many new improvements. Price now, only 37/6

T'S automatic-it ensures perfect tracking-it is designed on really scientific lines with needle pressure adjustment-i. takes any Pick-up-it plays no small part in reducing record wear, it can easily be fixed to any gramophone in a few minutesit is beautifully finished—it's made by Varley.

That's why it is becoming so popular everywhere to-day.

You can buy it for 35/-



Advertisement of Oliver Pell Control Ltd., Kingsway House, 103, Kingsway, London, W.C.2. Telephone : Holborn 5303 You will Help Yourself and Help Us by Mentioning "A.W." to Advertisers

"It might interest you to hear that I have recently tested a 1926 "Five-Valver" using your old type 6-pin coils and the results were simply marvellous — the stations just came in one after the other all round the dial without any overlap — coil as this is now an obsolete set I consider it pays a great tribute to your coils. You can truthfully say that they are "just that little bit better" than others.



Perfection is a dominating feature of all Lewcos products: The above recommendation of the Lewcos 6-pin coils is amply justified by their remarkable proved performance. Many of the most successful receivers in the past depend in a large measure on the high efficiency of Lewcos coils. Therefore, take the advice of technical experts and fit Lewcos coils when building or improving your set. SPLIT PRIMARY AERIAL COILS SPLIT PRIMARY H.F. TRANSFORMERS SPT 8/6 ea.

Full Particulars free on request to: THE LONDON ELECTRIC WIRE COMPANY AND SMITHS LIMITED Church Road, Leyton, London, E.10

Please Mention "A.W." When Corresponding with Advertisers

Results Simply Marvellous"

DECEMBER 7, 1929



Amateur Wireless

132 THE NEW ESTION LOUDSPEAKER

Holds undisputed rank as the finest of all Loud=speakers

"Finest loud-speaker I have heard . . . sets entirely new standard . . . worth every penny it "Help Yourself " Annual. costs."

"Nearest approach to the ideal that I have yet "Sphere." heard."

"Most critical musician could not find fault . . . " "Evening Chronicle."

Sets a standard. Amazingly true reproduction. Low frequencies as well as high."


" Daily Mirror."

*Renowned for brilliancy and quality . . . speech and music particularly good . . . a handsome instrument."

PERCY HARRIS in "Wireless Constructor."

Designed specifically to give the finest possible results with any set from a Two-Valver to a Power Amplifier. Crownedwith the Celestion hallmark -a beautifully designed and hand-polished cabinet.

In Oak £7:15:0, Mahogany £8:5:0, Walnut (to order) £9:0:0. Other Celestion models from £3; 15; 0.



WRITE FOR AN ABSORBING FREE BOOK ON SOUND "RE-CREATION"



To Ensure Speedy Delivery, Mention "A.W." to Advertisers

AN ACCEPTABLE GIFT THE **IGRANIC-PACENT PHONOVOX PICK-UP**

Supersedes the old sound box. Makes the gramophone electrical and gives unexpected beauty in records, and rich, pure tone even from an old gramophone. The Phonovox Pick-Up offers a new joy to the lover of music. Fitted in a moment, and worked with a radio set. With an Igranic Phonovox an old gramophone becomes as modern in reproduction as the most up-to-date expensive gramophone.

PRICE 21/-

If you cannot obtain one from your dealer, write direct to us to Dept. D. 136.



THE NEW

DECEMBER 7. 1929

AN AMPLION PRODUCT

A balanced armature movement of great sensitivity able to handle considerable volume and reproduce with high efficiency all audio frequencies. Adaptor plate to fit varied chassis types, and fitted with terminals for three alternative values of impedance. Gives splendid results in combination with any valve set, and can be used with pentode valve without special transformer.

NO SPECIAL TRANSFORMER NEEDED WITH PENTODEVALVE

(R)

GRAHAM AMPLION LIMITED 25/26, Savile Row, Regent Street, W.1

Please Mention "A.W." When Corresponding with Advertisers

917



What Next?

FROM the technical point of view, the B.B.C. has developed its transmissions to a very high state of efficiency. The Brookmans Park transmitters are. without any possible, probable shadow of quabt, the finest broadcast transmitters in the world. The quality of studio and outside broadcasts is first rate; dissolves, acoustics, artificial echo, line correction, and other developments have A reached an advanced state. One is prompted to ask what will be the next development.

Automatic Broadcasting

About two years ago one of the B.B.C. line engineers had a bright idea. This visionary foresaw the time when broadcasting would become automatic, so far as the technical side was concerned. With slight exaggeration, his idea was that the chief engineer should press a button which would set all transmitters going, turn on microphones, amplifiers, dissolvers, and gadgets. The great idea met with some opposition and not a little ridicule, but the gentleman in question, Mr. A. S. Attkins, was given permission to work out the practical side on paper. Mr. Attkins went right ahead, and before many months had passed he had a huge schematic diagram covering the wall of his office, showing the lines, relays, and solenoids necessary for controlling a complete broadcasting station. Further, many manually operated circuits in the London control-room were converted to "automatic," so that the engineers practically "dialled" lines instead of using plugs and jacks. And then, when the product of his, brain was fast forming itself into steel, copper, and ebonite, Mr. Attkins heard the call of Elstree and departed from Savoy Hill. He is now in charge of the sound with side of British International Pictures, the company which made that fine picture, Blackmail.

Progress



But you can't keep a good idea down; neither can you stay the march of progress. Mr. Attkins had discovered that the recipe for a "complete broadcast transmitter" was so many tons of ebonite, so many pounds of brass, so many miles of wire—and a push button, and the B.B.C. had it in blue and white, safely locked up in the Avenue House vaults. It now remained for them to carry on the good work, mix the ingredients, stir well, and

serve up piping hot. The first cooking

resulted in the new Manchester station equipment, which is now just getting into running order. Manchester has benefited by all the experimental work that has been going on in the makeshift Savoy Hill The London station premises. will remain "experimental" until the last minute of the change over from Savoy Hill to Broadcasting House.

Relays and Relays

Once upon a time the switch-

ing and simultaneous broadcasting circuits at Savoy Hill were controlled by a number of knife switches on porcelain bases and a few two-valve broadcast receiver amplifiers, such as can now be bought at disposal stores for about fi each. Older readers will remember, possibly, that favourite photograph of Captain Eckersley speaking at a telephone on the old simultaneous broadcasting board-that historic lash-up which required a highly skilled operator to make it work. It is a far cry from that stage of broadcasting to this automatic or semi-automatic era. I suppose that, ultimately, the operation of a broadcasting station will require less skill than the driving of a tram-car or the mixing of an ice-cream soda. With the partial departure of the human element (presumably to Elstree) has also gone a great deal of the glamour and "romance" of the technical side of the service: No longer will an engineer wax reminiscent of the time he inadvertently plugged his control telephone on to a music line and broadcast strange oaths; the automatic bad word relay will now come into action and prevent such a thing ever happening !

Money No Object

There has been a good deal of grousing at one time or another about the general lowness of the fees paid by the B.B.C. to artistes who broadcast from its studios. The trouble is, of course, that quite a number of different programmes are sent out on most nights of the week from the various stations, and if you have to provide first-rate broadcasters for all of these even a million does not go very far in the course of a year. Before now I have called attention to the policy of the American stations, which derive a very considerable income from leasing the microphone for an hour at a time to big commercial concerns. Verv little direct advertising is done. At the beginning of the Bone-Rattler Motor Car Company's hour, for example, it is announced that this company, whose prothe programme, and that is about all. But big firms have found that it pays and pays, and pays again, to put on absolutely first-rate items during the hour for which they hire the

station.

No Licence Fee Recent figures from America show that the salaries paid to

artistes who help to make such and that all the brightest lights in the musical, theatrical, and variety worlds are falling over one another to reap the golden harvest. Not only is a first-rate performance assured, but the broadcasting station secures an ample rent for the use of its station, and has thus plenty of cash in hand to pay well for the turns that it puts on itself. Personally, I think that there is a lot to be said for this kind of method of running broadcasting. And don't forget that the American listener pays no licence fee.



But-

But advertising via the microphone can be the ruination of any station which sets about it example on this side of the Atlantic is Radio Toulouse, whose once excellent programmes have now become, one is sorry to say, generally very poor indeed. An enormous amount of direct advertising is incorporated in them; one can hardly tune in Toulouse without hearing impassioned appeals to purchase waterproofs; hot-water bottles, patent medicinés, provisions, or wireless goods from certain shops, which are, of course, the cheapest and the best of all! At Toulouse, though, advertisers do not hire the microphone and do not put on entertainments. They simply pay so much to have their advertisements broadcast. The revenue from this source is probably not very great, for the French do not seem to believe in costly publicity nearly so much as do we or the Americans. The result is that Toulouse can give us only occasional first-rate programmes and fills in a great deal of his time

with what must surely be the world's worst gramophone records.



Valves to the Rescue

small amplifier which is attached to the



For the thermionic valve all kinds of useful jobs are always being found. One of the latest is to help those who are deaf to use the land-line telephone without trouble. The Post Office has designed a special

On Your Wavelength! (continued)' ... •• ...

ordinary apparatus. It consists of a single note-magnifier operated by dry cells contained in the case. There is a three-point switch marked "direct," "medium," and "maximum." With this in the first position the amplifier is out of action and the telephone has its ordinary strength. Turn the switch to "medium" and the volume from the receiver is doubled. When it comes over to the "maximum" position the sound produced is great enough to enable even the very deaf in most cases to use the instrument with comfort. The device has already been tried out in Scotland, where it has proved most successful. It is now avail-1. Antima able at a very moderate rental.



" Beat It for A Bob "



for general use.

That, I see, is the slogan used to draw attention to the merits if such a course be necessary--of the December issue of Wireless

Magazine which contains 128 pages, fifty different features and no less than 225 illustrations. Can you beat it for a bob? The answer is, of course, that you cannot.

So many articles interested me in this issue that it is difficult to say what is the most outstanding feature amidst such a gamut of good things. Most listeners will come to the conclusion, I think, that the loud-speaker guide, which occupies more than eight pages, is invaluable for purposes of quick comparison.

Many of the loud-speakers reviewed were actually tested in the new Wireless Magazine Laboratory, and I was particularly interested in the commonsense reports that are given. My own impressions regarding the pitch of a number of instruments are confirmed.

By the way, I wonder how many listeners know by now of the valuable work being done by the Wireless Magazine in testing commercial receivers? In the particular issue of which I am writing, there are six pages of such reports, backed up by

a free service of impartial advice if you want to know of a selection of sets that will suit your own particular conditions.



A Prediction Fulfilled



It is not often that one can foretell anything in wireless matters with any kind of certainty. One of the most remark-

able predictions I have come across is that made as long ago as last March by Professor Stetson, of the Astronomical Laboratory of Harvard University. He prophesied then that we should have a very bad outbreak of sunspots during the present autumn and winter, and that the

result would be very poor conditions for wireless reception upon the short waves. This prophecy has been fulfilled to the letter, for the short waves have been most disappointing for the last couple of months. Sometimes one comes across a period when distant stations are coming in fairly well, but more often than not transmissions are weak or fading or distorted. Sunspots come in cycles, the period from maximum to maximum outbursts being, if I remember rightly, about eleven years. The present disfiguration of Old Sol's countenance has lasted; I believe; longer than it really ought to have done, and we may take comfort in the knowledge that we should now be past the worst. In that case we have many years of rapidly improving reception conditions on the short waves to look forward to.

Breaking It In

I am just now at the exciting Fit stage of breaking in a new set 14 which has just passed from my workshop to the wireless table. The circuit is an original one, and naturally I wondered how it would behave when it was first given a trial. It is doing pretty well, but already I can see ways in which it can be improved by slight alterations. I am one of those who are not content to buy their coils, and so on, ready made, but like to design and make them up at home. This means, of course, that one is always experimenting, but I know of no joy to equal that of turning out a receiving set that really does prove first-rate when every possible part has been made in one's own workshop. This set is a three-valver with a S.G., an anode-bend detector, and a pentode. It is especially designed for selectivity and big magnification with a

minimum use of reaction. What is so interesting is to -adjust the nice balance between signal strength and selectivity.

Automatic Synchronism Misinterpreted

There would still appear to be some misunderstanding existing concerning that all-important question of synchronising in television. I noticed that a correspondent in a recent issue of this journal made a statement under the heading of 'A Television Problem" which is not consistent with up-to-date development. He stated that any purely automatic system of television must involve the transmission of a synchronising signal simultaneously with the picture signals, and went on to say that this would involve an additional modulation frequency over and above those necessary to transmit the picture.

Furthermore, the writer suggested that the only practical way to find room in the ether for the wider band of frequencies without interfering with the present broadcasting service was to go below the 100-metre wavelength.

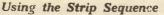
Baird Synchronism



As a statement of the conditions in America this would be quite in order, but in England, thanks to the unflagging efforts of Mr. Baird and his engineers, the situa-

tion is quite different. It was realised that before anything approaching a commercial form of television system could be fostered, the synchronising mechanism would have to be made operative from the picture signal itself and yet be simple and cheap to use. This is the only true interpretation of the term automatic as applied to synchronism, and, if readers remember, on the occasion of the first B.B.C. test in March of this year the televised picture was transmitted through 2LO and the speech through Marconi House on a separate wavelength. No separate synchronising signal was employed, the picture itself providing the synchronising

impulses necessary to keep the receiver in step with the transmitter.



Details of the method employed have been disclosed quite recently by the Baird Company and published in the columns of this journal, so there is no need to retrace the same ground. One point should be borne in mind, however, and that is that the component part of the television signal which possesses an unvarying characteristic-or we should say one that varies exactly in accordance with the transmitter disc-is the strip sequences. We know that the object televised is dissected into thirty strips, and thus the strip sequence occurs thirty times for each revolution of the disc. It is the only part of the television signal which does not depend upon the light, shade, or contour of the subject televised. Assuming that 121/2 pictures per second are transmitted, there is a signal radiated having a well-defined beginning and ending with a definite intervening period 375 times per second, and this is the fundamental component pressed into service for synchronising. In practice this feature of beginning and ending is emphasised by masking off a slight horizontal band at the top of the total available light area and hence for the top end of its travel the "light spot" explores. a narrow black edge.

THERMION.



Dinner given by the Radio Club of America to Capt. Round. October 4, 1929. Diners at Head Table, reading from left; Paul Godley, Major Armstrong, Capt. Round, Lewis M. Clement (Pres.), David Sarnoff, J. K. L. Hogan, R. H. Marriot

I HAVE recently returned from a two months' visit to Canada and the United States, and some of the information I have obtained there, particularly as to the present troadcasting conditions, may be of interest to readers of this magazine. During a large proportion of the time I was guided by Major Edwin Armstrong, whose fame as the inventor of reaction circuits, superheterodyne, and super-regenerative circuits is well-known.

My first experience of broadcasting on the American side was in Montreal, where with the assistance of Mr. Paine, the Chief-Engineer of the Canadian Marconi Company, I was enabled to listen-in on a standard Canadian receiver. This particular receiver-a type of neutrodyne circuit with one knob control-did not give one the idea of being very sensitive as there was no mush or local noise when all out. Although we were still in Montreal where one would have expected some sort of local electrical noise to be present, notwithstanding this, however, I received nine stations, apart from the local one, easily and with acceptable quality at strong and adequate loudspeaker strength.

Conditions in New York

The absence of mush and heterodyne notes---which later on I got in plenty when receiving down near New York---was really remarkable and indicated that the stations, some of which were a thousand miles away, were actually exceptionally strong.

Arriving at New York, I was taken down on Long Island to a place some sixty miles from New York, and here, at his own house, Major Armstrong had an array of receivers of all types, with which I was allowed to play. I soon learned that quite a number of the United States stations are of 50kilowatt power and that 5-kilowatt stations are quite common.

American Wavelengths

The American band of wavelengths runs only from 200 to 550 metres. No long-wave range is used and I am of the opinion it would not be of much use.

Such waves as 200 to 550 metres give good signals up to 100 miles, and then from 100 to 300 miles conditions are liable to be bad owing to fading, but after that signals at night-time are comparatively steady and loud and these conditions over land, at least in America, seem to maintain up to distances of at least 2,000 miles.

In England, of course, our ranges do not, as a usual thing, extend 300 miles, except when one considers working right up and down the British Isles, so that except for the first 100 miles or so, the 200-500 metres range of wavelengths is rather of doubtful value. If one was to consider the European continent as a whole, however, conditions could undoubtedly be made to obtain as they do in the States, presuming, of course, that people took as much interest in foreign stations as they do in stations transmitting in their own language.

Our longer wavelength range, such as Daventry 5XX, maintains this good quality up to ranges of 300 miles without any serious fading and is thus very suitable for our own conditions; but probably at greater distances, if one were considering Europe as a whole, the short range of wavelengths would be preferable if stations of sufficient power were erected.

In the United States, listening in the neighbourhood of New York, stations at Pittsburgh, Cincinnati, Chicago, Denver, etc., roar in at night-time with good quality; and particularly on some of the recent receivers fitted with automatic strength control, they are every bit as good as the local station. The number of stations that one can get is really remarkable. On

several occasions I took count of what one could get, and can say quite definitely that invariably eight or nine stations, all of first-class character, were available, and from twenty to thirty other stations acceptable if the programmes were attractive; in addition, hosts of others come in at hairlike differences on the receiver adjustments. There seems to be considerably less heterodyning between stations.

A Peculiar Problem

New York itself has a peculiar problem in radio, and I doubt if we ever meet any such bad conditions as exist there, particularly in three sections of New York. One is in the business section down town; another in the semi-business section near 42nd Street, and the other out in the residential district above 100th Street. The masses of steel buildings and the great difficulty of putting up an aerial make reception very troublesome indeed notwithstanding the great stations near New York. I was in a flat in the city where they had a very good receiver with an aerial round the picture rail, and only the feeblest of reception of one station resulted. The station, which was only a mile away and was of the 5-k.w. order, was actually drowned by the electrical noises in the building.

A lot of these flats, and whole residences in fact, are now supplied with aerials which run up the side of the building and then branch out on the roof, but even with such aerials the reception is extremely poor. An experiment is now being tried on the big residential blocks of having one big antenna on the roof which is untuned; at its base are placed a large number of valves in parallel, and from the plate circuit of each of these valves a lead comes down to

(Continued at foot of next page

Amateur Wireless

920

ME "BROADCASTIN A STUNT FOR THE

ERE'S a good idea for brightening up those Christmas programmes ! When there's nothing being broadcast which appeals to you, why not make your own programmes and" broadcast" them through the loud-speaker? It's really quite easy, and there are almost innumer-

able ways of making good fun out of this simple trick.

Practically any set having one or two stages of low-frequency amplification is suitable, and if your set already has provision for a gramophone pickup, then there'll be no difficulty.

The principle of the thing is to put an improvised microphone "in front" (electrically speaking) of the set, so that the microphone currents are amplified and the speech put through

the loud-speaker in the ordinary way. There are many things you can use for a microphone. . The best, of course, is the proper thing ! Small carbon-type microphones as used in Post Office telephones. are fairly easily obtainable, and microphones suitable for amateur work of this

kind are also advertised in this journal. Also it is possible to use one of the earpieces of a pair of telephones or a loud-. speaker unit for this purpose.

Just try the idea out with a phone earpiece. Connect the telephone terminals to



Home "Broadcasting" is quite easy to carry out

the pick-up terminal or leads of your set, taking care to keep the polarity correct or the ear-piece may be demagnetised. Switch on the set-and then speak close to the earpiece !

If you use a carbon "mike" then it may not be possible to connect it direct to the

set. You may have to use a microphone transformer (an ordinary L.F. transformer may perhaps be pressed into service) with the secondary connected to the pick-up terminals, and the primary connected in series with a 11/2-volt flash-lamp cell and

the microphone.

If your set is not adapted for a pick-up, then try connecting the microphone or transformer between grid and filament of the detector value or the first lowfrequency valve. You may also have to use a little grid bias.

How can you use your home broadcaster? It presents endless opportunities for party games. You can have guessing competitions as to who is speaking; rig the microphone up behind a screen and put the loud-speaker

out in front of the listeners. If you want to have some fun, try connecting fixed condensers across the speaker to alter the tone and make the voice unrecognisable !

Or split the party up into sections and get each section to give a "concert" in turn, letting the other section judge.

CAPT. ROUND'S IMPRESSIONS OF U.S.A. BROADCASTING (Continued from preceding page)

each flat. The result is that each flat has now a decent connection to the aerial through the valve, and as no nice American uses oscillation in his receiver, he has an excellent aerial on which there is no interference and neither does he cause any interference to the other users who are supplied through the other valve traps. The minute one gets outside the thickly populated quarters, however, all these difficulties vanish and the ether is simply one mass of stations waiting to be listened to:

The Programmes

While listening to programmes I asked myself repeatedly whether the American programmes are better than ours and except for minor points, and considering the difference in temperament of the two nations. I came to the conclusion that there was not much difference between any one American station and any one British station.

If we concentrated on only one American station such as WEAF and its allied chain of stations, or WJZ and its allied stations, the differences to be noted were as follows. The programmes extend over a much longer period of the day; actually there are quite a lot on the air at 6.30 in the morning.

One point of difference that occurs to me on my return when I am again listening to London and stations at close quarters, is the snappiness with which the change from one programme to another takes place in

America. There seems to be no delay at all in changing, and this has probably been brought about by the fact that the air is valuable; time is sold for advertising purposes by the stations, and therefore every minute is valuable, also there is the fact that each station is trying to hold its public and any pauses would tend to turn that public away to some other station.

There is more light music and jazz in American programmes, and almost at any time of the day one can get an excellent dance band, so that the necessity for the gramophone is by no means as great as it is here.

The transmissions over land lines (which are extensively used) seem to be very good indeed. I did come across cases of land line distortion but they were not very frequent. But with all these criticisms of their stations and ours, my own opinion is still that the major difference is only in the number of hours which any station transmits.

There is, however, one very big difference between their conditions and ours, and that is the choice of programmes. It is almost impossible 'to conceive, without visiting America, the variety with which one is presented; and it is this great variety which has given the big success to American broadcasting and the radio trade generally. I heard very little gramophone music, or what I could detect to be such.

Broadcasting Control

The major control of broadcasting in the

United States is by an organisation which is an off-shoot of the Radio Corporation of America and which is called the National Broadcasting Company, or N.B.C. This corporation at the moment controls two chains of stations, spread throughout the United States. As a rule these run independently-although they are joined together for any important event, and one such event occurred just before I arrived there. That was the broadcasting of the Schneider Cup Race, which was picked up from 5SW and went over 'exceptionally well on both N.B.C. chains.

These two chains consist of branches from WEAF and WJZ, both of which are 50-k.w. stations, and there are several other 50-k.w. stations in the chains, besides numbers of 5 k.w. and smaller types.

In addition to these chains, there is another chain of stations called the Columbia Broadcasting Chain, which, initiated by WABC in New York, a 5-k.w. station, sends out to a chain of stations across the States programmes of really excellent quality.

In addition again to these main chains are hundreds of minor stations, some developed by radio manufacturers, some by newspapers and others by various firms. The radio map is certainly very full and moderately well organised with regard to cross interference.

HT Round


CHRISTMAS PARTY

TRAWLER AGROUND!

When danger is greatest MARCONI VALVES come to the rescue

80-MILE-AN-HOUR GALE ! Seas like mountains ! Tossing, wallowing, lightship rides it out. Anxiously, handful of men watch through night. Suddenly . . . light shows trawler aground on sandbank ! At once, wireless to ships, lifeboat stations. Fair weather or foul, lightships protect shipping summon aid, through reliable Marconi Valves.

Marconi Valves are used in all TrinityHouse lightships. For their reliability. For their wide range. For their long life. They will make your radio set better. Give you clearer tone, fuller volume. Cost not a penny more. Fit any set.





The first and greatest name in wireless

Write for an interesting valve catalogue to the Marconiphone Company Limited, 210-212 Tottenham Court Road, London, W.I

Mention of "Amateur Wireless" to Advertisers will Ensure Prompt Attention

DECEMBER 7, 1929



It's costly to test valves after you've bought




A GGOD Filament WITH

"TENACIOUS COATING" This reproduction shows the coating typical of all OSRAM VALVES. Notice the absolute evenness of the coating. There are no gaps, the coating clings, so that the full benefit of the coating is maintained. The secret is the startling discovery of the scientific process of "TENACIOUS COATING."

A BAD Filament WITHOUT "TENACIOUS COATING"

Reproduction from an untouched microphotograph showing part of the filament of a badly coated valve before use, showing a serious gap in the coating. A gap such as this starts the valve off in its lifewith a poor performance. The valve then prematurely falls.





MADE IN ENGLAND.

SOLD BY ALL WIRELESS DEALERS,

WRITE for booklet "OSRAM WIRELESS GUIDE" (1929 edition) giving full particulars of the full range of OSRAM VALVES with the "TENA-CIOUS COATING." Also helpful wireless information of importance to every listener. Sent post free.

Advt. of The General Electric Co., Ltd., Magnet House, Kingsway, London, W.C.2

with the

Advertisers Appreciate Mention of "A.W." with Your Order

923

DOSLLU

As Visualised by JAY, COOTE

This amusing satire on a type of popular fiction will entertain you. And, in addition, it hides some helpful hints for knob turners and DX "fans." Read on.

IN the later stages of his brilliant career, Sheerluck Coames, sated with problems the door behind him. in criminology, had turned his activities to the study of radio, and in all leisure moments could be found seated in his chambers in Dacre Street, before a multivalve receiving set. As was his wont, even in the case of a mere hobby, he was thorough in all his methods, and brought to play, in every instance where difficulties arose, those amazing qualities of deduction which had secured to him in other circles so great a name in the solving of problems.

It would be impossible to set down the innumerable puzzles which, in his charac-



"Well, last night I heard the song of the nightingale . . .

teristic graciousness, he was willing to elucidate for beginners in the new science, but such outstanding episodes as "The Tragedy of the Hoarse-voiced Announcer," the "Incident of the Straying Wave," "The Adventure of the Lost Transmitter," and other equally startling European sensations have been chronicled by me in their time.

Visualise, therefore, one foggy evening in November, when no duties compelled Sheerluck Coames to leave the comfort of his bachelor flat. Picture again this great man, wrapped in a flowered dressing gown, the indispensable pipe stuck in his mouth, idly twirling with his delicate hands the condensers of his latest instrument. A pcal at the front door bell, steps on the stairs, and Dr. Botson, bringing with him the full flavcur of the "London particular" cut-

"Sit down, Botson, and make yourself comfortable. The decanter, syphon; and glasses are on the table to your right; cigarettes to your left."

"But my dear Coames, how did you know it was I?"

"Botson, there are twenty stairs to this flat and I have noticed that you take exactly eighteen seconds to climb them."

Botson seated himselt by Sheerluck Coames, lit a cigarette, and took from his breast pocket a small slip of paper, bearing a number of written notes :

'You are marvellous !"

"Perfectly simple, as you see. You look worried. Has your latest set given you any trouble, or have you brought with you a number of those little problems which so often puzzle you?"

"A good guess, my dear Coames, and I should like your help."

Sheerluck Coames lay back in his chair and adopted his characteristic attitude: "Life during the past few days has proved tiresome, the local programmes have contained but little of interest; any break in this monotony is welcome. I am listening.'

"Well, last night I heard the song of the nightingale. Roughly speaking, it was said Dr. Botson.

"Be more precise, my dear sir. The song of that bird, in November, is unusual. I have here a small paper I wrote-

"It was undoubtedly a nightingale. I was on the point of adding that the time was about 9 p.m., and that the wavelength of the transmission, although not registered at the time, was well below that of London. I may say that I also heard it again later in the evening."

"Here we have some data to work upon," replied Coames. "Let us consider two alternatives, namely, the relay of the bird's song, or a gramophone record. The first supposition we discard, for the reason already stated; the second is possible. On the other hand, as a means of entertainment the record would be a poor one, and as it was repeated, we must presume that it was not part of a programme, but used for a specific purpose.

"I have it. An interval signal !"

"Exactly; it is that adopted by Turin.

Make a note of it, and also bear in mind that there are other bird calls, such as that of the canary used by Lille, and the cuckoo practised by Wilno, Ljubljana, Strasbourg, and Leningrad. Any more questions?"

"Many more," replied Botson. "Later in the evening I caught a portion of a call, but the only word I picked up clearly was Allah. This would point to a Turkish station, perhaps?"

"No, for firstly, the word would not be used; secondly, you cannot believe that you heard the Muezzin calling the Faithful to prayer; and, thirdly, the only Mohammedan station you might possibly tune in would be Stamboul. You say yourself that you only registered a portion of the call. On about what wavelength was it?

"Somewhere between Kalundborg and Warsaw.'

"In that case, the problem is solved. The words heard were Stockholm-Motala. The latter name is not pronounced in the Italian fashion, with a long A, but sounds uncommonly like Mott-allah. Next, please?" Sheerluck Coames had dismissed the



"My dear Coames, how did you know it was I ?"

problem with a wave of the hand, as though it were beneath his dignity to bring his powers to bear on such an easy solution.

'Now here is where some concentration of thought will be necessary," said Botson, with a smile. "According to all wavelength lists-and the one given in AMATEUR WIRELESS 'Broadcast Telephony' is peculiarly complete-there exist no Spanish or (Continued on page 945)

Amateur Wireless



924

THE BIRD TRAINER

Quite recently I was in a friend's house looking over his set, when someone in the district started oscillating pretty badly. I passed the remark that I should like to be

behind the person doing it, and my friend said: "Good gracious, is someone else doing that?" When I explained the whys and the wherefores he said: "Oh, I am so glad you told me! We often do it; it makes our canary sing."—ARTHUR E. MARLOW (East Ham),

REALLY SELECTIVE

My Aunt Charlotte had dropped in to see us, and I was demonstrating to her my latest

effort in transportables. A cathedral organ was being transmitted, and the rolling tones were coming through beautifully. "Now, I like that," she said. "I can't stand those sets that always play that jazz."—HORACE T. SAVAGE (Ilford).



Here is a selection of Tit-bits received from readers in response to our request. As an-nounced, a half-guinea will be sent to the writer of each

TOO LOOSE

Having heard faint whispers on my two-valve set of a Frenchman—which I discovered to be Toulouse—I determined to await a favourable evening and bring him in on the loud-speaker.

A week or so back I had my opportunity.

(1)

(2)

(3)

Now, my reaction is a bit fierce, and in bringing in Toulouse I went slightly "over the top" with reaction, with results that may be imagined.

DECEMBER 7, 1929

Whatever is it making that row?" my wife demanded. "Toulouse !" I answered shortly.

"Well, tighten it up a bit, for goodness sake !" she replied. "It sounds awful like that !"-R. E. DURGE (London, S.E.),

A FIRST LESSON

SCENE: A schoolroom. Dead silence. The fulfilment of many expectations is at hand. The class is to have its first wireless lesson from Sir Walford Davies. All eyes are drawn to the loud-speaker as the tuning note is heard.

YOUNGSTER (excitedly nudging boy next to him) : "Listen, Bill: he's blowing his whistle." L. H. BARFIELD (Grantham).

(More Wireless Tit-bits on page 960)

EASY PRIZE GAMP ON FOR EVERY READER WHAT IS YOUR IDEAL SET

E are giving here a series of questions which we should like every reader to answer. Will you, both to please us and to assist your fellow-readers, take up your pen now, while the matter is fresh in your mind, and insert your answers? Then cut out the form and post it to us at once.

The competition definitely closes on Monday; December 16, 1929.

With all your votes before us we shall be able to decide which is the set that our readers collectively regard as their ideal. Our Technical Staff will enjoy themselves in digesting the information and in due course will be able to give all of you the benefit.

Readers whose replies agree, or most nearly agree, with the majority result will win the prizes. W value of at least £26 158. 6d. We bind ourselves to present prizes to the

CASH PRIZES.

1st Prize, £10 : 10 : 0

2n d	Prize,	£5	:	5	:	0	5th	Prize,	£2	:	2	:	0
3rd	Prize,	£4	:	4	:	0	6th	Prize,	£1	:	1	:	0
4th	Prize,	£3	:	3	:	0	7th	Prize,		ļ	10	:	6

RULES:

Every competitor agrees to accept the Editor's decision as final and legally binding. The list here printed must be used and the replies inserted

IN INK.

A competitor may submit more than one coupon, but cannot gain more than one prize.

Should two or more competitors tie for place, the Editor will decide the next step.

We shall not be responsible for entries-lost or mislaid

No employee of Bernard Jones Publications, Limited (the pro-prietors of AMATEUR WIRELESS) may compete.

The names and addresses of prize-winners will be announced. (if possible) in the issue of AMA-TEUR WIRELESS published just before Christmas.

Address Your Envelopes : "Ideal Set," Amateur Wire'ess, 58-61 Fetter Lane, London E.C.4.

Do you prefer a screen-grid valve in the H.F. stage? Say "Yes" or "No" (4)In L.F. stages, do you prefer (R) resistance-capacity coupling or (P) push-pull transformer, (5)or (O) ordinary transformer? Do you prefer (C) output choke or (T) trans-former output? If neither, leave blank (6)Would your ideal set act also as an amplifier for gramophone records? Say "Yes" or "No" (7)In wiring, do you prefer (N) nut-and-screw or (S) soldered joints?... (8)For tuning-in both medium and long waves, do you prefer, (Ic) interchangeable coils or (Sw) panel switching? (0)Do you prefer (E) ebonite panel with wooden baseboard or (M) metal panel with metal base-(10) plate?

Should the volume control be (A) after the detector or (B) before the detector? (II)

Which suits your convenience—(Ba) battery operation or (Ma) mains operation? (12)

I agree to abide by the printed rules governing this competition.

NAME..... ADDRESS

7/12/29

LIST OF 12 QUESTIONS

How many valves would you have in your ideal set?

What sequence do you prefer-(H) H.F., detec-

tor, and L.F. stages, or (D) the detector valve followed only by L.F. stages?


If an H.F. stage is used, do you want single-dial tuning of the whole set? Say "Yes" or "No"

10

23

北

Practical Suggestions




Just the gadget to give to the man who wants to make his own mains eliminatorthe Westinghouse metal-rectifier unit. Available in many types.

Why not electrify the gramophone at Christmas? Here is the Varley pick-up, which can be added to any gramophone.

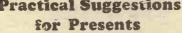
北京大学をないまで、東京大学学校大学学校

など非にたいたいたいたいたいたいたいたいたい



The New Cossor Melody Maker—just the thing for a friend who wishes to build a good receiver. Available for battery

or mains working.



THE problem of what to give for a Christmas present is easily solved * if the recipient is a wireless enthusiast, for amongst radio sets and accessories you have a wide choice of useful gifts ranging from a complete receiver, costing five pounds or more, down to a grid-bias battery priced at one and six -or even a spare fuse-lamp, which only hghtens your purse of sixpence!

If you want to give a complete set, you have the choice of several alternatives. The first is to buy a ready-made receiver; the second, to get the necessary components to build a set in accordance with one of the latest circuits published in AMATEUR WIRELESS; and the third, to buy one of the complete "kits" put on the market by some of the big radio manufacturers. (Continued on page 931)

The Ultra Airchrome double-diaphragm loud-speaker, which can be obtained in several sizes and models.



The Varley R.C.C. unit incorporates an anti-motorboating device to prevent L.F. "plopping."

The R.C. indoor aerial forms a good gift, while the R.I. dual astatic choke (right) will please a set builder.



If you have a friend who has been grumbling about the cost of dry H.T. batteries, give him this C.A.V. H.T. accumulator.



A Carrington cabinet would make an excellent present.

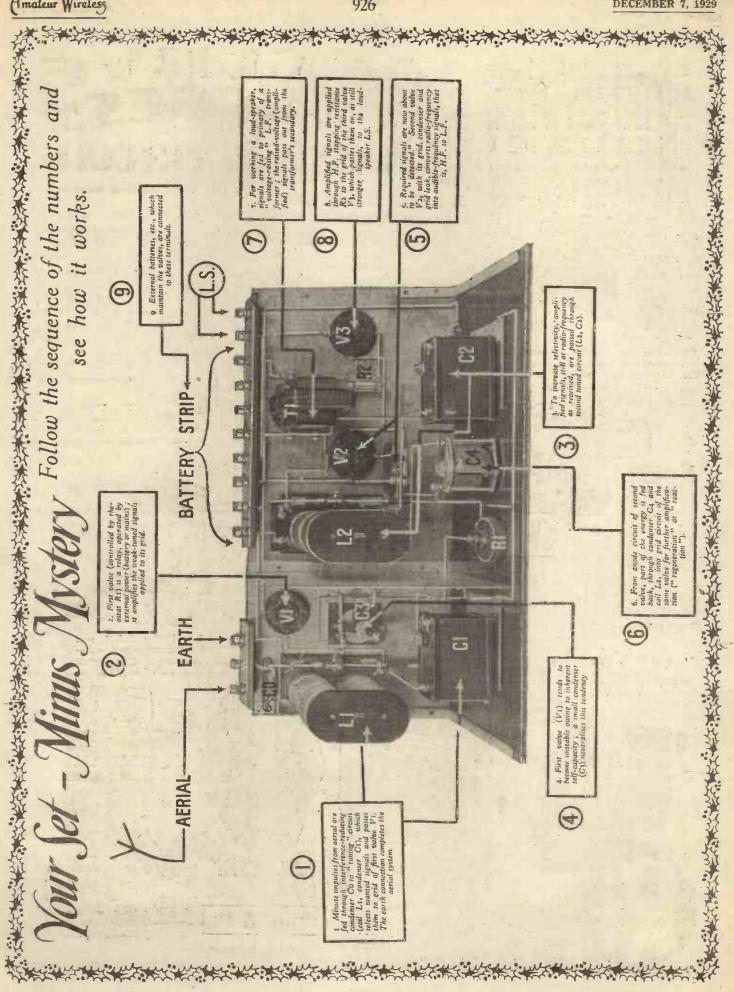


MORE GIFTS ON **PAGE 931**

A gift popular at any season—an Exide accumu-lator, complete with carrier.


and the series

Ext DH-



Amateur Wireless

DECEMBER 7, 1929



The "Hypermu" L.F. Transformer is the genie of success in modern circuits.

Note how the TRANSPORTABLE ALL-ELECTRIC Screened Grid 3 has been acclaimed by experts and the public as miraculous, amazing, wonderful — one tiny "HYPERMU" provides all the necessary L.F coupling, and supplies both

volume and quality in reproduction that will satisfy the most exacting listener. Consider the star circuits of 1930 — The "Magic" Three, "Chassis" Three, and "Everyman" Four —the designers unanimously recommend the inclusion of the "Hypermu."

THE CURVE OF "HYPERMU" is still the most complete, giving maximum and uniform amplification from:-

25 to 7,000 CYCLES



"HYPERMU." the outstanding triumph of British Radio Research. Encased in Bakelite. Weight 14 oz. Size 3 in. × 1½ in. × 1½ in Obtainable everywhere. 21/-

Write for "Hypermu" Leaflet.

12 HYDE ST., LONDON, W.C.I

927

mateur Wireless

928

DECEMBER 7, 1929

Gust Perfection GRAHAM FARISH for Reception 12/6

ANODE

RESISTANCES

"OHMITE" 2/3 "MEGITE" 2/-

Resistances Extra **THREE-VALVE R.C. COUPLER**



.0003 4/3 .0005 4/6 "MICROFICIENT" VARIABLE CONDENSER




FIXED MICA CONDENSER

HORIZONTAL HOLDER 6D.



VERTICAL HOLDER

6D.





"AUDION" RESISTANCE CAPACITY UNIT 5/6



"MULTIWAVE" H.F. CHOKE 5/-

COMBINED FIXED CON-**DENSER & STANDARD** 2/-GRID LEAK

FAHEN

RISH

"MEGITE" NEW PROCESS GRID LEAK 2/-

KENT.



ELIMINATOR CHOKE

Mention of "Amateur Wireless" to Advertisers will Ensure Prompt Attention


BROMLEY

GRAHAM

FARISH



FEW of us realise the enormous strides made in wireless receiving gear even in the few short years that broadcasting has been in existence. Look back with me now



at the queer old days when you first took up radio as a hobby. We won't go back beyond the war (though a good many of us started some time before that) and we will not take in the war period, for only the reader who was "Sparks" on board ship or a member of the Signal Corps had much to do with it in those days. In 1919 it was exceedingly difficult to obtain even a receiving licence, for war-time restrictions were removed slowly. Not until 1920 did wireless begin to make really big headway as a hobby, but once the ball was started it began to roll with a vengeance.

A Receiving "Station"

Unless we were millionaires, most of us in those days were content with crystal sets-and these were expensive enough, goodness knows! The accompanying photograph gives a pretty good idea of the kind of thing whose possessor in those days required a size larger in hats. Look at it carefully and then recall the pride that you took in your own monstrosity of the same kind. It is described by the makers as "A well-built receiving station, in no way stinted in finish or material, that will give wonderful and surprising results on an exceedingly small aerial. . . . A singleslide tuning coil, telephone condenser, and special crystal 'detector make up the unit, which is well mounted. Overall dimensions, 13 in. high, base 8 in. by 8 in. Price 60s.,

or complete with headphones and aerial materials $\pounds 5$."

Do you remember those single-slide tuning inductances? They were generally

12 in. long, and contained many hundreds of turns of enamelled wire. It was our proud boast that we could tune in with them either Writtle on 400 metres or the Eiffel Tower, which then worked on 2,760 metres. The great thing about them was that they made a variable condenser unnecessary, for variable condensers cost money in those days

r was o feet The first that I bought complete had a maximum capacity of .001 microfarad and ran me in to five solid pounds. It was certainly a beautiful piece of work; though

not, I think, any better than the con-

Two Christmas Days

OLD STYLE

- He and the lady of his heart On Christmas Day were miles apart
- But, leaning back with fast-closed eyes
- He used the magic love supplies,

And fondly dreamed that he could trace

Each feature of her charming face.

MODERN STYLE

The modern youth contrariwise

"Takes notice," opens both his eyes,


Imagination plays no part, He sees the lady of his heart Distinctly, and is not surprised,

Because her face is "televised !"

PAUL LENNOX,

BY R. W. HALLOWS

denser that you can now buy for about ten shillings. Most of us, of course, made up our own condensers from parts. My first was actually made up without any



parts at all, the plates being cut with shears from sheet zinc and afterwards straightened out with a red-hot flat iron. The spacer washers were pared off in the lathe from stout brass tubing, whilst the spindle was made from a piece of $\frac{1}{4}$ -in. square brass rod, the ends being turned up and afterwards threaded.

When sets of condenser parts were put on to the market we fell upon them with avidity, for they saved both time and money. It then became possible to make up a condenser quite cheaply (!).

My first single-valve set occupied considerably more space than my present multi-valver, and incidentally cost a good deal more money to build. It was regarded at the time as the height of efficiency, for it incorporated the loose-coupler shown in the first photograph, which will probably bring back old memories to you. In case you have forgotten it, the loosecoupler consisted of a fixed winding about $4\frac{1}{2}$ in. in diameter and from roin. to r2 in. in length, provided with one or two sliding contacts. In and out of this moved the other winding, on a former 3 in. or so in diameter. The moving winding was

Amateur Wirelesg

tapped in various places. Like the old single-slide solenoid inductance, this contraption tuned from about 300 to 3,000 metres, but when fully extended it measured about 2 ft. in length.

Efficient though Clumsy

Large and clumsy as it was, the loosecoupler was surprisingly efficient and allowed very fine tuning to be done. I can well remember in 1921 obtaining regularly quite good loud-speaker reception from the Eiffel Tower with a detector tuned in this way and one note-magnifier.



The simple set of yesteryear !

To return to the single-valve set. The loose-coupler cost £3 10s. and the .0005microfarad tuning condenser £2 2s. The valve was mounted on what was known as a valve panel. This consisted of a neat box with an ebonite top, upon which were mounted four valve legs, four terminals, and a rheostat. It cost a guinea, but we marvelled in those days at the cheapness of the thing and told each other how neat and compact it was. There was a fixed condenser in a little box across the telephones (cost 7s. 6d.) and another in parallel with the high-tension battery (cost, if I remember aright, 10s.). The valve cost 32s. 6d.; the telephones, £3 3s.; the hightension battery, £1 and a 4-volt accumulator, f_3 -remember that we had to use fat accumulators then, because even in a single-valve set the filament current was rather more than three-quarters of an ampere. Putting up the aerial and making a suitable earth contact brought the total cost of this funny old set up to just over £20.

What was there to hear after one had spent all this money? The only regular broadcasting in Europe was provided by the Eiffel Tower, which gave a short daily programme, and Writtle (who can forget 2MT with "P.P.E." as chief engineer, announcer, humorist, vocalist, and entertainer?). The Eiffel Tower had even then a rating of several kilowatts, but Writtle was only a half-kilowatt station. We relicd mainly upon amateur transmitters who, besides eternal conversations on technical points ("I heard you quite well, old man, but your modulation is not quite so good as it was last night" or "That banjo solo came over fine . . . you say it wasn't a banjo old man, but a piano; anyhow, I heard it very well, old man"), frequently

gave us excellent musical programmer. Anyone who had got as far as a singlevalve set immediately aspired to something bigger and better. What most of us wanted was the five-valver with two H.F. and two L.F. stages, which was regarded as the

acme of perfection in radio receiving gear. I well remember the day when I completed mine after enormous labour and expense. With the exception of the variable condensers, almost the whole of this set was home-made; and you can obtain a good idea of what it looked like from the picture, though I hasten to say that I am not the operator portrayed.

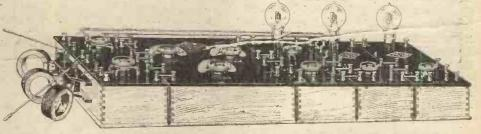
Everything Home-made

It was a wonderful affair, and what its reproduction was always like one shudders to remember. All transforniers, *including those on the L.F. side*, were made in my own workshop and the valves used throughout were those of the

"Ora" type. These drew nearly .7 ampere apiece of filament current. Their impedance was 40,000 ohms and the amplification factor 6 or 7. My plate voltage was about 80, and I don't think guineas, and in the early days one had to wait a month or two for delivery. A little later we had a miniature edition consisting of an ordinary Brown telephone earpiece provided with a horn about 12 in. high. They didn't give us even a suggestion of the bass and they suppressed all pitches much over an octave above the middle C. Still, they were loud-speakers!

Only seven years ago it was difficult if not impossible to distinguish between a piano and a harp, or a violin and a clarinet, as reproduced by the wireless receiving set. The fault was not entirely ours at the receiving end for the microphone used in the studio differed very little from that which forms part of the ordinary land-line telephone instrument. Transmitting equipment showed a complete cut-off below 100 cycles and an almost complete cut-off above about 2,500 cycles.

I can well remember spending an evening in the studio of 2LO in the old days when it was still at Marconi House. Mr. A. R. Burrows (Uncle Arthur) was in charge of the programme consisting entirely of songs, violin, and piano solos. One of the artistes who contributed to this programme was Ronald Gourlay, who was making his first appearance. I was allowed to play the part of announcer and I recall the thrill that came over me when I realised that my voice might be heard by people a hundred whole miles away. The microphone was mounted by means of a clip upon a vertical rod fixed to a circular base standing upon the floor of the studio. The announcer had to tiptoe his way to it and a vocalist was instructed to stand so many feet away from it. Whilst he was singing Uncle Arthur listened-in on headphones beckoning him forward if he was



Unit sets were very popular at one time ; this is an example of an early Peto Scott model

that there was any grid bias on the L.F. values, though possibly there may have been the $1\frac{1}{2}$ volts or so that they would stand. Since the overall amplification was really considerable, the amount of overloading to which the output value was subjected must have been appalling.

Later I became one of the first users of dull-emitter valves, having invested in a rash moment in a set of D.E.R.'s at a cost of $\pounds 2$ 155. a piece. These consumed .4 ampere at 2 volts and were regarded as the *ne plus ultra* in the valve line.

Can you recall the early loud-speakers? The first to make its appearance was the original Brown H₅. This was simply a glorified telephone receiver with a trumpetshaped spout attached to it. It cost five too faint or motioning him backward if he was over strong. When a piano solo came along the microphone was detached from its clip and held by Uncle Arthur above the grand piano.

They certainly were queer old days. Sometimes I wonder whether the listener of to-day, who either buys his set ready made or makes it up from easily obtainable parts, gets quite the same thrill as we obtained just a few years ago, when there was hardly any telephony to listen to and when almost everything had to be made at home or saved up for !

The stations

DECEMBER 7, 1929

931

Should you decide on the second or third choice, you can either build the

set and give it in its completed form all ready for use or, if you happen to know that the recipient of the gift is a keen con-

structor, you can give the separate components and let your friend assemble them. The fact that anyone already possesses one set does not necessarily mean that they would not welcome the gift of another ! For instance, you may know some owners

of crystal sets who would be delighted with, say, a two-valve receiver which would enable them to extend the scope of

their listening activities or to work a loudspeaker instead of being restricted to head--

phones. Or, again, a portable set would make a very acceptable present for anyone who at present possesses only an ordinary "fixed" receiver. Outdoor reception is admittedly not a very attractive idea at . Christmas-time, but an efficient portable 3

has at all times of the year a great advan-

tage over an ordinary set in that it can be

carried about the house, with the result that its owner is not tied down to one room when he wants to "tour the ether." An all-trom-the-mains receiver or a battery eliminator would make welcome gifts for anyone who has the electric light (Continued on page 933)

Amateur Wireless

日本ないない、大いの




A newcomer to the ranks of moving-coil speakers-the Philips. It can be had in various colour schemes



New Amplion receiver



If you know a set constructor who needs a really good mains trans-former, here's just the thing-the Ferranti transformer



This will look very neat on the panel of your friend's set—or yours! It is the Polar drum dial condenser



A new selectivity unit. It costs only 10s. 6d., and is marketed by Currys Ltd.



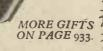
A very popular M.P.A. model. A moderately-priced

cabinet speaker

A novelty in loud-speaker-cum-clock

A handy Christmas gift. A glass-cell C.A.V. accu-mulato for L.T. work





Here's an attractive cabinet speaker-the Kolster Brandes speaker, various other models are available

If you know of anyone troubled with interference, give them this I.D.S. wavetrap

A seasonable present for any radio friend. The Letts' Quickref AMATEUR WIRELESS diary is a presen which is sure to please. Bound in leather, price 2/6, or in cloth, 1/6.

932

DECEMBER 7, 1929



"HE Editor-of AMATEUR WIRELESS has asked me to send a short contribution to the Christmas issue, and I do so willingly.

AMATEUR WIRELESS has always kept its readers so well informed of events in the television world, that there is little I can really add to what has been told of the events of the past twelve months.

Present Transmissions

Television is now being broadcast five days a week through the B.B.C., between 11 and 11.30 a.m., and amateurs are able to hear the television transmissions, if not to see them, although I have no doubt that by the time this appears in print many of the readers of AMATEUR WIRELESS will have constructed their own apparatus and will be beginning to see something of what television looks like.

The television transmissions in going out through Brookmans Park pass from our studio at Long Acre along a telephone line to the control room at Savoy Hill, where we have a check receiver, in charge of the B.B.C. engineers, then the television signals are sent by land line to Brookmans Park, where they are put on the ether. It will thus be seen that the television signal before reaching the wireless transmitter has to pass through quite a considerable length of land line, and in first putting television through the B.B.C. broadcasting channel,

one of our difficulties lay in the distortion produced by these land lines, and they had to be very carefully balanced before proper results were achieved.

Television is much more stringent in its requirements than is telephony. The ear will tolerate a good deal more than the eye; in fact the amount the ear will tolerate is



The first Television photograph ever taken. This is an actual untouched photo of the image as it appeared on the screen of the first "Televisor

amazing. Some of the noises which used to come from the early loud-speakers were absolute travesties of music and speech, but I have seen the owners of the instruments listening to them throughout an evening, with complete enjoyment-continued listening-in had dulled their ears to the discord, but no amount of looking-in would make a twisted line appear straight.

There is, however, one point about television which the amateur will, no doubt, discover for himself, and that is a peculiarity of persistence of vision; the eye becomes accustomed to looking at television images, and the expert looker-in sees much more clearly than one who is unaccustomed to this process. In the early days, when we used to send at a very low speed, as low, sometimes, as four images per second, and even slower, long after the image had disappeared to the unaccustomed observers and all they could see was a red line moving backwards and forwards, the whole image could be seen by the expert.

Recent Progress

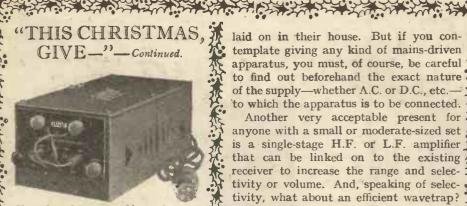
So much for the present. Now what of the past progress, and our hopes for the future? This year has really been a redletter one in many ways for television, so a brief retrospect is excusable. The history of the B.B.C. controversy need not be gone into, but we may look at the progress made (Continued on page 950)




There is considerable difficulty in obtaining photographs of televised images, but these reproductions give some idea of the progress that has been made

Amateur Wireless


ういたいというない




If you have battery troubles and want to 15: solve them with an eliminator, why not consider this Climax unit? These can be had for A.C. or D.C. mains



The Bullphone loud-speaker unit is a seasonable gift for any friend whose loud-speaker is not all that it might be. These units can be had in various types and prices



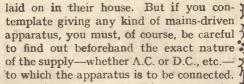
This simple TeKaDe unit will charge an accumulator from the mains at a very low cost. A good gift for a friend who lives far from a charging station



かられていろん


ないがた

Above is shown one of the reed-type Celestion speakers, in this case a handsome cabinet instrument. This is a really "Christmassy" gift



Another very acceptable present for 3 anyone with a small or moderate-sized set is a single-stage H.F. or L.F. amplifier that can be linked on to the existing receiver to increase the range and selectivity or volume. And, speaking of selectivity, what about an efficient wavetrap? A good one would receive an appreciative Y welcome from any wireless friend who is troubled with interference from the new regional station.


If you know anyone with a rather antiquated horn loud-speaker that is dumb from middle C downwards, why not give an efficient cone model that will really do justice to the output from the set? You can either buy a good quality cone speaker ready made in an attractive cabinet or, if you prefer it, you can get an efficient balanced-armature reed-driving unit with a chassis and code only at quite (Continued on page 949)



Here is a new Amplion product, a loud-speaker unit for adding to many types of chassis. It sells at 21s.



There are many sets in which a good L.F. transformer would improve quality. What about this Varley new Ni-core transformer? Varley's market a large range; including power transformers




Here is the latest needle armature Lissen pick-up. The needle just slips into a holder and needs no tightening

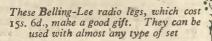
excellent construction



known makers of eliminators. This is one of their A.C. models—a kindly thought for a man who is dispensing with batteries



Above is shown a .0003 slow-motion instrument of Grawor This loudspeaker unit, of the fourpole balanced-armature type, will work almost any kind of diaphragm



934

THE

IN

N this Christmas Number of AMATEUR WIRELESS it behoves us to be of good cheer. That is quite easy-indeed, natural-when we have such a pleasant task before us as the presentation of full working details of the "1930 Ether Searcher." Given the blessings of peace in the ether and goodwill amongst oscillators, we can promise readers a notable radio Christmas if they build a "Searcher." The '1930 Ether Searcher" is, we believe, the lowest-priced three-valve constructors' set of its type. Without the cabinet the total cost of parts is just six pounds. With all accessories, except loud-speaker, the total cost need not greatly exceed £10.

A 1930 Set

团20000

It is a three-valver; its screen-grid valve fully justifies the name "Searcher." Few stations in the European ether will be able to evade it ! The other two valves in the set are the detector and power valves. No more generally useful combination of three valves has yet been conceived.

Such a combination of valves can be moulded into a set that will meet most present-day needs. The "1930 Ether Searcher" has, we claim, the most convenient controls of any set of its type. Although there are two entirely separate tuned circuits in the set, only one knob has to be adjusted. Moreover, the adjustment of this knob for any given station is entirely independent of the reader's aerial system. The list of 43 stations actually received on the set, to be given next week, will therefore hold good for every set con-

structed. No coil-changing is necessary to tune from the medium - waves to the long waves. A simple two point switch provides medium- or long - wave reception, as desired.

So powerful is the "Ether Searcher" that in the reception of many stations a reduction of volume is essential. A separate control of volume is therefore provided. The bad practice of de-tuning a

station to reduce yolume is avoided. In passing, we mention that if the "1930 Ether Searcher" is de-tuned it will in all probability tune in another station !

Much as we should have liked to leave it out, reaction has been included in the set. It is applied by the detector valve to the coupling coil of the screen-grid valve and is controlled by a differential condenser. No oscillations can reach the aerial, so that even when reaction is abused the neighbourhood will not know

about it. So far we have, in the way of

controls, one-knob tuning, a volume control, a reaction control and a wave-change switch. To put the set in and out of action a further two-point switch is arranged to connect or disconnect the low-tension accumulator.

The clear illustrations going with this article should reveal to the reader the simplicity of the layout ofthe "1930 Ether Searcher."

blueprint

will also

show the

The "1930 Ether Searcher" has the simplest construction of any three-valve screen-grid set yet designed. Build it in two hours !

LAST WORD RECEIVERS and the second second second

Designed by J. SIEGER


LIST OF COMPON

1 Drilled aluminium panel, 15 in. by 8 in.		
(Keystone, Colvern)		0
1 Pair panel brackets (Keystone)	-	
1 Drilled aluminium chassis and screen	2	0
Caluar Vanimum chassis and screen	~	
(Colvern, Keystone, Parex)	8	6
I Slow-motion drum dial with special bush		
(Keystone)	5	6
1 30-ohm rheostat (Varley, Lissen, Igranic,	~	
Wearite) .	3	0
Wearite) . 1 .00013-mfd. differential reaction condenser	3	~
(Lotus, Utility, Parex)		
a Duch mult aminghas (Bultis The D	7	0
2 Push-pull switches (Bulgin, Lissen, Ben-		
jamin)	3	0
3 Anti-microphonic valve holders (Benja-		
min "Vibrolders," Lissen, W.B.,		
Lotus, Igranic)	A	6
1 .0005-mfd. gang condenser (Formo)	15	6
1 Pair special gang condenser supports	13	0
(Formo)		
(Formo)		9
2 Duai tange cons (Colvern type R.2.R,		
Rotor No. 60)	17	0,
1 .0003-mfd. fixed condenser (Ormond)		7
1 .oco2-mfd. fixed condenser (Ormond)		7
I High-frequency choke (Leuros Liscon		

7 9

Wearite, Keystone) ... I Low-frequency transformer (Lissen "Super," Ferranti, Marconiphone, Varley) ... 10 0

simplicity of the wiring scheme. The basis of the design is a metal chassis, consisting of an aluminium baseplate, an aluminium panel and a small aluminium cross plate the remaining components are bolted. We



photograph of the complet

An examination of screen. To the the reduced panel are fixed reproducall the controls tion of the and to the base full-sized


0000000000000



nd ALAN S. HUNTER

ENTS REQUIRED

I Grid-leak holder (Bulgin, Lissen)		9
1 2-megohm grid-leak (Dubilier, Lissen,		
Ediswan).	2	6
2 1-mfd, fixed condensers (DubiLer, Lissen,		
T.C.C., Ferranti)	5.	0
T.C.C., Ferranti) 2 Drilled ebonite terminal strips, 2 in. by		
2 in. (Peto Scott)		8
4 Terminals, type M, marked A, E, L.S.+,		
L.S.— (Belling Lee, Eelex)	I	6
1 Pre-set condenser .0000250003-mfd.		
(Formo type J)	2	0
4 Red wander plugs, marked H.T. 3,		
H.T.+2, $H.T.+1$, $G.B.+$ (Belling		
Lee, Eelex)	I	2
2 Black wander plugs marked, H.T,		
$G.B. \rightarrow$ (Belling Lee, Eelex)		7
I Screen-grid connector (Belling Lee)		6
2 Spade tags, marked L.T, L.T.+		
(Belling Lee, Eelex)		9
4 doz. 6B.A. 1-in. round-head screws and		
nuts (Keystone).	I	9
10 ft. 6 in. tinned copper wire and 9 ft.		
insulated sleeving (Keystone)		2
8 yds. rubber-covered flex (Keystone)		8
N.BThe prices quoted are for the compo	ne	nts
specified first. If the alternatives are used		
drillings for the panel and base-plate will have	ave	to
be modified.		



ols are apparent from this d * 1930 Ether Searcher "

have arranged with the manufacturers, specified in the list of components, to supply the panel finished in an attractive brown colour. This panel is supplied complete with the tuning-condenser escutcheon plate and condenser knob and dial. The panel is already cut and

drilled for the

these drillings

935

seen, the use of a metal chassis has greatly simplified the wiring. It is not so obvious, but it is nevertheless true, that the metal chassis construction also simplifies the assembly. There is not a single wood screw in the whole set. A standard size of bolt has been chosen to fix all the parts into place.

The layout divides itself into two natural sections. The cross screen separates one side of the gang condenser, with its asso

ciated dual-wave coil, screenedgrid valve holder and aerial compensating condenser, from the rest of the set. In the larger section is the other half of the gang condenser, with its associated drum dial and the remaining components; namely, the grid tuning coil,

the high-frequency choke, detector- and power - valve holders, low - frequency transformer and fixed condensers and grid leak.

Easy Construction

We propose to explain the assembly of the "1930 Ether Searcher" in a series of eight stages. We will assume that

price quoted. Similarly, the base plate can be obtained from the makers specified, already cut and bent to shape, and drilled to take the fixing bolts of the specified components. Where any deviation is made in the use of components

will have to be altered accordingly. We do not advise the constructor to attempt to alter the panel layout in any way.

As will be

the intending constructor has got together all the specified parts and is ready to carry out our instructions.

Stage I.-Mount the escutcheon plate on the "finished" side of the Keystone panel by means of two small bolts and nuts Then mount the drum-dial supplied. bracket by removing the knob from the drum-dial spindle. When the bracket is mounted, this spindle protrudes through the front of the panel. Two more fixing bolts are required here. Looking from back of panel, stage I is completed by mounting the volume control on the right, the differential condenser on the left and the two two-point switches between them. The holes to take the spindles of these components are already drilled in the panel when purchased and the parts will be found to fall into place. Note that the fixing of these panel components automatically connects their "moving" terminals to the panel.

Stage 2 .--- Bolt the panel with its assembled components to the metal base-plate. This is done by first mounting the panel brackets loosely on the base-plate and then with seven bolts fixing the panel to both the base-plate and panel brackets. This is a simple job, but very satisfying, since the set begins to take shape and is ready for :

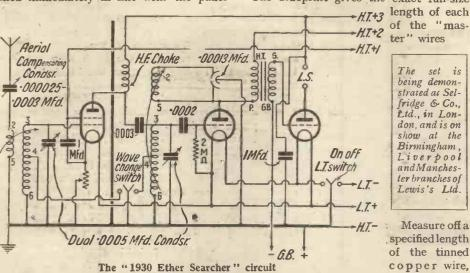
Stage 3 .--- Bolt the components to the base-plate. Here, the position of the two dual-wave coils, which have identical windings, but different connections, is important. The aerial coil, which, looking from the back of the set, is at the right-hand end of the base-plate, must be fixed so that the

This photograph shows clearly the clean layout and simple wiring of the "1930 Ether Searcher "

"THE '1930 ETHER SEARCHER'" (Continued from preceding page)

side numbered 4, 5, and 6 comes nearer the panel. The high-frequency coil, which is fixed immediately in line with the panel

bered so that there is no possibility of going wrong. The blueprint gives the exact full-size



on-off switch, must have the side numbered 1, 2, and 3 nearer the panel. The fixing of most of the other parts on the base-plate is child's play.

0

O

G

L.S.

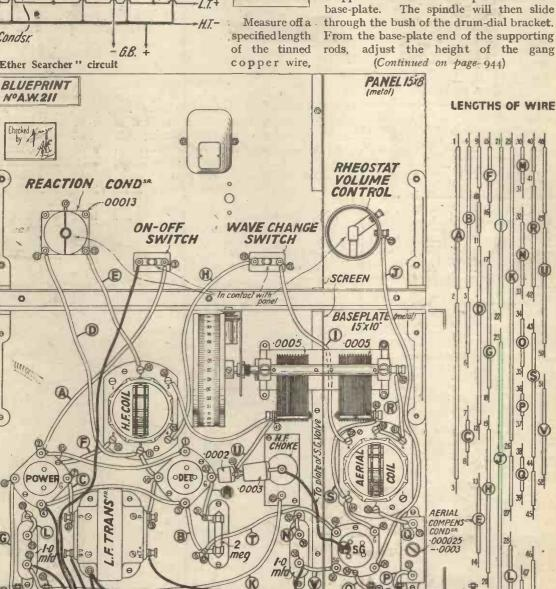
L.S.

HT+3 L.T.+ L.T.- G.B.- H.T.- G.B.+ H.T.+2 H.T.+1 The wiring diagram of the "1930 Ether Searcher." A full-size blu

which will greatly facilitate the wiring

It will be seen that we have used two of the Ormond fixed condensers between the high-frequency choke and the detectorvalve holder. In assembling these, use one of the standard-sized bolts to connect the end of one to the end of the other. The free end of the one marked ".ooo3" should then be clamped under the terminal on top of the high-frequency choke and the free end of the one marked ".ooo2" should be clamped under the grid terminal of the detector-valve holder This stage is completed by the fixing of the loudspeaker and aerial-earth terminal strips to the back flange of the base plate.

Stage 4.-Start the wiring of the base-plate com ponents and continue up to connection Q39. Here we must explain the simplified wiring system. All points of common contact are joined together with a single length of wire. Each of these lengths of what we might call "master" wires is distinguished by a letter The of the alphabet points of contact along each 'master'' wire are num-



secure one end under connection Ar, slip on the specified length of sleeving and make a loop round connection A2; proceeding thus, complete the third contact for wire "A." Then start in the same way with wire "B" and so on to connection Q39. Messrs. Keystone are supplying the necessary wire and sleeving at a very reasonable price.

Stage 5.-Fit the gang condenser to the base-plate. This component is supplied to "Ether Searcher" constructors with two lengths of 4B.A. screwed rod for fixing. These two screwed rods should first be fitted to the two holes in the base of the gang condenser remote from the spindle end. Nuts are provided for this purpose. The two "free" ends of the rods can then be dropped into the two holes provided in the The spindle will then slide

Ebonite

A full-size blueprint can be had (price 1/-)


DECEMBER 7, 1929

(Imateur Wireless

HT. ELIMINAT YOU CAN

Revolutionary New Lissen Pick-up

NEW NEEDLE ARMATURE **FULLY FLOATING** AND SO LIGHT **THAT RESPONSE** is PERFECT at ALL **FREQUENCIES!**



The Lissen Pick-up is so responsive that even the perfect electrical recordings of to-day can hardly do it justice. It responds to the most minute indentation on the recordthe needle-armature is so light that the needle point actually feels its way along the record groove. And you'll find your records almost everlasting when you use this new Lissen Pick-up because the needle-point actually feels and does not plough its way along.

"Better than 'Talking' Picture reproduction "- that is what everybody says who hears a gramophone record played by this new Lissen Pick-up. And actually the reproduction is better than the film experts have achieved - more natural, nearer to reality, because no longer are the high notes thinned out or the lower bass lost.

If you want every single record to sound much better than those you hear at demonstrations-if ycu want radiogramophone reproduction that comes so near to reality that in a darkened room you would suspect the presence of the artiste-get this new Lissen Pick-up and learn what perfcction means. Any Lissen radio dealer will demonstrate it for you.



LISSEN LTD., Worple Rd., Isleworth, Middlesex (Managing Director:)

D.C. MODEL "A"

D.C. MODEL "B"

D.A. AUDEL - B" Employs 3 H.T.+ tappings: H.T.+1 and It.T.+2 are con-tinuously variable (by means of two control knols) and capalle giving any desired voltage up to 120/160 volts at approx. FMA. H.T.+2 stving 220/160 volts at 12 mA. for pawer valves. 39/6

6)-)	•
	Model	1	

A.C

MOULDED CASES MADE of INSULATING MATERIAL-HEAVY CAB TYRE FLEX LEADS

The current you get from Lissen Batterles is the purest form of current you can get for radio. But if you want to use an eliminator, use a Lissen Eliminator. You'll then get 4.T. current from your mains smoother, steadier, letter han before.

There are 4 types of Lissen Eliminators: one of them will almost certainly be just right for your set. Tell your dealer what voltage your naihes supply is and whether it is A.C. or D.C.; tell him what output you require, or what valves you are using, and he will demonstrate for you the Lissen Eliminator to suit your needs,

A.C. MODEL "A"

		_ T.	aputn	gs as is	n D.C. 1	Model	A.		
LN	576	for	A.C.	Mains	voltage			200	210
	577				1.9			220-	230
	578	1.0						240-	
	639		9.3	15				100-	110
PR.	TEE:				£3	3 :	0	:	0
						-			
					DEL "		_		
		T	appin	gs as it	D.C. 1	Model	B,		

PI:	ICE		***	***	13	: 1	5	- 1	0
-					600		100		0
	640	P.3	24					100-	110
49	58 L	.,			97	*-0		2-10-	250
	580			2.2	10			220-	2:0
	218	101	A.C.	mains	voltage			200-	210



LISSEN LTD., Worple Rd., Isleworth, Middlesex (Managlay Director:)



A Weekly Programme Criticism by Sydney A. Moseley

F course, the solution of the Church Services problem is to confine all the services to the studio, where they would be under the control of the announcer, as all broadcasts should be.

The National Lectures are decidedly big; but require concentration-in one's own study. Since nine listeners out of ten do not have these opportunities, their purpose must necessarily fail. It merely resolves itself into history lessons after the day's work. It is a pity, but 'tis true.

Music-hall relaying, as a rule, is not very successful, but the substitute for the Alhambra relay was quite an exception. We had from the Coliseum, Rupert Hazell and Elsie Day, a turn which makes good fun without the usual suggestiveness. The difficulty with these outside broadcasts is the frightful noise, which is not so bad in a huge auditorium but is magnified beyond all endurance in one's homestead. Curious how it is often forgotten that broadcasting is for the homes.

Typhoon being a wonderful word-picture, it was, of course, difficult to broadcast where action was relied on. However, here's to a good effort !

Fed Up was a good revue with a good cast, the light side being well catered for. Leonard Henry, however, was not quite so good, nor were his jokes quite so original. The previous night he was in great form, being in his element in a funny, impromptu speech.

The "silly ass" speech was not so good as the speech by Alfred Butler, was it?or Charles Herbert?

Edith James is a good character comedienne. We ought to hear more of her.

Now, what shall we say of that Austrian broadcast? I should say it was a scream in more ways than one, and in saying this I am aware that my highbrow friends at the B.B.C. and elsewhere are not in agreement. To me it seemed like a Baedeke: and Harrod's catalogue rolled into one.

These National programmes, in my view, are generally unsuccessful. Let us have National programmes nearer home. There Our Cartoonist's impression of Bransby Williams

is a good deal that we would like to know about in our own country and the Empire generally. Why boost the foreign resorts, the names of which mean nothing to the majority of listeners?

By the way, do these countries pay for the advertisements?

Of the last two Symphony Concerts, one I heard at home and the other I went to hear at the Queep's Hall. I was glad to notice that the late-comers were shut out until the First Movement was ended. This is a custom which should be generally adopted. It is simply a scandal the way a good performance is spoilt by people who linger over their port.

"Harold" has sent me a discourse on dance broadcasts and "song-plugging," and since this subject crops up quite a lot in my correspondence from readers the point he stresses will, no doubt, create interest generally.

"The titles are back again," he writes, "and with their reinstation comes a plague óf 'song-plugging' much worse than before.'

He seems to think that the real fault lies not so much with the publishers boosting their wares as with the B.B.C.

"It is a most unusual event for a dance band to play the same tune more than once



in one broadcast," he states. "Furthermore, I don't think there is any band which broadcasts more than twice a week. This means that, as things are going, it cannot be the fault of any individual band that we get the same tunes over and over again. The trouble lies in the fact that we have more than one band broadcasting in the space of an evening.'

He points out, as an instance, that at 10.15 the Piccadilly Players, catering to the public taste, play the numbers of the moment—say, "Red Hot Wail" and "Blue Murder." At 10.45 Jerry Hoey's Band, also wishing to please the public, play "Red Hot Wail" and "Blue Murder." At II the Blue Lyres, prompted by the same motive and not knowing what has been played by their confrères, trot out "Red Hot Wail" and "Blue Murder"; and the result is an irate postbag the next morning.

"The remedy for this state of affairs," he adds, "is obvious. The motto for outside dance broadcasts should be, 'One night-one band.' But before this happens I hope better bands will be featured. . . ."

A Dalston reader asks me to ventilate a point.

It appears that by the time he gets home from the City, has a "clean up and eats" it is about 7.45—a nice time of the evening. Heathen settles down to listen-in. He is a vaudeville fan, and naturally expects that on at least one night of the week there will be something light and amusing for him at his hour of peace. On the contrary, he finds that the variety hours lessen in number, and when they do come on they are at the wrong times.

He appends a list of what was arranged for a whole week at the daily hour of 7.45 p m. :-

Thursday -Friday

Monday - Military Band. Tuesday - Ballad Concert. Wednesday Highbrow Recital. Military Band. Baritone, followed by Symphony Concert.

Saturday -Orchestral Concert. On verifying this list I found that the only vaudeville hours were on Tuesday at 9 40 and on Saturday at 9.35. But isn't this a case where they can't please everybody at the same time?



The

GOHATH of LOUDSPEAKERS

The "Goliath" of the Blue Spot range makes an ideal gift for the lover of true reproduction. Because the Blue Spot "Goliath" is all that a speaker should be; it reproduces all that is broadcast, but no more; its tone is superb ... its appearance will please the ultra-critical.

Hear it first at your dealer's - Price £6-6-0

F. A. HUGHES & CO., LIMITED, 204-6 Gt. Portland Street, London, W.1. Telephone : Museum 8630 (4 lines) Distributors for Northern England, Scotland and North Wales: - H. C. RAWSON (SHEFFIELD AND LONDON) LTD., 100 London Road, Sheffield (Telephone: Sheffield 26006); 22 St. Mary's Parsonage, Manchester (Telephone: Manchester City 3329).

Mention of "Amateur Wireless" to Advertisers will Ensure Prompt Attention

Imateur Wireless 940 DECEMBER 7, 1929 AMATEUR EXPERIMENTS WITH PHOTO CELLS By T. THORNE BAKER, F.Inst.P.

'HE attention that has been directed I in recent years to phenomena connected with photo-electricity has resulted in finding an astonishing number of applications for the photo-electric cell. A new method of weighing paper during the actual process of manufacture has lately been devised in which the "weighing" is done by a photo-electric cell. Such cells are employed for indicating the uniformity or otherwise of the colour of manufactured articles; a machine will test the tint of tobacco when cigars pass before the cell on an endless band, and when a cigar too light or too dark passes before the cell, a relay is thrown into action which causes mechanism to tip the faulty cigar into a rejection basket, and so on.

Photo-electric cells are used to measure the brightness of stars, the intensity of light beams in photometry, to time the transit of stars, to operate illuminated buoys, for the transmission of pictures by wire and wireless, for television, and so on. The latest application of the photo-electric cell is to the talking picture art, and there are so many applications, in the laboratory and in industry, that I am going to suggest that we change the unwieldy name of the cell to the simpler term "photo cell."

Perhaps the simplest photo cell is a simple crystal of silver bromide. Photographic films are coated with a gelatine emulsion containing millions of grains or crystals of silver bromide, and after exposure in a

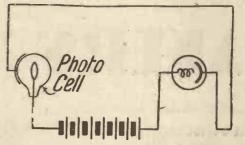


Fig. 1. An experiment with a neon lamp

camera these grains become developablé, so that when the film is developed they lose their bromide and become reduced to a black form of metallic silver. Dr. Toy has recently shown, by a brilliant piece of investigation, that the effect of light on these grains is a photo-electric one, that if light is alternately allowed to fall on and off the tiny crystals, their electrical resistance changes correspondingly.

Change of resistance with change of light is, of course, known best to us in the case of the selenium cell. There is a definite relationship between the conductivity of the cell and the intensity of the light illuminating it, but when the light is re-


moved, the cell takes some seconds, or even minutes to regain its normal, lower conductivity. On the other hand, it is very convenient because one can pass relatively high currents through it, sufficient to work quite heavy relays, while with photo cells the current generated is exceedingly small, and valve amplification is essential.

There is, however, one simple experiment that can be carried out with a photo which shows up well the fundamental principle of television. The arrangement is seen in Fig. 1. A photo cell is placed on the table or bench, and is connected in series with a battery and a neon lamp. If a 40watt lamp be placed in front of the photo cell, electrons are emitted and it becomes conductive and the neon lamp lights up. If now a card-

board screen be intercepted between the light and the cell, the neon lamp is instantly extinguished. The strength of glow of the neon lamp is proportional to the strength of the light illuminating the cell, and is brighter the nearer the electric lamp is held to the photo cell. The experiment is thus one of television in its simplest form. Every flash of the light falling on the photo cell is reproduced in another spot by a correspondingly intense flash of the neon lamp.


Selenium cells, depending on change of conductivity only, do not strictly come under the category of photo cells, and will not be considered on this occasion. I will, on the other hand, describe a very simple and inexpensive chemical cell which may legitimately be classed as a photo cellwhich generates sufficient current to be read on an ordinary micro-ammeter. While on the subject of micro-ammeters, it may be of interest to mention an excellent little sensitive galvonometer, which may be used either direct-reading, or with a mirror and scale. The cost is only two or three pounds, yet it will read direct 0.09 microampere per scale division, or give a deflection on the scale of 250 millimetres per microampere. It is made by Griffin and Tatlock, of Kingsway, W.C.

The wet photo cell referred to above is made as follows. Two thin strips of copper sheet, about five inches by one, and about I/32 of an inch thick, are separated by two strips of ebonite or two small pieces of glass tubing or rod, and held together with an elastic band top and bottom. The pair are then put into a thin glass beaker—or a small "pony" tumbler—which is filled with a solution of copper sulphate, 20 grains, distilled water 2 ounces. A wire lead should be soldered to the top of each copper strip



Revolving sector and photo cell

(Fig. 2). The complete cell is left in the dark for two or three days. If then the leads be connected up with a micro-ammeter, and the light from a 60 or 100 watt lamp be shone on one side of the cell; i.e., on one plate (the other being kept "dark"), a current of several microamperes will be



obtained. Immediately the light is switched off, or removed, the current will cease. Cells of this type usually improve considerably with age. Thomas Bake

(To be concluded next week)

DECEMBER 7, 1929

941

Amateur Wireless

We're giving Father a new H.T. for *our* radio


I'm sure nothing will please him better—or us! From the time that we first had the wireless set Dad has continually preached the virtues of what he calls a wet H.T. of the C.A.V. make; how it will improve reception by cutting out those funny crackling noises, and then he goes on to talk about less trouble, constant volume and all that.

Anyway, if all the things are true that he said about the new C.A.V. type, the one which he says is "built like a car battery" it will be a good investment. So we have taken the hint, and I'm certain that the improvement will make it worth while, for Dad does know what he is talking about on the subject of wireless.




Imateur Wireless 942 BEST SETS AND THEIR CIRCUITS

A selection from some of the recent "A.W" receivers of all types. Full constructional details are given in the issues mentioned. For particulars of the blueprints, turn to the blueprint list on page 966.

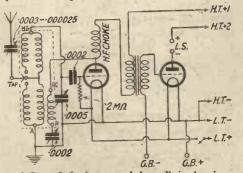


"The Music Leader "

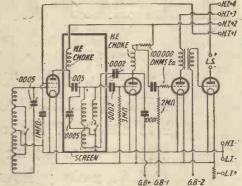


Lover's Gramo-Radio''

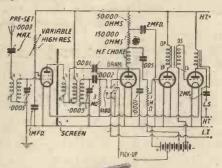
The "Music-lover's Gramo-radio" (AMATEUR WIRELESS, Nos. 381, 382 and 383, blueprints Nos. AW202a, AW202b, and AW202c), is a comprehensive electric gramophone incorporating a four-valve radio set, a gramophone unit and a linen-diaphragm loud-speaker. The receiver unit is illustrated above. The three blueprints relate to the set, to the linen speaker, and to the gramophone unit respectively.




CB- CB+ "One of the best two's' yet," is the slogan which was applied to the "Talisman Two" (AMATEUR WIRELESS, No. 373, blueprint AW194) and it is amply justified. This is a very simple little set to build, and it gives amazing results. It used the new Talisman coil for tuning, and selectivity is very good. The control of the set is simple, and it is the very set for the family. The circuit is shown above.



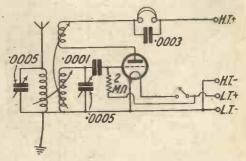
de de de de de la constant de la co





If you are in search of a portable set, which is essentially simple to work and which has none of the complications of a set having an H.F. stage, then just the thing you want is the "Holiday





In the "B.B.C. One-valuer" (AMATEUR WIRELESS No. 388, blueprint No. AW208), we have the very simplest type of set, and one suitable for working with phones at moderate distances from a main station. The tuning arrangements provide the greatest selectivity, which is a factor of the utmost importance when the set is being operated close to such a powerful station as Brookmans Park. It is important to note that this receiver is made up on a circuit officially recommended by the B.B.C.



Portable Three" (AMATEUR WIRELESS, No. 365, blueprint No. AW188). This is a three-valver, incorporating frame aerial and loud-speaker. As the circuit shows, there is provision made for the addition of a gramophone pick-up. This set will work equally well indoors or out. **DECEMBER 7, 1929**

GRID 3

KITOF PARTS

Amateur Wireles

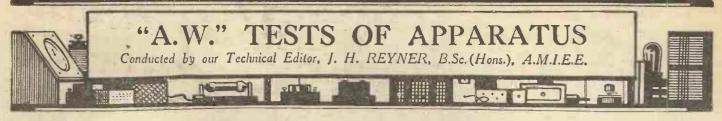
25 STATIONS IN 5 MINUTES £4:19:6



Amateur Wireless

944

DECEMBER 7, 1929



I.D.S. Wavetrap

THE new Regional station at Brookmans Park has caused some confusion amongst listeners in the surrounding area. Although many of those affected are aware that by the aid of special sets they may cut out Brookmans Park and receive other stations, the majority are only interested in a means of adapting their present set to the new conditions.

One of the most effective solutions to such a problem lies in the use of a suitable



This I.D.S. wavetrap is a cure for interference

wavetrap which, when inserted in the aerial circuit, rejects to a large extent signals on some particular wavelength. Now the effectiveness of such a wavetrap depends upon certain factors, including sharpness of tuning. If, however, the tuning is excessively sharp, the cutting-out effect will not be sufficient.

This week, we have received for test and

rèport, a device known as an I.D.S. Regional station eliminator made by the Ideas Development Syndicate, Ltd., of 4 Golden Square, Piccadilly Circus, W.I. Essentially it consists of a tuned inductance covering the medium wavelength broadcast range to which a second winding is coupled. This second winding is placed actually in the aerial circuit between the aerial and the set, and on tuning the condenser contained in the trap to the wavelength of the interfering station, the circuit acts as a rejector.

The sharpness of tuning depends upon a coupling factor between the two windings, and this has been arranged to suit average conditions. We found that at a distance of six miles from Brookmans Park we could almost cut this station out, even on a single circuit tuner, and receive 5GB free of interference. The strength of 5GB did not appear to be affected in the least, whilst it was also possible to receive certain distant stations normally blotted out by Brookmans Park. The range could be varied from approximately 250 metres up to 520 metres.

Readers will realise that at a distance of six miles from this powerful transmitter, the results indicate that the device is thoroughly practicable.

Limit Pick-up Arm


THE increasing popularity of electrical reproduction of gramophone records, using the low-frequency side of a receiver for magnification of the pick-up output, has

'1930 ETHER SEARCHER'''

resulted in the rapid development of various types of pick-up and pick-up arm.

This week we have tested a balanced arm for pick-up mounting, manufactured by Limit Radio Ltd., of Albion Works, Albion Street, London, N.I.

This component is finished in the highquality manner associated with Limit products, and has been carefully designed to be of the utmost utility. The length of the arm itself can be varied within fairly




A good pick-up arm-the Limit

wide limits, while a simple ball-and-socket type of joint at the pick-up end enables the tracking to be set accurately.

A counter-balance spring housed in the arm mounting can be adjusted by means of a convenient thumb adjuster, and on test we found that the range of adjustment was amply sufficient to correct for the weight of all normal pick-ups.

This pick-up arm can be recommended to gramo-radio enthusiasts.

(Continued)



"THE

condenser until it is exactly horizontal away along to the spindle at the other end. Then lock the supporting rods with the nuts provided so that the gang condenser is absolutely rigid.

Then mount the drum dial on the condenser spindle. In doing so, open the two washers on the condenser knob spindle so that the edge of the drum dial is gripped between them. Then screw the dial as tight as possible to the condenser spindle. A spot of vaseline should then be applied to the washer movement to ensure smooth operation.

Stage 6.—Wire up the gang condenser connections. There are only two master lengths, these being R and S.

Stage 7.—Fix the side screen, which when purchased will be already slotted so

that it clears the gang condenser. Only two bolts on the base plate and one on the panel are needed for this fixing.

Stage 8.—Complete the wiring, including the battery-lead connections. We can now safely leave the constructor for a week and in the next issue, when many "1930 Ether Searcher"-sets will have taken shape, we can go into the details of operation and maintenance. That over 40 stations have been tuned in with this set in one evening is sufficient proof of its remarkable powers. We are going to show how every constructor can duplicate these results with an ease of operation never before equalled.

Using Phones with the Ether Searcher Constructors wishing to use phones on occasion with this set are recommended to incorporate a choke-filter output unit between the last valve and the phones. The reason for this is to prevent shock to the wearer of the phones should there be a defect or short-circuit between the phone winding and the metal headbands.

Such a thing can only occur if phones are being worn or the loud-speaker is being adjusted, and either the phones or the loudspeaker are defective in regard to an internal short-circuit, whilst the set is being tuned. If a mains supply unit is used then either choke-filter or transformer output is essential.

"THE MODERN RADIO SLEUTH"

Italian stations operating on more than 550 metres, yet an evening or so ago, just under the Hilversum transmission, listened to an announcement in a language which had a Latin flavour to it. I must definitely emphasise that it was not Russian, and, consequently, it could not have been Leningrad or Moscow Experimental." "Why definitely?" replied Sheerluck

Coames, with a pitying sort of smile. "The Russian language is a difficult one and seldom learnt by other nationalities; yet the Russian is anxious that his programmes should be heard by foreign and more distant listeners. For this reason news bulle-tins-'cooked,' maybe, for special consumption abroad-are given out in a language which is rapidly gaining numerous adherents, Esperanto, my dear Botson; a tongue which possesses a decided Italianbut not a Spanish sound. Your station, if you were so close to Hilversum, was undoubtedly Leningrad. You can prove this at any time by comparing the condenser readings for that powerful transmitter. Besides, from that station you will also hear the cuckoo calling to his mate. These questions are childish and I am surprised that you should put them."

"In no instance do you appear to encounter any difficulty. How is this?" replied the crestfallen Botson.


"It is merely a question of practice, some experience, and a good memory for data collected at a number of sittings. If you spend some time at your receiver, you must necessarily become familiar with both the calls and the peculiarities of the various studios. Although you may not know more than your own native language, after a few days you should experience no difficulty in differentiating between Teutonic or Latin tongues, and further experience will soon permit you to classify in your mind, as you hear them, the languages of Slavonic origin. The actual identification of transmissions heard is dependent on two important factors, language and position of the transmitter in the wave band."

(To be concluded next week)

"Amateur Wireless and Radiovision." Price "Amateur Wireless and Radiovision." Price Threepence. Published on Thursdays and bear-ing the date of Saturday immediately following. Post free to any part of the world: 3 months, 4s. 6d.; 6 months, 8s. 9d.; 12 months, 17s. 6d. Postal Orders, Post Office Orders, or Cheques should be made payable to "Bernard Jones Publications, Ltd." General Correspondence is to be brief and written on one side of the paper only. All

written on one side of the paper only. sketches and drawings to be on separate sheets. Contributions are always welcome, will be promptly considered, and if used will be paid for. Queries should be addressed to the Editor, and the conditions printed at the head of "Our the conditions printed at the head of "Our Information Bureau" should be closely observed. Communications should be addressed, according to their nature, to The Editor, The Adver-tisement Manager, or The Publisher, "Amateur Wireless," 58-61 Fetter Lane, London, E.C.4.





Weekly Tips-Constructional and Theoretical-by W. JAMES

Mush!

THOSE who try receiving distant stations will be aware of the disturbances received with the signal. This mush, as it is called, is usually of a fairly high audible frequency and will, therefore, be the more strongly received when the set is a good one !

If the tuned circuits are so selective that the higher notes are cut off, the minimum of mush will be heard. Similarly, when the low-frequency side fails to deal properly with the higher notes, little interference is heard.

A heterodyne whistle produced by two broadcast stations working near together, if high-pitched, may be heard on a good set and not on a poor one.

The question, therefore, arises as to whether the higher notes should not be cut off when tuning to distant stations. This. can be effected easily enough by adding a fixed condenser to the low-frequency part of the set. One can be joined across the loud-speaker, for instance. It is better to put it across one of the other parts, however, as there is no sense in allowing the currents to pass through the amplifier and then to remove them at the loud-speaker.

The size of the condenser required will depend partly upon which part of the set it is to be joined across, and is easily found by trial.

Is Your G.B. Correct?

Referring to my note about the correct grid bias for a power valve, in a recent issue, it is worth noting that certain of the 2-volt types, having the relatively high magnification factor of about 8, should have a grid bias of no more than 6 for a high tension of 120. Much poor reproduction, apparent as lack of body, is to be attributed to too much grid bias, which cuts down the anode current. It causes the power valve partially to rectify the signals.

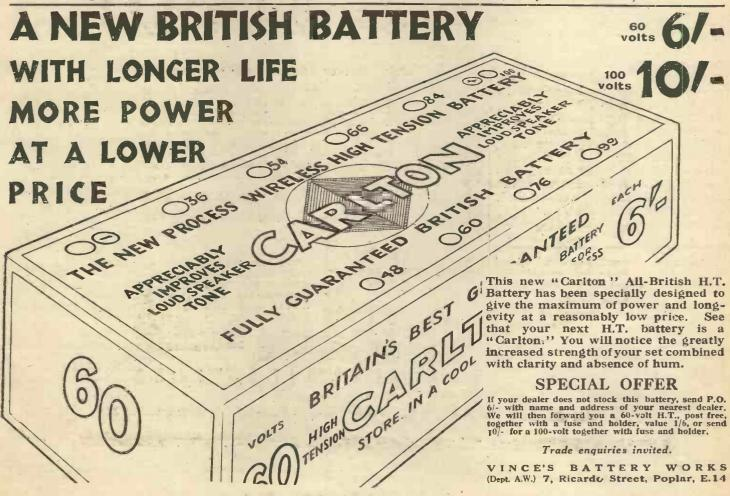
Those Series Condensers

Those who experiment a fair amount will find one of the pre-set condensers, such as a Formo-denser, of value in the aerial circuit instead of a fixed condenser.

As a rule, a fixed condenser of .ooor microfarad is used, but this may be on the small side for many aerials. When a preset type is used, the condenser can be adjusted to suit the aerial and the circuit and much time be saved.

After all, it is not important to know the value used. The pre-set condenser can be adjusted and then left.

[It has been necessary to curtail this feature in this special issue.—ED.]



RADIOGRAND

itias 5-1 or 3-1

A DISCOVERY IN WIRELESS

BY A MAN WHO SET OUT TO LOG THE WORLD

AN ACTUAL EXPERIENCE

of a wireless enthusiast whose desire it was to get world-wide reception—and failed. He then changed his transformers and fitted Telsen, and writes that the moment he began to search around the dial, foreign stations came rolling in one after the other with strength and purity, many of which he had nev.r heard before—a discovery by him profit by it. Fit Telsen Transformers now.

RADIO'S CHOICE FOR WORLD-WIDE RECEPTION



TELSEN ELECTRIC CO., LTD., MILLER STREET, BIRMINGHAM

Please Mention "A.W." When Corresponding with Advertisers





Climax H.T. Mains Units this Xmas. For your own set and to give to your friends. The best you can get—the best you can give. Popular prices. Every modern improvement. A.C. models have modern improvement. A.C. models have new metal rectifying units eliminating all valve trouble. Negligible upkeep costs. **Ten Voltage Tappings**. For all Mains voltages 40/100 cycles. A.C. Model U.20, Price $\pounds4/5/0$, up to 120-v. H.T., up to 20 milliamperes. A.C. Model U.50, Price $\pounds5/15/0$, up to 200-v. H.T., up to 50 milliamperes. milliamperes.

Improved D.C. Model H.T. Unit—the most popular D.C. Mains Unit on the market—has Ten Voltage Tappings. Output 50 m/a total, 10 m/a at tappings. Price complete, 34/-.



CLIMAX CHELLOSET AN AMAZINGLY SELECTIVE LONG RANGE 2-VALVE ALL-ELECTRIC RECEIVER

Many important features, one dial tuning, dual wave switch to eliminate coil changdual wave switch to eliminate coil chang-ing, Westinghouse metal rectifier, volume control. No batteries whatever. Operates entirely from A.C. Mains. Walnut finished cabinet. Price only £9/17₁6 complete with valves, royalties and full mains equipment. The finest value yet offered in all electric receivers in all-electric receivers.

Obtainable from all Radio Dealers.



CLIMAX RADIO ELECTRIC LTD., Haverstock Works, Parkhill Road, Hampstead, London, N.W.3 Telephone : Primrose 1171-2

AI AS KR(

Broadcasting stations classified by country and in order of wavelengths. For the purpose of better comparison, the power indicated is acrial energy. energy.

Power (Kw.)

					pone	L LILLICO	ited is acria	÷
		Kilo-	Station and	Power		Kilo-	Station and	
1	etres	cycles	Call Sign	(Kw.)	Metres	cycles	Call Sign	
		GREAT	BRITAIN		*283		Montpelier	
	25.53	11,751	Chelmsford				(F
			(5SW) 15.0	286	1,049	Petit Paris	
	*200	1,500	Leeds (2LS) Belfast (2BE)	0.13	288.5	1,040	Mont de Ma	11
	*242	1,238	Beltast (2BE)	. 1.0	291.4 *294		Radio Lyon Limoges (P	1
	£61 *288.5	1,148	London (2) tests	10	304	1,020	Limoges (P	ł
	288.5	7 0 40	Newcastle (5NC Swansea (5SX) Stoke-on-Trent)) 1.0 0.13	205.5	986	Bordeaux (1
	288.5	1,040 1,040	Stoke-on-Trent	0.10	309	901.7	Agen Radio Vitu	10
			(AS1)	1 0 13 1	*316	950	Marseilles (Ĩ
	288.5	1,040 1,040	Sheffield (6LF) Plymouth (5PY Liverpool (6LV)	0.13	329	914	Grenoble (P
	288.5	1,040	Plymouth (5PY) 0.13	364	824	Algiers	
	288.5	1.0.10	Liverpool (6LV)	0.13	368	815	Radio LL	
	288.5	1.0.10	null (0Kn)	. 0.13			()	P
	288.5	1,040	Edinburgh	20.01	*381	788	Radio Toul	lo
	000 5	1,0.10	(2EH Dundee (2DE)) 0.35 0.13	411	729	Radio Mar	D
	- 400.J	1,040 1,040	Bournemouth	0.13	447	671	(R Paris (Ecol	12
	200.0	1,040	/ARM) 1.0	4.11	071	Tatis (ECO)	I
	288.5	1,040	(6BM Bradford (2LS) Aberdeen (2BD Cardiff (5WA)	0.13	468	610	Lyons (PT Eiffel Tow	Ť
	*301	005	Aberdeen (2BD) 1.0	1,444	207.	Eiffel Tow	e 1
	*310	995 968	Cardiff (5WA)	. 1.0	•1,725	174	Radio Pari	s
	356	843	brookman's		, i		ERMANY	
			Par	k 30	+218	1,373	Flensburg	
	*377	797	Manchester		+227	1,319	Cologne	
	****		(2ZY Glasgow (5SC)) 1.0	*234	1,283	Cologne Muenster	
	•399 •479	753 626	Glasgow (5SC)	1.0	*239	1,256	Nurnberg.	
			Daventry (5GE	5) 25.0	*246	1,220	Kiel	• •
	1,554	193	Daventry (5 X X	() 25.0	*246	1,230	Cassel Gleiwitz .	
		٨	USTRIA	1 20.0	*253	1,184	Gleiwitz .	• •
	*246	1,220	Linz	0.5	*259	1.57	Leipzig	
	*283	1.058	Innsbruck	0.5	*270 *276	1,112	Kaiserslau	24
	*352 *453	851	Graz	7.0	*283	1,085 1,058	Koenigsber Magdeburg	4
	*453	666	Klagenfurt	0.5	*283	1,058	Berlin (E.)	2
	*517	581	Graz Klagenfurt Vienna	15.0	*283	1,058	Stettin .	
		CZECH	O-SLOVAKIA		•319	941	Dresden ,	
	+263	1,139	Morava-Ostrav	a 10.0	*319	04I	Bremen .	
	*279	1,076	Bratislava	12.5	*325	923 833	Breslau .	•••
	*293	1,023	Kosice Brunn (Brno) . Brague (Brobs	2.0	*360	833	Breslau . Stuttgart Hamburg	
	*342	878	Brunn (Brno) .	2.4	*372	806		
	•487	617	Prague (Praha) 5.0	*418	770	Frankfurt	
		В	ELGIUM		*453	663	Berlin Danzig .	
	208	* 1.10	Radio Confe	r	*456	657	Danzig .	
			ence, Brussels		+473	657 635 568	Aachen . Langenber	-
	235.5	1,273.	5 Charleroy (LL)	0.25	527.8	568	Herzogstan	10
	246.1	1,213.0	ence, Brussels 5 Charleroy (LL) 8 Schaerbeek- Brusse		1		(Ba	i١
			Drusse	13 U. mu	*533	563	Munich .	
	244 270	1,229	Ghent Radio-Binche	0.5	*560	536	Munich . Hanover . & Augsburg	• •
	294	1,112 1,020		0.1	566	529.	v mugovuto.	
	312	1,020	Liege 4 Arlon		575	521.	7 Freiburg .	• •
	339	887	Louvain	8.0	*1,635 2,100	103.	5 Zeesen	* *
	•500	590	Brussels	1.0	2,100	144	Norddeich	
			ENMARK		1 4,000			
	+281	1,067	Copenhagen		992		ND DUCH	
		_,,	(Kjobenhavi	n) 0.75	223	1,346	Luxembou	ш
	1,153	260	Kalundborg .			H	OLLAND	
			STHONIA		31.4	9,554	Eindhover	١,
	*297	1,010	Reval (Tallinn)	0.7	*298		Milwanter	1
			INLAND		+298	1,004	Hilversum 5.40 p.m. C	2
	*221	1,355	Helsingfors	0.9	+1.071	280	Hilversum	1
•	1,793	167	Lahti	. 40.0	*1,071 *1,071	280	Schevenin	g
	-,				1 1,011			H
	21.63	5 9,479	RANCE Radio Experi		(from)	10.30 a.	m. to 5.40 p	.1
	01.00	9,479	Radio Experi mental (Paris)	1.0	*1,875	160	Huizen (5.40 p.m. G	a
	175	1,714	S. Quentin	0.1			5.40 p.m. Ġ UNGARY	•
	214	1,400	Fécamp (Rad	io		H	Budanat	
			Fécamp (Rad Normani	e) 0.5	550	545	Budapest CELAND	
	220	1,364	Beziers	0.1	+1,200	250	Reykjavik	
	238	1,260	Bordeaux (Rac Sud-Oues	10				
	093			t) 1.0	e cont	RISH	FREE ST. Cork (1FS Dublin (2)	A
	23) 241	1,256	Radio Nimes .	0.25	*225	1,337	Dublin (9)	12
	*255	1,229	Juan-les-Pins Toulouse (PTT	. 0.3	*413	725	ITALY	1
	*265	1,175	Lille (PTT)) 1.5	291	1035	Turin (Tor	;
	268	1,130 1,121	Strasbourg	0.7	+330.3	1,031 3 908	Naples (N	1 2
	+273	1,103	Strasbourg Rennes (PTT)	0.5	*385	779	Naples (N Genoa (IG	I
				0.0	1 000	119		Î

948

CHIEF EVENTS OF THE WEEK

- LONDON AND DAVENTRY (5XX) Dec. 9 Tales of Hoffman, Carl Rosa Opera Company, relayed from Lewisham Hippodrome. 10 Vaudeville programme. 11 Symphony concert relayed from Queen's Hall.

 - DAVENTRY EXPERIMENTAL (5GB)
- Running commentary on Oxford v. Cambridge Rugby football match, relayed from Twicken-Dec. 10
 - ham. Nagner concert relayed from Town Hall, Birmingham. Symphony concert. 12
 - 14

,,

	Call Sign	(MW.)	Metres	cycles	Call Sign	(KW.)
	Montpelier		*441	680	Rome (Roma)	3.0
	(PTT)	0.2	453	663	Bolzano (IBZ)	0.3
1,049	Petit Parisien	0.5	*501		Milan (Milano)	7.0
1,040	Mont de Marson	0.2	001	599		
1,040	Radio Lyons	0.5		YUC	GOSLAVIA	
1,0293	Radio Lyons Limoges (PTT)	0.5	308	973	Zagreb (Agram)	0.7
1,020	Agen	1.0	429	698	Belgrade	2.5
980	Bordeaux (P11)	1.0	580	607.3	Ljubljana	2.5
981.7	Agen	0.20	000			
970	Radio Vitus	1.0			ATVIA	
950	Marseilles (PTT)	0.5	*525	572	Riga	3,0
914	Grenoble (PTT)	0.5				
824	Algiers	12.0			THUANIA	-
815	Radio LL		*1,935	155	Kovno	7.0
	(Paris)	0.5		N	ORWAY	
788	Radio Toulouse	8.0	240			0.18
	Dadia Manag	0.0	*283	1,250	Rjukan Notodden	0.10
729	Radio Maroc	an	1200	1,058	Notodden	.05
	(Rabat)	2.0	345	869	Frederiksstad	0.7
671	Paris (Ecole		364	824	Bergen	1.0
	.Sup. P11)	3.0	453	662	Tromsoe	0.1
640	Lyons (PTT)	5.0	453	662	Aalesund	0.3
207.5	Sup. PTT) Lyons (PTT) Eiffel Tower	12.0	453	662	Tromsoe Aalesund Porsgrund	0.7
174	Radio Paris	12.0	*493	608	Oslo	1.5
	ERMANY		-			
	Flonshurg	0.5	40.00		OLAND	
1,373	Flensburg	4.0	*313	959	Cracow	0.5
1,319	Cologne Muenster	4.0	*335	896	Posen Wilno	, 1.2
1,283	muenster	3.0	385	779	Wilno	0.5
1,256	Nurnberg	2.0	*408	734	Kattowitz	. 10.0
1,220	Kiel	0.35	*1,411	212	5 Warsaw	8.0
1,230	Cassel	0.25	-,***			
1,184	Gleiwitz	2.0	100	R	DUMANIA	
1 . 57	Gleiwitz Leipzig	1.5	*394	751	Bucharest	. 12.0
1,112	Kaiserslautern	0.25				
1,085	Koanigeberg	2.5	****		RUSSIA	
1,058	Koenigsberg	0.5	*825	364		20.0
	Magdeburg Berlin (E.)	0.5	938	380	Moscow	
1,058	Bernin (E.)	0.5			(C.C.S.P.	75.0
1,058	Stettin	0.0	1,000	300	Leningrad	20.0
941	Dresden	0.25	1,060	283	Tiflis	. 10.0
941	Dresden Bremen Breslau	0.35	1,100	272.	7 Moscow Popoff	40.0
923	Breslau	1.5	•1,304	230	Kharkov	. 4.0
833	Breslan Stuttgart Hamburg	1.5	1,481	232	5 Moscow (Kom)	40.0
806	Hamburg	1.5	1,101			10.0
770	Frankfurt	1.5			SPAIN	
716	Berlin	1.5	251	1,193	Almeria (EAJ18	3) 1.0
663	Danzig	0.95	288	1,121	Barcelona	,
657	Aachap	0.25		-,	(EA 113)	10.0
	Adducii	0.00	0.14		Oviedo (EA1 J9	
6.0.0	Langenhar	12.0				
635	Langenberg	13.0	311	956) 0.5
635 568	Langenberg Herzogstand	13.0	*349	860	Barcelona	
635 568	Danzig Aachen Langenberg Herzogstand (Bavaria)	1 0.5	•340	860	Barcelona	
635	Munich	1.5	*340 *368	860 815	Barcelona (EAJI Seville (EAJ5).	
635 568 563 536	Munich Hanover	1.5	•340	860	Barcelona (EAJ1 Seville (EAJ5). San Sebastian) 8.0 1.5
635 568 563 536	Munich Hanover	1.5	*343 *368 403	860 815 743	Barcelona (EAJ1 Seville (EAJ5). San Sebastian) 8.0 1.5
635 568 563 536 529.8	Munich Hanover Augsburg Freiburg	0.3 1.5 0.35 0.25 0.35	•343 •368 403 424	860 815 743 707	Barcelona (EAJI Seville (EAJ5). San Sebastian (EAJ3 Madrid (EAJ7)) 8.0 1.5
635 568 563 536 529.6 521.5	Munich Hanover Augsburg Freiburg	1.5 0.33 0.25 0.35	*343 *368 403	860 815 743	Barcelona (EAJI) Seville (EAJ5). San Sebastian (EAJ3) Madrid (EAJ7) Salamanca) 8.0 1.5) 0.5 2.0
635 568 563 536 529.6 521.5	Munich Hanover Augsburg Freiburg	1.5 0.33 0.25 0.35	•343 •368 403 424	860 815 743 707	Barcelona (EAJI Seville (EAJ5). San Sebastian (EAJ3 Madrid (EAJ7)) 8.0 1.5) 0.5 2.0
635 568 563 536 529.6 521.5	Munich Hanover Augsburg Freiburg	1.5 0.33 0.25 0.35	•343 •368 403 424	860 815 743 707 663	Barcelona (EAJI Seville (EAJ5). San Sebastian (EAJ3 Madrid (EAJ7) Salamanca (EAJ22 SWEDEN) 8.0 1.5) 0.5 2.0) 1.0
635 568 536 529.5 521.5 183.2 142 131	Munich Hanover Augsburg Freiburg Zeesen Norddeich	1.5 0.33 0.25 0.35	•343 •368 403 424 453	860 815 743 707 662 8	Barcelona (EAJI Seville (EAJ5). San Sebastian (EAJ3 Madrid (EAJ7) Salamanca (EAJ22 SWEDEN) 8.0 1.5) 0.5 2.0) 1.0
635 568 553 529.5 521.5 183. 142 131 GRA	Munich Hanover Augsburg Freiburg Zeesen Norddeich	1.5 0.33 0.25 0.35 30.0	•343 •368 403 424 453 231	860 815 743 707 663 81,301	Barcelona (EAJI Seville (EAJ5). San Sebastian (EAJ3 Madrid (EAJ7) Salamanca (EAJ22 SWEDEN) 8.0 1.5) 0.5 2.0) 1.0
635 568 553 529.5 521.5 183. 142 131 GRA	Munich Hanover Augsburg Freiburg Zeesen Norddeich	1.5 0.33 0.25 0.35 30.0	*343 *368 403 424 453 231 *257	860 815 743 707 662 \$ 1,301 1,160	Barcelona (EA JI Seville (EA J5). San Sebastian (EA J5) Madrid (EA J7) Salamanca (EA J22 SWEDEN Malmo Hoerby) 8.0 1.5) 0.5 2.0) 1.0 . 0.6 . 10.0
635 568 563 529.6 529.6 521.5 183.2 142 131 GRA 1,346	Bavaria, Munich Hanover Augsburg Freiburg Zeesen Norddeich ND DUCHY Luxembourg	1.5 0.33 0.25 0.35 30.0	•343 •368 403 424 453 231 •257 270	860 815 743 707 662 8 1,301 1,160 1,112	Barcelona (EA JI Seville (EA J5). San Sebastian (EA J3) Madrid (EA J7) Salamanca (EA J22 SWEDEN Malmo Hoerby Trollhattan) 8.0 1.5) 0.5 2.0) 1.0 . 0.6 . 10.0 . 0.45
635 568 536 529.6 529.6 529.6 529.6 529.7 1832 131 GRA 1,346 H	Bavaria, Munich Hanover Augsburg. Freiburg Zeesen Norddeich ND DUCHY Luxembourg OLLAND	1.5 0.33 0.25 0.35 30.0	*343 *368 403 424 453 231 *257 270 *322	860 815 743 707 662 8 1,301 1,160 1,112 933	Barcelona (EA]1 Seville (EA]5). San Sebastian (EA]3 Madrid (EA]7) Salamanca (EA]22 SUEDEN (EA]22 SUEDEN Malmo Hoerby Trollhattan Goeteborg	8.0 1.5 0.5 2.0 1.0 .0.6 .10.0 .0.45 .10.0
635 568 563 529.6 529.6 521.5 183.2 142 131 GRA 1,346	Munich Hanover Augsburg Freiburg Zeesen Norddeich ND DUCHY Luxembourg OLLAND Eindhoven	, 0.3 1.5 0.35 0.25 0.35 30.0 10.0 3.0	*343 *368 403 424 453 231 *257 270 *322 332	860 815 743 707 662 8 1,301 1,160 1,112 933 905	Barcelona (EA J1 Seville (EA J5). San Sebastian (EA J5) Madrid (EA J5) Salamanca (EA J22 (EA J22 SWEDEN Malmo Hoerby Trollhattan Goeteborg Falun	8.0 1.5 0.5 2.0 1.0 .0.6 .10.0 .0.45 .10.0 .0.5
635 568 536 529.6 521.5 183. 142 131 GRA 1,346 H 9,554	Munich Hanover Augsburg Freiburg Freiburg Norddeich Norddeich Luxembourg OLLAND Eindhoven (PCJ)	1.5 0.35 0.25 0.35 30.0 10.0 . 3.0	*343 *368 403 424 453 231 *257 270 *322 332 *435	860 815 743 707 663 51,301 1,160 1,112 905 689	Barcelona (EA J1 Seville (EA J5). San Sebastian (EA J5) Madrid (EA J5) Salamanca (EA J22 (EA J22 SWEDEN Malmo Hoerby Trollhattan Goeteborg Falun	8.0 1.5 0.5 2.0 1.0 .0.6 .10.0 .0.45 .10.0 .0.5
635 568 536 529.6 529.6 529.6 529.6 529.7 1832 131 GRA 1,346 H	Munich Hanover Augsburg Freiburg Zeesen Norddeich ND DUCHY Luxembourg OLLAND Eindhoven (PC J Hilversum (unti	 1.5 0.33 0.25 0.35 30.0 10.0 3.0 25.0 * 	*343 *368 403 424 453 231 *257 270 *322 332 *322 *436 *542	860 815 743 707 662 8 1,301 1,160 1,112 933 905 689 554	Barcelona (EA]1 Seville (EA]5). San Sebastian (EA]9 Madrid (EA]7) Salamanca (EA]92 SWEDEN Malmo Hoerby Trollhattan Goeteborg Falun Stockholm Sundsvall.) 8.0 1.5) 0.5 2.0) 1.0 . 0.6 . 10.0 . 0.45 . 10.0 . 0.5 . 1.5 . 0.6
635 568 558 529.8 529.8 529.8 529.8 521.5 183.1 131 GRA 1,346 H 9,554 1,004	Munich Hanover S Augsburg 5 Zeesen Norddeich ND DUCHY Luxembourg OLLAND Eindhoven (PC J Hilversum (unti S.40 p.m. G. M.T	1.5 0.33 0.25 0.33 30.0 10.0 25.0~ 1 6.5	*343 *368 403 424 453 231 *257 270 *322 332 *435 *542 *776	860 815 743 707 663 5 1,301 1,160 1,112 905 689	Barcelona (EA]1 Seville (EA]5). San Selastian (EA]3 Madrid (EA]7 Salamanca (EA]22 SWEDEN Malmo Hoerby Trollhattan Coeteborg Falun Stockholm Sundsvall. Ostersund) 8.0 1.5) 0.5 2.0) 1.0 . 0.6 . 10.0 . 0.45 . 10.0 . 0.5 . 1.5 . 0.6
635 568 553 529,5 521,5 183,- 142 131 GRA 1,346 H 9,554 1,004 280	(Davaria, Munich Mansover, Angsburg, Freiburg, Seesen, Norddeich MD DUCHY Luxembourg, OLLAND Eindhoven Eindhoven (PC J Hilversum (unti 5.40 p.m. G.M.T.	1.5 0.33 0.25 0.33 30.0 10.0 25.0~ 1 6.5	•343 •368 403 424 453 231 •257 270 •322 332 •435 •542 •770 1,200	860 815 743 707 663 8 1,301 1,160 1,112 935 689 554 389 250	Barcelona (EA]1 Seville (EA]5). San Selastian (EA]3 Madrid (EA]7 Salamanca (EA]22 SWEDEN Malmo Hoerby Trollhattan Coeteborg Falun Stockholm Sundsvall. Ostersund) 8.0 1.5) 0.5 2.0) 1.0 . 0.6 . 10.0 . 0.45 . 10.0 . 0.5 . 1.5 . 0.6
635 568 558 529.8 529.8 529.8 529.8 521.5 183.1 131 GRA 1,346 H 9,554 1,004	(Davaria, Munich Mansover, Angsburg, Freiburg, Seesen, Norddeich MD DUCHY Luxembourg, OLLAND Eindhoven Eindhoven (PC J Hilversum (unti 5.40 p.m. G.M.T.	1.5 0.33 0.25 0.33 30.0 10.0 25.0~ 1 6.5	•343 •368 403 424 453 231 •257 270 •322 332 •435 •542 •770 1,200	860 815 743 707 663 8 1,301 1,160 1,112 935 689 554 389 250	Barcelona (EA]1 Seville (EA]5). San Selastian (EA]3 Madrid (EA]7 Salamanca (EA]22 SWEDEN Malmo Hoerby Trollhattan Coeteborg Falun Stockholm Sundsvall. Ostersund) 8.0 1.5) 0.5 2.0) 1.0 . 0.6 . 10.0 . 0.45 . 10.0 . 0.5 . 1.5 . 0.6
635 568 553 529,5 521,5 183,- 142 131 GRA 1,346 H 9,554 1,004 280	(Bavaria, Munich Manover Augsburg Freiburg Zeesen Norddeich ND DUCHY Luxembourg OLLAND Eindhoven (PCJ Hilversum (unti 5.40 p.m. G.M.T. Hilversum	 1.5 0.33 0.25 0.35 30.0 10.0 3.0 25.0 * 1 6.5 6.5 	*343 *368 403 424 453 231 *257 270 *322 332 *435 *542 *776	860 815 743 707 662 8 1,301 1,160 1,112 933 905 689 554 389 250 222.	Barcelona (EA]1 Seville (EA]5). San Sebastian (EA]3 Madrid (EA]7) Salamanca (EA]22 SUEDEN Malmo. Hoerby. Trollhattan Goeteborg. Falun Stockholm Stockholm Stockholm Stockholm 5 Motalo) 8.0 1.5) 0.5 2.0) 1.0 . 0.6 . 10.0 . 0.45 . 10.0 . 0.5 . 1.5 . 0.6
635 568 563 529.5 521.5 521.5 521.7 83 183 131 GRA 1,346 H 9,554 1,004 280 280	(Bavaria, Munich Angsburg, Freiburg, Zeesen Norddeich ND DUCHY Luxembourg OLLAND Eindhoven (PCJ Hilversum (unti 5.40 p.m. G.M.T. Hilversum (unti Scheveningen- Haver to 5.40 p.m. B) 0.3 0.25 0.25 0.33 0.25 0.30 10.0 . 3.0) 25.0 ~ 1 0.5 0.5 0.5 0.5 0.5 0.5 0.5 0.5	*343 *363 403 424 453 231 *257 270 *322 *332 *343 *549 *770 1,200 *1,348	860 815 743 707 662 8 1,301 1,160 1,112 933 905 689 255 4 389 250 222. SWI	Barcelona (EAJ1 Sociile (EAJ5), San Selastian (EAJ3 Madrid (EAJ3) Salamanca (EAJ22 SWEDEN Malmo Hoerby Trollhattan Goeteborg Falun Stockholm Stockholm Stockholm Ostersund Boden 5 Motalo) 8.0 1.5) 0.5 2.0) 1.0 . 0.6 . 10.0 . 0.45 . 10.0 . 0.5 . 1.5 . 0.6 . 0.6 . 30.0
635 568 563 529.5 521.5 521.5 521.7 83 183 131 GRA 1,346 H 9,554 1,004 280 280	(Bavaria, Munich Hanover, Augsburg, Freiburg, Zeesen Norddeich ND DUCHY Luxembourg, OLLAND Eindhoven (PCJ Hilversum (unti 5.40 p.m. G.M.T. Hilversum (unti Scheveningen- Haver to 5.40 p.m. B) 0.3 0.25 0.25 0.33 0.25 0.30 10.0 . 3.0) 25.0 ~ 1 0.5 0.5 0.5 0.5 0.5 0.5 0.5 0.5	*343 *368 403 424 453 *257 270 *322 *385 *549 *549 *549 *1,348 *403	860 815 743 707 662 8 1,301 1,160 1,112 933 905 689 255 4 389 250 222. SWI	Barcelona (EA]1 Seville (EA]5). San Sebastian (EA]3 Madrid (EA]7) Salamanca (EA]22 (EA]32 Salamanca (EA]22 Subarca (EA]22 Salamanca (EA]22 Salamanca (EA]22 Salamanca (EA]32 Salamanca Salama) 8.0 . 1.5) 0.5 2.0) 1.0 . 0.6 . 10.0 . 0.5 . 10.0 . 0.5 . 1.5 . 0.6 . 0.6 . 30.0 . 1.0
635 568 563 529.5 521.5 521.5 521.7 83 183 131 GRA 1,346 H 9,554 1,004 280 280	(Bavaria, Munich Hanover, Augsburg, Freiburg, Zeesen Norddeich ND DUCHY Luxembourg, OLLAND Eindhoven (PCJ Hilversum (unti 5.40 p.m. G.M.T. Hilversum (unti Scheveningen- Haver to 5.40 p.m. B) 0.3 0.25 0.25 0.33 0.25 0.30 10.0 . 3.0) 25.0 ~ 1 0.5 0.5 0.5 0.5 0.5 0.5 0.5 0.5	*343 *363 403 424 453 *257 270 *322 *332 *542 *776 1,200 *1,348 *403 *453	860 815 743 707 662 8 1,301 1,102 932 905 689 554 389 250 222. SWI 743 653	Barcelona (EA)I Soville (EA)33 Madrid (EA)3 Madrid (EA)3 Salamanca (EA)22 WEDEN Malmo Hoerby Trollhattan Goeteborg Falun Stockholm Sundsvall Ostersund Boden 5 Motalo TZERLAND Berne Zurich	8.0 1.5 0.5 2.0 1.0 .
635 568 563 529.5 521.5 521.5 521.7 83 183 131 GRA 1,346 H 9,554 1,004 280 280	(Bavaria, Munich Hanover, Augsburg, Freiburg, Zeesen Norddeich ND DUCHY Luxembourg, OLLAND Eindhoven (PCJ Hilversum (unti 5.40 p.m. G.M.T. Hilversum (unti Scheveningen- Haver to 5.40 p.m. B) 0.3 0.25 0.25 0.33 0.25 0.30 10.0 . 3.0) 25.0 ~ 1 0.5 0.5 0.5 0.5 0.5 0.5 0.5 0.5	*343 *368 403 424 453 *257 270 *322 *385 *549 *549 *549 *1,348 *403	860 815 743 707 662 8 1,301 1,160 1,112 933 905 689 255 4 389 250 222. SWI	Barcelona (EAJ1 Seville (EAJ5). San Sebastian (EAJ3 Salamanca (EAJ22 SWEDEN Malmo Hoerby Trollhattan Goeteborg Falun Stockholm Sundsvall. Ostersund Boden 5 Motalo TZERLAND Berne Zurich (durin) 8.0 . 1.5) 0.5 2.0) 1.0 . 0.6 . 10.0 . 0.45 . 10.0 . 0.5 . 1.5 . 0.6 . 0.6 . 30.0 . 1.0 . 0.63 g
635 568 563 529,4 521,5 183, 142 131 GRA 1,346 H 9,554 1,004 280 280 0.30 a.1 160 H	(Bavaria, Munich Hanover, S Augsburg, 5 Zeesen, Norddeich ND DUCHY Luxembourg, OLLAND Eindhoven (PC J) Hilversum (unti 5.40 p.m. G. M.T. Hiversum Scheveningen- Haver m. to 5.40 p.m. G.M.T. Huizen (after) 5.40 p.m. G.M.T. UNGARY) 0.5 0.35 0.25 0.35 0.25 0.30 10.0 10.0 25.0* 1 25.0* 1 5.0 S.T.) 0.5	*343 *363 403 424 453 *257 270 *322 *365 *542 *542 *542 *542 *1,348 *403 *453 466	860 815 743 707 662 8 1,301 1,112 933 905 689 554 389 250 222. SWI 743 653 644	Barcelona (EA]1 Seville (EA]5). San Sebastian (EA]3 Madrid (EA]7) Salamanca (EA]22 (EA]32 (EA) 8.0 1.5) 0.5 2.0) 1.0 . 0.6 . 10.0 . 0.5 . 10.0 . 0.6 . 0.6 . 30.0 . 1.0 . 0.63 g) 0.03
635 568 563 529,4 521,5 183, 142 131 GRA 1,346 H 9,554 1,004 280 280 0.30 a.1 160 H	(Bavaria, Munich Hanover, S Augsburg, 5 Zeesen, Norddeich ND DUCHY Luxembourg, OLLAND Eindhoven (PC J) Hilversum (unti 5.40 p.m. G. M.T. Hiversum Scheveningen- Haver m. to 5.40 p.m. G.M.T. Huizen (after) 5.40 p.m. G.M.T. UNGARY) 0.3 0.25 0.25 0.33 0.25 0.30 10.0 . 3.0) 25.0 ~ 1 0.5 0.5 0.5 0.5 0.5 0.5 0.5 0.5	*343 *363 403 424 453 *257 270 *322 *332 *542 *776 1,200 *1,348 *403 *453	860 815 743 707 662 8 1,301 1,112 933 905 689 554 389 250 222. SWI 743 653 644	Barcelona (EA]1 Seville (EA]5). San Sebastian (EA]3 Madrid (EA]7) Salamanca (EA]22 (EA]32 (EA) 8.0 1.5) 0.5 2.0) 1.0 . 0.6 . 10.0 . 0.5 . 10.0 . 0.6 . 0.6 . 30.0 . 1.0 . 0.63 g) 0.03
635 568 563 529,4 521, 183, 142 131 GRA 1,346 H 9,554 1,004 280 280 0.30 a. 160 H 545 11	(Bavaria, Munich Manover, Augsburg, Freiburg, Seesen, Norddeich Luxembourg, OLLAND Eindhoven OLLAND Eindhoven OLLAND Hilversum (unti 5.40 p.m. G.M.T. Huizen (after) S.40 p.m. G.M.T. UNGARY Budapest, CELAND) 0.5 0.35 0.25 30.0 10.0 3.0 (25.0~ 1) 6.5 5.0 (S.T.) 0.5 20.0	*343 *368 403 424 453 *557 270 *770 1,200 *1,348 *403 *403 *403 *466 680	860 815 743 707 662 8 1,301 1,160 1,112 935 689 554 889 250 250 282 282 282 283 8 8 1743 653 644 442	Barcelona (EA)1 Seville (EA)5). San Selastian (EA)3 Madrid (EA)3 Salamanca (EA)22 SWEDEN Malmo Hoerby Trollhattan Coeteborg Falun Stockholm Stockholm Stockholm Stockholm Stockholm Stockholm Stockholm Dotersund Boden 5 Motalo TZERLAND Berne Zurich Lausanne) 8.0 1.5) 0.5 2.0) 1.0 . 0.6 . 10.0 . 0.45 . 10.0 . 0.5 . 1.5 . 0.6 . 0.6 . 30.0 . 1.0 . 0.63 g) 0.63 . 0.6
635 568 563 529,4 521,5 183, 142 131 GRA 1,346 H 9,554 1,004 280 280 0.30 a.1 160 H	(Bavaria, Munich Hanover, S Augsburg, 5 Zeesen, Norddeich ND DUCHY Luxembourg, OLLAND Eindhoven (PC J) Hilversum (unti 5.40 p.m. G. M.T. Hiversum Scheveningen- Haver m. to 5.40 p.m. G.M.T. Huizen (after) 5.40 p.m. G.M.T. UNGARY) 0.5 0.35 0.25 30.0 10.0 3.0 (25.0~ 1) 6.5 5.0 (S.T.) 0.5 20.0	*343 *368 403 424 453 *257 270 *322 *38 *549 *770 *1,348 *403 *453 466 680 760	860 815 743 707 662 8 1,301 1,112 933 935 689 250 222 8 8 9 554 889 250 250 222 8 8 8 1,302 1,112 933 935 8 8 9 442 395	Barcelona (EA]1 Seville (EA]5). San Sebastian (EA]3 Madrid (EA]7) Salamanca (EA]22 SWEDEN Malmo Hoerby Trollhattan Goeteborg Falun Stockholm Sundsvall. Ostersund Boden 5 Motalo TZERLAND Berne Zurich (durin afternoon Lausanne Geneva) 8.0 1.5) 0.5 2.0) 1.0 . 0.6 . 10.0 . 0.45 . 10.0 . 0.5 . 1.5 . 0.6 . 30.0 . 1.0 . 0.63 g) 0.63 . 0.25
635 568 536 529.5 529.5 529.5 529.5 529.5 529.5 736 737 737 737 737 737 737 737 737 737	(Bavaria, Munich Hanover, S Augsburg, 5 Zeesen, Norddeich ND DUCHY Luxembourg, (PC J) Hilversum (unti 5.40 p.m. G. M.T. Hilversum Scheveningen- Haver m. to 5.40 p.m. G.M.T. Huizen (after) 5.40 p.m. G.M.T. Budapest CELAND Reykjavik) 1.5 0.35 0.25 0.25 30.0 10.0 . 3.0 25.0 . 3.0 25.0 . 6.5 . 6.5 . 5.0 . S.T.)) 6.5 20.0 . 1.0	*343 *368 403 424 453 *557 270 *770 1,200 *1,348 *403 *403 *403 *466 680	860 815 743 707 662 8 1,301 1,160 1,122 905 689 250 250 250 250 250 250 250 253 689 252 253 653 653 653 653 653 653 653 653 653 253 753 753 755 859 255 255 255 255 255 255 255 255 255 2	Barcelona (EA]1 Seville (EA]5). San Sebastian (EA]3 Madrid (EA]7) Salamanca (EA]22 (EA]3 Malmo (EA]22 (EA]3 Salamanca (EA]32 (EA]3 Salamanca (EA]32 (EA]3 Salamanca (EA]32 (EA]3 Salamanca (EA]3 (E) 8.0 1.5) 0.5 2.0) 1.0 . 0.6 . 10.0 . 0.45 . 10.0 . 0.45 . 0.6 . 0.6 . 30.0 . 1.0 . 0.63 g) 0.63 g) 0.63 . 0.25
635 568 553 529.5 521.7 183.7 142 1337 GRAA 1,346 280 280 0.30 a. 160 H 515 515 1 250 RISH	(Bavaria, Munich Manch Angsburg, Freiburg, Scesen, Norddeich MD DUCHY Luxembourg, OLLAND Eindhoven (PC J Hilversum (unti 5.40 p.m. G.M.T, Hilversum, Scheveningen- Haver m. to 5.40 p.m. G.M.T, UNGARY Budapest CELAND Reykjavik, FREE STATE	 1.5 0.35 0.25 0.33 30.0 10.0 3.0 25.0 * 4.5 6.5 5.0 S.T.) 6.5 20.0 1.0 	*343 *368 403 424 453 *257 270 270 *322 332 *438 *542 *770 1,200 *1,348 *403 *453 466 680 760 1,010	860 815 743 707 662 8 1,301 1,160 1,122 905 689 255 4389 255 250 250 255 250 255 255 255 255 255	Barcelona (EA)1 Seville (EA)5). San Selastian (EA)3 Madrid (EA)3 Salamanca (EA)22 SWEDEN Malmo Hoerby Trollhattan Goeteborg Falun Stockholm Stochholm Stochh) 8.0 1.5) 0.5 2.0) 1.0 . 0.6 . 10.0 . 0.5 . 1.5 . 0.6 . 0.6 . 30.0 . 1.0 . 0.6 . 30.0 . 1.0 . 0.6 . 30.0 . 0.6 . 0.6 . 30.0 . 0.6 . 30.0 . 0.6 . 30.0 . 0.6 . 30.0 . 0.5 . 1.5 . 0.6 . 0.5 . 0.6 . 0.6 . 0.5 . 0.6 . 0.6 . 0.5 . 0.5 . 0.6 . 0.5 . 0.6 . 0.6 . 0.5 . 0.6 . 0.5 . 0.6 . 0.5 . 0.5
635 568 563 536 536 520.5 21.7 183.142 131 142 131 42 9.554 1,004 280 280 0.30 a. 280 0.30 a. 160 H5 15554 1,004 1515 10 10 10 10 10 10 10 10 10 10 10 10 10	(Bavaria, Munich Manch Angsburg, Freiburg, Scesen, Norddeich MD DUCHY Luxembourg, OLLAND Eindhoven (PC J Hilversum (unti 5.40 p.m. G.M.T, Hilversum, Scheveningen- Haver m. to 5.40 p.m. G.M.T, UNGARY Budapest CELAND Reykjavik, FREE STATE	 1.5 0.35 0.25 0.35 30.0 10.0 3.0 25.0 10.0 25.0 10.0 10.0 10.0 20.0 1.0 1.0 	*343 *368 403 424 453 *257 270 *322 *38 *549 *770 *1,348 *403 *453 466 680 760	860 815 743 707 662 8 1,301 1,160 1,122 905 689 255 4389 255 250 250 255 250 255 255 255 255 255	Barcelona (EA]1 Seville (EA]5). San Sebastian (EA]3 Madrid (EA]7) Salamanca (EA]22 (EA]3 Malmo (EA]22 (EA]3 Salamanca (EA]32 (EA]3 Salamanca (EA]32 (EA]3 Salamanca (EA]32 (EA]3 Salamanca (EA]3 (E) 8.0 1.5) 0.5 2.0) 1.0 . 0.6 . 10.0 . 0.5 . 1.5 . 0.6 . 0.6 . 30.0 . 1.0 . 0.6 . 30.0 . 1.0 . 0.6 . 30.0 . 0.6 . 0.6 . 30.0 . 0.6 . 30.0 . 0.6 . 30.0 . 0.6 . 30.0 . 0.5 . 1.5 . 0.6 . 0.5 . 0.6 . 0.6 . 0.5 . 0.6 . 0.5 . 0.5 . 0.6 . 0.6 . 0.5 . 0.5
635 568 553 529.5 521.7 183.7 142 1337 GRAA 1,346 280 280 0.30 a. 160 H 515 515 1 250 RISH	(Bavaria, Munich Hanover, Augsburg, Freiburg, Seesen, Norddeich MD DUCHY Luxembourg, OLLAND Eindhoven (PCJ) Hilversum (unti 5.40 p.m. G.M.T Hilversum, Scheveningen- Haver Maver, More, Huizen (after) 5.40 p.m. G.M.T, UNGARY Budapest, CELAND Reykjavik, FREE STATE Cork (1FS) Dublin (2RN)	 1.5 0.35 0.25 0.33 30.0 10.0 3.0 25.0 * 4.5 6.5 5.0 S.T.) 6.5 20.0 1.0 	*343 *368 403 424 453 *257 270 270 *322 332 *438 *542 *770 1,200 *1,348 *403 *453 466 680 760 1,010	860 815 743 707 662 81,301 1,160 8,112 933 905 689 9554 389 9554 889 250 2250 2250 2250 2250 2250 2250 2250	Barcelona (EA)1 Seville (EA)5). San Selastian (EA)3 Madrid (EA)3 Salamanca (EA)22 SWEDEN Malmo Hoerby Trollhattan Goeteborg Falun Stockholm Stochholm Stochh) 8.0 1.5) 0.5 2.0) 1.0 . 0.6 . 10.0 . 0.5 . 1.5 . 0.6 . 0.6 . 30.0 . 1.0 . 0.6 . 30.0 . 1.0 . 0.6 . 30.0 . 0.6 . 0.6 . 30.0 . 0.6 . 30.0 . 0.6 . 30.0 . 0.6 . 30.0 . 0.5 . 1.5 . 0.6 . 0.5 . 0.6 . 0.6 . 0.5 . 0.6 . 0.5 . 0.5 . 0.6 . 0.6 . 0.5 . 0.5
635 508 509 520-52- 521-52- 521-52- 721-72 723 622- 725 725 725 725 725 725	(Bavaria, Munich Hanover, S Augsburg, 5 Zeesen, Norddeich Norddeich Luxembourg, (PCJ Hilversum (unti 5.40 p.m. G.M.T Hilversum (unti 5.40 p.m. G.M.T Hilversum (unti 5.40 p.m. G.M.T Hilversum (unti 5.40 p.m. G.M.T Huizen (after) 5.40 p.m. G.M.T UNGARY Budapest CELAND Reykjavik FREE STATE Cork (1F5). Dublin (2RN)	 1.5 0.35 0.25 0.33 30.0 10.0 3.0 25.0 * 16.5 6.5 5.0 S.T.) 0.5 20.0 1.0 1.0 1.0 	*343 *363 403 424 453 *257 270 *322 *36 *542 *542 *542 *542 *1,348 *403 *453 406 680 7600 1,010 *1,200	860 815 743 707 662 8 939 905 554 389 9250 250 250 250 250 250 250 250 250 250	Barcelona (EA)I Soville (EA)5), San Sebastian (EA)I Salamanca (EA)22 SWEDEN Malmo Hoerby Trollhattan Goeteborg Falun Stockholm Stoch S) 8.0 1.5) 0.5 2.0) 1.0 . 0.6 . 10.0 . 0.45 . 10.0 . 0.45 . 0.6 . 0.6 . 30.0 . 0.63 . 0.63 . 0.255 . 5.0
635 568 563 536 536 520.5 21.7 183.142 131 142 131 42 9.554 1,004 280 280 0.30 a. 280 0.30 a. 160 H5 15254 1,005 1,005 1,005 1,005 1,005 1,005 1,005 1,005 1,005 1,005 1,005 1	(Bavaria, Munich Manch Angsburg, Freiburg, Seesen, Norddeich MD DUCHY Luxembourg, OLLAND Eindhoven (PCJ) Hilversum (unti 5.40 p.m. G.M.T Hilversum, Scheveningen- Haver Maver, More G.M.T, UNGARY Budapest, CELAND Reykjavik, FREE STATE Cork (1FS) Dublin (2RN)	 1.5 0.35 0.25 0.35 30.0 10.0 3.0 25.0 10.0 25.0 10.0 10.0 10.0 20.0 1.0 1.0 	*343 *363 403 424 453 *257 270 *322 *36 *542 *542 *542 *542 *1,348 *403 *453 406 680 7600 1,010 *1,200	860 815 743 707 662 8 939 905 554 389 9250 250 250 250 250 250 250 250 250 250	Barcelona (EA)1 Seville (EA)5). San Selastian (EA)3 Madrid (EA)3 Salamanca (EA)22 SWEDEN Malmo Hoerby Trollhattan Goeteborg Falun Stockholm Stochholm Stochh) 8.0 1.5) 0.5 2.0) 1.0 . 0.6 . 10.0 . 0.45 . 10.0 . 0.45 . 0.6 . 0.6 . 30.0 . 0.63 . 0.63 . 0.255 . 5.0

908Naples (Napoli)1.5asterisk have been allotted according779Genoa (IGE)1.0to the Plan de Prague.

CARDIFF

Dec. 12 Smooth Crossing, a play by Froom Tyler, relayed from the Little Theatre, Bristol.

GLASGOW

Dec. 14 Eye-witness account of Queen's Park v. Aber-deen football match, by Mr. Alexander Adamson.

"Light and Bright" is being made the watchword for the talks which are being put on in the Saturday evening period for MANCHESTER Dec. 14 Eye-witness account of Association football match between Burnley and Middlesbrough, by Mr. F. Stacey Lintott.

Power (Kw.)

Metres Kilo- Station and Call Sign

DECEMBER 7, 1929-

"PRACTICAL SUGGESTIONS FOR PRESENTS" (Continued from page 933)

a moderate price. A third and even less expensive alternative is to buy the unit and a parchment-paper cone ready mounted on a small baffle board. If your friend is handy at making things you can give him these parts, and with the aid of one or two strips of wood or metal and some screws he can rig up a thoroughly efficient cone speaker in a few minutes.

If you are in search of something less elaborate than a complete set or speaker, you should have no difficulty in choosing some thoroughly useful gifts from among the innumerable gadgets of all kinds that can be seen at any wireless dealer's! Before giving components or small accessories of any sort, however, it is best to have a look at your friend's receiving outfits so as to find out just what sort of things are most needed. Progress and improvement in the design of wireless apparatus is so rapid that components soon become obsolescent, and you are pretty sure to come across some parts in a set which could with advantage be replaced by more up-to-date counterparts that would improve the results.

You may notice, for instance, that the set is fitted with rather antiquated variable condensers and direct-motion dials; in_ such a case the owner would be pleased with a set of up-to-date condensers and slow-motion vernier dials to fit them. Again, the set may be equipped with oldfashioned tuners that might well be replaced with more modern coils. Or, if the set is one in which a swinging reaction coil is still in use, why not give its ownerthe necessary condensers, etc., to change over to a modern capacity-controlled arrangement?

A set of short-wave coils capable of covering wavelengths of about 15 to 100 metres would be the means of opening up a new field of reception for anyone who has not yet attempted to explore the "wavelets." But be careful to choose coils of a type that will fit the holders in the set, and make sure that the receiver itself is of a type that will work well and be easy to handle on the very short waves.

Instruments such as milliammeters, dual-range voltmeters, hydrometers for accumulator-testing, etc., make really useful gifts, enabling the recipient to keep an accurate check on the performance of his set and the condition of his batteries.

An accumulator of suitable voltage, to be used as a stand-by, would be an acceptable gift for anyone who at present has only one L.T. battery.

And last, but by no means least, what about the "Amateur Wireless Notebook and Diary," or a year's prepaid subscription to AMATEUR WIRELESS, so that your friends will find their favourite wireless paper awaiting them when they come down to breakfast every Thursday morning ?

KEYSTONE

COMPONENTS SPECIFIED Described in this issue by J. Sieger and Alan S. Hunter

KEYSTONE DRUMDRIVE A delightfully smooth slow-motion drive, gives a reduction of 9 to 1. A clearly engraved scale appears on a drum revolving immediately behind the escutcheon and, as the latter is fitted with a pointer on either side, accurate tuning, with a minimum of trouble, is ensured. The escutcheon plate is beautifully made and spicially finished to match the panel.

KEYSTONE ALUMINIUM PANEL

Exactly as described and drilled to specification. Finished in two tones of brown.

to 2,000 metres.

Telephone : Clerkenwell 5884

KEYSTONE ALUMINIUM CHASSIS AND SCREEN Drilled and slotted to specification. PRICE



A beautifully has a negligible selffinished and accucapacity and a very high rate bracket, speciinductance. Suitable for all wavelengths, from 20

fied for the 1930 Ether Searcher and recommended for all other sets. PRICE . Per Pair PRICE



Amateur Wireless

"MY TELEVISION" by JOHN L. BAIRD (Continued from page 932)

in Germany. For six months our engineers transmitted television almost daily from the Witzleben station, and during the course of one or two night tests, engineers in the London laboratories were able to watch the movements of their colleagues in Berlin.

Television Abroad

At the British Association meeting held this year in South Africa, the Baird system of television was demonstrated daily by our engineers, and the enthusiastic reports in the Press of that country indicate that the South Africans, at least, are keen sponsors of this "broadcasting of sight." The same thing has happened in Australia, while in the U.S.A. great activity in this science is apparent. We find that they are predicting an early appeal to the public with television apparatus. In the States no automatic form of synchronism has been demonstrated by the American companies, the use of alternating-current mains to drive both receiver and transmitter motors being the only method available there, and this restricts the area of working to districts fed by a common A.C. sup-Our own American company, the ply. Baird Corporation of U.S.A., is, however, arranging to place on the market there our self-synchronising television receiver.

Before commercial television could arrive some form of synchronism which was

12 10

automatic, simple, and cheap, had to be devised, and at the Radio Exhibition in 1928 we showed an apparatus incorporating a form of synchronism in which the image itself is used to keep the receiver in step with the transmitter. The details of this have already been published in AMATEUR WIRELESS, and its simple construction will be evident to everyone.

Some may ask whether the detail of the received images as seen on the Televisor screen has improved. The best answer is furnished in the illustrations on page 932.

Look at the untouched picture of the first image seen on the Televisor. Recognisable, yes, but compare it with the others which show the images as seen on the Televisor screen to-day. They also are untouched prints, taken from negatives having an exposure of 6 to 8 seconds, and yet there is quite a wealth of detail, while "movement" brought about by lack of synchronism is conspicuous by its absence.

Amateur Assistance

The B.B.C. are now putting out test transmissions daily for five half-hours a week. The time chosen for this is, no doubt, awkward for many of you, and we are hoping that it will be changed in the near future. We want you to take the fullest advantage of those trans-

missions. There are many amateurs scattered up and down the country who have sent us reports as to the results they have obtained from apparatus entirely of their own construction. Their enthusiasm is infectious, for obviously now that television is on the air we are anxious to seek the co-operation of amateurs.

The pooling of amateur reports of their reception of the pictures, when sifted and sorted into various categories, would prove of great assistance to us. A great deal of information has been published in the Press as to the television system which the B.B.C. are now using, and I hope that very shortly apparatus will be available to the public, both in a complete form and in parts, for those who wish to give full rein to their constructive capabilities.

Yes, I feel I can say quite frankly that 1929 has been a good year and good progress has been made. We are not marking time, however, but redoubling our efforts to make "seeing-in" as popular as "listening-in."

Bais

F	ERRANTI	
GU	JARANTEED COMPONENTS specially designed by experts in mains work for H.T. SUPPLY UNITS	
	TRANSFORMERS - CHOKES - CONDENSERS ANODE FEED RESISTANCES	

RECTIFYING UNITS

(incorporating the Westinghouse Metal Rectifier)

SAFETY BOX with Automatic Switch and Fuses.

High Tension Supply Units constructed in accordance with the charts and full-size diagrams prepared and published by Ferranti will be safe to use and entirely free from hum and "Motor-boating." Charts are available relating to a number of H.T. Supply Units and one will be sent post free on receipt of details of your requirements.

SIMPLE TO BUILD SAFE TO-USE

RELIABLE IN OPERATION

SAFETY AND SATISFACTION IN ONE WORD ----- FERRANTI


FERRANTI LTD.

HOLLINWOOD

LANCASHIRE

. .

Lotus Logarithmic Condensers pass the test



Technical writers, the press and the leading manufacturers of circuits are constantly recommending Lotus Logarithmic Con-densers. Why not use these proved Condensers in your set? The ball bearings and the chemically cleaned special brass vanes and end plates ensure a smooth firm movement and per-fect conductivity and the ample spacing prevents any chance of short circuiting of the vanes.

Every Lotus Component from a Variable Condenser to a simple switch is the product of experi-ence and experiment-a masterpiece of mechanical perfection. Make a point of building your set with Lotus Components.

PRICES

.0005	Condenser 5/9
.00035	Condenser 5/7
.0003	
.00025	
.00015	Condenser 5/-
Fr	om all Radio Dealers.
71/	שווחרינ
VARIA	BLE CONDENSERS
fitted	an get these Condensers to the Lotus Dual and Drum Dials. Ask your

Garnett, Whiteley & Co., Ltd., Liverpool

Made in one of the most modern radio factories in Great Britain.



to register its original voltage, cheaply and simply, with the wonderful Cartridge Sac Refills, the new invention that has made Standard H.T. paramount. In short, it will give you at least four times the life of the average dry battery and then you merely refill again—that means, once installed, Standard solves the H.T. trouble for ever. We ask all listeners to think seriously about this money-saving H.T. —get the free book. Over 100,000 sold. Satisfaction guaranteed,

POPULAR MODEL

No. 3 CARTRIDGE MODEL BATTERY, 96 voits (10,003 milliamps). Comprises two trays of 32 cells each, with li1 and necessary electrolyte chemical. Cash 22 13 10, or 9/5 down and 5 monthly pay-ments of

LASTS POR YEARS

RECEIARE ATHOME WITH CART RIDGE **REFILLS**

Write to-day to THE STANDARD BATTERY COMPANY, Dept. A.W., 184-188 Shaftesbury Avenue, London, W.C.2.

NO DEPOSIT. NO REFS. REFS. Crder on cash or deferred terms. Deferred orders are delivered 2 or 3 days from date cf order.

Standard Bat-teries are British Made and Guar-enteed. stored, Stores, Curry's Stores, and all Radio Dealers, who also supply free des-criptive literature,

> 首体的 TIT TIT


TTI

Advertisers Appreciate Mention of "A.W." with Your Order

Any voltage or capacity sup-time in the containers, occu-bing into containers, occu-yring minimum space. You merely fill jars with chemical pro-vitel by us, all press home corks in mouth of same. Bai-tery will then regi-ter correct voltage and is realy for the urst twelve months' service.

CABINETS (on left) in Oak or Mahoyany, supplied to hold batteries. Extra according to size. For prices see Booklet.

estrite to-day! for free Battery Book



RULES.—Please write distinctly and keep to the point. We reply promptly by post. Please give all necessary details: Ask one question at a time to ensure a prompt reply, and please put sketches, layouts, diagrams, etc., on separate sheets containing your name and address. See announcement below. Address Queries—AMATEUR WIRELESS Information Bureau, 58/61 Fetter Lane, London, E.C.4.

"Music Leader " Frame Aerial

Q.—I have altempted to construct the "Music Leader" and have got as far as building the set, and an now engaged in winding the frame. This is where I am in a fix, however, because I cannot trace how to arrange the connections to the various sections. Perhaps you will enlighten me in this respect ?—G. H. (Worthing).

A .-- We are of the opinion that you have not realised that the frame winding consists of one continuous length of wire. The wire should first of all be anchored to the framework and then nine turns should be wound on. When these have been completed, the wire should not be broken, but should be doubled back to form a "bight" and anchored off through two small holes close up to the end turn of the nine-turn section. The wire should then be continued in the same direction of winding for the first nineteen-turn section. Here, another "bight" should be formed and the wire anchored off as before. Now a further nineteen turns section should be wound, still in the same direction as the preceding sections, and a further "bight" made in the wire. Finally, the last nine-turns section should be wound and the wire finally cut and anchored

off to the framework. In each case, the "bight" in the wire should be made long enough to permit of an extension connection

When Asking Technical Queries PLEASE write briefly and to the point

A Fee of One Shilling (postal order or postage stamps) must accompany each question and also a stamped addressed envelope and the coupon which will be found on the last page. Rough sketches and circuit diagrams can be provided for the usual query fce. Any drawings submitted should be sent on a separate sheet of paper. Wiring plans and layouts cannot be supplied.

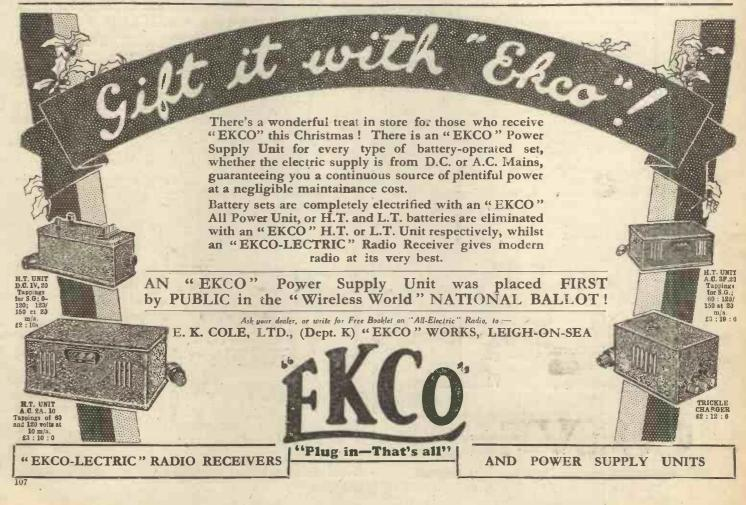
being made inside for the flexible wires going to the respective points in the receiver. A

close survey of the blueprint will serve to show the respective connecting points between the frame and the receiver proper.—A. L.

"Talisman Two-three "

Q.—I have constructed the "Talisman Twothree" receiver and, whilst I am satisfied that the receiver is capable of giving very good results, it seems to me that the reaction control is somewhat fierce on the medium waves. Is there a way of overcoming this difficulty ?—J. D. (Wembley). A.—The coil in question has a single reaction


A.—The coil in question has a single reaction coil designed to be suitable for two entirely different wavelength tuning bands. In order that a satisfactory reaction effect will be obtained over the whole scale on the long waves, it was found necessary to embody rather a large reaction winding. This accounts for the somewhat fierce reaction on the medium waveband. There is no overlap in reaction, however, so that, provided a suitable reaction condenser is used, there will be little trouble with the obtaining of a proper reaction effect. Since the receiver was first designed and tested, we have found that it is a great advantage to use an air-dielectric reaction condenser, one having a slow-motion dial, for its operation. C. A.



DECEMBER 7, 1929

953

(Imateur Wireles



COLVERN COMPONENTS IN THE 1930 ETHER SEARCHER

one

On e Colvern Drilled Aluminium Chassis 15" x 10"

two

One Colvern Drilled Aluminium Screen Price (with Chassis as above) 8/6 pr.

Two Colvern

Dual Range Coils, Type R2R Price 8/6


three

To ensure the results the designers of the season's master circuit meant you to get from them, make sure you get the specified Colvern components when y o u assemble your kit.





Advt. of Colvern Ltd., Mawney's Road, Romford. Don't Forget to Say That You Saw it in "A.W."



RAILWAY TRACKS and T.C.C.

ALL British railway tracks are of standard width or "gauge." To complete a journey without / frequent changes—to run to schedule, to permit interlinking of the various groups, and to avoid chaos generally standardisation is essential.

It's the same with condensers—only by adhering to a definite standard can perfect working be assured. There can, however, be only one standard, and where condensers are concerned that standard is T.C.C. Whenever you see a condenser marked T.C.C. you know that it is a condenser designed and built to a standard—with a degree of accuracy and dependability approached by no other. It is, in a word, the standard by which all other condensers are judged.

Illustrated above is a .coo3 mfd. T.C.C. Upright Type Mica Condenser. Price 1/6 each. Other capacities in this type are made from .oo01 mfd. to .25 mfd. Prices 1/6 to 18/-.



Adut. Te'egraph Cond.nser Co. Ltd., Wales Farm Road, N. Acton, London, W.3.

A



ON December 31, at intervals during the period 9.40 to 11.40 p.m., 2LO and other B.B.C. stations will relay the New Year programmes from various Continental stations. At 11.40 p.m. the B.B.C.'s own New Year's Eve programme will be given, and will continue until 12.10 a.m.

Three special programmes are to be interchanged between England, Germany, and Belgium, the first to take place on January 3, and the second and third at six-weekly intervals. The first entertainment is to consist of classical music, the second of light music, and the third variety items.

The London station will relay excerpts from *The Student Prince*, from the Piccaclilly Theatre, at 8.20 and 10.45 p.m., on December 21.

The B.B.C. symphony concert at the Queen's Hall on December 11, will include a performance of *Omar Khavyam*, by Granville Bantock, to be conducted by

Sir Thomas Beecham. The soloists are Olga Haley, Parry Jones, and Dennis Noble, assisted by the National Chorus.

Mr. F. Anstey, the novelist, will make his microphone début on December 16, when his best-known work, *The Brass Botile*, is to be broadcast from the Belfast station. This novel has been adapted for broadcasting by John Watt. University. Arrangements are bein to broadcast his address through 5 well as through the Cardiff station. Listeners to the Manchester progon December 7 are to hear the first performance of *Cousin Sarah's Quilt*

The Beloved Vagabond is to be given from the London station on January 1.

On December 18, 2LO and 5XX will broadcast the fairy opera, *Konigskinder*, by Humperdinck. The Wireless Symphony Orchestra, conducted by Percy Pitt, and the augmented Wireless Chorus, directed by Stanford Robinson, will assist at this performance.

Cinderella, by Ernest Longstaffe, will be the pantomime broadcast from 2LO and 5GB this year. It is to be given by the former station on Boxing Day and the latter on Christmas Day. 2LO and 5XX will broadcast Arnold Bennett's and Edward Knoblock's successful play, *Milestones*, on January 2.

All children who listen to the B.B.C. children's broadcasts are to be given an opportunity of voting for the six items they consider the best, given during the past six months. They are asked by the B.B.C. to send in their selection on a post card, and the Children's Hour during the week January 6 to 11, 1930, will be made up of the items receiving the highest votes.

On December 13 Mr. Winston Churchill will be installed as Chancellor of Bristol University. Arrangements are being made to broadcast his address through 5XX as well as through the Cardiff station.

Listeners to the Manchester programme on December 7 are to hear the first radio performance of *Cousin Sarah's Quilt*, a oneact play of Lancashire life by Florence Bone, a Yorkshire authoress.

The main features of the Christmasweek programmes include the relay of a People's Service from Liverpool Cathedral on December 22, and a performance of the Nativity Play on December 23, as annually presented at St. Hilary's Church, Marazion, Cornwall.

More than 1,700 miles of telephone-lines are used to carry programmes from the National Broadcasting Company's San Francisco studios to six stations on the Pacific coast associated with it.



Simply fix Plug into Lamp Holder, then attach spade terminals to Accumulator and SWITCH ON.

For charging accumulators of 2 and 4 volts - - 29/6 2, 4 and 6 volts- - 38/6

If you have any difficulty in obtaining from your dealer, write to us for name of nearest stockiss.

DOES IT COST YOU MORE THAN 1^{D.} TO CHARGE YOUR ACCUMULATOR?

F this is the case, you should cut out the systematic waste of money and charge your accumulator at home. Procure from your local dealer a Dr. Nesper Trickle Charger without delay.

This Highly Efficient Accumulator Charger works noiselessly and economically, does not contain any fluid, or give off any smell, will not become heated when in use and is absolutely SAFE.

NO VALVES are used in the Dr. Nesper Trickle Charger, which is more economical to use than any other known make. A Selenium Rectifier is embodied in the charger and is designed to give a steady output of .25 amps.


The cost of charging a 4-volt 30-amps accumulator is about 1d., and the charging may take place at any time, ensuring always an accumulator ready for working, one accumulator doing the work where usually two are necessary.

Small and neat in appearance the Dr. Nesper Trickle Charger dimensions are only 6 in. x $3\frac{1}{2}$ in. x $2\frac{1}{2}$ in. overall.

DR. NESPER, LTD., Colindale Ave., Hendon, London, N.W.9 Telephone : Colindale 6223 (4 lines). Telegrams : "Sedeh, London."



Don't Forget to Say That You Saw it in "A.W."



PRICE OF THE POLAR No. 3 (without Knob-Dial) .0005, 5/9; .00035, 5/7; .0003, 5/6 The dial illustrated matches that used on the Polar "Ideal." I/- extra. Phosphor-Bronze Balls - - 3d. extra.

POLAR No. 3 CONDENSERS

To the majority, Polar No. 3 Condensers need no introduction, but for the benefit of those who have not had the pleasure of using them, here are some details.

> They are constructed entirely of chemically cleaned hard brass which assures perfect electrical contact at all points.

They are robustly built throughout.


Their smooth yet precise movement makes them almost equivalent to a Slow Motion Condenser. Their silent action (which can be still further enhanced by the use of Phosphor-Bronze Ballbearings) makes them adaptable for short wave working.

There are many other points about these condensers which make them superior. Write fo the Polar Catalogue (A) and learn more about them. Also ask your dealer to show you a



WINGROVE & ROGERS LTD., 188-9 STRAND, LONDON, W.G.2





Hard and tough, almost unbreakable, "Atlas" Pirtoid Tubing is a unique and far superior material for High Frequency Transformers, Aerial Coils, etc., Drills and taps like hard wood or bone. "Atlas" Pirtoid Tubing can be obtained in any usual diameter, thickness of wall and length.





RENZAMIN

THE BENJAMIN ELECTRIC LTD. BRANTWOOD WORKS, N.17

Please Mention "A.W." When Corresponding with Advertisers

Streets



Don't forget to say that you saw it in "A.W"

Amateur Wireless

958

DECEMBER 7, 1929



"BITS AND PIECES" JOTTINGS FROM MY LOG By JAY COOTE

Some evenings, I must admit, are not favourable, and on those occasions, apart from the local station—to which one must necessarily turn—it may be difficult to hold any individual foreign programme. But even then, providing you possess a modicum of patience, it is possible to find entertainment in your receiver. Take a rover's ticket and, without settling for any length of time in any particular spot, wander up and down the waveband in search of an interesting item.

It was on such an evening that, in the course of a run round, I struck the new 75-kilowatt Moscow transmitter on 938 metres. Apparently it had been brought into operation for the celebration of the October Festival in commemoration of the anniversary of the Bolshevik Revolution in Russia. Why October, when I heard it in the early days of November? A puzzle, until I remembered that the Russian calendar was some eleven days behind ours. Here was a transmission which, owing to its power, could not be missed; as a matter of fact, it appeared to be the cause of strong interference on Hilversum, and relayed to Moscow Popoff on 1,100 metres, also rendered precarious my reception of Kalundborg. The fetes appear to have lasted three days and three nights, for at odd times during that period I picked up performances from theatres and concerts from studios in which I could hear the applause of a large audience. Announcements were made in both Russian and German, and violent revolutionary speeches were transmitted in many languages, including English.

New Stations Coming

Then again, on another evening, after midnight, when the B.B.C. stations had closed down, I bagged the new Algiers transmitter testing at full power. I admit that I heard no call. Why this should have been omitted I cannot surmise, but the broadcast was on the correct wavelength, and the announcer's partiality for French poetry and prose left little doubt in my mind. It will be found where you usually pick up Bergen (364 metres) and not very far above Stuttgart; in fact, it may prove troublesome when the two stations are working at the same time. Bear in mind that in the call you will not hear the name of Algiers, but its French equivalent, Alger—pronounced *Al-jay*.

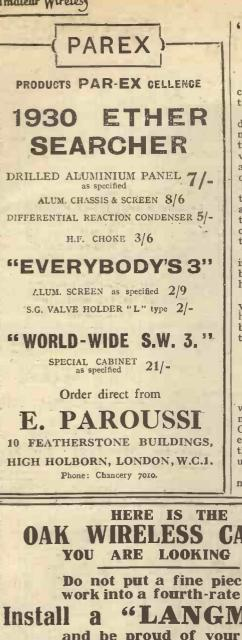
During the next week or so it will pay you to have a final potter round before you retire for the night, for at any moment we may now expect test transmissions from the new Rome high-power station on 441 metres, and Oslo—another giant—is also overdue.

Rumours to the effect that the Oslo call has been heard on 345 metres led some friends to believe that the Norwegian station had changed its wavelength, but this is not so. Frederiksstad, one of its relays, which shared a seat with Bucharest, was compelled to move, and for the time being has taken the wavelength still unoccupied by Strasbourg.

The new Scottish regional station of the B.B.C. is to be erected at a point near Larbert, roughly midway between Glasgow and Edinburgh. It is hoped that the new station will be able to bring into its services practically 80 per cent. of the population of Scotland.







"OUR READERS' WIRELESS TIT-BITS "

(Continued from page 924)

A WAR EPISODE

During the war, maintaining the supply of charged accumulators for the wireless sets in the forward trenches was a difficult problem.

They were bulky and heavy things in those days, and had to be carried by hand, often at night, from the nearest point to which wheeled transport could bring them, this distance varying to as much as four or five miles, according to locality and observation powers

of "Jerry." With only two operators at times on a set to keep continuous watch in six-hour shifts, and owing to the regulation forbidding men to go about singly in the forward areas, we often had to get the assistance of other units to bring the fresh accumulators up.

to bring the fresh accumulators up. One day, when our only battery was show-ing signs of, running down, a fed-up voice belonging to one of our assisting friends hailed us from the dug-out door. "Hi, Wireless! Are these 'ere boxes for you?" indicating two accumulators. "I've humped 'em about four miles, and they're: blooming beaut. I saw a lot of water in

blooming heavy. I saw a lot of water in them; so I emptied it out."

C. F. GILBERT (Brighton).

. + THAT DISTANT TRANSMISSION

•

About five or six years ago I shared "digs" with a "DX hound." Every new circuit was made up and no set lasted more than a week. Our bedroom was littered with components, ebonite dust, and solder blobs covered everything, and our landlady had long since given up trying to keep it tidy.

After a succession of crystal and valve sets my friend launched out and built a four-

valve set, determined to get a real distant transmission. After spending about an hour watching him straining to catch a whisper in

DECEMBER 7, 1929

the phones, I had a brain-wave. Downstairs, in the drawing-room, I had fixed up a crystal set, and its aerial ran very near to and parallel with the one upstairs.

Seating our landlady at the piano, I placed the phones from the crystal set inside the instrument and told her to keep playing whilst I crept upstairs.

The scene will always remain fixed in my memory. My friend was crouching over his set, his chair had fallen over backwards, and his face was beaming with satisfaction. The his face was beaming with satisfaction. The plot had worked, and from where I stood at the door I could hear our landlady's best rendering of "I Passed by Your Window" simply leaping from his earphones.

We gave him about an hour of entertain-ment, then, taking the phones from the piano, I announced in a loud voice : "You silly ass, S_{---} !" A moment's silence, then the sound of boots thundering downstairs; but I was already through the front door.

E. H. HITCHENOR (London, W.6).

The B.B.C. denies that football is to disappear altogether from Scottish broadcast programmes. Running commentaries, it is stated, will be broadcast on several important matches, both Association and Rugby, by courtesy of the clubs concerned, and many other games will be covered by eye-witness accounts broadcast very shortly after the conclusion of the play.



DECEMBER 7, 1929

961



Don't Forget to Say That You Saw it in "A.W."

Amateur Wireless





962

To Ensure Speedy Delivery, Mention "A.W." to Advertisers

DECEMBER 7, 1929



P.R. PRODUCTS, (Dept. S22) P.R. House, Newgate Street, London, E.C.4. Opposite Port Office Tute. WIRELESS IN PARLIAMENT

(From our own Correspondent) HE Postmaster-General, in reply to Mr. N. Maclean, said that the total expenditure of the B.B.C. during last year was £879,324 6s. 2d., and their total income was £1,002,505 ros. 3d., of which £871,763 16s. od: was in respect of wireless licences

A number of interesting questions were put to the Postmaster-General in the House of Commons on Tuesday evening with regard to broadcasting, and particularly as to the system of issuing licences and alleged evasion by owners of portable sets.

Mr. Lees-Smith, in reply, said that he had no proposals to make regarding alterations in the system of issuing licences. As to evasions, these were being gradually reduced. The method employed for the detection of evasion was naturally secret, but that method enabled the Post Office to form some measure of the degree of evasion that was taking place, and there was evidence that it was being gradually reduced in a satisfactory manner.

After stating that the proposed International Wireless Conference at Madrid was the natural successor of the Prague Conference in wavelengths, Mr. Lees-Smith referred to the Baird television system. He recalled the fact that an agreement had now been arrived at whereby the Baird Television Company were to have the use of the B.B.C. stations for half an hour a day on five days of the week out of broadcasting hours. The Fultograph experiment had now come to an end and the pictures were no longer transmitted.

Mr. Lees-Smith also stated that the correct number of broadcasting licences issued was now 2,869,000. The number was increasing, and might be expected soon to reach the 3,000,000 mark, after which the Treasury would get a larger proportion of the revenue. With regard to the Brookmans Park experiment, the double wavelength would be initiated in a few weeks' time, but not all at once. It would be gradually increased as the public educated themselves to the new development.

OUR CHRISTMAS ISSUE

Owing to the fact that this is a special issue, and there are exceptional demands upon our space, we have been obliged to curtail certain regular features, namely "My Wireless Den" and "A.W. Tests of Apparatus." Also it has been necessary to delay publication until next week of an article by our Technical Editor, Mr. J. H. Reyner, B.Sc., A.M.I.E.E., entitled, "How Much Will Your Detector Stand?" and the feature "Letters to the Editor."

BRING THE WORLD'S GREETINGS THE WORLD AT YOUR FINGER TIPS **BUILD THE 1930 ETHER** SEARCHER H. & B. KIT ASSURES SUCCESS

	<i>s</i> .	d.
1-Drilled aluminium panel, 15 by 8 in.		
(H. & B.)	3	6
1-Drilled aluminium chassis (H. & B.)	5	6
1-Drilled aluminium screen (H. & B.)	2	6
1-Slow motion drum dial (Peto)	5	0
1-6 ohms rheostat (Varley)	3	0
1-00013-mfd. differential condenser (Lotus)	5	6
2-Push-pull switches (Bulgin)	3	0
3-Antimicrophonic valve holders (Benjamin)	4	-6
10005 dual condenser, with supports	1	
(Formo)	15	0
2-Dual-range coils, R2R (Colvern)	17	0
10003-mfd. fixed condenser (Ormond)	1	0
10002-mfd. fixed condenser (Ormond)	1	0
1-High-frequency choke (Lewcos)	7	9
1-Low-frequency transformer (Lissen)	19	0
1-Grid leak holder (Bulgin),		9
1-Grid leak, 2 meg. (Dubilier)	2	6
2-1:mfd. fixed condensers (Dubilier)	5	0
2-Ebonite strips, 2 by 2 in. (Trelleborgs)		8
4-Marked terminals : A, E, L.S. + L.S		
(Eelex)	1	6
1-S/G connector (Bulgin)	1	0
7-Marked wander plugs (Belling-Lee)	2	0
2-Spade tag ends (Belling-Lee)		4
Cash Price £5	7	0

Cash Price £5 7

Included in this kit are all necessary Wire, Screws, and Full-size Blueprint. Any parts sold separately. 3 Mullard or Cossor Valves, 45/- extra. Hand-polished Cabinet, 17/6 extra. The above kit supplied on our famous gradual payment system, 15/- down and 10 monthly pay-ments of 10/-.

BUILD THE TALISMAN TWO

With our kit of specified parts. Contains all you need. Panel drilled, Baseboard, Wire, and Screws included. Full-size Blueprint with every kit. CASH PRICE 67/-Cabinet, 12/6 extra. Two Mullard Valves, 23/- extra.

WORLD-WIDE 3 Kit, as advertised in "A.W.," Nov. 10. Complete kit to build this wonderful Short-wave 3. CASH PRICE £6 13 1 3 Mullard Valves, 45/- extra. Kit supplied on our gradual payments, 15/- down and 10 monthly payments of 12/6.

BROWNIE 2 VALVE RECEIVER

Complete with Battery Cord and Coils. Beautifully made. Give years of service. CASH PRICE 50/-4

CASH PRICE 50/-4 Royalties 10/- extra. 2 Mullard Valves 23/- extra. Or 15/- down and 5 monthly payments of 10/-... EXCELLENT XMAS PRESENT EXCELLENT XMAS PRESENT

BROWNIE 2-VALVE, COMPLETE With 2 Mullard Valves, 120-volt High-tension Exide Accumulator, and Brown's H3 Speaker. CASH PRICE 26 10 0 Or '£1 down and 10 monthly payments of 12/-.

H.& B. SPECIALISED LINES H. & B. SPECIALISED LINES Wearite 1930 Brookmans 3 Dual-range Colls, 34/- pair. Wearite 1930 Brookmans 2 Dual-range Coll, 17/-, Wearite Talisman 2 and 3 Colls, 7/6, Wearite A.B.C.2 Colls, 5/-. Wearite 1930 QAT Colls, 15/-. Wearite 0SG Colls, 15/-. Western Electric Light-weight Headphones. Were 20/. Our price 6,6. Brown's Famous H3Q Speakers. New, in original cartons. Maker's price £3 5 0. Our special price 30'-.

64

BURNDEPT 1930 S.G.4 PORTABLE

A Perfect Receiver at a Reasonable Price. CASH PRICE £19.19 0 Sent on approval anywhere against cash, or supplied on the H.& B. way, £3 down and 12 monthly pay-ments of 30/9.

BUY THE H. & B. WAY IT'S BETTER IT'S EASIER No References. Strictly Confidential.

No References. Strictly Confidential. Climax All-electric A.C. Chelloset. One-dial tuning, dual wave, amazingly selective. In walnut cabinet. Cash price, £9 17 6, Valves included, or £2 down and 10 monthly payments of 17/6. Cossor 1930 Battery Kit, complete with Cabinet, Valves, and full instructions. Cash price, £8 15 0, or 16/- down and 11 monthly payments of 15/10. Pye Popular Two. Remarkably efficient two; one-dial tuning, dual range. Cash price, £4 17 0, or 15/- down and 10 monthly payments of 9/-. Amplion A.C.4. Oak Cabinet Speaker. Splendid tone, handsome appearance. Cash price, £3, or 15/- down and 5 monthly payments of 10/-. M.P.A. Popular Cabluet Speaker. Oak Cabinet. Cash price 45/-, or 5/- down and 9 monthly pay-ments of 5/-. Ekco A.C. Eliminator. 3.F20, S.G., 60-120, 120/150, 10/- down and 8 monthly payments of 9/8.

9'8. Ultra Air Chrome Speakers, 14 by 14. Cash price 52'-, or 11/- down and 4 monthly payments

21. Air Chrome Speakers, 14 by 14. Cash price 52¹-, or 11/- down and 4 monthly payments of 11/-.
Climax Eliminator, D.C. Suitable for any set up to five valves. Has 9 voltage tappings. Cash price 34/-, or 7/- down and 5 monthly payments of 6/-.
Climax A.C. Eliminator. Suitable for all voltages. Has ten tappings. Cash price 35/-, or 10/- down and 8 monthly payments of 6/-.
Climax A.C. Eliminator. Suitable for all voltages. Has ten tappings. Cash price 35/-, or 10/- down and 8 monthly payments of 10/-.
Biue Spot 101. King of the Ether Speaker. Cash price 29/6, or 7/- down and 5 monthly payments of 5/-.
Pr. Nesper Trickle Charger, suitable for 2- and 4-volt accumulators. A.C. mains. Cash price 29/6, or 7/- down and 5 monthly payments of 5/-.
Phillips 1930 Cone Speakers. Cash price 50/-, or 10'- down and 6 monthly payments of 7/6.
Brown's Vee Unit and Chassis. 8/7 down and 4 monthly payments of 8/7.
Moving Coli Speakers. B.T.H. Junior RK Model, Cash price 50 66 0, or 12/10 down and 9 monthly payments of 8/-.
Biue Spot 66K Unit and Power Chassis. 5/-down and 5 monthly payments of 8/-.

Bown and 5 monthly payments of 8/-. B.T.H. Cone Speaker, a perfect speaker. Cash price £3 3 0, or 11/- down and 5 monthly pay-

B.T.H. Cone Speaker, a perfect speaker. Comprise £3 3 0, or 11/- down and 5 monthly payments of 11/-, Ready Radio Selectivity Unit. The perfect station separator. Cash price 20/-, or 5/- down and 2 monthly payments of 8/-. B.T.H. Pick-up and Tone Arm. Cash price 45/-, or 6/- down and 7 monthly payments of 6/-

OSRAM 1930 MUSIC MAGNET Complete kit, with 3 Valves and Oak Cabinet. Full instructions included. CASH PRICE £9

CASH PRICE 29 Or £1 down and 10 monthly payments of 17/6-Ever Ready 120-volt Super Power High-tension Battery. Cash price 25/- (carriage 2/-), or 5/-down and 4 monthly payments of 6/-. Celestion Model C Oak Cabinet Speaker, 10-in. reinforced diaphragm. Cash price £3 15 0, or 10/6 down and 7 monthly payments of 10/-. Regentone Eliminators. A.C. model WIB S/G.. I variable 0-120 S.G., t, variable 0-120, 1 fixed T30/ 150 tappings. Cash price £4 19 6, or 10/- down and 11 monthly payments of 9/-. Wates Star Speaker Unit and Double Cone, with Chassis. Cash price 48'-, or 10/- down and 4 monthly payments of 10/-. Ormond 1930 Cone. Speaker, in Oak Cabinet. Cash price 29/6, or 8/- down and 4 monthly pay-ments of 6/-. ANYTHING RADIO SUPPLIED

ANYTHING RADIO SUPPLIED On our Gradual Payments System. H. & B. Catalogue now ready, price 9d. Refund on first order.

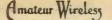
Gerrard 2834

hrst order. Carriage Paid on All Orders. C.O.D. Charges Paid on Orders over £1.

34, 36, 38, Beak St., Regent St., London, W.1



Amateur Wireles







DECEMBER 7, 1929



New Whiteley Boneham Loud Speaker

This is the new model which proved so popular at Olympia. The Mellow Tone and Full Volume of this Speaker are things to marvel at. It brings out the low and the high notes to exceptional advantage without overloading. The case is beautifully made and finished in mottled bakelite. At 42/this new Whiteley Boneham Speaker is one of the big things in present-day speaker value.



Ask to hear it at your Dealer's. WHITELEY BONEHAM & CO., LTD., Nottingham Road, Mansfield, Notts. LTD.

Telephone: Mansfield 762. Telegrams: Whitebon, Mansfield. London Office: 21, Bartlett's Buildings, Holborn Circas, E.C.4. Telephone: Central 6069.

NO Hot and Painful Ears. **TUNEWELL COILS Special Notice** Our newly designed and provisionally patented DUAL RANGE COILS set a new standard of efficiency. The leading Scandinavian Wireless Technical Journal "Hallo, Hallo" is full of praise. They have even gone so far as to print a special paragraph in English (issue No. 27, June 28, 1929). Mr. S. W. Flood, their chief technical expert, writes as follows :---"They are without doubt and by far the best Dual Range Coils I have ever tested. They are altogether wonder coils and I have immediately specified them for my receivers to be published." Rul Directions for use of Super-microphone for may pur poses, Diagrams of connections, and Praise from such a quarter is praise in-Diagrams of connections. und Illustrated List of SUPER DEAF AIDS Free. deed. It is your guarantee of super efficiency. Coils for the following popular sets are in stock at most dealers : Dominion 4, Cossor S.G.3, PRICE, each Mullard S.G.P.3, Clarion 10/6 S.G.P.3, Broadcast Picture 4 Aerial or Anode Mullard Master 3, Bantam 3, 7/9 Favourite 3, etc. Dual Coils : each Always fit our H.F. Choke on above circuits to ensure success. Price 5/9 2-pin coils, all types, from 1/6 CONCERT GRAND 6-pin coils, most types, from 3/11 EUREKA Separate pins for converting Panel mounting coils to six-pin base type, 1'- per doz. PANDN Sole Man TURNER & CO., 54 Station Rd., London, N.11

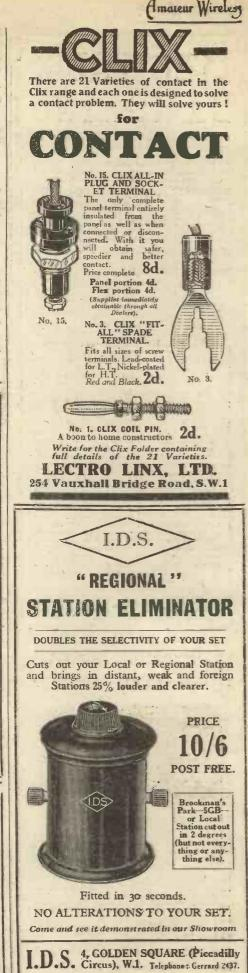
965

The B.B.C. will not give confirmation of the recent statement by Captain Eckersley in Edinburgh to the effect that the new Scottish regional station was to be erected near Larbert. According to the B.B.C., no site has yet been selected. Larbert has certainly been considered, and landowners in the vicinity tentatively approached, but no field-strength experiments have yet been carried out there.

Twelve stations in the United States have received permission from the Federal Radio Commission to broadcast on 50,000 watts. Eight of them-KDKA (Pittsburgh), WBAP (Fort Worth), WEAF (New York), WENR (Chicago), WGY (Schenectady), WLW (Cincinnati), WFAA (Dallas), and WTIC (Hartford)-are already using this power regularly. Four others-WTAM (Cleveland), WBBM and KNX (Los Angeles)-are making arrangements to do so. Others, including WABC (New York) and WFBM (Indianapolis) have petitioned the Commission to use this power.



You will Help Yourself and Help Us by Mentioning "A.W." to Advertisers



A mateur Wirelesy



CONDENSERS. New Sterling, 2 mfd., genuine Mans-bridge Condensers to 440 volts, at reduced price of 2/10 only. Bass Loud-speaker Condensers, .05, with 5 taps, 5/-; Mains Smoothing. 2 mfd., 1/9. Ironelad Choles, 1/6. H.F. Chokes, Silk Wound, 1/-. Ebonite Case Condensers, any from .0001 to .001, 8d. each.

Case Condensers, any from .0001 to .001, 8d. each. **TELEPHONES**. Brown's, headband and cord, 1,500 ohm, 30'-; 120 ohm ditto. 25/-; Sullivan L.R., 3'- pair.
Single Brown A Receivers, 60 or 750 ohms, 7/6.
2,000 ohms, 12/-. Western or Ericsson Receivers for Pick-ups, 1/6. Wrist Micros, 12/6. Public Address Stand Microphones, 15/-. Speech Buttons, 1/-.
Carbon Micro, Insets, 9d. Skinderviken, 2/-.

HOUSE TELEPHONES, 12/6 set of two complete

- LOUD-SPEAKERS. R.K. Cones, fitted B.T.H. Mov-ing Coil, 100 surplus, at only 7/6 each. Marconi L.S. Magnet Pots, 6 v., for Moving Coil Cones, 20/~.
- THE VIOLINA CABINET LOUD-SPEAKER DE LUXE. Wonderful reproduction, complete tonal range. Beautifully polished mahogany. List, £5. Sale price, 22/6. Moving-coil Loud-speakers, £3 10s.
- Sate price, Z40. With A.T. I and all fittings in case. cost \$15. 2-valve Aircraft with Osram Valves, Speech or Morse, 40/-. 'Tapping Keys, No. I, with massive contacts, 6/- each. Transmitting No. 51KD, with aluminium cover, double contact, fine work, 7/6 each. Morse Practice Sets, with Buzzer and Key, on mahogany panel, 8/6 each. Morse Recorder Mechanisms, for making picture receivers, 15/- each. Spark Gaps, 2/-.
- 3-VALVE POWER AMPLIFIERS, D.C. Mains Panatrope model, 65/-. 3-valve Receivers, 27/6.
- Panatrope model, 63/-. 3-valve Receivers, 2//6. WESTON MICRO GRID-BIAS METERS. One should be on every wireless set. Sensitive Moving-coil, flush Panel Model 375, with 24-in. dial; indicates 30-millionths of an ampere per division, for use in grid-bias circuits, for adjustment to the zero G.B. current. Excellent as Millivoltmeter, Bridge Galvo, Micro-ammeter, or Heterodyne Wavemeter Indicator with needle centre zero. These fine meters are listed 65/-, but are offered during sale at 35/-.
- 65/-, but are offered during sale at 35/FOCUSING ARC LAMPS, 60/-. Indoor Projectors, with lenses fitted 100-watt focus lamp, 39/6. Xmas 14 lamp Festoons, 220 v., 12/6. Torpedo Spring-driven Gyroscopes, 15/-. Neon Tubes, 2/6. Holders, 8d. Osram B.E. Power Valves, for Eliminators, 4/6. Selenium Cells up to 200 v., ratio 30-1, 15/-. Double Scale Taylor-Hobson Protractors, double arm, 5/6. Radio Picture 2-valve Amplifiers, 40/-. A.C. or D.C. Motors for Drive, 35/-. Wonderful 200-watt Alternators, Watford A.C., self-exciting, cost £30; great bargain, \$3. Porcelain enclo. 250-v. Fuses, 3a, to protect mains sets, 3d. cach.
- WHEATSONE BRIDGES. G.P.O. and Dial types, 57 10s. Mirror Galvos Reflecting Beam, by Paul Gambrell, Sullivan and Tinsley, 53. Standard Resistance Boxes and Universal Shunta, 35/-. Elec-trostatic Voltmeters, 54. Capacity Bridges, 58.
- ACCUMULATORS. If you are tired of your dry battery being always dry, try an H.T. Accamulator, Monobloc, new, ebonite case, 1,000 m/a hours, 60 v., 19/+; 90 v., 28/+.
- LT. Celluloid. 4 volt, 10/20 amp., 6/3; 4 vðlt, 20/40 amp., 11-; 4 volt, 30/60 amp., 12/6. 3-volt Inert Dura, 1/3. Cell Fillers, 1/6. Hydrometers, 1/-. Petrol Testers, 2/6.
- Dira, 1,3. Cent Pinets, 1/6. Pydiointetes, 1/2.
 Petrol Testers, 2/6.
 DYNAMOS. L.T. Charging. Aero, 12 volts 250 watts, with auto cutout, 25/-; W.W., 20 volts, 5 amps., 59/-; 1. 12 volts 8 amps., 45/-; Ct., 18 volts 8 amps., 45/-; 50 volts 25 amps., 47 10s.; 80 volts 20 amps., 58 10s., and few 100-volt motors, 10/-, Higherension Charging Motor Generators : 230 volts A.C. to 100 volts, 100 m/a, 8C., 70/-. Dynamos: 100 volts 2 amps., 25/-; 50 volts 0.
 H.T. Anode Motor Generators : 100 volts D.C. to 250 volts, 250 m/a, 120 volts 0.C. to 400 volts DC., 200 m/a., £12. G.E.C. and B.T.H. 2-com. Aircraft Generators, 30/-, Fields, 10/- pair. Fine Newton H.T. Generators, 18, 2000 volts 3 amps., 55/-. Armatures, 30/-. Fields, 10/- pair. Fine Newton H.T. Generators, 18, 2000 volts, 522. Large EV. Mesger Hand Generators: 600 volts, 55. Hand Magnetos, 80 volts 50 mia., al, 6/-: H.T., 4,000 volts, 31.
 Final Edition of our Surplus Bargains in Radio and

Final Edition of our Surplus Bargains in Radio and Electrical Goods ready. Send stamped addressed en-velope for large sale list.

SAVES RADIO USERS POUNDS ELECTRADIX RADIOS **218. UPPER THAMES STREET, E.C.4** ·City 0191. Blackfriars Stn., Underground Rly,

DIJEDDINTS	Copies of the " Wireless Mag	azine " and
BLUEPRINTS	cf " Amateur Wireless " con criptions of all these sets can	
Index letters " A.W." refer to	at 1s. 3d. and 4d. respectivel	y, post free,
Index letters "A.W." refer to	"Amateur Wireless " sets an	id ** W,M.**
	Il Post Free	
CRISIAL	SET (6d. each)	A XXY 6
B.B.C. Brookmans Park S		AW206
ONE-VALVI	E SETS (1s. eac	h)
B.B.C. Official One		AW208
Reinartz One		WM127 WM153
B.B.C. Official One Reinartz One		WM153
TWO-VALV		
I and analyze Amonias T		AWIGO
Talisman Two (D. Trans)	AW194
Hyper-selective Two (D,	Pentode)	AW 198
Clipper Two (D, Trans)		WM135
Stave put True (All AC T	ns)	WM143 WM155
Talisman Two (D. Trans) Hyper-selective Two (D, Clipper Two (D, Trans) Continental Two (D, Tra Stay-put Two (All AC, E Ether Ranger (D. Trans)), Trans)	WMI55
ABC Two (D. Trans) with	h copy "WM"-IS. 3d.	WM 160
Ether Ranger (D, Trans) ABC Two (D, Trans) with Brookmans Two (D, Trans)	ns)	WM168
	E SETS (1s. ca	
All-Britain Three (H.F.,	D Trang)	AW158
The Binowave Three (D,		
Parion Three (SC D T	rane)	AW175
Broadcast Three (SG, D, James dual-range Three (All-wave High-mag. Three Knife-edge Three (D, RC	Trans)	AW192
ames dual-range Three (HF, D, Trans)	AW196
All-wave High-mag. Three	e (D, 2 Trans)	AW199
Enlige I hree (D, RC	DC (Trans)	AW201 AW203a
Wide World Short wave	Three (HE D Trans)	AW203a AW207
Everybody's Three (SG	D Trans)	AW200
1930 Ether Searcher (SC	D. Trans)	AW211
Talisman Two-three (D, KC Wide World Short-wave Everybody's Three (SG, 1930 Ether Searcher (SC Standard Coil Three (HF Wide world Short wave	, D, Trans)	WMII7
		WM120
New Year Three (SG, D, Lodestone Three (HF, D	Pentode)	WMI23
Lodestone Three (HF, D	, Trans)	WM129 WM131
Simple Screen Three (HF Dynamic Three (AC—SC	F, D, Trans)	WM136
At Home Three (D. 2RC)	WMIAT I
At Home Three (D, 2RC Short-Wave Link (D, RC	Trans)	WMR42
Binowave S.G. Three (SC Fanfare (D, 2 Trans)	G, D, Trans)	WM152 WM157 WM161
Fanfare (D, 2 Trans)	·· ··	WM157
Brookmans Three (SG, D Community Three (D, R	(Trans)	WMI61 WMI64
New Q3 (SG, D, Pentode	C, Trans)	WM167
Brookmans Push-pull Thr	ee (HF. D. Trans) 1/6	WMI79
FOUR-VALVE	SETS (1s. 6d. e	acn)
Overseas Short-waver (H.	F. D. 2 Trans)	AW133

966

*Music-lover's Gramo-radio (Loud-speaker-15.) AW202 Music-lover's Gramo-radio (Motor-board-9d.) AW202 Binowave Four (SG, D, RC Trans) WM11 Standard-coil Four (HF, D, 2RC) WM12 Dominions Four (2SG, D, Trans) WM13 Short-wave Adaptor for Dominions Four WM14 Arrow (SG, HF, D, RC, Trans) WM15 1930 Monodial (2SG, D, Trans) WM15 Electric Four (All AC-SG, D, RC, Trans) WM16 Outpost Four (SG, D, 2 Trans) WM16

FIVE-VALVE SETS (1s. 6d. each)

Fidelity Five (HF, D, 2RC) All-wave Lodestone Five (HF, D, RC, Push-pull) 1930 Five (2HF, D, RC, Trans) WM17

(ANADI ICIEDS 10 oach)

	01 01	
A.W. Gramophone Amplifier	• •	 AW20
Beginner's Amplifier (1v.) 9d.		 AW21
Signal Booster (HF Unit)		WM12
Auditrol Amplifier		WM13
Concentrator (HF Unit)		 WM16

MISCELLANEOUS (1s. each)

	,
Short-wave Adaptor (I v.)	AW18
High-tension Battery Charger	AW19
Mains Unit for S.8 Valves	AW19
	AW19
	AW 19
	AW20.
	WM12
	WM12
	WM13:
	WM14
	WM140
	WM15
	WM15
"W.M." Linen-diaphragm	WM17

PORTABLE SETS Arcadian Portable (SG, D, 2 Trans) with linen-diaphragm loud-speaker (half scale) AW177 45:5:0 Portable (D, Trans) AW181 Holiday Portable Three (D, RC, Trans) AW181 Music Leader (SG, D, RC, Trans) With copy "AW" AW203 Wayfarer Portable (Super-het) WM130 1929 Chummy (SG, D, Trans, RC) WM145 Enchanter Portable (2HF, D, RC, Trans) WM150

The three prints are obtainable for 2s. 6d. post free.

When ordering Blueprints please send Postal Order NOT STAMPS AMATEUR WIRELESS 58-61 FETTER LAN DECEMPED 7 1000

	DECEMBER 7, 1929
and les-	REDUCED AMAZING
ned ree, 1,**	PRICES BARGAINS
	CTECI
06	J JILLL
08	MASTSI
27 53	26ft. STEEL MAST, tapering 11" to 1". Carriage: London, 1/6; Midlands, 8/-
90 94	2/6; Elsewhere, 3/6. Weighs 28 lbs.
98 35 43	30ft. Tapering 14" to 1". Carriage: Lon- don, 2/-; Midlands, 3/-; Elsewhere, 10/- 4/ Waighs 36 lbs.
55 56	34ft. Tapering 17" to 1". Carriage: Lon- don, 2/-; Midlands, 3/-; Elsewhere, 11/- 4/ Weighs 40 lbs.
60 68	40-1. Weighs 40 lbs. 40ft. Tapering 1 ⁴ to 1 ⁷ . Carriage: Lon- don, 2-5; Midlands, 3/6; Elsewhere, 16/6
58 72 75	4/6. Wrighs 50 lbs. A super mist.
92	s (cut to lengths), Pulley, Cleat, Solid Metal toot rest and strong galvanised stay fasteners. Note.—Our Masts are
96 99 91	stayed at 4 ground points (not 3) which ensures safety. ACCESSORIES.—Best Manilla Rope Halyards (will not rot), 60 it, 1/6, 100 ft 2/6. Special Anti-rust paint (sufficient for mast) 1/6. Coppered earthing tube 1/9. Special Aerial.
3a 07	for mast) 1/6. Coppered earthing tube 1/9. Special Aerial. Has 14 strands of No. 23 gauge Enamelled high conductivity pure copper wire, 100 ft. 3/9.
09 11 17	within 7 days.
20 23 29	C.P. MAST CO., 48a, High Street, PENGE, S.E.20
31	Promotion - Andre alternation - Andre and - Andre - An
4I 42 52	* 9733
57 51 54	All erent -
67 70	8 · · · ·
33	6
00	The Plice
2a	Iruq Cares
2b 2C 19	DNACA
22 34 40	
44	they last longer
54 58 62 65	450 Hours capacity on 10 Milliamps dis- charge. Made by patent process. Give
	clearer tone and finer reception. 60 Volt. 7/-
30 46	REFUSE SUBSTITUTES
71	Trade only, Pifco House, Manchester.
05	NICTADTI INIC VMACU
28 32 69	STARTLING XMAS
83	BARGAINS Tinsel specially metallised (EARTH CLIPS 3d,
91 93	for loud-speakers 12 in. by 12 in. 1/- REACTION CONDEN- SERS, .000100022/-
95 97 94	CONE CHASSIS and CONE ON BAFFLE complete
25	REMOTE CONTROL 8/6 RHEOSTATS, all casa- PERMANENT DETEC-
33 47 49	cities
51 59 72	all goods free delivered. C.O.D. IF DESIRED. Write for Easy Terms for Sets or Kits of parts.
	Your money returned in full if not satisfied. GARRATT STORES, 193 GARRATT LANE, LONDON, 8.W.18.
/6 /6	Telephone : Battersea 0458.
/- 4 6	MAKE A GRAMOPHONE
/6 /6 /6	Or buy Cabinets for Wireless. At a quarter shop prices. Order Set as shown. British double spring mptor
	12in. velvet turntable, swan arm, metal soundbox, smplifter, needle cupa, for £1. 18. 6 p.p. and build your own Cabinet. Machines sold by
	others at £10-£20 do bot contain better fittings. Motors from 8/6. Repair
VE L4	Portables, Gramophones from 21/. drawing and how to make Gramos 3a. Post 1/6. Regent Fittings Co., A. W., 120 Old St., London, E.C.1
	nortisors

To Ensure Speedy Delivery, Mention "A.W." to Advertisers

DECEMBER 7, 1929

967

Amateur Wireless





ANOTHER WIRELESS TIT-BIT

Two or three years ago I read an article in the Wireless Magazine in which a rather novel use of a crystal set was described, the modus operandi being as follows.

A gentleman gives a pair of phones to a lady and connects one tag to a phone terminal of the set, asking her to hold the other tag in He takes another pair of phones her hand. himself, connects one tag to the remaining phone terminal, and holds the free tag in his hand. Then, when gently but firmly he impresses a kiss upon the lady's lips, the rapturous music of the B.B.C. adds enchantment to an already romantic situation.

I showed the article to a wireless friend of mine who seemed rather more than normally interested. He told me all about it after-wards; the stuff she had on her lips was insulating.—G. C. C. (Aberdeen).

The Italian Broadcasting Company has decided to transmit dramatic performances of Italian and foreign origin twice weekly.



26ft. 34ft. STEEL MAST, tapering 14' to 1'. 34ft. Garriage: London, 1/6; Midlands, 34ft. Tapering 14' to 1''. Garriage: Lon-don, 2/c, Midlands, 3/6; Elsewhere, 11/... 46ft. Tapering 14' to 1''. Garriage: Lon-don, 2/c, Midlands, 3/6; Elsewhere, 16/6 OUTFIT with MAST.-Mastrings, ample galvanised wire (to to lengths), Pulley, Cleat, Solid Metal foot rest and strong galvanised stay fasteners. Note.-Our Masts are stayed at 4 ground points (not 3) which ensures safety. ACCESSORIES.-Best Manilla Rope Halyards (will not rot), 60 ft. 1/6, 100 ft. 26. Special Anti-rust paint (sufficient for mast) 1/6. Coppered earthing tube 1/9. Special Aerial, Has 14 strads of No. 28 gauge Enamelled high conductivity pure copper wire, 100 ft. 3/9. Money refunded if mast returned intact and carriage paid within 7 days. FAIRFIELD TUBE CO.

PREPAID ADVERTISEMENTS Advertisements under this head are charged THREEPENCE PER WORD, minimum charge

Advertisements under this head are charged THREEPENCE PER WORD, minimum charge THREE SHILLINGS. DEPOSIT SYSTEM As the Publishers cannot accept responsibility for the forma fides of advertisers in this publication, they have introduced a system of deposit which it is recommended should be adopted by readers when dealing with persons with whom they are unacquainted. It is here explained. Intending purchasers should forward to the Publishers the amount of the purchase morey of the article advertised. This will be acknowledged to both the Depositor and the yendor, whose names and addresses must necessarily be given. The deposit is retained until advice is received of the completion of the purchase, or of the article having been returned to and accepted by the Vendor. In addition to the amount of the Deposit, a Fee of 6d. for sums of 81 and under, and 1s. for amounts in excess of 81, to cover postage, etc., must be remitted at the same time. In cases of persons not resident within the United Kingdom, doubla less are charged. The amount of the Deposit and Fee must be remitted by Postal Order or Registered Letter (Cheques cannot be "AMATEUR WIRELESS," ADVERTISEMENT DEPARTMENT, _St/of FETTER LANE, LONDOV, E.C. 1.

PATENTS.—Trade Marks, Advice Haudbook free.—B. T. King, Regd. Patent Agent, 146 Queen Victoria St., London. WIRELESS OPERATING APPOINTMENTS—Fees puyable after qualifying (for boarding students). Morse Classes. Wireless School, Manor Gardens, Holloway, N.7.

WIRELESS PORTABLE SETS with Five New Cossor Valves WIRELESS PORTABLE SETS with Five New Cossor Valves for nine guincas. Less than components cost. Compar-able with any set double this price. Beantiful Sultcase; two nerial windings; English Batteries and Accumulators. All inclusive, efficient sets. Royalties paid. A magnificent Xmas gift. If you are in London, may I fix an appoint-ment. If you are not in London, may I send you particu-lars. G. Hodgson, 53 Windsor House, Victoria Street, Westminster, London, S.W.

POLISHED OAK CABINET CONE-SPEAKERS, 13x13x6. Latest 4-Pole Unit, 26/6 Unrivalled Value, Worth Double. Gramophone Pick-ups 12/9, Postage Paid, Satisfaction Guaranteed. "Raydio," 23, Thrunscoe Road, Cleethorpes. Worth Paid,

WIRELESS AND GRAMOPHONE CABINETS.—Ready to assemble, or assembled, Lists free. D Mendip Industries, Winscombe,

INSTALMENTS taken for anything over £5. Absolute Privacy. Write to Deferred Payment Radio, 37, Walbrook, E.C.4.

Walbrook, F.C.4.
 FNGINEERS.— Can't we get together? All we ask is the chance to prove that you can earn £300, £400, £500 per year and more. Other men are doing it, and you can do the same. We have an unrivalled and world-wide organisation waiting to help you, whether you be novice or expert. If you wish for something more than a "bread and butter" job you owe it to yourself to investigate our service. Our handbook "Engineering Opportunities," has pointed the way to better things to over 20,000 of your fellows. It contains details of AMI Mech. E., AMI.C.E., AMI.E.E., AMI.A.E., A.M.I.Struct.E., C. & G., C.P.O., etc. Exams., and outlines Home-Study Courses in all branches of Electrical, Mechanical, Motor, and Wiroless Engineering." In a brillain article, Professor A. M. Low shows clearly the chances you are missing. The Book and our Advice are utils for exam.).— British Institute of Engineering Technology. 109 Shakespeare House. 29 Oxford Street. London, W.1.





"Service" Dept. 214 High Street, Colliers Wood, London, S.W.19

SUPER RAZOR BLADE SHAVES 1,000 TIMES Blade question solved. Thousands used. No failures. Send postcard for proof. Costs nothing to test. RAZOR PATENTS SYNDIGATE, 3, Trinity Road, Birmingham

DECEMBER 14, 1929

Amateur Wireless Available until Saturday

The crowds around the Lissen Stand at Olympia heard the performance of the new Lissen 4 Pole Adjustable Balanced Armature Unit—compared its noticeable bass, its lively treble with the utterance of even moving-coll speakers, and decided that the Lissen 4 Pole Adjustable Balanced Armature Unit was undoubtedly wonderful. Ever since that time the demand has been overwhelming.

PRECISE

DNE

(ADJUSTABLE)

m

Compare the adjustment of this Lissen Unit with everything else available you'll agree at once that the Lissen construction is infinitely superior to anything else. It has such a fine adjustment that you can get the utmost volume from it without chatter. You can use it with a big baffle board, or put it in a cabinet; you can build a linen-diaphragm loudspeaker or any other type of cone loudspeaker with it.

This Lissen 4 Pole Adjustable Balanced Armature Unit brings something approaching loud-speaker perfection within the easy reach of everybody who owns a radio set. LISSEN 4 POLE ADJUSTABLE BALANCED ARMATURE UNIT 12/6

13-inch LISSEN CONE 2/6

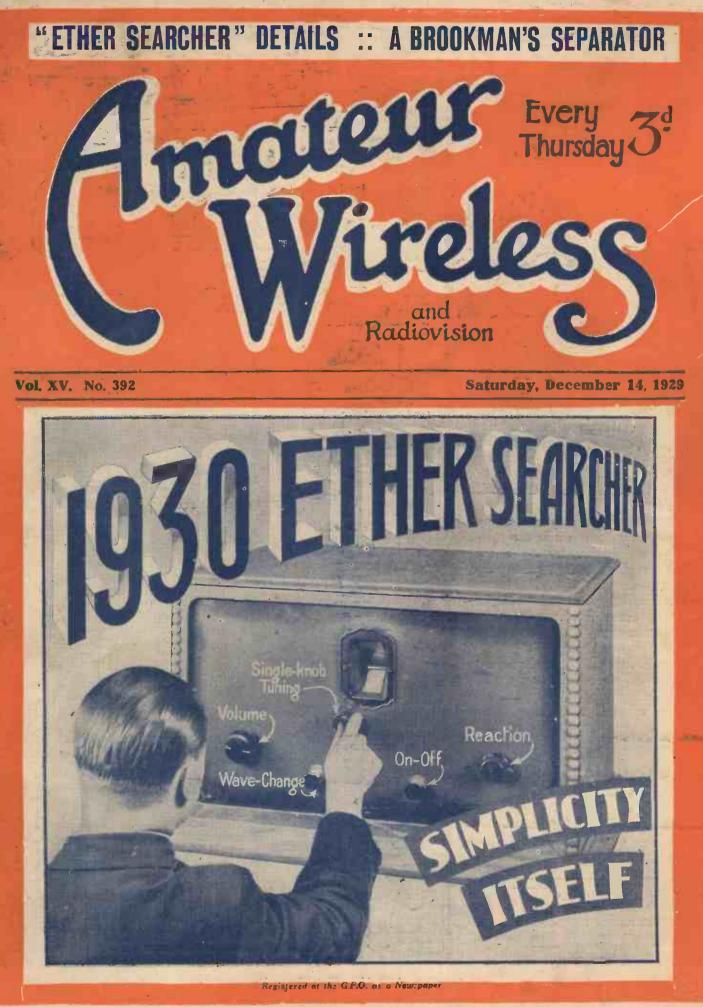
Ail Lissen dealers are stocking this new Lissen triumph-ask for a demonstration.

ISSEN LIMITED WORPLE ROAD, ISLEWORTH, MIDDLESEX. Factories also at Richmond and Edmonton. (Managing Director: THOS. N. COLE.)

iv



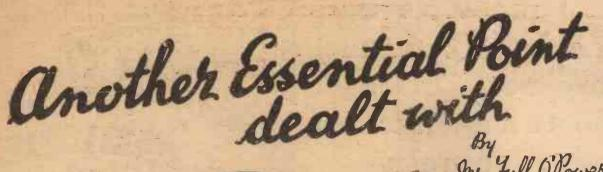
Printed in England. Published by Bernard Jones Publications, Ltd., 58/61 Fetter Lane, London, E.C.4 Sole Agent's for South Africa : CENTRAL NEWS AGENCY, LIMITED. Sole Agents for Australasia : GORDON & GOTCH, LIMITED. Saturday, December 7, 1929 Amateur Wireless, December 14, 1929





Don't Forget to Say That You Saw it in "A.W."

ii



By mr. Full O'Power

THE need for High Tension at high pressure if the best results are to be obtained from modern valves, is not always recognised.

Production from the loud

speaker, be given high

tension at high pressure

to secure really good re

This point is dealt with in Mr. Full O'Power's Booklet "INSIDE KNOWLEDGE"

(on the correct use of Radio Batteries), a Free Copy of which may be obtained from your dealer, or direct from Slemens Brothers & Co. Ltd., Woolwich, S.E.18.

24

1B

PRICES : POPULAR TYPE No. 1200. 60 votts 8/-No. 1202. 100 volts 13/-POWER TYPE No. 1204. Power 60 volts 13/6 No. 1206. Power 100 volts 22/6 GRID BIAS 0.G.9. 910lts1/6 12

SIEMENS BROTHERS & CO. LTD., WOOLWICH, S.E.18. Telephone : Woolwich 1161.

àB

32

To Ensure Speedy Delivery, Mention "A.W." to Advertisers

56

20

"I received my Eliminator A.C. 16 and had my Set working inside ten minutes with marvellous results. My . . . III is now equal, even better than some All - Mains Sets I have heard."

The above is an extract from a letter which has reached us, and is typical of many we are receiving daily from delighted users of our New Super H.T. Battery Eliminator Model A.C. 16.

Model A.C. 16 for Alternating Current. Pro-vides three tappings, two fixed of 120 and 150 volts respectively, and one variable of 0/100 volts.

This is the finest H.T. Unit yet produced at the price, and is sult-able for any set from one to five valves, and specially caters for sets using Screen, grid, Detector, and Pentode Valves. It is also ideal for use with any Portable Set when used in the home. It is yours for



(less than the cost of an H.T. battery). The balance you pay in nine monthly easy instalments.

CASH PRICE £4:10:0

There is no hum or motor-boating, and maximum safety in use is ensured.



OUTPUT : 150 volts at 25 m/A Get your High Tension supply from the Mains

Using this "ATLAS" Eliminator you can get all the High Tension you require for your Set from the mains—constantly powerful and at practically no cost.

All you have to do is to connect it to a lamp socket or wall plug, attach the ter-minals to the set in the same way as a Battery, and switch on.

Imagine what it means to you to have this everlasting H.T. Unit-never runs dry and never needs renewing. Compare the cost of H.T. Batteries—using them you from 50s. to 16 per annum, and tolerating anything but the best from your Set.

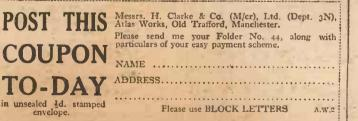
Whatever your needs are, there is a Model in the "Atlas" Range to meet them. Cur new Folder No. 44 gives full details.

"ATLAS" H.T. Units can be obtained from any Wireless Dealer.





are British to the last screw and are fully covered for twelve months by the "ATLAS" Guarantee.




Please Mention "A.W." When Corresponding with Advertiser's

970

2/3 each.





BROMLEY

5'- each.

GRAHA

The New "MICRO-FICLENT" Condenser using Bakelite as a dielectric. Robust in construction, and ideal for portable sets. Can be mounted for either entrum or ordinary dial control. .0005 4/6t. .0003 4/3t.

4'6

No wonder we've

sold millions |

The "MULTIWAVE" H.F. CHOKE designed for modern values. By employing solenoid wind-ing followed by sectional windings, high impedance windings, high impedance is obtained with low D.C. resistance. Also very effec-tive for use in H.F. stopper or filter circuits. With Basa.

KENT

scientific Scientific Instrument

971



They all place Polar behind their panels

When it is a question of efficiency and economy there is no condenser more worthy of being placed behind your panel than the Polar No. 3.

Prices : .0005 5/9 .00035 5/7 .0003 5/6 without dial

Polar

No. 3

It is highly efficient on normal and ultra short-wave reception. It is low in price and it economises on space because its overall size is only $3\frac{1}{2}$ in. wide when fully open and $2\frac{1}{4}$ in. deep behind panel. One hole fixing.

Constructed entirely of chemically cleaned hard brass. Perfect electrical contact at all points. Smooth yet precise action. Robustly built throughout.

Note: Knob-dial, or dial as illustrated which matches that used on Polar "Ideal," 1]- extra

YOU WILL BE PLEASED WITH POLAR BEHIND YOUR PANEL

WINGROVE & ROGERS Ltd., 188-9 Strand, London, W.C.2 Polar Works: MILL LANE, OLD SWAN, LIVERPOOL



Get a copy of the Polar

Catalogue (A)

THE WONDERFUL NEW GOLDEN P.R. VALVE

By a special process employing an extremely rare element in minute and precise quantities, in the coating of our Golden Series, we have been able to turn out a valve of extraordinary efficiency.

ABNORMAL SELECTIVITY and VOLUME

Although the L.T. Filament consumption has been kept more or less to our standard to secure robustness, the emission has been increased BY OVER 50 PER CENT. For selectivity and volume, we believe a better valve cannot be obtained anywhere with such a low consumption of H.T. and L.T. The glass bulbs are of a distinctive golden colour and each valve has a golden guarantee band.

INSIST ON THE GOLDEN P.R. Ask your Trader for a Golden P.R. Valve, and do not be put off with any other. You will be positively amazed at the greatly increased efficiency of your set. Remember, insist on the Golden P.R.

LIST OF P.R. SUPER GOLDEN SERIES.						
1/G	Туре	Fil. volts.	Amp.	Imp. ohms.	Amp. fac.	
40	GPR 2 GPR 3	2 2 2	.095	24,000 12,000	9	H.F. Det. L.F.
EACH Post 4d.	GPR 4 GPR 9 GPR 10	2 3.5-4 3.5-4	095 .09 .09	40,000 22,000 10,000		R.C. H.F. Det. L.F.
POWER	GPR 11 GPR 17	3.5-4	.09	44,000 20,000	41	R.C. H.F. Det
F AOH Post 4d.	GPR 18 GPR 19	5-6 5-6	.14	11,000 75,000		L.F. R.C.
SUPER- POWER	GPR 20 GPR 40	2	.15	6,000 6,000		Power
12/6 EAOH	GPR 60	6	.15	6,000		11
Post 4d.	GPR 120	2	.3	3,000	4.5	Super
Screened Grid 15/- Lach	GPR 140	4	.2	3,503	4.5	99
Post 4d.		2	.2	220,000	150	\$.G.
2 Valves or more sent POST FREE. Matched Valves 1/- extra per se						

OR GET YOUR MONEY BACK Each valve has attached to it a written guarantee covering 7 months. In the event of the valve losing emission or becoming index the terms of the guarantee. If not fully satisfied that the valves received are equal to any they should be returned within a week, full refund will be made by return of post. Sent C.O.D. if desired. Ask your dealer for them. Accept no other. Matched Valves 1/- extra per set.

GET PERFECT RESULTS





£

ie,

7 J.

. .

972

LOCKED for SAFETY! LOCKED for RIGIDITY! LOCKED for LONG LIFE!

-INTERLOCKED

Individual movement of the elements is impossible in the NEW Cossor Screened Grid. They are rigidly locked in position, definitely eliminating all risk of internal short circuit. And because they are braced to a girderlike rigidity they are proof against even the hardest blow. As a result the NEW Cossor has an exceptionally long life. Nothing short of complete destruction can mar its extraordinary sensitivity and range. Demand the NEW Cossor for your Screened Grid Receiver. No other make has Interlocked Construction.

The <u>NEW</u> COSSOT

Screened Grid

2-volt type now available. The New Cossor 220 S.G. (2 volts, '2 amp.) Max. Anode Volts 150, Impedance 200,000, Amplification Factor 22/6

Cossor 4 and 6 volt Screened Grid Valves are also available with similar characteristics at the same price.


A. C. Cossor Ltd., Highbury Grove, London, N.S.

Valve

(A)

2757

Advertisers Appreciate Mention of "A.W." with Your Order



Our Friend "R.P."-An Organ O.B.-and Another-A U.S. Compliment-Radio from the Jungle—That Broadcast English !

Our Friend "R.P."-Some of our readers have been complaining recently about the programmes which our Continental friend Radio Paris has been putting out. It is interesting to note that a prominent British record firm, The Decca Record Co., Ltd., has now arranged for a series of weekly recitals to be given on Sundays from Radio Paris. Each of these recitals will last for about half an hour and will consist of varied popular music and dance In view of the present music. "dull Sunday" campaign of the B.B.C. it is to be hoped that other well-received foreigners will make an effort to give England something worth listening to on the weekly day of rest.

An Organ O.B.—The outside broadcast department of the B.B.C. is being called upon to work overtime these days ! For instance, in a play shortly to be broadcast from London and 5GB, there occurs a

certain amount of organ music. Despite the fact that in one of the Savoy Hill studios there is a powerful electric organ, an outside broadcast is to be made from the famous church of St. Mary-le-Bow. There

is, of course, a convenient line that services and the famous Bow bells, are often broadcast.

and Another-A further outside broadcast which will take some doing is that of a tour through a newspaper office, to be broadcast on December 16. The layout of the microphones for this event has already been arranged, and the already been arranged, and the already been arranged. wiring plan looks like a spider's web! The editor's room, the news room, the composing department, the foundry, and the machine room, are included in the microphone tour. Listeners should now have a good opportunity of knowing what the noises of Fleet Street are like, . and the AMATEUR WIRELESS man writes with feeling !



A striking impression of a giant German "sender "-Muenster, on 234 metres. Listen for him to-night-his power is 3 kilowatts.

A U.S. Compliment—A gigantic compliment was paid to England during the recently - celebrated Thanksgiving Day. Last year American gramophone engineers came to this country and made re-

PRINCIPAL CONTENTS	PAGE
Current Topics	973
The "Stenode Radiostat "	.974
The "Brookman's Separator"	975
Advertising " On the Air "	977
On Your Wavelength	
Listen to the Two B.P.'s	985
How Much Will Your Detector Stand?	986
Hints on Using "Everybody's 3"	989
Amateur Experiments with Photo Cells	1990
Without Fear or Favour	991
The "1930 Ether Searcher"	
The Modern Radio-Sleuth	998
My Wireless Den	1000
The Gentle Art of Wiring	1002
"A.W." Tests of Apparatus	1008
21	~~~~

20000 Danananananananan

cords of performances by famous bands such as the Irish and Scots Guards and R.A.F. On Thanksgiving Day a two hours' programme of these records was broadcast from one end of America to the other over a chain of nearly forty stations.

Radio from the Jungle-Shortwave messages transmitted for the British explorer, Major C. Court-Treatt, from a portable Marconi equipment in the wilds of Sudan, have been received as far afield as the United States. Pitching their camps in Western Sudan, the explorers were able to maintain communication with Sudan Government wireless stations throughout their twelve months' travels in the jungle, where they were making a British instructional film. They were in regular touch with London and their transmissions, on a wavelength of 30 metres, were heard at a distance of more than 5,000 miles in Detroit, Michigan, and Boston (Massachusetts). And they used a hand

generator ! That Broadcast English !--Some

pungent and forceful remarks have been made to an AMATEUR WIRELESS correspondent by Madame Sandra,

the well-known singer, who is an experienced broadcaster. She says: "We are not taught to speak on the vowels, slurring them and fastening the emphasis on the hard consonants; and also we throw the accent back to the end of each word so that words become like wriggling tadpoles, all head and a long, indefinite tail.

"The fault is that we gabble our words and are encouraged to do this at school. I am convinced that if we want to become clearer speakers we must either do less reading or read aloud. We cannot speak at the rate we read and as we try to do so, the result is just gabble, with the tongue tripping up over the task of joining sense and sound.

T is generally as-sumed that in order properly to receive broadcast speech and music, the tuning circuits must be so proportioned that a band of frequencies is received. This is because existing theories recognise the presence of side frequencies in addition to the carrier or central frequency.

Thus, if the carrier frequency is of 1,000,000 cycles, the corresponding wavelength being 300 metres, and a pure note of 1,000 cycles is produced before the microphone, the carrier is modulated and two side waves One would appear. have the frequency of

1,001,000 cycles and the other 999,000 cycles. When speech or music is being broadcast, the audio frequencies may range from, say, 20 to 10,000 cycles, and therefore the receiver should pass a band of frequencies to include this range.

We know that then the tuning is too sharp-as for example, when an amount of reaction is being used, the low notes sound proportionally louder than the high ones. Similarly, when there are several tuned circuits, each being of the low-loss type, the higher notes are considerably reduced from their true value.

Side Bands and Quality

Such sharply tuned circuits are said to cut the side bands and are responsible for much bad quality. According to inventions of Dr. James Robinson, however, it is possible to tune very sharply indeed and yet to have perfect quality. Full technical details are not yet available, but I have attended a demonstration and actually handled the apparatus.

The apparatus employed was a portable set, a powerful oscillator and a superheterodyne receiver suitably modified by the inventor. In parallel with the oscillator. of the super-heterodyne was a very small

MEASURING H.F. CURRENTS

T is by no means a simple matter to measure the value of currents oscillating at radio frequencies. The variation of the "skin effect" with different frequencies, for instance, is still an uncertain quantity. In practice, this difficulty can be overcome by using conductors so thin that the skin effect is negligible. On the other hand, this seriously limits the magnitude of the currents which can be so measured.

The photograph shows Dr. Robinson with his Stenode Radiostat An account of the new system of reception, invented by Dr. Robinson, late Chief of Research

> adjustable condenser, having two small plates about I in. in diameter.

> In the illustration above will be seen, on the left, the frame aerial and modified super-heterodyne set, whilst on the right is a cabinet containing a copper box, inside of which is the "Stenode Radiostat" apparatus (stenode means "narrow path" in Greek). First, the oscillator was connected and set to interfere with Brookmans Park and the portable set tuned to Brookmans Park. A loud howl was, of course, heard with the broadcast, and its pitch was lowered to a point where it completely spoiled the reception. Then the superheterodyne was connected and by careful tuning it was possible to receive without a trace of interference. The frequency of the note produced by the oscillator interfering with Brookmans Park was about 200 cycles.

device it was possible to use the super-heterodyne in the ordinary manner and,

The Radio Research Board is at present experimenting with a high-frequency meter for heavy currents consisting, of a column of mercury contained in a glass tube having a capillary extension. The current is passed through the mercury, and the time taken for the latter to expand through a given length of the capillary tube is taken with a stop-watch. The rate of expansion is found to give an accurate measure of the amperage of the current under test. M. B.

LET A.W. SOLVE YOUR PROBLEMS

as one would en the interference beard.

The demonstra was successful, in th it showed that a ver sharply-tuned circuit may be used for the reception of broadcast. Actually, the H.F. circuits of the receiver passed a band of frequencics only about 20' cycles wide. The selectivity extreme was obtained by using a peizo-electric device, but the inventor has devised methods in which no device of this class is used.

It is possible to provide circuits having various degrees of selectivity. Thus, it might be decided that the circuits shall

respond only to frequencies lying within the band 5,000 cycles in width. This degree of selectivity would be of assistance in receiving broadcasts. The inventions are applicable to radio communication of many, They are obviously of value in kinds. television where normally a wide band of frequencies is occupied whilst transmitting.

A Special Set

It should be understood that it is not possible to add a device to an existing setthe receiver must be designed according to the inventions as a whole. The resulting set will, of course, be a little more expensive than normal sets, because of the special apparatus that must be included. I understand that probably two further valves are needed with their circuits. How the operation will be affected remains to be seen. as it is not fair to judge by the behaviour of the special super-heterodyne receiver used in the tests. Further comments must therefore be reserved until such technical details are made available and a first-hand acquaintance with the system may be obtained. The demonstrations are attracting considerable attention and it is to be hoped they will lead to really practical receivers.

A ROME SHORT-WAVER

7ORK on the Rome short-wave broadcasting station is progressing rapidly. The transmitter, installed at Cecchignoletta, at a short distance from the Italian capital, will be capable of radiating a power of some 12 kilowatts in the aerial. It will relay the advertised Rome programmes for the benefit of Italians' resident in the African and other colonies. Although the wavelengths have not been made known officially, it is stated that 25 metres and 80 metres may be the ones adopted.

of the Royal Air Force, for which remarkable claims are made

By upsetting the adjustment of the new

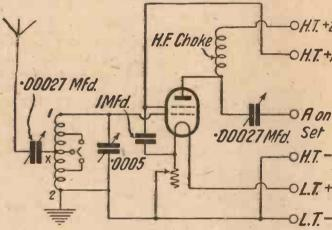
974



DECEMBER 14,

If you are troubled with interference, then you really will get knife-edge tuning by the addition of this unit—all other types of station rejector result in a loss of signal strength. This unit is a Signal Booster as well as a Local-station Rejector

IT is, perhaps, not generally realised that the great advantage nowadays of using a screen-grid valve—or, indeed, of using



The Brookman's

The Brookman's Separator circuit

any high-frequency stage at all—is that it gives sharper tuning. On the broadcast band, at any rate, the increased amplification is not of such great importance as the increased selectivity.

What this means in simple language is that if you are troubled by interference, and your set is a straightforward one, having no high-frequency stage, then you really will get that knife-edged tuning by the addition of a little unit such as this "Brookman's Separator."

This unit is a signal booster as well as a local-station rejector, and the advantage of this is that if you want to cut out Brookmans Park and bring in an infinitely weaker foreigner, then with this unit you have sharper tuning and greater signal strength.

The cost of this unit will meet with your pocket, and were it not so it might be cheaper entirely to rebuild your set and to

include the unit rather than to add it in the +2 manner here described.

A second point is that OH.T.+/ the unit will cover both the medium and the long waves, using some simple form of dual-range coil. Obviously it is no use adding a single-range OH.T.- unit to a dual-range set, because this would mean

disconnecting the H.F. stage when you wànt 5XX or our Con-

tinental friend Radio Paris in place of Brookmans Park or 5GB.

A third and most important point is that the unit should be easily adaptable to almost any kind of straightforward set. The AMATEUR WIRELESS technical staff has been at great pains to devise a means of coupling which shall not raise "snags" when the unit is added to any ordinary set.

The accompanying list of components for this unit and the cost will satisfy you that for cutting out the local station this unit is a winner. Ebonite or bakelite panel, 9 in. by 6 in., and strip, $8\frac{1}{2}$ in. by 2 in. (Becol, Raymond, Trolitax).

eparator

.0005-microfarad variable condenser, with slow-motion movement (J.B., Lissen, Igranic, Dubilier, Ormond).

Dual-range tuner (Bulgin, type A).


7-ohm panel-mounting rheostat (Wearite, Lissen, Igranic, Varley).

Valve holder (W.B., Lissen, Lotus, Benjamin, Igranic).

r-microfarad fixed condenser (Lissen, T.C.C., Dubilier).

High-frequency choke (Lissen, Wearite, Lewcos, Bulgin).

Two pre-set condensers, maximum



The unit is guite simple to build and few parts are required

ď

"THE BROOKMANS SEPARATOR" (Continued from preceding page)


capacity, .00027 microfarad each (Igranic, preset, Formo).

Eight terminals marked: Aerial I, Earth, L.T.+, H.T.-, H.T.+I, H.T.+2, L.T.-, Aerial 2 (Belling-Lee).

Baseboard, 9 in. by 7 in. (Pickett, Raymond).

9 ft. of Systoflex and about $10\frac{1}{2}$ ft. of 20 s.w.g. tinned copper wire (Keystone).

Apart from the cost of the components, there is one further expense to which you should go, and this is only one shilling. It is for the blueprint which has been prepared describing this unit, and is of great value,



because it is full size, shows all the components in their exact positions, and gives all the wiring in a simplified manner. No correspondence is needed; simply ask for blueprint No. 212.

Construction

- The construction is quite straightforward and you should commence by drilling the panel and the terminal strip. The components used are of the one-hole fixing variety, so that there will be only three holes to drill—and don't forget the three holes along the bottom edge of the panel.

You can mark the centres on the back of the panel, all dimensions for the drilling centres being given on the blueprint. Alternatively, you can make use of the blueprint as a template. This is done by attaching the blueprint to the panel (on the reverse side, of course) and punching through the drilling centres where indicated. It is always advisable to make small punchmarks, so that the drill can get started properly and will make clean holes.

The terminal strip should next be drilled, not forgetting that this also is to have three small holes along the bottom edge for fixing.

There are only five components to be mounted on the baseboard, these being the two pre-set condensers, the screen-grid valve holder, 1-microfarad fixed condenser, and high-frequency choke. In a unit of this kind it is not really necessary to use "square" wiring, although this can, of course, be done if desired. For simplicity in the present unit the wiring has been carried out with tinned wire encased in a flexible covering such as Systoflex. This does not make quite such a neat job as the usual square method, but for the beginner, at any rate, it is simpler to carry out. There is one short flex lead to which a socket is attached, connected to the anode of the screen-grid valve.

Operation

And now for operating the unit. There are two things which first must be considered, the valve to use and the H.T. supply.

Any screen-grid valve is suitable 2, 4, or 6 volts, according to the other valves you have in the set. The impedance of a normal screen-grid valve is in the neighbourhood of 250,000 ohms, although valves of different makes vary a little in this respect.

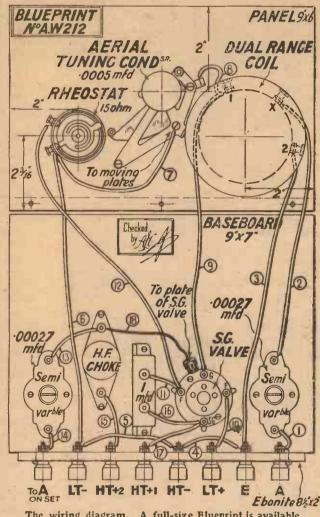
The current consumed by the anode and screengrid circuits is very small, totalling usually not more than 3 milliamps. If your receiver, say a three-valver, is already well within the capabilities of the H.T. battery or mains unit employed, then it will be safe to connect the terminals H.T.I and H.T.2 to the correct tappings on the supply. But if the H.T. supply is already in danger of being overloaded, it might be a wise plan to use a separate battery for the H.T. unit; a single-capacity small 120volt H.T. battery will suffice. An H.T. battery can be used for the stage, even though an eliminator is supplying the rest of the receiver.

There is only one point to note, and that is that in this unit H.T. negative is connected to L.T. negative. This is the normal and correct practice, but just make a check and see that the H.T. and L.T. negative connections of your set are similarly wired before adding the unit. If they are not so

wired, then change the wires over. Connecting up the unit is simplicity itself. Remove the aerial from the aerial terminal on the set and place it on the right-hand aerial terminal of the unit, looking at the terminal strip from the back. Connect the earth lead to the terminal on the unit and join a wire between the lefthand aerial terminal and the aerial terminal on the set. Connect up the L.T. terminals and plug in the H.T.2 tapping to about 120 volts and the H.T.1 to 70-90 volts, according to the value recommended by the makers for the screening grid.

Place a screen-grid valve in the socket, turn the rheostat full on (that is, clockwise), and pull out the coil switch so that the unit is working on the medium waves.

During a preliminary test the two pre-



The wiring diagram. A full-size Blueprint is available, price 1/-

> set condensers should be screwed right in, but when you have got the hang of the controls a little you can greatly improve selectivity by individual adjustment of each. Also try experimenting with the voltage supply to the H.T.r tapping. At first a little difficulty may be found, particularly by those unaccustomed to working an H.F. valve, in tuning the unit and the receiver simultaneously. A little practice will soon overcome this snag. The tuning of the condenser on the unit will not be very sharp unless the knob of the righthand pre-set condenser (looking from the back) is slacked right off.

DECEMBER 14, 1929

MY IMPRESSIONS OF AMERICAN BROADCASTING-II

ADVERTISING, "ON THE

Lessons from American Broadcasting

A S is well known, there is no wireless licence in the States, the main revenue of the broadcasting stations being obtained by selling "time"; and I am informed that at least the N.B.C. group, which was the only one I visited, is on a paying basis. The time is sold to different commercial organisations, and the only advertising that is per-

mitted is a mere statement at the beginning and end of the programme of the name of the firm supplying the programme. I doubt if the total time taken in giving out any remarks about the advertiser occupy more than twenty seconds. It has been found that any more advertising than this does not pay because the broadcasting station has to sell its time at a high price, and just as in newspaper advertising the highest price is paid to the journal with the greatest circulation, the endeavour is made to hold the largest public, which could not be done if the advertising was boring.

The Effort to Please

This attempt to hold the largest public has a big effect on the production of programmes, and it is absolutely essential to keep them up to a very high entertainment standard. The general practice is for the broadcasting company to provide the programme for the advertiser and I understand that very often the advertiser and his entire family listen in the studio. I saw special seats railed off for this purpose in

several studios. In certain cases bands are provided by the advertiser, but I think that usually the broadcasting people select the programmes.

While listening, at no time was I annoyed by the advertising, as one is on a Friday night when listening to the B.B.C.'s literary advertising.

There are at the present moment, forty clear wavelength channels in the United States. I am not quite sure whether these channels are all full, but a clear channel means that a station



977

The WGY Studios are situated in this building

allotted that wavelength can broadcast at any time. The other channels are divided into time between different stations, and two stations on the same channel, provided the distance between them is great enough, are allowed to broadcast at the same time.

A good many of the smaller stations are not too scrupulous (as are the important stations) in the matter of advertising, and one finds peculiarly atrocious advertising being done under disguise of health talks and such like titles. One Sunday morning, sandwiched in between a sermon and an organ recital from a cathedral, I found a New York station reading testimonials for some quack cure-all and this reading of the testimonial punctuated with many statements as to where the cure-all could be bought, lasted for three-quarters of an hour, but this sort of thing reduces the value of the station as a holder of the public to such a small point that it kills itself very quickly, and I am told that if the Radio Control Board actually heard such a bad case as the one I have mentioned, they would take serious action.

AIR	99
By CAPT.	
ROUND	

There are at the moment eight 50-k.w. stations working in the United States and altogether fourteen licensed, the remaining six being nearly ready for action. Two of the eight stations have experimental licences permitting them to go up to 100 k.w. on occasions. KDKA and WGY are these two stations, and I found that their

engineers were not thinking small. The roo k.w. is actually in existence and this is roo k.w. to the aerial and not overall power. Figures of 500 k.w. are already planned and I heard one group of engineers discussing how 5,000 k.w. to the aerial could be best obtained.

Progress Essential

The spirit of both the commercial and the engineering people of broadcasting is that at all costs they have got to maintain the public interest and only by rapid development can they do this. The general idea seems to be to cover the United States with a vast chain of giant stations, practically all of which could be received at any place.

The main object in the rapid development of broadcasting (of which the advertising is merely the means of obtaining the money) is that of promoting the great radio trade in the States. Interest must be kept up so that this trade can be maintained and increased, and with the advancement in transmission, and increased power and number of stations,

the receiving art has

also had to advance

very rapidly. America has had its troubles

similar to our Brook-

mans Park troubles and the interference

with the local man,

but staffs of engineers are kept and sent

out into the districts

when big stations are opened up, to instruct

everyone who complains how to get over

their troubles; generally speaking, attacks

have ceased, because

the American public

recognises the big thing

that is being given to it.

(Continued overleaf)

A WEEK-DAY PROGRAMME FROM	
A WEEK-DAY PROGRAMME FROM	A SUNDAY PROGRAMME FROM
WEAF	WABC
6.45-7.00-7.20-7.45 a.m. Exercises.	S.oo a.m. Church heroes, religious service.
8.00 a.m. Children's programme.	9.00 a.m. Church heroes, religious service.
8.15 a.m. Morning devotions; Cheerio.	10.00 a.m. Children's hour.
9.00 a.m. Milt Coleman, sones.	11.00 a.m. West End Presbyterian Church.
9.15 a.m. Melodies; Classic Trio.	13.00 m. West End Presbyterian Church.
10.30 a.m. Refrigeration period, Mary Norris.	13.00 m. Jewish day programme.
11.00 a.m. Little Maids Trio.	13.00 m. Herbert's Entertainers.
11.15 a.m. Radio Household Institute.	20.00 m. Herbert's Entertainers.
12.00 noon Aviation weather; Twelve o'Clock Trio.	20.00 m. Herbert's Entertainers.
12.45 p.m. Palais d'Or Orchestra.	30.00 p.m. Herbert's Entertainers.
1.15 p.m. Chicago-Philadelphia world series	30.00 p.m. McKesslon Robbins's news reel.
game.	50.00 p.m. McKesslon Robbins's news reel.
4.15 p.m. Sky Sketches.	50.00 p.m. McKesslon Robbins's news reel.
4.45 p.m. Bok Fallon's Orchestra.	50.00 p.m. McKesslon Robbins's news reel.
5.30 p.m. Lady Next Door.	50.00 p.m. J. T. Scalers.
5.35 p.m. Summary of programmes.	63.90 m. I. T. Scalers.
6.00 p.m. Black and Gold Room Orchestra.	63.90 m. French Trio.
7.00 p.m. Buck and Wing, vaudeville team.	7.45 p.m. "World's Business," Dr. Julius Klein.
7.30 p.m. Piano Twins.	80.00 p.m. King's Sonatrons.
7.45 p.m. Back of the News in Washington,	80.00 m. Ming's Sonatrons.
William Hard.	90.00 m. Majestic Air Theatre.
8.00 p.m. Voice of Firestone.	Nights,
8.30 p.m. A. and P. Gypsies, sextet; orchestra.	10.30 p.m. Around the Samovar,
0.30 p.m. General Motors Family Party.	11.00 p.m. "Back Home," hour,
10.30 p.m. Floyd Gibbons, Headline Hunter.	12.00 md. Correct time.
11.00 p.m. New Yorker Orchestra.	12.01 a.m. Brokenshire's Coral Islanders.
12.00 mdt. Ted Florito's Orchestra.	12.30 a.m. Choral Reverie

A study of these typical American programmes will show to what extent advertising forms a part Amateur Wireless

Capt. Round's Impressions of American Broadcasting (Continued from preceding page)

My general impressions of wireless in the United States and Canada can be summarised as follows:

Conditions over there, except for about three months of the year when atmospherics are very bad, are definitely better by a long way than over here.

Uniformity of language all over the country is a great aid to the interest in the game.

One Wavelength Range

The absence of two ranges of wavelengths and the almost standard characteristic of the power supply have rendered possible standardisation of receivers and consequently much cheaper production.

The fierce development at the transmitting end, in which one might almost say there is something new every day, has maintained the interest of the people and reacted on the trade in giving them sales and profits, and this, of course, must react back on the transmitting side, again, to urge the companies concerned and which are, of course, allied to the trade, to still greater development.

We are sadly handicapped in England on some of the technical points, and in addition are terribly handicapped by one thing which I think is the cause of a lot of trouble—that is, that there is nothing like enough money being spent on actual broadcasting. Programmes are not numerous enough, stations do not work at all times during the day, and the growth on the engineering side is far too slow. One can imagine the fillip that radio would have had in England this year, if, instead of Brookmans Park alone being started upa change which has really only affected a comparatively small number of people the remainder of the chain at Manchester, Glasgow, Cardiff (or wherever the additional stations are supposed to be) had got going. Instead of being limited to London and 5GB, plus a variety of second-rate continental stations, we should then have had conditions in miniature like those prevailing in the States.

Advertising and Finance

By reason of the basis on which the B.B.C. is formed, the finances obtained from licerice fees is nothing like sufficient, and I am sure it would only require a visit of some of our Commissioners to the United States and a few days listening over there, to convince them that the addition of advertising to the already existing source of revenue from licences, would not be in the slightest degree objectionable, although of course it is problematical how much this advertising revenue would be at first.

Of course, one can foresee strenuous opposition from existing advertising media, but I think such opposition would be very short-sighted, as no broadcast advertising can be detailed advertising, otherwise it defeats its own object. Consequently, detailed advertising could still be done in the usual way.

Short-wave Transmissions

Americans asked me many times why we do not concentrate much more on the short waves. They expressed great interest in 5SW and asked why the programmes could not be more continuous, and on two or three wavelengths, so that there was more reliability in the reception. I pointed out the difficulty, that our broadcasting corporation had not really the right to spend licence money on broadcasting outside Great Britain, and I bewailed the fact that America with her short-wave stations, and Holland and Germany with their shortwave stations, could be doing world advertising while we were not in it. Of course, the reply came from the Americans, why not advertise through 5SW your British goods.and make the station pay that way? This suggestion is not new, but there is a definite prejudice in this country against advertising, which prejudice I am sure is all wrong after my observations in America.

The talk over here, of course, has been Empire broadcasting; but I do think that the localising of our short-wave broadcasting to the Empire is all wrong. Britain depends on selling her goods all over the world, and we should broaden our ideas and build our stations to put the British position before the world.

At the Thalerhof aerodrome, in the neighbourhood of Graz (Austria), a new transmitting and receiving station has been installed for the supply of weather forecasts to aeroplanes working on the main Continental air routes. Short waves from 30 to 70 metres are used for this purpose.

So soon as the new Rome high-power station has been officially brought into operation the Italian broadcasting authorities will put in hand the construction of the stations destined to Trieste and Palermo. It is also proposed to install a broadcasting transmitter in the neighbourhood of Florence.

MR. FLEX HAS A WEAKNESS FOR SURPRISE ITEMS-



-BUT PREFERS THE BROADCAST VARIETY.



20

IQ

NICORE

T

NICORE 11

PEL

OLIVER

For

٤. Tetavel

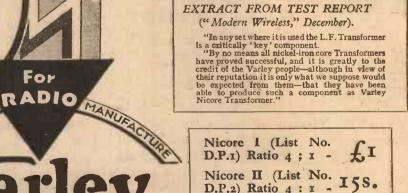


An amplification curve of almost 80-and a frequency response curve practically uniform over the whole audible frequency range-that's the story told by the National Physical Laboratory curve—the story of a really good L.F. Intervalve Transformer—the VARLEY Nicore I.

And this story is practically as true in the case of Nicore II-almost the same constant amplification over the whole range of musical frequenciesresults infinitely better than many higher priced transformers of other makes.

The use of a nickel iron alloy core coupled with long and varied experience in the winding of Transformer Coils enables VARLEY to produce Transformers of exceptional performance.

Remember that more than 30 years' research is behind a VARLEY product. That's why quality is assured when you specify VARLEY.



Write for Section D of the Varley Catalogue.

D.P.2) Ratio 4 : I -

Advertisement of Oliver Pell Control Ltd., Kingstway House, 103 Kingstway, London, W.C.2. Telephone : Holborn 5303

Advertisers Appreciate Mention of "A.W." with Your Order

DECEMBER 14, 1923

DUBILIER

DURABIL


DUBILIER

MANSBRIDGE

CONDENSER

I.OUF

PAPER CONDENSERS



COLVERN COMPONENTS IN THE 1930 ETHER SEARCHER



One Colvern **Drilled** Aluminium Chassis 15" × 10".



One Colvern Drilled Aluminium Screen Price (with Chassis as above) 8/6 pr.

three

To ensure the re-

sults the design-ers of the season's master circuit meant you to get from them, make sure you get the specified Colvern components when you assemble

your kit.

Dual Range Coils, Type R2R Rotor 60 Price 8/6

Two Colvern

 PAPER CONDENSERS

 .01
 to.
 a.c.
 ach 2/3.

 .125
 and 3
 ...
 each 2/3.

 .25
 and 3
 ...
 each 2/5.

 .4
 and -5
 ...
 each 2/5.

 .10
 cach 2/6
 2.0 each 3/6.
 Prices of higher values on application.
 MICA CONDENSER **Type 610** .00005 to .0009 2/6 ...

3/-

3/6

...

...

.001 to .006

.007 to .009





Type B775

Intermediate capacities at proportionate prices

. 8/6

BC 2441F

.01 • 4/- .1

If unobtainable from your dealer, write direct to us, giving his name and address,



Free for the asking—"A Bit about a Battery." There's a copy for you at your dealers. Jor you at your dealers.



Adut. of Colvern Ltd., Mawney's Road, Romford.

You will Help Yourself and Help Us by Mentioning "A.W." to Advertisers

DECEMBER 14, 1929

RADIOGRAND

TELSEN

981

Amateur Wireless

GENTLEMEN OF THE JURY

THE FIRM'S CLAIM OF "MELODY OUT OF THE MEDLEY" IS MORE THAN JUSTIFIED

and Gentlemen I would urge you and your friends to always use Telsen Transformers in preference to others if you desire to obtain the utmost performance and the acme of perfection. In my opinion I consider their claim justified—so writes an enthusiastic user of Telsen Transformers. Fit Telsen Transformers now and avoid those costly errors of judgment.

A GOOD JUDGE ALWAYS FITS TELSEN TRANSFORMERS

ER

ELECTRIC CO., LTD., MILLER STREET, BIRMINGHAM

TRANSFORM

Don't Forget to Say That You Saw it in "A.W."



Adut. of The General Electric Co., Ltd., Magnet House, Kingsway, London, W.C.2.

You will Help Yourself and Help Us by Mentioning "A.W." to Advertisers

\$82

983

On Your Wavelenen!

"A.W." Leads Again

WAS one of those who were privileged to attend the demonstration of the new Stenode Radiostat method of reception. I have known for some time something about the system, but as I was pledged to secrecy I could say nothing about it. Readers may, however, have noticed that a week or two ago I suggested in a "Wavelength" paragraph that a solution of the overcrowding problem in the ether might be found before long by a method which would revolutionise some of our ideas about wireless. AMATEUR WIRELESS, therefore, can claim, as has so often been the case in the past, to have given its readers the first hint that a new invention of vital importance was nearing perfection.

What Does It Mean?

Readers will grasp at once just what the coming of this new system may mean to wireless. On the medium-wave broadcast band, for instance, there are only about a hundred individual channels available, for a 9- or 10-kilocycle separation between stations is regarded as the minimum. If Stenode reception is adopted the number of individual channels might become 5,000 or more. This means that every existing station and every station likely to be built within the next fifty years can have a wavelength of its own and that it can broadcast as hard as it likes without any fear of causing interference with anybody else. The system is also applicable to commercial telephony and telegraphy. It would enable thousands of words a minute to be telegraphed over a single cable. It may make telephoning to the other side of the world almost as cheap as putting through a call from London to York. One of the most pressing problems of television may also be solved, for the Stenode method may provide a means of dealing with one of the greatest difficulties of the present moment-that of the wide channel required for the transmission of large images. The Stenode method of reception should be watched with interest.

Do You Hear America?

Are readers having any success in picking up American stations on the mediumwave band? I cannot say that I have tried very often myself, though on one or two nights when conditions have been exceptionally good for the reception of Continental stations I have tried for WGY and some of the other transatlantic giants. From them I have heard up to date either nothing at all or sometimes just faint sounds and nothing more. It is rather curious that when distant European stations are coming in so well one should not be able to hear something of the big Americans. In former years a good European night nearly always meant that one could pick up America. This winter it does not seem to mean anything of the kind. Transatlantic reception was, if I remember aright, at its best towards the end of 1923, but in all other winters until the present one I have heard a fair number of American stations at times.

What is the Reason?

I suppose that there must be some explanation of this rather curious business, though, personally, I cannot understand it. Possibly the sun-spots which are playing such havoc with short-wave reception are also having an adverse influence upon the medium waves at long ranges. Or, again, it may be that I have just been unlucky in my nights and that others have heard U.S.A. stations quite well. Readers' experiences in transatlantic reception this autumn and winter would be most interesting.

Europe Hears B.P.

If American stations are not getting across to this country, the big transmitter at Brookmans Park is making its voice heard all over the Continent. In fact, in many localities he seems to have ousted 5XX for pride of place amongst the British stations. As is so often the case with high-power transmissions, he has a rather considerable fading area, so that reception is often better at long than at medium ranges. Reports reach me that he is very well heard in the South of France, in Switzerland, in Italy, in many parts of Germany, and in Scandinavia. It seems, though, that he fades badly in some of the nearer Continental countries, such as Holland, Belgium, and northern France. One of the mysteries amongst high-power stations has always been Langenberg, who has never been really well received in this country except for brief periods. When the station first opened he was using about 25 kilowatts, and the fading produced over here was simply astonishing, the signal rising to enormous strength and falling away to nothing after a few moments. His rating is now 13 kilowatts, but he comes through with nothing like the strength or steadiness of much less powerful stations on the Continent. He is seldom, for example, so good as Breslau or Milan and never so strong as Toulouse, Nurnberg, or Budapest when the last station is at its best.

A Tip Worth Trying

If you use anode-bend detection and possess or can beg, borrow, or steal a milliammeter reading from 0 to 2 or 0 to 3,

try the experiment of wiring the instrument into the output circuit of your detector valve. The normal reading when no transmission is coming through may be about half a milliampere, but just watch the needle whilst you tune in a fairly strong transmission. You will see that as you approach resonance the reading increases, the amount of the increase depending upon the strength of the transmission. Some idea of the terrific strength of Brookmans Park at fifteen miles can be gained from the behaviour of the milliammeter in my set if I tune him in to full strength. If I apply so much grid bias that the normal detector current is only .2 milliampere, Brookmans Park when tuned in causes more current to flow than the instrument can record ! A pretty powerful transmission like Nurnberg, which gives full loud-speaker strength without any use of reaction, would raise the reading from .2 to about .4 milliampere.

Another Use

The milliammeter in this position, besides being very helpful when one has to keep several tuned circuits in resonance, has also another use. The anode-bend detector, though it may deal with much more powerful incoming signals than the grid-leak-andcondenser rectifier, can be overloaded, and whenever overloading occurs pretty bad distortion is produced. Overloading by the detector means mutilation of wave forms, and these mutilations are passed on to the note-mags., by which they are amplified and made infinitely worse. If, therefore, we are in search of quality, the first thing that we should do is to make quite sure that our rectification is beyond blame. When you tune in a powerful transmission, watch the milliammeter in the circuit of the rectifying valve. You will find that the current recorded can be increased quite considerably by bringing the tuned circuits nearer and nearer to resonance without causing any wobble on the part of the needle. When a certain point is passed the needle begins to make little jumps as sibilant sounds in speech or loud passages or very deep notes in music come through. These little kicks show that the detector is being overloaded. For good reproduction you must use a volume control or detune until it remains absolutely steady at all times.

Dealing with Powerful Signals

In the past it has been customary to apply 100 volts or so to the plate of an anode-bend detector, adjusting the grid bias so as to bring the working point to somewhere about the top of the lower ...

...

On Your Wavelength! (continued)

bend. For dealing with high-power transmissions at short range a plate voltage of this kind may be found insufficient to avoid overloading. Myself, I find it advisable to use about 150 volts on the plate of the detector with a very considerable amount of grid bias. This allows quite powerful signals to be handled without a sign of overloading, and very much improves reception from stations such as the new 2LO and 5GB. Actually, increasing the detector voltage to this amount simplifies the construction of receiving sets containing screen-grid and pentode valves. One no longer requires three high-tension positive leads. Two fill the bill, one at 150 volts for the plates of all valves and one at 75 volts for the screen of the H.F. amplifièr.

...

Value Coupling

Apart from its use as an output "filter," the low-frequency choke seems to have achieved a certain amount of unpopularity recently. Chokes have improved in design as well as transformers, though the former do not give the voltage amplification and "kick" of the latter. Thanks to the improved characteristics of the special R.C. valves, resistance-capacity amplification retains quite a large amount of "support." The festive season fast approaches, and the radio gramophone becomes quite as important a provider of music as the radio proper, especially at parties and dances. This focuses attention particularly on the low-frequency side of receivers.

This Year's "Nap"

The ordinary couple of stages of amplification may not give sufficient "binge" from a gramophone pick-up to fill a large room full of chattering people. It may therefore be worth while to modify slightly the low-frequency amplifier in order to obtain more volume without undue distortion or blasting. In the case of an amplifier with an output-choke circuit, it is quite a simple and inexpensive expedient to "hitch on" an additional output valve of greater power. The existing out-put choke and condenser will form the actual coupling between the old output valve and the new one, and the only additional components required will be a grid leak (say, . I), a new valve holder, a superpower valve, and extra grid bias. If the job" is to be quite a temporary affair, the extra amplification stage may be wired up on a breadboard and the loud-speaker actually put in series with the valve and the H.T. supply, after taking note that it is connected the right way round for preventing demagnetisation. Better still, an additional choke and output condenser may be included for this extra amplification stage, thus securing full safety against burn-outs, demagnetisation, and possible electric shock

when lighting mains are used for H.T. current.

The Ideal

I think the ideal combination for radiogramophone amplification is a three-stage. amplifier, with push-pull output stage. The detector, of the anode-bend variety, would be coupled in the R.C. fashion to the first L.F. valve, in the grid circuit of which would be a volume-control potentiometer The first L.F. valve would be resistance coupled to the primary of a push-pull input transformer. This pushpull stage, with its two output valves, could have either an output transformer or a specially tapped output choke. Theoretically speaking, there should be no direct current going through a loud-speaker directly connected to push-pull outputchoke tappings, but for purposes of insulation, particularly when the house mains are used, it is desirable to include the usual output condensers of 2 microfarads or so in each "leg."

Is the Prague Plan Doomed?

From the very outset it was clear that the Prague Plan could exist only if everyone concerned abided strictly not merely by the spirit, but also by the letter, of the agreement reached last spring. My own belief is that if all countries had honestly endeavoured to compel their stations to work on their assigned wavelengths we should now be knowing such a peace in the ether as we have never experienced since the days when all Europe began to broadcast. Unluckily, two things are happening which are likely to upset the working of the plan. The first is the wavelength wandering to which I have referred before, and which seems to be on the increase. In some countries the authorities appear to be doing little or nothing to check it. The other thing is the battle of the kilowatts, which is now developing on much the same lines as the old nightmare race in armaments. Broadcasting has now become so important that it seems to me that the League of Nations might very well take a hand in the matter, for here is a business that should be well within its scope.

A Wonderful Set

I spent the evening recently with a friend who has just installed one of the most remarkable sets that I have yet come across. He wanted something that would



enable him to bring in practically everything that was going and gave a skilled designer pretty well carte blanche in the matter of cost. The result is a wonderful seven-valve super-heterodyne, which certainly does deliver the goods in a way that I would hardly have believed. I cannot tell you exactly what the cost of this set was, but I know that it ran a good long way into three figures. But it is certainly not a receiver for the man in the street, for it has about a dozen controls, each of which really does something. When you have a super-het. plus a wavetrap plus loose coupling you really can get something in the way of selectivity. I should. hardly have thought it possible to bring in Stuttgart with Brookmans Park in full swing at a range of a dozen miles, but the feat was performed before my wondering eyes.

My objection to the majority of superhets. is that they have a tendency to bring in a good deal of mush and other background noises. This particular one, however, is quite free from any such drawbacks and the quality is astonishing. It can be used not only upon the mediumand long-wave bands, but also for shortwave reception, and here it is just as good. Altogether the kind of receiving equipment that makes one's mouth water-

Artificial Atmospherics

Besides those which Nature provides, there are many forms of "atmospherics" for which man is responsible. Flashing signs, vacuum cleaners, trams, electric trains, and generating plants may all be responsible, whilst every short-wave man who lives near a main road has had bitter experience of what the magnetos of some cars and motor-cycles can do. In many cases a filter condenser in the apparatus. which is causing the trouble is all that is needed to bring peace, and, no doubt, we shall in time have a regulation which will forbid the use of machinery that is capable of broadcasting crackles and fizzes. There are, however, other sources of noisiness which affect those particularly who use eliminators or all-from-the-mains receiving sets. Recent experiments have shown that a defective electric-light bulb' or one that is not quite tight in its socket may cause quite an outburst of noisiness from the set. Other similar crackle-producers are defective switches and faulty connections to radiators, and so on. In some houses where the wiring has not been renewed for many years the insulation resistance may be surprisingly poor owing to deterioration of the materials covering the leads. It is a good plan if you find that your apparatus is noisy to get an expert to test out the insulation of the house wiring with a megger. THERMION.

985

TESTS:

THE NEW

PROBLEMS OF

LISTEN TO THE **TWO** B.P.'s

BY the time this appears in print lis-teners should have had three or four days' experience of Brookmans Park reception under the new condition when both the alternative programmes are being given from the same source.


Tests are being made at present and will continue to be given for the next few weeks, so that, as a B.B.C. official said in conversation with an AMATEUR WIRELESS Special Correspondent, listeners can adapt their sets during the change-over. As there is to be a certain amount of reshuffling of programme arrangements during these tests, AMATEUR WIRELESS hastens to make the position quite clear.

261 and 356 Metres

The programmes are being put out on two separate wavelengths, namely, the present 356-metre one and also the new 261-metre length. The two giant transmitters are housed in the same building, as shown in the heading photograph above. London (356 metres) and Daventry 5XX (1,554 metres) at present give the same programme, Daventry 5GB being the high-power alternative. Now, this is all to be changed.

The new 261-metre transmitter and Daventry 5XX will be used for the national or general-interest programme, while the 356-metre transmitter will be the alternative. The reason for this is simply because the B.B.C. engineers anticipate that 356and 261-metre transmissions will not both have the same penetrating power. It is anticipated that the longer-wave Brookmans Park will operate without fading, and without any "snags" whatsoever in a figure approximating to that of a circle and having a diameter of 160 miles, the centre being roughly at Brookmans Park. It is not anticipated, however, that the 261-metre transmitter will give full strength transmission over a similar figure having a diameter greater than 120 miles.

Just whether this will be so in practice remains to be seen. It is the opinion of many experts that the 261-metre transmission will have a greater penetrating power, and recently our contributor "Thermion" stated that in all probability the shorter wavelength will be more



A peep into the main transmitter room at Brookmans Park

favourable to the distance-getting properties of the transmission.

All these points will be cleared up during the tests, however. Listeners are asked to make the utmost of the extensive tests which have been arranged. The schedule, as we go to press, has been arranged as follows :---

RECENTRATO

MORINING					
11.30 a.m. to 12 noon (Monday to Friday inclusive)	5XX programme on 261-metre wave- length.				
'12.30 p.m. to 1 p.m. (Saturday only)	Special programme on the 261-metre wave- length and 5XX.				
12 noon to 1 p.m. (Monday to Friday inclusive)	The normal scheduled programme on the 261 - metre wave- length. Special programme on the 356 - metre wavelength.				
I p.m. to 2 p.m. (Saturdays only)	Special programme on the 356 - metre wavelength.				
I p.m. onwards (Mon- day to Friday inclu- sive)	The 356-metre wave- length returns to the normal scheduled programme.				
2 p.m. onwards (Satur-					

FVENING

day only)

First half - hour	of	Scheduled dance music
dance-music pe		on the 261-metre wavelength only.
		wavelength or

Remainder of dance- Scheduled dance music music period. on the 261-metre wavelength and special programme on the 356-metre wavelength.

There will be no test transmissions on Sundays, it should be noted, nor on Christmas Day or Boxing Day.

There are two points which arise immediately in connection with this dual transmission. First, there is the possibility that a certain number of receivers will not be



able to tune down to 261 metres, and, secondly, it is probable that interference may be experienced between the two.

With those who have difficulty in tuning down, one can have little sympathy in these days of dual-range coils, the minimum wavelength of which should in all cases be well below 250 metres. This will give a useful margin for tuning in the 261-metre transmission. No set can be considered modern which is incapable of being tuned down to below 250 metres, and owners of sets which are defective in this respect cannot grumble at being compelled to modify them.

Interference

Whether mutual interference will be a difficulty with a number of listeners remains to be seen. It is inevitable that for listeners close to Brookman's Park the number of foreign stations receivable will be reduced.

AMATEUR WIRELESS is participating in the tests, and if any special precautions are necessary to ensure interference-free reception from the two Brookmans Parks, and from a reasonable number of foreigners, then the AMATEUR WIRELESS laboratory will be the first to produce them.

KENNETH ULLYETT.

TELEVISION : AN AMERICAN DEFINITION

SPECIAL committee of the American Electrical Manufacturers' Association has framed the following definition of what television should be :-

"Commercial television is the radio transmission and reception of visual images of moving subjects, comprising a sufficient proportion of the field of view of the human eye to include large and small objects, persons and groups of persons, the reproduction of which at the receiving point is of such size and fidelity as to possess genuine educational and entertainment value. It should be accomplished so as to give a smooth picture by an instrument requiring no special skill in operation, having simple means for framing the picture, and requiring no manual control to maintain the 'framing'." B. A. R.

HOW MUCH WILL YOUR DETECTOR STAND?

986

By J. H. REYNER, B.Sc., A.M.I.E.E.

Here is an article of unusual interest. Our Technical Editor has made tests to find the voltage input which may safely be applied to various values acting as leaky-grid detectors. He draws some rather startling conclusions from his results.

IN my recent article dealing with the problem of overloading the detector by a heavy signal, such as is obtained from the Brookman's Park transmission, I promised to give details in a future article regarding the voltages which could be handled by detectors of various types. Some experiments at the Furzehill Laboratories have since borne fruit and I am able to give the results herewith.

The information desired is not particuarly easy to obtain. We apply to our detector high-frequency energy in the form of a carrier wave, which is modulated in accordance with low-frequency variations impressed upon it by the microphone at the

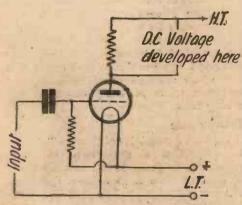


Fig. 1. Circuit used in making tests

transmitting end. What we are interested in is the actual low-frequency voltage produced in the anode circuit of the detector valve by a given high-frequency voltage applied to the grid circuit. It is possible, of course, to measure this directly by utilising a high-frequency modulated oscillator, but experiments conducted at these very high frequencies are not only difficult to do, but are subject to sources of error owing to the leakage which is liable to take place through capacity effects and the like.

In the present instance, a corresponding test was carried out at a frequency of 50 cycles. The constants of the circuit were worked out to present the same impedance to a 50-cycle frequency as the normal constants would present to a frequency of 750 kilocycles (400 metres). This being so, it was possible to conduct the measurements with much greater reliability, although approaching the problem in this indirect manner involved 'a somewhat larger amount of calculation.

The first test was to measure the rectified voltage produced in the anode circuit by varying inputs. This curve, incidentally, is a gradually rising curve sloping fairly steeply at first and subsequently tailing off in a form of saturation effect. In practice,

however, we are not really interested in the voltage produced by the carrier which may itself be quite large but only in the *variations* in the voltage produced by the modulations, and it is necessary to derive from the simple curve the sensitivity of the valve to such changes in voltage.

Output

Having obtained this sensitivity curve, which is similar in shape to that shown in my previous article we can deduce the actual alternating low-frequency voltage set up in the anode circuit by a given highfrequency modulated input, assuming some definite modulation, which, in this instance, has been taken as 20 per cent. It is this low-frequency output in which we are interested, for it is here that the overloading is quite clearly shown. I shall explain the curves in detail in a few moments, but if the reader will refer to the curves (Fig. 2) he will see that as we increase the H.F. input, so the L.F. output increases rapidly up to a point, but beyond this point saturation is 'reached and a definite decrease in the output takes place. This is what causes the overloading, which in severe cases results in the most execrable quality. Readers may have observed that if they are tuning in a strong station, such as the local station, the reaction control appears to have no effect whatever. It may, indeed, cause a decrease in signal strength. This is due to the fact that the detector is already being fully loaded without the application of reaction and that further increase in the signal strength simply causes the L.F. output to decrease instead of increase.

Some Actual Tests

Now to return to the actual experiments. Three valves were used, during the tests. The first of these was an Osram HL210, a good detector for average purposes. The second was a PMILF, a valve which most people would use in the first L.F. stage and not as a detector, while the third valve was a PM2, which, I venture to assume, few people would use as a detector in the ordinary course of events. The valves were connected up in a circuit as shown in Fig. 1, having a resistance in the anode circuit and the customary condenser and leak in the grid circuit. The leak was in all cases connected to L.T.+. The anode resistance was adjusted to suit the individ ual valves, being made as nearly as possible three times the internal resistance of the valve itself. Gradually increasing alternating voltages were then applied across the

input to the valve and the rectified voltage developed across the resistance in the anode circuit was measured by a very high resistance voltmeter (actually it had a resistance of a little over I megohm, and yet gave a full-scale deflection with 15 volts). The H.T. applied to the circuit was 100 volts.

From the results obtained, the curves shown in Fig. 2 were derived in the manner already described and the results are illuminating in the extreme. Let us take first of all the standard type of detector valve, the HL210. Similar results would, of course, be obtained with any valve having the same order of internal resistance and amplification factor. This valve, therefore,

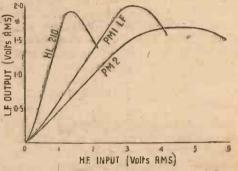


Fig. 2. Curves showing L.F. output obtained by various detector valves

represents average conditions fairly well, and it will be seen that the L.F. output increases more or less in direct proportion to the H.F. input until the latter has reached 1.1 volts. At this point, the curve turns over sharply and then begins to descend again, so that if we exceed I volt input with this valve, we shall immediately run into serious overloading.

Now let us consider the case of the L.F. valve. Enlightened readers have been using a valve of this sort for rectification for some time. It will be remembered that I recommended the use of an L.F. valve in the "Knife Edge Three," published in the Second Exhibition number of AMATEUR WIRELESS. It will be seen that we have here an exactly similar form of curve except that the valve does not commence to overload until a voltage of 2.7 is reached. Thus it will handle twice the input that can be taken by the H.F. valve, while its maximum undistorted output is, if anything, slightly greater than with the H.F. valve. For weak signals, of course, the sensitivity is distinctly less. Thus, for example, at the point where the H.F. valve is just overloading and giving 1.8 volts output, the L.F. valve is only giving 0.6 volts. (Continued in third column on page 989)

DECEMBER 14, 1929

DECEMBER 14, 1929

Amateur Wireless

THE 0 SP E Fit the new Amplion B.A.2 unit

to any chassis and you fit quality, life, sensitivity and volume handling capacity—you put heart and soul into the speaker. Note the following points:-

- (1) Strong and robust construction with neat compact design and workmanlike appearance.
- (2) Designed for normal chassis. Adaptor plate is supplied for use on other types of chassis.
- (3) Sensitivity far above the normal, combined with adequate volume handling capacity.
- (4) Three terminals giving alternative values of impedance.
- (5) Equally suitable for use with power valves of low or medium impedance or with pentodes.

Your dealer will gladly demonstrate.

GRAHAM AMPLION LIMITED, 25/26, SAVILE ROW, LONDON, W.1.

WORKS: SLOUGH

2

Mention of "Amateur Wireless" to Advertisers will Ensure Prompt Attention

THE



Valves, Batteries; and Royalties extra

ALL-MAINS MODEL (Self-contained) Price of Set £11. 5.0 Price of Valves (Mullard A.C.)

£3.10.0 Royalties extra Identical in appearance to the Battery Model.

-ON EACH DEPENDS THE WHOLE

On each dancer depends the act—on each part depends the set! Every dancer in the chorus trained by one man every part in the Empire 3 built by one firm—BurTon's. Team work brings a tumult of praise for the chorus—team work brings a chorus of praise for the Empire 3.



EVERY PART A BurTon PART C. F. & H. BurTon, Progress Works, Walsall, England

Mention of "Amateur Wireless" to Advertisers will Ensure Prompt Attention

DECEMBER 14, 1929

989

Amateur Wireless W. JAMES GIVES SOME HINTS ON USING 'EVERYBODY'S THRE

HE best aerial circuit is obviously dependent to an extent upon the size and shape of the aerial. If it is a short one, for instance, a larger aerial coil may be used than when the aerial is a long high one.

A short aerial may be quite suitable for reception over the meduim wavelength range but it will be a poor collector of longwavelength signals. To get the finest



This reproduction of the wiring of the aerial circuit of "Everybody's 3" will make clear the suggested different methods of aerial connection

results from a set, then, the aerial circuit should be adapted to the particular aerial in use.

Aerial Connections

Above is a reproduction of the aerial wiring of "Everybody's 3." There are two aerial terminals, and one or the other will usually be found satisfactory where the aerial is a large one. More volume will be obtained with a short aerial, however, when wire No 2 is taken from the condenser to the terminal G of the coil instead of to the AE terminal. The improvement will be particularly noticeable on the long waves as a short aerial is a very poor collector of long-wavelength signals.

With this method of connecting the aerial the whole of the grid coil is included in the circuit on both medium and long waves. The connection may easily be tried before altering the wiring, for all that is necessary is that the aerial be temporarily fitted to terminal G.

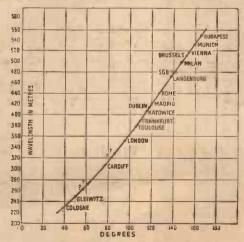
For medium aerials terminal A as it stands may be the best for the medium wavelengths, with terminal AI for long wavelengths. A wire should therefore be taken from terminal A to terminal AE on the coil base, wires numbers 2 and 3 being taken away. One side of the fixed condenser is then joined to terminal G.

Aerial terminal AI will then be connected through the .0001-microfarad condenser to the terminal G. By experimenting in this way it is possible to obtain the very best from the set, for not only is the size and shape of the aerial a factor of importance, but so is its position with respect to the local station. In a relatively out of the way place, there is no need to provide exceptional selectivity-volume is all that matters. Those living near a powerful station, however, must take steps to provide so much selectivity that this station may be tuned out without difficulty

A fairly short aerial would suit an amateur who normally finds the local station interfering, but the long wavelength stations will suffer unless the circuit is suitably adjusted. The best plan is to try the different arrangements suggested and finally to adopt the most suitable.

Hints on Tuning

The tuning charts show the dial readings of the right-hand condenser to tune to various stations and others may be found from the dial reading or wavelength, whichever is known. Naturally the setting of the

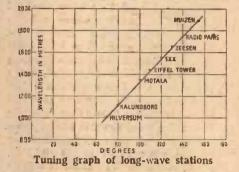


Tuning graph of the medium-band stations

The Construction of this Set was given in No. 389

aerial tuning condenser for a particular wavelength will depend to an extent upon the aerial connections finally adopted and upon the size of the aerial. The tuning is easy, however, as the two circuits may be kept in step whilst searching.

An important point to remember is that the aerial circuit does not oscillate when the reaction is used. When a squeak is heard,



therefore, the aerial tuning condenser should be adjusted to the loudest point. Then, when the reaction is reduced, the circuits will be exactly in tune. The tuning curves are correct only when the particular condensers used in the set illustrated are employed.

"HOW MUCH WILL YOUR **DETECTOR STAND?"**

(Continued from page 986)

Finally, let us consider the PM2. This valve, under the conditions of the test, is no better than the L.F. valve. It will handle 3 volts H.F. input before any overloading sets in, but its maximum sensitivity is not as great as the L.F. valve, for it will only give 1.5 volts undistorted output. The sensitivity to weaker signals is again less than with the other valves, and the slight extra gain in input voltage is not worth while. Further tests, however, show that with high H.T. voltages the benefit of a PM2 on really strong signals is more apparent.

A point which is of particular interest in all the curves and shows more especially in the case of the L.F. valve is that the L.F. output is almost directly proportional to the H.F input. The curves depart very little from the straight line over the full working range-that is to say, until they commence to overload. Now, this is exactly what we want for a good detector, for it means that we shall obtain distortionless working. The old bogey that a grid detector is incapable of giving distortionless rectification is thus exploded, for as a matter of fact, a curve of the type shown will give better rectification than can be obtained with an anode-bend detecto.

DECEMBER 14; 1929

Amateur Experiments with Photo Cells

By T. THORNE BAKER, F.Inst.P. (The first part of this article appeared in last week's issue)

THE photo-electric cells ar cell proper consists essentially of a bulb which is evacuated to an almost perfect vacuum. The bulb is often made of pyrex glass, and sometimes of lime glass, and of quartz where it is to This is

measure ultra - violet

rays. The lead wires are first fused through the glass, and during evacuation the bulb is degassified, much the same as an ordinary wireless valve. The inside of the bulb, except for the plain "window," is made conductive by exploding magnesium inside, and on this infinitely thin layer is deposited sodium, potassium, or one of the other alkali metals (lithium, rubidium, caesium). The anode is a plain wire ring in the middle of the bulb, and the cathode is the potassium layer.

If the cell is completely evacuated, current is carried by the electrons liberated

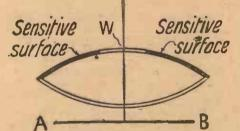


Fig. 1. The Karolus type of cell, where light passes through the circular gap or window W in the potassium, falls on the photograph A B, and is reflected back on to the photo-sensitive surface

from the potassium on exposure to light to the anode. Cells are frequently filled with rarefied argon or other inert gas, when the primary current is greatly increased in magnitude by secondary electrons produced during the passage of the primary electrons through the argon. The gas-filled cells are more sensitive, but rather less accurate for light measurement.

The General Electric Company make the two types of cell, and there are, of course, other makes to be obtained, and other patterns, such as the special cadmium photo cell supplied by Watsons of Sunic House, W.C., for the measurement of ultraviolet rays for medical treatment. The Cambridge Instrument Company also supply cells. Some of the talking picture people make their own, such as the thalofide cell of Case, for instance. Very large cylindrical cells are used by the Bell Telephone Company in Dr. Ives' process of television, where the light reflected from the face falls on as big a surface as possible. The cells used by Mr. Baird are specially made for his work, and comprise some unique features.

Yet another type is employed by Dr. Karolus in his system of picture telegraphy. This is seen in Fig. 1. Rays of light from an electric lamp are enabled to pass through the cell owing to the potassium deposit being formed like a ring, with a clear space in the centre. The rays pass through the aperture to the picture below, and the light is reflected back from the surface of the picture on to the photo-sensitive surface. As the picture travels along under the cell, light and dark parts pass it, and different amounts of light are therefore reflected back on to the potassium coating, giving rise to varying currents which are transmitted to the receiver.

In Fig. 2 is seen the basic circuit for the use of a photo cell with valve amplification. The few micro-amperes given on illumination by the cell may be amplified sufficiently by this means to work a Post Office relay requiring 10 to 15 milliamperes.

The current generated by the cell passes through the resistance, and the potential difference between the ends of this resistance is applied to the valve grid. The current in the anode circuit goes to the relay or measuring instrument. There are various modifications of this circuit, needless to say, some of which are especially suited to a The General Electric certain purpose. Company, who make Osram photo cells for both delicate photometry and industrial purposes where greatly amplified currents are needed, have designed several interesting circuits, including those allowing the experimenter to make use of the mains supply, either D.C. or A.C.

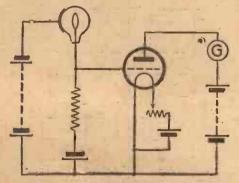



Fig. 3. The circuit used for movietone talking films

In Fig. 3 is seen the circuit used in movietone talking pictures, where the currents generated by the cell are,

after amplification, put into the loudspeakers.

The photograph shown last week is of an experimental apparatus in which the light from a half-watt lamp falling upon the photo cell is controlled by a rotating sector, so that flashes of any desired frequency can be cast on the cell. The amplified currents are passed into a telephone, where they produce a musical note, or into a recording oscillograph, where the frequency is recorded on a moving photographic film. The "figure of merit" of the oscillograph, as adapted for different



requirements, can be ascertained in this way.

For simple experiments, such as firing miniature bombs, ringing alarm bells, and so on, the cell must be used with sufficient amplification to include a relay in the circuit. Really for such purposes as these, selenium cells are much easier to handle. One of the primary qualities of the vacuum cell is its instantaneous response to light, and lack of lag and inertia. These properties do not matter for many experiments, where the selenium cell will be found much cheaper and capable of working a relay direct without any amplification. Some experiments with home-made selenium cells will follow in a subsequent article in an early issue.



A Weekly Programme Criticism by Sydney A. Moseley

WELL, we were—or had to be—all Scotch on a recent Sunday; at any rate, those of us who had been in the habit of switching on at three o'clock.

You see, the Annual Scottish Festival Service was in progress, and if you were heathenish enough not to want it—you got nix! A delightful alternative, n'est ce pas?

Since I usually listen-in to one service on Sunday—Granny likes it—I spent the hour in heavy slumber and woke up a better man—if that is possible.

The military band concert, which many German stations shared with us, was not of our best; the contralto inclined to tremula, which nowadays is verboten.

.

Well, having exhausted my vocabulary of foreign words, I ought to warn you that I am down for a jaw soon; so gather the soapsuds while ye may. But I promise not to make it frothy. Last time I spoke I received seventy-five letters from nice people, and one anonymous post card from someone not quite so nice—but firm.

Would you like to turn the tables on me and criticise the talk? There's nothing like good, wholesome criticism. I'll send an autographed copy of one of my books to the most helpful half a dozen AMATEUR WIRELESS critics.

•

I often wonder whether the majority of listeners enjoy the afternoon concerts as much as I do. There is nothing so soothing as a nicely balanced orchestra with a nicely balanced programme. Many thanks to David Wise, the violinist, for his three charming pieces.

Oh, fellow-sufferers, I have come to the unalterable conviction that my ear and brain will not reach out to chamber music ! Believe me, I started young trying to assimilate the sounds, but it's no go. I'm musically illiterate, low low-brow, and thoroughly unnerved about it. Geraldine, switch over to the People's Palace for a bit o' all sorts.

True, the crafty programme organisers are mixing a little jam with non troppo e molto cantabiles and things. They booked Anne Thrusfield, for instance, to sing a half-dozen little vocal gems—including "Who is Sylvia?" and "Hark, Hark the Lark"—in the last chamber concert to which I didn't listen.

Will the Wireless Orchestra please play the appealing "The Merchant of Venice" suite? I've had to buy the two records —price 9s.—nearly the price of a full year's broadcasting, mark you !

You're Through, a revue in ten wrong numbers, was good of its sort, the best item being the switch-over to foreign stations. More might have been made of this.

Just a note of protest at the surprise item in which Leonard Henry took part. This was a feeble, unworthy effort, and it would have been far better to have announced that no "surprise" had been prepared.

The idea was an old one, but instead of using the word "untruth," "surprise" was substituted. There were twelve or thirteen of these which were perpetrated, not one, in my view, being of any use.

+

I should like to have had a peep at Mr. E. A. B. Barnard on "Preserving History," for that, no doubt, would have helped to have increased the interest in the talk which, as it was, was of a limited character.

And one would like to have seen Lord Robert Cecil when he delivered that clear,



Miss Gipsy Ellis as Lissenden sees her

scholarly, and interesting talk on Clemenceau.

Lord Robert is a practised speaker, and it would have been a good thing if Mr. Barnard had listened to him, for the latter has an irritating habit of dropping his voice to a whisper at the end of every sentence; which was, no doubt, meant for a dramatic effort, but it was entirely lost.

Have you been listening to some of the television announcers? I started the ball rolling and there was no protest. Sometimes the engineers tried their hands (or should I say their voices?), and now, at last, we have the perfect announcer in General Russell. There will, no doubt, be a rush for his services !

An "Hour of Request" from Birmingham was a good idea, and I liked the rendering of the old English ballads. "Oh, who will o'er the downs with me" is a little gem not heard often enough in these days of jazz.

Query: Couldn't the Daventry Shipping Forecast be given during a more convenient hour—and the Fat Stock Prices? Yes, perhaps.

A Smethwick correspondent asks me if I have listened to Hadyn Heard and Orchestra from the Grange Super Cinema, Birmingham, "because you have a taste for light orchestral music with programme 'tactfully tastey,' as Leonard Henry might say. I ask you this because some little while ago you surprised me by writing favourably about Norris Stanley and Orchestra, and I feel that Hadyn Heard deserves your attention, too."

While on the subject of light orchestral music, my correspondent seems to think that the B.B.C. are not giving us their best in this direction. "They spend a lot of money on academy music"—whatever he means by that—"at the expense of the light and more popular music."

He compares our methods with those of the Continent and asserts that they do things much better on the other side. "The Continental orchestras are responsible for the greater portion of the work of each station, and therefore have to 'keep up to scratch.""

What do you say?

992

SUFFICIENT details were given in a bolting - together last week's AMATEUR WIRELESS to process, within the enable constructors to start work on the "1930 Ether Searcher." Let us briefly examine the chief points of interest in this new set. The "1930 Ether Searcher" is made up of ideals-simple tuning with selectivity, volume with purity, and efficient construction at low cost; these are the characteristics of the set Three valves are used, consisting of a screened-grid high-frequency amplifier, a detector, and a low-frequency amplifier.

To retain the simplicity of one-dial tuning, the two variable condensers associated with the tuning coils of the screengrid and detector valves are simultaneously rotated on one shaft. In other words, the condensers are "ganged."

Simple Construction


The construction of the "1930 Ether Searcher" is a breakaway from convention. Instead of using an ebonite panel to support the controls and a baseboard to accommodate the components, we have used a metal chassis. There are no wood screws in the construction of the set. Like the assembly of a car, the building up of an "Ether Searcher" has been reduced to

S		· 87.		T J	
Stations I	(eceivea	1020	rtn i	Lonaon	
on November 20, 1929 with the					
£ 1930	ETHER	SEAL	RCH.	ER"	
and the second se		Dial		Wavelength	
Station		Reading		in Metres	
Budapest"		180	8-04	550	
Munich		178		533	
Riga	• • • •	177		525	
Vienna [*]		173 171	* *	516.3 500	
Milan*		160		501	
Oslo		167		493	
5GB*		164		479	
Langenberg*		156	a %a	473	
Lyons P.T.T Paris P.T.T.		155	• •	466	
Rome*		151	• •	447 441	
Madrid				428	
Dublin		. /		413	
Katowitz*		134		408	
Frankfurt	•• ••	132	• •	390	
Toulouse* 2LO*		.131	• •	381	
Brunn	•• ••	120	• •	356 342	
Göteborg		103		322	
Turin*		87		204	
Montpellier		. 84		286	
Copenhagen				281	
Bratislava*				279	
Königsberg Rennes*	•• ••			276	
Kaiserslautern	••••••	4 -		270	
Moravska-Ostra		1		263	
Höerby*			**	257	
Nurnberg*				239	
Cologne*		34	+	227	
Kovno		154		1,935	
Huizen*		145		1,875	
Lahti				1,796	
Radio Paris*		133	+-0	1,725	
Zeesen	•• ••	125	+ -6	1,635	
5XX* Eiffel Tower*	•• ••	110		1,554	
Warsaw				1,458	
Stockholm*			***	1,348	
Kalundborg*		2		1,153	
Moscow	•• ••			1,100	
Hilversum*			0.4	1,071	
Leningrad			· · · ·	1,000	
Denotes ver All stations					
All stations l speaker	logged trei	e clearly	near	a on ioud-	
opeaser	ALAN	S. HU	NTE	R	
I. SIEGER					
J GODCHAUX ABRAHAMS					
	_	_	_	1.	

A

capability of the least technical reader.

Those who have not vet started on the construction of the "1930 Ether Searcher" will find the simplified wiring key accompanying this article of special interest. As



130 F THE 44-**STATION**

THREE-VALVER



These and the pictures above show the simple stage-by-stage construction. Note how easy are the various ope

explained last week, the wiring has been simplified by lettering each complete length of wire and numbering the points of contact along each length. The detailed instructions given in the wiring key form a useful adjunct to the full-size blueprint. They can be used as a useful check as the wiring proceeds.

The stage photographs accompanying this article also help to simplify what is, in any case, an extremely simple process. We strongly advise intending constructors to obtain the full-size blueprint and to use it in conjunction with this article and that given last week

Suitable Valves

Constructors will want to know what external accessories we used in testing the original "1930 Ether Searcher." By the way. no less than six of these sets have been made for demonstrations, the details of which are given later. Different makes of valves tested and found satisfactory for use with the "1930 Ether Searcher" are the following. For the screened-grid stage a Mazda SG215, an Osram or Marconi S215, a Cossor 220SG or a Lissen SG215. For the detector stage we recommend a Mazda HL210, an Osram

Designed by J. SIEGER and ALAN S. HUNTER

HL210, a Marconi HL210, a Cossor 210HF. or a Lissen HL210. For the power stage we advise a Mazda P220, an Osram P215, a Marconi P215, a Cossor 220P or a Lissen P220.

were two Lissen 60-volt units (giving a total of 120 volts), a Lissen grid-bias battery, and a C.A.V. 2-volt accumulator. This power supply can be relied upon to work the "1930 Ether Searcher" at its

The batteries used throughout our tests maximum efficiency

-HT+3 -H.T.+2 Aerial -H.T.+1 H.F. Choke ' -00013 MFd. Compensating Condsr. ·000025 .0003 MFa ·nnn 0000000 Dn off MFd. L.T. switch switc +1.7--1.7.+ HT-Dual .0005 MFd. Condsr. G.B. The "1930 Ether Searcher " circuit

N.



The operation of the "1930 Ether Searcher" is different from usual, but not difficult. First of all, the valves and batteries must be connected up. There are three H.T.+ leads, connected to the hightension battery as follows : H.T.+i to

THE

SUPER

SET

FOR

1930



clockwise direction.

(c) Turn the reaction-condenser knob on the extreme right as far as possible in an *anti*-clockwise direction.

(The last two operations have the effect of giving maximum volume with minimum reaction.)

(d) Screw the small knob on the top of the aerial compensating condenser almost right in.


(c) Adjust the small rotatable winding inside the aerial coil to an angle of 45 degrees.

(f) Turn the reaction-condenser knob in a clockwise direction until oscillation is produced. If this cannot be done, reverse the direction of the rotor inside the anode coil—the tuning coil in the larger compartment.

(g) Slowly rotate the tuning knob below the escutcheon plate until a station is heard on a wavelength between 2LO and 5GB; that is to say, at about the middle of the tuning range.

(h) Adjust the aerial compensating condenser to the point where the station being received is heard at maximum strength.

The "1930 Ether Searcher" is now ready to receive stations on the long and (These instructions are continued on page 996)



rations

78 volts, H.T.+2 to 114 volts, H.T.+3 to the maximum 120 volts. With any of the small power valves specified the grid bias should be 9 volts or thereabouts. We find that the average anode-current consumption of the set is 9 milliamperes, assuming that proper use is made of the volume control, as explained later. The set is being demonstrated at Selfridge and Co., Ltd., in London, and is on show at the Birmingham, Liverpool and Manchester branches of Lewis's, Ltd.

The "1930 Ether Searcher" has been designed to give approximately equal results on widely differing types of aerial. To do this an aerial compensating condenser has been included.

Operation

Assuming that an aerial of average efficiency and a good earth have been connected to the appropriate terminals, and that everything is ready for reception, the correct sequence of operation is as follows :

(a) Pull out both panel switch knobs. In doing so, the filament current is switched on and the medium-wave sections of the two tuning coils are brought into play.

(b) Turn the volume-control knob on the extreme left as far as possible in a

WIRING KEY FOR THE "1930 ETHER SEARCHER"

Starting at Stage 4 of the construction, as explained last week, connect A1, filament of the detector-valve holder, to A2, filament of low-frequency valve holder, to A3, one side of filament switch. B4, filament of low-frequency valve holder, to B5, filament of detector-valve holder, to B6, one side of grid-leak holder. C7, grid of low-frequency valve holder, to C8, grid ter-minal of low-frequency valve holder, to C8, grid ter-minal of low-frequency transformer. D9, "plate" on tow-frequency transformer, to D10, anode of detector-valve holder, to D11, which is terminal No. 5 on high-frequency coll, to D12, one side of reaction condenser. cond enser.

condenser. E13, other side of reaction condenser to E14, which is No. 2 on high-frequency coil: F15, fixing bolt on low-frequency valve holder, to F16, which is No. 6 on high-frequency coil. G17, loud-speaker negative terminal, to G18, anode of low-frequency valve holder. H19, wave-change switch on panel, to H29, which is No. 4 on high-frequency coil.

R40, which is No. 5 on aerial coil, to R41, which is No. 6 on aerial coil, to R42, moving plates of gang condenser. S43, fixed plates of gang condenser, to S44, which is No. 3 on aerial coil, to S45, grid of screened-grid valve holder.

No. 3 on aerial coll, to S45, grid of screened-grid valve holder.
At this point the side screen is fitted, as explained in Stage 7. The remaining wiring, in Stage 8, follows.
T46, filament of screened-grid valve holder, through hole in side screen, to T47, grid-leak holder. (T47 is the same point of contact as B6, already dore.)
U48, bolt joining together the .ooo3-microfarad coupling condenser and .ooo2-microfarad grid condenser, to U49, fixed plates of gang condenser, to U59, which is No. 3 on high-frequency coll.
V51, anode of screened-grid valve holder, through bols in side screen, to V52, 1-microfarad condenser.
At this point the set connections are completed. It only remains to attach to the components concerned suit-able lengths of flexible wire for battery leads. (Continued on page 996)

COR THE "1930 ETHE
I.21, wave-change switch on panel, to I.22, which is No. 4 on aerial coil.
J23, volume control on panel, to J24, filament of screened grid valve holder.
K25, high-frequency choke, to K26, loud-speaker positive terminal of *x*-microfarad condenser. to L29, other terminal of *x*-microfarad condenser.
M30, grid of detector-valve holder, to M31, one side of grid-leak holder.
M32, fixing bolt of *x*-microfarad condenser, to N33, r-microfarad condenser.
M32, fixing bolt of *x*-microfarad condenser, to N33, remicrofarad condenser.
M32, fixing bolt of *x*-microfarad condenser, to N35, remicrofarad condenser.
M32, fixing bolt of *x*-microfarad condenser, to M35, remicrofarad condenser.
M34, areial terminal of terminal strip, to P37, one side of compensating aerial condenser.
M36, which is No. 2 on aerial coil, to Q39, other side of compensating aerial condenser.
At this point the gang condenser is fitted to the base plate, as explained in Stage 5. PANEL 15x8 BLUEPRINT (metal) NºA.W. 211 0 Checked A ~ by 1 25 40 9 21 30 15 48 RHEOSTAT 0 VOLUME 0 41 REACTION CONDSR. 0 31 CONTROL 0 00013 ON-OFF WAVE CHANGE SWITCH SWITCH 000 0000 0 0 H J E SCREEN In contact with 33 42 0 0 ponel (D) BASEPLATA (metal) 22 D 15'x10 43 θ 8 2 O .0005 0005 G 1 09 6 OLD - 09 Θ 35 θ - 05 ił 1 Stor ac 36 A H.F.COIL - 02 R P Θ Θ 0 Volve 37 20 AH F 1 olate of S.G. 000 CHOKE 0002 6 ERIAL 38 0 0 2011 0 POWER 6 ODETO 1 0 0 ·0003 M 3 00 0 θ Ó SC. e **NSS** 0 QÓ 10 AERIAL n. (2) 00 TRAI COMPENS COND SR. E (8 XO -2 T QO G B .000025 G -1.0 4 SĞ -.0003 m 6 3 GI meg 0 mh 1.0 14 6 0 0 θ 0 mh 0 47 P (1 K 02 0 .8 Ebonite 24 2"X2 LS-L.S.+ E A

Detailed wiring instructions are given at the top of the page. A full-size blueprint of this wiring diagram may be had, price 1/-.

H.T- G.B+ H.T+2 H.T+1

山

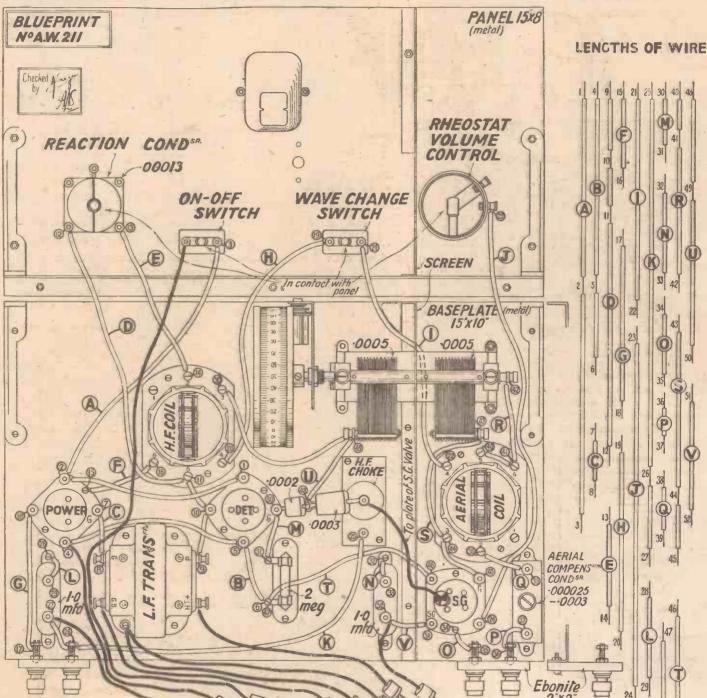
G.B.-

H.T.+3

PUBLISHED BY AMATEUR WIRELESS' 58-61 FETTER LANE, LONDON.E.C.4.

L.T.+

L.T.



SSEN

SSEN

AND A LIVELY

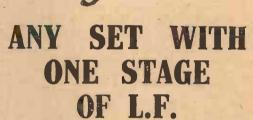
The Lissen Detector Valve is lively because of the Extended Grid, which controls every electron emitted from the filament. Every fraction of energy is utilised, every impulse definitely passed

on. And the liveliness LASTS because the emissive surface of the filament is actually amalgamated to it and therefore does not disintegrate.

H.L.210. Price 10/6

995

A BATTERY DRIVEN POWER PENTODE



Now that Lissen have produced this new battery-driven Power Pentode Valve, you can get fine loud-speaker volume from any set with one stage of L.F. amplification. In any 2-valve set this new Power Pentode gives double volume; in a 3-valve set—H.F., Detector, and L.F.—it gives abundant power on distant stations that before were but a whisper.

The Lissen Power Pentode consumes only 7 milliamps of H.T. current. You can therefore run it economically off ordinary H.T. batteries—the only power pentode valve with anything like such a low consumption.

There is no rewiring of your set—just a piece of flex and a wander plug from the pentode terminal of the valve to the highest H.T. tapping on your set (or + 100 volts, whichever is lower)—no alterations necessary at all, and no extra batteries.

LISSEN 2 VOLT POWER PENTODE (P.T. 225) 17/6



LISSEN LIMITED, WORPLE ROAD, ISLEWORTH, MIDDLESEX (Managing Director : T. N. COLE)


Please Mention "A.W." When Corresponding with Advertisers

"THE '1930 ETHER SEARCHER'" (Continued from page 994)

Two 2-ft. lengths, with plugs marked G.B.+ and H.T.-, re clamped under fixing bolt of low-frequency trans-

are clamped under fixing boil of low-frequency trans-former. A 3-ft. length, with plug marked L.T.—, is connected to the "free" terminal of panel filament switch. A 2-ft. length, with tag marked L.T.+, is connected to B4 (see wiring diagram). A 2-ft. length, with plug marked H.T.+1, is connected to V52-(see wiring diagram). A 2-ft. length, with plug marked H.T.+2, is connected to terminal marked "H.T.+," on low-frequency trans-former

former. A 2-ft length, with plug marked H.T.+3, is connected to K27 (see wiring diagram). A 2-ft. length, with plug marked G.B.-, is connected to terminal marked "G.B." on low-frequency transformer. A 6-in. length, with Belling-Lee screen-grid value con-nector, is passed through hole in side screen to the ter-minal on top of the high-frequency choke.



Tried out with Lissen valves the "1930 Ether Searcher" put up an excellent performance

medium waves, with the set adjusted to the maximum efficiency for the aerial in By pushing in the wave-change use. switch on the left the long waves can be received without any other adjustment whatsoever. We must emphasise the fact that the "ganging" of the two tuning condensers holds good for the medium and long waves without any alteration, once the initial adjustments have been made.

On no account should the two sections of the gang condenser be interfered with. They are sent out from the factory exactly matched, and the set has been designed in such a way that the usual trimming of each half of the condenser is avoided. The one-knob tuning claim is a real thing; there is only one tuning adjustment in the set.

HRISTMAS morning will open with a service from York Minster relayed to all the main stations. Several special features will help to make up an interesting evening entertainment. At 9.20 p.m. Bransby Williams will visit the studio to give his famous impersonation of Scrooge; at 9.45 p.m. the Ceremony of the Keys will again be relayed from the Tower of London, and the popular operetta, Cox and Box, first produced in 1866, will provide the lighter side of the programme. Dance music will be broadcast until midnight.

The function of the volume control must be explained. It is connected to the screened-gird valve so that the sensitivity of this valve can be varied to suit the varying degrees of strength of the signals received. The control should always be set at the lowest position compatible with adequate signal strength.

By reducing the filament voltage of the screen-grid valve, the volume control increases the selectivity of the set and also economises the anode-current consumption. When the signal is initially strong the tremendous amplification imparted to it by the screen-grid valve tends to cause overloading of the detector, with consequent distortion. Under such a condition the volume control should always be used. A very short experience of this control will reveal to the operator how useful it is.

Sensitive and Selective

The sensitivity of the "1930 Ether Searcher" is so great that stations will be received at practically every degree of the tuning scale. The selectivity of the set enables each of these stations to be received perfectly free from its neighbours. Remember to turn the tuning knob very slowly, otherwise quite a number of stations will be missed. Use the reaction control sparingly Adjust it so that oscillation is only just produced.

The log of stations given with this article was obtained during a recent evening at the dial, between the hours of 8 and 10 p.m. There are forty-four stations logged; we shall not be surprised to hear of readers exceeding this number by at least ten stations. As the aerial has no effect whatever on the tuning adjustment, the log we have compiled should serve as a useful means of identifying many of the stations received.' They should come in at the same dial reading on the reader's set as they came in on the original set during our test, provided wavelengths do not change!

Before leaving the reader to carry on the good work of assembling a "1930 Ether Searcher," we must give a reminder that the Collinson type R2R coils, when

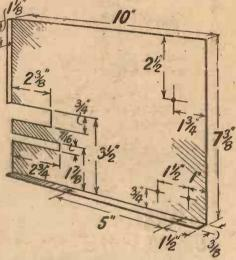
For Boxing Day a specially written pantomime by Ernest Longstaffe is being prepared, and December 28 will see a production of Anthony Hope's play, Rupert of Hentzau, the sequel to the Prisoner of Zenda.

In view of the fact that the recent Hague-Conference permits a power of 100 kilowatts in the broadcasting band, Germany has decided to increase the output of most of her transmitters.

A new station is to be erected in Bavaria;

ordered, must be specified with 6o-turn rotors. The original coils were designed by Collinson's, but for the "1930 Ether Searcher" we found it necessary to cooperate with the makers in modifying the number of turns on the rotors.

Where at all possible, we strongly urge constructors to utilise the components actually used in the original set, because the panel and baseplate specified in the list of components are drilled to accommo-




Here are the details of the side screen

date the original components. In any case, the coils and gang condenser must be as specified. The Camco cabinet specified for the set is good value for money and forms a fitting complement to the metal chassis. We have carefully worked out the total cost of making a "1930 Ether Searcher," and as this is only £6 without the cabinet, we believe large numbers of AMATEUR WIRELESS readers will be immensely interested in the construction. Although it has become the fashion for set-designers to impress their readers with references to the many months of experiment preceding their final design, perhaps we may be pardoned for stating that the "1930 Ether Searcher" really has entailed a tremendous amount of work since its original conception several months ago.

and in order to find the most favourable site almost nightly, when the Munich studio closes down, experiments are carried out by a transmitter situated on the summit of the Herzogenstand. The broadcasts are made on 535 metres, with a power of slightly under I kilowatt in the aerial.

The French P.T.T. station at Grenoble is to be transferred to a more favourable site outside the city limits and to be equipped with a transmitter of greater output power.

DECEMBER 14, 1929



The fun you can get, the pleasure you can give, with this lissen por-time, anywhere; it will delight the critical ear. ORGAN-VO

Lissen have a found a way to put a horn of really great length into this port-able gramophone--a horn longer than that of many full-sized cabinet models. The Lissen sound-box is extremely sensitive and in perfect track alignment, so that there is tonal truth from every record. Finely adjustable full a peed rega-lator enables you to play every record at exact recording-room speed,

Have this fine Lissen Portable Gramophone on 7 days' approval. Try it at home; let your friends hear it. If you are not entirely astisfied. Lissen will refund every penny you have paid—you sim-ply send the machine back to the factory within 7 days. Order to-day—send cash with order-or fil in Coupon below for extended credit,



CREDIT TERMS.	
T. LICCEN ITD	
To LISSEN LTD., Worple Road, Isleworth, Middlesex.	
I enclose 5/- deposit for one Lissenola Porta Gramophone, Model No. 4, as illustrated, and as to pay the balance in eight consecutive monthly p ments of 8/8, to you at your Isleworth address.	ree
Signed (full name)	

Are you a Householder?..... Date





LESS WEAR ON RECORDS THAN TH AN ORD ARY SOUNDBOX

Use this Lissen Pick-up with any gramophone and any radio set. Use it with old records or with the latest masterpiece of electrical recording-you will hear again the living voice of the artist, and every note of every instrument re-created for you.

If you want every single record to sound much better than those you har at demonstrations-if you want radio-gramo-phone reproduction that comes so near to reality that in a darkened room you would suspect the presence of the artist-get this new Lissen Pick-up and lear what per-fection means. Any Lissen radio dealer will demonstrate it for you.



CARRIER SUPPLIED

FREF

LESSEN **LTACCUMULATOR**

One more triumph of Lissen One more thumph of Lissen organisation—one more example of Lissen value for money—the Lissen L.T. accumulator. Here "is a complete range of highly efficient accumulators, sturdily built by Lissen to give absolute to give absolutely trouble-free service. The plates are all very thick, the containers are strongly made, and the general appearance and finish of the Lissen accumu-lators is far in advance of usual standards.

All the Lissen accumulators listed below are supplied with strong carrier, free.

PRICES

TYPE G.M. (DULL EMITTER)

L.N.503 2-volt, 20 amp. hours L.N.504 2-volt, 45 amp. hours	4/6 8/6					
TYPE G.S.						
Multiple plate type, glass containers L.N.500 2-volt, 20 actual amp. hours	9/6					
L.N.502 2-volt, 40 actual amp. hours L.N.560 2-volt, 60 actual amp. hours	13/6 17/6					
TYPE G.X.						

10/6

14/6 18/6

L.N.555 2-volt, 24 actual amp. hours L.N.557 2-volt, 48 actual amp. hours L.N.559 2-volt, 72 actual amp. hours

You will Help Yourself and Help Us by Mentioning "A.W." to Advertisers

Amateur Wireles



998

DECEMBER 14, 1929

(Continued from last week)

DIO SLEUT

As Visualised by JAY COOTE

Though written in lighter vein, the "experience" below will be found to contain many really helpful points in station identification for the long-distance enthusiast.

"I DON'T quite follow you when you say that the actual identification of a transmitter depends upon language and its position in the waveband, Coames."

"Shall we put it this way? You have at your disposal in AMATEUR WIRELESS a full list of wavelengths adopted by the European transmitters. You may or may not memorise them-no matter-but the list should be within reach as you pick up the Surely, my dear various transmissions. Botson, you must have found by now that some method is necessary in any work undertaken by man? It is essential that you should know approximately to what wavelength or frequency your receiver is tuned. Unless you are actually told by a studio announcer in a language you understand, to what station you are listening, you cannot, except with considerable difficulty, identify the transmitter."

"But, then, how can I ----"

"Some indispensable data is essential; it may be approximate wavelength, type of or actually recognised language.

"Surely, Coames, this is a very onerous way of securing the information." "It is the last method to which I resort.

"It is the last method to which I resort. Language and wavelength should give you all the clues required."

"I might agree with you but for the fact that to me, as well as to thousands of other equally unfortunate listeners, all languages but our own are merely classed as foreign. I might say that a talk sounded to me like French or Italian, or that an announcement was guttural, but I could not definitely state what language I had heard."

"Admittedly," replied Coames, "this is a difficulty which to the tyro appears insurmountable, but you will be surprised to find that after a short time, as I already said, you will have no hesitation in narrowing down the possibilities by stating that the words heard were, say, neither French, Italian, Spanish, nor German, in which case you are left to choose from a reduced number. By this time your search would be limited to the Scandinavian tongues or to those comprised by or akin to the Slavonic group. With this knowledge, and a rough idea of the wavelength, if the list be consulted, you will again limit your search to two or three transmitters. A little patience, a little knowledge, a

methodical process of elimination, and you b, p, v, f, d, t, rolling r's, and a slight have attained your aim, that of correctly tendency towards the Italian endings. Polish is softer, perhaps, and in announce-

"It seems easy," said Botson pensively.

"My dear Botson, it is not so difficult as it appears at first sight, for the stations possess peculiarities apart from-in most instances-distinctive calls or interval signals, either of which must be picked up in the course of a broadcast. It is obvious that in the event of a doubtful case, some minutes may have to be sacrificed. Personally, where, in my mind, I am uncertain, and where, owing to the length of an item, I cannot immediately secure the information required, I make a note of my condenser readings, and return to this exact position at intervals. No time is actually lost, for in the meantime you may have found interesting items in other cities."

"This question of languages----" commenced Botson.

"Usually one can recognise them from the sounds picked up, even if actual words are not understood at the cutset. The greater number of European transmissions you will hear at one sitting are German, Scandinavian, Dutch, French, or Spanish. Now, most of the German announcers precede their call by the word Achtung-anglice : Attention ! Look out ! It is a guttural language, with a big proportion of achs and words ending in ung, ing, bt, and so on. Bear in mind, though, that the Austrians and the Swiss stations of the Germanspeaking districts say Hallo ! Dutch, Swedish, Danish, and Norwegian are not so guttural; they are a cross between English and German. A peculiarity to note in the Swedish studios is the inclination of the announcers and speakers to adopt a singsong intonation, more usually associated with French stage artistes. The majority of Italian words end in vowels, such as O, A, and I; they have an open sound and every syllable is clearly pronounced. Spanish, on the other hand, is somewhat more guttural and contains many lisped words; also, as a rule, you will find that French, Italian, and Spanish speakers are more vehement than other nationalities, even in the ordinary educational talks. If you listen to Moscow or Leningrad, you cannot fail to observe that the language contains a large proportion of labial and dental sounds, such as

b, p, v, f, d, t, rolling r's, and a slight tendency towards the Italian endings. Polish is softer, perhaps, and in announcements you will pick up a goodly number of *shi's*. But Warsaw, Kattowitz, and Posen will considerably assist you, inasmuch as on many evenings the lady announcers in the studio will give you a French translation of statements previously given out in their native tongue."

"Well, I have made copious notes of all you have told me, but how should I recognise Czech or Magyar?

"There is, perhaps, no need to worry so much in those cases, for, fortunately for all of us, the studios using those languages invariably make announcements in others as well, such as French, Italian, or even English, and the calls are put out so frequently that it would be impossible to fail to identify them."

"But then, Coames, you appear to have made a study of these peculiarities."

"Only to a certain degree; I possess a retentive memory, and consequently should I, by chance, tune in a new transmission, after listening for a few minutes, during which period I am dissecting probabilities, a process of elimination will nearly always provide me with the solution. It is not in every case necessary to hear a call, for a number of stations have adopted distinctive interval signals which are repeated frequently in the course of a programme. It would be impossible to confound the chimes, say, of Budapest (B, A, B, G sharp, G sharp) with those of Munich (E, F, G, A, B, C, followed by a hoot), or those of Cologne, imitation church bells, or with the sounds G, D, E, B, D, B put out by Huizen."

"As your chronicler, I have set these down; are there no other bells?"

"Yes," replied Coames. "For instance, the single stroke of Radio Toulouse, exactly thirty-four to the minute, or the silvery-toned C, E, G, G of Bratislava. Then, again, Copenhagen comes on the air with three sharp pongs on a gong; Radio Vitus, Paris, emits a carillon on two notes (F sharp, A sharp); and Radio Paris, Westminster chimes, imitative of Big Ben; add to these the C, E, G, G notes of Bratislava. Next, we have flute-like tones produced by oscillating valves, such as the three notes,

(Concluded on page 1016)



1000



Weekly Tips-Constructional and Theoretical-by W. JAMES

My H.T. Puzzle

FEW days ago I was asked a question which may be of interest to numerous readers. The facts are that a mains hightension unit was purchased in order to supply a three-valve set, which it did very well.

Later, however, a fourth valve was added to the set. This last valve was put in a push-pull circuit with the existing power valve. As a consequence, the anode current increased by more than 50 per cent.; at the same time, the anode voltage fell to about 100. The question is : Can a dry battery be used to supply the highfrequency and detector circuits, leaving the mains unit to supply the power valves?

This, clearly, is a solution of the difficulty, for the H.F. and detector valves take only 4 or 5 milliamperes, which is well within the capacity of an ordinary dry battery. The mains unit is relieved of a little load, and will therefore be able to supply the power valves without difficulty, particularly if they are well biased. This is, of course, a reasonable thing to do with valves working in push-pull.

Getting Sharper Tuning

It is a well-known fact that a leaky-grid detector broadens the tuning of a set, and it also reduces the voltages set up in the circuit to which it is connected. A point worth noting, therefore, is that the damping effect may be reduced by connecting the detector to a point on the grid coil instead of to the top of this coil.

If several taps are tried, a point may be found where the selectivity is much improved for an equal signal strength. The effect may not be so noticeable when the grid circuit coil is a poor one, but when the best possible results are desired from a set having the most efficient parts, it is worth while tapping the coil.

Anyhow, the experiment is an interesting one !

Tapped L.S. Units

I notice that certain loud-speakers are provided with three terminals in order that the winding best suited to the power valve may be used.

A resistance of 2,000 ohms is rather too high when a super-power valve is employed as the anode current is fairly heavy. It loud-speaker, for then the voltage lost in the windings is reduced and the power output may be greater.

It is an easy matter to find the best arrangement by trial when alternative connecting terminals are provided, and it is surprising what an improvement can be sometimes effected.

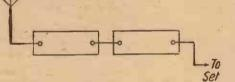
Naturally, when a tapped output transformer is used, the loud-speaker may be easily adapted to suit the power valve, and there is the further advantage that the steady anode current does not pass through the loud-speaker windings.

"... a Condenser in the Aerial"

The suggestion that a fixed condenser of .0001-microfarad be connected in the aerial wire to the set is often made with the object of improving the sharpness of tuning. This is all very well when a suitable condenser is to hand, but what is one to do when, amongst an assortment of various capacities, not one is suitable?

There may be one of .0002 and another of .0003 microfarad, for instance. Could not they be used?

The effect of connecting condensers in series, as indicated below, is, of course, to produce a value of capacity less than



Condensers in series for selectivity

that of either. Thus, when the two condensers are of .0002 microfarad, the effective capacity is .0001. In the above example, the capacity is rather more than this, being .00012 microfarad.

This value is obtained by calculation, being given by

CIXC2

 L_1+C_2 ,

CI and C2 being the capacities of the condensers. As a further example, let us assume the two condensers are of .0005 and .0002 microfarad. Then the effective capacity of the pair joined in series is .00014 microfarad.

An amateur having a number of different fixed condensers can obviously combine

would be better to use a lower-resistance two of them in order to produce a different net value of capacity. Connecting them in parallel increases the total capacity, the value being equal to the sum of the separate capacities.

Grid Condenser and Leak Values

The values of grid condenser and leak included in a detector circuit are usually .0003 microfarad and 2 megohms.

Personally, I prefer a little smaller grid condenser, and often use one of .0002 microfarad, as the quality of the reproduction is then rather better. It is possible with some sets, however, to depart still further from the usual values with beneficial results.

Thus I find a grid leak of as little as 0.5 megohm is sometimes to be preferred to one of 2 megohms. Strong signals seem to be dealt with better when the lower value of grid leak is used. The tone seems rounder and more natural, partly, no doubt, because the detector is not choked by the strong signals.

Naturally, one valve is different from another when used for detection, and it is, therefore, a good plan to try a few different grid leaks in order to obtain the best average results. Sensitivity, as well as quality, may be varied by adjusting the grid leak.

Choosing a Choke

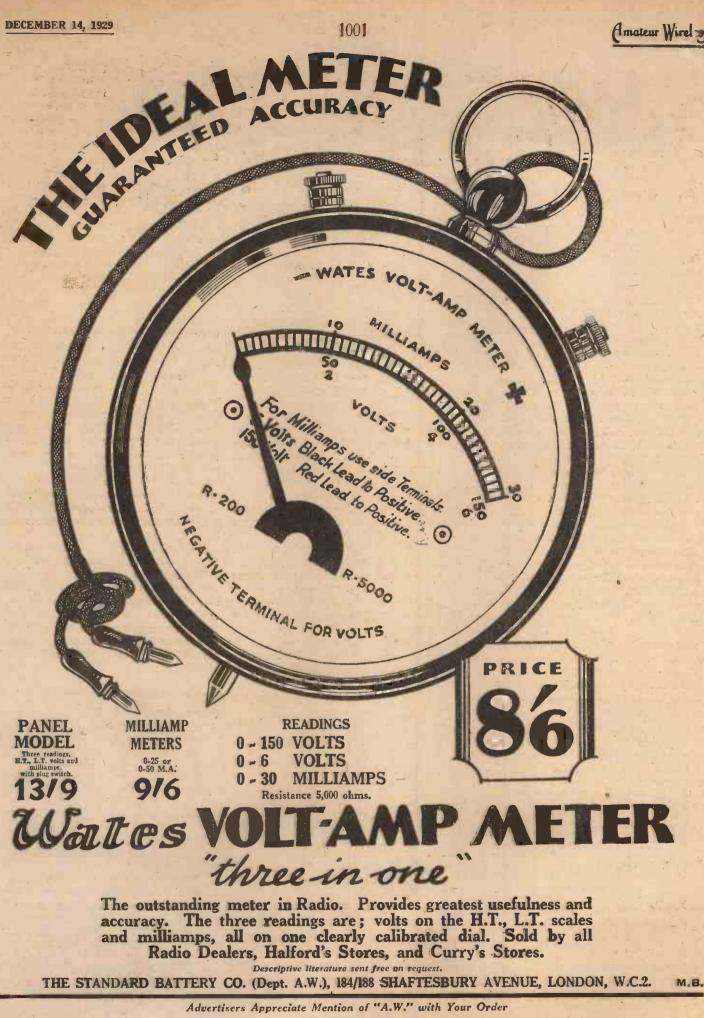
Have you noticed that the ordinary highfrequency choking coil is not always the best to use in a choke-coupled screenedgrid stage?

My tests show that the standard H.F. choke is not productive of as much magnification as one of the special types which have been developed for the purpose. The magnification is, of course, not so much as when a tuned stage is used, but when the set has two stages of high frequency, one may very well be of the choke-coupled type.

This stage provides just that extra . amount of magnification which is sometimes needed, and does not add to the difficulty of tuning.

Be careful not to place the choke too near other parts in the set. As it carries high-frequency currents, it may produce instability by coupling with another part in the set, but there is usually no need to shield it.

Amateur Wirel



T H E solder, the flux, and the wire must all be considered.

Perhaps I had better explain the use of flux, since quite a number of constructors try to solder without it! The flux is required to dissolve the oxides present on the surface of the metal, and to assist the solder to run freely into the minute pores of the There are metal. several very efficient flux pastes on the market, under various proprietary names. Be sure that you get a good-



1002

II.—More practical suggestions by the winner of the highest award in an All-Britain Set-building Competition

quality flux since this has a lot to do with the success of soldering.

The solder itself, which is used to bind together the wires or connections of the set, is also available in several varieties; for our work blow-pipe solder is the best. It is made in conveniently thin sticks. It possesses a low melting point and has the advantage of hardening very quickly after the iron is removed from the joint. The most convenient way to buy wire is in 2-foot straight lengths of No. 16 gauge square or round tinned-copper wire.

There is a knack in baring the insulation of this type of wire. The method is illustrated in one of the pictures. The knife is held with the forefingers of the right hand whilst the wire is rolled up and down the thumb with the cutting edge of the blade.


In wiring up a set the procedure I adopt

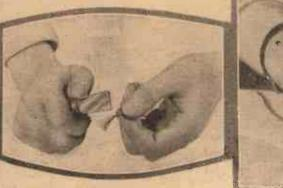
Great care must be taken not to use too much flux. A match stick is handy for applying flux to the joints. The next part of the process often bothers constructors as they do not know when the iron is just the right temperature. One way of judging this is to see whether a small green flame is burning round the copper bit. On no account let the iron get red hot.

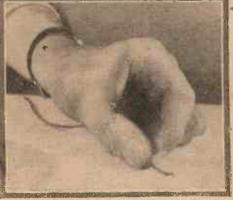
Draw the iron from its source of heat and quickly clean the copper bit with the file. Then place the copper bit in some flux, when it should sizzle if it is hot enough; withdraw it and apply some solder. If the iron is really clean, the solder will run on to the bit and form a bright surface. Dirt accounts for most soldering troubles.

The prepared tip of the iron should now be rubbed lightly on each of the soldering tags or points of contact; if they are clean find the wire perfectly straight. This process should be repeated for each wire length. The shaping of the various wires involves fairly accurate guessing or approximate measuring of small runs of wire. The next step is to decide the order in which the wires are to be connected. If you are using an AMATEUR WIRELESS blueprint, the wires are, of course, already numbered in their correct sequence.

If possible every bend should be a rightangle. Decide upon the wire which you intend to connect up and fix in your mind the directions you will have to take. Select a straight length of wire and hold it above the first point of contact; mark off the distance this wire can make in a straight line. At some point it will be necessary to bend the wire to avoid some component or other; grip the wire with the long-nosed pliers and lift it clear of the set; then holding the







Three useful hints-the first picture shows the best method of straightening wire and the two others practical tips on the soldering of flex.

is roughly as follows. First of all the soldering iron is placed on a lighted gas-ring or in the red-hot glowing coals of the domestic fire. Whilst waiting for the iron to heat up, all the soldering tags and other points of contact are smeared very lightly with flux.

the solder will immediately run and form small blobs. At this point always take care to wipe away any excess of flux. It is possible that you will experience a little difficulty at first in the process of tinning, but a little practice soon makes easy what

pliers in the right hand bend the wire against the side of the jaws with the thumb of the left hand to make a right angle.

Replace the wire in position, decide which way it must bend next, again hold (Continued on page 1004)

DECEMBER 14, 1929

is really a very simple job.

In the actual wiring of the set I can give you a very useful tip, which is perhaps one of the leastknown secrets of neat wiring. Everyone knows how difficult it is to straighten a wire with the fingers. Here is a much better way; take one of the 2-ft. lengths of wire and, if this is insulated, bare the two ends as already explained.

Insert one end of the wire in a vice and firmly grip the other end with long-nosed pliers. Exert a gentle pull on the wire until you feel a slight "give"; you will then

DECEMBER 14, 1929

1003

Monel A



SILENT BACKGROUND in which a whisper is amplified to a great degree of loudness

The Lissen 8/6 Transformer gained fame in a single season because it gave to constructors exactly what was required of a transformer-a coupling device of almost universal utility at a moderate price. The extraordinary efficiency of this Lissen Transformer has been proved since then in hun-dreds of thousands of sets—in published circuits of all descriptions.

You cannot buy a transformer that offers you better value for money. And if you consider it by the results you get when you use it, you will find that there is hardly any circuit in which this transformer cannot be used with the most gratifying results. PRICE

Turns Ratio 3 to 1 Resistance Ratio 4 to 1

8/6

THE LISSEN SUPER TRANSFORMER

-with which you get almost

perfect amplification-The laboratory curves taken of the Lissen Super Transformer prove that there is exceptionally even amplification over the whole band of audible frequencies, and it should be noted that these curves have been taken with ordinary standard valves. ratios. 31 to 1 and 21 to 1. Each Two 19/-

ELIMINATORS 117.

The law

current you set from classen Batterice is the pures? r you can get for the radio. But if you want to neliminator, use a Lissen Eliminator. You'll then get current from your mains smoother, steadier, than H.T.

H.A. current from your mains smooner, measure, that before. There are 4 types of Lissen Eliminators: one of them will almost certainly be just right for your set. Tell your dealsr what voltage your mains supply is and whether it is A.C. or D.C.; tell him that output you require, or what valves your dealsr what voltage your mains supply is and whether it is A.C. or D.C.; tell him that output you require, or what valves you and the super sector of the sector

TYPES AND PRICES

D.C. MODEL "A" Employs 3 H.T.+ tap-ping : H.T.+ 1 giving 60 volts for S.O. valves; 11.T.+2 giving 60 volts at approx. 2 m/A for detector valves; H.F.+3 giving 120/150 volts at 12m/A. 27/6

D.C. MODEL "B" D.C. MODEL "B" Employs 3 H.T.+ tappings: H.T.+1 and H.T.+2 are con-thuously variable (by means of two control knobs) and capalle of giving any desired voltage up to 120/180 volts approx. But, H.T.+3 sixing 120/150 volts at 12 mA. for pencer valves. 39/6 0310 Meiner Voltage at

Models working on 100/110 Mains Voltage give output voltages of approximately 60 per cent, of above values,

, 580 , 581 , 640 PRICE

LISSEN LTD., Worple Road, ISLEWORTH, Middles (Managing Director : T.N. COLE)




The Lissen 4-Pole Balanced Armature Unit brings something approaching loudspeaker perfection within the reach of everybody who owns a radio set. You can build any type of cone loud-speaker with it; you can use it with a big baffle board, or put it in a cabinet. You can build a linen diaphragm loudspeaker with it, or you can buy it completely assembled and ready to connect up to your set. It has a fine ad-justment, and you therefore get the utmost volume from it without chatter.

In brown moulded case with attach-ment for fitting to any type of cone PRICE 12/6

Cast aluminium Chassis, specially de-signed to give the best results 7/6 from the Unit 13-in. come for use with the above 2/6





The Christmas/ Tonic for your Radio Set !

Kower long ago you con-treated or bought your radio deciver, the Ultra Air Chrome will give it new life, increased uillance, and realistic virility. Last season's sets become trans-treated by the amazing too somethy of this wonderful double-diaphragm when speaker (Patent No. 295,625), which, since its introduction, has taken musiclans, the sease of the sease of the sease of the sease second and the sease of the bigh notes, and such realistic too of the bigh notes of the section of the bigh notes of the bigh notes of the

Manufactured in cabinet style at U12, £3 19 6; U14, £5 5 0; and upwards; and in chassis form for home assembly at 12"×10", £2 2 0; 14"×14", £2 12 0; 18"×23", £4 4 0; and 24"×24", £5 5 0. The factory-made double linen diaphragm speaker gives new life to radio receivers-old and new. Hear it at your dealer's to-night,



Fitted with the double linen diaphragm

Manufactured by Ultra Electric Limited, 661-663 Harrow Road, London, N.W.10



KR(A

Broadcasting stations classified by country and in order of wavelengths. For the purpose of better comparison, the power indicated is aerial energy.

	Kilo-	Station and	Power 1		Kilo-	Station and	Power		Kilo-	Station and	Power
Metres	cycles	Call Sign	· (Kw.)	Metres	cycles	Call Sign	(Kw.)	Metres	cycles	Call Sign	(Kw.)
				*285		Montrolion		*441	680		3.0
		BRITAIN		-200		Montpelier	TT) 0.2			Rome (Roma)	
20,00	11,751	Chelmsford	110 45 0	286				453 *501	663	Bolzano (IBZ) Milan (Milano	7.0
		CG 101010	W) 15.0		1,049	Petit Parisie		- 001	599	mian (miano	9 1.0
•200	1,500	Leeds (2LS)	0.13	288.0	1,040	Mont de Mar	san 0.3		YUC	SOSLAVIA	
•242	1,238	Belfast (2BE)	1.0	291.4	1,0293	Radio Lyons	···· 0.5	308	973	Zagreb (Agrat	m) 0.7
261	1,148	London (2) te	sts	•294	1,020	Limoges (PT	T) 0.5	429	608	Belgrade	
- 288.5	1,040	Newcastie (D	NO) 1.0	301	986	Bordeaux (P	TT) 1.0	574		Ljubljana	
288.5	1,040	Newcastle (6) Swansea (55)	() 0.13.	305.9		Agen	0.25				
288.5	1,040	Stoke-on-Tre	nt	309	970	Radio Vitus	1.0			ATVIA	
		(6)	ST) 0.13	*316	950	Marseilles (P	PTT) 0.5	*525	572	Riga	3.0
288.	5 1,040	Sheffield (6L1	F) 0.13	329	914	Grenobia (P	11) U.D		* 17		
288.	1,040	Plymouth (51	PY) 0.13	364	824	Algiers	12.0	#1 005		HUANIA	70
288.5	3,040	Liverpool (61	V) 0.13	363	825	Radio LL		*1,935	155	Kovno	7.0
288.	1,040	Hull (6KH)	0.13			(P:	aris) 0.5		N	ORWAY	
288.5	5 1,040	Edinburgh		*381	788	Radio Toulo		240	8,250	Rjukan	0.13
			EH) 0.35	414	724	Radio Maroo		*283	1,058	Notodden	
288.	5 1,0.40	Dundee (2DE	E) 0.13			(Ra	bat) 2.0	345	869	Frederiksstad	0.7
288.	5 1,040	Bournemouth	1 I	447	671	Paris (Ecole		364	8:4	Bergen	1.0
		(61	BM) 1.0		· · ·	Sup. P	TT) 3.0	453	662	Tromsoe	
288.	5 I,040	Bradford (2L	S) 0.13	468	640	Lyons (PII) 5.0	453	662		0.0
•301	005	Aberdeen (21	3D) 1.0	1,444	207.	5 Eiffel Tower	12.0	453	662	Porsgrund	
*310	995 968	Cardiff (5WA) 1.0	*1,725	174	Radio Paris	12.0	*493	603	Octo	
356	843	Brookman's						100	000	Oslo	
		P	ark 30	+010		ERMANY	0.5		P	OLAND	
*377	797	Manchester		*218	1,373	Flensburg	0.5	•313	9.59	Crean	0.5
	130	(2)	ZY) 1.0	*227	1,319	Cologne	4.0	*335	896	Posen	1.2
*393	753	Glasgow (5SC	1.0	*234	1,283	Münster .	3.0	385	779	Wilno	0.5
*479	753 626	Daventry (50	(B) 25.0	•239	1,256	Nurnderg	Z.U	*408	734	Kattowitz	10.0
1,554	193	Daventry	,	*246	1,220	Kiel	0.35	*1,411	212 0	Warsaw	8.0
-,	/ -35	(5)	(X) 25.0	•246	1,220	Cassel	0.25	-,		,	
			,	*253	1,184	Gleiwitz	2.0		RC	UMANIA	
		USTRIA		•259	1,157	Leipzig	1.0	*301		Bucharest	12.0
*246	1,220-	Linz	0.5	*270	1,112	Kaiserslaute		-			
*283	1,058	Innsbruck .	0.5	•276	1,085	Köinigsberg	2.5	*825		USSIA	
•352	851	Graz	7.0	•283	1,058	Magdeburg	0.5		364	Moscow (PTT) 20.0
*453	666	Klagenfurt .	0.5	*283	1,058	Berlin (E.)	0.5	938	330	Moscow	
*517	5 81	Klagenfurt . Vienna	15.0	•283	1,058		0.5				P.) 75.0
				*319	941	Dresden	0.25	1,000	300	Leningrad	20.0
		ELGIUM	1	*319	941	Bremen	0.35	1,060	283	Tiflis	10.0
208	1,440	Radio_ Con	fer-	•325	923	Breslatt		1,100	272.7	Moscow Popo	11 40.0
		ence, Brusse	S	*360	833	Stuttgart	1.5	•1,301	230	Kharkov	4.0
235.	5 I,273.	5 Charleroy (L	L) 0.25	+372	806	Hamburg	1.5	1,481	232.5	Moscow (Kon	n) 40.0
246	1,220	Schaerbeek-		*390	770	Frankfurt	1.5			SPAIN	
	-	Brus		*418	716	Berlin	1.5	251		Aimeria (EA)	T19) 1 0
244	3,289	Ghent	0.5	*453	716	Danzig	0.25	268	1,193	Barcelona	110/ 1.0
294	1,020	Liege	0.1	*456	657	Aachen	0.35	200	1,121	Darceiona	13) 10.0
312	961.	Arlon	0.25	+473	635	Langenberg	13.0	314	orf	Outodo (EAL	10) 10.0
336.	0 890	Velthem	8.0	533	563	Herzogstand		*349	956 860	Oviedo (EAI	19) 0.0
*509	590	Brussels	1.0 .		5-5	(Bay	aria) 0.5	010	000	Barcelona	111 00
	CZECH	O-SLOVAK	A	*533	563	Müaich	1.5	*368	815	Seville (EA)	J1) 8.0
*263		Morava-Ostra		*560	536	Hanover	0.35	416			
*279	I,I39 I,076	Bratislava .		566	520.	8 Augsburg	0.25	410	- 723	San Sebastian	18) 0.5
•293	1,022	Vocion	2.0	566	520.	8 Freiburg	0.35	424	-	(EA Madrid (EAJ	(18) 0.5 7) 2.0
*342	2,028	Kosice) 2.4	•1,635	182.	5 Zeesen	30.0	453	707	Salamanas	1 2.0
*487	878 617	Brunn (Brno Prague (Pra	ha) 5.0	2,100	142	NT	70.0	100	662	Salamanca	22) 1.0
101	017	* rague (trial	44) 0.0	2,290	131	Norddeich	10.0			(EAJ	22) 1.0
	DI	ENMARK		-,					S	WEDEN	
•281	3,067	Copenhagen		000		ND DUCHY		231	I,30I	Malmo	0.6
	-,,	(Kjobenha	vn) 0.75	223	1,346	Luxembourg	3 3.0	*257	1,160	Höyrby	10.0
1,153	260	Kalundborg			Н	OLLAND		270	3,112	Trollhattan	0.45
		THONIA		31.4		Eindhoven		•322	933	Gosteborg	10.0
*297			(n) 0.7		31554	()	PC J) 25.0	. 332	905	Falun	0.5
	1,010	Reval (Tallin		+208	1,004	Hilversum (until	•436	689	Stockholm	1.5
F	- F	INLAND			a,004	5.40 p.m. G.	M.T.) 65	*542	554	Sundsvall	0.6
*221	1,355-	Helsingfors .	0.9	•1.071	280	Hilversum	6.5	*770	389	Ostersund	0.6
*1,796	167	Lahti	40.0	*1,071	280	Scheveninge	-R-	1,200	250	Boden	0.6
100						Ĥ	aven 5.0	1,200 *1,348	222.	5 Motalo	30.0
		RANCE		(from	10.30 a	m. to 5.40 p.m	1. B.S.T.)				
31.6	5 9,479	Radio Expe	F1-	*1,875	160	m. to 5.40 p.n Huizen (af 5.40 p.m. G.M	ter)	+403		TZERLAND	10
1000		mental (Paris		1	300	5.40 p.m. G.M	I.T.) 6.5	*403	743 653	Berne	1.0
175	3,734	S. Quentin .	0.1		H	UNGARY		+459 680		Zurich	0.63
214	1,400	Fécamp (Ra	oth	550	515	Budapest	20.0	760	443	Lausanne	0.6
000		Norman		000	515	Budapest . CELAND			395	Geneva	0.25
220	1,364	Beziers	0.1	*1,200	250		1.0	1,010	297	Basle	0.25
238	1,260	Bordeaux (R	adio						Т	URKEY	
	-	Sud-Òu		1	RISH	FREE STAT	TE	•1,200		Stamboul	5.0
0.00	1,256	Radio Nimes	0.25	*225		COTR (IFS)	1.0	1,000	- 30		0.0
239			s 0.3	*413	725	Dublin (2R)	N) 1.0				
244	1,229	Juan-les-Pin		1							
244 *255	1,229 1,175	Juan-les-Pins Toulouse (P)	1) 1.0			TALX					
244 *255 *265	1,229 1,175 1,130	Lille (PTT) :	0.7	291	1,031	Turin (Torin	10) 7.0	All	wavelen	ths marked	with an
244 *255 *265 268	1,229 1,175 1,130 1,121	Lille (PTT) . Strasbourg .	0.7	291 •330.3	1,031 3 908	Turin (Torin Naples (Nan	no) 7.0	asterisk	have t	been allotted a	with an according
244 *255 *265	1,229 1,175 1,130	Lille (PTT) :	0.7	291	1,031	Turin (Torin	no) 7.0	asterisk	wavelen have l Plan de	been allotted a	with an according

GENTLE ART OF " THE WIRING "

(Continued from page 1002)

with pliers and repeat the bending process. Continue until the wire has completed its run and then cut off the shaped portion from the total, leaving about an inch to spare. This will allow for any slight inaccuracy.

Now place both the bared ends in position and complete the operation by soldering the wire to its connections. T find a set-square very useful for checking the accuracy of angles; one faulty angle throws out the whole appearance. Each succeeding wire length is treated as before and with a little patience the result will be a neat and efficient set that you will be justifiably proud in showing your friends. Set-building really does take on an added fascination when the wires are properly shaped and soldered.

Since the original Vienna transmitter has been installed at Graz, thus allowing the programmes to be picked up at greater distances, the latter's broadcasting plant has been temporarily installed at Salzburg. Tests will be carried out within the next few days.

THE NEW MARCONI LICENCE Its Salient Points

Some months ago we reported line of an agreement which had been 'OME months ago we reported the outreached between the Marconi Company and the wireless manufacturers with regard to the licence payable on wireless sets incorporating Marconi patents. Some time has inevitably elapsed in putting that agreement into definite shape, but there has now been issued the form of licence which in itself embodies the agreement reached months ago and now completed in detail. No manufacturer is compelled to take this licence, but the Radio Manufacturers' Association, which negotiated the agreement, recommends the trade to adopt it.

The Grantors of the licence are Marconi's Wireless Telegraph Co., Ltd., and the Gramophone Co., Ltd., while the Licencees are the manufacturers of apparatus embodying certain patents, the property of the Marconi Company, the Radio Company of America, the British Thomson-Houston Company, and the Gramophone Company, as set forth in the schedule accompanying the licence.

We cannot afford space to publish the licence in detail, nor would such a course serve any general advantage. We propose merely to give a brief summary, in order that the reader may see at a glance the position existing between the Grantors and the Licencees.

Firstly, the licences cover the period August 28, 1928, to August 28, 1933, and are for the purpose of manufacturing broadcast-receiving apparatus for the reception of *sound* (note the restriction) broadcast by wireless, but only for private or domestic use, or for charitable, educational, and similar purposes. The licence does not cover valves or loud-speakers.

Apparatus manufactured under the licence may not be exported, neither may apparatus constructed in accordance with the patents be imported.

Apparatus manufactured under the licence will bear a plate supplied by the Marconi Company.

It is a condition of every sale or hire that the Licencee makes the conditions of the licence binding upon and observable by every purchaser or hirer.

The Licencees will pay a royalty of 5s. in respect of each and every valve employed in the broadcast-receiving apparatus manufactured under the licence. This 5s. per valve must be paid whether or not the apparatus embodies or utilises any invention which is the subject of any of the patents shown in the schedule to the licence; a royalty of 5s. per valve is also payable on "kit" sets, but only, in this case, if the sets embody the inventions covered by the patents in the schedule.

On battery eliminators coming within the scheduled patents and on each set of (Continued on next page)



1005



Climax H.T. Mains Units this Xmas. For your own set and to give to your friends. The best you can get-the best you can give. Popular prices. Every modern improvement. A.C. models have Everv new metal rectifying units eliminating all valve trouble. Negligible upkeep costs. Ten Voltage Tappings. For all Mains voltages 40/100 cycles. A.C. Model U.20, Price £4/5/0, up to 120-v. H.T., up to 20 milliamperes. A.C. Model U.50, Price £5/15/0, up to 200-v. H.T., up to 50 milliamperes.

Improved D.C. Model H.T. Unit-the-most popular D.C. Mains Unit on the market-has Ten Voltage Tappings. Output 50 m/a total, 10 m/a at tappings. Price complete, 34/-.



CLIMAX CHELLOSET AN AMAZINGLY SELECTIVE LONG RANGE 2-VALVE ALL-ELECTRIC RECEIVER Many important features, one dial tuning, dual wave switch to eliminate coil chang-ing, Westinghouse metal rectifier, volume control. No batteries whatever. Operates entirely from A.C. Mains. Walnut finished cabinet. Price only £9/17/6 complete with valves, royalties and full mains equipment. The finest value yet offered in all-electric receivers.

Obtainable from all Radio Dealers.



CLIMAX RADIO ELECTRIC LTD., Haverstock Works, Parkhill Road, Hampstead, London, N.W.3 Telephone : Primrose 1171-2

component parts thereof the royalty will be 10 per cent. of the net selling price in the case of separate units, and in other cases the sum of 5s.

Should the Grantors themselves have to pay royalty to a third party, such additional royalty must also be paid by the Licencees.

The sum of £50 is payable on the execution of the agreement. The term "broadcast-receiving appara-

tus" includes battery eliminators but excludes: (1) Gramophone and wireless receiving apparatus; (2) apparatus employing multiple-stage valves, but a screen-grid or pentode valve is not deemed to come within this category.

A most interesting point is that the Licencees themselves agree to grant to the Grantors licences to make and use any of their inventions applicable to broadcastreceiving apparatus other than valves or loud-speakers, but should a Licencee's invention not be an improvement or development of one of the patented inventions included in the schedule, then the Grantors must pay the Licencees a royalty (generally 10 per cent. of the net selling price).

CONSTANT-COUPLING CIRCUITS

WHEN using ordinary magnetic reaction, the coupling factor between the plate and grid coils tends to increase with the frequency to which the receiver is tuned, thus making it difficult to keep the set from oscillating when it is adjusted to receive a short-wave programme. There are several ways in which this difficulty can be overcome, one of the best being the well-known Loftin-White constant-coupling circuit.

Another simple expedient has recently been protected by the British Thomson-Houston Co. It consists in shunting the plate reaction coil with a resistance and condenser in series. The shunt circuit automatically diverts a larger proportion of the current from the reaction coil at high frequencies than at low, thus maintaining constant the effective flux linking the two coils for all settings of the tuning condenser B. R.

The group of short-wave commercial transmitters at Kootwijk (Holland) will, it is understood, be augmented by the addition of three new transmitters equipped for working in C.W. and radio-telephony, which are now under construction. These will use the call-signs PCO, PCS, and PDM, and have been allotted wavelengths of 15.686, 16.60, and 16.182 metres respectively.

A recent appointment of interest, is that of Mr. R. Hope to the post of Sales Manager of Messrs. Graham-Farish, Ltd., the wellknown firm of wireless manufacturers. Mr. Hope comes from the Midlands, and has been connected with the wireless trade since the early days of broadcasting.

POPULAR RANSFORMER



NEWGATE STREET, LONDON, E.C.4 Opposite G.P.O. Tube Station.

DECEMBER-14, 1929

1007

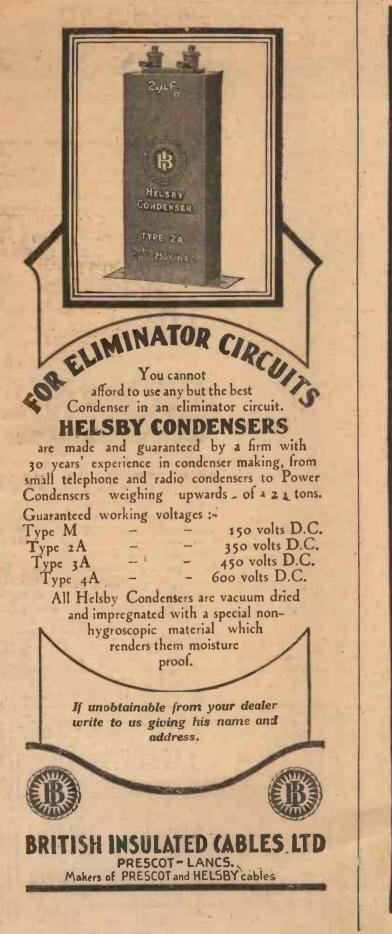
Amateur Wireles

Non-Indicating. P.G.5 20 a.h. 2v. 9/-

P.G.7 30 a.h. 20. 11/-

P.G.9 40 a.h. 20. 13/-

P.G.11 50 a.h. 20 15/-



Oh for an L.T. I can depend on!

With Indicating Floats

P.G.F. 5 11/9 20 a.h. 20. (as illustrated)

P.G.F.7 30 a.h. 20. 13/9

P.G.F.9 40 a.h. 2v. 15/9

> You need never again experience the disappointment of missing part or all of a much-looked-forward-to programme through your L.T. suddenly giving out.

> Get a Peto & Radford P.G.F. accumulator which gives you warning that its energy is low.

> The P.G.F's indicating floats ensure that you always have a sufficiency of current to carry you through the programme. A single glance at these tells you whether the accumulator is

charged, half-charged, or running out

It embodies these further special features. The plates are sturdy. Paste is held by interlocking grids. The lid is of crackproof, acid-proof Dagenite, hermetically sealed at the edges. Terminals have acid-proof glands, and, because of their different diameters, they cannot be reversed. There is ample acid-room, and plates are held in place by glass key-ways in the box.

Like every other P & R Battery, the P.G.F. is guaranteed for six months.

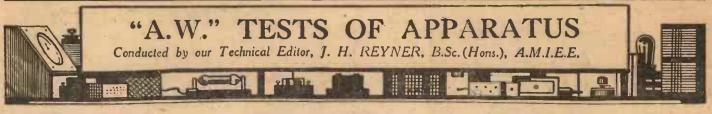
93, Great Portland Street, London, W.I.

(Telephone : Langham 1473)

Glasgow Denti Scive Place Place PETO & RADFORD DETO & RADFORD DETO & RADFORD ACCUMULATORS The beginning and the end in POWER This announcement is issued by THE NATIONAL ACCUMULATOR CO., LTD.


To Ensure Speedy Delivery, Mention "A.W." to Advertisers

1008



M.P.A. Speaker Unit

THE M.P.A. speakers have enjoyed a large amount of popularity, due in some part to the efficiency of M.P.A. cone units. This unit is an extremely compact article having a depth behind the baffle board of $1\frac{3}{4}$ in. only and a maximum diameter of $2\frac{1}{2}$ in.; it may, therefore, be used with all types of cone whether concave or convex. The magnet system is made up of a vibration reed which rests near two electro-magnets converging together in the form of a V. A small horseshoe magnet completes the circuit. The electro-magnet can be moved towards or



The M.P.A. cone loud-speaker unit

away from the reed by adjustment of a knurled knob.

The unit is completely enclosed in a metal case with extra earth terminal. It has always been our experience, particularly with portable receivers that the efficient screening of a loud-speaker unit aids considerably in stabilising a lowfrequency amplifier due to the liability for coupling to occur between the electromagnet and other low-frequency apparatus. This feature, therefore, of enclosing the magnet winding in a complete metal case is commendable from every aspect. We tested a number of speakers employing the unit, including the standard plaque and other cabinet models. In every case the reproduction was entirely satisfactory.

This unit can be recommended for driving all types of cone diaphragm. The makers are M.P.A. Wireless, 62 Conduit Street, W.I.

Carrington Unit Chassis

THOSE who make up their own loudspeakers often adopt the practice of mounting them in cabinets. For this purpose, it is necessary to have a chassis or other device for holding the unit in position. A practical and inexpensive device for mounting the unit is marketed by the Carrington Manufacturing Co., Ltd., of Camco Works, 24 Hatton Garden, E.C.

It comprises a wood bracket drilled to hold such popular units as the Ormond, Blue Spot, and Brown Vee and is made in two sizes for 12 in. and 15 in. cones. This, of course, assumes that the edge of the cone is on the same level as the base of the bracket.

When mounting the bracket in a cabinet, it is only necessary to drill a single hole in the base of the cabinet through which a bolt with wing nut may be placed. By loosening the wing nut, the bracket can be moved backwards or forwards in a slot to an extent of 2 in.; this gives a reasonable adjustment of the unit.

The unit itself can be mounted without any difficulty,

This is a practical device and sells at is, or is. 3d., according to the size.

In a recent report on the Yep crystal it was stated that the price is 2s. 6d. It should be noted that the price of the crystal, complete with a suitable catwhisker, is only 6d.

Climax A.C. Unit

THE name Climax has been associated for many years with apparatus for obtaining supply from the mains. Both H.T. and L.T. eliminators can be obtained suitable for A.C. and D.C. supply mains. It was with interest, therefore, that we tested one of the latest pattern Climax A.C. mains units.

This unit has been provided with ten tappings, marked in graduated voltages from 50 to 200, and in every case we found on test that the voltages were within a few per cent. of their rated values when a total load of 25 milliamps was being taken from the unit.

The unit was tested on a standard three-



A very efficient A.C. H.T. unit-the Climax

valve set incorporating a screen-grid H.F., detector, and pentode. The unit delivered the necessary power silently and with every satisfaction.

It is neat in appearance and may be recommended to readers. The address of the makers, of course, is Climax Radio Electric, Ltd., Haverstock Works, Parkhill Road, N.W.3.

In view of the large increase in the number of licensed listeners in Denmark, the Copenhagen Broadcasting Co. has reduced the tax to 5s. 6d. per annum.





FURTHER facilities have been granted by the B.B.C. for Baird television transmissions. From September 30 experiments were carried out five mornings a week at 11 a.m. In future, two further thirty-minute transmissions will be made weekly at the end of the evening programmes.

In the production of the microphone version of Anthony Hope's *The Prisoner* of *Zenda*, to be broadcast from '5GB on December 17, and from 2LO and 5XX on December 20, the organ music for the cathedral scene will be relayed from St. Mary le Bow, the City church of Bow Bells fame.

An interesting relay promised by the B.B.C. is that which is to take place on January 11, when a microphone will be installed on a launch at night and a running commentary on the Pool of London broadcast as the vessel steers its way through the shipping down the Thames.

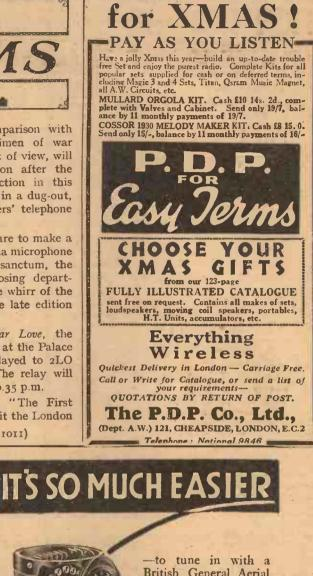
ONE

In order to effect a comparison with *Journey's End*, a new specimen of war play from the German point of view, will be broadcast from 2LO soon after the Christmas holidays. The action in this instance does not take place in a dug-out, but in a brigade headquarters' telephone exchange.

On December 16 listeners are to make a tour of a newspaper office. Via microphone they will visit the editor's sanctum, the news room, and the composing department; they will also hear the whirr of the great rotary machines as the late edition is being turned out.

Three excerpts from *Dear Love*, the musical comedy now running at the Palace Theatre, London, will be relayed to 2LO and 5XX on January 4. The relay will be taken at 8.30, 9.35, and 10.35 p.m.

Ian Hay, the author of "The First Hundred Thousand," will visit the London (Continued on page 1011)



Makea New Set

Amateur Wireless

-to tune in with a British General Aerial Tuning Unit. There is no fussing with plugin coils. Tuning is on one dial and covers all wave lengths between 220 and 2,000 metres. Easy two-hole fixing and connections are simple and clearly defined.

And this new model is not only better but cheaper.

From all dealers of repute, or direct from the Manufacturers.



NOW ONLY

ARTHUR PREEN& CO LTD **COMPONENTS SPECIFIED** In every NOTABLE CIRCUIT PUBLISHED during past year. COMPACTNESS. EFFICIENCY and RELIABILITY **UNEOUALLED** mid-) CONDENSER G (line) SINGLE In four Capacities SCREW .00'5 CONCEALED FRICTION BRAK DIGTAIL .00035 .00025 *.00015 each * Double spacing of vanes for Ultra Short-wave work. WEIGHT 43 OUNCES - - 23 -----Full Catalogue sent post free on receipt of postcard THE FORMO CO., CROWN WORKS, CRICKLEWOOD LANE, LONDON, N.W.2.

OR MORE

AN EASY PRIZE COMPETI-TION FOR EVERY READER WHAT IS YOUR IDEAL SET

E are giving here a series of questions which we should like every reader to answer. Will you, both to please us and to assist your fellow-readers, take up your pen now, while the matter is fresh in your mind, and insert your answers? Then cut out the form and post it to us at once.

The competition definitely closes on Monday, December 16, 1929.

With all your votes before us we shall be able to decide which is the set that our readers collectively regard as their ideal. Our Technical Staff will enjoy themselves in digesting the information and in due course will be able to give all of you the benefit.

Readers whose replies agree, or most nearly agree, with the majority result will win the prizes. We bind ourselves to present prizes to the value of at least $\pounds 26$ 155. 6d.

CASH PRIZES.

1st Prize, £10 : 10 : 0

"2nd Prize, £5	:5:0	5th Prize,	£2:2:0
3rd Prize, £4	:4:0	6th Prize,	£1:1:0
4th Prize, £3	: 3 : 0	7th Prize,	10 : 6

RULES:

Every competitor agrees to accept the Editor's decision as final and legally binding.

final and legally binding. The list here printed must be used and the replies inserted

IN INK. A competitor may submit more than one coupon, but cannot gain more than one prize.

Should two or more competitors tie for place, the Editor will decide the next step. We shall not be responsible for entries lost or mislaid.

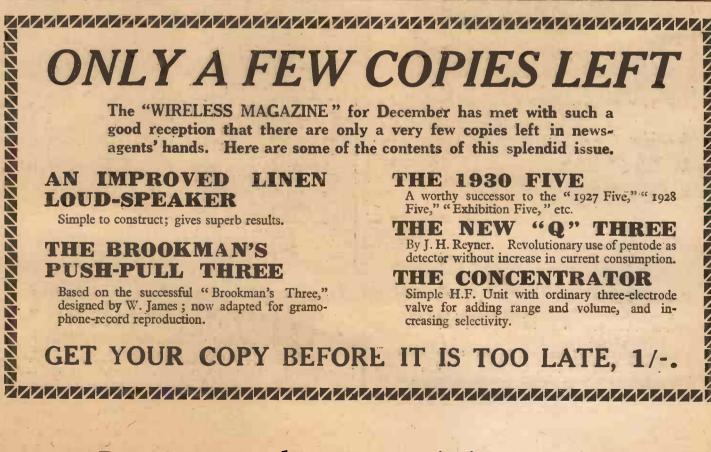
No employee of Bernard Jones Publications, Limited (the proprietors of AMATEUR WIRELESS) may compete.

The names and addresses of prize-winners will be announced (*if possible*) in the issue of AMA-TEUR WIRELESS published just before Christmas,

Address Your Envelopes: "Ideal Set," Amateur Wireless, 58-61 Fetter Lane, London E.C.4.

ADDRESS

14/12/29

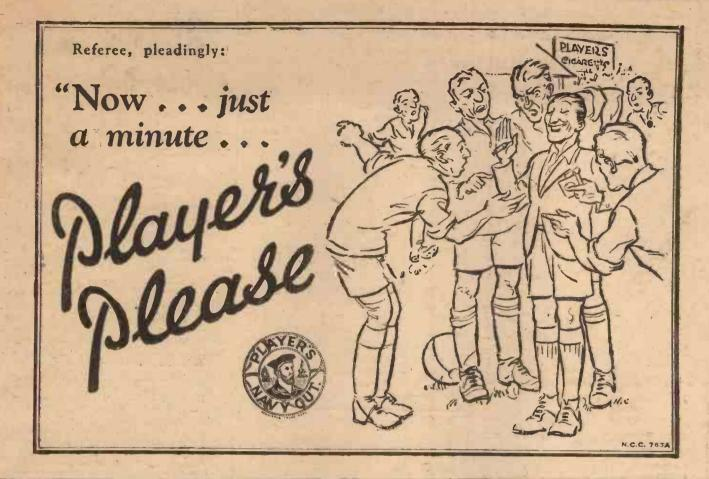


(I)	How many valves would you have in your ideal set?
(2)	What sequence do you prefer—(H) H.F., detec- tor, and L.F. stages, or (D) the detector valve followed only by L.F. stages?
(3)	If an H.F. stage is used, do you want single-dial tuning of the whole set? Say "Yes" or "No"
(4)	Do you prefer a screen-grid valve in the H.F. stage? Say "Yes" or "No"
(5)	In L.F. stages, do you prefer (R) resistance- capacity coupling or (P) push-pull transformer, or (O) ordinary transformer?
(6)	Do you prefer (C) output choke or (T) trans- former output? If neither, leave blank
(7)	Would your ideal set act also as an amplifier for gramophone records? Say "Yes" or "No"
(8)	In wiring, do you prefer (N) nut-and-screw or (S) soldered joints?
(9)	For tuning-in both medium and long waves, do you prefer (Ic) interchangeable coils or (Sw) panel switching?
(10)	Do you prefer (E) ebonite panel with wooden baseboard or (M) metal panel with metal base- plate?
(11)	Should the volume control be (A) after the detector or (B) before the detector?
(12)	Which suits your convenience—(Ba) battery operation or (Ma) mains operation?

DECEMBER 14, 1929

Pages 1011 and 1012 are missing

1010





(🚽

Head Office and Works: RADIO WORKS, LETCHWORTH, HERTS.

produces faithfully the full musical range. Really amazing value. List No. 364 - 19/6 Special Tracksarm designed for use with above---

List No. 365 - - - 10/= Write for free copy of the Bowyer-Lowe Component Folder "Put life Into your Set."

In association with





Please Mention "A.W." When Corresponding with Advertisers

Recordaphones Ltd.

1013



what struck me as strange was that the Königswusterhausen programme was received at greater strength than the one from Holland, though the latter is rated at 25 kilowatts, whereas the German is apparently 8 kilowatts.

Another thing that puzzles me is that I have only once been able to tune in 5SW (Chelmsford), although it is rated at 15 kilowatts; yet the German station comes in (though fading sometimes) at full loud-speaker strength. The set is a detector and two L.F. (one R.C. and one transformer).

I had a curious experience the other day when I lighted on the transatlantic telephone service, of which I could only receive the speech from the American side faintly on the loud-speaker. I don't know the wavelength, but it was about 6 degrees on a .0005 condenser above the German, using a 7-turn secondary in the aerial circuit and a 3-turn primary (untuned). I suppose it was the beam service; but I had thought the transatlantic telephony was conducted on long wavelengths-of the order of 2,000 or 3,000 metres.

F. W. S. (Glasgow).

ET "Amateur Wireless" Solve Your Wireless Problems

"Amateur Wireless and Radiovision." Price Threepence. Published on Thursdays and bear-ing the date of Saturday immediately following. Post free to any part of the world : 3 months, 4s. 6d.; 6 months, 8s. 9d.; 12 months, 17s. 6d. Postal Orders, Post Office Orders, or Cheques should be made payable to "Bernard Jones Publications, Ltd."

General Correspondence is to be brier and written on one side of the paper only. All sketches and drawings to be on separate sheets. Contributions are always welcome, will be promptly considered, and if used will be paid for. Queries should be addressed to the Editor, and the conditions printed at the head of "Our Communications printed at the head of "Our Information Bureau" should be closely observed. Communications should be addressed, accord-ing to their nature, to The Editor, The Adver-tisement Manager, or The Publisher, "Amateur Wireless," 28-61 Fetter Lane, London, E.C.4.

SUPER-MICROPHONES



New, highly sensitive, made on the latest principle, a vast improvement over all other types; will pick up whispered strongly amplify and transmit speech and out over atlance, through Loud-speaker or Headphones. Bplendid instruments for Headphones. Bplendid instruments for Headphones. Bplendid instruments for THEAKING TELEPHONE. Announce SPEAKING TELEPHONE. Announce STROWN: each instrument flery black channelled and fitted with a 3 ft. slik connecting cord. Despatched 8/6 by return post.

SPECIAL MICROPHONE TRANSFORMER for connecting Super-Microphone to Radio Head-phones, Loud-speaker, Valve Set, or Valve Amplifier 6/-SMALL 10 OHMS EARPIECE

for use with Super-microphone as a HIGELY EFFICIENT DEAF AID, or Detectaphone, etc.; thin 3-ft. sik con-necting cord fitted. Earpiece finely black enamelled, 6/-Full Directions for use of Super-Microphone for many purposes and Diagrams of connections free.

FREDK. ADOLPH, Actual Maker, Phone: 27, Fitzroy Street, London, W.I. MUSEUM 8329





"A.W." Solves Your Wireless Problems

DECEMBER 14 1929

BELLING-LEE

MADE BY



DECEMBER 14, 1929

1015

Amateur Wireless





"THE MODERN RADIO SLEUTH" (Continued from page 998)

C, D, G, adopted by Stuttgart, and the A flat and D flat of Koenigsberg, the three pizzicato notes, F, D, A flat, as from a violin, of Cracow, or the long dash -, the morse letter T -, used by Milan."

"Are morse signals also used?" asked Botson.

"Too many of them, as a matter of fact, to make your task easy, although, in some instances, they help, by the letter or combination of letters sent. Warsaw may be recognised by the W (. — —), Hamburg by its HA (....), Bremen, BMN (--— — .), Graz K, (— . —), Hanover, HR

(....), and Kiel, KL (-.-.). Many studios have kept to the metronome, which was introduced some two or three years ago by Breslau, and here again a small amount of observation may assist in identifying the transmitter, as the beats per minute vary greatly. Count those of Berlin through Koenigswusterhausen; you will register roughly two hundred and ten in one minute. Take these down, they may prove useful "

Those "Beats"

"Belgrade, 120 beats; Breslau, 240; Bucharest, 125; Frankfurt, 100; Vienna and its relays, 150; Kattowitz, 60 double beats, as of a hammer hitting a wooden slat; Kosice, 80; Leipzig, 240; Lyons, 190; Radio Maroc (Rabat), 60; Posen, 240; Stamboul, 120; and Zagreb, 106. I may have omitted some, but these will do to go on with."

"In those instances in which a call can be heard. I admit, the task is facilitated, but on occasions I have not understood the name of the city mentioned by the annonncer."

"For the sole reason, my dear Botson, that the native name was used, and did not necessarily correspond with that to which we are accustomed in the English language. You would hear Belgrade as Beograd, Bucharest as Boo-koo-recht, and Budapest as Boo-da-pescht, Huizen as Hoyzen. The Italians call their stations Torino, Roma, Napoli, Genova; the Poles, when announcing, would mention Warsaw (Varschavva), Kat-o-wit-see, Posnan (Posen), and Cra-cooff (Cracow); Wilno retains its name, but the word Uwaga is substituted in the call for Hallo. As a matter of fact, many native names are used. I may mention Moskva (Moscow), Wien (Vienna), and Kaunas (Kovo), not forgetting Dublin and Cork calling under the disguise, Se Seo Radio ath Cliath agus Radio Corcaighe. And now, my dear Botson-



MARL A GRAMOPHONE Or buy Cabinets for Wireless. At a quarter shop prices. Order Bet as shown. British double epring motor Izin, velvet turntable, swan arm, matal soundbox, amplifter, needle cups, for \$1. 18. 6 p.p. and build your own Cabinet. Machines sold by others a\$ f10-820 do not contain better titings. Motors from \$6. Repair parts. Lists free. 64 pp.1930 Catalogue drawing and how to make Gramos 34.

PREPAID ADVERTISEMENTS Advertisements under this head are charged THREEPENCE PER WORD, minimum charge THREE SHILLINGS.

THREE PHILLINGS. DEPOSIT SYSTEM As the Fublishers cannot accept responsibility for the fona fides of advertisers in this publication, they have introduced a system of deposit which it is recommended should be adopted by readers when dealing with persons with whom they are unacquainted. It is here explained. Intending purchasers should forward to the Publishers the amount of the purchase money of the article advertised. This will be acknowledged to both the Depositor and the yendor, whose names and addresses must necessarily be given. The deposit is retained until advice is received of the completion of the purchase, or of the article having been returned to and accepted by the Vendor. In addition to the amount of the Deposit, a Fee of 6d, for sums of £1 and under, and 0.5 to amounts in excess of £1, to cover postage, etc., must be remitted at the same time. In cases of persons not resident within the United Kingdom, double tes are charged. "Marteur Witheless", Advertisement Department, Stor Fertren LANE, LONDON, E.C.4.

DECORATE YOUR LOUD-SPEAKER YOURSELF. Transfers giving painted effects on Fabric, Wood, Metal, etc. Sample and catalogue 1/-. A.W., Axon Ltd., Jersey, England.

WIRELESS OPERATING APPOINTMENTS-Fees payable after qualifying (for boarding students). Mors Wireless School, Manor Gardens, Holloway, N.7.

WIRELESS DORTABLE SETS with Five New Cossor Valves for nine guineas. Less than components cost. Compar-able with any set double this price. Beautiful Suitease; two aerial windings; English Batteries and Accumulators. All inclusive, efficient sets. Royalties paid. A magnificent Xmas gift. If you are in London, may I fix an appoint-ment. If you are not in London, may I send you particu-lars. G. Hodgson, 53 Windsor House, Victoria Street, Wethinster, London, B.W.

WIRELESS AND GRAMOPHONE CABINETS. - Ready to assemble, or assembled, Lists free. D Mendip Industries, Winscombe,

Bastenber, of also ended, "Labornet," in analytic, principle, and the principle, and pr

FIT A "SELECTA," cut out unwanted stations, sub-stitute for wave-trap, ensures fine tuning. Sent post paid 2/9. Richardson's Radio, 70 Chequer Road, stitute for paid 2/9. Doncaster.



DECEMBER 14, 1929



Lotus Logarithmic Condensers pass the test

Technical writers, the press and the leading manufacturers of circuits are constantly recommending Lotus Logarithmic Con-densers. Why not use these proved Condensers in your set? The ball bearings and the chemically cleaned special brass vanes and end plates ensure a smooth firm movement and perfect conductivity and the ample spacing prevents any chance of short circuiting of the vanes.

Every Lotus Component from a Variable Condenser to a simple switch is the product of experience and experiment—a master-piece of mechanical perfection. Make a point of building your next set with Lotus Components.

PRICES

.0005	Condenser	-	-	5/9
.00035	Condenser	-	-	5/7
.0003	Condenser	-	-	5/6
.00025	Condenser	-		5'3
.00015	Condenser	-	-	5/-
Fr	om all Radio	De	alers.	
-				



Made in one of the most modern radio factories in Great Britain.

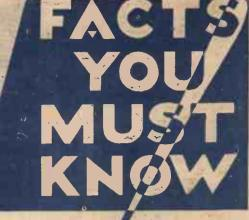
You will Help Yourself and Help Us by Mentioning "A.W." to Advertisers

iv

DECEMBER 14, 1929



The Lewcos Fixed Potentiometer Is designed to give smootl-reaction control on all Radio Receivers.





The Lewcos **Dual Unscreened** Coil For Triodes and screened-grid valves. Wavelength range: 235 - 550 and 1,000 - 2,000 metres.

SEND

Coloured Connecting Wire

per 10-ft. Coil



The Lewcos Binocular. Coil Specially designed with Field-less and Astatic windings to prevent inter-action.

FOR THESE

DESCRIPTIVE LEAFLETS

R.34 - C.T.- Coils R.35 "Q" Coils - -----

R.36 Standard 6-pin Coils

R.37 Binocular Coils

R.51 Short-wave Coils

R.58 3 Valve Kit

R.33 H.F. Choke

Lewcos Radio Products are firm favourites with expert and amateur alike. As laboratory tests and experiments show, Lewcos Products are conspicuously sup r or in both quality and performance.

The List of Leaflets printed below will give you the concise facts of the components in which you are interested. Send for one or more to-day.




RADIO PRODUC FOR BETTER RECEPTION

	,	C	0	L	F	0	N	
--	---	---	---	---	----------	---	---	--

To THE LONDON ELECTRIC WIRE COMPANY AND SMITHS LIMITED, CHURCH ROAD, LEYTON, LONDON, E.10 In accordance with your offer in the December 14th issue, of "Amateur Wireless" 3 inter 1 please send leaflet(s) No.(s) ------NAME -----ADDRESS DATE

Printed in England. Published by Bernard Jones Publications, Ltd., 58/61 Fetter Lane, London, E.C.4 Sole Agents for South Africa: CENTRAL NEWS AGENCY, LIMITED. Sole Agents for Australasia: GORDON & GOTCH, LIMITED. Saturday, December 14, 1929



16

2250

2000

1750

"We are pleased to report that the Lewcos H.F. Choke is, in our opinion, the most efficient Choke we have tested, there being no

rested, there being no sign of instability even when using 150 volts H.T. on the Anode of the S.G. Valve. The construction is massive and well finished, and its design places it in

its design places it in thefront rank of high-

class components."

An appreciation from Industrial Progress (International), Ltd., Bristol

Trade Counter and Cable

Sales: 7, Playhouse Yard, Golden Lene, London, E.C.1

RECEPTION

Amateur Wireless

"The Most Efficient Choke We Have Tested"

H F CHOKE CURVES The owing the performance of the Lewcost HFChoke compared with other makes LEWCQS SELF OSCILLATION WITH AVERAGE CIRCUIT

WAVE LENGTH METRES H.F. CHOKE Price 7/9

The above letter is a further appreciation of the unique qualities of the Lewcos H.F. Choke. The fine materials and the high-class workmanship used in its manufacture make it supreme. The terminals are arranged one at the top and the other at the base of the Coil, to eliminate the risk of additional self-capacity in the wiring of the receiver.

10

The H.F. Choke curves illustrated above show the astonishing performance and advantages of the Lewcos Choke over other makes. A fully descriptive leaflet will be sent on request.



THE LONDON ELECTRIC WIRE COMPANY AND SMITHS LIMITED Church Road, Leyton London, E.10

RADIO

PRODUCTS

Please Mention "A.W." When Corresponding with Advertisers

FOR

BETTER

Amateur Wireles



Advertisers Appreciate Mention of "A.W." with Your Order

Nev rocess

ontod

SHOCK-PROD

THE ONLY PENTODE NO SE PROOF/

VALVE WITH INTERLOCKED BREAK-PROOF

HE elements of the NEW Cossor Pentode are double locked in

position—braced to a girder-like rigidity. This exclusive Cossor system of construction definitely prevents individual movement. Even the hardest shock cannot mar their perfect alignment, and because of their rigidity they cannot vibrate and so cause micro-phonic noises. For nower and for long life use the NEW Cossor Pentode in your Receiver. No other Pentode Valve has this wonderful system of Interlocked Construction.

> 2 volt type now available The NEW Costor 230 P.T. (2 volts, ·8 amp) Impedance 20,000, Amplification Fac-tor 40. Anode volts 100 to 180. Price 25/-Price 25/-

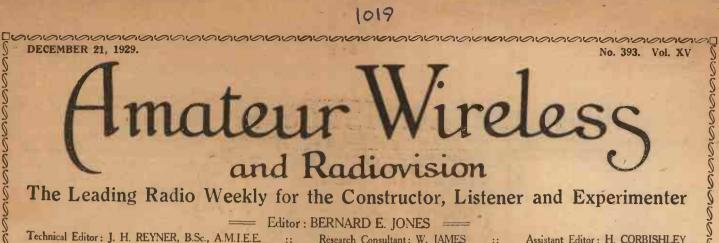
> Cossor 4 volt Pentodes are also obtainable from all Wireless Dealers.

A. C. Costor Led. Highbury Grove, London. N.S.

The NEW cossor PENTODE 2866- A

CONSTRUCTION

To Ensure Speedy Delivery, Mention "A.W." to Advertisers



:: Research Consultant: W. JAMES

Assistant Editor : H. CORBISHLEY . .

The New 2LO-Good Tuning-Enter Adrian Boult-The "Palace" Concerts-Skating to Radio Music !- The New "All Britain Three"

The New 2LO-Readers will now have Mr. Adrian Boult is to be the B.B.C.'s new had ample opportunity to see for themselves the new conditions brought about by the opening of the new 261.3 metre regional transmitter. Not a very grand opening, was it? A gramophone record of Samson and Delilah ! There is little excuse for those who get mutual interference. The separation is 306 kilocycles as against the 214 kilocycles previously obtaining between 2LO and 5GB. The B.B.C. says that no complaints were phoned through on the opening day


Good Tuning-No valuable information has yet come to hand regarding the respective ranges of the two transmitters. We await it with interest. As you know, the present arrangement is that the lower-wave Regional and Daventry 5XX put out the same programme-the reason being that it is anticipated that the higher-wave Regional will have the greater range and will provide a better alternative. If this doesn't turn out to be so, this rather upsets the apple-cart! Most sets work better lower down.

Enter Adrian Boult-As was forecast in AMATEUR WIRELESS a long while ago,

musical director. He will assume the post on May 15 next year. He has been the director of the Birmingham City Orchestra since 1924. He was educated at Westminster and Christ Church, Oxford, being president of the Oxford University Musical Club in 1910. Since 1918 he has conducted for the Royal Philharmonic Society, the Liverpool Philharmonic Society, and has also conducted the London Symphony, Queen's Hall, and Royal Albert Hall Orchestras, as well as a season of Russian ballet at the Empire Theatre and concerts in Vienna, Munich, Prague, Barcelona, and the United States. He succeeds Mr. Percy Pitt, of course.

The "Palace" Concerts—The series of popular concerts held by the B.B.C. at the People's Palace in the Mile End Road, London, E.I, are now in full swing Despite the fact that the setting for these concerts is not very "high-brow," the gigantic hall is regularly packed-the reason being, frankly, that the fare provided is excellent, as witness the recently given programme conducted by Sir Landon Ronald, in which Solomon was the solo pianist. These concerts are well worth listening to, and if you are within easy reach of the "Palace," why not go and hear and see one actually being broadcast? The next is on January 9.

Skating to Radio Music!--- A skating craze is now all the rage in Australia, and every day new rinks are making their



Two well-known Continental broadcasters, (left) Munich, and (right) Bucharest

Jaaaaaaa	alliaiai	210	1010
<u>\</u>			N°
PRINCIPAL	CONT	FEN	ITS %
Š – – – – – – – – – – – – – – – – – – –			PAGE &
Current Topics			1019 9
Broadcast Artistes			1020 \$
The "1930 Eth		er"	Ő.
Makes History			1021 Š
For the Newcomer			1022 6
Those Hi-Brow Pr			1023
On Your Waveleng	0		1029 9
A Reliable Test		it	S
5 for 5s			1031 5
My Wireless Den			1032 6
Is Your Aerial the		pe?	1033
A Mobile Re-broad		• • •	1034 2
Without Fear or Fa	avour		1035
The "Pentector T	wo"		1036 \$
Gramophone Reco		ist-	0
mas			1040 6
"A.W." Tests of A	pparatus		1042 8
			K.

jaaaaaaa₀aaaaaaoj appearance. In many cases cinemas have been converted to cater for the huge crowds who want to skate. Radio music is provided at a good many of these rinks, and apparatus such as the Philips gramoradio amplifier is being used extensively


for this work. A new use for radio ! The New "All-Britain Three"— Following the success of the "All-Britain Three" produced last Christmas-time by our Technical Editor, he has now evolved a new edition—the "New All-Britain Three." Technical changes during the past year have resulted in this necessity for revision, and in the new receiver we have a really "hot" set (and a really selective one) which will put up a genuinely satisfactory performance. At the same time, owners of existing "All Britain's" will be able to convert their receivers to the new edition with the minimum of trouble and expense. The new design still makes use of "neut." H.F. coupling, so new valves won't be needed. We have said that it is selective. Well, at our Elstree Laboratories it can easily separate the two "B.P.'s"six miles away. And that's something by which to judge ! Full details will be given next week.

1020

DECEMBER 21, 1929



DECEMBER 21, 1929



The very special features of the "1930 Ether Searcher" are indicated above

OOKING through the past four issues of AMATEUR WIRELESS, I see that Mr. Sieger and I have contrived to show readers why a set for 1930 radio conditions is quite a different proposition from the type of

set that has so far given satisfactory results. Long before we designed the "1930 Ether Searcher" we realised that the B.B.C.'s regional scheme was destined to change our previous notions of the essentials of a good set. The chief drawback of existing sets is lack of selectivity.

We know that thousands of listeners are quite content with the reception of their local station, but we do not think it is quite fully understood that the regional

scheme aims to provide two local stations for every listener. When, as we hope, the second London regional station comes into regular operation, in February, listeners who have so far not been troubled by the lack of selectivity of their sets will have to take steps to separate the two London stations. We can easily visualise a state of affairs where thousands of listeners get both London stations mixed up.

To Tour the Continent

Quite apart from the local-station listener. there are many who are much more ambitious in their reception requirements. Many listeners like, on occasion, to be able to receive some of the interesting Continental programmes. As a rule, this type of listener is well aware of the need for selectivity and can appreciate a set embodying a good measure of selectivity.

with reaction, followed by two stages of low-frequency amplification. Because a great many listeners do not yet appreciate the imminent necessity for selectivity, it is by no means improbable that the popular

1021

The 1930	
Ether Searcher'	2
Makes History	

Sidelights on the remarkable threevalver described in the two preceding issues of "Amateur Wireless"

recently, the most popular set has included three valves, consisting of a valve detector

Until quite made highly efficient if a high-frequency valve is inserted between them. Distant stations, far from being cut down in strength by the selective properties of the tuning circuits, are actually increased in strength by the high-frequency valve.

A set with two tuned circuits has an over-all utility for present-day broadcast reception far in excess of anything that can be achieved with an old-fashioned three-valve set. Admittedly, one of the greatest attractions of the three-valve set

The List of Components wit	h Prices. Note the low cost
s. d.	s. d.
I Drilled aluminium panel, 15 in. by 8 in.	1 Grid-leak holder (Bulgin, Lissen) 9
(Keystone, Colvern, Parex)	z 2-megohm grid-leak (Dubilier, Lissen, Ediswan) 2 6
I Drilled aluminium chassis and screen	2.1-mfd, fixed condensers (Dubilier, Lis-
(Colvern, Keystone, Parex)	sen, T.C.C., Ferranti) 5 0 2 Drilled ebonite terminal strips, 2 in. by
I Slow-motion drum dial with special bush	2 Drilled ebonite terminal strips, 2 in. by 2 in. (Peto Scott) 8
(Keystone) 5 6 1 30-ohm rheostat (Varley, Lissen, Igranic,	2 in. (Peto Scott)
Wearite)	L.S.+ (Belling-Lee, Eelex) 1 6
1 .00013-mfd. differential reaction conden-	I Pre-set condenser .00025-, .0003-mfd.
ser (Lotus, Utility, Parex) 7 0	(Formo, type J) 2 0 4 Red wander plugs, marked H.T.+3.
2 Push-pull switches (Bulgin, Lissen, Ben- jamin)	H.T.+2, H.T.+1, G.B.+ (Belling-
3 Anti-microphonic valve holders (Benja-	Lee, Eelex)
min "Vibrolders," Lissen, W.B.,	2 Black wander plugs marked, H.T,
Lotus, Igranic)	G.B (Belling-Lee, Eelex)
1 .0005-mfd. gang condenser (Formo) 15 6 I Pair special gang condenser supports	I Screen-grid connector (Belling-Lee) 6 2 Spade tags, marked L.T, L.T.+
(Formo) : 9	(Belling-Lee, Eelex) 9
2 Dual range coils (Colvern type R.2.R.,	4 doz. 6B.A. g-in. round-head screws and
Rotor No. 60)	nuts (Keystone)
1 .0003-mfd. fixed condenser (Ormond)	10 ft. 6 in. tinned copper wire and 9 ft. insulated sleeving (Keystone) 9
1 High-frequency choke (Lewcos, Lissen,	8 yds, rubber-covered flex (Keystone) 8
Wearite, Keystone)	N.BThe prices quoted are for the components
1 Low-frequency transformer (Lissen	specified first. If the alternatives are used, the
"Super," Ferranti, Marconiphone, Varley)	drillings for the panel and base-plate will have to be modified.
Valley/	De mounieu.

vote would still be in favour of such a set

Mr. Sieger and I have often discussed the relative merits of high- and low-frequency amplification; it seems to us that in these

days of high-power stations, two low-frequency amplifying stages are unnecessary. Moreover, the tremendous amplification imparted to powerful signals by such means makes it very difficult to cut out these signals in favour of weaker ones. To make a set consisting of a detector and two low-frequency amplifiers sufficiently selective to cut out powerful signals, it is necessary to reduce the efficiency of the detector circuit. In doing so, the weaker stations suffer.

Two tuned circuits can be

practice is by no means simple. Assuming that both halves of the dual condenser are exactly matched, what of the coils associated with each half? These must also (Continued on next page)

The "Ether Searcher" is of very neat appearance

with only one tuning circuit is the simplicity of tuning. Because we believe that this simple tuning has a lot to do with the popularity of a type of set that is now becoming obsolete, we set ourselves the task of designing a receiver with two tuned circuits that could be varied by turning only one knob.

The idea of rotating two sets of moving condenser plates by a single knob appears to be extremely simple; but to put it into

WAVELENGTH For the Newcomer to Wireless: AND RANGE

WHY is it that stations down near the bottom of the broadcast band seem to have so much greater ranges than those on higher wavelengths? I find sometimes that I can receive a Swedish relay rated at a quarter of a kilowatt and working on a little more than 200 metres quite as strongly as Rome, whose power is 21/2 kilowatts.

Actually the ranges are not greater. But surely they must be, for I can never hear a station like Augsburg, whose power is a quarter of a kilowatt and whose wavelength is 560 metres.

Really it isn't a question of range at all, but one of magnification.

How do you mean?

Well, your set amplifies much better down at the bottom of the band than at the top.

How can that be?

You use the same set of coils-don't you?-to cover the whole broadcast hand.

"THE '1930 ETHER SEARCHER' MAKES HISTORY'

(Continued from page 1021) be exactly matched. The Formo gang condenser specified has the double attraction of being a precision job and inexpensive. The Collinson coils, with the No. 60 rotors specified, are so well matched that in conjunction with the condenser, they provide a highly accurate variation of tuning on long and medium wavelengths.

The metal chassis system of construction employed for the "1930 Ether Searcher" introduces a new phase. A great simplifica-

Yes; and they do it quite easily with .0005 condensers in parallel.

When you are receiving a Swedish relay your condenser settings are probably round about the twenty mark, but when you are up at the top of the band the reading will probably be eighty or more on a hundred-degree dial.

That is so, but I don't quite see what difference it can make to the magnification

Just this. On the short wavelengths the low reading means that you have only a tiny capacity in parallel with the coil; whilst at the upper end of the band you have almost the whole of the .0005microfarad maximum. In other words the proportion of inductance to capacity is far greater on the lower waves than on the higher.

Yes, that is clear.

To put it in another way, when a Swedish relay is coming in you have in proportion to the wavelength a great

tion of wiring is effected and the necessary stability between the screened-grid highfrequency amplifying valve and the detector valve is assured.

Every constructor of the "1930 Ether Searcher" will, we think, be impressed by the simplicity of the assembly and wiring. The use of a metal panel and baseplate imparts a precision to home construction that has not previously been possible.

have gathered the impression that the

number of turns and a tiny condenser, whilst in porportion to a longer wavelength you have few turns and a big condenser.

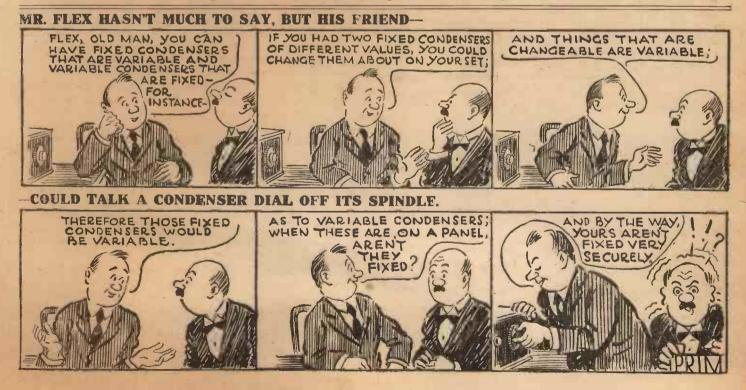
I begin to see what you are driving at. When the coil is big and the condenser small, magnification is high and just the opposite happens if the capacity is large with respect to the inductance. But you will, I think, observe another effect with your set.

You mean that it is more selective at the top of the band than down below?

Exactly, and the reason is that the greater the number of coil furns and the smaller the capacity in parallel, the less selective is the circuit. To obtain anything like equal magnification and equal selectivity at both ends of the band one should really use several sets of coils with different numbers of turns. This, however, will introduce quite an unnecessary complication and one can manage pretty well with things as they are.


"1930 Ether Searcher" is a great stationgetter. One of the charms of the set is the good performance it puts up in the hands of a novice. Setting the reaction condenser at zero, the slow rotation of the single tuning knob is all that is necessary to bring in at least 20 stations on the long and medium wavelengths. In more expert hands the log of 44 stations given last week should not be difficult to exceed.

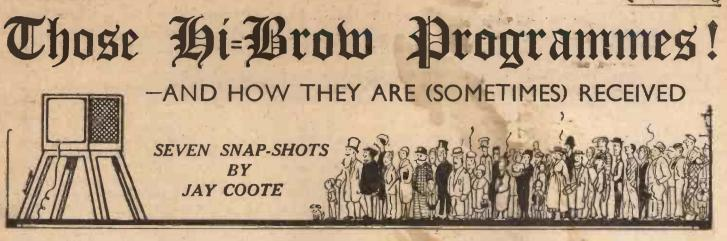
> On the outside aerial of the Fetter Lane laboratories, Brookmans Park can be cut out within 5 degrees of its maximum tuning point.



Simple Assembly

Those who have read previous issues will






(Scene : A bachelor's flat—any flat. Time : 7.25 p.m. Preparatory to dressing for dinner. THE HON. GUY SOMETHING is resting. The door opens.)

THE IMMACULATE MORTIMER (his man) : You rang, my lord.

THE HON. G. S.: Oh—ah—yes. I say, Mortimer—just switch on the—er—oojah.



"You rang, my lord"

HIS MAN : Yes, my lord. (Walks to wireless receiver and switches on.)

THE—ER—OOJAH: The habits of these birds are peculiarly fascinating; at certain periods of the year, they——

THE HON. G. S. : I-er-I say, Mortimer -er-what birds?

HIS MAN (listening for a few seconds): The peewit or lapwing, my lord.

THE HON G. S. (aghast) : Oh, my Sainted Aunt—er—I say, I thought—— (gives it up as a bad job and feebly motions to HIS MAN to switch it off quickly—which the latter does, and makes his exit.)

Π

(Scene: The Vicarage, Splifton-on-the-Slush. The REV. SKIGH-PYLOT enters the drawing room, washing his hands with invisible soap.).

To HIS WIFE (an elderly lady, seated by the fire: And now, my dear, for a well-



-washing his hands with invisible soap

earned rest. Let us turn for relaxation to our_ah_friend, the loud-speaker. What is the programme to-night? HIS WIFE (reaching out to a small table near the fireplace, and picking up the paper): I hope it's something light. Ah, here it is. 7.45, a concert of chamber music by the Binks Mediæval Quintette.

HE (switching on the set): Delightful, exactly what I should have wished. Old composers, real music, how splendid. (He seats himself in an armchair, lies back, crosses his legs, and clasps his hands.)

(The old lady resumes her knitting, and no word is spoken. Some ten minutes elapse, and the Vicar has fallen fast asleep. Enter his eldest daughter, MARGARET.)

THE OLD LADY: Hush, Maggie, don't make a sound; your father was busy on his sermon late yesterday evening, and had but a poor night. He enjoys chamber music so much.

THE DAUGHTER (glancing at her father, smiles.)

THE OLD LADY : Yes, I know he finds it soothing. Let him sleep for a while.

(They do.)

The soporific treatment, as usual, having proved successful, they switch off the receiver to economise "juice."

III

(Scene: Time, 7 p.m. 239 Boardman's Rents, the home of W. J. BLONKS, plumber's mate. He has indulged in a very necessary wash, enjoyed his tea, and with pipe in mouth has settled down to scan the morning paper.)

MRS. BLONKS, having cleared the table, has picked up the headphones, attached to the home-made crystal set.

BLONKS (withdrawing pipe from his mouth and spitting in the grate): Wot's on the wireless, Muvver?

MRS. BLONKS: "Dunno as I understands it, quite. 'Ush, this is wat 'e sez:... is generally applied to the members of the ge-genus vanellus, but sometimes restricted to one species, vanellus crist-cristatus, the British peewit—

BLONKS : Wot langwidge ! 'Ere, Muvver, you mustev gotonter some forrin station. Wot's London doin'?

MRS. BLONKS: Can't get no forrin stations, as you well knows. This is London. There he goes, again-2LO calling.

BLONKS : Orl'right, Muvver. Cut it aht, let's have "Umpty Iddy" on the good old grammerphone.

IV

. .

(Scene: The home of any GOVERNOR of the British Radio Transmitting Corporation. THE GOVERNOR is seen standing with his



55 -you mustev gotonter some forrin station"

back to the fire; he is already dressed for dinner, and impatiently awaits the striking of the gong. Enter MRS. GOVERNOR.)

MRS. GOVERNOR: You were not back so early, Reginald. Busy as usual?

THE GOVERNOR: Yes, my dear—and then there was a board meeting at Radio House. We discussed a large agenda and made some excellent decisions. (Under the impression that he is still there). It would be difficult to over-estimate the benefits of education by wireless; it is a god-send for the masses. These lectures by eminent Professors must—

(Enter DICK and BILLIE, his son and daughter, rather boisterous, still full of the joy of living.)

BILLE (kissing him): "Hello, dad. (To her brother): Any music, Dick?

DICK switches on the set. The loud-speaker unexpectedly jerked into action, after a cough and a click : . . . times restricted to one species, vanellus cristatus, the British peewit____

DICK : Heavens, what was that?

BILLIE: Oh, Dick! (She puts her fingers to her ears).

THE GOVERNOR: As I was saying, these talks by eminent men on subjects of common interest

The gong is heard in the hall.

MRS. GOVERNOR: Dinner, my dears. (She walks to the door, followed by her son and daughter).

DICK (sotto voce. to his sister): Don't,

worry, kid, I've brought back the latest record, "My Cutie's a Swell Soda-jerk in a Down-town Dive."

BILLIE : Some pep, what?

THE GOVERNOR: Oh-ah-yes. We'll hear that later. (Walks to the set and pushes in the switch, thus side-tracking the learned Professor; then with a grunt of satisfaction, follows his family to the dining room.)

(Scene: The SMITHS of The Limes, Peckham Heath, have invested in a threevalve wireless receiver. It is a new acquisition, and since its installation, the loud-speaker has been in action during many hours of the day. MRS. SMITH even listens to the children's hour, although her sons and daughters are well past their school age. MR. SMITH, returned from his office, after a high tea, has taken control of the wireless instrument; it is the only period of the day during which he is free to listen to a programme of his choice. He twirls the condensers vigorously, producing weird sounds, but finally tunes innot without a howl or so-a concert of string instruments. Satisfied for the moment, he wipes his spectacles and sits back to enjoy the music.)

MRS. SMITH (who suffers impatience): And what station is that, dear?

SMITH (doubtfully) : I'm not sure-but I expect its one of those German places by the sound of it. Give me the good old English=

LOUD-SPEAKER : This is London calling ! the next item to be played by the Binks Mediæval Quintette will be-

(The LOUD-SPEAKER gives a squawk, for SMITH in his anxiety to secure greater volume has twiddled the reaction condenser.)

MRS. SMITH : What was that he said, dear; it sounded English?

SMITH : It is. It's 2LO.' Just look at the programme.

MRS. SMITH : Mm-m-ah, here we are, -mm-chamber music, a fug by Back.

SMITH (sententiously) : My dear Agnes ! You don't say aig for ague-now do you? Read it again. There you are, a few-gew by Back.

MRS. SMITH : Well, what is a-what you said?

SMITH : A kind of-er-chamber music. You never would improve your mind. (Neither is it his intention, for again he twirls the condensers. Another howl from the speaker.)

SMITH : Alternative programme, this is 5GB. Look it up.

MRS. SMITH : A poetry reading: Britwell's

"The Loneliness of Solitude." THE LOUD-SPEAKER :

Oh Miseree, Oh Miseree,

Oh Miseree, all black,

Down, down in the regions of-

MRS. SMITH: Couldn't we have something livelier than that, Albert?

SMITH (who won't give in) : You never are satisfied, Agnes. However- (Again the condenser dials are revolved; groans and ear-

Finally, the room spluttering squeaks. echoes to the well-known strains of that Palestine lullaby, "Solly Boy.")

SMITH : That's Frankfurt-or Hamburg, or one of those foreign places.

MRS. SMITH : Isn't it wonderful how these people speak English, dear? A pretty tune, isn't it?

SMITH (who does not appear to have heard it before, remains quiet until the end of the item) : Ah, (with conviction) I thought it was. It's a Spaniard ! (He logs the condenser readings of RADIO TOULOUSE, -as one capable of giving him something to please his . wife.)

We leave them there.

VΤ

Scene : A small wireless workshop. A newly home-constructed receiver is being tested.)

THE AMATEUR (to his friend) : There you are, old man. Here's the last lead coupled up. Switch on the loud-speaker.

HIS FRIEND : Righto ! (Does so. Crisp sentences, with hissing esses are heard from the instrument) : What's the old chap talking about? Where is it?

THE AMATEUR : Don't know, don't care.



"Here's the last lead coupled up"

I expect it's some talk from 2LO, but it's as good as anything else to test on."

(Some adjustments are made to increase volume of signals.)

THE AMATEUR : Good work that. Come on, let's have some dance music.

(He tunes in a Continental transmitter.)

VII

(Scene: A flat in Bayswater. We are introduced to AUNT MARTHA, a somewhat deaf old lady, who has recently celebrated her seventieth birthday, on which occasion her nephews and nieces made-her a present of a wireless set and speaker complete. Up to now, the old lady has vainly endeavoured to secure entertainment from it, and complains that all the good programmes are given either when she is having her afternoon nap. or when she is on the point of retiring to bed. A NIECE from the country resides with her. in order to study music in town. She has switched on the receiver; the loud-speaker emits a flow of words some sounds of which appear to have impinged on AUNT MARTHA'S ear-drums.)

AUNT MARTHA: What is he talking about?

HER NIECE : The peewit, Auntie.

AUNT MARTHA : The-what did you say? HER NIECE (bends over, puts her lips close to the old lady's ear) : The peewit.

AUNT MARTHA (testily): I wish you

wouldn't make those noises in my ear, but

tell me what he is talking about. HER NIECE (giving up in despair) : Well,

Aunt Martha, when he says anything funny, I'll repeat it to you.

(AUNT MARTHA nods. By this time the talk is at an end, and the announcer informs British listeners that they are to be given a concert of chamber music.)

AUNT MARTHA: What did he say, Dorothy?

HER NIECE : Chamber music, Auntie.

AUNT MARTHA: A change of music. I should think so indeed. Nowadays I never hear a song as I used to do. It's all a noisy trombone business. I remember when I was a girl-

(DOROTHY, in the meantime has seated herself near the loud-speaker; to all outward appearance she is enjoying the efforts of the Mediæval Quintette to revive the beauties of a Bach fugue.)

AUNT MARTHA (suddenly hearing the sounds of instruments): What are they playing now? I don't seem to know it !

DOROTHY: Oh, do listen, Auntie, just hear this melody, isn't it exquisite?

AUNT MARTHA : Hear what, my dear? DOROTHY : This melody. It's divine.

AUNT MARTHA: Well, if it wasn't for all that twiddly noise, I believe I could hear the tune. In my young days

JAY COOTE.

SELECTIVITY AND TUNING

So long as the product of capacity and inductance in a circuit is kept constant the circuit remains resonant to a given wavelength, irrespective of any particular ratio between the two components. In theory, however, the more inductance there is in the circuit (with a corresponding diminution of capacity) the more selective is the response. Such a circuit is said to be "heavily" tuned.

On the other hand, a high inductance necessarily brings more wire into the circuit and since this must have ohmic resistance it tends (beyond a certain stage) to introduce so much damping as to offset its theoretical advantage. Accordingly, some designers prefer to use a "lightly tuned" circuit, i.e., one where the capacity is large in comparison with the inductance. M. B.


According to a message from Rome, contrary to rumours, no relays are to be made of religious services given at the Vatican Sistine Chapel, and the transmitter to be built in that city will not be used for that purpose.

It is stated that the German authorities have definitely decided to erect nine highpower stations to ensure an adequate broadcasting service throughout the country. It is proposed to install a 60-kilowatt transmitter on a high hill situated between the cities of Karlsruhe and Heidelberg.



Adut. of The General Electric Co., Ltd., Magnet House, Kingsway, London, W.C.2

Advertisers Appreciate Mention of "A.W." with Your Order



TEAM WORK —every part in step

A great show—every dancer in step —magnificent to watch. –

A great set—every part in step magnificent to hear.

There's the secret of the Empire 3. Every part a BurTon part—every part the **25** 10

best for its job—all pulling together.

> ALL MAINS MODEL (self-contained) Price of Set - - - - £11 : 5 : 0

Valves, Batteries

& Royalties extra.

Price of Valves (Mullard A.C.) £3:10:0 (Royallies extra) Identical in appearance to the Battery Model.





Give Control itax Panel

Here is an original idea—give components this year to your constructor friend and include a Trolitax panel. He will appreciate your foresight in giving him a panel which not only possesses excellent insulating properties, but is of handsome appearance.

Your wireless dealer stocks Trolitax in a variety of finishes, including some entirely new wood finishes. Trolitax will please the recipient by its high standard of performance and its ease of working. You cannot do better than a Trolitax panel.



Cleaver B21

Mention of "Amateur Wireless" to Advertisers will Ensure Prompt Attention

1026


DECEMBER 21, 1929

Type M

Type 2A

Amareur Wireless





THE Imperial Pint is the Standard pint-the pattern for all pints. Many rint pots are etched with the Imperial Pint mark-such a pot, filled, contains true measure. There is also a standard among condensers-and that is T.C.C. Every condenser marked "T.C.C." is an assurance that it is up to standard. T.C.C. Condensers, because of their accuracy, dependability and good service are to-day the recognised standard of all con-densers-that's the opinion of experimenter, scientist and amateur alike. Remember this when next you want a condenser. when next you want a condenser.

The illustration above is of the 2 mfd. Paper Con-denser (Licensed under Design Reg. No. 723;271) Price 3s. 10d.—Other capacities from .005 to 10 mfds. Prices 1s. 8d. to 18s. 6d.



Adut. Telegraph Condenser Co , Ltd., Wales Farm Rd., N. Acton, London, W.3 (2) 2889

'You will Help Yourself and Help Us by Mentioning "A.W." to Advertisers

HELSBY CONDENSERS are made and guaranteed by a firm with 30 years' experience in condenser making, from small telephone and radio condensers to Power Condensers weighing upwards of \$ 2 tons. Guaranteed working voltages :-150 volts D.C. 350 volts D.C.

450 volts D.C. Type 3A 600 volts D.C. Type 4A -All Helsby Condensers are vacuum dried and impregnated with a special non-hygroscopic material which

HELSBY C-NDENSER.

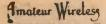
OR ELIMINATOR CIRCUIN afford to use any but the best

Condenser in an eliminator circuit.

renders them moisture proof.

If unobtainable from your dealer write to us giving his name and address.





1028

DECEMBER 21, 1929



Don't Forget to Say That You Saw it in "A.W."

1029

ou Wavelengh! ~

Record Reproduction

HENEVER one takes a trip round WHENEVER one taxes the European stations, one is pretty sure of coming across several which are sending out canned music. It is most interesting to notice the differences that exist between one station and another in the quality of the transmissions from gramophone records. My own opinion is that Radio-Paris deals with the matter best of all, though I don't always admire the records that he chooses for his programmes. What is noticeable is a complete absence of needle scratch, whilst the quality is so good that if one tunes in in the middle of an item one is often surprised to hear, when it has finished, that it was from a record. Both the high and the low notes come through extraordinarily well. I have never cared very much about records from our home stations, for the anti-needle scratch device is very far from perfect. The needle can be heard scratching upon the disc before the music starts, and it is also distinctly audible at times during soft passages. Here is an opportunity for the development department of the B.B.C. to show what it can do.

From the Mains

All-from-the-mains receiving sets continue to increase in numbers, whilst the sale of H.T. battery eliminators grows and grows. This is not surprising, for the convenience of using household supplies for running the wireless set is very great. At the same time, though, I do believe that many of those who forsake the dry-cell high-tension battery in favour of the eliminator, saying that they are sick of batteries, make the change because they have never given batteries a proper chance of showing what they can do. It is not the slightest exaggeration to say that 80 per cent. of the battery-operated sets in this country are run off H.T. batteries of far too small capacity. Overwork your battery and you may expect poor quality in reception (especially towards the end of the evening), growing instability (when the battery is growing old), fierce reaction, and, last, but not least, frequent and expensive renewals of this part of the receiving equipment.

The Secret of Battery Success

Often I stay at a place in the country where there is no electric light in the house, and I am therefore forced to use batteries for both filament and plate current, whether I want to or not. My sets are in pretty constant operation and the average hightension current drain is from 15 to 20 milliamperes. Further, though I make a point of discarding batteries before they are down to I volt per cell, my batteries last me, on the average, nine months or more; and I have never yet had any trouble whatever with them or due to them. The whole secret lies in the use of quadruple or super-capacity batteries if the average H.T. consumption is much in excess of I o milliamperes. By spending twice as much on your H.T. batteries initially you obtain at least four times the... service from them.

What is a Super-power H.T.B.?

Unfortunately, the terms "super-capacity" and "super-power" are rather misleading nowadays, since some makers apply them to batteries of only moderate cell size. The accepted classification of batteries is this. Standard-capacity, cells measuring 3/4 in. in diameter by 21 in. in height (these cells are the same size as those used in flashlamp refills); doublecapacity cells, I in. in diameter by 21/4 in. in height; treble-capacity, cells 11/4 in. in diameter by 21/2 in. in height; supercapacity, cells $1\frac{1}{2}$ in. in diameter by $3\frac{1}{2}$ in. in height. The maximum economical load for standards, as I have proved over and over again by laboratory tests, is 5 milliamperes; that for doubles is 8 milliamperes; that for trebles 10 milliamperes; and that for supers from 15 to 20 milliamperes.

The wise man who is using anything from 5 to 10 milliamperes always installs a battery one size larger than that able to cope with his needs. Thus it is very sound economy where the average consumption is 8 milliamperes to use not a double, but a treble-capacity battery. Personally, I am not very fond of the double-capacity size, for in very few makes does it have the service life that one ought to expect from cells of this size if the load exceeds about 7 milliamperes.

The Importance of Quality

But please do not run away with the idea that any treble-capacity battery is as good as any other, or that a super bought at random will give as good service as one of first-rate make. This is most emphatically not the case. Luckily, most of the really bad batteries on the market are of standard capacity, for it does not pay the makers of cheap-jack articles to go in for higher priced stuff; they know that the man who wants a 66-volt battery for 3s. IId. (!) is not going to part with an extra shilling or two for something made up of bigger cells. Most of the bigger capacity batteries, therefore, are of pretty good quality, though there are very considerable differences in the performances of various makes. The purchaser, therefore, should assure himself that he is spending his money wisely. This he can do by paying attention to the test reports in AMATEUR WIRELESS and by making use of his own experiences in the past and those of his friends.

Big Differences

Here, for example, are the service hours given by super-capacity batteries of nine different makes. These batteries were subjected to what is known as an intermittent test; that is to say, each was run for four hours every weekday and rested for twenty hours. Each had the same initial load of 18 milliamperes; the current naturally declined as the E.M.F. fell off. The cut-off voltage in every case was I volt per cell. This means that a 45-volt unit was regarded as done for when its voltage under load had fallen to 30. I will call the batteries A, B, C, D, E, F, G, H, and I.

A	624	service	hour	s F	37	1 service	e hours
В	53I	• ,,	13 93	C	- 34	8 "	. ,,
С	480	,,,		F	I 320	0 ,,	
D	472	,,	,,	I	298	8 ,,	
E	399	,,	,,				

It should be mentioned that two batteries of each make were tested and that the figures given represent the average of the two. The average wireless set is probably not in use for more than three hours a day, which means that the battery has a twenty-one hours' rest. This means that, even with an 18-milliampere load, nearly a year's service life should be obtained from a first-rate super-capacity battery; for most people do not discard batteries until the E.M.F. is less than 1 volt per cell.

DX Conditions

The plentiful rain that we have had of late has certainly moistened the ground round our earths, and we are that much to the good, even if the accompanying gales have laid low our aerial masts or removed -as was my sad experience-considerable portions of our roofs. Conditions, however, have been all against good long-distance reception for some little time, owing to the very disturbed state of the atmosphere. We don't often get thunderstorms in December, but there have been several recently, and atmospherics have been distinctly bad. On good nights, when atmospherics were absent, all-round signal strength has been distinctly good, but on others there has been a very distinct reduction. Individual stations, too, are showing big variations in strength. Budapest, for example, may almost blow your head off,

:: On Your Wavelength! (continued) ::

on Monday and be a still small voice on Tuesday. For all that, there are at present many foreign stations which are extraordinarily reliable, and one has not had to twiddle the dials very far without finding something that could be received with excellent strength and quality. If only the sun could get rid of those spots on his countenance—of which, by the way, we have not seen very much of late—we should have a wonderful time, not only on the breadcast and upper wavebands, but also on the short waves.

Suggested Television Schemes

I spent a most interesting evening a few days ago when I attended a meeting of the Television Society held at the Engineers' Club, Coventry Street. If evidence of the healthy interest in the subject of television was wanted, the unbounded enthusiasm of the large number of members present furnished it. First of all, there was an informal discussion on the previous month's paper, which had dealt with low-frequency amplification as applied to television, and the chairman was unable to allow every prospective speaker to have his say owing to the number who wished to participate, and this undoubtedly is a good sign. With such an eminent authority as Sir Ambrose Fleming for its president, the society bids fair to make its presence felt, and in addition to meetings held in London there are group centres being formed up and down the country.

Ingenious Ideas

The lecture proper was delivered by Mr. E. G. Lewin, M.Sc., and during the time at his disposal he dealt with some most ingenious schemes. First of all, we heard about Rtcheouloff, who scanned an image of the object to be televised by a photoelectric point on the end of a compound spring, the image in the receiver being formed by a similarly vibrating fluorescent point. Then there was Whittier with a scanning mirror mechanically operated by the vibrations of piezo-electric crystals under applied alternating voltages. In the case of the former inventor, difficulties would appear to be encountered, first of all, in adequately covering the exploring field, owing to the movements of the photoelectric point resembling those wierd designs we used to remember in our schooldays as being brought about by motion in two directions at right angles. Then, of course, to propose using springs at transmitter and receiving ends with identical motions is surely expecting too much if we think of the adverse influence of temperature alone. With the piezoelectric crystal scheme the vibration of the crystal is not only extremely minute, but it is liable to be upset by pressure and temperature changes.

Von Bronk and Others

Then there was Von Bronk, who operates multiplicity of Karolus-Kerr cells to а analyse the object and synthesise the image, and then introduces a modification in which piezo-electric crystals are made to serve the same purpose. This was followed by Zworykin with his two prisms rotating at slightly different speeds to effect spiral scanning with an interesting optical system, and finally we heard of Mohr. This last-named inventor analyses mathematically the distortion of the image produced by apertures of finite size in the scanning disc and inserts filter circuits in the transmitter and receiver to compensate for the distortion.

Increased Complication

I could not help being particularly impressed with the divers means adopted in order to achieve the scanning or exploration of an object without resorting to an apertured disc. In every case, however, so many complications manifested themselves that while the proposals reflected credit on the individual exponents of the various systems they failed to display any possible development with a commercial project.

CHRISTMAS HOLIDAYS

Will readers kindly note that, owing to the Christmas Holidays, the issue of "Amateur Wireless" dated December 28 will be on sale on Tuesday, December 24, instead of Thursday as usual.

When one remembers the relatively simple scheme of, say, the Baird system it is a marvel that the other projects ever progressed farther than the proposal stage. In every case there was no thought given to a means for achieving automatic synchronising. But, in spite of that, one left the meeting with the impression that in every quarter of the globe the science of television has gripped the imagination of inventors, and as a result the patent offices, at least, will add to their coffers.

The Two "Brookmans"

I was fortunate enough to be listening when London's second transmitter commenced its first public test a few days ago.

What struck me immediately was the fact that many of those living in the London district will be unable to receive more than two or three stations between the wavelengths of 356 and 261 metres unless really selective apparatus is used, for both stations at Brookmans Park are received at considerable strength even when the aerial is quite a short one. I was testing at a place about ten miles from the transmitters, and although they were easily separated, using a good twovalve set, little could have been received below 261 metres or between 261 and 356 metres. With a three-valve set having a stage of high-frequency there seemed much more chance of bringing in the usual distant stations, but it must be a really good set.

The quality of the reproduction obtained from the second transmitter seemed equivalent to that normally received from the 346-metre station, although it is hardly possible to be certain from so brief a test. Technically, one station should provide as good quality as the other.

Owing to the fairly short wavelength used, it is possible that a number of sets will not tune the transmissions correctly. This difficulty can, very fortunately, be overcome in a number of instances by connecting a fixed condenser of .ocor microfarad into the aerial circuit. Rarely will it be necessary to remove a few turns from the aerial coil—or the grid coil when a fixed aerial winding is used. The strength will naturally be reduced a little by the addition of the fixed condenser, but probably not to a serious extent.


The Balanced Armature

The more I experiment with balancedarmature units for driving loud-speakers, the more impressed I become with their possibilities. In fact, I should not be in the least surprised to see a development of this kind of drive eventually ousting the moving-coil loud-speaker. Use one of these units properly and you can obtain astonishing quality and volume from it. On the other hand, if you don't give it a fair chance you will probably be very much disappointed with the results. Myself, I think that many makers are wrong in recommending the use of a large and pretty heavy fixed cone with the driving units that they turn out. You see, one of the handicaps under which the balancedarmature unit must labour is this. To produce the same volume of sound at a very low frequency as at a high one, thousands of times more work may have to be done by the drive. In other words, to make the cone to which it is harnessed vibrate strongly enough to bring out a low note well, the armature must make much larger movements than are required for a high note. Its movement, however, is limited to a great extent by its own weight and that of the connecting rod fixed to it. Why hamper it still further by employing a big, heavy cone? And why fix the edge of the cone? What I do is to employ a small and very light cone like that used for moving-coil loud-speakers suspended very freely in a supporting ring.

THERMION.

DECEMBER 21, 1929

1031



This picture gives a clear idea of the construction of the unit

THE time always arrives when the amateur is faced with one of those elusive faults in a wireless receiver that defies all efforts at tracing it: a pair of phones and a battery are generally brought to bear, followed by, perhaps, a milliammeter connected alternatively in each anode circuit. Result—everything apparently O.K., or a complete breakdown that the phones and battery fail to locate. Obviously some component is not doing its job and, unless an expensive "megger," or similar test apparatus is available, the amateur has to resort to a laborious system of replacing each suspected part in turn.

By the use of the simple and inexpensive instrument to be described, every component in the average set can be tested and finally passed or rejected in a matter of minutes; the cost of the required parts is in the neighbourhood of five shillings and the constructional work well within the capabilities of all.

A G.E.C. "Osglim" lamp is used as the fault detector and the only other apparatus required is a tumbler switch of the ordinary house-lighting type and a D.P.D.T. reversirg switch.

The neon lamp must be shrouded in some way in order that it may be examined in comparative darkness; the necessity for this will be readily appreciated later when we discuss the actual testing of various components. In the actual model described, a worden box, 12 in. by 7 in. by 10 in. was used for shrouding the lamp, the two switches being mounted on the side so that they can be manipulated while the lamp is being examined. These dimensions are given for guidance only, however, as the apparatus can be housed in any old discarded cabinet or bcx.

The wiring diagram is shown by Fig. 1. Insulated wire should be used throughout in order to remove the possibility of shock when the instrument is connected to D.C. mains.

The reversing switch s2 serves to reverse any connections made with the testing tags TI and T2, and it must be emphasised that this switch must be of the best quality,

A Reliable Test 5/-Instrument for 5/-

in order that good contact is made by both poles at once, otherwise many tests will reveal negative or false results. is any glow from the lamp, the insulation of the test set is at fault and this should be checked before proceeding further. Inci-

The photograph shows the layout of the unit; if the parts are mounted on wood, as in the present case, care must be exercised to ensure that terminals at high potential are insulated from the case, as any leakage will be registered by the lamp and so considerably reduce the efficiency of the testing set.

Operation

The unit can be operated from DC. mains or, alternatively, from H.T. batteries:

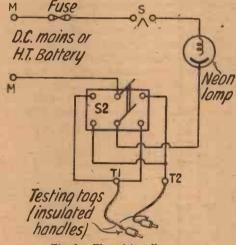


Fig. 1. The wiring diagram

in the latter case, the batteries should have a normally large capacity as the current passed by the lamp at 200 volts will be in the neighbourhood of 25 milliamps: the discharge will, however, be very inter-

mittent, and it is quite an economical proposition to utilise ordinaryH.T.drycells.

When the wiring has been completed, connect the terminals at to a convenient source of D.C. supply and switch on by means of s; close s2 into either position and touch the insulated tags TI and T2 together. If the connections have been made correctly, the lamp will glow at full brilliancy.

The next test is to keep TI and T2 shorted and open s and s2 in turn; if there is any glow from the lamp, the insulation of the test set is at fault and this should be checked before proceeding further. Incidentally, this test, should, if possible, be made in complete darkness as a very slight leakage will produce a glow that is invisible in daylight, but will, of course, upset matters when components, such as fixed condensers, are to be tested.

Testing out a Three-value Set

Fig. 2 shows a typical I-V-I receiver; the crosses indicate where the tags TI and T2 should be placed after removing the existing leads from the component.

To test the aerial tuning coil, for instance; the procedure is as follows. Remove all leads from the coil and attach the testing tags across its extremities. Switch on s and close s2. The neon lamp should glow at full brilliancy if the coil is O.K.: if only a small segment lights up or the glow is intermittent, a high resistance or partial break is present and the coil should be examined for physical defects.

Testing Each Component

The following are the results to be expected from various components. It is of course necessary to remove connecting leads.

Grid Leaks

A fairly bright steady glow, illuminating a small portion of the lamp, varying in intensity according to the resistance of the leak under test. The glow obtained should be compared with that from one which is known to be correct; after some experience, by the way, the value of any high resistance

(Continued in third column of next page)

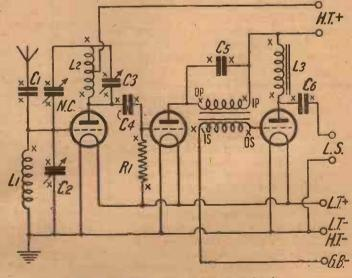


Fig. 2. Testing points in a typical circuit

1032



Weekly Tips-Constructional and Theoretical-by W. JAMES

Why Not Pentodes for H.F.?

AVE you ever tried a pentode in the high-frequency position of a balanced or neutrodyned set? I have, with excellent results. As a matter of fact, I experimented with one of these valves in a high-frequency amplifier about a year ago.

Great magnification could be obtained with complete stability, I found. The grid circuit was taken to negative 6 volts on the grid battery, and the high tension was 120 volts.

Anyone having a suitable set can soon try a pentode, but grid bias must be used. The valve must, in fact, be biased as for a low-frequency stage, or even be given a little more.

Do not forget to adapt the primary winding of the high-frequency transformer to the valve, or the full amplification will not be obtained. If you want some real fun, try using a pentode in all three positions of a set having high frequency, detector, and power stages! Filter the supply to each valve in order to avoid selfoscillations. The anode current will be fairly heavy, but signals of tremendous strength may be obtained.

Such a set is very sensitive. It magnifies very well. And the quality of the reproduction is good when the usual precautions are taken.

Stopping that Oscillation

A fault sometimes met with in a set having a shielded valve is that the aerial circuit oscillates continuously. This is noticed when tuning to a station as a whistle is produced, and it is therefore not possible clearly to receive the broadcast.

Apart from this, however, the set is causing oscillations to be radiated and will produce interference. How best to remove the fault depends upon several factors.

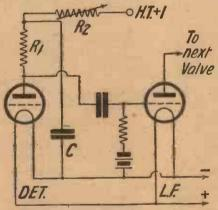
To what is it due? Perhaps there are couplings in the set which are causing the oscillations. Then, again, the coils may not be suitable or the circuit correct. A cure may sometimes be effected, however, by reducing the voltage applied to the screen. This increases the impedance of the valve, and therefore lowers the magnification. The same result is to be obtained by including a filament resistance in the circuit. Of course, the fault should be removed by altering the coils or their position in the set, or by modifying the wiring

things. But this may involve practically re-designing the set.

Using Filters

When there are two low-frequency stages it is practically essential to employ anode circuit filters for the purpose of preventing motor-boating.

One of the filter circuits will be connected to the anode circuit of the detector. as illustrated in the accompanying figure. But when the slight extra expense is not objected to, the anode filter resistance R2 may be of the adjustable pattern, for then the voltage of the detector may be accurately set to the most suitable value. This scheme is of particular value when the detector is of the anode-bend type, as the



Variable resistance in filter circuit

anode voltage must be correctly related to the grid bias for the best results.

Fixed condenser c should be of 2 microfarads. Resistance RI is, of course, the usual anode coupling resistance, and should not have too high a value.

For the best results the grid bias should be as much as possible, consistent with the high-tension available and R2 should not be greater than about 20,000 ohms. The anti-oscillation effect may, of course, be improved by adding to the capacity of c; sometimes 4 microfarads must be used. Resistance R2 ought to be of a type that retains its value. Slight variations may result in noises being heard with the reproduction. A perfectly reliable component must therefore be used.

A Strange Fault

A few days ago I met with a fault which is rather rare in these days. The set had.

if it is fundamentally due to any of these a transformer-coupled low-frequency stage, and from time to time noises were heard.

> By removing the aerial it was proved that the fault was in the set, and eventually it was traced to a low value of insulation between the two transformer windings.

"A RELIABLE TEST **INSTRUMENT FOR 5/-''**

(Continued from preceding page) can be ascertained with a degree of accuracy by this method once the intensity of glow obtained from standard resistances has been memorised.

If the glow is unsteady, the grid leak can be immediately rejected as faulty.

Fixed Condensers

Attach TI and T2 across the condenser; switch on s and s2 whilst examining the lamp very closely; a regular intermittent flash indicates faulty dielectric or insulation. If no flash is seen, reverse s2 quickly, still examining the lamp. A single flash indicates that the condenser has discharged and is O.K.; no flash indicates a faulty component.

Valve Sockets, Clips, etc.

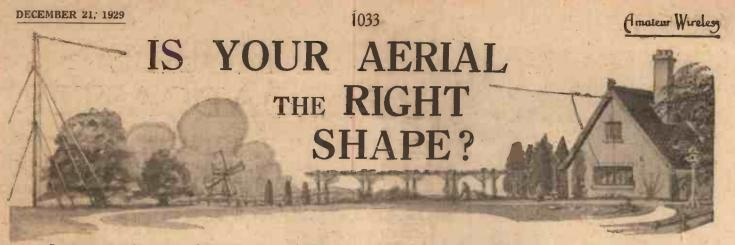
Place the tags across the lead connected to the clip or socket and the socket itself. Any irregularity or departure from "full glow" indicates a poor conductor. Examine for dirty contact, poor connection, etc.

L.F. Transformers

Place tags across primary or secondary windings in turn : practically full glow will be found for the primary winding with a diminution for the secondary due to its higher resistance.

If the windings are shown to be continuous, connect primary terminals together and secondary terminals together; connect the tags across the primary and secondary windings to test for faulty insulation between the windings.

These tests, however, are only given as an illustration of the capabilities of this tester. Wherever insulation or conductivity are in doubt in any electrical circuit, the tester will be found invaluable. Any wireless component can be definitely tested and even calibrated within useful limits by careful comparison of the glow obtained from the neon lamp with that obtained from some known and similar standard, and a little experience with the instrument will soon prove it to be indispensable.



It is true to say that most aerials are not of the best shape for efficiency. Perhaps yours comes in this category! A perusal of this article by our Technical Editor will show how an improvement can be effected

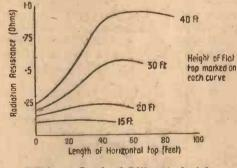
I REFERRED in an article a short time ago to the desirability of reducing the length of one's aerial in order to obtain more selective results. It was pointed out in that article that as one increased the total length of wire, the greater was the natural wavelength of the aerial and, consequently, the better became the reception. On the other hand, with this state of affairs the aerial itself exercises a dominating control over the tuning, which becomes very broad, and for conditions of selectivity we must sacrifice some of the good reception properties of the aerial so that we can tune, out unwanted stations.

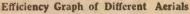
A particular and extreme example of this method of procedure is obtained in the frame aerial as used in portable receivers. The reception factor of a frame aerial is extremely poor, but its tuning properties are very good, added to which are the directional properties which are often of considerable value. In the case of the ordinary outside aerial, we do not sacrifice anything like as much as this, but it is desirable to surrender a certain amount of reception efficiency in order to make the tuning more easy.

Proportions of Top and Height

Another factor, however, which one must take into consideration is the question of the relative proportion of flat top to vertical height. In the majority of cases it is not possible to increase the length of the aerial other than by extending the horizontal portion. The height to which one can erect the aerial is limited by practical considerations, such as the height of the roof or the possibility of getting somewhere near the top of the house. A long horizontal portion, however, is not a desirable feature, and in the previous article I gave two extreme examples, one a simple vertical wire 20 ft. in height and the other a 100-ft. wire having a 20-ft. height and 50 ft. of horizontal top, and I stated that the former aerial was twice as good as the latter.

This may seem exceedingly curious to many people, and some further information on this point will therefore be of interest. The factor which controls the relative reception of an aerial is what is known as its radiation resistance. It is an axiom that an aerial which is a good radiator is a good receiver, and therefore a system which is capable of converting a large proportion of the power put into it into radio waves is conversely'a good aerial from the point of view of collecting energy from the ether. It is customary to consider the radiation from an aerial as being due to an imaginary radiation resistance which absorbs power in the same proportion as that which is actually radiated, and consequently this imaginary quantity is an immediate indication of the relative efficiency of any particular aerial system.





Now, G. W. Pierce showed some time ago, in his book "Electric Oscillations and Electric Waves," that the flat top of an aerial system was definitely harmful to the development of the best efficiency. Up to a point, the increased length due to the addition of a certain horizontal portion overcomes the disadvantages due to the other causes, but a condition is rapidly reached at which the addition of further horizontal top reduces the radiation resistance, so that one loses efficiency instead of gaining it. He works out a number of examples for single-wire aerials (it should be made quite clear that the whole of this discussion is confined to aerials of the single-wire type, which are in the great majority), and he shows how the radiation

resistance varies in terms of the relationship between the working wavelength and the natural wavelength of the aerial.

The meaning of this term "natural wavelength" was explained in the previous article. It is the wavelength to which the aerial tunes with its own self-inductance and self-capacity. In practice it is customary to work at a wavelength between five and ten times the natural wavelength.

The Best Type

Based on Pierce's calculations, I have worked out data for a large number of aerials varying in length from 15 ft. to roe ft., and having actual heights ranging from 15 ft. to 40 ft., so that the majority of practical aerials are included within the survey. Other things being equal, Pierce shows that the effect of a horizontal top is to cause a continuous decrease in the radiation resistance. For example, referring to an aerial working at its natural wavelength, if there is no horizontal top the radiation resistance is 36 ohms. If we have a horizontal top equal to the height, the radiation resistance is only 20 ohmsa reduction of nearly 50 per cent. For our purposes, however, the problem is not quite so simple as this, for in the first place we are not working near the natural wavelength, and therefore adding horizontal top tends to bring the aerial nearer to this ideal condition. Let us, for example, consider an aerial 30 ft. high.

If there is no horizontal top the ratio of the working wavelength to the natural wavelength is approximately 16, assuming a working wavelength of 400 metres. Under these conditions the radiation resistance will be .14 ohm. If we now add 20 ft. of horizontal top we have doubled the length of wire and the ratio of working to natural wavelength becomes only 8. This effect more than offsets the bad effect of the horizontal top, and the radiation resistance rises to .2 ohm. If we continue to add horizontal portion, however, we gradually find that the radiation resistance begins to fall again, indicating a loss of (Continued on page 1044)



Here are shown the "works" of the Philips re-broadcaster

A GIANT voice is at present touring the Midlands! It has already "done" London, though it will return there later.

Before this giant loud-speaker van started out on its travels, writes an AMATEUR WIRELESS special correspondent, I was enabled by the courtesy of the Philips organisation—to whom the van belongs to take a short run in it and to hear some music put through the power amplifiers and bank of thirty-two loud-speakers on the roof. Technically speaking, the van is really marvellous, and the feeling one gets when speaking through the microphone in the little studio inside the van is that one has become possessed of the voice of a Carnera !

Deafening Volume

A notice put near the B.B.C. microphones says, "If you sneeze you will deafen millions"; but you don't know it. With the Philips van you can prove it for yourself, and the effect is almost terrifying.

The photographs hardly do justice to the size of the van; it is nearly twice the length of a London bus. Inside are a generator room, a studio, and an apparatus and gramo-radio room. It is possible while the van is travelling at any speed up to its

maximum—among the 40's or 50's—to put over speech, gramophone music, or a radio rebroadcast.

The van was designed primarily for publicity work, of course, and a window at each side, lit up at night, makes a pleasant display

The engine-room is at the front, the studio in the centre and the apparatus room at the rear. The whole is mounted on a "super" Dennis chassis, and is more reminiscent of a battleship than a road vehicle! All

A MOBILE RE-BROADCASTER

power is generated by an alternator in the engine-room, driven by a petrol engine of the type used for motor-boats. Enough "juice" is carried for four hours' continuous working. The alternator is rated at 4 kw., and half of this is used for window lighting. The remaining 2 kw., after passing through the main fuses and switchboards is passed to the control room, where it is fed to the main amplifier. It should be noted that the engine-room really is a "room" big enough to walk in, and is not just a generator compartment.

1034

Amplifier Arrangements

The main amplifier is rated at 600 watts. It comprises a rectifying valve carrying a potential of 8,000 volts. The single transmitting valve has a filament as thick as a lead pencil and carries a voltage of 4,000 volts on its anode, which is; of course, necessary to provide the high anode dissipation.

To the left of the main amplifier is a gramophone turntable (clockwork-driven H.M.V.), and immediately to the right, another amplifier. This is the gramophonemicrophone amplifier, which is auxiliary to the main one, and governs the microphone and the gramophone pick-up output when records are being given. It contains three transformer- and resistance-coupled valves, in an ordinary L.F. circuit, only two of which are used with the pick-up

Further along is a standard Philips three-valve set with its lead-in from the outside aerial. When distant stations are being received, the output of this receiver is fed direct into the main amplifier, and then to the speakers on the roof of the van.

Two 20-ft. masts can be put up on the roof when required, but the sensitivity of the set is such that a length of wire trailed over the van suffices for all normal reception. The receiver incorporates an S.G.




The Philips van with its loud-speaker equipment

valve and a pentode, and operates entirely from A.C.

The soundproof studio is in the centre of the van with a door leading to the control room. The walls are heavily lined with felt, to eliminate all echo. When the studio is in use a red light glows over the door.

Communication between the announcer and the engineer is by means of the indicator board, any panel of which can be illuminated, and when working the announcer is guided entirely by the board. An accompanying photograph shows this board with its "Wait," "Speak slower," and "Proceed" indications.

The "mike" is suspended on a tripod. If necessary, the tripod can be lengthened (it has telescopic legs) and taken outside a distance from the van, connections being made by cable. This arrangement is



The miniature studio

extremely useful for the relay of outside speeches when it might not be convenient to use the studio. The "mikes" used are of the carbon type, and are exactly as used in the Philips broadcasting station

PCJ.

The loud-speakers are standard jobs, surprising as this may seem in view of the gigantic output. There are two speaker frames on the roof, each covered with fancy cloth. Inside each frame are sixteen perfectly standard Philips cone units! The great advantage of this is, first, that no field current is required; and, second, that the degree of purity is exactly the same as is obtained from these excellent cone speakers in broadcast use. KENNETH ULLYETT.



A Weekly Programme Criticism by Sydney A. Moseley

BOTH the B.B.C. concerts at the People's Palace and the symphony concerts at the Queen's Hall have been outstanding successes, and have justified an experiment at which many wiseacres shook their heads. I went to the Queen's Hall to hear the Wagner concert under the baton of the famous German conductor, and the hall was as full as it was at any symphony concert before the advent of wireless.

So much for the suggestion that wireless keeps people at home.

The best thing is to do both-see and hear. .

.

I don't quite know the general attitude, but wouldn't it have been better for the tenor, Nino Maudini, to have got somebody else to sing his compositions? Frankly, I do not like the tendency of vocalists and bandmasters to put over their own compositions.

This is not so much a criticism of 'Maudini's work as a criticism of the principle of self-advertising.

Should not the six-dot seconds really denote the hour? It is confusing to find that sometimes it signifies the quarter- lately being thoroughly entertained. hour. I suggest that Big Ben chime quarters and the six dots the hour. That will save misunderstanding.

We have been getting some good Saturday-night programmes lately. And do you notice the tendency to look back of late? "Do You Remember That?" was an example.

The most realistic item of this transmission was the plaintive "Beg pardon, sir," of "Mrs. Hurdy-Gurdy" in response, I suppose, to the announcer telling her that it was "time." The transmission was quite good, although the fade-out from one song to another before one song was finished was not well done; and I doubt whether the producer is a musician, otherwise he would not have faded "Drink to me only" into "Violets," a tune of such different character that the latter sounded as if it were out of tune.

It was nice, however, to hear the old songs : "Daisy Bell," "My Old Dutch," Schumann's "Serenade," "After the Ball," and "Home, Sweet Home." I do hope, if we are going to persevere with these

flash-back transmissions, that the producers will not confine themselves to Cockney items.

"In order to preserve the continuity of this scena no further announcing will be made until the conclusion."

This was the announcer's opening in a recent transmission. It seems to me that my recent criticism of too much announcing in this respect has been marked, learned, and inwardly digested. Splendid ! +

Bravo, B.B.C.! for arranging the transmissions of the speeches by Smuts and his old German adversary! A first-class speech, a first-class transmission, and -what is more-a first-class gathering. The only way to cement peace is to make friends with our late enemies. Some people do not seem to realise this.

+ -• I have been listening for some time to the morning and afternoon fare which is served up to the army of invalids, housewives, and unemployed. It occurred to me that few perhaps realise what a large audience listens in during the "early hours." I remember when I was abed



Tommy Handley, who is the chief comedian in the B.B.C. pantomime Cinderella

There is a daily concert from 12.30 to I p.m., which includes a singer or two and an instrumentalist, while the midday music is generally light and varied.

.

+

I am aware, however, that not everybody agrees with me in this respect. Here is one correspondent, for instance, who writes : "Although the artistes are people of ability, their programmes are usually

.

dull." "During the day (he adds) "I heard a broadcast of the Wurlitzer organ at Madame Tussauds, and was regaled for half an hour by marches played in a heavy, unimaginative style. I received a vivid impression of the mechanical 'music' which is pumped out by steam calliopes attached to roundabouts.

I listened attentively to a lot of the school broadcasts, and decided that Miss Rhoda Powell has a charming voice and is an excellent person for talking to the kiddies.

Jack Payne came on at 3.30 and livened things up considerably.

According to the printed programme, we were to be given an "interlude." I looked forward to some piano music, and instead was told that there would be nothing doing for ten minutes !

At 4.15 I listened to Alphonse du Clos and his orchestra. His programme was ordinary but the playing pleasing. I have not heard this orchestra before.

Stanellie, Edgar, and Douglas would do well to revise their turn. They started off with a little feeble back-chat and passed on to instrumental novelties which gave one the impression that they could be quite entertaining-and finished up by playing some hackneyed dance tunes. Perhaps the fact that there was a dance band sandwiched between this and other turns rather spoilt the effect of their own playing.

Wish Wynne's Cockney versions of the fairy stories with constant references to "beer" are not really funny. She is at her best in "studies"-especially the kind of thing we had last time, an impression of a charwoman.

. •

ę

+

80000

ERE'S a set for the new conditions ! The advent of Brookmans Park has brought about the need for different types of receiver from those to which amateurs have adhered during the last few years.

The change has come suddenly, with the start of the new station and the promise of yet more to come, and there are many who, having been content with conventional types of set have found themselves unprepared when the "snags," consequent upon these new conditions, arose.

New Requirements

What are these "snags"?

To mention but a few, there is the need to-day for greater selectivity than has even been needed before : some people are just waking up to this. Again, there is the need for simple wave-changing, so that the best advantage may be taken of both the medium and long wavebands. Thirdly, and most important, there is the danger that when an ordinary set is working on a very powerful local station it may be overloaded in the detector stage with consequent harm to the purity of reproduction.

This third point is so important that it has been dealt with at considerable length by our Technical Editor in articles which have been published recently in AMATEUR WIRELESS. There are many sets now operating in which quality is suffering because the detector stage is being overloaded by the powerful grid swings-and the cure is not easy.

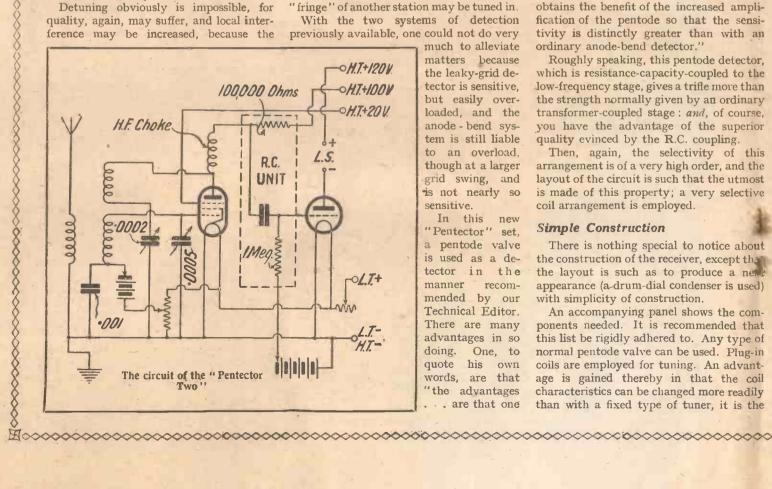
Detuning obviously is impossible, for quality, again, may suffer, and local inter-

This two-valver is unique in that it The detector stage will not be overloa with R.C. coupling, the volume usua coupled stage. It uses plug-in coils, be worked on the u


SELECTIVITY

"fringe" of another station may be tuned in. With the two systems of detection

obtains the benefit of the increased amplification of the pentode so that the sensi-



1036



ded by the local station. It gives, illy obtained from a transformercovering all wavelengths, and can ltra-short waves

matter of but a few moments to change from the medium to the long waves, the coils are cheap, and, lastly, it is easily possible to plug in ultra-short-wave coils and to use the "Pentector Two" as an efficient short-waver.

It oscillates readily and smoothly on the "wavelets," is easily to control, the advantages of using the pentode valve are still manifest, and altogether this is a very nice little receiver to use for short-wave DX working.

Assembly Notes

When making up the set, advantage should be taken of the fact that a blueprint is available. It can be obtained, price IS., post free, from the offices of AMATEUR WIRELESS, 58-61 Fetter Lane, London, E.C.4. Simply address your inquiry to the Blueprint Department; no correspondence is necessary; send a postal order, and not stamps.

A full-size blueprint, No. 213, has been prepared for this set. You can make use of it as a drilling template for the panel and terminal strip; you can use it as a guide to the layout of the components, and as it shows each wire in its correct place it will greatly simplify the job of wiring.

Take care accurately to drill the rect-

OUALITY

angular hole in the panel for the dial of the drum condenser; a little latitude is possible should a slight error be made, for the fancy surround of

the dial masks the actual orifice; but there is no reason why, using the blueprint as a guide, you should go wrong.

Take care, also, to get the positions of the three coil sockets correct. The distances between each are rather important, and, also, the three coils should not be placed nearer the H.F. choke than is indicated on the blueprint.

Wiring is quite straightforward. Use flexes where necessary for the grid-battery connections, but rigid

insulated wire is best used for all other connections. The grid batteries themselves are supported each in two small clips screwed to the baseboard.

You can wire up direct from the theoretical circuit or from the blueprint. If possible, it is best to make use of the circuit in conjunction with the print.

From the circuit it will be seen that of the three coils used, one is an aperiodic aerial coil, the second is the grid coil, and the third provides reaction. Looking from the back, the coil sockets are arranged in this order : Reaction, left; aperiodic, right; grid coil, centre.

Coil Sizes

The following coils will be sufficient for the medium waveband : Aperiodic, 40; grid coil, 60; reaction coil, 60; and for the long waves, aperiodic, 100; grid coil, 250; reaction, 150.

The coils used for the ultra-short waves will depend on the characteristics of the set and the aerial used, and it would hardly be possible to specify them here. They will, however, be found suitable in the same proportions as the three coils given for the medium and long waves.

Battery values are critical for best results. To the power-valve H.T. tapping at least 120 volts should be applied, and 150 volts is not too much with most valves. The detector H.T. tapping should be taken to the 100-volt tapping on the battery or eliminator, with most types of valve; the additional grid tapping should be given 20 volts.

The potentiometer setting is rather critical in order to get the best results and

COMPONENTS REQUIRED

Ebonite panel, 14 in. by 7 in., and strip, 8½ in. by 2 in. (Raymond, Trelleborg, Trolitax).

- Baseboard, 14 in. by 9 in. (Pickett, Raymond, Camco).
- Panel brackets (Lissen, Camco, Bulgin). .0005-microfarad variable condenser, drum-control type (left hand) (Polar "Ideal," Lotus, Ormond).
 - .0002-microfarad reaction condenser (Bulgin, Lotus).
 - 15-ohm panel-mounting rheostat (Wearite, Lissen, Igranic, Varley, Sovereign). 400-ohm baseboard potentiometer (Lissen, Igranic, Wearite, Sovereign).
 - Three baseboard-mounting single coil holders (Lotus, Lissen, Keystone).
 - 'Two valve holders (Lotus, Lissen, W. & B., Igranic, Benjamin).
 - .0001-microfarad fixed condenser (Lissen, Dubilier, T.C.C., Graham-Farish), .001-microfarad fixed condenser (Lissen, Dubilier, T.C.C., Graham-Farish). High-frequency choke (Igranic, Lissen, Wearite, Bulgin, Keystone, Sovereign), Resistance-capacity coupling unit (Lissen, Dubilier, Graham-Farish).
 - Pair of grid-bias battery clips (Bulgin, No. 1).
 - 'Three-cell battery clip (Bulgin, No. 2).

Four wander plugs marked : G.B.+1, G.B.-1, G.B.+2, G.B.-2 (Belling-Lee, Eelex, Clix, Burton).

Eight terminals marked : Aerial, Earth, H.T.+1, H.T.+2, L.T.-, L.T.+, S.+, L.S.- (Burton, Belling-Lee, Eelex, Clix). Connecting wire (Glazite).

Two feet of thin flex (Lewcoflex).

A complete set of coils (Lissen, Lewcos, Tunewell) should be obtained in order to get the utmost from this receiver. If, however, it is desired to receive only on the normal medium or long wavelengths, then the following coils only need be obtained: 40, two 60's, 100, 150, and 250 or 200. The other coils of the range will be found handy for getting the utmost selectivity (using a smaller coil in the aperiodic coil socket, for example) or for bridging the wavebands. A set of ultra-short-wave coils should also be obtained, for the "Pentector Two" works excellently on the short wavelengths.

"THE PENTECTOR TWO" (Continued from preceding page)

the most sensitive detection. Generally it will be found that with 20 volts on the priming grid about 3 volts will be needed for grid bias. It may be found possible to drop down to 10 volts on the priming grid, and in this case not more than $1\frac{1}{2}$ volts grid bias will be needed.

Valve Selection

Pentodes vary slightly in their characteristics—even those selected from the same range of the same make. Therefore, readers are advised to experiment themselves with the grid bias, priming grid, and H.T. value applied to the detector.

These values will be found to have a considerable bearing upon the general operation of the pentode as a detector, and influence its selectivity and sensitivity. With a little experiment you will have no difficulty in getting the pentode working

properly, and then you will be able to see for yourself that its normal immunity from overloading, its selectivity, sensitivity, and great amplification are great advantages under the new reception conditions.

Those readers who would welcome the opportunity of seeing this new pentode-detector receiver should make a note of the fact that it is being displayed in the Radio Department windows of Messrs. Selfridge and Co., Ltd., in Somerset Street, just off Here is the complete "Pentector Two" ready for test

> Oxford Street, London, W. It is an aid to construction to see a receiver before starting to make it up, and the opportunity to inspect it, therefore, should be grasped.

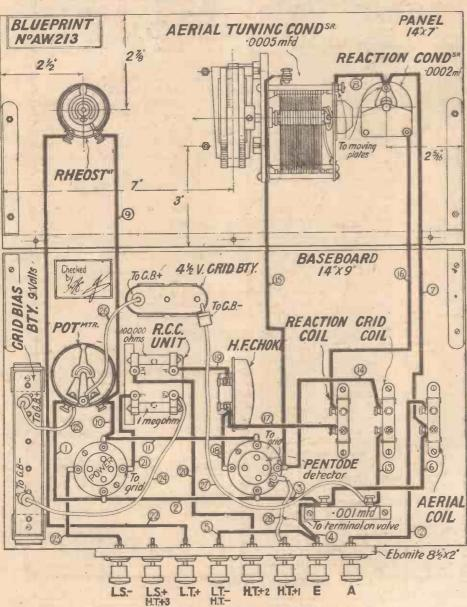
AT THE QUEEN'S HALL

WAGNER was in contrasting moods at the last but one of this year's B.B.C. concerts. First, the wild and angry seas from the overture to The Flying Dutchman and then the tranquil loveliness of the "Vorspiel und Liebestod," from Tristan, in which Miss Stiles-Allen took a part. I leave the "Kaisermarsch" for the Wagnerians and Wagnerites of whom we hear so often. I hope they liked the brass. The performance finished with Brahms' First Symphony-marred only by a return of the whispering nuisance, and even the talking nuisance. Listeners over the wireless had the advantage here. The audience cheeted, and Franz von Hoesslin, who conducts Wagner at the Bayreuth festivals, was all smiles. L. R. J.

The Frankfurt-on-Main broadcasting authorities are planning an extension of their daily news service. To this end they have decided that the items are to be supplied direct by foreign correspondents abroad and that they shall not be limited to bulletins supplied by official agencies.

On the occasion of the twelfth anniversary of the Bolshevik Revolution, the Soviet authorities formally opened the new high-power transmitter erected in the neighbourhood of Moscow.

Next Week: The New "All-Britain Three"— A Reyner Set



The wiring diagram. A blueprint is obtainable, price 1/-

Amatear Wireless



The fun you can be the pleasure of the pleasur

Lissen have found a way to put a horn of really great length into this port-able gramopione---a horn longer than that of many full-sized cabinet models. The Lissen sound-hox is extremely sensitive and in the dische alignment, so extremely sensitive and in perfect track alignment, so that there is tonal truth from every record. Finely adjustable dial speed regu-lator enables you to play every record at exact recording-room speed.

Have this fine Liesen Portable Gramophone on 7 days' approval. Try it at home; let yout friends hear it. If you are not entirely exitaled, Liesen will refund every penay you have paid—you sim-ply send the machine back to the factory within 7 days. Order to day—send cash with order or fill in Coupon below for extended credit.



AN HT ELIMINAT DU CAN **IKEA BAT**

current you get from Lissen Batteries is the purest of current you can get for radio. But if you want to an climinator, use a Lissen Eliminator. You'll then get current from your minas smoother, steadler, better

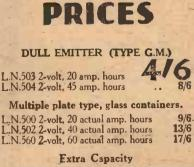
A.G. MODEL B. Tappings as in D.C. Model B. LN 579 for A.C. Mains voltage 220-230 581 " 240-230 581 " 100-110 581 " 240-230 581 " 100-110 £3:15:0 PRICE



LISSEN **LTACCUMULATOR**

One more triumph of Lissen organisation—one more example of Lissen value for money—the Lissen L.T. accumulator. Here is a complete range of highly efficient accumulators, sturdily built by Lissen to give absolute satisfaction in use and long life. These accumulators are designed to give absolutely trouble-free service. The plates are all very thick, the containers are strongly made, and the general appearance made, and the general appearance and finish of the Lissen accumulators is far in advance of usual standards.

All the Lissen accumulators listed below are supplied with strong carrier, free.



.N.555 2-volt, 24 actual amp. hours 10/6 14/6 L.N.557 2-volt, 48 actual amp. hours L.N.559 2-volt, 72 actual amp. hours 18/6

Please Mention "A.W." When Corresponding with Advertisers



GRAMOPHONE RECORDS FOR CHRISTMAS

A selection of Records intended for Christmas should be bright and cheerful, and as far as possible be the best of their class. The following notes will be of assistance in making a choice

EVERY gramophone user has one record which he regards as the gem of his collection. In my own case, out of a very large collection of all types of records, I have no hesitation in stating that my favourite record is "A Vucchella," a Neopolitan song, sung by Caruso (H.M.V. DA103). This record was, of course, not electrically recorded; but, nevertheless, it reproduces magnificently both on a modern folded logarithmic horn gramophone and on a radio gramophone. The matchless timbre of Caruso's voice is better than that of any modern tenor, although the presentday artistes enjoy all the advantages of electric recording. I mention this record as opportunity is often taken to add to the collection of "star" records at Christmas.

Light Orchestral

Light orchestral music is easily the most popular and will therefore be considered first. Marek Weber and his orchestra are recording very clearly in their latest records, and in addition to the "Pagliacci" selection, their "Cavalleria Rusti-cana" selection (H.M.V. C1736) should be heard. This record has the same effective recording as the earlier record. The J. H. Squire Celeste Octet usually make records which prove popular. Their minuet and intermezzo from "L'Arlesienne Suite" (Col. 9835), and Gossamer Wings (Col. 5254) are both records in which the string tone is particularly good. The Dajos Bela Orchestra is another consistent recorder and of this series of records I think I would choose Viennese Waltz Medley (Parlo. E10900) and the accompanying record Viennese waltz Pot-pourri (Parlo. E10913) as being representative of Dajos Bela's superb style. An earlier successful record by the same orchestra is Carmen Selection (Parlo. E10875).

The foregoing records are all made by orchestras of the size and composition usually heard in restaurants. A series of records made by an orchestra of symphony proportion but dealing with musical subjects similar in character to the above, which are well worthy of note are those made by The New Symphony Orchestra conducted by Dr. Malcolm Sargent. From the Canebrake (Gardener) (H.M.V. B3043) is a lively record, the rhythm of which is as near that of a dance tune as a classical composer dare go. The Nell Gwynn dances on B2987 and B3036 and also the Henry VIII Dances on B2981 can be recommended as good recordings of well-known pieces. December records of light orchestral music which should be noted are Peter Pan selection played by the J. H. Squire Celeste Octet (Col. 9768) and Hungarian Dances Nos. 1 and 3 played by the Vienna Philharmonic Orchestra (H.M.V. B3145).

Musical-comedy Selections and Vocal Gems

Next in popularity to the series of records just dealt with comes the series of operatic and musical-comedy selections known as vocal gems. Usually all the well-known airs and choruses are epitomised and welded into a composition which forms a miniature rendering of the complete work. Of the musical comedy selections, "Bitter Sweet" vocal gems recorded by the Columbia Light Opera Company (Col. 9900), Lionel Monkton "Memories" (Col. 9883) and "Whoopee" and the "New Moon" Selections recorded by the Light Opera Company



Our Cartoonist's impression of A. V. Judges

(H.M.V. C1734) are recent issues and good representatives of their class. In the operatic class "II Trovatore" (H.M.V. G1692), "Maritana" (H.M.V. C1693), recorded by the Light Opera Company, and "Fanst" (Col. 9555), and "Merrie England" (Col. 9893) (Miriam Licette and chorus) are noteworthy examples of this style of composition.

Humorous

As humour is a very personal quality, opinions may differ widely over individual However, judging from the records. reaction of many people of quite different tastes I think the following short list will provide the material from which suitable records may be selected. "A Bedtime Story," by Wish Wynne (H.M.V. B2780), though issued some time ago is still perhaps the best of its class. It is a Cockney study and has an almost universal appeal. Totally different in character yet also a masterpiece in its own particular class is Leslie Henson's "A Few Drinks" (Col. 9592). The recording of Henson's gurgles after sampling the prohibition cocktails is very effective. Another style of humour is to be heard in Mona Grey's "In the Pit" (Parlo. R247). In this the artiste uses her various voices to great advantage.

Of the issues special to Christmas I found "Our Village Concert," by Syd Howard, Vera Pearce and Company (H.M.V. C1782) extremely funny on its first playing. Whether it will stand repetition or not, the test is of a truly humorous work, I am unable to say. Two Columbia issues, the everpopular Black Crows in "Foolishments" (5604) and "The Laughing Policeman Upto-date" (Charles Penrose and Kaye Connor) (5532), should also be heard.

Community Vocal

From time to time records which fall under the above heading are issued, and in view of the fact that they are most likely to be appreciated at Christmas time, the names of one or two of the better known are given. "Songs of the Past," by the Light Opera Company (H.M.V. C1741) and "Savoy (Continued in third column of page 1042)

TERY-DRIV

PE

NER

ISSEN

4-valve volume from a 2-valve set-that's what Lissen's new battery-driven Power Pentode gives you. Use it in a 2-valve set-use it in any set with one stage only of L.F.-and it is like adding two more valves to your set. Yet you drive it off your ordinary H.T. Batteries because it only takes 7 milliamps of H.T. current.

It is more than a power valve ... more than a pentode ... it is a Power Pentode that amplifies weak and strong signals alike to a great degree of loudness. The amplification factor of this amazing valve is 90 . . . that of an ordinary power valve is merely 6 or 7. Imagine the difference in volume this Lissen Power Pentode will give you. Put a Lissen Power Pentode in your set to-day and learn what amazing power with economy it really brings you.



A Livelier DETECTOR VALVE ----

The Lissen Detector Valve H.L.210 is the liveliest detector valve you can use in any set, because the Lissen Extended Grid utilises the outer fringe of electron emission and you get hoth rectification and noticeable amplification in the one valve.

.


Couple this Lissen Detector Valve with the Lissen Power Pentode in a two-valve set and see what won-derful range and volume you can get. Lissen Valve H.L.210. PRICE 10/6

OTHER TYPES AND PRICES: H.210-R.C. and H.F. 10/6. L.210-L.F. Amplifier 1st Stage P.220 .- Power Valve 12/6. All other types available shortly.

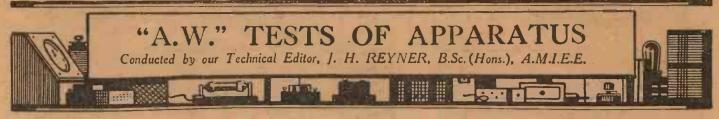
LISSEN LIMITED,

Worple Road, Isleworth, Middlesex. (Managing Director : T. N. Cole)

Please Mention "A.W." When Corresponding with Advertisers




DECEMBER 21, 1929



Marconi A.C. Valve

WE have recently tested one of the new Marconi indirectly-heated valves, type MH4. The heater enclosed within the cathode requires a current of I amp. at 4 volts. The anode is made of metal gauze with the object of obtaining better ventilation of the grid and therefore reducing the possibility of grid emission. The cathode is taken out to a separate terminal on the side of the base, allowing the, valve to be placed in a normal 4-pin holder and therefore greatly simplifying the alteration required for changing over from battery valves to A.C. valves.

The characteristics taken on our laboratory bridge, differed little from those given by the makers. Actually the A.C. resistance in the samples tested was slightly lower than that specified with a corresponding



This new Marconi indirectly-heated valve has the cathode taken to a separate terminal. The usual four-socket holder is therefore suitable

reduction in the amplification factor; however, since the mutual conductance is well up to standard, this slight difference in the figures should make no alteration to the actual performance of the valves.

The figures obtained on test were as follows: A.C. resistance, 18,400; Amplification factor, 29.5; Mutual conductance, 1.6 milliamps. per volt.

These figures were obtained with a negative grid bias of $1\frac{1}{2}$ volts. During the tests it was found that a time of three-quarters of a minute elapsed before the valve reached full efficiency.

These valves can undoubtedly be recommended for general use.

New Clix Plugs

MESSRS. LECTRO LINX LTD., 254 Vauxhall Bridge Road, S.W.I, who are well known as manufacturers of Clix plugs and sockets have submitted for test a new type of these useful gadgets possessing many advantages over the older types, particularly when used with high voltage supply. The sample tested consists of a plug and socket completely shrouded in black polished insulating material; not only is the socket protected in this manner, but the point of the plug is also totally enclosed in a shroud and, when in position fits over the metal pin of the socket. In reality the plug is made in the form of a socket and vice-versa.

Efficient electrical contact is ensured by splitting the metal portion of the socket to form a reliable spring grip. The leads can be fitted to the plug simply by unscrewing the top and passing a wire through a hole in the metal spindle and finally binding the wire securely by screwing up the top again. The metal stem at the end of the socket is slit and fitted with a nut for clamping a connecting wire.

Highly finished and with the necessary lettering engraved in white, these components are most attractive in appearance and can be recommended.

Wearite L.F. Choke


THE inductance of a low-frequency choke designed to carry a D.C. polarising current is of little importance unless the value of this current is specified. Generally, the inductance decreases rapidly as the polarising current is increased, unless special precautions are taken in the design.

It seems, however, that the radio public are becoming educated to the importance of using L.F. chokes which will maintain their inductance at a constant value over a wide range of polarising currents. It is highly probable that the maintenance of a constant inductance under varying currents plays no small part in preventing distortion in low-frequency amplifiers.

In a number of sets published in AMATEUR WIRELESS, Wearite constant-inductance chokes, made by Messrs. Wright & Weaire, Ltd., of 740 High Road, Tottenham, N., have been employed; although these components are not unreasonably large in size or expensive in cost, there are cases where a more compact and cheaper article is desirable; Messrs. Wright & Weaire are therefore marketing a particularly compact type having overall dimensions of 2 in. by 2 in. by 3¼ in. high. It is made in two standard sizes. The H.T.5 has an inductance of 20 henries, remaining constant up to approximately 30 milliamps of polarising current, while the H.T.6 has an inductance of 60 henries, which remains approximately constant up to 15 milliamps D.C. current.

This choke is provided with a centre-tap and is useful for obtaining a 2-to-I stepdown in pentode output circuits.

In order to check these figures, the chokes were placed on our standard inductance bridge whilst a small alternating current was passed through the windings in order to duplicate practical conditions. The figures given by the makers were found to be correct for both samples.



A very compact and efficient form of constantinductance low-frequency choke-manufactured by Wright and Wealre

" GRAMOPHONE RECORDS FOR CHRISTMAS ''

(Continued from page 1040)

Christmas Medley," by Debroy Somers' Band (Col. 5441), are examples of recent issues, but "Little Brown Jug" sung by Stuart Robertson and Chorus (H.M.V. B3082), "The Sailor Likes His Bottle-O," sung by John Goss (H.M.V. B2831), and the "Lincolnshire Poacher," sung by the Sheffield Orpheus Choir (Col. 4841), are all well recorded and are typical "community" songs.

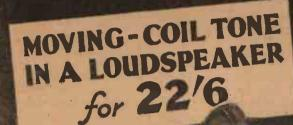
Dance

Debroy Somers' Band undoubtedly shows at its best in the medley type of dance record. "A Hunting Medley," on the re-verse side of which is a "Community Medley" (Col. 9623) was issued in March, but it is really a Christmas record. Jack Hylton's "More Old Songs" (H.M.V. C1783) should prove as popular as his "Old Songs" effort of last year. "Lonesome Little Doll," complete with xylophone solo, by Jack Hylton and his Orchestra (H.M.V. B5727) is very similar in style to the other records of this popular "doll" series. Other selected dance records are "Terribly Fond of You," New Mayfair Dance Orchestra (H.M.V. B5717), "Love, Your Spell is Everywhere," Victor Arden-Phil Ohman and their orchestra (H.M.V. B5724), "Another Kiss," Charlie Kunz and his Chey Henri Club Band (Col. 5607), "I'm Bringing a Red, Red Rose," Paul Whiteman and his orchestra (Col. 5556), "West End Blues," Louis Armstrong's Hot Five (Parlo. R448) and "Nobody, But You," Frankie Trumbaner and his orchestra (Parlo. R434). A. G. McD.

DECEMBER 21, 1929

Amateur Wireless

A HAPPY THOUGHT! GIVE LISSEN



START NOW TO **REPRODUCE YOUR RECORDS** ELECTRICALLY




The Lissen Four-Pole Adjust-able Balanced Armature Loud-speaker, completely assembled as illustrated is very nearly as true in tone, as faithful in true in tone, as faithful in response, as an expensive moving-coil speaker. It brings something approaching loud-speaker perfection within the reach of everybody. It is ready to connect up to your set straight away or you can mount it in a cabinet. It has a fine adjustment and you fine adjustment, and you therefore get the utmost vol-ume from it without chatter.

226

FOUR - POLE ADJUSTABLE BALANCED ARMATURE

LOUD-SPEAKER UNIT

Obtainable from all radio dealers; insist upon hearing Lissen before you buy.



HOW THE NEEDLE IS **SUSPENDED**

"Better than "Talking' Picture reproduction"—that is what everybody says who hears a gramophone record played by this new Lissen Pick-up. And actually the reproduction is better than the film experts have achieved—more natural, nearer to reality, because no longer are the high-notes thinned out or the lower bass lost. The Lissen Pick-up is so responsive that even the perfect electrical recordings of to-day can hardly do it justice. It responds to the most minute indentation on the record—the needle-armature is so light that the needle point actually feeds its way along the record groove. And you'll find your records almost everlasting when you use this new Lissen Pick-up because the needle point trails lightly and does not plough its way along.

If you want every single record to sound much better than those you hear at demonstrations—if you want radio gramophone reproduc-tion that comes so near to reality that in a **300/-**darkened room you would suspect the presence of the artiste—pet this new Lissen Pick-up and learn what perfection means. Any Lissen radio dealer will demonstrate it for you.

NEW REVOLUTIONARY LISSEN NEEDLE

ARMATURE PICK-UP BRINGS NEW LIFE

TO GRAMOPHONE

RECORDS

LISSEN POPULAR MODEL PICK-UP PICK-UP The original Lissen Gramo-phone Pick-up which wo n popularity be-cause of out-standing value for money. PRICE 15/-

Worple Road, Isleworth, Middlesex. Factories also at Richmond (Surrey) and Edmonton. (Managing Director: T. N. COLE) LISSEN LIMITED.

Don't Forget to Say That You Saw it in "A.W."

TAKING POT LUCK JOTTINGS FROM MY LOG By IAY COOTE

ON some evenings you may feel lazy and you may wish to tour Europe without going to the trouble of tuning-in a number of transmissions. Even so, the Fates will prove kind, for with the advent of the winter season many studios have resumed their personally-conducted tours for the benefit of their local subscribers who are not equipped with receivers allowing them to collect on their own account broadcasts from more distant transmitters.

Although such relays of foreign programmes are not carried out by all studios at fixed dates, there exist a certain number who make it a weekly feature or who, as in the case of Bergen, offer more frequent doses of this kind of entertainment. Turn to this station on Sundays, Tuesdays, and Fridays at about 9.20 p.m., or so soon as their main evening programme permits, and you will pick up a series of "dips" of what Europe has to offer on those evenings.

Again, on Mondays, as a general rule,

" IS YOUR AERIAL THE RIGHT SHAPE ?"

(Continued from page 1033)

efficiency, and there is a definite point beyond which it does not pay to increase the horizontal portion.

Calculations such as this have been made for a number of aerials, and the results have been tabulated as shown by the diagram. I have plotted the radiation resistance of the aerial as against the length of the horizontal top for various heights, ranging from 15 ft. to 40 ft. Where the length of horizontal top is shown as nothing; the aerial consists of a single vertical wire of the particular height marked on the curve; and the total length of wire is the length of top plus the height. The maximum effect referred to can definitely be seen in each of the curves occurring at 20 ft. for a 15-ft. aerial, 30 ft. for the 20-ft., a little over 50 ft. for the 30-ft. aerial, and at about 60 ft. for the 40-ft. aerial. Therefore, we can say quite definitely that there is, for this type of aerial, a definite point beyond which it does not pay to increase the horizontal top.

Let us now remember the object of these investigations, which is the obtaining of the most selective arrangement. The shorter we can make the aerial, the more selective the tuning. Let us examine these curves in the light of this idea. In the case of the first two curves for aerials having actual heights of 15 ft. or 20 ft. it is clear that we gain little by having a horizontal top. In the 20-ft. aerial, for example, the

Zagreb (Jugo-Slavia) on 308 metres will let you hear bits and pieces from its neighbours' wireless menus; and, should the conditions prove unfavourable, will make a further attempt on the following evening at the same time.

Hamburg's Relays

Hamburg, a station which last winter regularly included such transmissions in its weekly fare, up to the present has not carried out these experiments on fixed dates, but it would repay you to turn to that city on Tuesdays at 9.35 p.m., a time and day which it has chosen from time to time. Stockholm may be relied upon-with rare exceptions-at 8.40 p.m. on Wednesdays, and Stuttgart, the proud possessor of a fully equipped short-wave receiving station at Schloss Solitude, still searches the New Continent at least once weekly, after 10 p.m. Unless unforeseen circumstances arise, Wednesday is the day favoured for these excursions.

Saturdays at 10 p.m. G.M.T. (midnight according to Eastern European Time), has picked up from the ether and broadcast excerpts from the programmes put out by the most prominent, European transmitters, including 5XX, and interspersed with these offerings will be found samples of what the Soviet stations present to their listeners.

Earlier in the evening also, at 8.30 p.m., you should have no difficulty in hearing the new 20-kilowatt Moscow experimental transmitter which, on 720 metres, will pilot you through the Soviet Union, picking up snippets here and there.

Finally, bear in mind that Turin every Saturday night at 11 p.m. invites you to a transatlantic trip, and successfully relays such popular U.S.A. stations as WGY (Schenectady), KDKA (East Pittsburg), WEAF.(New York), WIOD (Miama Beach), and WPG (Atlantic City). Milan on those nights may also be taken as an alternative channel.

For some time past, Leningrad, on

radiation resistance at the maximum is .225 ohm as against .15 ohm with no horizontal top at all. The gain is so small in comparison with the advantages obtained by having so much shorter length of wire that it would pay to leave off the horizontal top altogether or to limit the length to 20 ft. or so.

Compromise Necessary

If one can afford to increase the height, however, a certain horizontal top becomes desirable, but even here it is not the best thing to carry this horizontal length to the maximum point. If, for example, on either the 30-ft. or 40-ft. aerial, one stops short at 40 ft. of horizontal top, we should still obtain a high proportion of the maximum radiation efficiency, while the total length of wire would be only 60 ft. or 80 ft. respectively, and the selectivity would be correspondingly better.

The general inference to be drawn from the curves is that the length of horizontal top should be approximately equal to the height above the ground. Where it is possible to obtain a large height, this enables us to utilise some 80 ft. of wire. Reception will be very good, but, even so, it may be found to be unselective and it may be necessary to revert to a vertical wire.

Where the height is only 15 ft. or 20 ft., nothing like the full roo ft. of wire should be used. Increasing the horizontal top beyond an amount equal to the actual height can be seen from the curves to cause a very slight increase in the performance; and, indeed, after about 40 ft. or 50 ft. the performance definitely falls off. The horizontal top, therefore, is only making our aerial unselective, and is not giving us anything in return by way of increased signals; so that the general rule that the horizontal top should be approximately equal to the height is one which will give the best all-round results.

One final word of warning may be given. If any alteration is made to the aerial, do not forget that the capacity will change; particularly where the aerial is a long, low one, the reduction in capacity by reducing the horizontal top will be very considerable, and if the circuit is of such a nature as to respond readily to changes in the aerial capacity the tuning may conceivably be altered 30 or 40 degrees. It may even be found that 5GB cannot be received properly owing to the fact that it is no longer tuned in properly, and the use of a larger coil must be resorted to. This is an extreme case, but the possibility of such a happening must be borne in mind.

At Caen (Normandy), Radio Nord-Ouest, a French private broadcasting station, is being rebuilt and transmissions are to be made shortly on 375 metres.

Tannoy Mains Units—In the advertisement of the Tulsemere Mfg. Co. on page 964 of "A.W." No. 391 it was stated that combined mains units can be obtained from f_6 125. 6d. This should be f_5 125. 6d. POWERFUL & ECONOMICAL POWERFUL & ECONOMICAL

Standard Batteries provide a smooth, high capacity output of current, that produces a perfection of tone, unequalled by any other type. After a year or so of use this trouble-free battery is quickly and simply recharged as new, by replacing with Cartridge refills.

Years of daily service, without attention, have earned for the Standard Battery the popularity of all listeners who wish for the enjoyment of Radio without the annovance of unreliable current supply.

Profusely illustrated Booklet; describing this Permanent Battery, sent free on request.

1

M.B.

BRITISH MADE

STAN

Sales

THE STANDARD BATTERY CO. (Dept. A.W.), 184/188 SHAFTESBURY AVENUE, LONDON, W.C.2.

You will Help Yourself and Help Us by Mentioning "A.W." to Advertisers

Amateur Wireless

BR	OADCAST	TELEPHO	NY				
Broadcasting stations classified by country and in order of wavelengths. For the purpose of better comparison, the							
Kilo- Station and Power Metres cycles Call Sign (Kw.)	Kilo- Station and Power Metres cycles Call Sign (Kw.)	Kilo- Station and Power Metres cycles Call Sign (Kw.)	Kilo- Station and Power Metres cycles Call Sign (Kw.)				
GREAT BRITAIN	830 887 Velthem 8.0 *603 500 Brussels 1.0	*246 1,220 Kiel 0.35 *246 1,220 Cassel 0.25	*385 779 Genoa (IGE) 1.0 *441 680 Rome (Roma) 3.0				
25.53 11,751 Cheimsford (5SW) 15.0 *200 1,500 Leeds (2LS) 0.13	DENMARK	*253 r, 184 Gleiwitz 2.0 *259 r, 157 Leipzig 1.5	453 662 Bolzano (IBZ) 0.3 *501 599 Milan (Milano) 7.0				
*242 1,238 Belfast (2BE) 1.0 261 1,743 London (2) tests 5.0	*281 1,067 Copenhagen (Kjobenhavn) 0.75	*270 1,112 Kaiserslautern 0.25 *276 1,085 Königsberg 2.5	NORWAY 240 1,250 Rjukan 0.18				
*288.5 1,040 Newcastle (5NO) 1.0 288.5 1,040 Swansea (5SX) 0.13	1,153 260 Kalundborg 7.5	*283 1,053 Magdeburg 0.5 *283 1,058 Berlin (E.) 0.5	268 1,121 Frederiksstad 0.7 *283 1,058 Notodaen				
288.5 1,040 Stoke-on-Trent (6ST) 0.13	FRANCE	*283 1,058 Stettin 0.5 *319 941 Dresden 0.25	304 824 Bergen 1.0 453 662 Tromsö 0.1				
288.5 1,040 Sheffield (6LF) 0.13 288.5 1,040 Plymouth (5PY) 0.13	31.05 9,479 Radio Experi- mental (Paris) 1.0 175 1,714 S. Quentin 0.1	*319 941 Bremen 0.35 *325 933 Breslau 1.5 *360 833 Stuttgart 1.5	453 662 Aalesund 0.3 453 662 Porsgrund 0.7				
288.5 1,040 Liverpool (6LV) 0.13 288.5 1,040 Hull (6KH) 0.13	214 1,400 Fécamp (Radio Normand.) 0.5	*360 833 Stuttgart 1.5 *372 806 Hamburg 1.5 *390 770 Frankfurt 1.5	*493 603 Oslo 1.5 SPAIN				
288.5 1,040 Edinburgh (2EH) 0.35 288.5 1,040 Dundee (2DE) 0.13	220 1,364 Beziers 0.1 238 1,260 Bordeaux (Radio	*418 716 Berlin 1.5 *453 663 Danzig 0.25	251 1,193 Almeria (EAJIS) 1.0 238 1,121 Barcelona				
288.5 1,040 Bournemouth (6BM) 1.0	*272 1,103 Rennes (PTT) 0.5	*456 657 Aachen 0.35 *473 635 Langenberg 13.0	(EAJ13) 10.0 311 956 Oviedo (EA1J9) 0.5				
288.5 1,040 Bradford (2LS) 0.13 *301 005 Aberdeen (2BD) 1.0	*286 Montpelier (PTT) 0.2	533 563 Herzogstand (Bavaria) 0.5	*343 860 Barcelona (EAJ1) 8.0				
*310 968 Cardiff (5WA) 1.0 356 843 Brookman's	288.5 <i>x</i> ,040 Petit Parisien 0.5 291.4 <i>x</i> ,0293 Radio Lyons 0.5	*533 563 Munich 1.5 *560 536 Hanover 0.35 566 520.8 Augsburg 0.25	*303 δr5 Seville (EAJ5) 1.5 424 γογ Madrid (EAJ7) 2.0 4552 662 San Sebastian				
Park 30 *377 797 Manchester	*294 1,020 Limoges (PTT) 0.5 304 986 Bordcaux (PTT) 1.0 305.6 981.7 Agen 0.25	566 529.8 Augsburg 0.25 566 529.8 Freiburg 0.35 *1.635 183.5 Zeesen	(EAJ8) 0.5				
(2ZY) 1.0 *399 753 Glasgow (5SC) 1.0 *479 626 Daventry (5GB) 25.0	309 970 Radio Vitus 1.0 *316 950 Marseilles (PTT) 0.5	2,100 242 2,290 331 Norddeich 10.0	SWEDEN 231 1,301 Malmo				
1,554 193 Daventry (5XX) 25.0	329 914 Grenoble (PTT) 0.5 364 824 Algiers	HOLLAND	*257 1,160 Hörby 10.0 270 1,113 Trollhattan 0.45 *322 933 Göteborg 10.0				
AUSTRIA	308 815 Radio LL (Paris) 0.5	81.4 9,554 Eindhoven (PC I) 25.0	332 905 Falun 0.5 *433 689 Stockholm 1.5				
*246 1,220 Linz 0.5 *283 1,058 Innsbruck 0.5	375 813 Caen	*208 1,004 Hilversum (until 5.40 p.m. G.M.T.) 6.5	*542 554 Sundsvall 0.6 *770 389 Ostersund 0.6				
*352 851 Graz	414 724 Radio Maroc (Rabat) 2.0 447 677 Paris (Ecole	*1,071 280 Hilversum 0.5 *1,071 280 Scheveningen-	1,200 250 Boden 0.6 •1,348 222.5 Motala 30.0				
*517 581 Vienna 15.0	408 640 Lyons (PTT) 5.0	Haven 5.0 (from 10.30 a.m. to 5.40 p.m. B.S.T.)	*403 743 Berne 1.0				
BELGIUM 208 1,440 Radio Confer-	1,444 207.5 Eiffel Tower 12.0 •1,725 174 Radio Paris 12.0	•1,873 260 Huizen (after) 5.40 p.m. G.M.T.) 6.5	*403 743 Berne 1.0 *459 653 Zurich 0.63 680 443 Lausanne 0.6				
ence, Brussels 0.15 216 1,391 Charleroy (LL) 0.25	GERMANY	IRISH FREE STATE *225 1.337 Cork (1FS) 1.0	760 395 Geneva 0.25 1,010 297 Basle 0.25				
250.0 1,196 Schaerbeek- Brussels 0.25 244 1,220 Ghent 0.5	*218 1,373 Flensburg 0.5 *227 1,319 Cologne 4.0	*225 1,337 Cork (1FS) 1.0 *413 725 Dublin (2RN) 1.0 ITALY	All wavelengths marked with an				
294 1,229 Otent 0.3 294 1,020 Liege 0.1 312 961.4 Arlon 0.25	*231 1,319 Cologie 4.0 *234 1,283 Münster 3.0 *239 1,256 Nurnberg 2.0	^{•291} 1,031 Turin (Torino) 7.0 •332 905 Naples (Napoli) 1.5	asterisk have been allotted according to the Plan de Prague.				

SAVE YOURSELF AND YOUR FRIENDS FROM FURTHER NEEDLESS EXPENSE

Ask your dealer to show you the Dr. Nesper Trickle Charger. With the aid of this neat little instrument it will only cost you 1d. a time to charge your accumulators.

I Charging may take place at any time, ensuring always an accumulator ready for working, one accumulator doing the work where usually two are necessary.

¶ This highly efficient Accumulator Charger works noiselessly and economically, does not contain any fluid or give off any smell, will not become heated when in use, and is absolutely SAFE.

- ¶ A Dr. Nesper Trickle Charger is a Christmas gift your friends will appreciate.
- DR. NESPER LTD., Colindale Av., Hendon, London, N.W.9

NO VALVES are used in the Dr. Nesper Trickle Charger, which is more economical to use than any other known make. A Selenium Rectifier is embodied in the charger and is designed to give a steady output of .25 amp. Simply fix plug into lampholder, then attach spade terminals to accumulator and SWITCH ON.

For charging accumulators of 2 and 4 volts, 29/6; 2, 4 and 6 volts, 38/6.

If you have any difficulty in obtaining from your dealer, write to us for name of nearest stockist.

You will Help Yourself and Help Us by Mentioning "A.W." to Advertisers

DECEMBER 21, 1929

1047

LOOK INTO

YOUR SET

Amateur Wireless

ARE THE COMPONENTS AS GOOD AS THESE?

THE BURTON MICRO-LOG DIAL De Luxe Model, complete with Drilling Temblate and fixing screws. Slow motion 5/6 East and slow

Fast and slow 6/motion Extra Celluloid Logging Strips, 3d. each.



THE BURTON VALVE MOLDER Self Locating; means prolonged life for your values. Complete 1/special 5-pin type suitable for A.C. 1/3

. EVERY TIME

YOU REPLACE A

PART - REPLACE

A HTIW TI



BURTON TWIN CONDENSER Only two screws needed to fasten Condenser and Drum Control to the Panel. With fast and slow 25/-

With plain Drum Control 21/-

THE BURTON REACTION CONDENSER Capacity .0001, .0002 and .00015, Pancl-mounting type ... 4/-

BURTON AUDIO TRANSFORMER Carefully wound to give correct ratios; a meat and compact instrument of the highstrenge enclosed in a moulded case of high grade finish. Price 10/6

NOW READY The new BurTon Differential Condenser is now on Sale ; ask for it at your dealers. Price 5/-



C. F. & H. BURTON, Progress Works, Walsall, England

To Ensure Speedy Delivery, Mention "A.W." to Advertisers



A CCORDING to the annual custom, the entertainment for little Londoners to be given at the Guildhall on December 23 will be relayed to the B.B.C. stations. The broadcast will include speeches by Lord Burnham, the Lord Mayor of London, community singing, and music by the City of London Police Band.

Tommy Handley is to be the principal comedian in this year's wireless version of the pantomime *Cinderella* to be broadcast from 5GB on Christmas Day, and from 2LO, 5XX, and other stations on the following evening. The cast also includes Jean Allistone, Miriam Ferris, and Alma Vane.

On December 30, when the B.B.C. revives the musical comedy *The Beloved Vagabond*, Frederick Ranalow will play his original part. On that date the performance will be broadcast to 5GB listeners; 2LO, 5XX, and other stations will transmit it on January 1.

More than 400 cases are listed to be heard by the Federal Radio Commission in America before the present term expires, December 31. These are mostly applications for wavelength and power changes.

On Christmas Night, at 9.20 p.m., Mr. Winston Churchill will make an appeal from the 2LO microphone on behalf of the British Wireless for the Blind Fund.

By special request, on December 26 the B.B.C. will again broadcast a series of wellknown military marches, in which the playing of each tune will be preceded by a short history of the piece explained by Mr. Walter Wood.

Interchange of radio programmes between German broadcasting stations and the National Broadcasting Company in America have been given final approval by the Reichspost Ministerium of Germany. These programmes will be sent through the short-wave station recently erected at Königswusterhausen. Turn your lights out on Christmas Eve and be thrilled by a series of ghost stories from the pen of such past masters as W. W. Jacobs, E. F. Benson, and Desmond MacCarthy; they will be sent from 2LO.

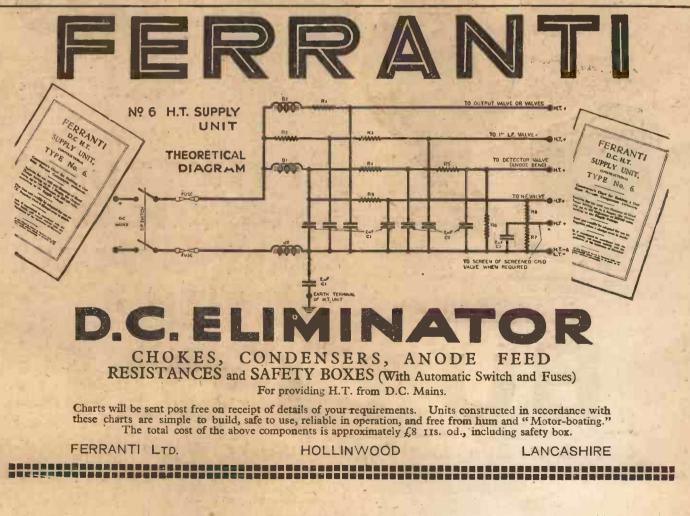
To usher in the New Year, 2LO, 5XX, and other stations will relay excerpts from the Continental transmissions at intervals between 9.40 and 11.40 p.m. Later the European studios will pass on the B.B.C. programmes until 12.10 a.m. to their local listeners.

Early in January an exchange of broadcast programmes will be effected between the United States of America and Germany via WJZ (Bound Brook, New Jersey) and Königswusterhausen (Berlin). Tests have already been carried out by the Zeesen short-wave transmitter, and a programme from Holland was also successfully picked up at Riverhead, Long Island, and re-transmitted over the WEAF (New York) network.

In a concerted drive to round up unlicensed users of radio receiving sets in Australia recently, there were 1,707 reported infractions, and of these there were 804 convictions.

Prisons in Japan are to be equipped with radio. Concerts will be tuned in occasionally, but the convicts will be especially directed to listen to educational programmes.

(Continued on page 1050)



FORA

SS-VANE

Justa typical example of Graham - Farish value. A brass-vaned log-mid-line variable condenser using Bakelite as a dielectric. Robust in construction, and ideal for portable sets. Can be mounted for either drum or ordinary dial control, with one hole fixing with special claw panel grip. .0003, 4/6: .0003, 4/3; .00015, 4/3;

The "MULTIWAVE" H.F. CHOKE designed for modern valves. By employing solenoid winding followed by sectional windings, high impedance is obtained with low D.C. resistance. Also very effective for use in H.F. stopper or filter circuits. With Base 5/- each. The famous "OHMITE"—a n & w - p rocess Moulded Resistance with a value that remains constant. Infiniteby better than wire wound. Hernetically sealed in Bakelite. Noiseless and efficient. Negligible self capacity, so that the high notes are retained. Also fitted with terminal ends. All values 1,000 to 500,000 Ohms. 2/3 each. Holders for above 6d.

2/3 EACH



5/-

EACH

Please Mention "A.W." When Corresponding with Advertisers

5/6 General Purpose and Fower 7/6 Super Power



FoToS

THE CONCERT VALVE

-Brings "Purity of Reception" to Radio. But with low current consumption and high amplification! The valve craftsmen who make FOTOS see to that. And extensive research and test makes certain. It will pay you to try FOTOS - the Concert Valve - next time!

ASK FOR IT BY NAME-

Type	Volts	Amps.	Use in Set	Price	
B.A.9	1.9v	0.05	General Purpose	5/6	
B.C. 9	1.9v	0.1	General Purpose and Power Valve	5/6	
B.D.9	1.9v	0.2	Super Power Valve	7/6	
Same Types in 4 volts: Also Pentode 18/6 & Screened Grid 15/6					

SAY "FOTOS"—AND GET THE BEST or write for Leaflet A14 from CONCERTON RADIO & ELECTRICAL CO., LTD. T 256/7 BANK CHAMBERS 329 HIGH HOLBORN, W.C.1 TELEPHONE : HOLBORN 8667 Sole Distributors : J. F. Paull, 43 Caroline Street, CARDIFF J. F. Paull, 200 Dock Street, NEWPORT (MON)

Amateur Wireless



1050

"RADIOGRAMS"

(Continued from page 1048)

Jack Hylton and his Band will visit the Brixton Astoria on December 27. Their stage act will be relayed to the London and Daventry stations.

The Radio Corporation of America reported profits for the September quarter of £1,745,878-the largest quarter since that ending December 31, 1928, when net profits totalled £2,017,775.

Services at the underground chapel of Mynydd Newydd Colliery, Fforestfach, New South Wales, relayed from a depth of 600 ft., are part of the local radio broadcasting programme.

Establishment of headphones in the cells at Sing Sing Prison, New York, has begun and, having proved successful in amusing and interesting the convicts, it is to be extended to all parts of the prison.

The Council of the Union Internationale de Radiodiffusion at its recent conference at Barcelona adopted the report of its Technical Committee on the results of the Prague Plan brought into operation on June 30 last. It is stated that more rigorous enforcement of measures to restrict broadcasting stations to the wavelengths allotted to them are to be taken in future, and an effort will be made to reduce the grave interference which is now being caused in some quarters by transmitter defects.

In America there are now 182 government inspectors working under the supervisors policing the ether.

Station WTAM (Cleveland, Ohio) is now using a new 50,000-watt transmitter. The wave used is 280.2 metres, or 1,070 kilocycles. This station is now one of the most powerful in the United States and is expected to cover a wide territory.

According to the latest Swedish statistics, over 412,000 receiving sets are in daily use in that country, representing a proportion of 67.5 instruments per 1,000 inhabitants.

The power of the Spanish broadcasting stations, according to the new plan, has been fixed as follows: Madrid, 20 kw.; Barcelona, 10 kw.; San Sebastian, 3 kw.; Vigo, 6 kw.; Saragossa, 3 kw.; Valencia, 3 kw.; Seville, 3 kw.; Bilbao, 1 kw.; Oviedo, I kw.; Salamanca, I kw.; Cadiz, I kw.; Cartagena, I kw.; Almeria, I kw.; and Valladolid, Malaga, Palma (Májorca), Ciudad Real, Teneriffe, or Las Palmas (Canary Isles), .5 kw. to I kw. each. In addition, the scheme calls for a short-wave transmitter to be erected at Madrid for the broadcast of musical programmes and news bulletins to the Spanish-speaking states of the South American continent.

Radio-Alger, the new 13-kilowatt broadcasting station installed at Algiers (North Africa) was officially opened on November 19 last by the Governor-General of Algeria.

IGRANIC DUAL IMPEDANCE COUPLING UNIT

ECEPTIO This interesting L.F. Coupling Unit contains two iron-cored inductances with a coupling condenser of values calculated to give maximum amplification of marked purity. It possesses many advantages over resistance-capacity coupling and, for a given H.T. voltage, enables greater amplification to be obtained.

PRICE 30/-

ORBE

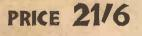


A choke and condenser combined for use as an output filter. This protects the loud-speaker windings, prevents demagnetisation and enables the speaker to be set to maximum sensitivity.

Tappings are provided so that a step-up or stepdown ratio may be used to suit the speaker and give the best possible quality of reproduction.

RADIO

PEVICES



IGRANIC

Apply to your dealer. If he cannot supply you, please write to Dept. D.137.

IGRANIC ELECTRIC CO., LTD. 149 Qn. Victoria St., London

Amateur Wireley



HE amazing sensitivity of the Watmel TUnit can be gathered from the fact that a specimen selected from stock gave clear reproduction at six feet when connected to a crystal set at a distance of 15 miles from a broadcasting station. If you want a Loud Speaker of highly attractive appearance, that will give delightful reproduction of full round volume, write at once for our folder which tells you how you can in ten minutes build one up from a kit of parts costing only 55/-. To obtain the same reproduction elsewhere you would have to spend twice as much or more. Finally, remember that the Watmel Unit is so sensitive that it saves you money handsomely in the H.T. current you use-it serves as an extra valve, in fact.

PRICE

18

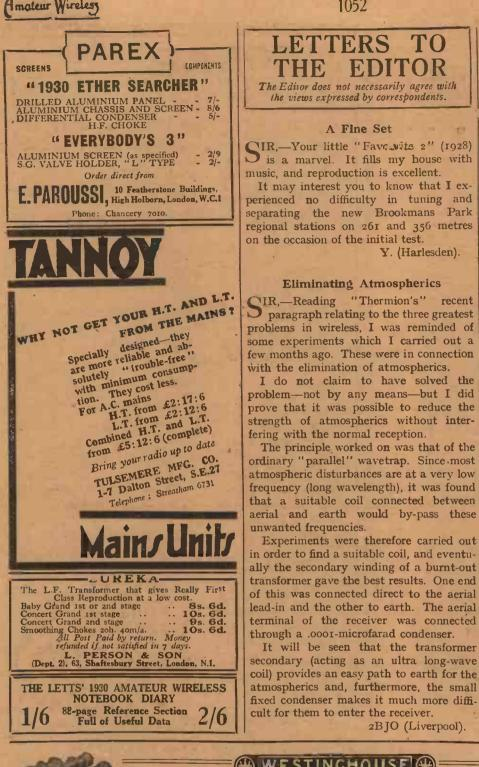
If your dealer cannot supply you with a Watmel Unit or Kit, write direct to us, giving his name and address,



Wireless Co., Ltd. Imperial Works, High St., Edgware, Middlesex Telephone: Edgware 0323 P. & T:

Advertisers Appreciate Mention of "A.W." with Your Order

Amateur Wireless



1052

The Editor does not necessarily agree with

the views expressed by correspondents.

A Fine Set

It may interest you to know that I ex-

Eliminating Atmospherics

paragraph relating to the three greatest

I do not claim to have solved the

The principle worked on was that of the

frequency (long wavelength), it was found

that a suitable coil connected between aerial and earth would by-pass these

Experiments were therefore carried out

in order to find a suitable coil, and eventu-

transformer gave the best results. One end

of this was connected direct to the aerial

secondary (acting as an ultra long-wave

coil) provides an easy path to earth for the

atmospherics and, furthermore, the small

fixed condenser makes it much more diffi-

2BJO (Liverpool)

through a .0001-microfarad condenser. It will be seen that the transformer

unwanted frequencies.

LETTERS

THE

DECEMBER 21, 1929

SUPER-MICROPHONES New, highly sensitive, made on the latest principle, improvement over all other types; will pick up wi



words from a distance of several parts strongly amplify and transmit speech music over a distance, through Loud-sp Splendid instrument or Headphones. Spiendid instruments for making Detectaphone, Deat-aid, LOUD-SPEAKING TELEPHONE. Announce-ments through Loud-speaker, Amplifer, for Crystal or Valve Sets, Electric Sound Detector, Experiments. NOWN : each instrument finely black enamelled and ted with a 3 ft. slik connecting cord. Despatched 8/6

SPECIAL MICROPHONE TRANSFORMER

for connecting Super-Microphone to Radio Head-phones, Loud-speaker, Valve Set, or Valve Amplifier 6/-SMALL 10 OHMS EARPIECE for use with Super-microphone as a HIGHLY EFFICIENT DEAF AD, or Detectuphone, etc.; thin S-it. silk con-necting cord fitted. Earpices finely black enamelled. 6/-

Full Directions for use of Super-Microphone for many purposes and Diagrams of connections free.

FREDK. ADOLPH, Actual Maker, Phone: 27, Fitzroy Street, London, W.1. MUSEUM 8329

HEAYBERD UNIVERSAL MAINS TRANSFORMER Available tappings 134 volts 212+212 v. 120 m/a 120 m/a 120 m/a Price 280+280 v. $2\frac{1}{2}+2\frac{1}{2}$ v. $2\frac{1}{2}+2\frac{1}{2}$ v. 3+3 v. 12 v. 2 amps 4 amps 2 ¹/₂ amps 1 ¹/₂ amps 63/-Fall details of this and 50 other single and multiple types from : F. C. HEAYBERD & CO. 10, Finsbury Street, E.C.2 E WANDER PLUGS The plugs that sit firm in their sockets. Fitted with grub screw for holding the lead. All nickel-plated, with 6 different coloured sleeves. Standard size 2D.W. or Midget, 2d. each. Write for List J85 **J. J. EASTICK & SONS** Eclex House, 118 Bunhill Row, London, E.C.1 'Phone: Clerkenwell 9282/3/4 Owing to the demands upon our

space in this issue it has been necessary to hold several letters over

WESTINGHOUSE **METAL RECTIFIERS** TYPE A FOR LOW TENSION D.C.

cult for them to enter the receiver.

Send 2d. Stamp for our 32-page book "The All Metal Way 1930," giving full details of these and other units—high and low tension, and full instructions and circuits for making A.C. mains units of all types.

A.4

D.C. Output 9 volts: 2 amps. 39/6

THE WESTINCHOUSE BRAKE & SAXBY SIGNAL CO., LTD. 82, YORK ROAD, KING'S CROSS, LONDON, N.1

A.3. D.C. Output 9 volts. I amp. 23/6



EDITOR


TO

Y. (Harlesden).

DECEMBER 21, 1929 Amateur Wireless 1053 aaaaaaa POLAR **1930 ETHER** SEARCHER - KIT· WIRELESS for the **BUILD THE 1930 ETHER SEARCHER** H. & B. KIT ASSURES SUCCESS 1—Drilled aluminium panel, 15 by 8 in $\frac{1}{5}$ 1—Drilled aluminium chassis (H. & B.) $\frac{5}{5}$ 1—Drilled aluminium chassis (H. & B.) $\frac{5}{5}$ 1—Drilled aluminium screen (H. & B.) $\frac{5}{5}$ 1—Drilled aluminium screen (H. & B.) $\frac{5}{5}$ 1—Orithed aluminium screen (H. & B.) $\frac{1}{5}$ 2—Orithed aluminium screen (H. & B.) $\frac{1}{5}$ 3—Orithed aluminium screen (H. & B.) $\frac{1}{5}$ H. & B. KIT ASSURES SUCCESS MAGAZINE **"PENTECTOR TWO"** POLAR d. 66600 \$92 **Once again Polar** 606 is placed behind the panel by 007 The a well-known radio expert ! 909 Big POLAR 608 British **Drum Control** 1 6 1 0 2 0 8 .0005 - 15/-Wireless (Left hand drive as used and specified) Monthly Cash Price £5 6 6 Cash Price £5 6 6 Included in this kit are all necessary Wire, Screws, and Full-size Blueprint. Any parts sold separately. 3 Mullard or Cossor Valves, 45/- extra. Hand-polished Cabinet, 17/6 extra. The above kit supplied on our famous gradual payment system, 15/- down and 10 monthly pay-ments of 10/-. H. & B. Screen assembly complete with Panel screen and chassis drilled fitted with the H. & B. velvet motion drum dial. Cellulosed in attractive colours. These panels will not show marks or scratches. Cash 16/6 post free. Co.D. charges paid on orders over fit. Foreign orders packed free. .00035 -14/9 0003 - - 14/6 890 YOUR DEALER POLAR DRUM CONTROL SELLS POLAR Write for Illustrated Catalogue of full range of Polar products. WINGROVE & ROGERS, LTD: 188-189 Strand, London, W.C.2 H. & B. RADIO CO. 34, 36, 38 BEAK STREET, REGENT STREET, Gerrard 2834. CONDON, W.1 Polar Works :- Mill Lane, Old Swan, Liverpool. nananan DARIO VALVES MAKE IDEAL GIFTS for CHRISTMAS PAY MU) F°4ª New Glass Bulb. 1 Finer yet Tougher. than -2 New Super-strength Grid. New Non-microphonic Filament with Special 3 Coating. New Large Size Anode. Easier Flow of Electrons. 4 Dario Milled Base 5 for Easier Handling. NEW TWO VOLT Universal1 amp. 5/6 Resistron1 amp. 5/6 Super H.F. .15 amp. 5/6 Super-Power .18 amp. 7/6 Hyper-Power .3 amp. 9/6 Pentodion ... 3 amp. 18/6 1930 TYPES! NEW -1930 PRICES! -FOUR VOLT-Universal .075 amp. 5/6 Resistron .075 amp. 5/6 Super H.F. .075 amp. 5/6 Super-Power .1 amp. 7/6 Hyper-Power .15 amp. 9/6 Parts 15 Ask your dealer or write for the Dario Free Folder Best way to all Stations

IMPEX ELECTRICAL LTD., (Dept J), 538 HIGH ROAD, LEYTONSTONE, LONDON, E.11

Pentodion15 amp. 18/6




ability to produce 2,000 Dominion Vernier Dials a day

Vernier Dials a day enables them to keep the price as low as 2/6. The special non-backlash design (for fine tuning) and the splendid finish (smooth black or beautifully grained mahogany bakelite) coupled with the low price, makes the Dominion Vernier Dial a real radio bargain.

BROWNIE WIRELESS COMPANY (G.B.) LIMITED, NELSON STREET WORKS, LONDON, N.W.1





WIRELESS IN PARLIAMENT

1054

(From our own Correspondent)

MR. E. EVANS asked the Home Secre-tary if there were any regulations of his department preventing the use of the services of the British Broadcasting Corporation for the purpose of broadcasting descriptions of the bodies of unknown dead persons whom the police or other authorities were anxious to identify, and, if so, whether he would consider amending such regulations in order to permit such broadcasting in cases where the chief constable of a city or county asked for such facilities.

Mr. Clynes replied that the arrangements made between his department and the British Broadcasting Corporation for the broadcasting of police messages provided that recourse was to be had to the facilities afforded by the British Broadcasting Corporation only in cases of immediate urgency, when the circulation of a message by other means, e.g. by a notice in the Press, would not serve the purpose. This limitation had been imposed in consequence of the Corporation's desire to reduce to a minimum the interference with normal programmes which such messages entailed, but he was satisfied that it did not prevent the broadcasting of any message which could with advantage be circulated by that means, and he saw no reason to modify the arrangements.

B.B.C. Accounts

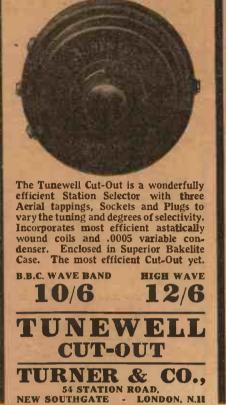
Mr. Marjoribanks asked the Postmaster-General whether, seeing that the British Broadcasting Corporation were responsible to him for their accounts, he would say how their profits were allocated.

Mr. Lees-Smith said that the British Broadcasting Corporation's report for 1928, which had been published as Command Paper No. 3324 of 1929, showed that the net revenue of the Corporation at the end of the year 1928 was £141,409 and that of this amount £134,167 was transferred to capital account to cover capital expenditure incurred on the regional stations and for other purposes, while the balance of £7,242 was carried forward to the 1929 account.

The new Italian 50-kilowatt transmitter now in course of erection at San Palomba, in the immediate neighbourhood of Rome, is on the point of completion and tests will be carried out within the next few days.

In response to requests sent by Germans abroad, the Königswusterhausen shortwave transmitter on 31.38 metres daily broadcasts a news bulletin at the end of the evening transmissions.

********************** Letts' Amateur Wireless **1930 Notebook Diary** Post free in two bindings, 1/9 and 2/6 *****





low the set 4/6 tow the set 4/6 from most popu-2/6 tons. Specified 2/6 for most popu-2/6 lar sets. The Source(on range stocked by all dealers includes Dual-range Pand mounting Coil Sizenin Ane, Two pin Coils, I-coils and Speaker Kit. In cases of difficulty write to us.



Produced by J.R. WIRELESS CO. 6-8, Rosebery Avenue, London, E.C.1 Baidry Ad. J.B.4

REPAIRS Any make of L.F. Transformer, Loud-speaker or headphones repaired and dispatched within 48 HOURS-TWELVE MONTHS' GUARANTEE with each repair. 4/- Post Free. Terms to Trade TRANSFORMER REPAIR CO. "Service" Dept. 214 High Street, Colliers Wood, London, S.W.19

GRAMOPHONES LATEST HORNS AND PARTS CATALOGUE FREE. CASH OR TERMS. BUILD £12 MODEL FOR £3. INSTRUCTIONS 34. W. BURT, 185 High St., Deptford, London, S.E.8

YOU CAN

CUT OUT


Brookmans Park

DECEMBER 21, 1929



FULL-SIZE BLUEPRINTS RAYMOND'S When ordering, please send Postal Order, NOT STAMPS **ONE-VALVE SETS (1s. each)** B.B.C. Official One Reinartz One .. AW208 .. WM127 .. WM153 1 One TWO-VALVE SETS (1s. each) DE LUXE MODEL READY TO THREE-VALVE SETS (1s. each) For Local, Brookmans Park, 5GB, and new alternative programmes FOUR-VALVE SETS (1s. 6d. each) Overseas Short-waver (HF, D, 2 Trans) AW133 Clarion All-electric Three (SG, D, Trans, AC Rectifier) AW200 *Music-lover's Gramo-radio (SG, D, RC, Trans-1s. 6d.) AW202a *Music-lover's Gramo-radio (Loud-speaker-13) AW202b Interpretation Interpretation Image: Contract of the second se AW205 AW210 AW212 WM128 WM132 WM139 ... MISCELLANEOUS (1s. each) (1s. each) ... AW183 ... AW103 ... AW103 ... AW103 ... AW104 ... AW104 ... WM125 ... WM140 tone Five WM151 ... WM152 ... WM172 ... WM172 MISCELLANEOUS (Is. each) Short-wave Adaptor (I v.) High-tension Battery Charger Mains Unit for S.8 Valves Simplest H.T. Unit B.P. Wavetrap (6d.) H.T. Unit for A.C. Mains Lodestone Loud-speaker James H.T. Unit for D.C. Mains Two Ampere Low-tension Unit A.C. Mains Amplifier A.C. Mains Unit for All-wave Lodestone Five H.T. Unit for A.C. Mains "W.M.," Linen-diaphragm PORTABLE SETS PORTABLE SETS Arcadian Portable (SG, D, 2 Trans) with linen-diaphragm loud-speaker (half scale) AW177 1/6 (5.5.0 Portable (D, Trans) ... AW188 1/-Holiday Portable Three (D, RC, Trans) ... AW188 1/-Music Leader (SG, D, RC, Trans) with copy "AW" ... AW203 -/4 Wayfarer Portable (Super-het) ... WM193 1/6 1920 Chummy (SG, D, Trans, RC) ... WM145 1/6 Enchanter Portable (2HF, D, RC, Trans) WM150 1/6 *The three prints are obtainable for 2s. 6d. post free Copies of the "Wireless Magazine" and of "Amateur Wireless" con-taining descriptions of any of these sets can be obtained at 1s. 3d. and 4d. respectively, post free. index letters "A.W." refer to "Amateur Wire-less" sets and "W.Rd." to "Wireless Magazine" sets. AMATEUR WIRELESS 55-61 PETTER LANE LONDON, E.C.4 Don't Forget to Say That You Saw it in "A.W."

27 & 28a, LISLE ST., LONDON, W.C.2 Come to LEICESTER SQUARE TUBE. This address is at the back of Daly's Theatre. Phones: Gerrard 4637 and 2821 OPEN WE ARE OPEN ALL DAY SATURDAY ALL DAY THURSDAY ALL DAY EVERY DAY **BOXING DAY** 10 to 1 Hours 9 a.m. to 8p.m. Sat. 9 a.m. to 9 p.m. Sunday morning 11-1 AS USUAL AFTERWARDS AMAZING OFFER IN LOUD-SPEAKER RECEIVERS NO COILS TO CHANGE JUST SWITCH ON-THAT'S ALL The Most Wonderful Set for Distance, Speech and Music; and THE WORLD'S BEST SELLER Ready TO USE as shown above Assembled in AMERICAN CABINET (hinged lid) all parts enclosed; DUAL WAVE COIL is Incorporated (200) 2000); GRID BIAS BATTERY; 4 WAY LEADS; 3 DULL EMITTER; VALVES; 2 SLOW MOTION DIALS, TRANSFORMER COUPLED. ANOT C.O.D. ALSO The Above Receiver Supplied as follows : NET CASH ONLY. Supplied as follows: READY TO USE with 100-voit H.T., 2-voit 40 L.T., A E RIAL, CONE SP EAK ER, Also supplied with the LATEST TRIOTRON D A RK E MITTER VA LV ES 5/- extra (plus carr. 5/-). Carr. and Packing 7/6 extra. RAYMOND'S CHALLENGE THE World For Value and Quality ENTIRELY UNSOLICITED TESTIMONIALS ESO TO ANY CHARITY ON ABOVE SET ESO IF NOT GENUINE ON ABOVE SET **CONTINUE** From A. C. Morton, of Hart. Dear Sir.—Have received wireless set, etc. (vesterday) I am more than pleased with same. It has surpassed my firm in future to my friends. Yours truly, (Signed) A. C. Morton. For Ether Searcher FOR EINER SEARCHER Pair Deal-range Colver Colls, 174-Lissen Super, 19/-. Lotus ,00013 Differential, 7/-. Lewcos H.F. Choke, 7/9. Lissen, 5/8, etc. Two 3-mfd, Fixed, 5/-, etc. TUNEWELL CLARION COLLS, each, 10/6 DUBL 6/PLN, each . 7/9 6/PIN BASES, each . 19 WE STOCK WE STOCK J.B. Condensers, B.I.Chokes, Transformers, and all usnal products, Lewcos Coils, Chokes, etc., Ekco Maine Units, Amplion Speakers, Brown Speakers, and all components, 'phones, etc., Ferranti L.F. Transformers, Chokes, Anode Resistances, Cossor, Osram, Ediswan, Marconi Valves, Varley Chokes and Transformers, Ornand Condensers, Dials, etc. LISSEN PARTS 60-v. H.T., 7/11; 106-v., 12/11, etc. Latest 4-pole Unit, 12/6. 8.6. Envelope, 10/~. Coils for 8.6.3, 6/6. B.B.C. R.A.C. Units, 4/-. 0005 Var. 9/6. Vernier Dials, 3/6. Ample Posiage please. Lissen Power Fentode, 2-v., 17/6 Only needs 100'v. H.T. SPEAKERS, etc. **SPEARERS, Etc.**, Bhue Spot Unité 6055, 25/-; Chassie, 12/6; Do. Major, 15/-; B.T.H. Chanais, 25/-; Chassie, 15/-, Amplion Cone, 21/s; A.C.49, 25; A.E. D Horn, 27/6; Celestion C10,75/-; Mar-coni Octagon, 30/-; B.T.H. C.2, 45/-; Binespot 49, 222.0 TALISMAN 7/6 DUAL COIL 7/6 (Wearite) Magnetic Reaction TUNEWELL 7/9 DUAL COIL 7/9 200/2000 Metree. BRITISH VALVES Marconi, Cossor, Osram, 10/6, Power, 12/8. S.P., 15/-. S.G., 22/6. Pentode, 25/-. Sets of valves for all Cossor and Osram kits of parts, Brookmans Separator (A.W.) 0005 variable (8.M.); Bulgin "A" Tuner, 15/6; 7-ohm P.M. Rheostat, Spruag V.H., 1-mfd. H.F. Choke, 2 Igranic Pre-set, 8 Terminals, Base-board, Wire, and Sorews. THE LOT, 39/6, Fost Free. KITS OF PARTS of your own selec-tion quoted for at a special OVER each price when possible on 25/-receipt of detailed list. in value



1055

Amateur Wireless




1056

THOSE CHRISTMAS GIFTS

THEN choosing a Christmas present for a friend, and you feel that the giving of a present of some radio component or other does not quite fill the bill, don't forget that there are few to whom a gift of cigarettes at Christmas is not acceptable. A decorated tin containing 150 Players Navy Cut cigarettes can be obtained from any tobacconist for 7s. 3d. There are similar packings containing 50 and 100 cigarettes which cost 2s. 6d. and 4s. 1od. respectively. A flat pocket tin of Players "No. 3" Virginia cigarettes costs 3s. 4d. For the pipe-smoker there are such old favourites as Players Navy Cut, Players Navy Mixture, and Players "Airman" and "Digger" tobaccos.

A "Selectivity "Gift-A new "line" of radio components suitable for Christmas presents is opened up by the present vital need for selectivity. If you have a friend who has difficulty in separating the two "B.P.'s," a useful gift would be a Watmel



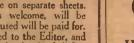
A seasonable-gift-the Watmel wavetrap

Imperial wavetrap. This little component is easily adjustable, and has tappings which render it suitable for use with practically any type of receiver or aerial. It can be obtained, price 8s. 6d., from any dealer or direct from the Watmel Wireless Co., Ltd., Imperial Works, High Street, Edgware

Amateur Wireless and Radiovision." Price

Amateur wireless and Radiovision." Price Threepence. Published on Thursdays and bear-ing the date of Saturday immediately following. Post free to any part of the world: 3 months, 4s. 6d.; 6 months, 8s. 9d.; 12 months, 17s. 6d. Postal Orders, Post Office Orders, or Cheques should be made payable to "Bernard Jones Publications, Ltd." Publications, Ltd." General Correspondence is to be brief and written on one side of the paper only. All sketches and drawings to be on separate sheets. Contributions are always welcome, will be promptly considered, and if used will be paid for. Queries should be addressed to the Editor, and the conditions printed at the head of "Our Information Bureau" should be closely observed. Communications should be addressed, accord-ing to their nature, to The Editor, The Adver-tisement Manager, or The Publisher, "Amateur Wireless," 58-61 Fetter Lane, London, E.C.4.

21



PREPAID ADVERTISEMENTS

<text><text><text><text><text><text>

PATENTS .- Trade Marks, Advice Handbook free, -B. T. King, Regd. Patent Agent, 146 Queen Victoria St., London.

WIRELESS OPERATING APPOINTMENTS—Fees payable after qualifying (for boarding students). Morse Classes. Wireless School, Manor Gardens, Holloway, N.7.

ENGINE ERS.- Can't we get together? All we ask is the chance to prove that you can earn £300, £400, £500 per year and more. Other men are doing it, and you can do the same. We have an unrivalled and world-wide organisation waiting to help you, whether you be novice or expert. If you wish for something more than a "brend and butter" job you owe it to yourself to investigate our Service. Our handbook "Engineering Opportunities," has pointed the way to better things to over 20,000 of your fellows. If contains details of A. M. I.Mech. E., A. M. I.C.E., A. M. I.S.E., A.M. I.A.E., A.M. I. Struct. E., C. & G., G.P.O., etc. Exams, and outlines Home-Study Courses in all branches of Electri-cal, Mechanical, Motor, and Wireless Engineering. In a brilliant article, Professor A. M. Low shows clearly the chances you are missing. The Book and our Advice are quite free. We guarantee "NO PASS-NO FEE." Don't miss this opportunity-sed a postcard- NOW (State Branch, Post or Exam.).- British Institute of Engineering Techno-logy, 100 Shakespeare House, 29 Oxford Street, London, W.1.

WIRELESS PORTABLE SETS with Five New Cossor Valves WIRELESS PORTABLE SETS with Five New Cosor Valves for nine guineas. Less than components cost. Compar-able with any set double this price. Beautiful Sultcase; two aerial windings; English Batteries and Accumulators. All inclusive, efficient sets. Royaltics paid. A magnificent Xmas gift. If you are in London, may I fix an appoint-ment. If you are not in London, may I fix an appoint-lars. G. Hodgson, 53 Windsor House, Victoria Street, Westminster, London, S.W.




DECEMBER 28, 1923



Amateur Wireless Available until Saturday

DECEMBER 21, 1929

Amateur Wireles



For accurate and easy tuning, use the Lotus Differential Condenser. To obviate the need for re-tuning, to simplify selectivity, and to reduce oscillation, this Lotus Condenser is incomparable.

The Condenser is reproduced here in actual size. It has two sets of fixed and one set of moving vanes, interleaved with bakelite discs of the highest possible dielectric All brass parts are qualities. chemically treated.

Available in any of the following capacities :---

.00007			6/6
.00013		· · ,	7/-
.0002	••		7/6
.00027	•• .	۹	7/6
.00034	• •		8/6

From all Radio Dealers

Made in one of the most modern radio factories in Gt. Britain

GARNETT, WHITELEY & CO. LTD., LIVERPOOL

To Ensure Speedy Delivery, Mention "A.W." to Advertisers

and get better reception from stations other

Price

15/6

each

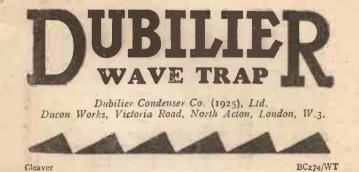
If your dealer is unable to supply, please write to us giving his name and address.

at will-

m

By fitting two Dubilier Wave Traps to your set, even if it's only a simple receiver, you will be able to get good reception from other stations without the slightest inter-ference from either of the two 2LO transmissions—as effectively as if you fitted high-frequency valves costing several pounds. If, however, you merely desire to receive one or other of the two transmissions from the London Regional Station at Brookman's Park, you will only require one Wave Trap; and in that case, unless your set is already fairly selective, it is extremely unlikely that you will be able to receive any other than one of the two transmissions from Brookman's Park when they are broadcasting simultaneously. The Dubilier Wave Trap has only to be connected between your aerial and your set—that's all. It's ready tuned when you buy it, so there are no adjustments to make.

Available in two models for the two wave-lengths of the London Regional Transmitter, Type BR 1 for 356.3 metres. Type BR 2 for 261.3 metres.



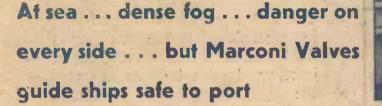
VALVES

greatest name in wireless

The first and

Amateur Wireless

FOG blots out Channe



MARCONI

FOG thick as pea-soup. Ships' sirens moaning, booming. Incessant appeals for aid. "Bearings lost ... collier bound for Harwich." "East Indies liner ... must make Tilbury tonight." "Cargo boat bound for St. Malo ... can't see fifty yards ahead." Miles away — Dungeness beacon station directs shipping — prevents collisions — warns against rocks, sandbanks — through Marconi Valves. All Trinity House beacon stations use Marconi Valves. Most passenger and merchant vessels use them. For their reliability, their long life, their wide range. Put them in your radio set, too. Give it greater volume, clearer tone. Cost not a penny more. Fit any set.

iv

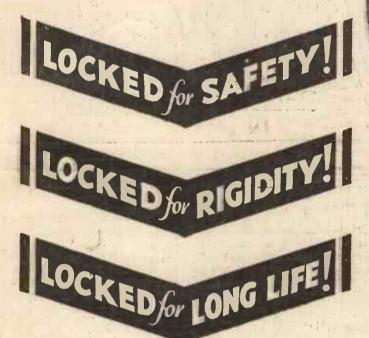
Write for an interesting valve catalogue to the MARCONTPHONE COMPANY Limited, 210 Tottenham Court Road, London, W.1

Frinted in England. Published by Bernard Jones Publications, Ltd., 58/61 Fetter Lane, London, E.C.4 Sole Agents for South Africa: CENTRAL NEWS AGENCY, LIMITED. Sole Agents for Australasia: GORDON & GOTCH, LIMITED. Saturday, December 21, 1939 Amateur Wireless, December 28, 1929



930

Sel.



12-18-

11

THE NEW Cossor Screened Grid Valve is shock-proof, noise-proof and break-proof. Its Interlocked Construction makes it the strongest and most robust Screened Grid Valve ever produced. Its elements are immovably locked in position vibration is impossible—all risk of microphonic noise is eliminated. And because of the girder-like rigidity of its elements the NEW Cossor has exceptional strength, even the hardest blow cannot mar its remarkable performance. Use the NEW Cossor Screened Grid in your Receiver—no other make has Interlocked Construction.

> The NEW Corror 220 S.G. (2 volts, 2 amp.) Impedance 200,000. Amplification Factor 200. Anode Volts 120-150. Price **22**/6

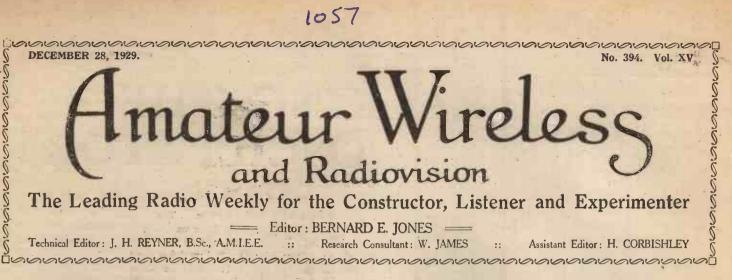
> Cossor 4- and 6-volt Screened Grid Valves are also obtainable from all Wireless Dealers.

A.C. Cossor Ltd., Highbury Grove, London. N.J.



Process

You will Help Yourself and Help Us by Mentioning "A.W." to Advertisers



A Happy New Year !- Those "B.P.'s"-The B.B.C. Helps-The Broadcast Pantomime-Court-Treatt's Radio-A Sheik and His Harem !


A Happy New Year! This issue of AMATEUR WIRELESS will be in your hands in good time for us to wish you a Happy New Year—and the best of reception for 1930. May your valves not burn out, nor your batteries run down; and may your reception log in 1930 be even better than in the year which has flown !

Those "B.P.'s "—How are you faring with regard to the reception of the two "B.P.'s"? Some of our readers, doubtless, will be situated at such a distance that good reception from both, and from foreigners, is obtainable; and there will be many, too, who are within the "wipe-out." circle, and find that they have to rely

on the B.B.C. only for their programmes, the foreigners being completely blotted out. But listeners are akin to anglers in their fondness for exaggeration, and much of the talk of "hopeless" jamming is due to oldfashioned sets. There is little interference that cannot be eliminated by a series aerial condenser or a wavetrap, or both; and in both cases an add-on H.F. unit similar to that recently described in AMATEUR WIRE-LESS will be found effective.

The B.B.C. Helps-Not often does the B.B.C. take a hand in the technical side of radio, but in a partial attempt to quell querists who slang the engineering staff anent the new conditions, the pamphlet-producing staff has been called to act. A pamphlet entitled : "The Reception of Alternative Programmes," describing in the order of their cost and merit a number of ways in which existing apparatus can be made sufficiently selective for alternative-programme requirements, will be supplied free of charge to any listener who cares to apply to the B.B.C. for it.

The Broadcast Pantomime— No longer need the kiddies complain because *paterfamilias* doesn't take them to the pantomime! The



This is the short-waver in Sudan, with the Court Treatt party, which is being heard in America (see accompanying paragraph)

B.B.C.'s pantomime this year is *Cinderella* —always a favourite. The chief characters are Jean Allistone, Miriam Ferris, and Alma Vane. Tommy Handley, who, it will be recalled, wrote about "Comedy Broadcasts," in a recent issue of AMATEUR WIRE-LESS, is to be principal comedian. *Cinderella* will be given from 5GB on Christmas Day and from 2LO, 5XX and other stations on Boxing Day. Then there are ghost stories; and *please* turn out the lights while the

Danananananananana D

PRINCIPAL CONTENTS	PAGE
Current Topics	1057
Tracking the Oscillator !	1058
Let the Blind Hear !	1059
Captain Ian Fraser	1060
You Can Improve Your Gramophone!	1061
My Wireless Den	1062
On Your Wavelength	1065
Your Choice of a Transformer	1067
American Receivers and Their Circuits	1069
For the Newcomer	1070
Without Fear or Favour	1071
The "New All-Britain Three"	1072
"A.W." Tests of Apparatus	1076
Finding a "Best "Set	1078
Our Information Bureau	1081
Radiograms	1082

annannannannanna

loud-speaker is telling "thrillers." Ghost stories will be told from 2LO on Christmas Eve, by some past masters in that form of literary recreation. They include W. W. Jacobs, E. F. Benson, and Desmond MacCarthy, so you really should be thrilled !

Court-Treatt's Radio—Recently we mentioned the radio work which Major Court-Treatt's party is doing while film "shooting" in the wilds of Sudan. And now the first photograph has just come to hand of part of the radio gear in the jungle. This set is regularly being heard in London, and in the States, 5,000 miles away. There is a "thrill" in picking up the signals from these

explorers, and if you want to receive them, listen in on about 30 metres when your short-waver is working. The call-sign is FXCT, and you'll find the signals pretty weak.

A Sheik and His Harem !—And, while on the subject of radio from afar, what about the following story ? Recently an Arabian sheik visited Alexandria, where he ordered a powerful set for his own use. The set, together with equipment, was taken

miles across the desert on a camel's back, accompanied by an installation engineer. After days of travel, an oasis was reached and work commenced forthwith on the erection of the gear. In a short time tests were completed and PCJ came roaring through the speaker. Later a Turkish station was tuned in and from behind a curtain in the sheik's tent there came exclamations of delight from his harem, who had been listening to the proceedings. This sheik is now a regular radio fan, so they say !

000000000

200

Radio on Farms—Farmers in all parts of Scotland greatly appreciated the series of special agricultural talks broadcast last winter. Another series is now being commenced,

TRACKING THE **OSCILLATOR**!

How You Can Assist in Abating the Nuisance

your opinion, is likely to be causing the disturbance? If so, please give name and address."

You Can Help

Just note two things about this. If you do know or suspect somebody, don't hesitate to fill in the form. It isn't "sneaking," for it is in the interests of all local listeners. The second point is that this information is asked for in confidence, and the confidence is respected, even in a case where a conviction is made and the case perhaps comes be-

A picture showing how the oscillator-tracking van operates

AVE you a howler in your district, spoiling your reception?

If so, then take steps to quell him. There is an efficient department of the B.B.C. and of the Post Office, the especial job of which is the hunting of howlers, and all that is necessary to set the machinery into operation is a card dropped to the B.B.C. It isn't even necessary to find out which neighbour is causing the trouble, or to attempt to wring condemning evidence from him during radio chats on the 9.15 up !

The Post Office's Part

This oscillator-hunting business is rather involved, but to cut a long story short, the Post Office run a detective van equipped with a multi-stage H.F. set, an accurate marine-type compass, and a directional frame aerial: with this equipment it is easily possible to get accurate D.F. readings, and in many cases the oscillating set can be traced to within a hundred feet or so.

The heading photograph shows the van drawn up against the side of a row of houses. Where such an "oblique" reading can be obtained against a number of houses, it is possible to pick out the right house within one or two, and the rest, of course, is done by personal investigation.

If you are having trouble with oscillation, write or phone to the B.B.C. about it. In return you will receive a questionnaire, a booklet explaining various facts about oscillation (it might be your own set causing the trouble !), and a cancellation post card.

The questionnaire asks innocent questions such as the kind of set you use, the regularity or otherwise of the interference. and finally asks, "Could you in confidence

fore a court, if the man responsible hasn't a licence.

YN 8027

With the questionnaire comes a yellow post card, which you are requested to send to the B.B.C. should the interference stop while inquiries are being made. The card is already worded and addressed for you, and the object of it is to save wasted effort. Don't omit to use it if the oscillation does stop in the meantime.

Copies of the information you give on the questionnaire are sent to the Engineerin-chief or the Secretary of the General Post Office, and if the case warrants it. the van immediately goes out in the charge of two engineers.

You know, there is some consolation in this! It is pleasing to know that at least a fraction of the radio-licence revenue which goes into the Post Office coffers, and not to the B.B.C., is expended in this beneficial manner.

The B.B.C. gets approximately 15,000 complaints of oscillation each year. Perhaps you didn't know it was so bad as all that. The number is steadily decreasing.

Frequently articles have appeared in AMATEUR WIRELESS dealing with oscillation in H.F. stages and so forth, and nobody need have any doubt as to the why's and wherefore's of the matter.

The B.B.C. publish a pamphlet dealing with the "don'ts" of oscillation, and anyone can have this for the asking. thorough grasp of the working of a set would stop many present cases of interfering oscillation,


You will find that both the B.B.C. and the Post Office are anxious to do everything possible to ensure interference-free

name any person who, in reception. The Post Office share is an expensive one, and the van is often in use for months at a time. It has just spent several weeks in the Glasgow area.

It should be borne in mind that oscillation is a serious matter. The Post Office has the power to cancel a licence in a case where the oscillation is proved to be deliberate-so let this be a warning to experimenters who try out super-hets on open aerials, or who try neutralising experiments on broadcast wavelengths.

There is some confusion in many listeners' minds as to the reason for the Post Office taking action. It should be remembered that to track down an oscillator involves entering his house and examining the set. The B.B.C. can't do that, the right to do so being vested wholly in the Post This authority is provided by Office. Clause 5 on the back of every broadcast licence.

Just one final point. Do make sure that the trouble isn't being caused by yourself ! In four months alone the P.O. engineers



Inside the van : A compass is in the fore-ground and the frame aerial directive control is seen to the left

investigated forty-one cases in which the oscillation was found to be in the complainants' own sets ! K.U.

In occasional chamber concerts the B.B.C. in Scotland intend to feature chamber works by contemporary Scots composers during the present season, just as larger Scots works are being featured in the outside orchestral concerts.

DECEMBER 28, 1929 1059 Amateur Wireless LET THE BLIND HEAR! What the British "Wireless for the Blind" Fund aims to do

By CAPTAIN IAN FRASER, C.B.E.



HERE are approximately 3,000,000 holders of wireless licences in the United Kingdom and Northern Ireland, and I cannot believe that any one of those millions will be able to turn a deaf ear to the great appeal which has just been launched to provide every blind person in these countries with a wireless set.

How many of our blind are without sets? Careful consideration has been given to this matter, but there is not enough information for anything but a rough estimate.

At Least 15,000 Sets Needed

One estimate, based upon a detailed inquiry into the conditions in London, suggests by pro rala calculation that at least 15,000 blind people are actually known to be without wireless sets. But there are thousands of others about whom full information is not available.

Of the total blind population of Great Britain and Ireland, 60,000 are over the age of sixteen. The free licences granted by Parliament have been taken out by about 16,000 blind people, composed of (1) those who have been supplied with free sets by established charities, such as the National Institute and the County Associations for the Blind and St. Dunstan's; (2) blind people who have been supplied with free sets by special funds, such as those run so successfully in Manchester and Birmingham; (3) blind people who have been given sets privately; and (4) blind people who have purchased sets themselves. Further, it is estimated that about 6,000 blind people are resident in homes or institutions and do not require individual sets. Then there are some who are too deaf or too old to listen, or who are enjoying their wireless free, but have not actually taken out the free



War-blinded

man listening-in

in his own home on the type of receiver which

it is proposed to issue in con-

nection with the Fund

Capt. Fraser at work on an amplifier

licences. If generous allowances are made for these categories, I estimate that at least 20,000 or 30,000 persons will be found to require free sets.

Perhaps I may claim to be in a particularly favourable position to explain how much wireless means to those without sight.

Almost as soon as broadcasting began, I took a very keen interest in its development and the means it provides of bridging the great gulf between those with and without sight. In the enjoyment of wireless the blind and those who can see are for once on an equality.

What Broadcasting Means to the Blind

Imagine for one moment the barrier to the full joy of living which loss of sight brings. The beauties of Nature, of graphic art, of the reading of books and newspapers, of the following of many athletic sports-all these are denied the blind. There are exceptions to this, of course, notably in the ever-growing production of Braille. But not all blind people are able to acquire proficiency in reading by this system of raised dots, and it is obvious that caly a comparatively small number of books can ever be in Braille type.

The news of the day-to all of us one of the essentials of interesting discussion with our friends-that must be read aloud to the blind. The vast range of classical and popular music, histrionic and elocutionary art, political and other oratory, lectures and addresses, all these are beyond the reach of the majority of those who are blind. But with wireless they can garner the news and enjoy the pleasures and recreation which wireless affords for themselves, with-

out the need to claim anyone's help.

And that brings me to another and a very great source of interest to blind folk which wireless provides-the technical manipulation and care of the apparatus itself.

Not all of us, whether sighted or not, are mechanically minded enough to enjoy this phase of wireless, but I can vouch for many in at least one section of the world of the blind; to whom . this part of radio

practice gives very great pleasure. Those are the men who were blinded in the war. For years past St. Dunstan's has done everything possible to help its men in their use of wireless, and to-day there is no member of St. Dunstan's great community who is not in possession of a wireless set of some description.

Granted that most of these men have been trained by St. Dunstan's to the use of tools, yet it says volumes for their keenness and adaptability that many of them have designed and built wireless sets for themselves, and that most of them maintain and work their apparatus without help.

Personally, the purely technical and mechanical side of radio has always interested me greatly. Perhaps I have rather exceptional opportunities of hearing political and other oratory at first hand; I visit theatres frequently; classical music (honest confession is good for the soul !) I do not care for, so it may be that when I switch on my wireless set I am at least as critical and interested in the way it is working and the quality and volume as in the programme.

(Continued on next page)

I do not imagine that many blinded folk have this attitude to wireless, but I quote my own case as an instance of how wonderful a hobby or pastime the mechanical side of wireless may be to those without sight.

The Principal Object

But the principal aim and object of the British Wireless for the Blind Fund is, as I have explained, to bring the wealth of entertainment and interest, which the broadcasting programmes of to-day provide, within the reach of all those into whose lives of physical darkness all possible light should be brought.

His Royal Highness the Prince of Wales has honoured the fund by becoming its president, and the Rt. Hon. Reginald McKenna is acting as honorary treasurer. To him, at 226 Great Portland Street, London, W.I, all donations to this fund should be sent.

The British Broadcasting Corporation, which is represented on the committee of the fund by Mr. R. Gambier-Parry, is giving its wholehearted support and is assisting by every means in its power.

On Christmas Day, at 9.15 p.m., a microphone appeal will be made by the Rt. Hon. Winston Churchill, and will be broadcast from all stations.

I very earnestly appeal to every reader of AMATEUR WIRELESS to give the greatest possible support to the fund. Think what pleasure wireless has brought to you personally, then multiply that a thousand-fold and you will begin to know what it means to the blind.

CAPT. IAN FRASER An Appreciation by R. GAMBIER-PARRY

POLITICIAN, sportsman, born organiser, fluent and lucid speaker with a capacity to select the vital from a tangled mass of evidence, marshal facts with accuracy and strategic force, detect infallibly the weaknesses of any case; possessed of untiring energy and a brain of unique nimbleness and resource; these characteristics would qualify any man to be regarded as an outstanding personality among his fellows. Add to them the fact that he has lived only 32 years and that for the last 14 of these he has been totally blind, you have some impression of the forceful character of my friend Ian Fraser.

When a mere boy of 18 years, the career which he had chosen was shattered, before it had well begun, while leading his men into action in the Battle of the Somme. Almost before his physical strength was restored to him, he was working for long hours at St. Dunstan's, learning what blindness meant to himself and his fellow blind men, and searching for new spheres of expansion.

St. Dunstan's

After the death of Sir Arthur Pearson, he became, at the age of 25, chairman of St. Dunstan's and set about the mammoth task of the future care of blinded soldiers, sailors, and airmen. Not content with creating an organisation for his fellow blind men which has no parallel in efficiency, he claimed and won the right to a hand in the administration of our country, for from 1922-29 he was Member for North St. Pancras either on the London County

AT THE QUEEN'S HALL

THE National Chorus sang Granville Bantock's musical edition of Fitzgerald's "Omar Khayyám" at the last B.B.C. concert of this year. What a beautiful poem this is ! It is an obvious translation, but did not somebody say that here the translation is better than the original? The oddness of the rhyming system enhances the slightly clumsily perfect effect which is quite unlike the work of any other poet.

The music adds nothing to this poem. It only mirrors its atmosphere at intervals. Council or in Parliament. He earned the respect and affection of the House of Commons as an active, loyal, and extremely capable member. He was one of the first of our public men to welcome radio with open arms, and he has worked indefatigably for its development.

An Early Radio Enthusiast

It is typical of the man that in championing this new cause he must needs make a complete study of its technique. In the matter of a few months he armed himself with sufficient expert knowledge to obtain from the Postmaster-General a licence to operate an experimental transmitting and receiving station. I am sure there are many experimenters who share the regret that they no longer hear on the ether the onetime familiar cheerful greeting from 5SU.

He was certainly the first to appreciate the immeasurable value of the broadcasting service to blind persons. In 1926 he introduced a Bill authorising the Postmaster-General to provide all blind persons with free wireless licences, and piloted this measure through Parliament.

In 1925-26 he was appointed a member of the Earl of Crawford's Broadcasting Committee, upon the recommendations of which the present constitution of the B.B.C. is based. He was chosen to represent the Tory Party as one of the three Members of Parliament to serve on this Committee, a qualification of the appointment being that they should represent no special commercial or other interest likely to be affected by the Committee's recommenda-

HAVE YOU NOTICED

— that there is still a considerable number of those amazing people who, when asked their opinion of wireless, reply, either in actual words or their equivalent, that they know nothing and have no desire to know anything about the subject? These provide perfect examples of one of the many utterly intolerable types which we, unfortunately, have to put up with in this world. tions. He was therefore one of three to hold a brief for the interests of the general public in the future of broadcasting.

Since its formation in 1927 he has been Chairman of the B.B.C. Wireless Organisation Advisory Committee. He is a past-President of the Radio Society of Great Britain and Vice-President of the Radio Manufacturers' Association. He is Chairman of the 1930 Radio Week Committee, and his latest and perhaps most important radio activity is described on the preceding page. He is certainly a tower of strength in British radio.

Many Parts

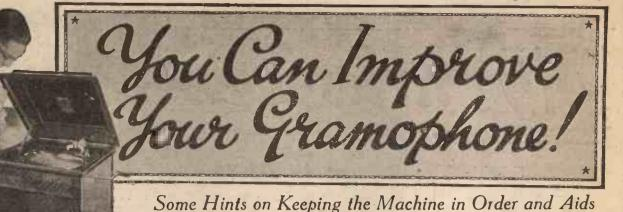
It might well be thought that he had little or no time for other occupations, but he recognises more than most men the value of physical fitness. He is fortunate to possess an iron constitution. He rides. fishes, skates, swims, and rows with more than average ability. Last year he won the Single Sculls at Putney Regatta. He is a familiar figure in London society, dances extremely well, is an enthusiastic theatregoer, reads copiously and is one of the bestinformed men in the country. He plays a shrewd hand at bridge, and woe betide his opponent who revokes or leads from the wrong hand.

Ian Fraser has given his fellow-men, sighted and blind alike, an example of courage, perseverance, and public service for which it is hard to find adequate expression. It is superfluous to add that I am more than proud to be able to number him among my friends.

Competent orchestration does not save this piece. I could not help being struck by the artificiality of both the creation of "parts" and the division of the words among them. Much of this music resembled a film accompaniment.

The soloists and the multi-coloured National Chorus sang finely, but at this time of the year one sighs for the "Proms." L. R. J.

Nearly 300 stations in the United States broadcast special agricultural programmes for the benefit of farmers throughout the country.



COMBINATION of gramophone and wireless set is undoubtedly the ideal Two systems are in home entertainer. common use. First, we have the all-electric system, in which a low-frequency amplifier and loud-speaker act both as the sound producer for a radio set and a gramophone run by aid of a pick-up. But before this very modern set was developed, there was in use another combination set in which the internal, exponential horn of a cabinet model gramophone served as the horn for the loud-speaker of the wireless set. This equipment, in which the motor is usually spring driven, appeals mostly to people who are without a supply of electricity in the house and who, therefore, are restricted to accumulators and high-tension batteries for current supply to the set.

Care of the Gramophone Motor

A good modern gramophone is designed to be as nearly as possible fool-proof. This, however, does not mean to say that care and attention are not required. For instance, the quality of the sound produced depends on the sound-box, and the pitch of the note on the constancy of speed of

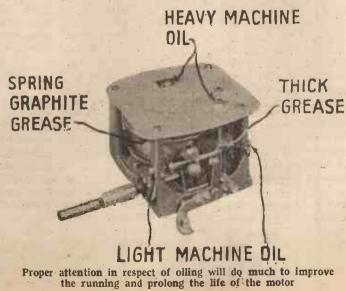
rotation of the motor. Any attention which has the effect of preventing wavering or alteration of tone amply repays the slight trouble it involves. Suitable oiling and greasing of the motor bearings and springs is very desirable at intervals. Such care helps the motor to be noiseless.

The control of speed of the turntable, of course, centres round the spring governor, and when the gramophone is being used, this should be borne in mind. When starting a gramophone to play a record, the turntable should be allowed to gather speed naturally and should not be speeded up by pushing round by hand, as this undoubtedly strains the three springs on which the governor balls are suspended.

On the other hand, when you wish to stop the turntable revolving at the end of a record, it is an excellent scheme to stop it gently by hand, as the stop usually mounted is far from gradual in its action. Occasionally a wavering in pitch is noticed when a record with heavy piano chords or loud orchestral passages is being played. This can usually be traced to the motor speed changing because the motor is not powerful enough, or it may be that the main springs require greasing. It should also not be overlooked that the change in tone may be due to the record slipping on the turntable. If it is noticed that this slip is taking place, the cure is quite simple. A rubber mat, sold by all gramophone dealers, will stop the slip, and the mat has the extra advantage that it tends to prevent any motor vibrations being transmitted through the needle to the sound-producing diaphragm.

Cleaning Records

Records are very susceptible to damage by the miscellaneous pieces of dust and dirt which collect. Consequently, care in cleaning a record before playing is very well worth while. Suitable pads are specially made and should be used by everyone who has a gramophone. In this connection it is interesting to note that if a silk or velvet pad is rubbed very vigorously on a record,



it becomes electrified and will attract dust. Therefore, when cleaning a record, only a few light sweeps of the pad should be made.

Needles

to Better Sound Production. By A. G. McDONALD

It is well known that the reproduction of any gramophone is governed by the grade and type of needle used with it. Although personal taste largely enters into the choice of a needle, it may not be out of place to indicate the factors that influence the question from a scientific aspect. Messrs. Maxfield & Harrison, of the Bell Telephone Laboratories, first showed that in a mechanical system, such as that of a gramophone, in which transformation of energy takes place, it is necessary to match the impedances at the various places where the energy undergoes a change. Mathematical investigations on these lines have showed that it is desirable for a needle to be rigid throughout its length, but with a slight flexibility at its point.

Semi-permanent Needles

There are two types of needle which satisfy this condition. First, there is the Tungstyle needle, the point of which is a piece of tungsten wire projecting from the body of the needle. The second type is the diamond-pointed needle, such as the Petmecky or Columbia Spear Point. With

regard to Tungstyle needles I certainly agree that their tone on a modern long-horn gramophone is admirable, yet I am diffident about using them generally, as a buckled point will utterly ruin a The Spear Point needle record. is my own personal recommendation if it is of the semi-permanent variety, by which I mean it is advertised to play ten or more records. Actually, of course, records being dear and needles cheap, no needle should be used for more than one record. The semi-permanent needle gains on the score that when it is half way across the record its point is still reasonably sharp, where under similar conditions, an ordinary steel needle would have (Continued in 3rd col. of next page)



Weekly Tips-Constructional and Theoretical-by W. JAMES

My Views on H.T.

MY views regarding the supply of adequate high tension' for the anodes of the valves of a receiver or amplifier intended for good quality of reproduction are well known.

But whilst in the past one has had to confess to the everyday use of as much as 400 volts of high-tension and five valves for the reception of the broadcast, the time has surely now arrived when one may boldly announce this fact! I remember creating quite a stir in experimental circles by stating (this was about four years ago) that a certain set which I had designed ought to be supplied with 160 volts. And,

as a matter of fact, it is true even to-day, when valves are so much better than they were then.

Most amateurs fit a battery that is alleged to provide 120 volts, but after a little use the voltage approximates more nearly to 100 or even less. Good quality of reproduction, with reasonable volume, cannot be obtained when the high-tension is so little as this. The anode current of the power valve is so small, and therefore the amount of the possible output is very limited.

Nevertheless, the reproduction from a small set having low hightension is acceptable to many listeners who cannot afford

more. At the same time, I would say to those of you who claim to receive at considerable strength—there very probably is bad distortion. The 'ast stage is overloading. Grid current is flowing when the signals are strong and the value is rectifying. Therefore raise the value of the high tension, adjust the grid bias, and so arrange matters that there is, anyway, a small margin of safety.

That Gramophone Motor

I have an electric gramophone motor in my wireless-gramophone set and, beyond occasional oiling, it neither needs nor receives attention. But I find it is necessary to apply a little oil at regular intervals rather than to use an amount of oil once now and again.

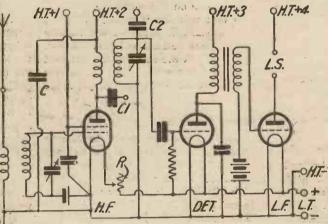
The framework of the motor is earthed to stop noise. When first I tried the

machine a lot of noise was emitted by the loud-speaker, but earthing the framework, either directly or through a fixed condenser of 2 microfarads, stopped the row at once. A good earth seems not to be needed, for I noticed that the noise was greatly reduced merely by touching the framework.

However, no harm can result through using the wireless earth, as the broadcast is not received whilst playing a record !

Cutting Down Volume

The local station is often received at such strength that, even when a volume control is fitted, the use of the highfrequency stage at all seems unnecessary.



Useful arrangements giving alternative aerial connections

It is therefore a good plan to consider the alternative methods of connecting the aerial to the set without using the highfrequency stage.

Two possible connections are indicated in the accompanying figure. First, the high-frequency valve is switched off by turning the volume-control rheostat R and then the aerial is connected to the terminal connected either to condenser CI or C2.

When it is joined through Cr the primary of the transformer is included in the aerial circuit. The high tension is also joined to this winding, but it will not affect the results in the least, as the coil is joined to earth through condenser c, which is the usual by-pass.

When the aerial is connected through fixed condenser c2, only the grid tuning coil and tuning condenser are in circuit. This connection is probably the better one

machine a lot of noise was emitted by the to use. No reaction is shown in the dialoud-speaker, but earthing the framework, gram merely for the sake of simplicity.

"Everybody's 3" Results

"Everybody's 3" has proved itself. It has not been out very long. But already reports are to hand that it is being used with every success.

The London regional transmitters do not swamp this set. One may be received well clear of the other at close quarters; and it is sensitive, too. The claim of a minimum of twenty stations under normal conditions is a modest one.

Have you heard this set?' Personally, I am rather proud of it.

Don't Fear the Mains

I wonder why there are still amateurs who are rather nervous of mains units? Time has shown them to be safe enough: they do not catch fire, neither do they harm a user.

Many of those marketed have a metal case. When this is earthed the apparatus is quite safe to handle, as it is impossible for it to become at highvoltage.

Some types have a safety switch. You know how they protect a user, the mains being entirely disconnected when the lid of the unit is raised. Others are fitted with fuse protection.

I consider the flexible connecting cord sometimes used might, however, be of higher grade.

"YOU CAN IMPROVE YOUR GRAMOPHONE!"

(Continued from preceding page)

a chisel point. Enthusiasts have for years been keen on Spear Points, and it must be of considerable interest to them to know that their preference is backed up by mathematical reasoning. Different grades of needles are often used for volume control, but my own feeling is that such a variation involves the loss of tone quality. If the average volume of sound of an ordinary gramophone is not satisfactory, it is much better to change over to the pickup system, in which volume control can be carried out without any change of tone.

Amateur Wireles




Mention of "Amateur Wireless" to Advertisers will Ensure Prompt Attention

Amaleur Wireless

1064

WIRELESS MAGAZINE

for JANUARY, 1/-, now on sale contains full instructions for making the following Receivers:




THE FL

This set will give you the best possible results with a minimum of trouble in construction and operation. It is the cheapest and most satisfactory one-control screened-grid three yet produced. Standard two-pin coils are used.

THE BROOKM

Well worthy of its famous designer, W. James, this set should prove to be one of the most successful he has produced. It is extremely powerful and reproduction is of the finest quality.



Also fully described are two other Sets: **REGIONAL CRYSTAL** SET THE A.C. TWO & THE

THE BIG LIST OF CONTENTS INCLUDES :

What Strength is a Good Signal ? By J. H. Reyner, B.Sc., A.M.I.E.E.-Wireless Troubles on the South Coast-High Power Television Broadcasts-Better Results with the Brookman's Three, by W. James—We Pick Out the Best of the New Sets for Your Guidance—Developing the New Form of Radio Drama—"W.M." Set Buyers' Guide—Gramo-radio Section—New Records Criticised and Listed for Your Choice—A Question of Aerials— The Stentode Radiostat-Do Your Own Broadcasting, Etc., Etc., Etc.

Get this issue of the WIRELESS **MAGAZINE** from your newsagent To-day

Wireless "H" Dropping

HOSE who devise scientific names of all kinds are generally rather bad lads. Their words are generally borrowed from Latin or Greek, and not infrequently form an awful mixture of both languages. "super-heterodyne," for example, is a compound of three words, one Latin and two Greek. "Super" is Latin for "above," the "hetero" part is a Greek word meaning "other," and "dyne" is from a Greek word meaning "power." This sort of thing is bad enough; but still worse offenders are those who mutilate the words from which they manufacture what are often nothing but high-sounding labels for very simple things. One word that has been rather hardly dealt with is the Greek "hodos," meaning "a path." It appears quite cor-rectly in "anode" (a way out) and "cathode" (a way back). But what about "pentode," which is intended to mean "pentode," which is intended to mean "five paths"? Unless we want to drop our h's we should, of course, say "penthode"; or, if we insist on saying "pentode," we should be consistent and say "catode."

.) How It Is Done

I understand that the details of the new Stenode method of reception will probably be available before the end of January. Naturally, the inventor does not want to tell the world at large too much about it until the patent position is on a proper footing. I can, however, give readers à little information which may enable them to obtain an inkling of the way in which he set about the apparently insoluble problem of separating two transmissions with frequencies as little as 50 cycles apart from one another. It all began in this way. It occurred to Dr. Robinson some time ago that within thirty years of the discovery of Hertzian waves we were rapidly approaching a time at which we could make no wider use of them for communication purposes, since every available channel in the ether would be filled.

On thinking the matter over, he saw that it was the sideband business which imposed such definite limits, particularly in the case of telephony. Suppose that you send out a pure carrier wave at a frequency of 850,000 cycles and apply to this the modulation resulting when the middle C of the piano is played, then the theory accepted at present says that, instead of a carrier with a single wavelength, you will now have a ribbon of waves ranging from 850,000 plus 256 to 850,000 minus 256. Play a very high note and your ribbon becomes much wider owing to the big band of frequencies apparently required by the fundamental and its harmonics;

The Method Used

ou Wavelengh!.

First of all, do sidebands really exist? Mathematics appear to show that they do, and anyone who tries to tune out. Brookmans Park at a range of ten miles has probably discovered that this transmission with an ordinary receiving set is something much more than a ribbon ! Further, if you decide to have real selectivity and put in cascade several circuits with knife-sharp tuning there is an immediate and obvious loss of quality. Theorists tell us that this happens because our tuning, is too sharp, which means that we cut out the sidebands and so don't receive the higher frequencies. Dr. Robinson has quite different views on the matter. He says that all previous attempts at sharpening up tuning have been made in one way onlyby reducing damping. You can minimise damping by low-loss methods or you can cancel it out to a great extent by employing reaction. But there can be no doubt that the circuit with damping reduced to the lowest possible limits is completely hopeless for the reception of broadcasting.

The ultra-modern view is that this happens not because sidebands are cut, but because of a quality known as "persistence" in such circuits. Press down the loud pedal of the piano and strike a note; it goes on ringing for a long while. By depressing the pedal-you remove damping from the string. So if you remove the damping from a tuned H.F. circuit it will ring in much the same way. Get rid of persistence or ringing and you can make your tuning as sharp as you like without any loss in the quality. The action of the Stenode circuit is very like that of the pianist's foot. As he plays he is continually removing damping for a moment and then re-applying it to stop ringing.

Do Sidebands Exist?

Most probably sidebands exist, for they can actually be made use of in a particular way for transmission and reception. In what is known as the single-sideband system both the carrier wave and one-half of the sidebands are strained out by the transmitting plant. The remaining sideband is all that is sent out. This is picked up at the receiving end, but nothing can be heard until the carrier is put back again by means of a local oscillator.

Dr. Robinson claims that sidebands are completely unnecessary for the reception of either telegraphy or telephony. He says in effect that the carrier wave contains within itself all the modulation that is required and that a non-persistent circuit can obtain from it perfect reproduction, though all the sidebands are completely cut out by the sharpness of the tuning. Myself, I rather doubt whether we shall see the Stenode method applied in the very near future to broadcast reception for there is likely to be such an enormous demand for commercial purposes, especially for transmissions over long-distance cables. The Stenode method greatly simplifies all multiple working over cables, enormously increasing the number of words that can be sent in a minute.

Once Bitten

Though a large part of my job in life consists in fiddling about with electrical apparatus, I am one of those unfortunate people who are very susceptible to electric shocks. Others are far luckier, I have seen horny-handed mechanics many a time place two fingers across a 220-volt source of A.C. to see whether there was any juice there, and I had one telephonist during the war who used to test a broken line by placing both ends in his mouth. He got literally the shock of his life one day when he tried this method, not knowing that Siemens' phones were in use. These gave a terrific voltage over the line-far more than the D.3 telephones, which some of us remember so well-and it was quite a little while before he knew whether it was Woolwich or Thursday.

A Lesson

My own receiving set bit me pretty badly the other day in a very low-down way. I disconnected everything and pulled it out of its cabinet to make some small alteration. Steadying it by placing my left hand on the screening box, I proceeded to loosen a nut with a box spanner. Zinggg. . . . I got a shock which made my arm tingle for some time, You see, I use decoupling circuits with rather fat condensers between various D.C. highpotential points and earth. Even, a quarter-microfarad condenser of good quality can store up enough energy to give a fairly useful shock if you are susceptible to them.

Of course, the fact that you get a shock is proof that the insulation of the condenser is excellent; but, personally, I prefer something milder in the way of proofs. If you are susceptible to shocks and go in for fairly large decoupling condensers, I strongly advise you after disconnecting the set to short each of them in turn before you get to work on making alterations. If they are up to the mark you may be quite surprised at the fat sparks that some of them give when you place the blade of a screwdriver with an insulated handle across their terminals.

On Your Wavelength! (continued) * * ...

Following in Father's Footsteps

2LO Junior is now at work at certain periods of the broadcasting day, and readers will have been able to judge for themselves by this time what reception is going to be like in their localities when both father and son are in operation. Lest readers should accuse me of selfishness in anything that I have to say, let me remark at once that, personally, I am quite alright, for, though I live in a "swamp" area, my own receiving sets have all the selectivity that is necessary. Therefore I don't worry very much on my own behalf. The people I am sorry for are those within a range of fifteen miles or so of Brookmans Park and use crystal sets, single-valvers, or rather antiquated multi-valve sets. In many cases (I know of several in my locality) these sets could not be bought without much scraping and saving, and they have in the past been a continual source of joy to their owners. Funds will not now permit of their being-brought up to date or replaced by more modern apparatus. They won't separate Brookmans Park Senior from Brookmans Park Junior; they will no longer bring in 5GB as they once did.

Coming Events

Now, if you take a map, find Potter's Bar on it, and then with a pair of compasses draw a circle with a fifteen-mile radius, you will probably be surprised to find what a large area of pretty thickly populated country is included in it. Actually, the wipe-out area is a little wider than this, and it is no exaggeration to say that for hundreds of thousands of folk high power means useless receiving sets. Those who dwell at a suitable distance from Brookman's Park are better off than they ever were before; but they do not realise that in many cases their own day is coming, for many of them before they are very much older will have regional transmitters planked down on their doorsteps, and that will be that. Myself, I still can't see that there is the slightest necessity in these enlightened days, for any power greater than 5 kilowatts.

A Problem in Interference

One hears a great deal about the difficulty of cutting out Brookmans Park just now, but I came across some interference of an unusual character the other day. I happened to be visiting a cinema where a talkie installation was being fitted up. There were loud-speakers on the stage, leads running from the stage back to the operating box, and a resplendent eliminator ---or should I say power pack, in order to come into line with the Americanese usually employed in talkie work?-followed by amplifiers, faders, and the usual paraphernalia.

The apparatus was just about to start this will be a great boon to amateurs in and the installing engineer asked me to step down to the stage and make sure that everything was all right. I did so and, to my surprise, I found gentle strains of music coming from the loud speakers. I therefore said to him : "Turn it up a bit; it's so weak I can only just hear it."

"But I ain't switched it on vet," said he. Whereupon I turned to the loudspeakers and, sure enough, there was the music. By this time my friend had come down out of his cubby hole in order to see if I required medical assistance. We accordingly both went to listen to the music, and were just in time to hear the end of the piece followed by the announcement : "This is the London regional transmitter testing on 261 metres."

What is the Cause?

Now, this cinema was at least ten miles away from Brookmans Park, so that direct induction was not the solution. Where did the music come from? For my own part, you can search me. The amplifier was earthed at all sorts of points and there was no radio reception in the building or anywhere near. Mind you, the reproduction from the equipment, when it was working, completely drowned this faint pick-up; but, nevertheless, it was present, and it proved rather an interesting problem. I wonder if any other reader has had a similar experience.

Television Facilities

The extension of facilities for television experiments will give the amateur an opportunity of testing out results for himself, which in many cases could not be done with a morning transmission. Arrangements have been made by the Baird Co. for a minimum number of a thousand complete televisors to be manufactured and assembled, and these will be available in January. Actual manufacture is not part of the Baird Co.'s policy, and the only reason for departing from it temporarily is to meet the demand for the Baird unit, owing to the delay due to other manufacturers being in the midst of their 1930 programmes.

Serving the West Coast

Furthermore, with the completion of the alternative transmitter at Brookmans Park, television will be allocated an additional wavelength so that speech and picture transmissions can then be made simultaneously. Coupled with this, we must bear in mind that broadcasting facilities from the Dublin station have been granted to the Baird Co. by the Irish Free State, and these will begin shortly. Since there are many places on the west coast of Britainthat receive Dublin extremely well, but find great difficulty in tuning in London,

those districts as well as in Ireland itself.


Cathode Rays for Television

It is rather curious that I should have mentioned Dr. Zworykin very recently in these columns, for I see that he has resurrected the old idea of using cathode-ray tubes for television purposes. He told the district convention of the American Institute of Radio Engineers that he had replaced such moving parts as the scanning disc and its motor in the receiver, while the function of the neon lamp was also taken over. The tube itself has been christened the "kinescope," being small at one end and large at the other, the received pictures appearing upon a fluorescent screen in the large end of the tube. These pictures are 4 in. by 5 in. in size, and it is stated that they can be made larger and brighter by increasing the voltage.

When I last spoke of Zworykin-who, by the way, is a Westinghouse research engineer-it was in connection with his two prisms rotating at slightly different speeds to effect spiral scanning in conjunction with an interesting optical system. His latest device functions with a pencil of electrons moving backwards and, forwards at enormously high speeds and painting" a picture on the screen. The tube-which, of course, is based on the cathode-ray-tube oscillograph-contains two plates which accelerate and focus the pencil of electrons. This stream, which moves in step with the scanning beam at the transmitter, can be controlled by two different electrical methods in building up the picture.

Two Debatable Points

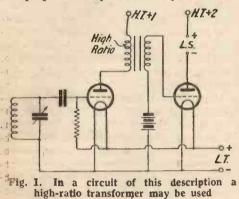
I see it is mentioned also that the problem of synchronisation between transmitter and receiver is solved with the kinescope, the Baird scheme being copied in as much that the synchronising signal is sent with the picture signal. These two effects are said to be filtered out at the receiving end and applied to the cathode tube through the medium of different circuits. I gather that this new type of tube was discussed, but not demonstrated, and when it is there is one very important point about which information will be required, and that is the kilocycle sideband which has to be occupied for the efficient transmission and reception of recognisable images. In addition, one of the greatest objections levelled at the cathode-ray tube on every occasion that it has been proposed as the solution to all television problems is the excessive voltages that must be employed in order to make the tube function with sufficient intensity to give clear images. The fruits of Z worykin's researches on these points will be awaited with interest. THERMION.



The haphazard use of transformers is to be deprecated. In this article W. JAMES shows how to make a proper selection.

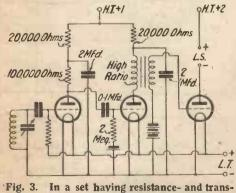
A T the present time transformers having ratios of from 2 to 1 to as much as about 10 to 1 are being marketed. They vary greatly in size and in price. They are also of various degrees of quality.

It does not follow that a cheaper product is proportionately more costly to manu-



facture than the most expensive. Size, in these days, when special core materials are used, is no reliable guide by itself as to the worth of a transformer; neither is weight, although it may afford a clue as to whether a case is unnecessarily large for the unit it encloses.

How may the worth of a transformer be judged, then—apart, of course, from actual



former-coupled stages a high-ratio transformer may be used

testing? This question is fairly easily answered, provided a few points are always remembered.

The first is a general one. It concerns, in

a manner, the parts with which it will be associated. Clearly, the best transformer that can be bought would be wasted in a set using poor valves, low high-tension, and little grid bias, with a loud-speaker of an old type. With such a set a cheap transformer would probably be as suitable, and more in keeping with the other parts, than a first-class product.

The second point concerns the valves to which the transformer is connected, and more particularly the valve joined to the primary. Is it of the low-, medium-, or high-impedance type, and what is the normal value of the anode current flowing? A further point is the number of low-frequency stages. Are there one or two, and is the transformer for the first or second stage?

With these points in mind, let us turn to the transformer and consider a few of its characteristics. A transformer comprises a core of iron or steel and two separate windings. One of them, the primary, is connected in the anode circuit of a valve, whilst its secondary is joined to the grid of the next valve. There may be 5,000 turns of-fine wire, such as number 44, in the primary, and, therefore, in a 4 to 1 component there would be 20,000 turns in the secondary. Now, the primary winding has a certain inductive value, depending upon the details of the core and the number of turns of wire. It also depends upon the value of the anode current passing through the winding. Thus, for example, our transformer may have an inductance of 60 henries when the current is I milliampere, 55 henries for 2 milliamperes, and 50 henries for 3 milliamperes.

Obviously, then, the amount of the steady current passing through the primary coil is a matter of some importance. Most coils would carry a much greater current without overheating. That is not the point; we have to remember that the inductance falls off as the current increases. This is because the core becomes more heavily magnetised as the current increases, and is particularly noticeable when there are many turns of wire and a relatively small core.

We ought, therefore, to learn the inductance of a transformer at various values of anode current. Having secured this essential piece of information, we are in a position to judge how well a transformer will suit a given valve as regards low-note reproduction.

First we must reckon the impedance of the primary. This is equivalent to the

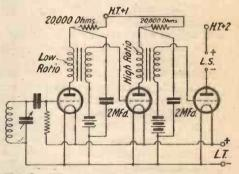


Fig. 2. When there are two stages, the first may have a low-ratio and the second a high-ratio transformer

inductance multiplied by 6.2 and the frequency. A reasonably low note has a frequency of 50 cycles, and, taking this figure and an inductance of 50 henries, we arrive at an impedance of 15,500 ohms. Now, the amplification obtained in the primary circuit is dependent upon the impedance of the valve and that of the transformer, and

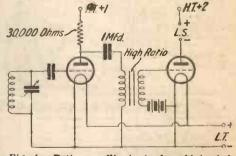


Fig. 4. Better quality is to be obtained by using a resistance feed

if the formula is worked out you will find that about 70 per cent. of the full amplification is obtained when the two impedauces are equal.

Therefore, if the amplification factor of the valve is 10, the actual amplification is about 7. This figure, in a good transformer,

Amateur Wieless

must be multiplied by the ratio; if it is _the ratio is 2 to I, there will be approxi-4 to 1, the magnification of the stage is 28.

When the impedance of the primary is twice that of the valve, about 90 per cent. of the full amplification is obtained, and as the impedance is worked out at 50 cycles the low notes will be dealt with very well.

Knowing the inductance of a transformer, therefore, and being able to estimate its impedance at the lower frequencies, we can judge whether it is suitable for use with a particular valve.. The transformer mentioned above, for example, with its impedance of 15,500 ohms at 50 cycles would be suitable for coupling a 15,000ohm valve, for a note of 50 cycles would be amplified about 70 per cent., as much as one of moderate frequency.

The Ratio Question

If quality as good as this is not required, one could take a frequency of 100 cycles, when the impedance would be 31,000 cycles. Then, with a valve of 30,000 ohms impedance the magnification would amount to about 70 per cent. of the total at 100 cycles. It would fall off for lower frequencies and increase for higher frequencies until a point was reached where about the maximum amplification was being obtained.

At the higher frequency end of the audible scale effects come into play and increase or reduce the value, but they will not be entered into here.

The points I desire to emphasise are, first, the inductance of the transformer and, second, the amount of the amplification of the lower notes. Now let us deal with the question of ratio. It is evident that on a given transformer core there is room for only so many turns of wire. The number may be 25,000 turns. If, therefore,

mately 8,300 turns on the primary. If the ratio is 5 to 1, the number is 4,170 and 3.125 for a 7 to 1.

Clearly, then, the larger the ratio for a given size of core, the lower is the inductance of the primary and, therefore, the lower the impedance of the valve for a given standard of performance. Now, the magnification factor of a valve is related to its impedance; a valve having a low impedance will have a small amplification factor. From this it will be seen that the magnification of a stage comprising a valve and transformer will not vary a great deal

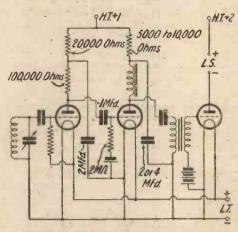


Fig. 5. When the anode current is very heavy a choke feed should be used

for different combinations, provided the quality remains about equal. On the other hand, if a low-ratio transformer is taken out of a set and another of higher ratio and the same size as regards core and winding space is put back, the quality will not be so good. The lower notes will not have the same relative strength, but the overall

magnification will be a little greater, provided the low notes are not too seriously weakened.

A high-ratio transformer of generous proportions should therefore be used to follow, a valve of not more than moderate impedance (Fig. 1). Some of the high-ratio transformers marketed actually have a greater inductive value than cheaper products having a low ratio. They will obviously provide better quality and greater volume. A single transformer-coupled stage, including a good transformer of high ratio, may therefore be recommended. Two such stages should not be used.

Important Points

It is usually far better to employ one resistance-coupled stage and a transformer stage. Particular care is needed in order to obtain the best results, however, as when the amplifier is capable of dealing properly with the low and high notes there may be a tendency for self-oscillation to occur. This is best avoided as indicated in Figs. 2 and 3. In these figures suitable arrangements are given for stable low-frequency amplification. Slightly better results may be obtained in the case of a single stage by using the connections of Fig. 4, and when there are two stages dealing with considerable signal strength the circuit of Fig. 5 is to be recommended.

In this circuit a choke is used to carry the steady anode current of the second valve, which should be of the low-impedance type. The inductance of the choke should therefore be sufficient when carrying the relatively heavy anode to provide full amplification of the low notes. It is possible that the normal anode current of the second valve may be 10 milliamperes, and the inductance should still be high.



-63

1069

IMPRESSIONS OF AMERICAN BROADCASTING **AMERICAN RECEIVERS E THEIR CIRCUITS**

A typical American receiver

R ECEIVER developments which in the United States have kept pace with the transmission work are quite extraordinary; but I will preface any remarks on this point by saying that I actually did not come across any ideas that are not known here, but that those we are thinking of putting into practice are already in practice over there as ordinary everyday matters.

Universal Mains Supply

Fortunately for the American designer, two of our great difficulties in design do not worry him. He has no double range of wavelengths to contend with and he has, to a very large extent, a uniform power supply, and the American public is a great user of this power system. In a few districts, in certain old towns, direct current is still in existence. New York has got a section which has direct current, and one or two other towns have the same, but in the main 60 cycles 110 volts may be considered the universal supply, and it is much more used in homes by the general public than over here.

The result is that manufacturers have al-

most entirely neglected all other sources of supply, and I should say that the percentage of A.C. mains-run sets in the States must be preponderant. I actually never saw a battery-operated set, but I saw one D.C. set made by a small manufacturer who had found a special field and was catering for it.

Owing to this simplification . of requirements, design has been far easier and the American engineer has succeeded in making his public forget the number of valves in a set and made them think only of the overall results and the price. I examined carefully two of this year's models in the New York Exhibition, which show I had the luck to be able to see at. my leisure. These receivers-the number of valves

in use in each case I have forgotten at the tivity is desired because it can be used moment-it may have been eight or nine, including the H.T. rectifier-were contained in handsome cabinets, with moving-coil speakers, one-knob control of wavelength, illuminated dials, one knob for volume control, and one for an on-and-off switching. The output in both cases was two valves in push-pull, absorbing together 60 milliamps at 300 volts, and delivering a really big volume to the speaker. The receivers gave what we should call knifeedge tuning. The quality of these two sets was extremely good, although somehow or other, by the way, I never really liked American quality, because over there they seem to have swung rather to a low tonetoo low for my ear-but as most sets sounded the same, it is apparently the tone which the public likes.

Good Sensitivity

The sensitivity of these sets was extremely high indeed, being capable of receiving at loud-speaker strength with an input of 5 micro-volts per metre, more sensitiveness than one could really want even in the neighbourhood of New York, but I was told that out in the West, particularly when away from the bigger towns, great sensi-

By CAPTAIN ROUND

owing to the extreme clarity of the atmosphere; and, of course, it is the desire of these people in the outlying districts to receive the material from the big centres.

American Prices

The prices of these sets, complete with valves, were round about £34, and considering the solidity of the cabinet and the extremely nice chassis work, I can hardly imagine how it could be managed. Afterwards in going through one of the factories, I got some idea of how it was done, but I am quite sure we are a long way from such figures here. These two sets I am speaking of may be considered to be representative of what can be called the cheaper type of set in America; and next year that figure and even lower, will be considered the standard price for all sets.

20,000 Sets Per Day!

I learnt that these two sets together were being produced at that time at the rate of about 10,500 per day, and taking into account the large number of manufacturers of sets, at that price and higher, I should estimate that the total production in the United States of cabinet models

is certainly not less than 20,000 complete cabinets per dav

Of course, in such a short stay over there I was not able to examine conditions as thoroughly as I should have liked, but one very curious state of affairs seems to exist with regard to different grades of sets. There seems to be little attempt on the part of the manufacturer to produce really cheap sets. They have concentrated on sets of the price mentioned above; admittedly they sell the chassis or smaller cabinets without loud-speaker at a lower price, but I saw no evidence of any attempt at a smaller number of valves at a reduced price, and I asked how this market, which must exist, was being supplied.

(Continued on page 1084)



ADVERTISING-FOR BRITISH LISTENERS

The B.B.C. will not permit advertising, yet many British listeners to Radio Paris get good programmes given by prominent manufacturers. Here a programme is being prepared for Radio Paris by the secretary (left) and the technical director (right) of the radio publicity concern which "sells the air."

For the Newcomer to Wireless: TUNING

WHAT exactly happens when we tune in a station by turning the knobs of the receiving set?

Perhaps the easiest way of explaining is to get our ideas clear on the subject of wavelengths. You know that each station has its own wavelength or frequency.

2LO, 356.3 metres, and so on?

Exactly. And stations are arranged in tables in order of wavelengths. Now, a table such as these can be compared with the keyboard of a piano. Each note of the keyboard has its own pitch, and the pitch of the note depends upon its wavelength or frequency. Just think of a station with a short wavelength (which, of course, means a high frequency) as being high-pitched and one with a long wavelength or a low frequency as being low pitched.

I see the idea. The wavelength tables represent a kind of ether scale.

That's it. And, like each note of the kcyboard, each station has its own particular pitch. Now, if we take half a dozen tuning forks of different pitches and place them near the piano we shall find that each of them begins to sing when the corresponding note on the piano is struck, but is not affected by notes of different pitch.

Why do tuning forks sing?

Because oscillations from the piano strings strik: them and make them vibrate. The tuning fork, does not vibrate unless the oscillations reaching it have its own natural frequency or pitch.

Then what about the wireless set?

Like the tuning fork, its circuits do not respond until their natural frequency is made the same as that of the station that we desire to hear. We could make a set on the lines of our series of tuning forks.

How do you mean, exactly?

Well, we could arrange it, and this has actually been done, with a number of circuits, each tuned permanently to the wavelength of a given broadcasting station. By switching first to one circuit and then to another we could bring in this station or that because, like the tuning forks, the circuits would respond. But it is more convenient in the ordinary way to make the tuning of our circuits variable.

How is that done?

You can vary the pitch of a tuning fork either by shortening its arms or by weighting them. Similarly, you can alter the "pitch" of a wireless circuit by increasing or decreasing the capacity across the coil. When the condenser knobs are turned the effect is just the same as that of lightening or making heavier the arms of the tuning fork:

And when you have brought your circuit to the required pitch, I suppose that it responds to the transmission just as the tuning fork sings when the appropriate note on the piano is struck?

You have got it exactly. The wireless circuit does not give a proper response unless it is brought into resonance with the transmission that we want to hear, and we obtain this resonance by moving the knob which actuates the variable condenser.

Then the word "tuning" seems to be a very fitting one?

Yes, it is, for when we turn the condenser knob we are really doing exactly the same thing as the violinist does when he tightens or loosens the strings of his instrument, again by turning knobs. He raises or lowers the pitch of the string, and we do exactly the same thing to the wireless circuit by means of the condenser knob.

Why should altering the capacity have this effect? I don't quite see the connection.

That's rather a big subject, and we must leave it for another time !

SHORT-WAVE WIRELESS on

AMERICAN AEROPLANES

E UROPEAN commercial aircraft generally use a wavelength of about 900 metres for ordinary wireless communication, but in the United States many of the machines operated by the principal American airways make extensive use of the short waves below 100 metres.

The Boeing Air Transport machines, for instance, are equipped for radio-telephony on frequencies of 4,188 and 5,585 kilocycles (equivalent to the wavelengths of 71.6 and 53.7 metres respectively). These transmitters have been allotted call-signs within the series KHBA-KHBV. Similarly, the Western Air Express 'planes have sets working on 6,470 kilocycles (46.3 metres) in I.C.W. with call-signs KHCA-KHCK.

The aircraft operated by the Pan-American Airways and the Suburban Air Lines of New York are equipped for transmission in C.W., I.C.W., and radio-telephony on 3,076 kilocycles (97.5 metres) and 4,124 kilocycles (72.7 metres), in addition to the usual aviation frequencies within the longer wavebands. The callsigns allotted to these stations are contained in the series KHAA-KHAY and KHFA-KHFH.

It will be noticed that these call-signs in

use at present are four-letter combinations, and are therefore exceptions to the rule of five-letter call-signs which prevails in respect of the civil aircraft of most other countries. W. O.



HOW WIRELESS WILL LET IN THE NEW YEAR

N the night of December 31 the B.B.C. will give listeners an opportunity of hearing how the New Year is celebrated in a number of European countries. In view of the difference in time, the programme sequence will be on the following lines. At 11 p.m. (midnight Central European time) the bells of Cologne Cathedral will be relayed, followed by dance music by Jack Hylton and his Band performing at the Kit Cat Restaurant. At II.10 p.m. a short tour will be made of Paris, Copenhagen, Hamburg, Vienna, Frankfurt, Budapest, Brussels, Madrid, Milan, and Turin; and at 11.35 p.m. a relay will be carried out of the bells of St. Vitus at Hilversum to usher in midnight in Holland. The striking of midnight will be taken from Big Ben, followed by a peal of the bells of Southwark Cathedral rung by the Ancient Society of College Youths. "Auld Lang Syne" will precede the annual "Grand Good Night" and a closing salutation at about 12.10 a.m. of "Good morning, everyone !"

On December 31, 5GB will present a New Year's Eve party, at 10.15 p.m., under the title of *Exit* 1929.



A Weekly Programme Criticism by Sydney A. Moseley

THE chief job of a writer is to *interest* his readers—not necessarily to write things with which they agree. Obviously it would be a tame affair, both for readers and writers, if the spice of contention were for ever lacking. Therefore, I welcome L.G.B.'s letter which appeared in the correspondence columns of AMATEUR WIRE-LESS. He is good enough to say that he always turns first to this page, but that he agrees with 25 per cent. of my views. Not so bad, eh?

But stay. His point of view is not so far off the mark either, when he distinguishes between a high-brow critic and a lowbrow critic. As a matter of fact, I put forward this suggestion myself in regard to dramatic and literary criticism. "Let Mr. Agate do the high-brow plays and someone else the low-brow plays," I wrote.

Same with book criticism. The multitude is not guided in regard to what books they should read. I confess I like good music—not necessarily high-brow music, as my readers know—and I like to be intelligently entertained.

In order to be on the broadest possible side, I have often mentioned many of "Harold's" critical notes on this page. "Harold" is the lowest of low-brows, basking in negro rhythm and tumpety-tumpety stuff. If I were an intolerant high-brow I would have suppressed his insistent note of low-browism. I welcome them, and send him occasional boxes of cigars (brand unstated) for his impertinence.

And, by the way, that talk of mine on "Film Criticism." The same applies here. My contention is that the *masses* of listeners should be guided and not merely a handful of fans in London. The talk is for January 9 at 7 p.m. Take a halfday off, listen, criticise, and win an autographed copy of a book (all my own work) by your own critic.

Late postscript about the broadcast of fight from Paris. Undoubtedly listeners expected a ring-side broadcast. That we were able to hear about the fight at all was in the nature of journalistic enterprise, but I must admit the thing wasn't done in the usual big way of the *Daily Mail.* • • •

I have sent a threatening letter to Compton Mackenzie for daring to suggest a claque for speakers in the studio. How on earth can one appeal to two totally different kinds of audience?

"Harold" (above-mentioned low-brow) is in a complaining mood, as usual. His pet dance music has been interfered with again and he is annoyed. He writes: "Once more the B.B.C. expresses its contempt of modern syncopated music by reserving the Brookmans Park experiments on the new wavelengths for the hours in which dance music is broadcast. It is not fair to the thousands of listeners who are devotees of this kind of music. The B.B.C. wouldn't think of mucking about with the transmission during one of their high-falutin' symphony concerts, and yet far less people would be annoyed if they did so."

"Mucking about." What a phrase ! What did I tell you?

His whole point is this: Are the lovers



A sketch of the well-known soprano, Lilian Richter-Rushworth. She will be heard on December 30, from 21.0, singing manuscript songs by her father, the late Prof. Willibald Richter

of dance music in the majority or not? There is only one good way of finding out, and here it is. (I offer it to Savoy Hill for what it is worth.) With every licence there should be issued a simple form on which are printed various types of broadcasts, such as : Chamber Music, Talks, Children's Hour, Ballad Concerts, Dance Music, Vaudeville, Plays, etc.

If the licence is a renewal, the licensee should be requested to place the items in the order in which he prefers them. "A census of listening opinion thus being taken, it will be easy to see what is wanted by the public."

Yes, "Harold," but do we weak mortals know what is good for us?

I am afraid listeners were not quite ready for the inclusion of Maeterlinck's weird *Death of Tintagiles* in the middle of a vaudeville programme.

The work needs no commendation as a fine piece of *writing*. But I fear that, beyond feeling a sense of awe or eerieness, the average listener must have been puzzled as to what it was all about.

I know of no other radio artistes who can fill me with such mixed feelings in a short space of time as do Messrs. Flotsam and Jetsam. One minute I am groaning at the time-worn songs and parodies they dig up. The next I am full of praise for some brilliantly written new song they are singing.

For instance, the other night they kicked off with an old ditty, and I felt like switching off; then the next moment they were singing that new and rather clever song about the reporter, and—well, I didn't switch off.

The broadcast of the opera, by the way, from the Lewisham Hippodrome was firstclass. I last heard it at one of the leading Berlin opera-houses.

"I have remarked on previous occasions that at times Jack Payne is too ambitious, and that he and his band spoil themselves when they try to play 'straight' music. During a recent variety hour they played no dance music at all, but confined themselves to scrappy, tuneless stuff, which alone was not worth listening to."

Above is another low-brow criticism.

1072

A RECEIVER FOR REGIONAL REQUIREMENTS

GLASGOW

NEWCI STLE

w p.

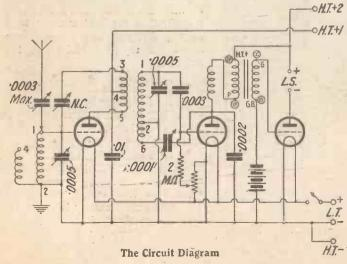
NCHESTER

EXETER

HAVE received numerous letters from time to time since the publication of the "All-Britain Three," Christmas, 1928, asking whether any improvements have been made to this popular circuit. It will be remembered that, in order to obtain some idea of the reception conditions about the country, I made an extensive tour with a small receiver incorporating an H.F., detector, and L.F. stage. I found, as I expected, that the conditions varied considerably, but my experimental arrangements gave a good selection of stations in every district, and I therefore built up a receiver on identical lines and called it the "All-Britain Three."

A Popular Circuit

At that time the screened valve was not



anything like so popular as it is today, and it was decided to utilise the old neutralised triode for the H.F. stage. While the amplification is not so large as can be obtained

with a screened valve, unless special precautions are taken, many people still prefer to use this type of circuit.

A short time ago, therefore, I decided to examine the old "All-Britain Three"

with a view to its possible improvement. HT.+/ It had, indeed, been suggested that the conversion of the receiver into a four-valve set might be desirable, as some readers had added an extra L.F. stage to their own "All-Britain Three" with good results. Conditions, however, are rapidly changing, and with the advent of high - power stations the use of two L.F. stages is becoming less desirable. It is only too easy to overload the low-frequency valve on a strong signal, and therefore some adequate system of volume control must be provided. As one of the principal features of the original "All-Britain Three" was its simplicity, I decided not to make the new model a four-valve arrangement, but to retain the original three valves.

> This decision was much facilitated by the use of the new "Q" coils. The performance of these coils has been considerably improved and the signal strength on three valvesat any rate, at

GW

my Elstree laboratories-

was adequate for all normal purposes. Three or four long-wave stations can be obtained at good loud-speaker strength in daylight, and even one or two short-wave stations. On the broadcast waves, however, the signal strength usually comes up after nightfall, and here a surprisingly large number of stations can be tuned in with little difficulty.

New Coils

Those who are building the set for the first time will, of course, use the new pattern "Q" coil. The terminal connections of these coils, with the exception of the aerial arrangement, which I shall discuss shortly, are exactly the same as on the old coil, so that the circuit diagram remains the same in this particular. Those readers who have constructed the original "All-Britain Three," therefore, may either leave their coils in existence or replace them with the new one, as they prefer. In the latter instance, they will obtain better reception, but the various other improvements which are incorporated in the receiver can be carried out whether the coils are changed or not.

1073

By J. H. REYNER, B.Sc., A.M.I.E.E.

I-BRITAIN

The circuit diagram of the arrangement s shown on this page. The aerial is taken to the first coil, which is applied to the grid of the H.F. valve. This valve is transformer-coupled to the detector valve and the transformer is provided with a neutralising winding connected through a small neutralising condenser back to the grid of the H.F. valve.

Detection

The detector requires a certain amount of comment, for there are one or two minor improvements here. In the first place, grid detection is used as in the original model. This is much more sensitive than the anode-bend arrangement and, as was illustrated in a recent article of mine, gives more nearly linear rectification than is possible with the anode-bend type. Moreover, if the H.T. voltage applied to the valve is too large it will be capable of handling quite a big grid swing without overloading. In this instance, therefore, the full H.T. is applied to the detector walve, under which conditions an input of 2 or 3 volts H.F. can safely be handled without overloading.

The application of the full H.T. to the detector, however, brings in its train cer-

The "New All-Britain Three" and the two preceding 3-valve sets, "Everybody's Three" and the "1930 Ether Searcher," which have been described in recent issues, give readers a selection of the three best types. Each has certain special features and the choice depends upon individual requirements.

ain disadvantages. In the first place, the high-tension current consumption goes up rapidly and the reaction control is not by any means smooth if the grid leak is connected direct to L.T.+. Both these defects may be remedied by connecting the grid leak to an intermediate point between L.T.- and L.T.+, and to enable this to be accomplished a baseboard-mounting potentiometer has been connected across the L.T. terminals and the grid leak taken to the slider of this potentiometer. It is

therefore an easy matter in practice to find the best position by trial. Actually, a point about midway between the plus and minus terminals will be found to be most satisfactory.

A Special Feature

The next point of interest regarding the detector is/the connection of a condenser across from the anode direct to L.T.-. This may appear to have the effect of shortcircuiting the reaction circuit, but in practice this is not the case. The function of this condenser is to enable the detector valve to operate efficiently, for unless an adequate path is provided for the H.F. in the anode circuit so that it can leak away and leave the L.F. impulses to pass through the transformer, the rectification is not so effective as it would otherwise be. The connection of this condenser will often make a material difference to the signal strength obtained, while it has the further advantage that it tends to even out the reaction demand. One often finds that towards the bottom of the short-wave tuning scale the amount of reaction

condenser required is very little, and the adjustment becomes critical in consequence. The connection of a fixed condenser of this nature will overcome this defect and improve the operation.

The value of the condenser should not exceed .0002 or .0003. The former value has been used in this instance as being the most satisfactory for the particular purpose. If a larger

value is used, there is a danger of cutting off top notes in the low-frequency stages and thereby distorting the quality.

A go.d make of L.F. transformer is used following the detector valve, so that a high degree of amplification may be obtained, and this is fed direct to a power valve of suitable characteristics, which in turn feeds the loud-speaker. A grid-bias battery is incorporated in the set itself, so that only H.T. and L.T. batteries have to be connected externally.

Referring back once again to the H.F. stage, it will be seen that a separate tapping has been provided for the H.T. for this stage and, moreover, that a by-pass condenser has been connected direct from the H.T. terminal (No. 4) on the H.F. coil to earth. This is useful in preventing selfoscillation due to a run-down battery, apart from the difference it makes to the amplification. The reader can try, for himself, the effect of removing this condenser (with the reaction condenser set at zero in each case) and he will be surprised at the improvement which results from its use.


Amplification

The H.F. H.T. tapping has been made variable for the following reason. Since reaction is provided on the detector, it is

The "New All-Britain Three" is an improved design of a well-tried model. All the good features of the original set have been retained and many new ones introduced

"THE 'NEW ALL-BRITAIN THREE'" (Continued from preceding page)

not essential to obtain the last ounce of .0001-microfarad fixed condenser (Gra-H.F. amplification from the first stage, so ham-Farish, 'Lissen, Ormond, T.C.C.,



It is an easy matter to trace the wiring if this photograph is studied in conjunction with the diagram below

Dubilier, C.D.M.).

.0003-microfarad fixed condenser (Graham-Farish, Lissen, Ormond, T.C.C., Dubilier, C.D.M.).

2-megohm grid leak (Lissen, Dubilier).

High-frequency choke (Lissen, Tunewell, C.D.M., Lewcos, Keystone, Sovereign, Watmel).

400-ohm baseboard-mounting potentiometer (Lissen, Igranic, Sovereign).

Low-frequency transformer (Varley, Heavy-Duty, Igranic, Lissen, Telsen, Ferranti).

Four terminals, marked : Aerial, Earth, L.S.+, L.S.- (Belling-Lee, Eelex, Burton).

Five wander plugs, marked : G.B.+, G.B.+1, H.T.-, H.T.+1, H.T.+2 (Belling-Lee, Eelex, Clix).

.01-microfarad fixed condenser (Lissen, Dubilier, T.C.C., Ormond).

Two spade terminals, marked : L.T.+, L.T.- (Belling-Lee, Eelex, Clix).

Eight yards of thin flex (Lewcoflex). Two dial indicators (Bulgin).

Connecting wire (Glazite).

Pair of grid-bias battery clips (Bulgin).

(Continued on page 1085)

that, provided a good amplification is produced, satisfactory results will be forthcoming: Now, it will be found that there is not very much difference between the amplification obtained with 100 volts H.T. and with 60 volts H.T. on the H.F. valve. This again is a point which may easily be checked by the reader by setting the reaction condenser at its minimum, tuning in to a fairly powerful distant station (not the local station, which will be too strong in most cases) and noting the effect of varying the H.T. tap. The point is that if the H.T. voltage.on the H.F. valve can be reduced, then the current consumption from the H.T. battery is also reduced.

Components Required

Ebonite panel, 18 in. by 7 in., and two strips, 3 in. by 2 in. (Lissen, Trolitax, Trelleborg, Raymond); or 2 Junit terminal strips.

Baseboard, 18 in. by 10 in. (Pickett, Camco).

Two .0005-microfarad variable condensers with slow-motion movement (J.B., Lissen, Dubilier, Ormond).

.0001 - microfarad reaction condenser (Bulgin, Lissen, Keystone, Burton).

Push-pull filament switch (Lotus, Benjamin, Lissen, Bulgin).

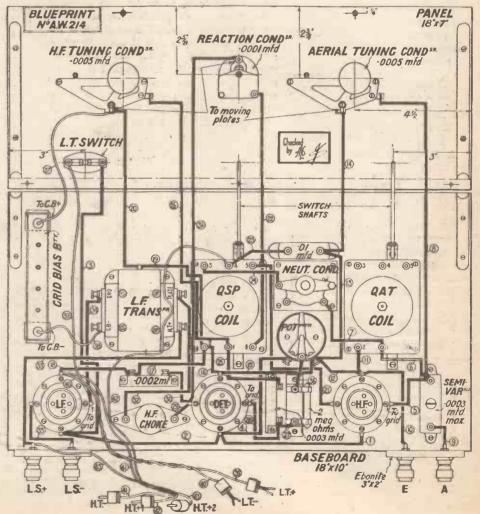
Panel brackets (Bulgin, Lissen, Raymond, Camco).

Two "Q" coils, types Q.A.T. and Q.S.P. (Lewcos, Wearite).

Baseboard-mounting neutralising condenser (Peto-Scott, Igranic).

Three valve holders (Lotus, Lissen, Benjamin, W.B., Igranic).

Pre-set condenser, .0003 - microfarad maximum capacity (Formodenser type J, Igranic).



The actual wiring dlagram of the "New All-Britain Three." A full-size Blueprint is available, price 1/- RADIOGRANE

FOLLOW THE LEAD OF THE SET MANUFACTURER

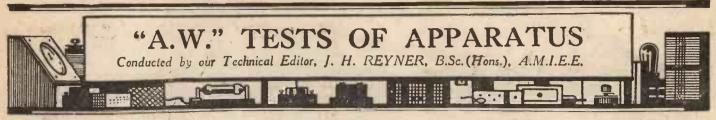
MADE BY TELSEN ELECTRIC Co. LTD BIRMINGHAM

The Telsen Radiogrand Transformer illustrated herewith is the outcome of an endeavour to place upon the market a transformer at a strictly competitive price, yet possessing e q u al qualities to the most expensive instrument.



General efficiency is unvarying with high or low input valves; special care has been exercised regarding the windings both primary and secondary, the capacity losses being comparatively negligible. Your set will work better with a Telsen Transformer—Fit one now.

To Ensure Speedy Delivery, Mention "A.W." to Advertisers



1076

New Marconiphone Speaker

WE have previously tested in these columns inexpensive loud-speakers, manufactured by the Marconiphone Co., Ltd., and indeed the makers have had much experience in this class of work with the result that these loud-speakers, although low in cost, are perfectly efficient reproducers of speech and music.

We have just completed a test of a new Marconiphone speaker known as type 60. The speaker consists of a 101/ in cone, mounted on the standard Marconiphone unit and housed in an attractive cabinet with overall dimensions of 121/2 in by 6¼ in by 13¾ in.


The unit is of the normal electro-magnetic type, with a substantial magnetic circuit.

The cone rests lightly on a ring of felt, stuck down to the front of the speaker cabinet; it is made of a light but rigid material which has been used effectively in other Marconiphone speakers.

On test we formed a favourable impression of this speaker; the sensitivity is undoubtedly above the average and in fact was slightly in excess of that obtained on our standard cone speaker The tone both on speech and music is mellow, but quite distinct and "clear-cut." This speaker is certainly ideal for an average or smallsized room

A Novel Gambrell Wavemeter

MANY keen wireless amateurs do not rely wholly on the programmes for their amusement but prefer to go farther



.. New Marconiphone speaker

afield . and log distant or low-powered stations, often conducting important research work in reception. For these individuals, an accurate wavemeter is almost essential if the work is to be carried out with precision Although a simple buzzer wavemeter is handy on occasions, it suffers

from lack of selectivity and cannot compete with a heterodyne wavemeter

Messrs. Gambrell Bros have recently marketed a most useful form of modulated oscillator wavemeter operating on a novel principle. A screen-grid valve is employed and by suitably arranging the voltages, the valve is worked on a portion of the characteristic where its resistance is negative, causing it to oscillate. Simultaneously an audio-frequency oscillator is imposed on the H.F. oscillation with the result that an audible note of fixed frequency is produced which can be readily tuned in on a wireless receiver

This system possesses a great advantage



A useful wavemeter-the Gambrell-which operates on a novel principle

for, when the wavemeter is tuned to the setting of the receiver, the audible note is not only received at its loudest, but a high-frequency heterodyne note is also heard and this can be tuned to the silent spot, giving extreme accuracy

The range covered is from 180 to 2,000 metres and is obtained on two interchangeable coils. An accurate calibration chart is provided

The instrument is exceptionally easy to handle and may be employed with a normal receiving set. We took a number of tests on various stations, in comparison with the laboratory standard wavemeter, and found that the accuracy of the wavemeter was of a high order.

The cost is 6 guineas, and the meter should prove a most invaluable article to the experimenter.

Pifco H.T. Battery

T seems that battery manufacturers are obtaining greater electrical capacity out of smaller size cells sold at a standard price This is a very desirable feature, for the cost and volumetric size of dry batteries are two very serious items to the wireless user

This week we have concluded a test on a

Pifco battery made by the Pifco Wireless Battery Co., of Pifco House, Manchester The battery, which has a total voltage of 60, is housed in a strong cardboard container measuring 6¼ in. by 53 in. by 3 in. high.



A Pifco 60-volt H.T. battery

Holes in the cardboard case reveal the tapping points commencing at 3 volts, then at every additional 11/2 volts up to 101/2 and finally at every 10 volts up to 60. The voltages corresponding to the tappings are clearly lettered in white at the side of each socket

The makers claim an unusually large capacity for this battery and indeed the number of milliampere-hours discharge obtained before the voltage fell to half its original value was distinctly above the average. The tests commenced with a discharge of 7 milliamps. representing the normal consumption for 2- or 3-valve sets; the discharge was continued through a constant resistance for 360 hours when the voltage had dropped to half the original value. The total capacity obtained was 1,900 milliampere hours, a figure which might be associated with double-capacity batteries.

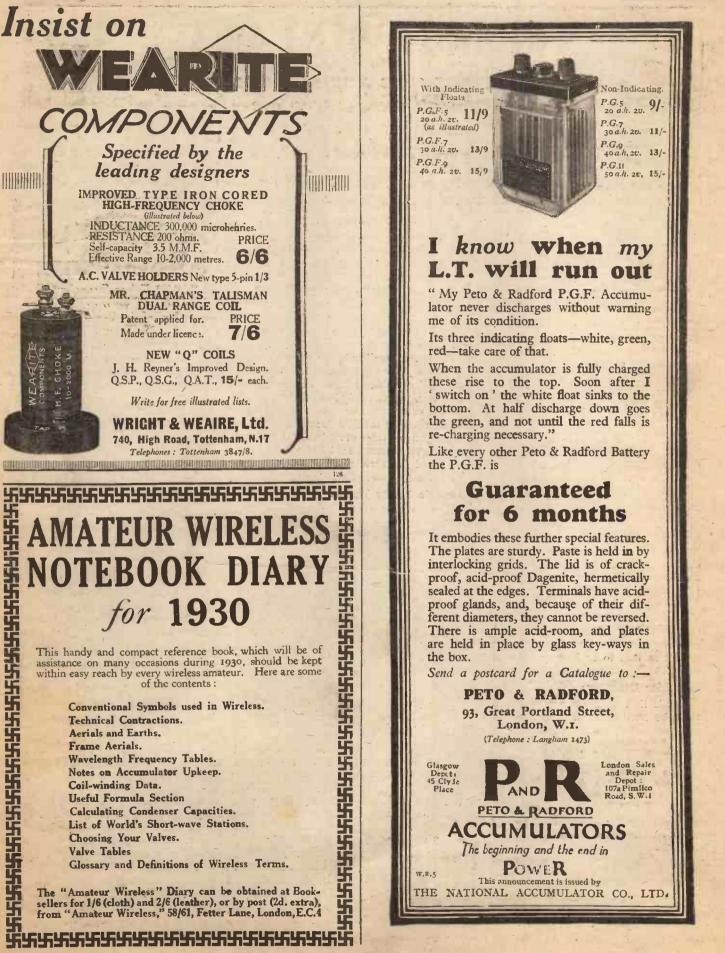
The price of this battery is only 7s., and it can be recommended for reliable service.

RADIO WEEK

A Note to Traders

T is particularly interesting to amateurs and traders alike to note that a Radio Week is to be held from January 12 to 17. During this time especial interest in radio will be aroused, and the B.B.C has agreed to co-operate and to give special programmes. Retailers are asked to note that they can give valuable assistance by making special window displays during Radio Week, and they are asked to make the best possible display of the window bills and other publicity material sent to them Window bills and so on can be obtained from the Radio Week Publicity Department, 28 Southampton Street, London, W.C.I

1077



To Ensure Speedy Delivery, Mention "A.W." to Advertisers

1078

Being some helpful advice for all readers who are choosing a new set for the New Year.

By KENNETH ULLYETT

DECEMBER 28, 1929

A ' TWO"the "Talisman Two," a really efficient small-size receiver

UCKY is the man who makes his own set! Nowadays there are so many types of receiver from which to choose when it comes to making an outfit from published designs that the intending constructor may be even more than gratified with the wide choice in front of him; he may be puzzled as to which way to turn !

Therefore, a few further explanatory notes on "Best sets and their circuits," published in "A.W." No. 39 r, will be help-ful to those wanting a new set for the new season.

Realise at the outset that "what is one man's meat . . ." and so forth. There is no "best" set. It is all a matter of suiting a set to your own requirements and to local reception conditions. If you live on top of Brookmans Park and want to buy the components for the set on easy payments, then a one-valver will be good enough and cheap enough. Per contra should you chance to live down Cornwall way you'll need a very good "three," or even a "four" to give anything like the same programme service as that to be had by those lucky enough to live near a broadcaster.

Consider Reception

Nor is that all; your programme taste must be considered. If you really don't

A good three-valver-the "Clarion Screen-grid Three"

grouse at the B.B.C (or not much, at least) then you may be content with a set selective enough only to give you the local station, 5GB and 5XX. But if you are the person behind the Disgusted, Low-brow, Pirate and Indignant who regularly swell the B.B.C. post-bag with complaints, then, presumably, you'll need a receiver selective enough to bring in the foreigners when the BB.C. stations are working !

Then there are local problems such as the possibility of using the public supply mains for H.T. or L.T., or both. Perhaps, living in a flat, you can only have a short indoor aerial; or perhaps you have space for something rivalling the B.B.C. masts.

So you see there are a hundred and one things to be considered before picking a set; and yet there are folk who ask, "Can you tell me a good circuit ? "

One to Three Values

Let us start at the one-valvers. The B.B.C. itself recommends the use of a onevalver as the simplest kind of set when, for




Here is the fourvalve receiver section of the "Music-lover's Gramo-radio"

some reason or other a crystal set is not suitable. A crystal set alone is, of course, the simplest arrangement that anyone can have; the B.B.C. officially-recommended crystal set was described only a few weeks ago in "A.W." No. 386, and if you are within crystal range of Brookmans Park then this simple little outfit will suit you. If, however, the signal from Brookmans Park is insufficient to produce audible results it will not be helped by the addition of a low-frequency amplifier which, broadly speak-



the "1930 Ether Searcher," a 'star' set of the "A.W." Technical Staff.

ing, will not amplify that which does not exist. For this reason, the installation of a one-valve set complete with its own tuning unit, etc., is suggested in preference to any form of low-frequency amplifier as an addition to your present crystal set.



An up-to-date transportable set for indoor work—the "Music Leader "

The cost of a one-valve set will be very much the same as that of a low-frequency amplifier and, moreover, it will be a more selective arrangement than the latter. This will be particularly helpful when the second programme is radiated from Brookmans Park. The use of a valve set does not mean that a loud-speaker is necessary.

The two-valver is the next step on the ladder. . The scope of the "two" is best described in the argument put forward in "A.W." when the "Talisman Two" was described, in No. 373. We said, "threevalvers have sprung into deserved popularity. Much has been written and said about them.' Some very good 'threes' have been described in AMATEUR WIRELESS-(Continued on page 1080)

1079

"Amateur Wireless" HANDBOOKS

Of all Newsagents and Booksellers, or 2/9 post free from Cassell and Company Limited, La Belle Sauvage, London, E.C.4

The Shielded Four-electrode Valve THEORY AND PRACTICE. By Captain H. J. Round, M.C.

Capt. Round is one of the greatest authorities in the world on radio science and practice, and his book is a complete guide to the principles under which this latest and most remarkable valve should be operated,

Loud-speaker Crystal Sets How to Make and Manage Them

Provides working instructions for building a number of highly efficient crystal sets; making an attachment for simple connection to existing wireless set; and designs for crystal sets embodying the crystal loud-speaker system,

Wireless-controlled Mechanism For Amateurs. By Raymond Phillips

This book is an illustrated practical guide to the making and using of short-range wireless control apparatus, and it has been written so simply that it can be understood by any enthusiast possessing an elementary knowledge of wireless.

The Practical "Super-het" Book

Explains what the Super-het is, what it does, how it works, and how to build up a number of super-het sets made of tested, British-made components.

The Short-wave Handbook By Ernest H. Robinson (5YM)

Describes in very simple language the wireless apparatus used in short-wave work, shows how to make it and how to use it, and explains the technical principles with which the beginner will need to become acquainted,

The Practical Wireless Data Book

The intelligent novice, and particularly the home constructor and the keen wireless amateur who is always rigging up different circuits and experimenting for progress, will find this Data Book extremely helpful,

The Wireless Man's Workshop By R. W. Hallows, M.A.

Written by a practical home constructor, this book-containing much useful wireless information-enlightens readers materials used in constructing wireless sets,

The Book of the Neutrodyne. By J. H. Reyner, B.Sc. (Hons.), A.M.I.E.E.

CONTENTS: Why Neutralising is necessary; Systems of Neutralising; Difficulties En-countered in Neutralised Circuits; How to obtain Good Selectivity Without Loss of Quality; Design of High-Frequency Transformers; Lay-out in Neutralised Receivers; Some Suitable Circuits.

Price 1/6 net, or post free for 1/9



Don't Forget to Say That You Saw it in "A.W."





"FINDING THE 'BEST' SETS" (Continued from page 1078)

the 'Broadcast Three,' the 'Local or Continental Three,' and the 'Clarion Three." to take just a few examples.

"There are, however, several purposes for which a two-valver is equally suited as a three, and when the additional expense involved by the third valve is hardly justified. A large number of people have to treat wireless as something of a luxury, which, indeed, it is; and they do not want to spend money on equipment which is too large for their needs. Not everybody wants to have a 'super' set which will ensure a big bag of foreigners on almost any night; often the reception of one or two of the louder, Continental stations and, of course, the more easily receivable three or four B.B.C. stations is sufficient. This, a good two valver will do with ease. Only when it comes to working a loud-speaker at full volume or putting on a good selection of foreign stations does the three-valver score."

As we have said, the three-valver is a type of set which is immensely popular. AMATEUR WIRELESS has published some exceptionally good "threes," and in addition to those mentioned we must add that latest and most successful receiver by Mr. W. James, "Everybody's Three." The title is ambitious, but in this high-performance three-valver our Research Consultant has scored a winner and has attempted to please everybody with a set which is easily adaptable to any conditions and which in all ordinary circumstances is guaranteed to receive a minimum of twenty stations at full loud-speaker strength. Owing to the special coils used, magnification and selectivity are above the normal.

Then, again, there is the 1930 Ether Searcher. This is another type of highperformance "three," representative of latest methods of construction. It has two outstanding merits; it is exceptionally easy to built, and it has only one-knob control for tuning.

There is something between a two-valver and a three-valver, though. There is the 'two-three" and a good set of this description is the "Talisman Two-three." This ean be-converted in a minute or so from a

leaky-grid detector and transformer-? coupled "two" to a three valver of the

det., R.C., trans." type. The "Clarion Three" won deserved popularity, and it will be recalled that one of London's largest stores, Messrs. Selfridge & Co., Ltd., were so impressed with its performance that they arranged to give away a large number of blueprints of this set entirely free.

If you have A.C. mains in your house, then you will be interested in an all-mains edition of the popular "Clarion," the "All-Electric Clarion Three."

There are two unique types of set yet to consider-the comprehensive gramo-radio outfit, and the portable set; the alpha and omega, as it were. In the "Music-lover's Gramo-radio" ("A.W." No. 381), and the "Music Leader Portable"" (A.W." No. 384) these two extremes are covered. The "Music-lover's Gramo-radio" outfit is a home-made electric gramophone and fourvalve radio set which would cost £50 or more to buy as a commercial product, while the "Music Leader" is a handy little set to carry from room to room. A good portable for outdoor use is the "Holiday Portable," described in "A.W." No. 356.

As a complement to this guide, it is opportune to mention the AMATEUR WIRE-LESS Blueprint Service.

For every published description of an AMATEUR WIRELESS receiver, there is available a full-size blueprint, giving panel and baseboard dimensions and layouts. These blueprints are most helpful to the homeconstructor, and as a complement to the detailed descriptions. They can be obtained from the AMATEUR WIRELESS Blueprint Department, 58-61 Fetter Lane, London, E.C.4.


We give here the numbers of the blueprints relating to all the receivers mentioned in the foregoing guide. "B.B.C. Official One," AW208; "Talisman Two," AW194; "Clarion Three," AW175; "Talisman Two-Three," AW203a; "Everybody's Three," AW209; "1930 Ether Searcher," AW211; "All-Electric Clarion Three," AW200; "Music-lover's Gramo-radio," AW202a, 202b, and 202c; "Holiday Portable,"



or write

LIMIT RADIO LIMITED, ALBION ST., LONDON,

Seller . .



RULES.—Please write distinctly and keep to the point. We reply promptly by post. Please give all necessary details: Ask one question at a time to ensure a prompt reply, and please put sketches, layouts, diagrams, etc., on separate sheets containing your name and address: See announcement below. Address Queries—AMATEUR WIRELESS Information Bureau, 58/61 Fetter Lane, London, E.C.4.

D.C. versus A.C. Mains Sets

Q.—I have been on the look-out for some time for a receiver designed to be used entirely from D.C. mains. I notice that whereas you devote a fair amount of space to the description of A.C. mains sets, you appear to overlook the call for D.C. mains sets. This, in my case, is rather disappointing and I should be glad to learn why it is you seem to avoid describing D.C. mains sets ?—S. A. (Leytonstone). A.—There are several reasons why we do not

A.—There are several reasons why we do not go out of our way to describe receivers capable of being entirely operated from D.C. mains. Perhaps the most important reason is, at the present, it is proposed to replace all D.C. mains with A.C. Quite apart from this, however, to use D.C. mains, especially for L.T. supply, means considerable waste of energy, and therefore excessive cost of running. To explain this more fully: the electric light meter registers wattage, that is, current multiplied by the voltage. In A.C. mains it is possible to reduce the voltage, without loss, by using a step-down transformer. Thus, in the case of a valve requiring 6 volts at .1 ampere, the total wattage is .6 watts. Using the same valve with D.C. mains the only way to reduce the voltage and also restrict the current is to use a resistance. The voltage is wasted in being dissipated through this resistance. The current used is still .r ampere, but, assuming that the voltage of the mains is 200, the total wattage

When Asking Technical Queries PLEASE write briefly and to the point

A Fee of One Shilling (postal order or postage stamps) must accompany each question and also a stamped addressed envelope and the coupon which will be found on the last page. Rough sketches and circuit diagrams can be provided for the usual query fee. Any drawings submitted should be sent on a separate sheet of paper. Wiring plans and layouts cannot be supplied. consumption, as registered by the meter, is 200 + 1, which equals 20 watts. Of course, a five- or six-valve set can be run as economically as a one-valver by connecting all filaments in series, but then there is the difficulty of choosing suitable valves from the 1 ampere filament type. Another difficulty is the question of mains hum. With alternating current the frequency of the current supply fluctuations is known and remains constant. With D.C., however, the frequency of the supply current fluctuations can only be determined by an inspection of the dynamo commutator, counting the segments and multiplying this by the speed of rotation of the armature. The frequency even then does not remain constant for any length of time. During the day the dynamo may be run at a speed of 1,000 revolutions per minute, but as soon as night falls and a heavier load is put on the power station, the speed of the machines is increased to supply the greater load. From this it will be gathered that it is possible to design a smoothing circuit effectively to smooth a known and constant frequency, whereas it is a far more difficult matter to design a smoothing circuit to smooth out fluctuations from a varying supply.—C,



POPULAR

The Brownie POPUL AR Transformer is every bit as good as it looks. Its purity of ampl fication gives vivid clarity throughout the full musical range, while its sturdy British construction ensures that it will give this quality of reproduction not just now and then, but always. It costs only 9(6, and does the work of transformers at double its price.

BROWNIE WIRELESS CO. (G.B.) LTD. Nelson Street Works, London, N.W.1







LISTENERS to the Leeds station on January 4 are to hear excerpts from the pantomime *Mother Goose*, as performed at the Theatre Royal in that city. Norah Blaney will be the Principal Boy and the Goose will be played by George Queen, a clever animal (or bird) impersonator.

The Babes in the Studio, an entertainment to be broadcast from Birmingham through 5GB on January 9, should strike a new note as a burlesque panto-rhyme. Its cast includes Robin Hood, Maid Marion, a Fairy Queen, a Demon King, a Wicked Uncle, and a few Robbers.

It is reported from Frankfurt-on-Main that recent tests have demonstrated that the installation of a high-power station at Heidelberg would not provide adequate service to the former city and Stuttgart. In these circumstances it is proposed to erect a 60-kilowatt transmitter in the immediate neighbourhood of Frankfurt.

Radio Experimental (Paris) on 31.65 metres is the first broadcasting station to transmit a Children's Hour on short waves; the broadcast is destined to "kiddies" resident in French colonies overseas.


All the programmes originating over the Columbia system in America are now rebroadcast over W2XE, the short-wave station of WABC (New York). This shortwave transmitter has been heard in all parts of the world.

WMCA (New York) is planning to install a short-wave set in a trailer behind a motor lorry and tour the city to pick up events of interest occurring during the day or night. These will be relayed to the main station for re-broadcasting.

The National Broadcasting Company in America reports that it is now giving on an average forty dramatic auditions each week. Thirty-five of each forty applicants are professional actors and actresses.

It is announced that thirty schools in the United States have installed within the last few months built-in centralised radio apparatus for the distribution of educational programmes to classrooms, and that between sixty and seventy other schools are planning similar installations.

The radio-beacon station at South Bishop, which is now in operation, constitutes the latest addition to the chain of radio-beacons established at various points around the coasts of the British Isles for the benefit of ships fitted with wireless direction-finders. This new transmitter has been allotted the call-sign GGB, and works in I.C.W. morse on a wavelength of approximately 1,000 metres.



"Don't you think Jazz is dying?" "Well, if not, it certainly sounds as if it were suffering agonies."

MY REPLY VIA ETHER JOTTINGS FROM MY LOG

BY JAY COOTE

FEW weeks ago, in these notes, I mentioned the Kattowitz (Poland) Letter Box. Acting on the spur of the moment, I wrote to the director of that station and told him the interest his bi-weekly feature aroused. That I was not the only English hearer of these unconventional broadcasts was proved by the fact that in the meantime I picked up from this station several messages transmitted to listeners residing in the British Isles. I followed my own instructions, fixing a date for a reply via ether.

Kattowitz is a powerful station, well heard on this side of the Channel, and not too difficult to hold if Dublin can be kept out of the way.

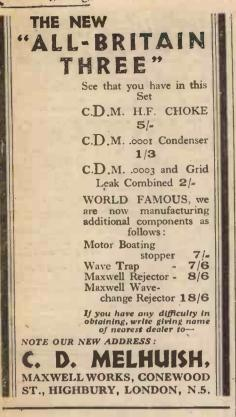
Friday, November 22, at 10 p.m., I settled down to pick up whatever there might be destined to me in the Radio Pologne Letter Box. Incidentally I might add that the lady announcer who gives out at the end of the transmission details of the following day's programme in both Polish and French, has added the Polish word Uwaga (Hallo) to her call. It might be mistaken for the name of a station; it is

generally used by Wilno, and now Kattowitz, to attract the attention of listeners. At 10.20 p.m. G.M.T. I gathered from two voices that the director was in Warsaw and his assistant at Kattowitz, but that in order that the Letter Box should not be missed, special arrangements had been made to connect them up by telephone cables, thus allowing them, at a distance of over 250 miles, to chat with each other, the resulting conversation being transmitted over the Kattowitz aerial. Intermingled with "Hallo, Hallo" from both ends of the line, I was informed that my letter had been received "with many thanks"; that the experiment was a novel one, and that it would be interesting to know how the dual transmission was picked up at that distance. After calling up London, then my private address, not to mention the 'phone number, the Polish director, speaking in the French language, appealed to any listener picking up the message to relay it to me in case I should not hear him, and for some time I wondered whether by chance my telephone bell would peal out and arouse the household.





Baldry .4d. U128





450 Hours capacity on 10 Milliamps discharge. Made by patent process. clearer tone and finer reception. Give

60 Volt. 7/-**REFUSE SUBSTITUTES** Trade only, Pifco House, Manchester,

SUPER-MICROPHONES



Reversion of the sensitive indication of the sensitive result of the sensitive

fitted with post.

SPECIAL MICROPHONE TRANSFORMER Super-Microphone to Radio Head: 6/-

SMALL 10 OHMS EARPIECE for use with Super-microphone -as a HIGHLY EFFICIENT DEAF AID, or Detectaphone, etc.; thin 3-ft. sik con-necting cord fitted. Earpiece finely black enamelies. 6/-Full Directions for use of Super-Microphane for many purposes and Diagrams of connections free.

FREDK. ADOLPH, Actual-Maker, Phone: 27, Fitzroy Street, London, W.1. MUSEUM 8329

"AMERICAN RECEIVERS AND THEIR CIRCUITS'

(Continued from page 1069)

Keeping Up to Date

The answer rather startled me, and it was to the effect that the big manufacturers consistently over-produce the better-class sets each year, but instead of hanging on to them as our manufacturers seem to do here at the end of a season, they simply wipe out all sets in stock and in the hands of dealers at very reduced prices. Those actually in stock and not taken by dealers were bought by the second-hand dealers. who sell them at less than half their original prices. Down in the neighbourhood of Cortland Street, New York, there are hundreds of such dealers, and the noise from all their loud-speakers is quite terrifying. Here one can buy up the most amazing bargains, such a set as I described above, only of course, the last year's model, being obtained for well under f10. To suggest such a policy to our manufacturers here would, I am afraid, result in one being considered a candidate for Bedlam.

American Circuits

An interesting point that I was desirons of getting information about was the American practice with regard to circuits. I found that types of neutrodyne circuit are still in use, and one reason for this undoubtedly lies in the fact that only one range of wavelengths has to be handled. The super-heterodyne still seems to form the basis of the best receivers, and I was surprised to find that American engineers consider that the super heterodynes can be produced just as cheaply as either neutrodyne or screened-grid sets.

But screened-grid sets are going very strong, and the general practice, as-indicated by the radio show, tends towards the two distinct methods of (i) individually shielding all parts and (2) overall shielding. Actually I saw one case where the coils were individually shielded and the set had been built up to be generally shielded as well.

The number of circuits included in the straight radio amplification sets is generally four, but six are known, although it makes a rather more expensive receiver than the four-circuit type. The American screenedgrid valve, as is well known, has the grid brought out at the top of the valve, but their valves with -the ordinary battery filaments are of rather poor mutual conductance, the tendency being to go almost entirely over to the independently-heated cathodes and neglect the plain filament type. Circuit designers seem to be concentrating more on this heater type of valve; the mutual conductance of it is about I milliampere per volt, which is about 20 per cent. better than our average screened-grid valve of the filament type.

Super heterodynes have a number of high-frequency circuits and as many as six

intermediate circuits, usually designed with the object of getting a flat-topped tuning curve; the result is that quality can be maintained with knife-edge tuning.

Capt. Round on U.S.A. Valves

Some difficulties have been experienced in America with the screened-grid valve, due to the number of high-power stations in use. It was found that when one was only a matter of 15 or 20 kilocycles, and only a few miles away from a high-power station, another weaker station being received would have its carrier modulated by the strong station owing to the lack of straightness in the tube characteristic, and it looks as though the Americans have chosen a screened-grid valve with too fine a mesh for the control grid for their conditions over there. Various tricks are being employed to avoid this difficulty, none of which I thought were really good solutions.

The use of the independently-heated valve is becoming more and more universal, but some of the older sets, with their earlier heater types of valves, are very annoying in their sluggishness of starting. One set I handled actually took over half a minute to start after switching on, but this time has now been reduced to from five to ten seconds by better construction of valves.

For the American conditions I still fancy that the super heterodyne is supreme for a first-class receiver, and it would depend mainly upon the trend of design whether in the future the screened-valve receiver can be produced with as good a performance at a cheaper price; but it follows that as good a characteristic in a screened receiver cannot be obtained as in the super heterodyne until the number of tuned circuits in each are equal, and as this means nine or ten circuits, the difficulties are rather large.

I saw nothing very startling in the way of ganged-condenser productions. Rigidity of the base on which the condensers are mounted seemed to be the main essential in their construction, but the actual process of ganging in the shops seems to be the work of boys with pairs of pliers, who become very expert at bending the condenser plates to give the right effect, aided, of course, with an elaborate testing set.

'Amateur Wireless and Radiovision." Price Threepence. Published on Thursdays and bear-Inreepence. Published on Inursdays and bear-ing the date of Saturday immediately following. Post free to any part of the world: 3 months, 4s. 6d.; 6 months, 8s. 9d.; 12 months, 17s. 6d. Postal Orders, Post Office Orders, or Cheques should be made payable to "Bernard Jones Publications, Ltd." General Correspondence is to be brief and written on one side of the paper only. All sketches and drawings to be on separate sheets. Contributions are always welcome, will be promptly considered, and if used will be paid for. Queries should be addressed to the Editor, and the conditions printed at the head of "Our Communications printed at the head of "Our Information Bureau" should be closely observed. Communications should be addressed, according to their nature, to The Editor, The Adver-tisement Manager, or The Publisher, "Amateur Wireless,"-58-61-Fetter Lane, London, E.C.4.

"THE 'NEW ALL-BRITAIN THREE'"

(Continued from page 1074)

The aerial has been shown coupled through a variable pre-set condenser to the grid of the H.F. valve. This is the same system as was employed with the old type of "Q" coil, because in some instances it is found that the primary winding on the new QAT coil is too selective. Under my own conditions at Elstree I use the coupled aerial winding every time, because it enables me to tune out Brookmans Park with little difficulty, but dwellers in more remote districts may find that the coupling is not sufficient, and in this case they may use the system of coupling through a small condenser as shown. Any reader wishing to change over, therefore, should remove the aerial from the aerial terminal and connect it on terminal No. 4 on the QAT coil. This will connect the coupled winding in circuit, and the difference can immediately be noted.

It will be found that in using the coupled winding, as just described, both coils are approximately matched in their dial readings, and it is possible to tune in the new London transmission on 26r metres just at the bottom of the scale. What is more, tested in my laboratories, which are only six miles from Brookmans Park, it is possible to separate the two stations with the greatest of ease. 5GB is, of course, received well clear of either transmission, and a particular and very important point is that Brookmans Park is not received over the greater part of the long-wave scale. This is a particular feature of the new ${}^{ir}Q^{ir}$ coils namely, that a powerful local station does not force its way through on the long-wave band, and in practice Brookmans Park can only be heard over the first five degrees or so on the long-wave band.

Further information regarding the tuning of this set, together with operating notes, will be given in next week's issue.

CUTTING EBONITE PANELS

A NYONE who has done much work with ebonite knows how difficult it is to see the guiding line when cutting a panel by artificial light, and even by daylight, and consequently there is great risk of ruining a large and expensive panel by running the saw off the guiding line.

This may be avoided by cutting the line into the panel by means of the point of a pair of dividers and a ruler. Then rub a piece of white chalk along the line and clean the surface of the panel with a cloth. Some of the chalk will remain in the line, making it stand out clearly as a white line, instead of the usual almost invisible pencil line. The same method may be used for engraving dial indicators on the panel.

R. **D**. **S**.

A SEASONABLE GIFT

IF you are giving a New Year gift of radio interest to a friend, or if you want something in which to jot down your New Year radio resolutions, then try a Lett's Quikref diary. Primarily, there is the Lett's AMATEUR WIRELESS diary, price 15. 6d., in cloth, or 2s. 6d. in leather. Apart from the diary section, these pocket books contain a wealth of helpful radio information-just the thing for the pocket. Then there are the other members of the range of pocket diaries, office diaries, combined banknote or season ticket case anddiaries, desk-pad diaries, and so on. They are obtainable from all stationers, or from Lett's "Quikref" Diaries, Ltd., 160 Shaftesbury Avenue, W.C.2.

Feeling that the special need of Scotland demanded the formation of a body charged with the oversight of school broadcasting in Scottish schools, the B.B.C. has devolved the educational responsibility for all such broadcasts to a Scottish Sub-Council. This body is composed of members of the Scottish Education Department, the Education Authorities, the Association of Directors of Education, and teachers.

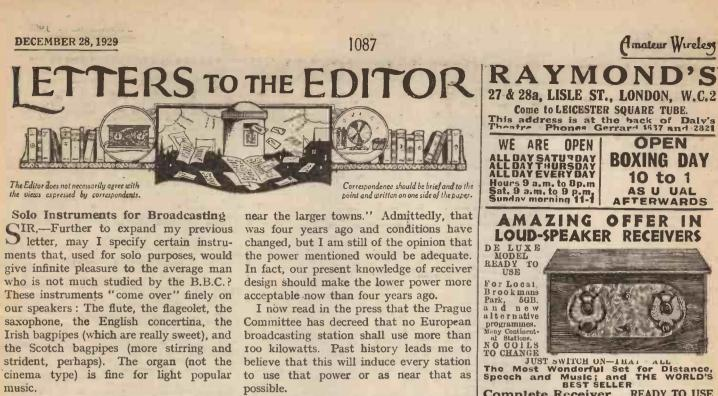


1086

DECEMBER 28, 1929

................ FULL-SIZE BLUEPRINTS EACH BLUEPRINT SHOWS THE POSITION OF EVERY COMPONENT AND EVERY WIRE, AND MAKES CONSTRUCTION A SIMPLE MATTER. WHEN ORDERING, PLEASE SEND A POSTAL ORDER, NOT STAMPS, TO BLUEPRINT DEPT., "AMATEUR WIRELESS," 58/61 FETTER LANE, LONDON, E.C.4 Taisman Two-three (D. RC, Trans)AW203aWide World Short-wave Three (HF, D, Trans)AW2076 yerybody's Three (SC, D, Trans)AW201930 Ether Searcher (SG, D, Trans)AW211New All-Britain Three (HF, D, Trans)AW211New All-Britain Three (HF, D, Trans)WM203Piote-to-le Short-waver (D, RC, Trans)WM203Addin Three (HF, D, LF)WM603Aladin Three (HF, D, Trans)WM103Aladin Three (HF, D, Trans)WM103Aradadin Three (HF, D, Trans)WM103Aradar Coil Three (HF, D, Trans)WM103Yestynthree (D, 2 LF-Dual Imp)WM123West Three (D, 2 LF-Dual Imp)WM123Yestynthree (D, 2 LF-Dual Imp)WM124Yestynthree (D, 2 LF-Dual Imp)WM123Yestynthree (D, 2 LF-Dual Imp)WM124Yestynthree (D, 2 RC, Trans)WM124Yestynthree (D, 2 RC, D, Trans)WM124Yestynthree (D, 2 RC, D, Trans)WM124Yestynthree (D, 2 RC, D, Trans)WM124Yestynthree (D, 2 RC, Trans)< PORTABLE SETS CRYSTAL SETS Daventry Loud-speaker Portable (2HF, D, RC, Trans) ... AW107 Town and Country (HF, D, RC, Trans) AW113 House Portable (SG, D, RC, Trans) AW168 Arcadian Portable with Linen-diaphragm Loud-speaker (half-scale) ... AW168 (5,5,0 Portable (D, Trans) ... AW168 Music Leader (SG, D, RC, Trans) AW188 Music Leader (SG, D, RC, Trans) With copy "A.W." ... AW169 HTJ ... AW160 Wayfarer Portable (Super-het) ... WM130 HTJ ... WM144 Picnic Portable (D, RC, Trans) ... WM143 Enchanter Portable (2HF, D, RC, Trans) WM150 All these 6d. each, post free. AW107 AW111 AW168 1/6 1/6 1/6 AW177 AW181 AW183 ONE-VALVE SETS 1/6 1/-1/-All these 1s. each, post free. .. AW127 .. AW208 .. WM116 .. WM127 .. WM127 -/4 WM803 WM139 WM145 WM148 1/6 1/6 1/6 1/-TWO-VALVE SETS All these 1s. each, post free. Wide-World Short-wave (D, Trans) AW 11 AW 53 DX Headphone Two (HF, D) AW 14 Acc of Twos (D, Pentode) AW 14 Home Two (D, Trans) AW 16 Globe DX Two (SG, D) AW 15 East to West Short-wave Two (D, Trans) AW 159 All Mains Two (D, Trans) AW 159 All Mains Two (D, Trans) AW 159 Cud-speaker America Two (D, Pentode) AW 109 Talisman Two (D, Trans) AW 159 Fat-dweller's 2 (HF, D) AW 169 Pratector Two (P, det, RC) AW 169 Flat-dweller's 2 (HF, D) WM 169 Key-to-the-Ether Two (D, Prentode) WM 169 Key-to-the-Ether Two (D, Trans) WM 163 Continental Two (D, Trans) WM 163 Continental Two (D, Trans) WM 163 Key-to-the-Ether Trans) WM 163 Continental Two (D, Trans) WM 163 Key-to-the-Ether Trans) WM 163 Key-to-the-Ether Trans) WM 164 Stopped Trans WM 160 AC. Two (D, Trans) WM 163 Continental Two (D, Trans) WM 163 Key-to-the-Ether Trans) WM 164 Key-to-the-Ether Trans) WM 165 Key-to-the-Ether Stopped WM. 155 Key MM 168 AC. Two (D, Trans) WM 163 Key MM 168 Key MM 165 Key All these 1s. each, post free. AMPLIFIERS All these 1s. each, post free. .. AW68 .. AW79 .. AW104 .. AW104 .. AW105 .. AW102 .. AW162 .. AW162 .. AW205 .. AW205 .. AW210 .. AW212 .. AW212 .. WM128 .. WM132 FOUR-VALVE SETS All these 1s. 6d. each, post free. Explorer Four (HF, D, RC, Trans) ... AW120 Overseas Shortwaver (HF, D, 2 Trans) ... AW133 Facility Four (HF, D, 2 RC-Q-coil) ... AW154 Broadcast Picture Four (HF, D, 2 RC) ... AW157 The Orchestra Four (D, RC, Push-pull) ... AW167 All Europe Four (2HF, D, Trans) ... AW157 Stability Four (HF, D, RC, Trans) ... AW182 Clarion All-electric Three (SG, D, Trans A, C, Rectifier) ... AW200 All these Is. 6d. each, post free. .. Av. .. WM126 .. WM132 .. WM132 Rectifier) AW200 *Music-lover's Gramo-radio (SG, D, RC, Trans.)-ts. 6d. AW2021 *Music-lover's Gramo-radio (Loud-speaker)-ts. AW202b *Music-lover's Gramo-radio (Motor-board) AW202c MISCELLANEOUS *Music-lover's Gramo-radio (Motor-board)-od. AW202C Simplicity (HF, D-2 Trans) AW202C Graphicity (HF, D-2 Trans) AW202C O-coil 4 (HF, D, Trans, RC) AW77 Screened grid 4 (HF, D, 2RC) AW77 Frame-aerial Four (HF, D, 2RC) AW77 Frame-aerial Four (HF, D, 2RC) AW77 Standard-coil Four (SG, D, RC, Trans) AW710 Standard-coil Four (IHF, D, 2RC) AW713 Standard-coil Four (2SG, D, Trans) AW713 Standard-coil Four (Alt AC.-SG, D, RC, Trans) AW715 Irum Maior (HF, D, RC, Trans) AW715 Goutpost Four (SG, D, 2 Trans) AW715 Brookman's Four (2 SG, D, Trans) AW715 .. AW2020 THREE-VALVE SETS All these 1s. cach, post free. All these Is. cach, post free. Hartley DX (D, RC, Trans) AW63 Miniature Hartley Three AW101 Three-valve Mains Receiver (HF, D, Trans) AW102 Bimplicity Screen-grid Three (HF, D, Trans) AW122 Adaptable Three (D, 2 Trans) AW133 New-style Baffle Three (D, RC, Push-pull— AW134 Price 1/6) AW141 All-Round Three (D, RC, Trans) AW143 All-Round Three (D, RC, Trans) AW145 All-Round Three (D, RC, Trans) AW145 All-Round Three (D, RC, Trans) AW145 All-Round Three (D, RC, Trans) AW155 Bantam Three (D, RC, Trans) AW156 Listener's Three (HF, D, Trans) AW160 Listener's Three (B, RC, Trans) AW172 Clarion Three (SG, D, Trans) AW175 Local and Continental Three (HF, D, Trans) AW169 Broadcast Three (SG, D, Trans) AW189 Amed Continental Three (HF, D, Trans) AW169 James dual-range Three (HF, D, Trans) AW169 Mindege Three (D, RC, Trans) AW169 Mindege Three (D, RC, Trans) AW169 Mindege Three (De, C, Trans) AW177a AW178 AW183 AW183 AW197 AW193 AW197 AW204 WM73 WM121 WM125 WM125 WM126 WM147 WM149 FIVE-VALVE SETS All these 1s. 6d. each, post free. School 5 (HF, D, 2RC) ... AW85 1028 Five (2HF, D, 2 Trans) ... WM46 Fidelity Five (HF, D, RC) WM170 All-waye Lodestone Five (HF, D, RC, Push-pull) WM146 1930 Five (2 HF, D, RC, Trans) WM171 1/-1/-1/-WMISI WM159 *The three prints are obtainable for 2s. 6d. post free

Copies of "Amateur Wireless" and of "Wireless Magazine" containing descriptions of any of these prints can be obtained at 4d. and is. 3d. respectively, post free. Index letters "A.W." refer to "Amateur Wireless" sets and "W.M." to "Wireless Magazine" sets.



Now, why cannot those who love light and simple music of a cheery type be catered for, as well as those who are called highbrow? The present programmes are boring by their monotony.

W. J. F. (Redruth).

An Appreciation

SIR,-It is a long time since you pub-lished the "Chapman-Reinartz" receiver in your paper, but I must write an appreciation of it as I have constructed the set, and find it splendid and quite capable of matching most of the three- and four-valve sets costing pounds. I can sit down any evening and guarantee myself seventeen stations on the loud-speaker on one coil, ranging from 220 to 480 metres, and have picked up twenty-one between these wavelengths. This evening (Sunday) I tuned in a British station (unknown) transmitting a church service at 7 p.m.; and Berlin, Bratislava, Cologne, Glasgow, Langenberg, Munich, Nürnberg, Paris, Toulouse, Göteborg are among those I can choose from just when I want.

H. (London, S.E.).

The Regional Scheme

SIR,—The many debates in your columns relating to the regional scheme are indeed interesting, and the pros and cons of the system appear to be equally contested.

I have always been in favour of a fewer number of stations working on a higher power, but I feel that the whole thing is being badly overdone. The power being used is too high, and undue interference is bound to result.

In AMATEUR WIRELESS dated October 10, 1925, I wrote: "If there were seven stations of about 10 kilowatts each, evenly distributed over the country, there would be a very small area not served sufficiently well for crystal users, and valve users would be little troubled by interference so, long as the stations were not situated too

possible.

The whole idea of immense power seems so ridiculous when it is remembered that when 5XX originally worked on 10 kilowatts, that station was received in India and Africa, as well as over all Europe. Furthermore, the crystal range was in the neighbourhood of eighty miles. F. P. (Liverpool).

American Reception

CIR,-In reply to "Thermion's" invita-D tion in AMATEUR WIRELESS for readers receiving America on the medium-wave band, I should like to give you my experience.

On Sunday, December 1, I commenced my daily reception at about 12.30 p.m. and was very surprised to find the weaker Continental stations coming in at what is usually evening strength. After a few minutes of this I was reluctantly compelled to leave the receiver for dinner.

I resumed my dial-twisting at 2 p.m., and by 4 o'clock I had logged on the loudspeaker over fifty stations, including Manchester, Aberdeen, Belfast, Leeds, Ljubliana, and Cork. The last-named station relaying a football match and coming in very strong. All these were brought in during daylight. But, to cut a long story short, I decided that conditions were very favourable for American reception.

I tuned in WGY (Schenectady) at 1 a.m., went on to WBBM (Chicago) at 1.35 a.m., and heard a vocalist give a very fine rendering of "Rocked in the Cradle of the Deep"; then I went up a little to WGN (Chicago), and heard vocal duets and concerted items from 1.45 a.m. until 2.30 a.m., all on the loud-speaker. By this time, I must say, I was thoroughly satisfied.

To end the story, this most interesting day's programme was received on a popular S.G. three-valve kit set, the only alteration from standard being the substitution of pentode in the place of ordin-P. (Reigate). ary power valve.



Complete Receiver READY TO USE

Complete Receiver READY TO USE as shown above Assembled in AMERICAN CABINET (hinged lid) all parts enclosed ; DUAL WAVE COIL is Incorporated (200/ 2000); GRID BIAS BATTERY; 4 WAY LEADS; 3 DULL EMITTER VALVES; 2 SLOW MOTION DIALS, TRANSFORMER COUPLED. MOT CO.D.

ALSO The Above Receiver SPECIFICATION AS ABOVE. Supplied as follows : NET CASH ONLY. THE LOT

READY TO USE with 100-volt H.T., 2-volt 40 L.T., A E R I A L, CONE SPEAKER, Also supplied with the LATEST TRIOTRON DARK EMITTER, VALVES 5/- extra (plus carr. 5/-).

Carr. and Packing 7/6 extra. NOT C.O.D. RAYMOND'S CHALLENGE THE WORLD FOR VALUE AND QUALITY ENTIRELY

TESTIMONIALS ON ABOVE SET

ON ABOVE SET L. From A. C. Morton, of Hart-ley Wintney, 3/10/20: — Dear Sir,—Have received wireless set, etc. (yesterday). I am more than pleased with same. It has surpassed my expectations, and you can be sure I shall recommend your firm in future to my friends. Your: trub

firm in Juture ... Yours truly, (Signed) A. C. Morton.

TRIOTRON VALVES 2-volt or 4-volt B.F., B.C., Det 5/6 Power Latest DARK EMITTER De Laxo Model, 4-pole Bal, 17/6

WE SAOCA J.B. Condensers, R.I. Chokes, Transformers, and all usual products, Lewcos Coils. Chokes, etc., Ekco Mains Transformers, and all usual products, Lewcos Coils. Chokes, etc., Ekco Mains Units, Amplion Speakers, Brown Speakers, and all components, 'phones, etc., Ferranti L.F. Transformers, Chokes, Anode Resistances, Cossor, Osram, Ediswan, Marconi Valves, Varley Chokes and Transformers, Ormond Condensers, Dials, etc.

TALISMAN 7/6 DUAL COIL 7/6 (Wearite) Magnetic Reaction TUNEWELL 7/9 DUAL COIL 7/9 200/2000 Metres.

Brookmans Separator

(A.W.) 0005 variable (S.M.); Bulgin "A" Tunes, 15/6; 7-ohm P.M. Rhcostat, Sprung V.E., 1-mfd. H.F. Choke, 2 Igranic Pre-set, 8 Terminals, Base-board, Wire, and Screws. THE LOT, 39/6, Post Free.

LY UNSOLICITED **£50** IF NOT GENUINE From G. A. Rotherham, of Dumfries. 26/11/29:-

Dear Sir. – I have re-ceived the 3 Valve Set you sent me, and after more than a fortnight's trial, I am fully satisfied. It is a barguin at the price. Many thanks.

Yours sincerely, (Signed) G. A. Rotherham.

For Ether Searcher For Ether Searcher Pair Dnal-range Colvern Cola, 17. Lissen Super, 19/- Lohus 40033 Differential, 7.- Lohus 40033 Differential, 7.- Lohus 40033 I-mfd, Fixed, 8/-, etc. TUNEWELL CLARION COLLS, each, 10/6 DUAL 6/PIN, each 7/9 6/PIN BASES, each 19

LISSEN PARTS 60-v. H.T. 7/11. 108-v., 12/11. etc. Latest 4-poie Unit, 12/8. 8.6. Envelope, 10/-. Coils for 8.6.3. 6/6. B.B.C. R.C.C. Units. 4/-. 6005 Yar. 6/8. Vernier Dails, 3/6. Lissen Power Fentode, 2-v., 17/6 Only needs 100 v. B.T.

SPEAKERS, etc.

SPEAKERS, etc. https://dx.etg.ic/s.etg

BRITISH VALVES Marconi, Cossor, Osram, 10/6. Power, 12/6. S.P., 15/-. 3.G., 22/6. Pentode, 25/-. Sets of valves for all Cossor and Osram kits of parts,

KITS OF PARTS of your own selec-tion quoted for at a special OVER cash price when possible on 28/-receipt of detailed list. in value

1083

J. J. EASTICK & SONS

Eelex House, Bunhill Row, E.C.1 Clerk. 9282 3-4

BROADCAST TELEPH

the

Broadcasting stations classified by count	ry and in order of wavelengths. For t power indicated is aerial energy.	he purpose of better comparison, the
Metres cycles Call Sign (Kw.)	Kilo- Station and Power	Metres cycles Call Sign (Kw.)
GREAT BRITAIN 25.53 11,751 Chelmsford	*283 3,049 Montpelier (PTT) 0.2	*385 779 Genoa (IGE) 1.0 *441 680 Rome (Roma) 3.0
(55W) 13.0 [186 1,049 Radio Lyons 0.5 291 1,020 Limoges (PTT) 0.5	453 662 Bolzano (IBZ) 0.3 *501 599 Milan (Milano) 7.0
*200 1,500 Leeds (2LS) 0.13 *242 1,238 Belfast (2BE) 1.0	304. 986 Bordeaux (PTT) 1.0	YUGOSLAVIA
201 1,143 London (2) tests 10.0 •288.5 1,040 Newcastle (5NO) 1.0	305.6 981.7 Agen 0.25 308 973 Radib Vitus 1.0	308 973 Zagreb (Agram) 0.7
288.5 1,040 Swansea (5SX) 0.13	*316 950 Marseilles (PTT) 0.5	566 533 Ljubljana 2.5
288.5 1,040 Stoke-on-Trent (6ST) 0.13	3:9 914 Petit Parisien 0.5	*525 572 Riga 3.0
288.5 1,040 Sheffield (6LF) 0.13 288.5 1,040 Plymouth (5PY) 0.13	363 828 Algiers	LITHUANIA
288.5 1,040 Liverpool (6LV) 0.13	875 813 Caen	•1,935 155 Kovno
288.5 1.040 Edinburgh	.*381 788 Radio Toulouse 8.0	244 1,229 Juan-les-Pins 0.8 *255 1,175 Toulouse (PTT) 1.5
(2EH) 0.35 288.5 1,040 Dundee (2DE) 0.13	(Rabat) 2.0	*265 1,130 Lille (PTT) 0.7 268 1,121 Strasbourg 0.3
288.5 1,040 Bournemouth (6BM) 1.0	447 671 Paris (Ecole	NORWAY
288.5 1,040 Bradford (2LS) 0.13	Sup. PTT) 3.0 468 640 Lyons (PTT) 5.0 - 1,444 207.5 Eiffel Tower12.0	241 1,243 Rjukan 0.18
*310 968 Cardiff (5 WA) 1.0	*1,725 174: Radio Paris 12.0	*283 1,058 Notodden05
356 842 Brookman's Park 30.0	GERMANY	364 824 Bergen 1.0 453 662 Tromsö 0.1
*377 797 Manchester (2ZY) 1.0	*218 1,373 Flensburg 0.5 *227 1,319 Cologne 4.0	453 662 Tromsö 0.1 453 662 Aalesund 0.3 453 662 Porsgrund 0.7
*393 753 Glasgow (5SC) 1.0 -	*227 1,319 Cologne 4.0. *234 1,283 Münster 3.0 *239 1,256 Nurnberg	*493 608 Oslo (tests) 60 0
*470 626 Daventry (5GB) 25.0 1,551 193 Daventry	*246 3,220 Kiel 0.35 *246 7,220 Cassel 0.25	*313 959 Cracow 0.5
(5XX) 25.0	*253 1,184 Gleiwitz 2.0	•335 896 Posen 1.2
AUSTRIA	•259 r, 157 Leipzig 1.5 •270	385 779 Wilno 0.5 •408 734 Kattowitz 10.0
•246 1,220 Linz 0.5 •283 1,058 Innsbruck 0.5	•276 1,085 Königsberg 2.5 •283 1,058 Magdeburg 0.5	*1,411 272.5 Warsaw 8.0 ROUMANIA
*352 851 Graz	*283 1,058 Berlin (E.) 0.5	*301 751 Bucharest 12.0
*517 581 Vienna 15.0	*319 941 Dresden 0.25	RUSSIA 720 417 Moscow (PTT) 20.0
BELGIUM	*319 941 Bremen 0.35 *325 923 Breslau 1.5	938 320 Moscow (C.C.S.P.) 75.0
208 1,440 Radio Confer- ence, Brussels 0.15	•360 833 Stuttgart 1.5 •372 806 Hamburg 1.5	1,001 300 Leningrad 20.0
216 1,391 Charleroy (LL) 0.20	*390 770 Frankfurt 1.5	1,075 279 Tiflis
244 1,220 Ghent	*453 662 Danzig 0.25	•1,301 230 Kharkov 4.0 1,481 202.5 Moscow (Kom) 40.0
204 1,020 Liege 0.1	•456 657 Aachen 0.35 •473 - 635 Langenber :13.0	SPAIN
312 961.4 Arlon 0.25 339 887 Velthem 8.0.	533 563 Herzogstand (Bavaria) 0.5	251 1,193 Almeria (EAJ18) 1.0 268 1,121 Barcelona
*509 590 Brussels 1.0	•533 563 Munich 1.5	(EAJ13) 10.9
CZECHO-SLOVAKIA	560 536 Augsburg 0.25	*349 860 Barceiona
*263 1,139 Moravska- Ostrava 10.0	570 527 Freiburg 0.35 *1,635 183.5 Zeesen	(EAJ1). 8.0 •363 815 Seville (EAJ5) 1.5
*270 1,076 Bratislava 12.5 *293 1,022 Kosice 2.0	2,100 142 2,290 131 Norddeich 10.0	424 707 Madrid (EAJ7) · 2.0- 4522 662 San Sebastian
*342 878 Brunn (Brno) 2.4 *487 677 Prague (Praha) 5.0	GRAND DUCHY	(EAJ8) 0.5
DENMARK	223 1,346 Luxembourg 3.0	SWEDEN 231 1,301 Malmo 0.6
*281 r,067 Copenhagen (Kjobenhavn) 0.75	HOLLAND	•257 1,760 Hörby 10.0 270 1,112 Trollhattan 0.45
1,153 260 Kalundborg 7.5	31.4 9,554 Eindhoven (PCJ) 25.0	*322 933 Göteborg, 10.0
*296 1.0 1 Reval (Tallinn) 0.7	*298 <i>3,004</i> Hilversum (until 5.40 p.m. G.M.T.) 6.5	332 905 Falun 0.5 •436 689 Stockholm 1.5
*296 1,0 9 Reval (Tallinn) 0.7 FINLAND	•1,071 280 Hilversum 6.5 •1,071 280 Scheveningen-	•542 554 Sundsvall 0.6 •770 389 Ostersund 0.6
*221 1,355 Helsingfors 0.9	Haven 5.0 (from 10.30 a.m. to 5.40 p.m. B.S.T.)	1,200 250 Boden 0.6 *1,348 222.5 Motala 30.0
'1,793 267 Lahti 40.0	•1,875 160 Huizen (after)	SWITZERLAND
FRANCE 81.65 9,479 Radio Experi-	5.40 p.m. G.M.T.) 6.5 HUNGARY	*403 743 Berne 1.0
mental (Paris) 1.0	550 545 Budapest 20.0	680 442 Lausanne 0.8
214 1,400 Fécamp (Radio	•1,200 250 Reykjavik 1.0	760 395 Geneva 0.25 1,010 297 Basle 0.25
Normande) 0.5 220 1,364 Beziers 0.1	IRISH FREE STATE	*1,200 250 Stamboul 5.0
238 1,260 Bordeaux (Radio Sud-Ouest) 1.0	*225 1,337 Cork (1FS) 1.0 *413 725 Dublin (2RN) 1.0	
248 I,411 Nice- Juan-les-Pins 0.5	291 1.03 Turin (Torino) 7.0	All wavelengths marked with an asterisk have been allotted according
•272 1.103 Rennes (PTT) 0.5	*332 905 Naples (Napoli) 1.5	to the Plan de Prague.
SINOUERS - HITTA		
SAV	E YOUR	IDED DI LICE
ACCUMULATORS A WANDER PLUGS		
SET A	SINQUER MIDGE	ted—6 Colours—2d. each
	ATTENES A LA	ASTICK & SONS

HE'LL NEVER : LET

HE'LL NEVER * LET yOU DOWN. Double the life of your cells Avoid being let down by a run-oul accumula tor, Sinquers tell you the exact state of your battery and warn you ween it needs recharging. Just drop theman and leave them to it. J's post free from actual makers. Di Apost free from actual makers. FIDDIAN BAWTREE & CO., Oakhill Ruad, Sutton. Pole trade distributors, Eric J. Ever Trisp Ltd., 38 Clerkenwell Green, Erich

"A.W." Solves Your Wireless Problems

DECEMBER 28, 1929

PREPAID ADVERTISEMENTS

DEPEND ADVERTISEMENTS. Avertisements, under this head are charged INTERESTICATE WORD, minimum charges INTERESTICATE WORD, minimum charges DEPOSIT SYSTEM The publishers cannot accept responsibility for the form fides of advertisers in this publication, they have the values of advertisers in this publication, they have the deposit which it is recommended to the built be accounted. It is here explained. The mount of the purchase money of the article advertised this who here are unacquarited. It is here explained. The amount of the purchase money of the article advertised this will be acknowledged to both the Depositor and the given. The deposit is retained until advice is received of the completion of the purchase, or of the article having the completion of the purchase, or of the article having the amount of the Deposit, a free of 6d. for sums of 81 on the deposit is retained at the same time. In cased the attended to and accepted by the Vendor. In addition to the amount of the Deposit, a free of 6d. the sums of 81 to astender and 1s, for amounts in excess of 81, to cover the stati Order or Registered Letter (Cheques cannot be the article advertised. The amount of the Deposit and Fea.must be remitted the astender of the present and Fea.must be remitted the astender of the attender the the attender the astender of the termer of the accepted by the Vendor. In addition to astender of the present and Fea.must be remitted to astender of the astender of the astender of the astender of the termer of the astender of the astender of the astender of the astender of the termer of the astender of the astender of the astender of the astender of the termer of the astender of the astender of the astender of the astender of the termer of the astender of the astender of the astender of the astender of the termer of the astender of the astender of the astender of the astender of the termer of the astender of the astender of the astender of the termer of the astender of the astender of the astend

DECORATE YOUR LOUD SPEAKER YOURSELF. Transfers dving painted effects on Fabric, Wood, Metal, etc. Sample and catalogue 1/-. A.W., Axon Lid., Jersey, England.

WIRELESS OPERATING APPOINTMENTS—Fees payable after-qualifying (for boarding students). Morse Classes. Wireless School, Mánor Gardens, Holloway, N.7.

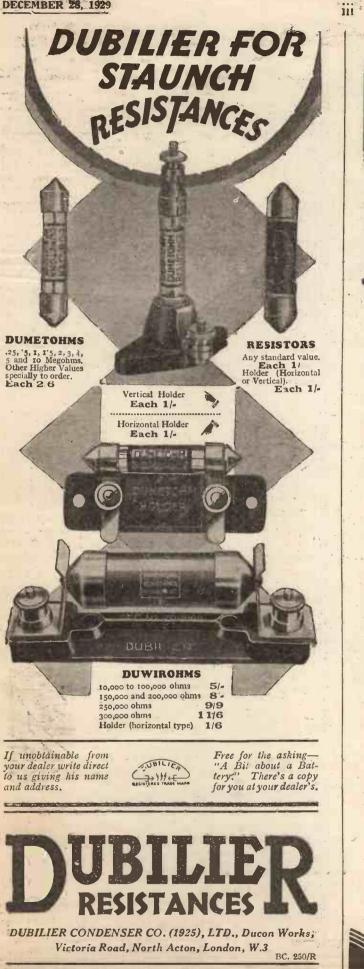
Wireless School, Manor Gardens, Holloway, N.7. ENGINEERS.- Cai't we get together? All we ask is the chance to prove that you can earn £300, £400, £500 per year and more. Other men are doing it, and you can do the same. We have an unrivalled and world-wide organisation waiting to help you, whether you be novice or expert. If you wish for something more than a "bread and butter" job you owe it to yourself to investigate our Servie. Our handbook "Engineering Opportunities," has pointed the way to better things to over 20,000 of your fellows. It contains details of A. M.I.Mech E., A.M.I.C.E., A.M.I.B.E., A.M.I.A.E., A.M.I.Struct E., C. & G., G.P.O., etc. Exams., and outlines Home-Study Courses in all branches of Electri-cal, Mechanical, Motor, and Wireless Engineering. In a brilliant attlele, Professor A. M. Low shows clearly the chances you are missing. The Book and our Advice are quite free. We guarantee 'NO PASS-NO FEE.' Don't miss this opportunity- send a .posteard-, NOW (State Branch, Post or Exam.).- British Institute of Engineering Techno-logy;109 Shakespage Hogso.20 Oxford Street, London, W.I. 70_MOME CONSTRUCTORS: 'For perfect loud-speaker TO HOME CONSTRUCTORS: For perfect loud-speaker reproduction use an "ACCOUSTICON" floating dia-phragm. Frame supports, sheet rubber, "ACCOUSTICON" dlaphragm. and instruction leader sent on receipt of P.O. 2/90. "ACCOUSTICON". Company, 25, Warren Road, N W.2.

Road, N W.2. **THE PROPRIETOR** of Patents Nos. 203752 and 263753 "Variable Directional Electric Wave Generating Device" and "Directive Projecting and Receiving System for Use in Wireless Telegraphy or Telephony" is desirous of entering into arrangements by way of Licence or other-wise on reasonable terms for the purpose of exploiting the same and ensuring its full development and practical working in this country...All communications should be addressed in the first instance to :--J. E. Evans-Jackson and Companys Registered Patent Agents, Bath House, 57. to 60, Holborn Viaduct, London, E.C.1; and 34, Danie Street, Dublin, Ireland.



Available until Saturday **JANUARY 4, 1930**

Part Stor at



Amateur Wireless



The new Lotus 3-valve S.G.P. receiver is the season's greatest success. British and European stations come in with outstanding clarity and power. It is selective to a degree hitherto unattained.

Build this wonderful set yourself at home. You can buy the complete outfit ready to assemble from any retailer for £7:12:6.

Ask for the Lotus S.G.P. Kit . . . full instructions are with it and the main components are already mounted.



Send to-day for full descriptions, diagrams and instructions for assembling.

Made by the makers of the famous Lotus components, in one of the most modern radio factories in Great Britain

Please Mention "A.W." When Corresponding with Advertisers



Ref.	Price
Nodel Baseboard Model Model	
Aerial Coil P/QAT QAT Split Primary Transformer	15/-
Transformer P/QSP QSP Screened Grid	15/-

15/-

The name 'Lewcos' is the hallmark of a Perfect Radio Component-it is a guarantee of perfection in the materials and workmanship used in every stage of manufacture.

If your Set is fitted with Lewcos Coils you will be rewarded with greater purity of tone, ume, and super

increased volselectivity, A fully descriptive No. R.35-of the Coil illustrated on request.

SF

SP

SP/QSG QSG



or reception leaflet-Reference

iv

Aanne Guarantees the Public

Lewcos "Q" above will be seat WRITE FOR IT TC-DAY !

Which is specified for the "New All Britain Three" described in this issue.

ency

COIL

THE LONDON RADIO PRODUCTS IMITED

Printed in England. Published by Bernard Jones Publications, Ltd., 58/61 Fetter Lane, London, E.C. 1 Sole Agents for South Africa: CENTRAL NEWS AGENCY, LIMITED. Sol: Agents for Australasia: Gogoox & Gorca, Limited. Saturday, December 28, 1929