
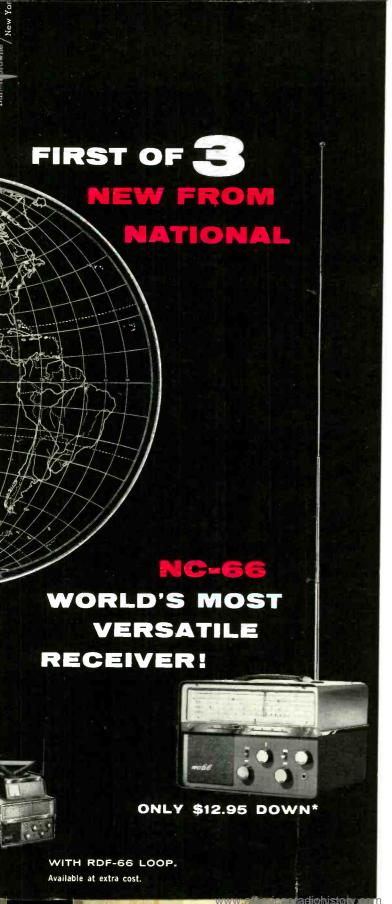
Special Report on "Electronic Hypnosis"

POPULAR APRIL 1957 ELECTRONICS

35 CENTS

Selecting Your Hi-Fi Kit





JALY \$12.95 DUWN

Use this rugged portable 4 ways...as a ham receiver, a 3-way portable, a marine receiver, and as an SWL receiver. Use it in your shack, in your car, on your boat. Take it along on your vacation. It's truly the world's most versatile receiver!

National's exciting new NC-66 offers 115V. AC/DC or battery operation, 5-band coverage from 150 kc to 23 mc, electrical bandspread with logging scale, plus a fixed tuned CW oscillator! Housed in a handsome, sturdy metal cabinet with carrying handle, the traditional National quality is evident throughout.

Attractive, yet functional, it has full-vue slide rule dial, 5" PM speaker, phone jack, and two built-in antennas (ferrite loop for DF and BC bands, whip for SW bands). And for boat owners, a special marine band from 150 kc to 400 kc that covers maritime DF frequency. CD positions are clearly marked too. A 220 V. adaptor is available.

ADDITIONAL FEATURES:

Provisions for external direction finder for marine use (RDF-66 Loop accessory).

Receives voice or code.

Salt-spray tested.

Separate switch for stand-by operation.

Logging scale provided.

Handsome two-tone metal cabinet, chrome trim.

12-5/16'' wide x 9-11/16" high x 10" deep: weight: 16 lbs. less batteries.

For complete specifications, see your National distributor or write for catalog.

*ONLY \$1295 DOWN
UP TO 20 MONTHS TO PAY AT MOST RECEIVER DISTRIBUTORS.

Suggested price \$129.95 less batteries (slightly higher west of Rockies)

8 out of every 10 U.S. Navy ships use National receivers

SINCE 1914





You Practice with Kits I Send You Nothing takes the place of PRACTICAL

EXPERIENCE. That's why NRI training is based on LEARNING BY DOING. You use parts I send to build many circuits common to Radio and Television. With

my Servicing Course you build the modern Radio shown at left. You build a Multitester and use it to help make \$10, \$15 a week fixing sets in spare time while training. All equip-

ment is yours to keep. Coupon below will bring book of important facts. It shows other equipment you build



As part of my Communications Course send you parts to build low-power Broadcasting Transmitter at left. Use it to get practical experience. You put this station "on the air" . . . perform procedures demanded of broadcasting station operators. An FCC Commercial Operator's License can be your ticket to a bright future. My Communications Course trains you to get your license. Mail coupon. Book shows other equipment you build for practical experience

Irain You at Home in Spare Time



Making Jobs, Prosperity

25 million homes have Television sets now. Thousands more sold every week Trained men needed to make, install, service TV sets. About 200 television stations on the air. Hundreds more being built. Good job opportunities here for qualified technicians, operators, etc.



discover and correct set troubles, helps you make money fixing neighbors sets in spare time while training. Many make \$10, \$15 a week extra this way

Mail Coupon — Find Out What Radio-Television Offer You

Act now to get more of the good things of life. I send actual lesson to prove NRI home training is practical, thorough, My 64-page book "How to be a Success in Radio-Television" shows what my graduates are doing and earning. It gives important facts about your opportunities in Radio-Television. Take NRI training for as little as \$5 a month. Many graduates make more than

S F SMITH Provident Our 40th Year are good, the trained man makes the BETTER PAY, gets PROMOTED. When jobs are scarce, the trained man enjoys GREATER SECURITY. NRI training can help assure you and your family more of the better things of life. Radio is bigger than ever with over 3,000 broadcasting stations and more than 115 MILLION sets in use, and Television is moving ahead fast.

N.R.I. Training Leads Start Soon to Make \$10, \$15 a Week Extra Fixing Sets My training is practical, complete; is backed by 40 years of success training men at home. My well-illustrated lessons give you basic principles you need and my skillfully developed kits of parts "bring to life" things you learn from the lessons. I start sending you special booklets the day you enroll, that show you how to fix sets. Multitester you build with my parts helps you



'I have progressed very rapidly. My present position is Studio Supervisor with KEDD Television, Wichi--Elmer Frewaldt, 3026 Stadium, Wichita, Kans.

"Fix sets part time in my shop. Made about \$500 first three months of the year Could have more but this is about all I can handle."-Frank Borer, Lorain, Ohio



"I've come a long way ir Radio and Television since graduating. Have my own business on Main Street."-Joe Travers, A. bury Park, New Jersey.

"I didn't know a thing about Radio. Now have a good job as Studio Engineer at KMMJ." - Bill Delzell, Central City Nebraska



BROADCAST. ING: Chief Technician, Chief Operator, Power Monitor, Recording Operator,


Remote Control Operator, SERVIC-ING: Home and Auto Radios, Television Receivers, FM Radios, P.A. Systems. IN RADIO PLANTS: Design Assistant, Technician, Tester, Serviceman, Service Manager. SHIP AND HARBOR RADIO: Chief Operator, Radio-Telephone Operator, GOVERNMENT RADIO: Operator in Army, Navy, Marine Corps, Forestry Service Dispatcher, Airways Radio Operator. AVIATION RADIO: Transmitter Technician, Receiver Technician, Airport Transmitter

Operator. TELE-VISION: Pick-up Operator, Television Technician, Remote



to all qualified

MR. J. E. SMITH, President, Dept. 7DD4 National Radio Institute, Washington 9, D. C Mail me Sample Lesson and 64-page Book, FREE. (No salesman will call. Please write plainly.)



4 VE D of discharge POPULAR ELECTRONICS is published 1953), at 64 E. Lake St., Chicago I, SUBSCRIPTION RATES: One year U.S. monthly by Ziff-Davis Publishing Company, William B. Ziff, Chairman of the Board (1946-III, Entered as second class matter August 27, 1954 at the Post Office, Chicago, Illinois, and possessions, and Canada 84.00; Pan-American Union countries \$4.50, all other foreign countries \$5.00.

The ABC's of SERVICING

Opportunities

RADIO-T

ELECTRONICS

CONTENTS

FEATURE	Armelos	and Electri	onie Daw	

ELECTRONIC HYPNOSIS—Weapon of Tomorrow's Tyrant	
H. H. Fantel	39
From Stem to Steam It's Electronic Herbert Reid	43
Crank-up Tape Recorders Go Exploring	49
Saga of the Edison Award	50
The Mettle Locator	58
Atomic Bomb Damage Assessment	68
TIESTRONIE A LIVE V	
ELECTRONIC Build-It-Yourself Projects	
Detecting Static Electricity with an All-Electronic Electroscope Harvey Pollack	53
Getting More from the "Peaker" Frank H. Tooker	57
Building an "Economy" Signal GeneratorRichard Graham	61
"Electronic Brain" to Control Living-Room Lights	
Frank H. Tooker	69
TSF Unit—Transistorized Slave Flash	73
Transtopic Experiment No. 17—"Musical Light" Magic Toy	70
Louis E. Garner, Jr.	79
AUDIO and Hi-Fi Features	
Hi-Fi Amplifier Kits a POP'tronics Survey Norman Eisenberg	44
Unpainted Chest Saves \$\$\$ as Hi-Fi Housing. Donald A. Smith	52
Should You Have Your Head Examined?Shane Smith	66
Build Your Own Loudness Control Leonard Feldman	75
Experimenter's Workshop	
Dimmer Control for Photofloods	56
Light-Sensitive Relaxation Oscillator Norman V. Becker	56
Improving AM-FM Tuner PerformanceWarren J. Smith	65
Speaker Cabinet for Communications Receivers Charles Welch	65
Mike Connection AdapterArt Trauffer	82
Permissible Operating Range for Radio Control Rufus P. Turner	82
Improve Your Table Radio Speaker	83
Record-Player Changer Will Shut Off Amplifier . Russell D. Shattuck	83
Space-Saving Idea for Electronics Workshop Wm. B. Rasmussen	83
Miscellaneous Electronic News	
Army Radar Spots Mortal Mortars	42
Navy Radar Doubles in Brass	42
Color TV Wears Shadow Mask	60
Electronic "Maid" Cleans House	60
Keeping "X" Planes on Leash	60
Mark Missile Track on Tape	60
(Also see page 6 for DEPARTMENTS)	

Cover photo by Maynard Frank Wolfe Equipment: Bogen KDB20DF

Copyright © 1957 by Ziff-Davis Publishing Company.
All rights reserved.

Average Net Paid Circulation 240,151

APRIL

1957

VOL. 6-NUMBER 4

Publisher

OLIVER READ, WIETI

Managing Editor DLIVER P. FERRELL

Technical Editor
CHARLES S. TEPFER

Feature Editor NORMAN EISENBERG

Associate Editors
HANS H. FANTEL
MARGARET MAGNA

Contributing Editors

H. BENNETT L. E. GARNER, JR.
H. S. BRIER H. POLLACK
J. T. FRYE R. P. TURNER

Art Editor ALFONS J. REICH

Art and Drafting Dept.
J. A. GOLANEK M. WHELPLEY

W. K. VAHLSING J. A. ROTH

Advertising Director
L. L. OSTEN

Advertising Manager WILLIAM G. MEROY

Midwest Adv. Manager JIM WEAKLEY

Western Adv. Manager
JOHN E. PAYNE



Member Audit Bureau of Circulations



ZIFF-DAVIS PUBLISHING COMPANY W. B. ZIFF (1898-1953) FOUNDER

Also Publishers of RADIO & TELEVISION NEWS Editorial and Executive Offices
366 Madison Ave., New York 17, N.Y.
MU 7-8080

President B. G. DAVIS

Vice-President
H. J. MORGANROTH

Vice-President M. FROELICH

Vice-Pres. & Circ. Dir. M. MICHAELSON

Secretary-Treasurer
G. E. CARNEY

Art Director

AL GRUEN

BRANCH OFFICES

CHICAGO (1) 64 E. Lake St., AN 3-5200 LOS ANGELES (14) 215 W. 7th St. (Room 412) Trinity 8043

Trinity 8043

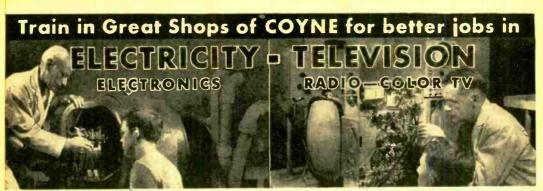
SUBSCRIPTION SERVICE:
All communications concerning subscriptions should be addressed to Circulation Dept., 64 E. Lake St., Chicago I. III. Include your oil address and address label from a recent issue of this magazine. Allow at least 4 weeks for change of address.

CONTRIBUTORS:

CONTRIBUT

POPULAR ELECTRONICS

AIFF DALLS



TWO TOP OPPORTUNITY FIELDS

Whether 17 or up to 45 years of age, train the Coyne way for a better job and a real future in ELECTRIC-ITY-ELECTRONICS or TELEVISION-RADIO, fields that offer a world of opportunities. Train on real, full-size equipment at COYNE where thousands of successful men have trained for nearly 60 years—largest, oldest, best equipped school of its kind—established 1899. No advanced education or previous experience needed. Employment service to graduates. START NOW—PAY LATER—Liberal Finance Plans and Easy Payment Plans. Also part-time employment help for students. Training in Refrigeration and Electric Appliances can be included.

B. W. COOKE Jr., President

COYNE

FOUNDED 1899

A Technical Frade Institute Operated Not For Profit 500 S. Paulina Street, Chicago, Dept. 47-71H ELECTRICITY o RABIO • TELEVISION • REFRIGERATION • ELECTRONICS

MAIL COUPON FOR FREE BOOK

Send coupon for 48-page illustrated book "Guide to Careers in Electricity-Electronics and Television-Radio." No cost; no obligation; no salesman will call. Yets and Non-Vets get vital facts now!



B. W. COOKE Jr., President COYNE ELECTRICAL SCHOOL 500 S. Paulina St., Chicago 12, Ill., Dept. 47-71H

Send BIG FREE book and details of your training offer. This does not obligate me and no salesman will call. I am interested in:

		/ A Valuation Dealis
) Electricit	y-Electronics	() Television-Radio

Name		

City.	State	

COYNE offers LOW COST VISION TELEVISION TELEVISION Training in Spare Time AT HOME

The future is YOURS in TELEVISION!

A fabulous field—good pay—fascinating work—a prosperous future in a good job, or independence in your own business!

Coyne brings you MODERN-QUALITY Television Home Training; training designed to meet Coyne standards at truly lowest cost—you pay for training only—no costly "put together kits." Not an old Radio Course with Television "tacked on." Here is MODERN TELEVISION TRAINING including Radio, UHF and Color IV. No Radio background or previous experience needed. Personal guidance by Coyne Staff. Practical Job Guides to show you how to do actual servicing jobs—make money early in course. Free Lifetime Employment Service to Graduates.

COYNE ELECTRICAL SCHOOL

A TECHNICAL TRADE INSTITUTE OPERATED
NOT FOR PROFIT
500 S. Paulina Street, Chicago 12, Dept. 47-HT7

Coyne—the Institution behind this training...the largest, oldest, best equipped.

47-HT7 residential school of its kind. Founded 1899.

B. W. COOKE, Jr.



Send Coupon for Free

Book

and full details, including easy Payment Plan. No obligation, no salesman will call.



COYNE Television Home Training Division

500 S. Paulina St., Chicago 12, III. Dept. 47-HT7

Send Free Book and details on how I can get Coyne Quality Television Home Training at low cost and easy terms.

Name____

Address_____State

LOW-COST POWER TRANSISTORS

FOR EXPERIMENTERS AND RADIO AMATEURS

Now you can build a variety of economical transistorized amplifiers capable of real power output...10 watts in Class B push-pull. The CBS 2N255 and 2N256 feature high power coupled with high current amplification and their construction permits high heat dissipation. These alloy-junction germanium transistors are also designed for six-volt (2N255) and twelve-volt (2N256) battery operation...ideal for mobile use.



to work. CBS Power Transistor Applications, PA-16, gives complete data... operating notes... and six simplified power transistor circuits. Pick up this free booklet... and get your low-cost 2N255 and 2N256 transistors at your CBS Tube distributor's — today.

Reliable products through Advanced-Engineering



semiconductors

CBS-HYTRON

Semiconductor Operations, Lowell, Mass.

A Division of

Columbia Broadcasting System, Inc.

DEPARTMENTS

Carl & JerryJohn T. Frye	10
Letters from Our Readers	24
POP'tronics Bookshelf	32
Transistor TopicsLou Garner	77
The Transmitting TowerHerb S. Brier	80
Tuning the Short-Wave BandsHank Bennett	84
Kit Builder's Korner	86
Tools and Gadaets	9.9

COMING NEXT MONTH (MAY)



(ON SALE APRIL 18)

The lead article in the May issue will develop a theme of tremendous interest to small boat owners. It is the use of aeronautical beacons (in the 200 to 500 kc. range) as a means of finding your way while on the water. "Robbie" Robberson, a well-known author on electronics and boating, has come up with several unusual ideas.

Hi-fi commands quite a bit of interest in May with a feature article on making a simple "Bell" wire crossover, plus another in Len Feldman's series—this one on a scratch and rumble filter

Experimenters will like the six-transistor superhet that is surprisingly easy to assemble, the electronic fishing worm extractor, and many other projects.

IN THIS MONTH'S

RADIO & TV NEWS

(APRIL)

Why Loudness Controls?
Conelrad the Easy Way
Photoflash Synchronizer Checker



or

YOU'LL START AND END EACH WORKING DAY WITH THE POWER-LAB

For the first time in the industry, one instrument takes the place of more than 11 pieces of equipment and makes you wonder why no one ever did this before . . . the most useful, often used, test device in your shop.

Here's the story . . . now, you can get all this COMPLETE IN ONE KIT (kit or wired):

- * A BATTERY ELIMINATOR
- * A BATTERY CHARGER
- * A HIGH CURRENT LINE VOLTAGE VARIAC
- * AN AC LINE VOLTAGE METER
- * AN AC LINE AMMETER
- * AN AC LINE WATTMETER
- * AN AC LINE ISOLATION TRANSFORMER
- * A LOW VOLTAGE, HIGH CURRENT AC SUPPLY
- * A DC LINE VOLTAGE VARIABLE SUPPLY
- * A DC HIGH CURRENT AMMETER
- * AN AGC BIAS BOX When you buy POWER-LAB by Precise, you get all

the advantages of owning a battery eliminator for servicing auto radios (even signal seekers), an AC-DC Converter, a supply for transistor sets.
AND OF MAINTAINING A CONSTANT 115 volts in
checking on TV set variations. You can even run
the set down to 105 volts for testing for hori-

zontal jitter and back up to 125 volts for high voltage breakdown, thereby eliminating the cause of many call-backs due to arcing . . . PLUS

PLUS . . . PLUS . each day for POWER-LAB versatility.

Just look at these specs . . . the switches used are more than ample to carry related loads required and the quality of every component is EXCELLENT. You could easily pay three to four times the price of the POWER-LAB for the equip-ment to perform only a few of the functions of the POWER-LAB!

There's NO OTHER INSTRUMENT LIKE THE POWER-LAB ON THE MARKET. Here again, Precise angineering is proud to be the first to supply a need that has too long existed in the service trade.

Your Distributor will be proud to show you THE POWER - LAB

Prices slightly higher in the West. Prices and specifications subject to change without notice.



MODEL 711

(100 Watts of Isolation), 711K - \$49.95 kit

711W- \$64.95 wired

MODEL 713

(300 Watts of Isolation) 713K - \$62.95 kit

713W-\$79.95 wired

. the 101 uses you'll find ALL SPECS BELOW ARE FOR MOD. 711 AND 713 UNLESS OTHERWISE SPECIFIED

	VOLTS	MAXIMUM	CONTINUOUS
Low Voltage DC	2 ranges 0-15v Full Wave 0-30v Full Wave Bridge	20 amps* 20 amps*	10 amps* 10 amps*
Low Voltage AC	0-24v		20 amps
High Voltage AC	Na Isolation 90-140 valts	20 amps 2000 watts	10 amps 1000 watts
High Valtage AC	Model 713 with Isolation 90-140 volts		3 omps 300 watts
High Voltage AC	Model 711 with Isolotion 90-140 volts		1 omp 100 watts
High Voltage DC	110-180 volts	.l omp**	.075 omp**

*Depending an voltage.

**May be increased up to 10 amperes at additional cost.

WRITE FOR CATALOG PE 4-7

SEE THE MANY MORE PRECISE INSTRUMENTS AND PROBES AT YOUR DISTRIBUTOR TODAY!

SE DEVELOPMENT CORP. OCEANSIDE, NEW YORK, U.S.A.

BUILD THE BEST-

BUILD ALLIED'S OWN

knightkits

LOWEST COST because our giant buying power passes biggest savings on to you...you do the easy assembly, get professional results, and SAVE!



EASIEST TO BUILD because KNIGHT-KIT "Step-and-Chek" instruction manuals are marvels of clarity-it's just like having a good instructor at your side.



MONEY-BACK GUARANTEE: When properly assembled, KNIGHT-KITS fully meet published specifications, or we refund your money.

EASY TERMS AVAILABLE



FREE SUPPLEMENT

featuring knight-kits



Send for our special Supplement No. 165 featuring the com-

plete line of KNIGHT-KIT Test Instruments, Hobby, Hi-Fi and Amateur Kits. Send for it today.

FASCINATING NEW TRANSISTOR KITS

knight-kit 10-CIRCUIT TRANSISTOR LAB KIT



Model Y-299

Sensational—work with transistors! Assemble the Sensational—work with transistors! Assemble the basic parts once, then complete project after project (10 in all), just by plugging leads into proper jacks on printed-circuit board—no wiring changes needed. Make the following: AM radio; amplifier; wireless broadcaster; code practice oscillator; electronic timer, switch, flasher; voice-operated, capacity-operated and photoelectric relays. Includes all parts, 2 transistors, battery, headphone, instructions for projects. Shpg. wt., 3 lbs.

knight-kit 2-TRANSISTOR POCKET RADIO KIT



Model Y-262 \$ 165

Build this pocket-size, two-transistor radio-enjoy loud, clear broadcast-band reception wherever you go! Completely self-contained with built-in ferrite loop antenna—no external antenna required. Printed-circuit board for easiest assembly. Highly efficient reflex-type circuit operates for months and months on long-life alkaline battery supplied. Super-sensitive miniature earpiece gives remarkably good tone. With all parts, including simulated leather case, earpiece and transistors. $4 \times 3 \% \times 1 \%$ ". Shpg. wt., 1 % lbs.

knight-kit TRANSISTOR RADIO HOBBY KIT



Model Y-765 \$435

Experiment with the marvel of transistors! Printed circuit mounting board simplifies assembling. Just mount components, solder a few connections and enjoy excellent AM broadcast reception. Compact; fits in palm of your hand; operates from single penlight cell that lasts for months. Complete with all parts, transistor and penlight cell. Easy to assemble. Shpg. wt., 1 lb.

Model Y-765. Net only Y-266. Headset and Antenna Kit for above. \$3.15

FOR HOURS OF LISTENING PLEASURE

knight-kit "SPACE-SPANNER" BANDSWITCHING RECEIVER KIT



Model Y-243 \$1595

Thrilling 2-band receiver, easy to build—a great value. Bandswitch selects exciting short wave, including amateur, aircraft, police and marine radio (6 to 18 mc), and standard broadcast. Highly sensitive regenerative circuit. Has 4" PM speaker and beam-power output for strong volume. Kit includes calibrated panel, punched chassis, all parts and tubes (less cabinet). Easy to build from step-bystep instruction manual.7 x 10½ x 6"; for 110-120 v. 50-60 cycle AC or DC. Shpg. wt., 5 lbs.

Model Y-243. Net only Y-247. Matching cabinet for above. \$2.90

knight-kit "OCEAN HOPPER" RECEIVER KIT



Tops for exciting broadcast, long wave and short wave reception. Covers 155 to 35.0 mc with plug-in coils (below). Sensitive regenerative circuit; bandspread; for headphone or speaker use. Complete with all parts, tubes and broadcast band coil (less cabinet). Shpg. wt., 5 lbs.

Model Y-740. Net only ... \$11.75 Y-746. Matching cabinet for above. \$2.90 Y-741. Long Wave Coil (155-470 kc) 79c Y-742. 1.65-470 kc coil. Y-745. 7-17.5 mc coil } Ec. Y-743. 2.9-7.3 mc coil. Y-744. 15.5-35 mc coil 65c

ORDER FROM ALLIED 100 N. WESTERN AVE., CHICAGO 80, ILL.

FAVORITE HOBBY KITS

knight-kit 2-WAY INTERCOM SYSTEM KIT



Model Y-295

Easy to build—ideal for home or office. Consists of Master and Remote unit, each with press-to-talk switch. Remote can be left "open" for distant answering or baby-sitting. In "closed" position, Remote remains private, but can be called and can originate calls. High-gain 2-stage amplifier and 4" PM speakers. Delivers full volume from only a whisper. With tubes and 50-ft. cable. (Up to 2006ft may be added). Each unit 42% to 64% 42%. (Up to 200-ft, may be added.) Each unit 4¾ x 6½ x 4½"; antique white finish. For AC or DC. Easy to assemble. Shpg. wt., 8 lbs.

\$14.75 Y-295. Net only

knight-kit PHOTO-ELECTRONIC RELAY KIT





Model Y-702

at low cost. Covers 250 ft. with white light—125 ft. with "unseen" light. Consists of Relay kit and Light Source kit, below. Ideal as announcer, counter, burglar alarm (can be set to ring bell continuously when beam is broken). Hundreds of other uses. SPST relay contacts. 6.3-v. terminals provide power for accessories. For 105-120 v., 50-60 cycle AC. Shpg. wt., 6 lbs. Advanced-design, ultra-sensitive photo-electronic system

Model Y-702. Relay kit. Net only. Model Y-703. Light Source kit. Net only \$6.75

EXCLUSIVE TEST EQUIPMENT VALUE



knight-kit "IN CIRCUIT" CAPACITY CHECKER KIT

Model Y-119

Remarkable unit checks capacitors while they're still wired in the circuit! All you do is press a button—and the "magic eye" shows opens

shorts on capacitors of 20 mmf or greater, even if in parallel with a resistance as low as 50 ohms. Complete; easy to build. Shpg. wt., 5 lbs.

SEND FOR FREE SUPPLEMENT!

SEE ALL THE GREAT KNIGHT-KITS

- 23 Test Instruments
- 17 Fascinating Hobby Kits
- 4 Top Value Hi-Fi Kits
- 5 Great Amateur Kits

SEND FOR IT TODAY

ALL PRICES NET F. O. B. CHICAGO

EASY TERMS AVAILABLE

BUILD YOUR OWN HI-FI AND SAVE!

SENSATIONAL knight-kit HI-FI FM TUNER KIT

Model Y-751



The best-looking, best-performing tuner kit your money can buy. Covers 88 to 108 mc; features AFC (with special disabling feature); pre-adjusted RF coils; pre-aligned IF'S; cascode broadband RF amplifier; drift-compensated oscillator; flywheel tuning control; illuminated lucite pointer. Sensitivity is wneet tuning control; numinated facilite pointer. Sensitivity is 10 microvolts for 20 db of quieting across entire band. Printed circuit—no critical wiring. Ideal for use with 20-Watt Knight-Kit amplifier below, or any amplifier with phono-tuner switch. Easy to build—a custom Hi-Fi Tuner you'll be proud of! Shpg. wt., 12 lbs.

knight-kit 20-WATT HI-FI AMPLIFIER KIT



Ideal for use with above tuner—delivers deluxe Hi-Fi sound. Includes built-in preamp; inputs for magnetic phono, mike, recorder and tuner; record compensator; bass and treble controls, etc. Response: ±1 db, 20-20,000 cps. Distortion: 1% at 20 watts. Outputs: 4, 8, 16, 500 ohms. Chrome-plated chassis, 7 x 13 x 334". With all parts, tubes and easy instructions. Shpg. wt., 20 lbs. \$35.75

Model Y-750. Net only. Y-758. Metal enclosure for above; black finish. . .

SAVE \$4.00 ON TUNER-AMPLIFIER COMBINATION

SPECIAL—own the FM Tuner plus the 20-watt Amplifier (including metal enclosure) for only \$73.65. Save \$4.00 on this matched combination. Shpg. wt., 32 lbs.

Y-761. Knight-Kit Tuner and 20-Watt Amplifier. Net . \$73.65 Only \$7.37 down on our Easy Pay Plan

LLIED RADIO ORDER FROM

ALLIED RADIO CORP., Dept. 079-D7 100 N. Western Ave., Chicago 80, Iti.

OHE 36th YEAR

Ship me the following KNIGHT-KITS:

1	Quantity	Model	Description
l			
1			

enclosed. For parcel post, include postage (express is shipped collect).

Send me your FREE Supplement No. 165 describing all Knight-Kits.

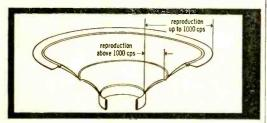
Name

Address

the ALTEC BIFLEX principle

A new development in loudspeaker design

Biflex speakers, developed by Altec Lansing, have an efficient frequency range far greater than any other type of single voice-coil speaker because Biflex speakers are the only speakers which utilize Altec's viscous damped concentric mid-cone compliance.



This compliance serves as a mechanical crossover providing the single voice-coil with the area of the entire cone for propagation of the lower frequencies and reducing this area and mass for the more efficient reproduction of the higher ranges above 1000 cps. Proper phasing between the two cone sections is assured by the controlled mechanical resistance provided by the viscous damping applied to the compliance.

In each of the three Biflex speakers this midcompliance cone is driven by an edge-wound aluminum voice-coil operating in an extremely deep gap of regular flux density provided by an Alnico V magnetic circuit shaped for maximum efficiency.

Compare the Altec Biflex speakers with any single voice-coil speaker made — we know you will agree that the Biflex is the world's greatest value in high fidelity loudspeakers!



121/4" dia., 40-15,000 cps frequency range, \$48.00





Altec Fidelity Is Highest Fidelity





Strange Voices

A SPRING THUNDERSTORM was going on outside as Carl burst into Jerry's basement laboratory.

"A great day for ducks!" was his unoriginal observation as he tossed his dripping slicker into a corner and walked over to where Jerry was listening on a pair of earphones plugged into a tape recorder.

"Hey, what are you up to?" Carl demanded, rudely lifting one earphone and shouting into his chum's ear. And, what's that crummy-looking loop antenna got to do with it?"

"I'm listening for 'whistlers'," Jerry announced, with a teasing grin on his face.

"If you think I don't dig what you're talking about, you're off the beam," Carl retorted. "I read those articles back in the December, 1956, issue of POPULAR ELECTRONICS. I'm a little hazy on the whole thing now, though. Refresh my memory. What are whistlers?"

"Whistlers are sounds produced by detecting the echoes of very-low-frequency radio waves emanating from lightning strokes in the vicinity of the detecting device and being returned from some point in the southern hemisphere," Jerry recited in a monotone. Obviously he had given considerable thought to this definition and was proud of it. "When there's a flash of lightning, the electromagnetic pulse produced describes a high arc into interplanetary space, following the curve of the earth's magnetic lines of force, and comes down somewhere in the southern hemisphere. Then it immediately starts retracing its exact path and returns to the vicinity of the lightning stroke. On the return trip, it produces a weak audio signal which-when tremendously amplified—is heard as a spooky sliding-down-scale note."

"What kind of a setup do you need to hear whistlers?"

"According to the article in POP'tronics, the one I have here should do it. That loop is wound with fifty turns of wire taken from an old dynamic speaker field coil. I wound it over nails driven into the four corners of a door, just as described, and stiffened the loop by wrapping Scotch tape

DEVRY TECH CAN PREPARE YOU IN SPARE TIME AT HOME AS AN

ELECTRONICS TECHNICIAN!

No Previous Technical Experience or Advanced Education Needed!

Laborers and bookkeepers, store clerks, farmers, salesmen - men of nearly every calling - have taken the DeVry program and today have good jobs or service shops of their own in Electronics.

Here's proof positive that it can be done - done by men like yourself - men who had no previous technical experience, no advanced education.

If you are 17 to 55, we will tell you free how you may prepare for exciting, interesting jobs in Automation Electronics, Radar, Guided Missiles, Communications, Industrial Electronics and many others shown at right. Here is a chance of a lifetime to prepare to cash in on one of today's fastest growing fields. Mail the coupon for details.

DeVry Tech's amazingly practical home method enables you to spend minimum time to get maximum knowledge. In fact, you get exactly the same type of basic training equipment used in our Chicago and Toronto training laboratories — among the finest!

Send coupon for free facts NOW!

Live-Wire Employment Service

DeVry Tech's Placement Department is in contact with some of the best-known employers in the Electronics field. The service is free to all graduates—and DeVry Tech's record in helping to place men has been outstanding.



We have valuable man of draft age; so if you are subject to military service, be sure to check the coupon.

Draft Age?

information for every

What a DeVry Tech Diploma Meant to These Men!



G. F. Beane, W. Virginia, was a truck driver. He took the DeVry Tech Training Proaram, and is now a technical electronics sales representative.



Illinois. Was a laborer, now an electronics project engineer with Televiso, Inc. DeVry Tech training helped him prepare for his present position.

Nick Barton, Illi-

nois, came directly from high school to DeVry Tech. Now has his own service shop and tells us he is "literally snowed with work."



California, was a retail store clerk. He took the DeVry Program, and today is in the servicing field for himself.



Sample Lesson

INDEX

BETTER JOB,

A BRIGHTER

FUTURE

COMMUNICATIONS

RADAR

GUIDED

MISSILES

TELEVISION

MICRO-WAVES

RADIO

INDUSTRIAL

ELECTRONICS

COMPUTERS

AUTOMATION

ELECTRONICS

for real opportunities in Electronics. Well also give you a free copy of an interesting booklet, "Electronics and YOU."

One of North America's Foremost Electronics Training Centers"



Accredited Member of Notional Home Study Council

DEVRY TECHNICAL INSTITUTE

CHICAGO 41, ILLINOIS

FORMERLY DEFOREST'S TRAINING, INC.





Mail Coupon Today!

DeVry Technical Institute

4141 Belmont Ave., Chicago 41, III., Dept. PE-4-N Please give me FREE Sample Lesson and your book-let, "Electronies and YOU," and tell me how I may prepare to enter one or more branches of Electronics as listed above.

_Zone___State_

Check here if subject to military training. DeVry Tech's Canadian Training Center is located at 626 Roselawn Avenue, Toronto 12, Ontario

April. 1957

Carl & Jerry (Continued from page 10)

around the turns every few inches. Hanging the loop from the ceiling allows me to turn it about.

"As you can see, the loop leads run into this preamplifier which has a voltage gain of 1000. The output of the preamp goes into the input of the tape recorder amplifier, where it is amplified another 500 to 1000 times before it is put on the tape, and then it comes out of the monitor speaker."

"Hold it!" Carl interrupted. "You skipped over something. What's this little jigger with a couple of capacitors and resistors doing here in the cable between the preamp and the recorder?"

"Oh, that's a filter to cut off all frequencies below 800 cycles or thereabouts. Without it the 60-cycle a.c. hum picked up by the loop would mask the weak sound of the whistlers. I've also rotated the antenna loop for minimum hum pickup."

WELL, if we're going to hear any whistlers, now sounds like the time," Carl observed, as there was a sudden sharp clap of thunder followed by a rolling echo.

Jerry turned on the tape recorder, removed the earphones, and switched on the monitor speaker. They heard the rushing



... Jerry loosened the strings that held the loop in position and slowly rotated it. As he did so, there came from the speaker the sound of a human voice ...



REEVES SOUNDCRAFT CORP.

10 East 52nd Street, New York 22, N.Y. e West Coast: 338 N. LaBrea Ave., Los Angeles 36, Calif.

Cast your ballot for a successful future!



Whether you stand at a machine or sit at a desk . . . whether you're making \$75 a week or \$75 hundred a year . . . whether your interest is Power Plants or Paper Pulp, Advertising or Electronics . . . chances are I.C.S. has exactly the course you need to get ahead.

I.C.S. is not only the oldest and largest correspondence school. It also offers the most courses. 256 in all. Each one success proved by graduates who rose to top technical and administrative positions. Chief engineers. Superintendents. Foremen. Managers. Executive assistants.

I.C.S. Courses cover bedrock facts and theory plus practical, on-the-job applications. No skimping. Texts

are prepared by leading business and industrial authorities working with I.C.S. editors and educators. They are constantly being reviewed and revised in line with current develop-

As an I.C.S. student, you study in your spare time, set your own pace. No time lost getting to class or waiting for slower students to catch up. If you wish, I.C.S. will make progress reports to your em-"comer," one who is ready to move ahead. Thousands of students report pay increases and promotions within a few months of enrollment. All graduates win the coveted, approved I.C.S. diploma.

3 FREE BOOKS! Check the subject that interests you in the coupon below. I. C. S. will rush you (1) a special bcok outlining your opportunities in this field, (2) the 32-page gold mine of career tips, "How to Succeed," (3) a sample I. C. S. lesson (Math.) demonstrating the famous "I. C. S. Method." "X" MARKS OPPORTUNITY.




For Real Job Security-Get an I. C. S. Diploma!

I. C. S., Scranton 9, Penna. Member, National Home Study Council

NTERNATIONAL CORRESPONDENCE SCHOOLS

Healing Painting Contractor Plumbing Reading Arch. Blueprints ART Carlooning Commercial Arc Fashion Illustrating Magazine Illustrating Slow Card and Sira, Lettering AUTOMOTIVE Auto Body Rebuilding Auto Body Rebuilding	General Chemistry Natural Gas Prod. & Trans.	□ Surveying and Mapping DRAFTING □ Aircraft Drafting □ Electrical Drafting □ Electrical Drafting □ Mechanical Drafting □ Mine Surveying and Mapping □ Mine Surveying and Mapping □ Structural Drafting □ Electrical Trafting □ Electrical Engineering □ Electrical □ Contracting □ Lineman □ HiGH SCHOOL Commercial □ Good English	Industrial Engineering Industrial Instrumentation Industrial Supervision Internal Combustion Engines Machine Design-Drafting Machine Shop Inspection Machine Shop Practice Mechanical Engineering Quality Control Reading Shop Blueprints Refrigeration ISheet Metal Worker Tool Design Toolmaking RADIO, TELEVISION Industrial Electronics Practical Radio IV Enging Practical Radio TV Enging Practical Radio TV Enging Practical Radio TV Enging Practical Radio TV Enging Tool Practical Radio TV Enging Practical Radio TV Engi	☐ Marine Engineering ☐ Ocean Mavigation ☐ Professional Engineering
Auto-Forine Tune IIn	Petroleum Engineering Plastics Pulp and Paper Making	High School Subjects Mathematics	Radio Operating	Short Story Writing Telephony



How the scientific world shares in fruits of the telephone art

In their work to improve telephony the scientists and engineers of Bell Telephone Laboratories make important findings in many sciences. They thoroughly report these findings in professional journals and magazines. But sometimes, as knowledge accumulates in a vital field, a "treatment in depth" is prepared in book form.

Bell Laboratories authors have written 36 books to date and others are in preparation. Many have become classics in the Laboratories' primary field of communications. Many have become standard works of wide application because they provide a fundamental guide for technologies in other fields. For example, the design of automatic switching systems is of primary importance in computers; statistical quality control provides the indispensable basis for economical manufacture. Through their books these scientists and

engineers and the Laboratories attempt to repay benefits they receive from the published works of others.

The pictures on the opposite page show some Bell Laboratories authors of technical books. A complete listing of titles may be obtained by sending in this coupon.

Publication Department	Dont 20
	, pehr. 30
BELL TELEPHO	ONE LABORATORIES
63 West Street, New Y	ork 14, N. Y.
	d me a listing of titles, authors and pub- by Bell Telephone Laboratories authors
lame	
treet	*************
itv	State
1	63 West Street, New Y entlemen: Please send shers of books written lame



BELL TELEPHONE LABORATORIES

World center of communications research and development

... the authors

Most of the books written by Laboratories authors are published by D. Van Nostrand Company. Other publishers include John Wiley & Sons and McGraw-Hill. Subjects include speech and hearing, mathematics, transmission and switching circuits, networks and wave filters, quality control transducers, servomechanisms, quartz crystals, capacitors, visible speech, earth conduction, radar, electron beams, microwaves, waveguides, antennas, traveling-wave tubes, semiconductors, ferromagnetism.



Harold S. Black, B.S. in E.E., Worcester Polytechnic Inst., author of "Modulation Theory."



John R. Pierce, Ph.D., California Inst. of Tech., author of "Traveling-Wave Tubes."



Richard M. Bozorth, Ph.D., California Inst. of Tech., author of "Ferromagnetism."



W. Thornton Read, M.S., Brown University, author of "Dislocations in Crystals."



Hendrik W. Bode, Ph.D., Columbia University, author of "Network Analysis and Feedback Amplifier Design."



Walter A. Shewhart, Ph.D., University of California, author of "Economic Control of Quality of Manufactured Product."

Carl & Jerry (Continued from page 12)

tube sounds accompanied by various clicks, pops, and scratching static sounds.

"Listen especially hard for a second or so right after a lightning flash," Jerry instructed. "That's when the whistler should be arriving back from its round trip to the southern hemisphere."

As he finished speaking, there was a brilliant flash of light followed by a moment or so of silence; then, just before the boom of thunder, a faint eerie sound came from the tape recorder speaker like a sigh of air escaping from a bicycle tire.

"Hey!" Jerry said excitedly, "that was

one! That was a whistler!"

"Yeah," Carl agreed dubiously, "I guess it was; but it certainly sounded pooped. Let's try turning the loop a bit and see if we can't get more moxie into the next one."

Jerry loosened the strings that held the loop in position and slowly rotated it. As he did so, there came from the speaker, along with the crackling and popping of static, the sound of a human voice. It was a thin, weak, and high-pitched voice, but it was definitely human and feminine.

"Come you back! Come you back! Come you back!" it was begging.

"Holy cow!" Carl gasped in awe, "Whistler's mother!"

"Shut up and listen!" Jerry commanded. But the voice was gone. In its place, the boys now heard faint and outlandish music. Neither Carl nor Jerry could recognize a familiar instrument in the cacophony of clanging sound, although it did have a definite rhythm and a sort of wild beauty. Suddenly this, too, terminated in the middle of a bar, and nothing more was heard except the crackle of static. Even the thunderstorm had passed over, taking with it the likelihood of hearing any more whistlers.

WHAT do you make of it?" Jerry demanded as he switched off the tape recorder.

"Don't look at me," Carl said. "It's your whistler-listener. But I don't mind telling you that the whole thing sounds mighty, mighty spooky to me."

"Take your finger off the panic button!"
Jerry commanded impatiently. "This
thing's got to have a sensible, logical explanation, even though I'll admit I never
heard any music like that before."

"What could be happening?"

"That's what I'm trying to figure. This very sensitive setup would respond to any faint magnetic field producing signals within the range of the audio amplifier—which in this case is from about 800 to 14,000

There are reasons . .

WHY THE DYNAKIT SOUNDS BEST!

1 New High Stability Circuit

Superior transient response with greater clarity and definition. Designed for all speaker loads including electrastatic.

2. Pre-Assembled Printed Circuit

Assures fool-proof assembly in less than 3 hours and guarantees faithful reproduction of performance specifications.

3. Superior Components Featuring the A-430 Dynaco Transformer

And of course the following minimum specifications that can be exceeded by any home constructor.

Power Output: 50 watts continuous rating, 100 watts peak. Distortion: under 1% at 50 watts, less than 1% harmonic distortion at any frequency 20 cps to 20 kc within 1 db of maximum. Response: Plus or minus .5 db 6 cps to 60 kc. Plus or minus .1 db 20 cps to 20 kc. Square Wave Response: Essentially undistorted 20 cps to 20 kc. Sensitivity: 1.5 volts in for 50 watts out. Damping Factor: 15. Output Impedances: 8 and 16 ohms. Tubes: 6CA7/EL-34 (2) (6550's can also be used) 6 AN8, 5U4GB. Size: 9" x 9" x 6¾" high.



(Complete including protective cover and all component parts)

Mark II \$69.75 Slightly higher

NEW! DYNA BIASET now included in all Dynakits. Simplifies bias adjustment and assures optimum operating conditions.

Available through leading Audio and Electronic Parts Distributors

Dyna Co., Dept. PE, 5142 Master St., Phila, 31, Pa.

Carl & Jerry (Continued from page 15)

cycles. But what kind of apparatus would produce a field that could be intercepted at some distance?"

"Have we anything else to go on?" Carl questioned.

"Well, I guess the directional characteristics of this very low frequency loop are the same as those used on higher radio frequencies; that is, the null points are on a line perpendicular to its plane while maximum reception is had from points in the plane of the loop. When the loop was parallel to the street, we didn't hear the strange sounds; but when I turned it at right angles to the street, they came in. That would seem to indicate that the mysterious signals are coming from in front or in back of the house."

"Yeah, but how far in front or back?"

"I might know you'd run me out of answers," Jerry admitted with a sigh. He switched the tape recorder back on and, as the tubes warmed up, a hot rock-androll number came faintly but clearly from the speaker.

"If that's Mars, Elvis has already landed!" Carl said. "Let's see if we can run this down while it's still going on. I'll go back across the alley and keep listening for that cool tune. You go across the street and do the same thing. If either of us finds something, he can let out a yelp."


FORTUNATELY the rain had stopped, and the two boys skipped up the outside basement steps and went in opposite directions. Carl didn't hear the music as he went out the back gate and looked up and down the deserted alley, but he did notice a light in the large cement-block garage just across the alley from Jerry's place. Without the least hesitation, he walked over to where he could see through a small window and took a long, astonished look. Then he turned around and motioned violently for Jerry, who was standing across the street, to join him.

Soon the two boys were standing shoulder to shoulder, peering through the window into the large room of the garage. In the middle of the floor, a boy of about their own age was dancing wildly about. Going round and round over in the corner was a record player feeding into what looked like a p etty husky audio amplifier; yet the two boys outside could not hear a bit of music although they could plainly hear the boy's shoes scuffing on the cement floor. The youthful dancer was wearing a pair of earphones different from any Carl and Jerry had ever seen. A shiny metal band came

(Continued on page 20)

Always say you saw it in-POPULAR ELECTRONICS

RCA offers you the finest training at home in Radio-TV electronics, TV servicing. Color TV



SEND FOR THI



RCA INSTITUTES, INC.

A SERVICE OF RADIO CORPORATION of AMERICA 350 WEST FOURTH STREET, NEW YORK 14, N.Y.

In Can 5001 Co

ad	a —	RCA	Victo	r Compan	y, Ltd.,
ŧе	de	Liesse	Rd.,	Montreal	9, Que.

The instruction you receive and equipment you get (and keep) will start you on your way. Payas-you-learn. You pay for only one study group at a time. This 52 page book contains complete information on Home Study Courses for the beginner and the advanced student.

RCA Institutes, Inc., Home Study PE-37 350 West Fourth Street New York 14, N. Y. Without obligation, send me FREE CATALOG on Home Study Courses in Radio, Television and Color TV. No salesman will call.	PRICEPOSE ROME AN R. A. P. LOI
Name Please Print	
Address	
CityZone State	

April, 1957

Why People Like GENIAC

". . . beautiful simplicity . . . good graded instructions."

TECHNICIAN

"I am very happy to say I have derived many hours of entertainment as well as education from this instrument."

ELECTRONICS AMATEUR

"I have purchased your kit and have become greatly interested in electrical brains. I want to thank you for the infinite amount of knowledge contained in this moderately priced kit."

W. P., Cleveland, Ohio

EXPERIMENTER

"I am enjoying the 'GENIAC' kit and have been trying to design new circuits in my spare time."
L. S., Fontana, Wisconsin

HOME STUDENT

"You have an ingenious design of beautiful simplicity accompanied by good graded instruc-

A. S., Cleveland, Ohio



"...our son has found ... enjoyment and knowledge."



"I am very delighted with my kit and we boys here at the dormitory at York College who are planning to become engineers are having a very interesting time assembling the various machines."

B. B., York, Nebraska

"Our son has found considerable enjoyment and knowledge working with this kit."

Mrs. S. S., Havertown, Pa.

"My son has enjoyed your GENIAC and I feel that this kit is an ideal arrangement for giv-ing anybody the basic ideas for the principles of computers.

P. M., Electrical Engineer and Instructor,

COLLEGE STUDENT

HIGH SCHOOL STUDENT

FATHER AND SON TEAM

... you have a fine teaching instrument."

INTERNATIONAL EDUCATOR

"We believe GENIAC will serve a useful purpose as a training aid in our ICA technical assistance mission with the Turkish Ministry of Education in the field of technical education.

W. V., Program Chief

ELECTRICAL ENGINEER

"I am a former electrical engineer (now a physician) and I was delighted to read apparatus is put together. I think you have a fine teaching instrument."

J. M., Baltimore, Md.

MATH DEPARTMENT HEAD

"I am interested in your 'GENIAU' kit both for my own school and for possible wider use in the city."

W. M., Chairman of Math Dept.,
Brooklyn, N. Y. I am interested in your 'GENIAC' kit



Advanced Courses in Computer Operation

DIGITAL COMPUTER COURSE

Shows how to set up and build computers and experiment with pulses, gates, storage, add, subtract, multiply, design circuits. Manuals, wiring diagrams and texts provide a complete introduction to theory and Course C-2....\$28.00

ANALOG COMPUTER


Lists sources of materials parts, theory and practical instructions plus wiring dia-grams and schematics for adding, multiplying, integrating and differentiating; gives practice in calculating scale factors, choice of time scales, machine equations and block diagrams \$28.00 Course C-3


ELECTRONIC MEMORY COURSE

The course contains instructions for building relay memories, magnetic core memories and tube storage memories, with detailed descriptions of methods of storing information and automatically giving instructions to electronic devices. Suitable for all levels—particularly designed for people who have some knowledge of electronics. Including \$28.00 Texts: Course C-1....

ALL THREE COURSES TOGETHER \$75.00, SAVING OF \$9.00

New! A MACHINE THAT COMPOSES MUSIC





Actual tune composed on GENIAC

COMPUTES, "REASONS" PLAYS GAMES

BUILD IT YOURSELF in a few hours!

Yes, you build any one of 33 exciting electric brain machines in just a few hours by following the clear-cut, step-by-step directions given in a thrilling booklet! No soldering required . . no wiring beyond your skill! GENIAC is a genuine brain machine—not a toy. The only logic machine kit that not only adds, subtracts, etc., but presents the basic ideas of cybernetics, Boolean algebra, symbolic logic, automation, etc. So simple to construct that even a twelve-year-old can make a machine that will fascinate people with advanced scientific training! With the special circuitry of GENIAC, the Electric Brain Construction kit, you can compose tunes automatically. These new circuits were never applied before:

OVER 400 COMPONENTS AND PARTS. Circuits operate on one flashlight battery, and the use of ingeniously designed parts makes building circuits one of the most fascinating things you've ever done! You set up problems in a variety of fields—and get your answers quicker than you can set them up! Play games with the machine—nim, tic-tac-toe, etc.—and pit your brain against its logic! Solves puzzles in a few seconds that would take you hours without the aid of the machine. You actually see how computing and problem-solving is analyzed with algebraic solutions transferred directly into circuit diagrams.

YOUR COST FOR GENIAC KIT: only \$19.95 postpaid. The 1957 Model GENIAC KIT contains: (1) a complete 200-page text, "Minds and Machines"—a basic introduction to computers. (2) "How to Construct Electrical Brains At Home"—a fully illustrated text book on basic computer design theory and circuits with specific instructions for building circuits. (3) Wiring Diagram Manual. A special booklet with full scale diagrams that you can tear out and place on your work bench for easy assembly. (4) Beginners' Manual. Starting from scratch, the manual adds extra experiments, thoroughly tested using GENIAC components to teach the basic symbols of electric circuits. (5) Over 400 components and parts. 400 components and parts.

So-mail the coupon for your GENIAC today! Your money back if not delighted!

Some Firms and Institutions that have ordered GENIAC:

Allis-Chalmers Remington-Rand International Business Machines Wheeldex Mfg. Co. Manuel Missionary College

Walter V. Clarke Associates Barnard College Westinghouse Electric **Phillips** Laboratories

General Insurance Co. of America Lafayette Radio Rohr Aircraft Co. Albert Einstein Medical College Naval Research Laboratories

Los Angeles Public Schools Kansas State University Duke University Coral Gables Bell Telephone Laboratories

K1-Only

(Add \$1.00 W. of Miss. \$2.00 Outside U. S.)

JP TO DATE? Is your knowledge of these new technical fields rusty? Perhaps yo had time to study them but need to now. Write for free informatio our new, modern, low-cost course. Work at your own speed at home, those that interest you.	n about Check
---	------------------

	UPIUVAIE			ar your own speed ar nome. Oneck
		those that interest		Acoustics Hi-Fi P4
	PHYSICS	☐ Television P3/		Nuclear Physics P5
	High School Physics	Radio P3B		Analog Computer C3
	Part I—PIA Part 2—PIB	Radar—Theor	etical P3CI	Digital Computer C2
	College Physics	Radar—Pract	ical P3C2	Memory Storage CI
	Part I—P2A	Musical Instr	uments P3D	Construction of Robots PS7
	Part 2—P28			DEVOLUCIOEV
	MATHEMATICS	CHEMISTRY	BIOLOGY	PSYCHOLOGY
	☐ Trigonometry	High School	☐ High School	Normal PSI
		College	Human Biology	Child PS2 Abnormal PS3
	Algebra	Analytic	Zoology	Mental Hygiene PS4
	Solid Geometry	Qualitative Quantitative		Aptitude Test PS5
	Calculus	Organic	□ Botany	Rapid Reading PS6
	☐ Statistics ☐	Physical	□ Genetics	Construction of Robots PS7
	Please send me GENIAC	V:1 \$10 05 [Add \$1	on West of Mississin	pi or \$2.00 Outside U. S.)
-	OLIVED CARRIELD C	O Dont PE-4	7 31 Broady	vay, New Haven, Conn.
	OLIVER GARFIELD	.O., Dept. 1 L-4	, Si biodan	ay, item management
			Age Occupat	tion
	Name			
	City		ZoneState	
	O			

April, 1957



SAVE MORE! SERVICE BETTER! EXIC TEST EQUIPMENT

extra features ... • PRECISION CONSTRUCTION
• ADVANCE DESIGNS • LOWEST PRICES

NEW! Model 905-6A Battery Eliminator, Charger & Vibrator Checker

This combination housed in single sloping metal case, is a MUST for auto radio service. Features continuously variable voltage output. . . automatic overload relayself resetting . . in either 6 or 12 volt operation . . . checks all 6 and 12 volt vibrators.

Model 905-6A (Comb.)



model 300-04 (Guillo.) ...

.\$67.90 Wired \$44.90 Kit Form

Model 905 Battery Eliminator and Charger (only)

\$37.50 Wired \$28.90 Kit Form

NEW! Model 906 Vibrator Checker

Compact metal case unit. Checks both interrupter and self-re-ctifier type for proper starting point, as well as quality of operation. Reads condition of vibrator on "Bad-Good" scale of plastic front meter. Checks both 6 and 12 volt vibrators.



Used with any battery eliminator, such as Model 905.

Model 906\$31.80 Wired \$17.05 Kit Form

NEW! Model 210 Transistor Checker

Checks all PNP and NPN Transistors. Measures gain in 3 ranges. Measures leakage on 2 color "Poor-Good" scale. Supplied complete with batteries. Checks diodes.

Model 210 \$10.95 Wired \$7.95 Kit Form



Yes,	tell	me	more,	send	me-FREE-a	detailed	catalog
of th	e co	mp!e	ete EM	C line			

NAME______STREET



Electronic Measurements Corp. 625 B'way • New York 12, N. Y. Ex. Dept. 370 B'way, N. Y. 13

Carl & Jerry (Continued from page 16)

down from each hearing-aid type of earpiece and joined in a "V" beneath the boy's chin; at no point was any cord attached to the phones.

"We've gone deaf; that guy has flipped; or he has something we ought to know

about," Carl whispered hoarsely.

"Let's find out which it is," Jerry suggested, starting toward the garage door.

THEY HAD TO KNOCK several times before the boy inside heard them and opened the door. He had removed the strange earphones and was holding them in his hand, smiling at his visitors in a friendly but questioning manner.

"My name is Jerry Bishop, and this is my friend, Carl Anderson," Jerry explained as he held out his hand. "We live right across the alley. I guess you folks just moved in last week. Carl and I thought we'd like to

get acquainted."

"Fine!" the boy said, shaking hands with both and waving them inside. "My name is Bob Mallon. I've already heard about you two and have been wanting to meet you. From what the kids at school say, you boys know all there is to know about electricity. I'm interested in electronics, too, but I don't know much about it. Just now I was playing with these wireless earphones I got for a birthday present."

"Wireless earphones?" Carl questioned.

"How do they work?"

"See that loop of copper wire running clear around the room about five feet from the floor?" Bob asked. "The output of the twenty-watt amplifier over there feeds directly into that loop. Magnetic flux from the loop is induced into the laminated high-permeability pole pieces that form the V-shaped band of these earphones. The induced magnetism drives special magnetic-type earphones at the top of the 'V.' Here, take a listen for yourself," he said, extending the phones to Carl.

Carl put them on and instantly began to sway to the music coming from the spinning record. He found he could walk anywhere in the room and still hear the music.

"Hey! That's all right!" he exclaimed, handing the earphones to Jerry to try. "Where can I get some dope on those?"

"Let's see," Bob said as he picked up a cardboard carton; "they're distributed by the Fenton Company, 15 Moore Street, New York 4, N. Y."

"POB," Jerry said with a shamefaced grin as he handed back the earphones, "they say honest confession is good for the soul; so I want to tell you how Carl

Here's the EASY WAY to get ALL the Facts on Electro-Voice "do-it-yourself" Hi-Fi

Now, you can have the very best in hi-fi without spending a small fortune . . . the Electro-Voice doit-yourself Way! You don't have to be an electronic genius, either. It's easy with the lucid, step-bystep E-V instructions.

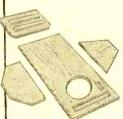
ELECTRO-VOICE ® ELECTRO-VOICE, INC.
BUCHANAN. MICHIGAN

Canada: E-V of Canada, Ltd., 73 Crockford Boulevard, Scarborough, Ontario. Export: 13 East 40th Street, New York 16, U. S. A. Cables: ARLAB

Send me all the facts about...



The Electro-Voice Aristocrat Folded-Horn Corner Enclosure, ONE of four outstanding E-V speaker enclosures, finished and assembled. All you do is install speakers. \$44 and up.



The Electro-Voice Do-It-Yourself Enclosure Kits, seven famous E-V speaker enclosures that are easy to assemble, and economical, too. \$26 to \$118.



The Electro-Voice Speaker-Enclosure Construction Books, Each book provides simple, step-by-step details

|--|

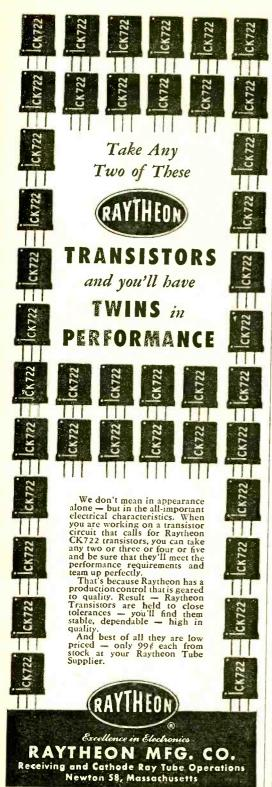


The Electro-Voice Speaker **Building Block Systems** that let me expand from a single speaker to a multiway high-fidelity speaker system in easy, economical steps, as my budget permits. \$34.50 and up.

on how to make one of the seven E-V hi-fi speaker enclosures with materials from any lumber yard or hardware store. \$.75 to \$1.50.	
---	--

Dept. E-74	
Buchanan, Michigan	
NAME,	
ADDRESS	

Just fill out the Coupon, Clip and Mail Today!



Carl & Jerry (Continued from page 20)

and I really happened to drop in on you." He went on to explain their strange experience with the whistler-listener, and when he had finished, Bob laughed until the tears ran down his face.

"I'll bet you really did think you'd tuned in on Mars or something!" he exclaimed, "but I think I can clear up everything. Let me switch the amplifier into a speaker and change records."

He did so, and soon a woman's voice came from the speaker singing *On The Road To Mandalay*. It was unusual enough to hear a woman singing a song that usually is delivered in a rich masculine baritone, but when she came to the line, "Come you back, you British soldier," a defective groove in the record made her repeat, "Come you back, come you back, come you back, until Bob lifted the needle.

"And now for the out-of-this-world music," he announced with a broad grin, lowering the needle on another record. Instantly the weird music the boys had heard filled the room. It sounded much different now without the low-frequency filter taking out the lows as it had done on their whistler detecting arrangement—not nearly so spooky.

"That's a record of a novelty band on an island down in the Caribbean," Bob said. "Most of the instruments are made up of empty steel drums; so it's no wonder you didn't recognize any of them."

"Well, that certainly clears up the mystery," Jerry remarked. "This arrangement of yours puts out a strong enough field to be heard on our very sensitive arrangement over in the basement. By the way, Bob, wouldn't you like to come over and let Carl and me show you our lab? It may not look like much, but we're pretty proud of it, and we have a lot of fun there."

"I most certainly would," Bob answered promptly as he switched off the amplifier. "After all, you are my DX!"



Always say you saw it in-POPULAR ELECTRONICS



FIND OUT

what the FCC license means

Your FCC license is recognized by employers as proof of your technical ability

FIND OUT

how the FCC license helps you get a

better job or increase your pay on your present job

When Jim enrolled, he was a tempo-When Jim enrolled, he was a temporary employee of the City of Tacoma, Washington. He was helping wire and install an interoffice phone system. In the space of 14 months, he completed the Master Course and received his first class license. He is now installing and maintaining mobile and microwave equipment. James S. Glen, Jr., 2920 Knob Hill Rd., Tacoma, Wash.

"I am pleased to inform you that I recently secured a position as Test Engineer with Melpar, Inc. (Subsidiary of Westinghouse). A substantial salary increase was involved. My Cleveland Institute training played a major role in qualifying me for this position." Boyd Daugherty, 105 Goodwin Ct., Apt. C., Falls Church, Ya.

TODAY You'll Be Glad You Did

MAIL

COUPON

Accredited by National Home Study Council

how to get your FIND OUT

FCC license in a minimum of time

John H. Johnson, Boise City, Okla. Prentice Harrison, Lewes, Del. Thomas J. Bingham, Finley, N. Dak. William F. Masterson, Key West,

License 1st Class 20 weeks 27 weeks 9 weeks 1st Class 2nd Class

2nd Class 24 weeks

FIND OUT

how we guarantee your FCC license

WE GUARANTEE to train and coach you at home until you pass the all-important FCC examination . . . If you fail to pass after completing our course, we will continue your training without additional cost until you successfully obtain your commercial license.

FIND OUT

"how employers make job offers like this to our graduates every month

WEST COAST MANUFACTURER: "We are currently in need of men with electronics fraining or experience in radar maintenance. We would appreciate your referral of interested persons to us.

CLEVELAND INSTITUTE OF RADIO ELECTRONICS 4900 Euclid Bldg. Cleveland 3, Ohio Desk PE-24

Cleveland Institute of Radio Electronics Desk PE-24, 4900 Euclid Ave., Cleveland 3, Ohio

Please send Free Booklets prepared to help me get ahead in Electronics. I have had training or experience in Electronics as indicated below:

- Military
- Radio-TV Servicing
- Manufacturing
- Amateur Radio
- In what kind of work are you now engaged?

☐ Broadcasting

☐ Home Experimenting

Telephone Company Other_

In what branch of Electronics are you inter-

Name

Address

Zone State_ Special Tuition Rates to Members of Armed Forces

April, 1957

1



Birds of a feather flock together, And so will pigs and swine;



Rats and mice
will have their choice,
And so will I
have mine.

My choice is Norelco,
Speakers, of course,
The reason I'm honored
to tell;
Few other speakers are

quite as true, Or will please you half as well.

Norelco *FRS. Speakers are available in 5", 8" or 12" sizes in standard impedances. Priced from \$6.75 to \$59.98. Blueprints are available for the do-it-yourself enclosure builder. Norelco Enclosures are available in three sizes, priced from \$33.75 to \$119.95.

ADD TO ... and improve any sound system with.

sound system with Norelco®

*FULL RESPONSE SPEAKERS

*FULL RESPONSE SPEAKER Write today to Dept. N4 for brochure and prices of these unique speakers.



NORTH AMERICAN PHILIPS CO., INC. 100 E. 42nd Street New York 17, N.Y.

FROM OUR READERS

NOM OUR READERS

New Use for the "Soft Touch"

■ I used the Touch-o-Matic control circuit (September, 1956, page 39) as a lock on my workshop door. I hooked the door knob to one terminal as a contact plate and the other wire to a small nail hidden on the door surface. When I touch the knob and the hidden nail, a magnetic door lock opens the door.

NEIL CARBONE Hollis, Queens, N. Y.

More Definition in Parts Lists

■ I have noticed that in almost every issue you publish construction articles containing pre-manufactured circuits. I often see printed circuits used in amplifiers (for example, in the December, 1956 issue, page 55).

As yet, these components are not available in England. For the benefit of your overseas readers, would it be possible to include in future issues complete interpretations of these special components?

L. Wells London, England

We admit that using such "specialized" components may be a hardship, but at the same time feel justified in doing so since the circuits in our articles make use of the parts called for. Substitution of components may upset operation to such an extent that a circuit might become inoperative—at least for the novice experimenter. Many American companies are willing to supply information on these components and we suggest that they be contacted directly for such information.

Helping Hams Obtain Licenses

■ I would like to report that since my name appeared under "Help Offered" in your November Transmitting Tower, two boys have passed their Novice exams and should have their licenses by the time this letter is printed.

NATHAN J. SCHULMAN Brooklyn, N. Y.

Flattery—But We Love It!

■ Enjoy your inexpensive and useful equipment for the workshop, lab, etc. Hope to see many more construction articles and other material that I would not ordinarily come into contact with. I regard your magazine as informative, enjoyable, and educational.

CLIFFORD L. THORNTON, JR. Savannah, Ga.

■ I think a kit builder should be able to answer four questions before he starts building the kit. They include: (1) Is the kit sufficiently experimental so that he can have fun by changing parts? (2) When finished, is it going to be utilitarian? (3) Are the parts easily obtainable? (4) Can the builder understand how it works?

It is quite a job for you to cover every one

(Continued on page 28)

Always say you saw it in-POPULAR ELECTRONICS



CENTRAL TECHNICAL INSTITUTE PREPARES YOU QUICKLY FOR AN AIRLINE CAREER!

YOU QUICKLY FOR AN AIRLINE CAREER!

In today's jet age, electronic communications and navigational aids are the vital nerve system of the world's fast-growing airlines. Demand for skilled young specialists who can operate and maintain complex radio-radarelectronic equipment greatly exceeds the supply! Positions include air/ground radio operators, installation and maintenance, airborne radar installation and maintenance, electronic technicians, etc.

The Airline Training Division of Central Technical Institute, world's leading and largest airline personnel school, can train you quickly to take advantage of this unusual career opportunity. Many fine non-technical airline jobs are also open to Central graduates. Free nation-wide placement service

PREPARE THROUGH HOME STUDY OR RESIDENT TRAINING

Whether you choose Central's home study course (with 9 kits of equipment) or resident training at our Kansas City School, you'll receive thorough, up-to-date, nationally-recognized training to qualify you for a rewarding career. Over 14,000 graduates placed with all major U. S. airlines since 1937—your assurance that Central training is effective, practical and profitable. Central's airline instruction is formulated under the guidance of an Alrlimes Advisory Board composed of representatives from 19 major airlimes. Preliminary training need not from 19 major airlines. Preliminary training need not



CENTRAL ALSC OFFERS COMPLETE TEAINING IN TELEVISION AND **ELECTROMICS**

ENGINEERING TECHNOLOGY

Ge full information on Central's home study and resident courses and resident courses which have qualified nousands for well-maring careers in Radio & Felevision Stations—Radio-TV repair—Fleet

nics Manufacturers Guided Missiles tranics Automation-etc

VETERANS

Central offers courses approved under G. 1. Bill.

MAIL COUPON TODAY FOR FREE INFORMATION

CENTRAL TECHNICAL INSTITUTE

Dept. A-47, 1644 Wyandotte St., Kansas City 8, Missouri Tell me more about your training pragram(s) which I have checked below:


- Airline Communications & Electronics
- Airline Station Agent (non-technical)
- Television and Electronics Engineering Technology

Phone Address_

County___

If Karean vet., give approx- discharge date_______

City_State_



HOBBYISTS... EXPERIMENTERS!

Compiled by the Editors of POPULAR ELECTRONICS

LEARN HOW TO BUILD:

- Your Own AM Hi-Fi Tuner
- Thermistor Fire Alarm
- Electronic Gardening Gadgets
- A Device That Kills TV Commercials
- Electronic Toys
- Geiger Counter
- Transistorized Light Meter
- Your Own Lie Detector
- PLUS DOZENS OF OTHER HANDY, EXCITING ELECTRONIC DEVICES

BUY YOUR COPY OF THE

ELECTRONIC EXPERIMENTER'S HANDBOOK



ON SALE SOON
AT YOUR FAVORITE NEWSSTAND! PRICE: \$1.00

ZIFF-DAVIS PUBLISHING COMPANY, 366 MADISON AVENUE, NEW YORK 17, N. Y.




EARN MORE MONEY...GET INTO

CTRONICS-RADI

Learn ALL 8 PHASES in ONE MODERN HOME-STUDY COURSE

YOU GET ALL THIS NEWEST PRACTICAL EQUIPMENT

- · Parts to build a modern TV set, including all tubes plus a large screen Picture Tube
- · Parts to build a powerful Superhet Receiver, standard broadcast and short wave
- Parts to conduct many experiments and build Continuity Checker, RF Ocillator, TV Circuits, Audio Oscillator, TRF Receiver, Signal Generator
- · A Valuable Professional Multitester



19 BIG KITS YOURS TO KEEP

YOUR NATIONAL SCHOOLS TELERAMA COURSE COVERS ALL 8 PHASES

- TELEVISION, INCLUDING COLOR TV
- RADIO, FM AND AM
- INDUSTRIAL ELECTRONICS SOUND RECORDING AND HI FIDELITY
- 5. PREPARATION FOR FCC LICENSE
- 6. AUTOMATION
- 7. RADAR AND MICRO WAVES
 8. COMMUNICATIONS

YOU ARE NEEDED IN THE TELEVISION-ELECTRONICS-RADIO INDUSTRY!

You can build a secure future for yourself if you get into Electronics NOW! Today's shortage of trained technicians creates tremendous opportunities. National Schools Shop-Method trained technicians are in constant and growing demand for high-pay jobs in Broadcasting and Communications, Electronic Research, Servicing and Repair, and many other branches.

Let National Schools, a Resident Technical School for over 50 years train you for today's unlimited opportunities in electronics! Our Shop Method trains you to be a MASTER-TECHNICIAN. Completely up to date, developed by experienced instructors and engineers, your Telerama Course will teach you all phases of the industry quickly, clearly and correctly. You can master the most modern projects, such as Color TV, printed circuits - even prepare for FCC License without taking a special

course. You can handle sales, servicing, manufacturing, or make good money in your own business. SEND FOR FACTS TODAY!

EARN AS YOU LEARN. Many of our students earn their entire tuition and more in Spare Time jobs we show them how to do while learning.

YOU GET EVERYTHING YOU NEED -Clear, profusely illustrated lessons. shop-tested manuals, modern circuit diagrams, practical job projects - all the valuable equipment shown above

- many other materials and services - consultation privilege with our qualified staff, and Graduate Employment Service. EVERYTHING YOU NEED for outstanding success in Electronics.



YOUR FUTURE ADIO TELEVISION IN RADIO TELEVISION



Fully illustrated "Career" Book in TV-Radio-Electronics. PLUS actual sample lesson—yours at no cost, no obligation. CLIP CDUPON NOW . . MAIL IT TODAY!

NATIONAL SCHOOLS TECHNICAL TRADE TRAINING SINCE 1905 LOS ANGELES 37, CALIFORNIA

GET FAST SERVICE - MAIL NOW TO OFFICE NEAREST YOU!

NATIONAL SCHOOLS, DEPT. R2G-47 4000 S. FIGUEROA ST. LOS ANGELES 37, CALIF. OR 187 N. LA SALLE ST. CHICAGO 1, ILL. Rush free TV-Radio "Opportunity" Book and sample lesson. No salesman will call

ADORESS

STATE ZONE Check if Interested ONLY in Resident School training at Los Angeles, WETERANS: Give date of Discharge.

APPROVED FOR G.1. TRAINING

4000 S. FIGUEROA ST., LOS ANGELES 37, CALIF. 187 N. LA SALLE ST., CHICAGO 1, ILL. IN CANADA: 811 W. HASTINGS ST., VANCOUVER, B. C.

April, 1957



TRANSISTOR MANUAL HAS THE FULL STORY

What they are—How they work—Where they are used

Every ham, hobbyist, technician, dealer needs it. You will find this new Transistor Manual is one of the most handy, easy-to-read, useful books on the subject. It tells you about all kinds of transistors—and how to use them. You are brought fully up to date by one of the world's most experienced manufacturers of transistors and other semiconductor products.

The 60 fact-packed pages, illustrated with diagrams, sketches, and circuits, contain these seven important sections—

Basic Principles of Semiconductors
How Transistors Are Constructed
Transistor Applications
Specifications on G-E Transistors
Registered RETMA Transistor Types
Transistor Circuit Diagrams
Cross Reference Chart for Transistorized Radios

Rush your order for this invaluable transistor book now. Only 50¢. Send coupon, or obtain at your G-E Tube Distributor. Not available in bookstores. General Electric Co., Semiconduc-

tor Products, Electronics Park, Syracuse, N.Y.

	General Electric Company Semiconductor Products Dept., Section S8147 Electronics Park, Syracuse, New York				
	Send me the new General Electric Transistor Manual-50¢ remittance is enclosed.				
	NAME				
ADDRESS					
	CITYSTATE				
	Progress Is Our Most Important Product				
1	CENEDAL OD PLEATOLO				
	GENERAL (STA) ELECTRIC				

Letters

(Continued from page 24)

of these points in your book, but of all the magazines that I have read POPULAR ELECTRONICS comes closer to it than any other. I hope you won't get tired of keeping it up.

Edward S. Janbazian Philadelphia, Pa.

■ Just finished reading your article on "More Solar Battery Experiments" in the January issue. It is one of the best articles I have yet read on putting solar energy to practical use. Let's have some more!

DICK MEDVED Canton, Ohio

■ Just a line to let you know how much I appreciated Elbert Robberson's article on "Getting New Sound from Old Radios." My little Philco table model now has a new lease on life. Let's see more articles on this sort of thing.

ALAN TOMPKINS New Haven, Conn.

■ Hats off to you and Gene Coriell for your swell article entitled "How to Fix Up Old Radios." I am always interested in more of the same.

Can we see diagrams on connecting a phono or preamp to these sets? Most of them have a fairly excellent tone.

M. O. SNYDER Benton City, Wash.

■ On behalf of all the people who like to cut out and save specific articles, I want to thank you for completing many of the February, 1957, issue construction articles in the front of the magazine so that we did not need to cut up the back. I don't know if these articles were arranged this way on purpose, but I hope they were since I feel that an article should have page-to-page continuity if at all possible.

Ken Greenberg Chicago, Ill.

Thank you, gentlemen, for all of your kind remarks. We of the POP'tronics staff hope we will continue to merit such warm approval. Our longrange plans call for a bigger and better magazine which will be in a better position to serve more interests of the electronics experimenters, Novice hams, R/C fans, etc., among our audience.

The Rumble Is Coming!

 As an avid reader of POP'tronics, I have found much reliable hi-fi information. I am now building the presence control detailed in your February, 1957 issue.

I am sure that many of your readers would like to add an efficient noise and rumble filter to their hi-fi systems.

> ALAN F. STEIN Forest Hills, L. I., N. Y.

Thanks, Alan, for the kind remarks. We put Len Feldman to work and he has designed a scratch and rumble filter which is scheduled to appear in our May issue.

Always say you saw it in-POPULAR ELECTRONICS

It's New! Send for this

FREE


booklet today!

see what the rapidly expanding field of

ELECTRONICS

offers you:

- BETTER JOB
- **BETTER PAY**
- PROMOTION
- GREATER SECURITY
- GREATER CONFIDENCE
- BETTER LIVING FOR YOU AND YOUR FAMILY



big step this minute—No

obligation whatsoever!

TAKE A MINUTE TO MAIL THIS COUPON FOR FREE BOOKLET!

CAPITOL RADIO ENGINEERING INSTITUTE ECPD Accredited Technical Institute Curricula. Founded 1927 Dept. 124-D 3224 16th St., N.W., Washington 10, D. C. Please send me your course outline and FREE Illustrated Booklet "Your Future in the New World of Electronics" describing opportunities and CREI home study courses in Practical Electronics	To help us answer your request intelligently, please give the following information: *EMPLOYED BY
Engineering.	TYPE OF PRESENT WORK
CHECK FIELD OF GREATEST INTEREST Practical Radio Electronics Engineering Broadcast Radio Engineering (AM, FM, TV) Practical Television Engineering Practical Aeronautical Electronics Engineering	SCHOOL BACKGROUND
NameAge	ELECTRONICS EXPERIENCE
Street.	IN WHAT BRANCH OF ELECTRONICS ARE YOU MOST INTERESTED?
CityStateState	
Check: Home Study Residence School Korean Veteran	CONTRACTOR AND THE SECOND PROPERTY OF THE SEC

April, 1957



send for this new REK-O-KUT booklet

colorfully illustrates...factually describes...the important advantages of playing your records on a precision turntable!

FREE - SEND COUPON TODAY!

NAME		
ADDRES	S	
CITY	ZONESTATE	_
D.	K-O-KUT COMPANY, INC.	
6	38-01 Queens Blvd., Long Island City 1, N. Y.	E



New

MORROW FALCON

AMATEUR RECEIVER
MOBILE or FIXED STATION



SELECTIVE BANDPASS: Narrow 2.8 KC, Broad 9.2 KC at 6DB down.

SENSITIVITY: 1 microvolt with 14DB signal to noise ratio on 10 meters.

DUAL CONVERSION superhetrodyne receiver eliminates images.

Tunes amateur bands 75, 40, 20, 15, 10 meters. Provision for Broadcast accessory tuner.

YOU CAN HEAR THEM ON A FALCON!
Amateur net \$169.00

(Less power supply and speaker)



MORROW

radio manufacturing co. 2794 Market St. Salem, Ore.

SEE YOUR JOBBER

Always say you saw it in-POPULAR ELECTRONICS



panacea

for Engineers, inventors, radio amateurs, model builders

for controlling toys, model boats, planes, cars, garage doors, electric fences, robot lawn mowers, iron-core politicians

In addition to a variety of rather specialized sensitive relays developed for particular applications, Sigma also makes several "basic" types, among them the five DC sensitive SPDT types shown here. The unenclosed styles (illustrated) allow contact observation, and readjustment or cleaning in case of accident. They are

also available in a variety of sensitivities, coil resistances, mounting styles and enclosures (open frame, dust cover or hermetically sealed; permanent or plug-in connections). One-at-a-time purchases can best be made from Sigma jobbers.

Complete catalog is available on request.



4F-8,000 S

8,000 ohms, wt. — 21/4 oz. Price for one \$6.00. Operates on 1.6 ma., releases on 0.75 ma., withstands 11 ma. continuously without overheating. Silver contacts rated at 2.0 amp. Withstands 10 g vibration while operating. Radio Control Modelers' long-time choice because it is fairly sensitive, highly reliable, easy to mount and adjust. Lately overshadowed by the "26".



5F-8,000 SS

8,000 ohms, wt. — 4¼ oz. Price for one \$9.75. Operates on 0.35 ma., releases on 0.15 ma., withstands 15 ma. continuously without overheating. Palladium contacts rated at 0.25 amp. Too sensitive for applications where vibration will be encountered while operating. Other adjustments give secure contacts under 5, 10 ar 15 g vibration.

Good for condenser time delay circuits and for holding during pulse trains.



41F-2,000 SK

2,000 ohms, wt. — 2½ oz. Price for one \$4.50. Operates on 4.0 ma., no specified release, withstands 22 ma. continuously without overheating. Tungsten contacts rated at 1.0 amp. Keying relay giving clean, bounce-free pulses on

normally open contact circuit at speeds up to 100 pulses per second. Coil should get at least 6 mo. signals from at least 150 volt supply. (Plate circuit, not cathode follower.)



11F-6,000 G

6,000 ohms, wt. — 1 oz. Price for one \$1.70. Operates on 2.9 ma., no specified release, withstands 13 ma. continuously without overheating. Silver contacts rated at 1.0 amp. Withstands 10 g vibration while operating.

Within its ratings, a good combination of high quality and low cost.



26F-8,000 CDS


8,000 ohms, wt. — 2 oz. Price for one \$8.50. Operates on 0.7 ma., releases on 0.4 ma, withstands 11 ma. continuously without overheating. Drop-out is held within 0.1 to 0.2 ma. of pull-on and within above limits. Palladium contacts rated ot 0.5 amp. Withstands 5 g vibration while operating.

Designed especially for use in low power radio control circuits.

SIGMA

SIGMA INSTRUMENTS, INC.

44 Pearl St., So. Braintree, Boston 85, Mass.



"ELECTRONIC METAL LOCATORS" by Harold S. Renne. Published by Howard W. Sams & Co., Inc., 2201 E. 46 St., Indianapolis 5, Ind. Soft cover. 117 pages. \$2.50.

apolis 5, Ind. Soft cover. 117 pages. \$2.50. You may not "strike it rich" but you can have a lot of fun prospecting with a metal locator. Beyond this use, such a device has many important industrial and commercial applications which are explained in the book along with the theory and construction of basic locator types, including details on units that can be built at home.

A chapter on mine detectors deals with locators used by the military. Other units treated include underwater metal locators, and a very unusual device that serves as either Geiger counter or metal locator. The highly informative text is rounded out with an abundance of photos and drawings, an extensive bibliography, and a list of locator

manufacturers for quick, easy reference.

Recommended: as an excellent introduction to the field as well as an up-to-date summary.

Free Literature Roundup

Long-play records made by the microfusion process developed by Emory Cook include special sound, test, jazz, symphonic, binaural, and Calypso material. Write to Cook Laboratories, Inc., 101 Second St., Stamford, Conn., for a catalog.

A six-page bulletin (No. 2057) on panel meters is available from Simpson Electric Co., 5200 West Kinzie St., Chicago 44, Ill.

A specially prepared "Test Card" is being offered by the Duotone Corp., Keyport, N. J. You make impressions on it with your phono stylus, return the card to the company, and receive an analysis of the condition of the stylus. Cards are available at dealers or by writing to Duotone.

In a catalog listing Scott components, there is a non-technical explanation of hi-fi. For your copy, write to H. H. Scott, Inc., Dept. NR 12, 385 Putnam Ave., Cambridge, Mass.

And don't forget our own "Hi-Fi Guide and Yearbook"—see page 34 for details.

INDUSTRIAL ELECTRONIC-AUTOMATION TECHNICIANS Desperately Needed!



Bailey electronic students learn Industrial Television

Never in history has there been such a tremendous demand for Electronic technicians at the servicing, maintenance and assistant Engineering level, in all fields of electronics. Industries, Businesses, large and small are turning to Electronically controlled machinery... AUTOMATION!

Whether it's a Robot airplane, an automobile plant with an integrated line of machines, a Sensing Device, Computing System or Communications—each re-

quire electric power applied through automatically controlled processes. This means there are positions open at all levels and phases for Electronic Technicians.

TOP PAY WUNLIMITED OPPORTUNITY SECURE FUTURE

Let us send you FREE, without obligation, complete details of our Resident Electronic Training Program—originated by Bailey Schools—acclaimed by Electronic Engineers. See how you save time as you learn-by-doing with intensive laboratory work on the most recently developed Electronic equipment, plus classroom required physics, mathematics, etc.

We help you find part time work while in our school—help place you with America's leading companies after graduation. Act now—mail coupon today!

VETERAN APPROVED

Bailey Technical Schools 1626 S. Grand • St. Louis 4, Mo. on specially designed equipment such as this tall levels echnicians.

UNITY

on specially designed equipment such as this panelboard, which is a multiple camera and screen control. The Bailey Electronic course includes outstanding comprehensive program in radio and TV receiver servicing.

M	AIL TODAY	/
Please mail immediat	tely this free booklet v	vithout obligation.
	FREE BOOKLET	
Name		Your Future ELECTRONICS
Address		- 440
City	State	AUTOMATION


ACTUAL SIZ

Model 310

MIGHTY MITE the only complete miniature V-O-M (AC-DC) only \$34.50 net

JUST
BEGINNING
or
an old hand
It's
ESSENTIAL

for everyone who builds or repairs radios, hi-fi, television, inter-com, house-wiring systems, appliances, etc.



The same valuable tool professionals use for:

- current measurements . . . voltage measurements . . . resistance measurements
- checking circuit continuity
- checking for defective components (shorted condensers, open resistors, etc.)
 both before and after installation
- checking for shorts or opens in wiring
 Tells all about everything electrical and electronic—all essential ranges.
 - 20,000 ohms per volt. D.C.
 - 5,000 ohms per volt. A.C.

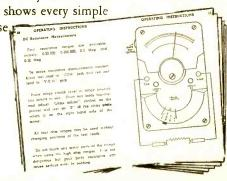
A complete professional tester you won't be afraid to use. This book shows every simple

easy step you need to use



TRIPLETT ELECTRICAL INSTRUMENT CO.

Bluffton, Ohio



Burton browne advertising


BUY THE WORLD'S MOST COMPLETE HI-FI GUIDE

Compiled by the Editors of Popular Electronics

164 PAGES!

Nine Big Chapters on:

- WHY AND HOW HI-FI
- TUNERS
- TAPE AND TAPE RECORDERS
- RECORD PLAYERS AND CHANGERS
- TONE ARMS, CARTRIDGES AND NEEDLES
- PREAMPLIFIERS AND AMPLIFIERS
- LOUDSPEAKERS
- SPEAKER ENCLOSURES
- SAVING MONEY IN HI-FI




Price: 75c



Also included in this new Hi-Fi Guide is a helpful YEARBOOK SECTION covering all the latest trends in high fidelity. This "book within a book" lists the nation's outstanding Hi-Fi records and artists, all FM stations, and contains a complete calendar of 1957 Hi-Fi Shows, plus a directory of Hi-Fi literature available free!

BE SURE TO BUY YOUR COPY!

NOW ON SALE AT ALL NEWSSTANDS AND RADIO PARTS DEALERS!



TRAINING IN THE U.S. AIR FORCE CAN PAY YOU BIG DIVIDENDS

As a man with mechanical ability, you have the opportunity to advance your skill in the U.S. Air Force. As an Airman you will train in the latest techniques of electronics, rocket propulsion, photography, or any one of over 40 career fields—and you earn while you learn! You'll see new places, too, make new friends, and work with men who share your interests. For now and for your future, find out about the dividends the U.S. Air Force can offer you. Mail the coupon now, or see your local Air Force Recruiter.

Go places

<u>faster</u> on the

All-Volunteer Team

-the **U.S.**AIR FORCE

M-57-PE2

PASTE COUPON ON POSTCARD and mail to

Airman Recruiting Information Branch Box 2202, Wright-Patterson AFB, Ohio

Please send more information on my opportunities for enlisting in the U.S. Air Force. I am between the ages of 17-34 and reside in U.S.A. or possessions.

Name	
Address	Age
City	Zone State

Your choice of school is highly important to your career in



INDUSTRIAL ELECTRONICS



RADIO-TELEVISION



ELECTRONICS COMMUNICATIONS

Become an **ELECTRICAL ENGINEER** or an

ENGINEERING TECHNICIAN at

WSOE in Milwaukee

Choose from courses in: ELECTRICAL ENGINEERING

Bachelor of Science degree in 36 months. Communications or Electrical Power option.

ENGINEERING TECHNICIAN

Assoc. in Applied Science degree in 18

Electronics Communications (radio-tv) Electrical Power.

MSOE—located in Milwaukee, one of America's largest industrial centers—is a national leader in electronics instruction—with complete facilities, including the latest laboratory equipment, visual aid theater, amateur radio transmitter—offers 93 subjects in electrical engineering, electronics, radio, television, electrical power, and electricity.

Advisory committee of leading industrialists. Courses approved for veterans. Over 50,000 former students. Excellent placement record.

Previous educational, practical, or military training evaluated for advance credit.

MS-57A



QUARTERS BEGIN OCTOBER, JANUARY, APRIL, JULY

Choose wisely - your future depends on it. Write today!

MILWAUKEE

SCHOOL OF ENGINEERING

Dept. PE-457 1025 N. Milwaukee St. Milwaukee 1, Wisconsin

Send FREE career book	clets.	(Please print)
I am interested in		
	(Name	of course)
Address		
		State
Fligible toe gots adventions	1 honofit. 7	Va. V

NOW...

a 60 Watt high fidelity Amplifier-Preamplifier Kit complete – on one chassis



model 19K...for only \$7995

NOW, for the first time, an integrated high-power amplifier package in kit form for the audio perfectionist—complete with versatile preamplifier in one compact, high-styled unit—at a budget price! Only the most advanced high-fidelity circuitry and the finest available components are used in this superb new Tech-Master Kit, which is unexcelled in performance by any available amplifier system, regardless of price. Undistorted power output is guaranteed to be 60 watts at any frequency from 20 to 20,000 cps. Intermodulation distortion is below 1% at 60 watts and below 0.25% at all ordinary listening levels. Reserve power is great enough to drive without distortion the new wide-range electrostatic loudspeakers. The preamplifier provides compensation for all recording characteristics. Assembly is simple and foolproof—with easy-to-follow written instructions and picture diagrams to guide every step. No filmsy, hard-to-solder printed wiring boards!

- Frequency response flat from 10 to 50,000 cps.
- Direct interstage coupling
- Special 10 lb. output transformer with tapped primary for 'Ultra Linear' connection
- Output matching for 4, 8 or 16-ohm speakers
- Hum level 65 db below rated output through magnetic cartridge input; 72 db below rated output through other inputs
- Variable calibrated pickup load control
- Equalizer positions for RIAA, AES, NAB, Orig. LP, and 78's
- Input Selector switch for Piezo cartridge, Tuner, TV Sound, and Tape
- · Cathode-follower tape recording take off
- Low-distortion feedback type tone controls with concentric control knobs
- Low silhouette cabinet combined with upright tube and transformer positions for optimum ventilation
- Elegantly styled black and gold panel
- Tube Complement: 12AX7 preamp. 12AU7 tone, 6AN8 driver and phase spitter, 2-6550 output, 5U4GB rectifier. Separate selenium rectifier for fixed bias.

7.5
At your local hi-fi dealer, or write:



A PRODUČT OF

TECH-MASTER CORPORATION

75 Front Street, Brooklyn 1, N. Y.

why the Collaro RECORD CHANGER belongs in your High Fidelity System

Minimum Noise and Distortion



Balanced, heavy 4-pole motor... balanced pulley and coupler reduce rumble to an inaudible minimum. Automatic muting switch and R/C network eliminate 'clicks.'

Accurate Speed & Pitch Collaro quality control limits for the RC-4,56 are less than 0.25% rms wow and 0.1% rms flutter measured at 33\% rpm...unmatched by any other record changer.

Jam-Proof

*Collaro safety-clutch prevents damage even if tone-arm is held or moved during change cycle.

Four Speeds

Plays all 78, 45 and 33 % rpm records
...plus new types designed for
16% rpm speed.

Automatic Intermix

Plays 7, 10 and 12-inch records stacked in any order—automatically.

Manual Operation

For playing records individually or for selecting and playing specific bands and parts of a record.

Simple Installation

Prewired power and audio connections eliminate soldering. Pre-cut mounting board available.

...Plus

April, 1957

- * Rapid change cycle independent of record speed.
- * Automatic 'shut-off' after last record.
- * Simple, one-knob speed selection.
- ★ Gentle, straight-spindle record handling.
- * Interchangeable, plug-in cartridge shells.
- * Heavy, rim-weighted turntable for flywheel action.
- * Automatic idler-disengage prevents idler flats.



At leading sound dealers, or write dept. XD-18

37

ROCKBAR CORPORATION • 650 Halstead Avenue, Mamaroneck, N. Y.

CATALOG SAVES YOU 50% on your

TEST INSTRUMENT & HI-FI COSTS

50 KITS & WIRED MODELS to choose from!



Home, car, TV, appliance repairs: #540 NEWI REDI-TESTER KIT \$12.95 WIRED \$15.95



VACUUM TUBE VOLTMETER #221 KIT \$25,95 WIRED \$39.95

84 Withers St., Bklyn. 11, N. Y.

Show me HOW TO SAVE 50% on Laboratory Precision test instruments & Hi-Fi. Send FREE catalog & name of neighborhood EICO Distributor.

Occupation. Prices 5% higher on West Coast



W! PEAK-to-PEAK #232 & UNI-PROBE (pot. pend.) KIT \$29.95 WIRED \$49.95



1000 Ohms/Volt MULTIMETER #536 KIT \$12.90

PERFORMANCE-PROVED by TV manufacturers, electronic schools over 100,000 Servicemen. **MILLION** in use today! and OVER



S" PUSH-PULL SCOPE #425 KIT \$44.95 WIRED 579.95 Lowest-priced



NEW! COLOR & BLACK-&-WHITE S-MC TV SCOPE #460 KIT \$79.95 WIRED \$129 50



KIT \$34.95 WIRED \$49.95



#666 NEW! DYNAMIC CONDUCTANCE TUBE & TRANSISTOR TESTER

KIT \$69.95 WIRED SING 95

YOU in ONE evening, but - they LAST LIFETIME!



#HF20

Ultra-Linear HIGH FIDELITY AMPLIFIER WIRED \$79.95



NEW! HIGH FIDELITY

PREAMPLIFIER #HF61 KIT \$24.95 WIRED \$37.95 with Power Supply:

WIRED \$44.95 KIT \$29.95



KIT \$72.95

Ultra Linear HIGH FIDELITY POWER AMPLIFIED #HF60 with ACRO TO-330 OUTPUT XFMR WIRED \$99.95

AN.WATE

COMPLETE with FACTORY-BUILT CABINET-2-WAY HI-FI SPEAKER SYSTEM #HFS1 \$39.05



LATEST engineering • **FINEST EASY** instructions components

NEW! RF-AF SIGNAL GENERATOR #324

KIT \$26.95

KIT \$49.95



TV-FM SWEEP GENERATOR #360

WIRED \$49.95



MULTI-SIGNAL TRACER #145 WIRED \$28.95



1000 Ohms/Volt MULTIMETER (41/2" METER) KIT \$16.90 WIRED \$23.50

EXCLUSIVE 5-WAY GUARANTEE on components, instructions, LIFETIME service and calibration! performance — and



6V & 12V BATTERY ELIMINATOR & CHARGER

KIT \$29.95 WIRED \$38,95



R-C BRIDGE & R-C-L COMPARATOR #9508 KIT \$19.95 WIRED \$29.95



Test radio, hearing ald flashlight, photo-flash, electronic equipment batteries:

BATTERY TESTER #584

KIT \$9.95 WIRED \$12.95




Box #1100 KIT \$5.95 WIRED \$9.95



RETMA Cap. Sub. Box #1120

KIT \$5.95 WIRED \$9.95



ELECTRONIC

Weapon of Tomorrow's Tyrant

66 O AS I SAY—or else!" That's the message of every aggressive weapon. A gun aimed at a man says: "Change your mind, or I'll change it for you."

Yet armed force may soon be obsolete as a method of "persuasion." Electronics now forecasts new ways for literally "changing minds"-getting "cooperation" from people

who don't agree.

Electronic pulses beamed into the brain may render human beings completely submissive. Commands for everything you do, for every thought, and even your feelings (if you are allowed to have any) would be piped into you through a small radio receiver fitted to your skull. A new science, called biocontrol, combining recent advances in medicine and electronics, now holds the prospect of turning men into radio-controlled zombies.

POPULAR ELECTRONICS among the first to follow this development to its likely conclusion: the mass enslavement of entire nations.

Past Tyranny. From the sharpened stone to the hydrogen bomb, the means of ruling men against their will have been

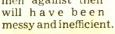
Unwilling slaves, bitter and sullen, always waste too much energy resenting their masters. Occasionally, this energy boils up into rebellion. Such high friction in the gears of a social system wears down the mechanism of the state. Besides, the people most likely to rebel are those with spunk and imagination. Consequently, they are the ones who are killed or locked up. Government ruling without consent of the governed must therefore always murder its best human assets.

> All this was recently demonstrated in Hungary. The history of despotism, from ancient Egypt to modern Russia, endlessly repeats this pattern. Death and hunger are the strong allies of dictators-often strong enough

to squelch freedom. But for ruler and nation alike, the end result is always ruin.

Future Tyranny. In electronic biocontrol, future

tyrants may find a tool more efficient than brute force. The electronic skull device could simply cancel the wish for freedom. Bereft of the will to protest what is hap-



pening to him, a man turns into a robot. This makes him matchlessly efficient for routine work. Moreover, it simplifies all those problems of human organization involving persuasion and politics. Whole nations could become obedient herds. They could even be made to think they were happy.

Of course, individual thinking, imagination, knowledge, and love—in other words, "being human" in the usual sense—would then be restricted to a select minority. Perhaps the state would grant special permission to a favored few to have ideas and feelings of their own. This privileged group would probably act as "executives" and operate the transmitters controlling other people's brains. Unless these "executives" fight among themselves, a despotism based on such electronic thought control might work smoothly, efficiently, and without the danger of rebellion that troubles our present-day tyrants.

Brain Electronics. The roots of biocontrol reach back to the 18th century when the Italian experimenters Galvani and Volta first found that electricity could make a muscle twitch. About 100 years later, in 1871, a pair of German army doctors walked around the battlefield looking for "openminded" fresh corpses whose skulls had been shot off. Applying electric currents to the exposed brains, they discovered that the dead men moved. They also found that a slight electric shock to certain brain areas produced corresponding predictable movements of the dead body. From this they concluded that the nervous system worked essentially through electric currents. Lacking ways to amplify weak currents, research was first confined to the stronger nerve impulses occurring in the muscles.

After the invention of the electronic am-



plifier and the oscilloscope, Hans Berger, a German psychiatrist, inserted silver wires under the scalps of his patients to tap the electric signals given off by their brains. Watching the amplified currents on the oscilloscope, he was the first to analyze the so-called brain waves of living persons.

Others soon joined Berger in this new field of research. Pooling their results, they pieced together a kind of electrical map of the human brain, which told roughly what kind of brain wave signified what kind of brain action. The wave patterns obtained were called "electroencephalograms" or just "EEG" for short. Such measurements are now a standard hospital routine in diagnosing brain tumors, epilepsy, or other nervous ailments.

The EEG and Us. Brain wave research took a sudden and ominous turn last year when Curtiss R. Shafer, an electronic engineer, made a simple suggestion: instead of analyzing the currents coming out of the brain, EEG specialists might feed certain wave patterns into the brain. Instead of observing human behavior, they might then be able to induce and control it. People presumably would think, feel and act as if in a kind of radio-controlled hypnosis.

"Elementary forms of biocontrol have already been demonstrated," reports Mr. Shafer. "Fluctuating direct current of the required waveform and intensity passed through a man's head . . . changes his sense of balance and he leans to one side because, like an unbalanced electronic autopilot, he feels that his vertical reference has shifted, and he is trying to compensate for imaginary error. . . Other experimenters have shown that rats and dogs may be made to feel hungry just after eating, or afraid when they have nothing to fear, simply by applying the corresponding neural currents into the central nervous system of the animal." The same principle holds true when an eyeless man is made to "see" light as an electric current is hooked up to his optic nerve.

The basic surgical technique that would be required for complete biocontrol has already been developed at Tulane University for the treatment of mental patients. In this operation, small holes are drilled through the skull, and silver electrodes are inserted into various sections of the skull. The electrodes cause no discomfort to the subject, no noticeable damage to brain tissue, and no interference with the functioning of the brain except when they are energized. They are normally left in place for several months, and presumably may be left there permanently.

"All of these techniques are crude," ad-

mits Mr. Shafer, "but so were the techniques of television only fifteen years ago," he adds confidently.

Tomorrow? Biocontrol may shape the future after World War III. Since bombs have become atomic, nobody can win a war outright. Whoever is left to pick up the pieces will probably grovel miserably amidst over-all devastation. Under such conditions, dictators are bound to rise, and biocontrol may be their method for enslaving the leftovers of nations. Unlike mere military conquest, which ultimately conquers nothing but the dead in battle, biocontrol would also make the conquest of the living complete and final, "for the controlled subjects would never be permitted to think as individuals."

Before the National Electronics Conference at Chicago, Shafer outlined life in a biocontrolled future: "A few months after birth, a surgeon would equip each child with a socket mounted under the scalp and electrodes reaching selected areas of brain tissue. A year or so later, a miniature radio receiver and antenna would be plugged into the socket. From that time on, the child's sensory perceptions and muscular activity could be either modified or completely controlled by bioelectric signals radiated from state-controlled transmitters."

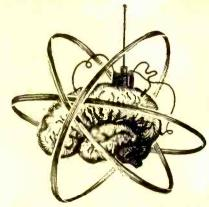
Even without war, from a purely economic angle, biocontrol has its points: "The once-human being, thus controlled, would be the cheapest of machines to create and operate. The cost of building even a simple robot, like the Westinghouse mechanical man, is probably ten times that of bearing and raising a child to the age of sixteen."

Patterns of Power. Who will be the dictators of a biocontrolled future? Who will pick the "program" to be sluiced into people's heads?

Most likely, he will be a criminal madman of the Hitler type. Harvard's eminent Pro-

fessor P. Sorokin noted that it is usually a weak person with criminal traits who feels the need to bully and dominate. Without a normal conscience to check him, such a man winds up either as an outlaw or a chief of

Murderer's mind is probed. The killer of Ruby Ann Payne of Santa Ana, Calif., is shown on facing page as he submits in prison to brain wave recording on electroencephalograph (right) as part of sanity test. Signals are picked up by skull electrodes and then amplified.



Biocontrol poses Frankenstein's old question in new and terrible form: will man be destroyed by the machines he himself invented? To rule his machines rather than be ruled by them, man must first know his own mind and form a clear idea of his purpose as a person.

state. Only in relatively few countries where the government is defined and limited by democratic law, and where people stand up for their rights, can ruthless men be kept out of power. Elsewhere they tend to run the show. Armed with biocontrol, such future authoritarians may try to wipe the very memory of freedom from men's minds.

Depending on your personal beliefs, dictatorship by biocontrol may seem attractive or repugnant to you. It certainly clashes against any democratic notions about freedom of conscience and responsible, voting citizenship. Whatever your attitude, it should be clear in your own mind because, as Norman Corwin put it: "People who don't know what they want get what they don't want."



Navy's New Radar Doubles In Brass

War-born radar has in many applications become a peacetime boon. But as long as the rattling of national sabers echoes through the world, radar must remember and develop the military strain in its ancestry.

The latest seagoing radar, designed by Reeves Instrument Corp. for the U.S.S. Gyatt, the Navy's first guided missile destroyer, does double duty to hurl two-fold terror at the enemy. Within a single system, it combines both gun fire control and missile guidance.

When the approach of an unidentified plane is indicated on the radarscope, certain signals are generated which identify the plane as friend or foe. If the approaching aircraft is identified as an enemy plane, the radar continues tracking the target, and relays necessary information to the missile launching computer for the firing

of the missile being used to shoot down enemy planes. A closely interrelated data system between the radar, the launcher and the missile itself then shoots the missile into the radar beam and the missile is guided by the radar to intercept and destroy its target.

The official Navy photograph below shows the U.S.S. Gyatt with the missile launcher on the rear deck clearly visible.

> The radar mast in front mounts antennas for scanning and navigational radar in addition to the guidance radar. Such radar-guided missiles give even small "sea dogs" a hefty bite.



Army Radar Spots Mortal Mortars

While new shipboard radars sweep the sea, the infantry has also enlisted this versatile electronic fighter. The U.S. Army now has a special-purpose radar to spot the location of enemy mortars, which fire at a high angle to drop sudden death from

an apparently empty sky. The upward-

shooting mortars can aim over obstacles to reach positions protected from direct


Counteracting this weapon, the Army's new compact, trailer-mounted radar (below, left) computes the location of the threatening mortar from the trajectory of its shells. The soldier shown at the instrument panel simply reads off range and azimuth of the enemy emplacement so that defense artillery can destroy it.





42

POPULAR ELECTRONICS



From Stem to Steam ... It's Electronic

By HERBERT REID

It takes "brains" to coax top performance from power systems

COMPUTERS, the hottest items in electronics, are literally getting up steam these days. To analyze the operation of giant steam generating plants, an electronic system has been designed that will do the job in a few hours. Before, it took several weeks and a team of specialists snooping into every nook and cranny of an interlaced system of boilers and pipes.

Now control engineers no longer need to crawl along steam pipes in dark catwalks, fitting their gages onto the hot and hissing valves. They just press a button in a cool, comfortable office and a new type of electronic "scanner" brings in reports on temperature, pressure, and gas composition from all the critical check points. Up to 500 measurements are picked off different locations and fed into electronic processing channels. The data are automatically punched out on tape and the tape readings are then transmitted by teletype to New York City, where the Babcock & Wilcox steam company maintains a large electronic computer. This computer puts the information through an intricate mathematical "mill" which extracts the real meaning of the data. This is flashed back by teletype to the boiler plant for application by engineers and technicians. Steam plants as far flung as Ohio and Pennsylvania latch on to the New York computer for long-distance brainwork.

Encouraged by these results, power




Officials of Goodyear Aircraft Corp. (directly above) are proudly watching their "brain child," a new Power Dispatch Computer, as it goes to work at a generator plant, sluicing thousands of bildwatts to various parts of Ohio according to shifting power demands. At top left, three "hot" engineers are checking combustion in a steam boiler the old-fashioned way by poking at the flames. The new system (at top right) permits instant remote reading of automatically computed results in cool comfort.

plants are going "full steam ahead" with their computer programs, not only for boiler operation, but also for distributing their final product: electric power. The Goodyear Aircraft Corp. has just designed an "Economic Power Dispatch Computer" which instantly figures out the most economical way to feed a network of power (Continued on page 106)

April, 1957

A POP'TRONICS SURVEY

Hi-Fi AMPLIFIER KITS



Photo, Courtesy Eico

Wire your own and save money without sacrificing performance—a rundown of 35 kits now available

F SOMEONE SUGGESTED that you could cruise in a late model Cadillac at about half the cost of a factory-assembled vehicle, you'd think he'd been hitting the bottle. When he further insisted that you could build your deluxe auto with minimum skill and common hand tools, you'd probably reach for the phone to call the men in white suits.

Yet, in hi-fi, an analogous situation ex-



Heathkit A7-E, 7 watts

By NORMAN EISENBERG


Feature Editor

ists: you can construct equipment in the "Cadillac" class by building it from a kit that contains all parts, and whose instructions are so clear that you would have to try hard to go wrong. And building from a kit results in a unit that may cost anywhere from 25 to 100% more in factorybuilt form.


As things stand now, amplifier kits are the most numerous and varied. There are kits for preamplifiers, basic amplifiers, and complete amplifiers. The term "preamplifier" implies, of course, "preamplifier-equalizer-audio control unit," sometimes called the "front end." A "basic amplifier" or "power amplifier" accepts low voltage sig-




Arkay A-12, 10 watts



Grommes LJK, 10 watts




Knight S-753, 10 watts



Eico HF-12, 12 watts



Qual-Kit 2000, 12 watts



Arkay FL-10, 12 watts
POPULAR ELECTRONICS

KITS FOR COMPLETE AMPLIFIERS

Rated Power (watts)	Model	Manufacturer and Address	Price	Est. Constr. Time (hours)	Size (inches)	Weight (lbs.)	Record	Loud- ness Com- pensa- tion	Low		Tape Feed Jack	Aux. A.C. Out- lets	Remarks
7	A7-E	Heath Co. Benton Harbor; Mich.	\$19. 9 5	6-8	11x65/gx53/4	8½	RIAA curve built into preamp	No	1	1	No	0	Available also with- out built-in preamp as Model A-7D (\$17.95)
	Arkay A-12	Radio Kits; Inc. 120 Cedar St. New York 6; N.Y.	\$22.95	7-8	111/4x61/4x 55/8	15	Built in	No	1	2	No	1	
10	Grommes LJK	Precision Electronics, Inc. 910! King Ave. Franklin Park, Ill.	\$24.95	7-8	10x6x6	11	3	No	2	2	No	1	
	Knight S-753	Allied Radio Corp. 100 N. Western Ave. Chicago 80, Ill.	\$23.50	7-8	13x7x6	14	See remarks	No	See re- m'ks	1	No	0	Equalized preamp; separate kit for \$3.10
	Arkay FL-10	See above	\$28.95	7-9	12½x8½x4	14	3	No	1	3	Yes	2	
12	Eico HF-12	Electronic Instr. Co., Inc. 84 Withers St. Brooklyn 11; N. Y.	\$34.95	7-9	12x8½x35/8	13	RIAA curve built in	No	2	2	Yes	1	Has direct tape head input, NARTB equalized
	Qual-Kit 2000	Quality Electronics. Inc., 319 Church St. New York 13, N. Y.	\$28.50	7-9	12½x3½x 7¾8	13	3	No	1	2	Yes	1	
18	La- fayette KT-114	Lafayette Radio 165-08 Liberty Ave. Jamaica 33, N. Y.	\$49.50	8-10	12½x9¾x 4½	23	24 (4 turnover; 6 roll-off)	Yes	1	4	Yes	2	Includes rumble fil- ter and output mete
	Bogen KDB- 20DF	David Bogen Co.; Inc. P.O. Box 500 Paramus, N. J.	\$69.50	9-11	15x9½x8	28	7	Yes	2	3	Yes	2	Variable damping from plus 2X to minus 1½X speake impedance
	Eico HF-20	See above	\$49.95	9-11	15x10x81/2	24	5	Yes	2	4	Yes	2	
20	Elmat WAK	Electromatic Mfg. Corp. 88 University Place New York 3, N. Y.	\$53.50	10-12	15x10x8½	25	5	Yes	2	4	Yes	2	
	Grommes 61 PGK	See above	\$59.50	9-11	12x10x43/4	20	24 (4 turnover; 6 roll-off)	Yes	3	2	Yes	2	
	Heath A-9B	See above	\$35.50	10-12	14x87/8x73	23	2	No	1	3	No	0	Includes 500-ohm spkr. terminal for p.a. applications
	Knight S-750	See above	\$35.75	9-11	13x834x7	23	2	No	1	3	No	0	
30	Arkay FL-30	See above	\$49.95	8-10	16x9x5	26	3	Yes	i	3	Yes	2	Transistorized pho- no preamp
35	Lafayett KT-11	e See above	\$59.50	8-10	12½x9¾ 4½	x 25	24 (4 turnover; 6 roll-off)	Yes	1	4	Yes	2	Includes rumble fi ter and output met
50	Eico HF 52	See above	\$69.98	10-12	15x10x8½	30	5	Yes	2	4	Yes	2	Special in and o jacks between pr amp and power an to accommodate electronic crossover
60	Tech- master 19K	Techmaster Corp. 75 Front Street Brooklyn, N. Y.	\$79.9	9-10	14½x103 x5¼	28	5	No (See re- marks	1	4	Yes	2	Mfr. believes not ne essary in this am tone controls may used for aural con pensation

BASIC OR POWER AMPLIFIERS

Rated Power (watts)		Manufacturer and Address	Net Price	Est. Constr. Time (hours)	Size (inches)	Weight (lbs.)	Damp- ing Factor	Input Signal for Rated Output	Output Tubes	Speaker Termi- nals	Remarks
20	Approved A-890	Approved Electronic Instr. Corp. 51 Vesey St. New York 7, N.Y.	\$47.50	8-10	15x9x7	28	25	0.5 v. for 5 watts	5881's	4, 8, 16	Has gain control; laux. a.c. outlet
	Heathkit W-3M	Heath Co. Benton Harbor, Mich.	49.75	8-10	11x5½ x7 (two units)	29	28.5	0.75 v. for 5 watts	5881's	4, 8, 16	Built on two chassis one for power supply
	Heathkit W4-AM	(See above)	39.75	8-10	151/4x 81/8x7	28	28.5	2 v.	5881's	4, 8, 16	l aux. a.c. outlet
	Techmaster TM-15A	Techmaster Corp. 75 Front St.; Brooklyn 1; N.Y.	49.95	8-10	12x9x 6½	27	10	1.1 v.	5881's	4, 8, 16	
	Heathkit W-5M	(See above)	59.75	8-10	13 ³ / ₃₂ x 8 ¹ / ₂ x8 ¹ / ₄	31	40	2.2 v.	KT-66's	4, 8, 16	2 aux. a.c. outlets
25	Knight S-755	Allied Radio 100 N. Western Ave. Chicago 80; Ill.	44.50	8-10	14x9x 61⁄4	27	variable; -4 to +35		5881's	4, 8, 16	Printed-circuit board for input stages to be assembled
		Dyna Co. 5142 Master St., Phila. 31, Pa.	69.75	4-5	9x9x 634	27	15	1.5 v.	EL-34's	option- al; kit	Pre-assembled printed circuit board for input stages; simplified bias adj. for output tubes
50	Regency HF-50K	Regency Div.; I.D.E.A.; Inc.; 7900 Pendleton Pike Indianapolis 26, Ind.	74.50	8-10	101/4×101/4 ×71/4	35	15	1.5 v.	EL-34's	8, 16	
		Electronic Instr. Co.; Inc. 84 Withers St. Brooklyn 11; N.Y.	57.95	8-10	14x8x7	25	12+	0.5 v	EL-34's		2 aux. a.c. outlets Note: Eico HF-60 has same circuit as HF-50, but uses Acro TO-330
	Eico HF-60	(See above)	72.95	8-10	14x8x7	25	12+	0.55 v.	EL-34's	4, 8, 16	output transformer
60	KT-120	Lafayette Radio 165-08 Liberty Ave. Jamaica 33, N.Y.	59.95	8-10	14x67/8 x7 ¹⁵ / ₁₆	25	17	0.55 v.	EL-34's	4, 8, 16	Input level control

PREAMPLIFIERS (Audio Control Units)

Model	Manufacturer and Address	How Pow- ered	Net Price	Est. Constr. Time	(inches)	Weight (tbs.)	Record Eqizn. Settings	Loud- ness Compen-	Inputs		Tape Feed	Remarks
				(hours)			Settings	eation.	Low	High	Jack	
Approved A-800	Approved Electronic Instrument Corp. 51 Vesey St. New York 7, N. Y.	amp.	17.95	8-9	12x4x2	6	6	no	1	2	no	l aux. a.c. outlet
	Electronic Instru- ment Co., Inc. 84 Withers St. Brooklyn 11, N.Y.	self	29.95 24.95	9-10	125/ ₁₆ x 47/ ₈ x 47/ ₈	8	5	yes	3	4		4 aux. a.c. outlets phono load selector separate rumble an scratch filters
WA-P2	Heath Co. Benton Harbor, Mich.	amp.	19.75	9-10	129/ ₁₆ x 33/ ₈ x 47/ ₈		16 (4 turn- over; 4 roll-off)	no	2	3	yes	Input level adj. above jacks
	Precise Development Corp. 2 Neil Court Oceanside, Long Island, N. Y.	amp.	19.95 25.95	8-9	12x4x4	4	5	option- al, ex- tra cost	1	3	110	1 aux. a.c. outlet
TM-16SP	Techmaster Corp. 75 Front St.	self	24.50		9½x3¾ x4½	4	5	yes	1	3	no	l aux. a.c. outlet
TM-17P	Brooklyn 1, N. Y.	amp.	19.95				3	no				



Bogen KDB-20DF, 20 watts



Eico HF-20, 20 watts




Grommes &IPGK, 20 watts



Elmat WAK, 20 watts



Heathkit A9-B, 20 watts




Knight S-750, 20 watts

nals from the preamp and builds them up to powers of sufficient wattage to drive a loudspeaker. When both preamp and basic amp are combined on one chassis, the unit is termed a "complete amplifier."

Each of these categories contains a miscellaneous assortment in terms of capabilities, flexibility of use, number of inputs and outputs and controls, and power ratings. Once you decide what your hi-fi requirements are, it's up to you to choose your kit and start building. The audiophile whose needs are modest and who plans to use a fairly high efficiency speaker might do well to build a complete amplifier kit in the 10- to 20-watt class. For the all-out enthusiast, with multiple speakers and several program sources and a leaning toward tape recording and stereophonics, the more powerful units-either complete amplifiers or separate preamp and basic amplifier combinations—will probably be the best choice.

As is the case with factory-built amplifiers, the selection depends on hi-fi requirements and budget. A 10-watt amplifier is not necessarily inferior to a 50-watt unit; it is designed to do a different kind of job. A hi-fi'er need not apologize for using a low-powered amplifier; the "prestige" lies not in how big your system is but in how well it serves your listening needs. Remember too—the most modest component on today's



Arkay FL-30, 30 watts







Eico HF-52, 50 watts

Techmaster 19K, 60 watts





Heathkit WA-P2, preamp

April, 1957



Eico HF-61A, preamp



Precise UPA, preamp




Techmaster TM-16SP, preamp



Heathkit W4-AM, 20 watts



Approved A-890, 20 watts



Techmaster TMISA, 20 watts



Heathkit W-3M, 20 watts

hi-fi market is still vastly superior to its counterpart in the package radio-phono of yesteryear.

Kit Design. Many people fear that kits may be designed by the expediency of compromising circuitry and physical construction for the sake of ease of home-assembly. This is not so.

Heathkit W-5M 25 watts





Knight S-755. 25 watts






Dynakit Mark II 50 watts


To be sure, some kits are more difficult and/or more time-consuming to assemble. This, in itself, is a factor which may determine the builder's choice. It works both ways. The challenge of a complex circuit and the certainty of mastering its construction is, in itself, an appeal for many hifi'ers. On the other hand, the simplicity and relative ease of construction of more modest circuits is sure to find favor with budget-minded listeners of less technical bent.

In any event, the circuitry is planned first by top engineers. Then, the unit as a whole is planned for production-line assembly as in a plant. But instead of training personnel to do each phase of the work, the kit people spell it out for you. You use your time, your labor and skill, your space, your tools, your light and heat, etc., to assemble the finished product. The saving of the kit manufacturer on all these factors is reflected in the price of the kit.


For several reasons, not the least of which is the innate design and construction of amplifier circuitry, this process has (Continued on page 101)



Eico HF-50, 50 watts



Lafayette KT-120, 60 watts



Eico HF-60, 60 watts POPULAR ELECTRONICS

Crank-Up Tape Recorders Go Exploring

THE MOVIE CAMERA has peered into many far corners and strange places of the world. But, until recently, many of the most adventurous films were utterly mute. No recording equipment accompanied the camera on its wilder explorations, for sound could go no farther than the nearest electrical outlet. There was no way of powering microphones in off-the-road places inaccessible to the jeeps carrying the power generators. The film-makers had to fake in sound later, relying on tricks and imitation.

All this changed when the Amplifier Corporation of America pioneered the development of a battery-powered tape recorder, no bigger and hardly heavier than a briefcase. With a crank-up spring motor, the Magnemite recorder is completely self-contained and can follow the camera anywhere.

Lacking an a.c. supply for synchronizing the tape drive, this recorder controls tape speed by means of a precision flyball governor. With a range up to 15,000 cps, fidelity is not sacrificed to portability, and the sonic result is on a par with larger recording machines.




In a village 13,000 teet high in the mountains of Tibet, where customs of the middle ages still survive, Swiss mountaineer Norman Dyhrenfurth (top), checks a sound take for his documentary films. Few white men ever visit here and machinery is as strange to the inhabitants as their music is to us. Note the heavy flywheel of the recorder between the tape reels.



and dance of Paradise Birds. Below left, a local combo obliges the recordist with previously "unheard of" sound samples of their crude instruments that should delight anthropologists as well as just plain folk-music fans.



Safari with camera and mike for science or entertainment is a specialty of Armand and Michaela Dennis (right). Before gaining fame as explorer, Armand worked as an electronic research scientist. Michaela quit her London fashion design salon, donning dungarees to follow her husband literally to the ends of the earth.





Saga of the Edison Award

bert Hoover, Jr., (a ham himself); Rosel H. Hyde, Chairman of the Federal Communications Commission; and Goodwin L. Dosland, President of the American Radio Relay League (ARRL).

In 1952, the Edison Award was given to Don L. Mullican, W5PHP, for providing emergency communications to an area devastated by a tornado. The 1953 award went to Stan Surber, W9NZZ, who handled hundreds of free messages from isolated hundreds of free messages from isolated Arctic outposts. Benjamin Hamilton, W6VFT, won the 1954 award for activities related to civil defense; and in 1955 it was awarded to Bob Gunderson, W2J10, a blind radio ham.

The 1956 award has gone to Mae Burke, W3CUL, Morton, Pa. More than any other radio ham in the United States, she exemplifies the almost unbelievable ability of

Fifth Annual G.E. Award recognizes value of ham radio to general public

R ADIO AMATEURS have performed innumerable acts on behalf of their fellow citizens. Many of these are called "acts of public service." They are not in any way duties

which the radio ham is obligated to perform; they are, rather, proof of his concern for the welfare and safety of his country.

The General Electric Company realized in 1951 that many such acts were far beyond the call of a private citizen. To honor the one ham whose public service stood out above all others, they established the annual Edison Radio Amateur Award. With it went national recognition, a handsome trophy, and a check for \$500. The judges of the Award include national figures such as: E. Roland Harrison, President of the Red Cross; Under Secretary of State Her-



Mary "Mae" Burke, W3CUL, 1956 Edison Award winner.

ham operators to "pass traffic." Message-handling, or "traffic" as it is known to hams, means providing a line of communication between servicemen and their families (Mae handles as many as 3000 messages a month), or for anyone else who doesn't have the money to use a commercial circuit. At W3CUL, as many as 10,000 messages may be handled each month; the total since 1949 is over 300,000. Working as a radio relay station, Mae must meet schedules (at 6:30 a.m., 7:00 a.m., 11:00 a.m., 2:00 p.m., 6:00 p.m., and finally at 8:00 p.m., daily), type or copy the many

messages, and tune her receiver and transmitters . . . certainly a "man-size" job for

anyone.

While declaring W3CUL the 1956 Edison Award winner, the judging committee also issued eight other special citations. One of these went to Julius M. J. Madey, K2KGJ, a 16-year-old high-school honor student who rearranged his living habits


was issued to Sam Baker, W3FIQ, for setting up and maintaining an emergency communications link with Erie, Pa., during the heavy Thanksgiving snowstorm. Another woman, Martha Shirley, WØZWL, Black Hawk, S. D., twice operated her ham station from totally isolated and snowbound communities; in doing so, she provided the only means of communication







Citation winners discussed in text; Martha Shirley, WØZWL (above, left); Harry Fendt, W2PFL (above, center); Julius Madey, K2KGJ (above, right). Additional citations were awarded to: Newton Kraus, W1BCR (below, left) for message handling from "Operation Deepfreeze"; James Born, W4ZD (below, center) for his numerous civic and ham radio activities; and Sam Baker, W3FIQ (below, right) for emergency communications during a severe Erie, Pa., snowstorm.







(to bed at 4:30 p.m., up at 9:30 p.m., to bed again at 5:00 a.m., and finally off to school at 8:30 a.m.) so that he might be able to relay traffic from the Navy personnel working in Antarctica with "Operation Deepfreeze."

A citation went to Harry Fendt, W2PFL, who was instrumental in saving two lives in 1956 through quick message-handling to doctors. One of these events concerned a special drug needed in the Belgian Congo and was dramatized on Dave Garroway's morning show.

Natural disasters played a big part in two other citation awards. One of them

available over periods of up to four days.

People from all walks of life are nominated for the Edison Award-students, housewives, police officers and craftsmen as well as those working in radio factories or broadcasting stations. If there is an outstanding characteristic, it can only be that four of this year's nominees are bedridden! Unbelievable as it may sound, these people perform public services of such magnitude that friends and neighbors believe they merit Edison Award consideration. Need more be said in behalf of the morale-building and deeply rewarding aspects of ham radio?

April, 1957



Unpainted Chest Saves \$\$\$ as Hi-Fi Housing



YOU CAN GIVE your hi-fi gear a home—without mortgaging your own, or letting the chassis and wires drive you right out of it. As illustrated in the photos, an unpainted chest—priced at \$15.75—can be harnessed to serve as an equipment console. All it takes is a

little additional hardware, some finishing materials, and basic skills with common hand tools.

There's practically no end to the variety of designs possible, depending on the dimensions and quantity of your own equipment. In the chest shown here, the top three drawers were adapted to house tuner and amplifier (first drawer), record player (second drawer), and small loudspeaker (third drawer). The fourth drawer serves as storage area and may be left alone or partitioned into sections.

How It's Done. First, remove the top three drawers. Disassemble them carefully as some of their wood must be used later. In most cabinets of this type, the front of a drawer is grooved for holding the bottom in place. To remove the bottom, plane the underside of the groove till it is level with the other three edges of the drawer. This planing serves two purposes: it permits you to slip out the drawer bottom quite readily, and it also permits the use of a hinge on the front panel. The brass "piano hinges" used on the model were chosen for their appearance and strength.

Components are then "panel-mounted"—not on the drawer front, but on a new front which is fashioned from the drawer's bottom, and which is set into the drawer area at a slight recess. The drawer front itself is hinged to the front of the chest. When closed, the cabinet looks like any ordinary chest of drawers. With the hinged drawer front open, the hi-fi components are

revealed in a very neat and efficient setting.
What's more, the open front can serve as a small drop-leaf working surface.

To secure the recessed mounting panel in place, fasten it to a frame that can be made from the sides of the disassembled drawer. The frame is fastened to the four inside panels of the chest itself, and the mounting panel in turn fastened to the frame. Cutouts for the control knobs and tuning dial of the equipment are made with hand drill and keyhole saw, after measuring carefully for their location.

The small speaker mounted in the third drawer is not the main speaker in this system. A larger, separately housed speaker is actually located in another room of the house. The smaller unit is used for monitoring when tuning in a station or adjusting controls for record playing. In a large room, both small and large speakers can be used together to achieve a wide, full sound distribution pattern.

Finishing. Naturally, you can paint or stain the cabinet to suit your taste. This cabinet was given a coat of cherry stain. If you use stain, remember that the sooner it is wiped off, the lighter will be the finished wood. When the stain has dried, apply two or three coats of clear varnish. Between each coat of varnish, rub with very fine sandpaper. Finally, apply a coat of wax for protection and a really smooth, professional-looking surface. —Donald A. Smith



By HARVEY POLLACK


A N ELECTROSCOPE is an instrument for detecting the presence and polarity of static electrical charges. As a constructional project for science fairs, high school or college physics demonstrations, or home experimentation, the electronic electroscope to be described here is a real dream! Its reaction is easily visible to a large group, it is unaffected by high humidity, it provides positive discrimination between plus and minus charges, and—possibly best of all—it costs less than six dollars to build!

The standard gold or aluminum-foil type of electroscope is subject to humidity effects and is very difficult to present to a group of onlookers. Moreover, an uncharged foil-leaf instrument does not differentiate between positive and negative charges since it reacts the same way to both: its leaves diverge for either type of charge. Finally, the leaf electroscope must be handled with great care to avoid tearing the delicate foil by applying too intense a charge; this electronic model has taken a 100,000-volt discharge right into its feeler antenna from a static electricity machine with absolutely no ill effects.


Construction. Most projecteers discover sooner or later that there is a real thrill to be had from the businesslike appearance of a finished job. The case used in this model is crackle-finished steel with the chassis welded to the front panel. If you plan to use a similar unit, be sure to purchase one that has the chassis parallel to the 4" and 6" dimensions (over-all dimensions 4" x 5" x 6").

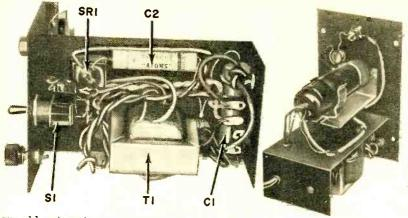
The placement of parts as shown in the photographs may be varied as long as care is taken in shielding the sensitive tuning-eye grid lead from surrounding a.c. fields. If you mount the isolation transformer and all the other small parts except C3 and R3 under the chassis, and the 6E5 tube and assembly above it, you should have no trouble with hum due to incorrect orientation of parts. All that is left to do to insure hum-free operation is to shield the 6E5 grid wire carefully from the back of the tube socket to isolating resistor R3.

Slip a length of shield braid taken from



Rubbing an insulator with soft cloth and bringing it near the feeler antenna of the electroscope will close its "eye." This unit can take a 100,000-volt discharge safely. The chassis is welded to front panel of case, shown below.





Major parts are identified in the under-chassis view at far left. Use of full length transformer leads gives chassis a somewhat crowded appearance but makes for better soldering. Top view directly at left shows overall placement of the various parts.

an old microphone cable (or buy an 8" length of the braid material) over the yellow wire of the tuning-eye assembly, and carefully bond it to the chassis by soldering it to lugs fitted under the heads of the screws that secure the isolation transformer. Cut the leads of R3 as short as possi-

C1-0.1-\(\mu fd.\), 600-volt, w.v. paper tubular capacitor

C2-8-µfd., 150-volt tubular capacitor, small cross-section (Sprague Type TVA-1405)

C3-200-μμfd., 600-volt molded disc-type capacitor

RI-22-ohm, 1/2-watt resistor

R2-1-megohm resistor (built into tuning-eye assembly)

R3-22.0-megohm, 1/2-watt resistor

S1-S.p.s.t. toggle switch, bat-handle, 3 amp. at 120 volts

SR1-50-ma., 120-volt selenium rectifier, molded Bakelite encapsulation (Sarkes-Tarzian #50)

T1—Isolation transformer, primary to secondary equals 1:1, 30-ma. secondary rating with 6.3-volt winding (Olsen Radio Warehouse, Type T-103 or equivalent)

V1-6E5 electron-ray tuning indicator

I—Eye socket assembly (socket and leads with I-megohm resistor built in, Amphenol 58-MEA6)

1-4" x 5" x 6" black crackle-finish steel cabinet with chassis welded to panel

l—Line cord and plug

I—Terminal post for feeler antenna, 5-way feedthrough type with positive insulation against panel contact

I—Small non-insulating terminal post for ground

1—Length of shield braid (approx. 8" to fit over yellow lead of 6E5 assembly)

ble, and make certain that neither one grounds out against the shield braid or the panel. Use a good, heavy feedthrough binding post for the feeler rod to avoid reducing the input resistance of the electroscope and spoiling its sensitivity.

All holes through which wires pass must be grommeted. Be very sure that neither wire of the a.c. line cord touches any chassis ground points. This instrument has been designed with an isolation transformer for your protection. Careless wiring might very well void its usefulness and give you a false sense of security.

Testing. No pre-completion tests are necessary. If the electroscope fails to perform as described (p. 55) when it is first plugged in, disconnect it immediately and check for the following common errors:

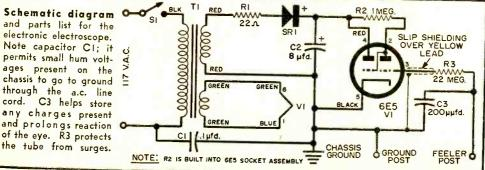
(1) Wire leads having the wrong code color, as compared with the diagrams, connected together or to common lugs.

(2) Polarity of the selenium rectifier reversed.

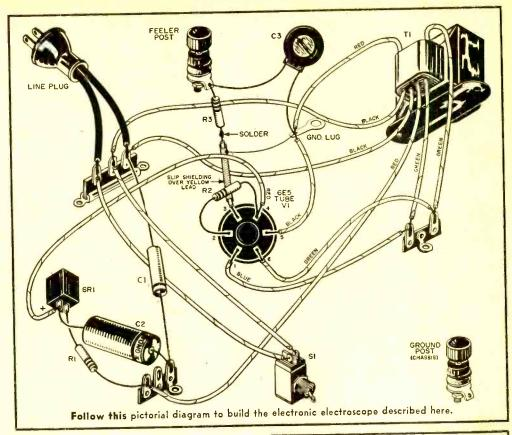
(3) Polarity of the electrolytic capacitor, C2, reversed.

(4) Grid circuit inadvertently grounded to shield braid or other ground point.

(5) Open or short-circuited connections. Correct performance is indicated when the following steps are taken and the instrument performs as stated. Plug the line



54



cord into a suitable 117-volt a.c. receptacle and trip the toggle switch to the "ON" position. After a 15-second warm-up, the face of the tuning eye should exhibit its characteristic green glow with a shadow angle of about 25°. The edges of the shadow should be quite sharp and clear. If they are fuzzy or if the angle is smaller than 25°, reverse the line plug. This will clear up the trouble.

Using the Electroscope. This unit is so sensitive that almost any good insulator rubbed briskly with a soft cloth will give positive action and cause the eye to react. Among the best materials are hard rubber, as used in good combs, strips or rods of polystyrene, Lucite, glass, and nylon. Rub each of these in turn with fabrics such as flannel, silk, nylon, and dacron, and with animal products such as wool, fur, etc.

Upon approaching the feeler rod with a negatively charged object, the 6E5 shadow closes. When a positively charged body is brought up to the feeler, very little action will be seen; but when it is withdrawn, the eye closes. Even with the charged object in activating position, the eye restores itself to the normal angle within a few seconds—due to unavoidable leakage in and around the tube elements.

HOW IT WORKS

Contained in the 6E5 tuning-eye tube is a triode voltage amplifier and an electron-ray indicator. electron-ray indicator portion has a control electrode directly connected to the triode plate inside the tube, the cathode, and a target electrode coated with a fluorescent material that glows when bombarded by electrons. The control electrode projects a short distance up inside the bowl-shaped target electrode and is placed between this element and the cathode in such a position that it can cast an electronic As the control electrode becomes more 'shadow." negative than the target, the shadow widens, Reverse action occurs when the control electrode becomes more positive and, finally, when it takes on the same potential as the target, the shadow disappears altogether and the eye is said to be closed.

When a negative charge is applied to the grid of the *triode* via the feeler terminal, the triode plate current drops, the voltage across R2 diminishes, the triode plate and control electrode become more positive, and the eye closes.

On the other hand, when a positive electrostatic charge is brought near the feeler, electrons are drawn away from the grid of the triode into the feeler rod, leaving the grid positive for an instant; the grid now attracts electrons to its own structure until the positive charge is neutralized, thus re-establishing the original "floating" potential. Hence, the eye neither opens apprecially nor closes upon positive approach, but the grid system now contains more electrons than it did before. When the body is taken away, the excess electrons are free to spread out due to mutual repulsion and return to the grid structure. This places a negative potential on the grid, causing the eye to close.


Dimmer Control for Photofloods


Amateur and professional photographers alike make extensive use of #2 reflector photofloods. If you do any portrait work, you will bless this little dimmer control a thousand times. It enables you to adjust your lights while they are generating only one-tenth of the heat that they produce at full brilliance. You can compose and focus

aluminum Minibox. The model is a $3'' \times 4'' \times 5'''$ type with removable front and back panels, available at all electronic distributors.

All parts—the three Amphenol tube socket type a.c. receptacles and the d.p.s.t. toggle switch—are mounted on the front panel, shown removed from the box in right-hand

photo. The line cord emerges from the long side wall of the box. This arrangement is convenient for wiring and permits the box to lie flat on the floor or be strapped to one leg of a tripod. The components should be grouped quite close together so that they will be well clear of the lip of the control



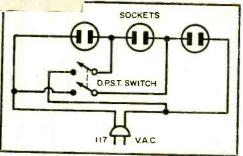


without giving your subject a broiling infrared treatment.

Dimming the bulbs will extend the life of your photofloods because the filaments are not allowed to go cold during a sitting. When cold, the resistance of a bulb is low, and the initial surge of current through this low resistance causes early burn-out.

Most photographers prefer three photofloods for portrait composition. Three receptacles are provided on the control box, one for each of the floods. With the toggle switch in one position, the lamps are all in parallel to produce full brilliance; in the other position of the switch, the circuit is converted to series connection. In this condition, only one-third of the normal current flows through each lamp.

For a truly professional-looking unit, build the dimmer in a grey hammertone

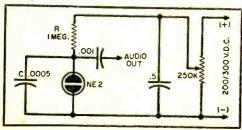


box when the front panel is secured to it. Interconnecting wires between receptacles and switch must not be smaller than #18 gauge and should be tinned for easy soldering. The line cord carries the full load—almost 15 amperes in the parallel connection—and so must not be smaller than #14 gauge. The toggle switch must be capable of carrying 10 amperes. —Harvey Pollack

Light-Sensitive Relaxation Oscillator

Neon bulbs are light-sensitive although they do not possess the properties associated with true photoelectric cells. Light merely assists the neon bulb to ionize and do its job more easily.

The experimental relaxation oscillator



shown in the diagram will work to approximately 3000 cycles before oscillation ceases. At this "drop-out" point, the NE-2 will glow brightly, indicating that it is completely ionized.

If the B+ is readjusted (by the 250,000-ohm potentiometer) to where oscillation will start again, and is gingerly increased to a point near drop-out, a bright beam of sunlight will push the NE-2 across its threshold into complete ionization. With sunlight on the neon bulb, and the oscillator circuit again adjusted to produce its highest frequency, a beam of interrupted light will vary this frequency around a full half-tone.

-Norman V. Becker

56

POPULAR ELECTRONICS

Getting More from the "Peaker"

THERE ARE SEVERAL METHODS of connecting a receiver to the antenna "Peaker" described in a recent issue of POPULAR ELECTRONICS.* One of the three methods to be discussed here will give better performance than either of the others, depending upon the particular receiver.

Link Coupling. The circuit of the "Peaker" as originally published is reproduced in Fig. 1. This circuit uses what is known as link coupling, i.e., a relatively small coil, *L2*, magnetically coupled to the resonating coil, *L1*, is linked to the antenna coil in the receiver. This is done by connecting the *A* and *G* terminals of the "Peaker's" link coil, *L2*, to the antenna and ground terminals, respectively, of the receiver.

If your receiver has two input terminals, use the method shown in Fig. 2(A); if it has three, use the method of Fig. 2(B). Make certain that you include the jumper wire if you use Fig. 2(B).

In any instance where good results are not obtainable by this means, it may be better to go to one of the other coupling methods. When either of the following methods are used, the link coil may be deleted from the "Peaker."

Series Coupling. Figure 3 (p. 114) depicts series coupling between "Peaker" and receiver. It places the receiver's antenna coil in series with the "Peaker's" resonating coil. When this connection is used, the receiver's antenna coil becomes part of the "Peaker's" tuned circuit; thus, maximum signal energy is developed in the receiver when the "Peaker" is tuned to resonance.

We can also make use of an additional terminal (X) on the tap switch, S1, to short out resonating coil L1 entirely. This is sometimes a helpful dodge when you are using a long antenna and tuning to frequencies around 15 mc.

(Continued on page 114)

CI TO RECEIVER

Fig. 1. Circuit of the "Peaker," which uses link coupling. Parts values are given below. C1—365-μμtd. broadcast-type variable capacitor.

L1—32 turns No. 20 solid tinned copper wire spaced to occupy 2" on 2"-diameter form, tapped at 4, 8, 12, 16, 20, 24, 28 and 32 turns from ground end

L2—4 turns, average, No. 20 solid tinned copper wire spaced to occupy 1/4" and separated 1/4" from L1

SI-1-pole, 8-pos. rotary switch with ceramic insulation (Centralab Type PA-2001 or equal)

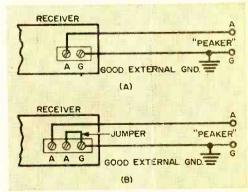


Fig. 2. Connecting A and G terminals of link coil L2 to antenna and ground terminals of receiver with (A) two input and (B) three input terminals.

5.7

^{*} See "The SWL's Friend—An Antenna 'Peaker,'" by Frank H. Tooker, June, 1956, page 79.

THE METTLE LOCATOR

SHAMBLING through the garden—completely absorbed with seeking fresh test-areas for my new metal locator, I failed to see the Girl Kibitzer until she was breathing down my neck. Since there's just no ignoring her once that happens, I removed the headphones and threw the first punch.

"This skillfully constructed instrument



... Absorbed with seeking fresh test-areas for my new metal locator, I failed to see the Girl Kibitzer until she was breathing down my neck ...

could be an electronic gardening-device," I said.

"!" She exclaimed, her narrowed eyes unnarrowing.

"But it's not," I added.

"?" She asked, articulately.

"Well, it *might* also be a high-voltage beam-sprayer with which to send insects to whatever buggy Valhalla may exist for insects."

"!!!" She gasped, admiration beginning to tinge her face.

"But," I amended, mysteriously, "it's not!"

"?????" She demanded excitedly.

By Carl Kohler

"Well, I'll give you a hint," I said, generously. "On pages 86-87-88, of the June, 1956, issue of Popular Electronics lie the facts, the figures and the entire story of this versatile instrument." I chuckled indulgently and pointed toward my workshack. "Seek and ye shall most likely find out all about it, my dear!"

She took off like a super-charged missile.

BY GOSH, I thought, returning to my tests, I've been telling that girl too much. Have to let her do her own ferreting after this. That's the ticket! Keep her so busy, hunting up information, she'll be too occupied to . . .

She was back, breathing stentoriously. "Okay, chum," she rasped caustically, "so . . . you built a . . metal locator . . . and . . . what does . . . that . . . do for the . . . state of . . . electrical . . . disrepair around this . . . lashup?"

"I'll show you! It's utterly fabulous!" I

said enthusiastically.

"I bet!" She sneered.

"Now, watch!"

"I'm looking."

"Get this, now!"

"I'm LOOKING!"

"Don't miss this—it'll shake you, at first!"

"I'm braced—GO AHEAD!"

Carefully, I lowered the housing containing the search-coil to the ground and slowly swung the locator back and forth, listening intently to the beat-note singing in the headphones.

"I ain't shook much, yet . . ." she observed evenly.

"Just a min—wait, now . . . no . . . wait, I think . . . yes, there it is!" I rejoiced. "We've got it now! Boy, that's performance!"

"Still unshook, chum," she mentioned acidly.

I removed the headphones, put the locator carefully down on the ground, scratched an X into the soil with my finger and lit a cigarette.

"Something happened?" she inquired.
"It's down there," I said, my features (I

hoped) a bland combination of inscrutable

POPULAR ELECTRONICS

confidence. "Right . . . down . . . there."

"It is, hey?" She bent over and studied the X with a sour expression. "Imagine that! It's right down there! Why, you could walk over it a dozen times and never know it was there." She stood up and folded her arms across her chest.

"Well, WHAT IS IT?" she demanded,

scorching me with her eyes.

I handed her the spade.

"Now, I did my job-you do yours." She began digging.

WHILE you're engrossed with the excavation process, I'll brief you on the general characteristics of this marvelous instrument," I said, settling myself comfortably in a nearby lawnchair. "Its possibilities will stun you with avarice or you aren't the same girl who haunts department stores searching for a 10¢ difference in bargains!" I chuckled, softly, at my small jest and hoisted my feet a bit higher.

"Of the two major types of locators," I continued, rather wishing I'd had her bring some coffee with her, "the field-distortion and the beat-frequency, I chose the latter because it was simpler. Also, while not quite as effective, performancewise, as the more complicated type, it'll serve very nicely since I checked out the

variables connected with-"

"Hey," she called, "I'm down three feet and haven't found a single thing . . . unless this gismo of yours locates earthworms, potato-bugs and the remains of what looks like an old coffee-pot."

"Excelsior! Eureka!" I cried, dragging myself painfully to my feet. "You've done

it!'

"I did good?" She appeared uncertain. "Of course!" I assured her, warmly



. . For awhile, I watched and she dug. Then, for change of pace, she dug and I kept an eye open ...

April, 1957



"Now see what your crazy old ideas have done!" she screeched in anguish-laden tones . . .

pumping her hand. "You've just proven that the locator can operate very swiftly if the buried metal-in this instance, what seems to be an aged and semi-disintegrated pot-has attained any degree of association with the surrounding mantle rock, due to chemical--'

"I did something real jazzy, eh?"

"Mais oui!" I exclaimed, kissing her on

"Stop slobbering all over me," she snapped, peevishly, "and tell me exactly what's so wonderful! Doesn't seem like any big deal to me. I just dug up a lousy old pot. What's the alleged importance, chum?"

"I was afraid you'd ask that," I said,

somewhat flattened.

"Is that all this gimmick's good for-

finding pots?"

"Ho, foolish girl!" I laughed. "Use your imagination! Think! Think of all the wonderful, long-buried treasures that are just waiting—waiting for you and I to discover their ancient places of concealment and unearth them, I might add, to our personal profit and delight! Think of it! All the gold and silver objects, coins, items worth thousands! Nay, millions, or I'm a monkey's brother-in-law! All safely tucked away in Mother Nature's own vault and waiting for us to dig them out!"

"Around this joint?" She looked dubiously around the tract-housing neighbor-hood. "Treasure?"

"Don't forget." I lowered my voice to a harsh whisper, glancing about to be sure the bushes hadn't ears. "Don't forget, girl, this once was Spanish territory! The

(Continued on page 112)

Electronic "Maid" Cleans House

The girl in the picture at left is suitably attired to show that she is spared the discomforts of "housemaid's knee" since the gadget in the foreground has taken over her house-cleaning chores. The Trion Electronic Air Cleaner seems to be a machine of philosophical disposition since it tackles a problem by going after its first cause: it cleans house by eliminating the need for cleaning house. With electron-

ically filtered air, the house doesn't get dirty in the first place. The girl is now out of work, but looks




The giant radar at right, built by Reeves Instrument Corp., is trucked about the Mojave desert to keep the Air Force's new "X" (experimental) craft on an invisible leash during their flight tests.

The new radar range, built for the Air Research and Development Command, will extend from Edwards Air Force Base on the western "shore" of Rogers Dry Lake in California out over 400 miles of desolate and virtually uninhabited territory into Nevada.

Of the same type as the radar systems

Keeping "X" Planes on Leash

built by Reeves for the Guided Missile Test Range off the Florida coast, this installation is designed to track, record, and monitor the performance of the U. S. Air Force's most advanced aircraft. It is part of a \$40,000,000 expansion program for Edwards AF Base.




Color TV Wears Shadow Mask

A shadow mask consisting of a paper-thin metal sheet with 400,000 perfectly round holes guides electron beams to the phosphor-coated face-plate on color television tubes. Each hole in the mask is 1/100th of an inch in diameter. It focuses the tube's three electron beams on the right phosphor dot (red, blue or green) on the color screen. Made by Superior Tube Company, the mask, shown at left with part of it enlarged by a magnifying lens, assures that the right beam hits the right dot to produce a correct blend of the primary colors.



Mark Missile Track on Tape

The Air Force Missile Test Center's tracking stations of the 5000-mile Florida Missile Test Range will now be able to receive 1890 separate items of information from any missile being tested on the range. This is made possible by an amazing new telemetry recorder which was developed for the Air Research and Development Command by the Consolidated Electrodynamics Corporation of California in a phenomenal period of 90 days. The new recorder monitors seven radio data links.



By RICHARD GRAHAM

Testing a radio is an easy job with this versatile signal generator. Using only one tube, and plug-in coil construction to keep the cost down, it will cover the 375-kc. to 65-mc. frequency range.


SIGNAL GENERATOR means as much to the electronics experimenter and serviceman as a hammer does to the carpenter. It is considered an essential tool of the trade. This particular signal generator is tailored for the experimenter with "good tool" taste but without the financial resources to back it up.

The "Economy" signal generator is fairly straightforward in electrical design. Although it uses only one tube, it offers a frequency range that can be spread or tailored to one's individual requirements. This is achieved by the use of plug-in coils. It also results in a general cost reduction . . . particularly since the coil forms are free!

Four plug-in coils cover the range of 375 kc. to 65 mc. The generator incorporates an internal 400-cycle audio modulation. The audio tone is made available through the front panel to check audio systems, amplifiers, etc.

Mechanical considerations involved in building a signal generator are as important as the electrical design. Ever try to lift a high-quality laboratory unit? It often takes two men to transport it across a room. Mechanically rugged and rigid construction is a primary aim in these generators.

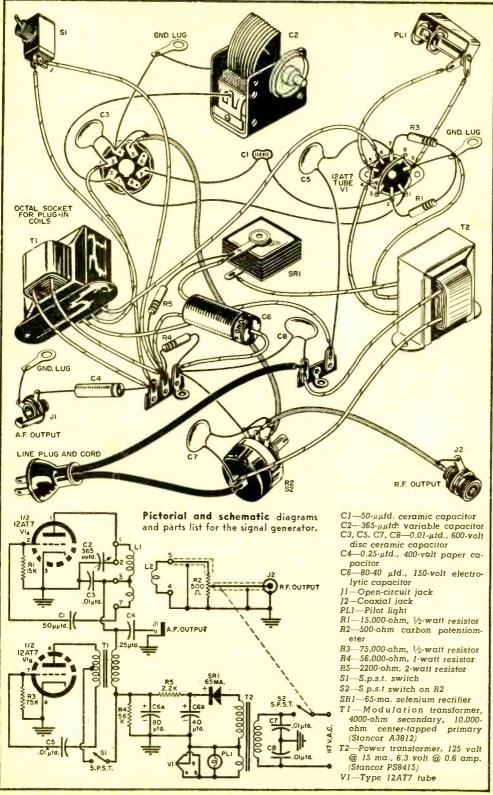
While the "Economy" generator can certainly be lifted by a very small boy, it has this same mechanical philosophy in its layout. A steel chassis and box are used pure-



will give you a good idea of how the generator can be calibrated. See text for details.

ly for mechanical rigidity. The rear edge of the chassis has a metal post standoff and the plug-in coil bracket has a special metal post to hold it to the cabinet. These precautions make a fairly rugged unit in which the frequency output is reasonably immune to pounding and vibration.

Construction. The unit is housed in a black crackle 6" x 6" x 6" steel utility box



with a $4\frac{3}{2}$ x $5\frac{1}{2}$ steel shelf. The 12AT7 is mounted vertically under the chassis, and the coil socket is mounted on a right-angle bracket formed from a $1\frac{3}{2}$ x $2\frac{1}{2}$ piece of steel. If short leads are maintained in the coil (L1) and variable capacitor (C2) circuitry, you will find that there is nothing critical in the wiring.

The coil forms can be salvaged from defective octal tubes. Just make sure that the coil is wound on the diameter base specified. Break a tube in a paper bag with a sharp hammer blow. The base can then be cleaned out with a pair of cutters. A screwdriver will pick or scrape out the cement. Remove wires from the pins by heating the pins with a soldering iron. After the solder has melted, give the base a sharp rap and the hole in the pin will be clear of both wire and solder.

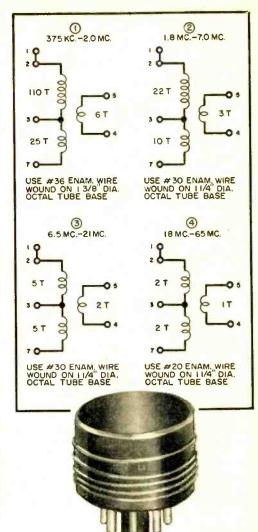
The post providing support between the rear chassis edge and cabinet and the post between the coil socket and cabinet are made up of standard 1" threaded metal spacers. They are fastened together by cutting the head off a screw and using the threaded portion to hold the two posts together.

Calibration. This poses a more interesting challenge than building the generator, but an accurate and reliable calibration can be worked out with a good communications receiver. An "all-wave" receiver of undetermined accuracy can be used if it has a short-wave coverage up to approximately 22 mc.

The calibration method to be described uses broadcast-band stations of known frequencies. These are made to beat against the generator fundamental and harmonics up through the highest frequency received by the receiver. The lowest frequency of the generator is around 375 kc.

Let's assume that there is a broadcasting station at 800 kc. in your locality, and that the receiver is tuned in to this station. Place the receiver antenna close to the generator output lead. If the low-frequency coil is plugged in the unit, and the generator is set to the lowest frequency (i.e., the variable plates of C2 are all in), as the generator is slowly rotated toward the higher frequencies a beat note or whistle will be heard.

As the dial is rotated, the beat note will first be noticed as a high-pitched whistle which decreases in frequency as the dial is rotated further. This continues until zero frequency difference is reached, known as "zero beat." As the dial is rotated still further, the frequency will again increase until it is inaudible. However, when we were "zero beat" with the broadcast station at 800 kc., it really meant that the generator



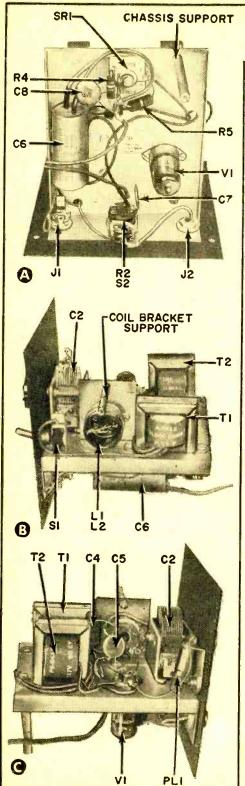
Four plug-in coils, such as the one shown here, cover the basic frequency range. Data for each coil is given in the box above. You can salvage the coil forms from defective octal tubes as described in the text.

HOW IT WORKS

This signal generator utilizes a series-fed Hartley circuit, with stability being achieved through rigid mechanical construction. Oscillation occurs through feeding the signal appearing in the plate circuit back into the grid with the proper phase change.

The generator is plate-modulated through a small Stancor modulation transformer. This method is unusual in signal generator design but is capable of rendering a higher percentage of modulation, and so has the effect of giving a louder audio signal output when used during receiver alignment.

The primary of transformer TI is connected as an audio oscillator in the same type of Hartley oscillator circuit as the r.f. oscillator. Audio output for test purposes is coupled from the secondary of TI through capacitor C4 to block d.c. from the output test lead.



Three views of the "Economy" signal generator chassis show placement of the major components: (A) bottom view; (B) right side view; and O left side view. Layout is very critical.

was exactly set to 400 kc. Thus, the first calibration point has been obtained.

The generator frequency is increased until a carrier is heard, indicating that the generator is set at 800 kc. That point is then calibrated on the generator. Now, with the generator set at 400 kc., previously calibrated, the third and fourth harmonics of the generator can be picked up on the receiver at 1200 kc. and 1600 kc. They will be considerably weaker.

With these frequency points calibrated on the receiver, more calibrated points on the generator can be determined as follows: Set the receiver to the newly calibrated frequency of 1200 kc. on the dial. Continue increasing the generator frequency until a strong carrier (no whistle) is heard. This frequency will be 1200 kc. and is so calibrated on the generator dial. The receiver is then set to 1600 kc. and the generator adjusted until the new carrier is heard, which would be at 1600 kc. Thus, we have determined four frequencies with good ac-

With the generator at 1600 kc., scan the receiver frequencies starting at 1600 kc. for generator harmonic points. The first should be heard at 3.2 mc., then 4.8 mc., and a weaker one at 6.4 mc. Now set the receiver at the 6.4-mc. spot and double-check the lower generator frequencies. For example, as the generator frequency is increased, the next signal heard in the receiver will be when the generator is set at 3.2 mc. This point is calibrated on the generator dial, then the carrier at 6.4 mc. Such a boot-strap process can be repeated to the highest frequency covered by the receiver.*

The generator frequencies beyond the highest frequency received by the shortwave receiver can be calibrated by means of an FM tuner. As generator harmonics will lie in the FM and TV band, the procedure described above can also be used to extend the calibration of the generator.

^{*}Something to watch in calibrating by this method is that, since each calibration point is based on the previous calibration, extreme care must be used.

Also, feed as little signal from the generator into the receiver as possible to avoid the false responses that would result if the generator signal were too strong. Such responses are always weaker than the desired response and spaced twice the intermediate frequency away. For example, if a receiver has a 455-kc, i.f., the image response might appear 910 kc, higher or lower (only one or the other) than the stronger desired frequency. frequency.


The above statements are not meant to confuse but rather to serve as words of caution to enable the successful calibration of the generator. After the method is understood, calibration can be completed quite rapidly.


Speaker Cabinet for Communications Receivers

You can make your own speaker cabinet if you have a communications receiver that does not have the speaker built in. In many cases there is some gain in performance if we borrow a page from the book of the hi-fi enthusiast.

Treat the speaker case as an infinite baffle. This will result in a marked reduction in the "boominess" of commercially built receivers. It is, of course, suited only for voice communications, not for music.

The cabinet is constructed of heavy wood





Inside view of speaker cabinet above shows use of rug cushion padding. At left is completed cabinet with grill constructed of small wood strips.

fastened with glue and countersunk nails. The grill is constructed from $\frac{3}{16}$ " x $\frac{3}{4}$ " wood strips. Dimensions of the cabinet are not critical and may be adjusted to suit the space available and the speaker you desire to use. The author's model uses a 6-inch speaker. The padding is rug cushion and should be added or removed until the optimum sound quality is achieved.

—Charles Welch

Improving AM-FM Tuner Performance

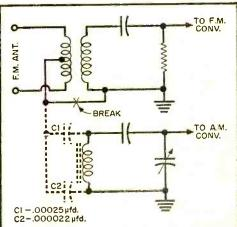
Many AM-FM tuners employ a ferrite Loopstick antenna for reception of the AM broadcast band, and an external folded-dipole antenna for the FM band. It is often difficult to obtain satisfactory reception with these tuners on the AM band due to the large amount of signal voltage required to drive the broadband AM stages. More often than not, an external antenna proves to be the only remedy.

The simplest method of adding an external antenna to this section of the tuner is to couple the AM and FM antenna input circuits together—making the FM dipole a common antenna. Shown in the schematic diagram is the antenna circuit most often used in AM-FM tuners. The dotted lines indicate the necessary modifications.


To make the change-over, remove the lead between the center-tap of the FM antenna coil primary and the ground side of the coil secondary. Connect one lead from each of the new capacitors (C1 and C2 in diagram) to the FM coil center tap. Connect the other side of each capacitor across the AM Loopstick as indicated.

These modifications will add consider-

ably to your tuner's AM reception, and no change in FM performance will result as long as you adhere to the optimum values given in the diagram. —Warren J. Smith



Schematic diagram of antenna input circuit most commonly used in AM-FM tuners. Dotted lines indicate changes around C1 and C2.




Should You Have Your Head Examined?

DEFINITELY YES—and regularly, too! We're not jumping to conclusions about your personal noggin. But your phono pick-up head can go crazy, too. Rough experience may have warped it. It may then refuse to adjust to its groove "environment" and noisily insist on having its own way. A firm hand (yours) can usually get it back in line. Here's some practical first aid for such "headaches."

In fuzzy phonographs, you can usually trace trouble right to the source: the record or the stylus. Nothing can be done about worn and noisy records, except to expound what an ounce of prevention is worth where care is the only cure. But for the stylus there are several handy remedies. Styli can suffer five kinds of infirmity: (1) old age; (2) disorientation; (3) overweight; (4) arthritis and (5) plain dirt.

Old age simply shows up as wear around the edges. Hard work in the groove gradually grinds down the youthful smoothness of your stylus until its face falls into sharp crags. The old stylus then takes savage revenge on the records that led it such a strenuous life by biting into them whenever they go for a spin and try to get another wiggle out the old jewel.

Of course, old age is always a fatal ailment. In this case, it is best diagnosed under the microscope, where the sharp lines in the formerly round stylus face show up clearly under sideways light. If you haven't



By SHANE SMITH

got a microscope, your hi-fi dealer has, and he'll gladly let you see for yourself (and without charge) the ravages of time.

Such inspection tells you when to replace the worn stylus. As a rule, sapphires last 40-50 playing hours. Diamonds keep up the whirl for about 1-2 years.

Yet if you have friends, relatives, children or dogs within reach of your phonograph, it's a good idea to check more often. Any one of them might have dropped the pickup on the turntable when you weren't looking, splitting a chunk right out of that precious point. You may never suspect this catastrophe until you look at your needle in the microscope and see something like an utterly abandoned quarry. Meanwhile, your records are reamed by a chisel edge. For this reason alone, a periodic peek is a good idea.

Disorientation in styli is a simple case of being off center and out of line. For instance, in the popular G.E. magnetic cartridge, the stylus must nestle exactly halfway between the two magnet poles so that equal swings to either side produce equivalent signals. Otherwise, one half of the sound wave "outshouts" the other—and your ears lose the argument.

Sometimes the metal piece holding the stylus is bent so far out of shape that the stylus hits the pole piece on a wide swing. The weird acoustic results of such miniature "crashes" occurring at the rate of thousands per second can give you a real—not at all metaphoric—headache. Plastic surgery quickly sets things aright: a gentle nudge on the delicate stylus suspension usually brings the stylus back into the center of the gap, where it belongs. It's always

Most hi-fi shops use a microscope to distinguish smooth stylus (left) from battle-scarred ruin (right). Check your stylus to protect your favorite records.

POPULAR ELECTRONICS

a good idea to remove the stylus assembly before this operation.

Just as important as lateral centering of the stylus in a G.E. type cartridge is its vertical alignment. By this we simply mean that the stylus must come straight down on the record; its center axis must be downright plumb. If it leans over to one side, it will wear that side of the groove faster than the other and pick up an unsymmetrical signal. The fault of such vertical slanting may be in the tone arm or in the stylus suspension itself. In the latter case, remove the stylus, and gently correct the bend in the metal strip holding the jewel point. If the stylus is non-removable, this adjustment must be made at the factory. Never twist a stylus permanently attached to the pickup mechanism (e.g., in a moving coil pickup). This would certainly ruin the entire delicate assembly.

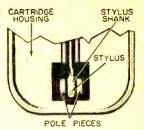
Overweight is a real killer. The time of life runs out fast on stylus and record alike if excess weight bears down on them. Of course, if you have a professional-type counterbalanced tone arm, you can quit worrying. Once adjusted, the pressure stays put.

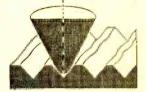
Yet in spring-loaded tone arms, the spring gradually tires and pulls less strongly against the weight of the arm. The arm then rests more heavily on the stylus. But fortunately, most of these arms have a spring tension adjustment where a few turns of the screw make up for the gradual weakening of the spring. A quick check every few months with a stylus pressure gauge will let you keep the tone arm weight near its optimum. For most popular hi-fi cartridges, it should be 4-7 grams, while 2-3 grams suffice for professional pickups.

Arthritis, manifest in a certain stiffness of joints, comes naturally to aged pickups. After years of strenuous ups and downs and musical hi-jinx at every turn, the pickup loses its youthful springiness and can no longer follow the rapid dance of life in a record groove. The little plastic or rubber damping blocks that make stylus movement so easy and supple have hardened with time. No longer able to join the merriment of the fast musical vibrations, the old stylus leaves the accustomed furrow—and as it jumps out of the groove, you jump out of your chair. "Loss of compliance," says the expert after sage consultation.


Fortunately, the disease is rare. In most cases, the stylus itself will wear out before its moorings start to stiffen. And every time you replace the stylus, you automatically get a brand-new set of damping blocks. But if your record player jumps grooves and (Continued on page 94)

Stylus shank on G.E. cartridge must be exactly centered between pole pieces.

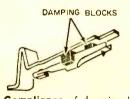


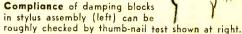


No slant on fidelity. Stylus must sit straight in groove. Check vertical axis.



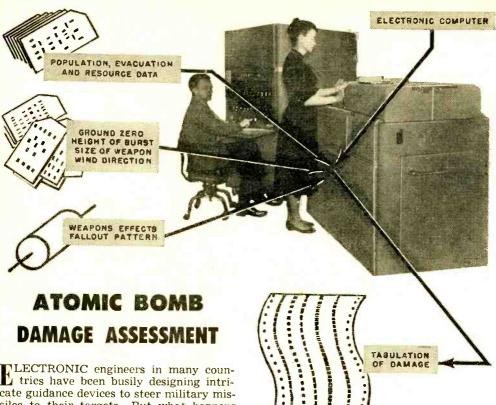
Checking stylus pressure, the Scherr precision gage indicates exact readings on clearly legible dial. An extra hand marks the maximum weight and keeps its position on the dial after the measurement is completed. An automatic record of the stylus pressure is thus retained.





STYLUS REPLACEMENT CHART Stylus | Playing Time | Replacement

	and in a line	Hepidcement					
Diamond	as many hours	must inspect					
	per day as de-	after 1 year;					
	sired	may not be					
		worn					
	1 hour per day						
Osmium	1 hour per day	after 18 days					



LECTRONIC engineers in many countries have been busily designing intricate guidance devices to steer military missiles to their targets. But what happens when the missile gets there? This thought is far less pleasant than the idea of electronically guided flight. Yet it is now electronics' bitter task to measure the dreadful possibilities of atomic war—possibilities which electronics itself helped to create.

The Civil Defense Administration asked the Stanford Research Institute to design a computer able to tell quickly what would be left after an attack. This is necessary since nearly total devastation will hamper communication with stricken areas.

Stored in advance in the computer is punched-card information about: population numbers in major areas of the country; population densities; evacuation facilities; available doctors, hospitals, medical supplies, water, etc.; vulnerability factors, taking into account the terrain (hilly or flat) and the predominant type of housing structure; and similar information.

After the attack, the machine will receive magnetically recorded data as to whether the weapons were ground or air bursts, their location, size and type of detonated bombs and prior warning time for evacuation purposes. Wind velocity and direction are also noted so that casualties and damage from radioactive fallout can be assessed.

Let's assume that in an attack on San Francisco, two big megaton bombs and

four "small" bombs of 20 kilotons each are dropped. Let's assume also that they all miss the main target and, instead, fall on the surrounding towns of Piedmont, Alameda, Richmond, Presidio, Palo Alto, and the San Francisco airport. The computer could then quickly tell us that 231,000 people would die. This includes immediate casualties as well as slow deaths over a 60-day period.

To arrive at these figures, the computer would take into account that the FCDA station in San Jose with its supply of blood and antibiotics would remain relatively undamaged, and that enough doctors would survive to allow at least one physician for every 85 wounded. It would also tell that the Southern Pacific Railroad Yards in San Francisco were largely intact, but so radioactive that no one could go near them. The San Francisco International Airport would be a crater, the Oakland Airport under a layer of radioactive dust—but usable again after a few weeks.

In the event of war, this type of detailed damage assessment can be rapidly computed at a central station for every point of attack throughout the country, enabling our generals to plan the next move.

F YOU WANT an "electronic brain" around the house, the lamp control circuit described in this article may be for you. It can do a wide variety of things and is pretty foolproof in operation. Rather than attempt to dress it up, I have described it here in its most elementary form. Undoubtedly, better-looking arrangements can be perfected, or even different combinations tried out to achieve similar effects. But, at least, this is a starting place.

Pressing the push buttons during the day has no effect because in daylight RL1 is pulled in and the control circuit is de-energized. Thus, the unit "knows" the lamp should not be turned on when the room is

illuminated with daylight.

The "electronic brain" serves as a power failure indicator. Any failure of the power line during darkness



Build This "Electronic Brain" To Control Living-Room Lights

By FRANK H. TOOKER

will unlatch the control circuit, and the lamp will turn on when the power comes on again. If you get up before daybreak and find the lamp turned on, your electric clocks may not be telling the truth—and you will do well to consult your radio to determine whether or not you will be late for work or school.

Bright flashes of lightning during the night may also trigger the latching circuit. This turns out to be quite an advantage. It's nice to find the living room illuminated when you have to go there half asleep to close the windows against an impending storm!

Construction. The "electronic brain" lamp control is built in a 3" x 4" x 5" aluminum box. The assembly is compact but not crowded, thanks to the use of three subassemblies.

Start with the subassembly of the flanged U-section of the box. Drill the holes for the two switches and the indicator lamp socket. Mount these parts temporarily in the box. Then make a little L-bracket to hold the socket for thermal delay relay RL_{\parallel} , and mount the socket on the bracket. Orient the socket so that the heater element (mica strip with wire wound on it) will be toward the front of the box. With the relay plugged into the socket, position the bracket on the inside of the box and locate the bracket

"WHY I BUILT THE LAMP CONTROL .

(1) It knows I want the lamp turned on when evening comes or if I close the window blinds.

(2) When the lamp is on, it knows that I will want it turned off when I retire—but not immediately, for I will need the light to find my way out of the living room. When I tell it to turn the lamp off, it stores this information, waits about 15 seconds, then extinguishes the light.

(3) It knows I may want to get up in the night and have the lamp on. If I do, I can convey this information to the "brain" and it will

turn the lamp on for me.

(4) It knows I cannot see in the dark. Consequently, when it turns the lamp off, it turns on an indicator to tell me exactly where it is located in the room.

(5) It knows I can find it when daylight comes, so it turns the indicator off at daybreak.

(6) It also knows I can find it when the lamp is turned on, so it does not turn on the indicator at any time except at night when the lamp is off.

(7) When it has turned the lamp on as a result of a storm coming up, it remembers to turn the lamp off again when the storm has passed.

(8) It knows that daylight follows darkness, that darkness follows daylight, and that there is no need for the lamp to be turned on when the room is illuminated with daylight. It also knows that some people like to "diddle" with the controls of things like electronic brains—no matter how anyone may try to fool it by giving it commands to turn on the light at such times, it knows that these commands are not seriously meant, and it keeps the lamp turned off except when it is really needed.

HOW IT WORKS

The daylight-or-darkness detector is the selenium photocell, SP1. When daylight falls on SP1, a small direct current is generated and transistor TR1 is biased in the forward or conducting direction. TR1 and TR2 are directly coupled, so that as long as sufficient daylight falls on SP1, relay RL1 remains pulled in and the lamp control circuit is de-energized. When darkness approaches, the armature of RL1 drops out and RL3 closes to apply power to the receptacle, SO1. The living-room lamp is plugged into SO1.

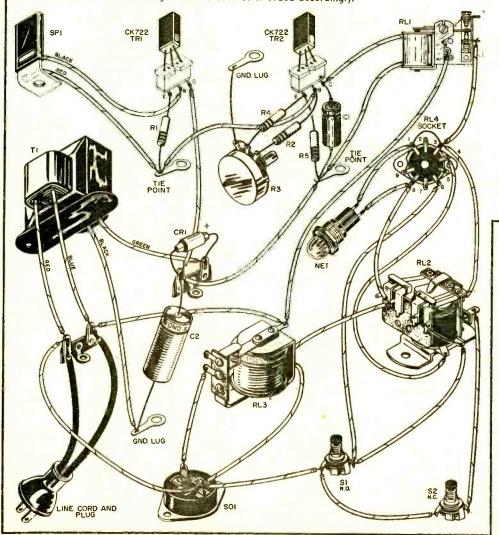
To turn the lamp off, press SI. This applies power to the coil of RL2 and the heater of RL4. RL2 pulls in immediately and latches closed through its contact (a). The operation of RL2 opens contact b, but current continues to flow to the coil of RL3 through the normally closed contacts of RL4, and the lamp remains on for 15 seconds. At the end of this interval,

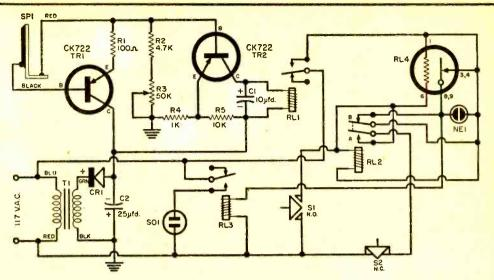
RL4 opens, RL3 is de-energized, and the lamp is extinguished.

When RL4 opens, a small current is applied to the neon lamp, NEI, through the coil of RL3. This current is sufficient to fire the neon bulb but much too small to operate RL3. To turn the lamp on again, press S2 to unlatch RL2 and RL4, and apply current to the coil of RL3. The indicator, NEI, is simultaneously extinguished because the closing of contact b short-circuits the neon lamp.

When daylight comes. SPI begins to generate and operates RL1. This de-energizes the lamp-control circuit and unlatches RL2 and RL4. Thus, at daybreak, the unit readies itself to turn on the lamp automatically again when darkness follows. If the room is temporarily darkened, RL1 drops out and turns on lamp. When sky becomes brighter, RL1 pulls in, RL3 is de-energized, and the lamp is extinguished.

The diagrams below and at right show you how to wire together the lamp control's components. As the filament transformer shown in the pictorial and in the photo of the underside of the chassis plate (on page 72) is quite bulky and can supply considerably more current than the transistor amplifier requires, the miniaturized unit listed in the parts list is recommended for use instead, and the transformer leads in both of the diagrams have been color-coded accordingly.





C1-10-µfd., 15-volt miniature electrolytic capacitor

C2—25-µfd., 25-volt electrolytic capacitor

CRI-Type IN66 or IN34 diode

NEI-Type NE-51 neon lamp in Dialco 937

socket assembly (built-in 56,000-ohm resistor) RI-100-ohm, 1/2-watt resistor

R2-4700-ohm, 1/2-watt resistor

R3-50,000-ohm potentiometer

R4—1000-ohm, ½-watt resistor R5—10,000-ohm, $\frac{1}{2}$ -watt resistor

RL1-Sensitive relay, 8000-ohm coil (Sigma 4F-

8000-S/SIL) RL2-117-volt a.c. relay, d.p.d.t. contacts (Ad-

vance MG/2C/115VA)

RL3-117-volt a.c. relay, s.p.d.t. contacts (Advance MG/1C/115VA)

RL4-Miniature thermal delay relay, 15-second delay, normally closed contacts, and 117-

volt a.c. heater element (Amperite 115C15T) SI-S.p.s.t. push-button switch, normally open centacts, black button (Switchcraft 201)

S2—S.p.s.t. push-button switch, normally closed contacts, red button (Switchcraft 102)

SOI-Chassis-type outlet receptacle

SPI-Selenium photocell (International Rectifier B2M)

TI-Step-down transformer (Argonne AR-100 transistor transformer)

TRI, TR2—Type CK722 transistor (Raytheon)
1—3" x 4" x 5" aluminum box

Transistor sockets

-9-pin miniature tube socket (for RL4)

Power cord and plug

Misc. hardware, tie points, rubber grommets, flat and extruded fiber washers, scrap aluminum sheet for chassis plate and thermal relay bracket, wire, solder, etc.

mounting-screw holes on the front panel.

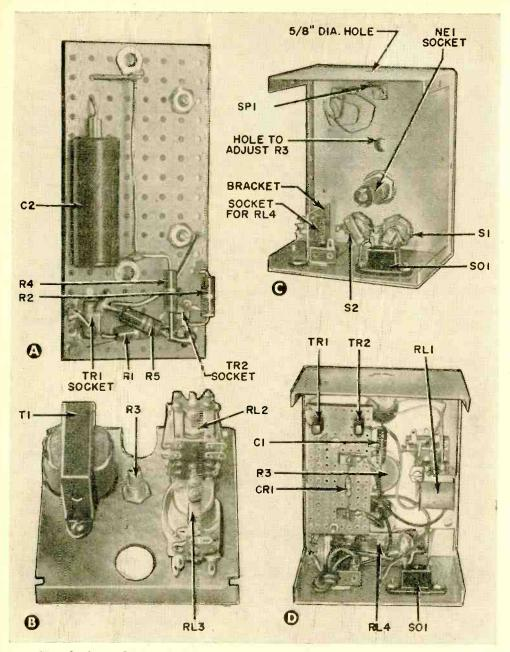
On the front of the box, locate holes for the outlet receptacle SO1 and the power cord grommet. Locate and drill the mounting screw hole for the photocell, SP1, at the rear center of the top of the box. This hole should space the sensitive surface of the cell about 5/16" away from the back of the box. The bracket on the cell is internally connected to the red lead and must be insulated from the metal box. Then drill a %"-diameter hole in the back of the box where it will be directly in front of the sensitive surface of the photocell. The purpose of this opening is to admit light to the photocell.

The chassis plate holds the remainder of the parts. Make it to the approximate size and shape shown in (B), p. 72. Two holes drilled through a 1/2" lip and mating holes in the back of the box pass a pair of 6-32 screws to mount this chassis plate.

Relays RL2 and RL3 mount on the transformer side of the chassis plate. Relay RL1, control potentiometer R3, and the little subchassis holding the transistor amplifier mount on the available side of the plate. After R3 has been mounted, drill a 3/8"diameter hole in the top of the box where it will be directly opposite the slotted shaft of R3. A screwdriver will be inserted through this opening to perform the sensitivity adjustment. Wire each subassembly separately, insofar as is possible. Then assemble the unit and complete the wiring.

Adjustment. Locate the unit on a table near the lamp it is to control, with the hole in front of the photocell pointed toward a window. Make sure the light from the lamp will not shine on or toward the photocell opening. Now place your hand over the opening to shut out the light from the window, and rotate the slotted shaft of R3 until the lamp lights. Remove your hand from the opening, and the lamp should go off.

Leave the unit set until the time of evening when the room is darkened to the point where you would want the lamp on. If the lamp does not go on of its own accord at this time, adjust R3, very slowly and

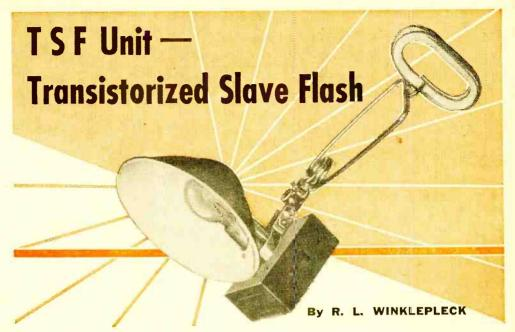


Use of subassemblies in the "electronic brain" lamp control makes for a compact but uncrowded unit. Shown above are: (A) underside of subchassis holding transistor amplifier; (B) underside of chassis plate; (C) box subassembly; and (D) underside of completed device.

carefully, until it does. Then press the black push button; a light click should be heard, followed about 15 seconds later by another click and the extinguishing of the lamp. Simultaneously, the neon indicator should come on. When you press the red button, the indicator should go off and the lamp should come on.

It is unnecessary to locate the lamp control close to a window. The author's unit is located three feet away and never fails to operate.

Possible Troubles. RL1 should pull in and drop out smoothly, no matter how slowly the light intensity changes. If the relay (Continued on page 108)




"I ULTIPLE FLASH" is a challenging expression to most amateur photographers. Every serious amateur knows that 99 \(^4\frac{1}{100}\) % of the flash pictures he takes would be improved by using two or more flash bulbs for illumination. Books have been written expounding the theme of providing fill-in light. Nevertheless, most of us go right ahead using one bulb and getting the harsh, unflattering effect that is associated with flash.

It's a little hard to explain why multiple flash is generally ignored. Probably it's a case of following the course of least resistance. Extension flash is a nuisance with the long, trailing cords from the camera to each light. The "slave flash" is the answer to this entire problem, but most commercial slave units generally consist of a photoelectric cell, a vacuum-tube amplifier and relay to flash the remote bulb. They do eliminate the long cord from the camera to the remote flash, but the

outfits are somewhat bulky and expensive.

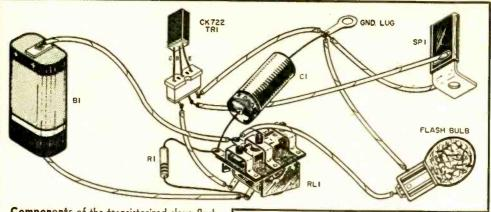
Inexpensive transistors open up interesting possibilities in this field. The tiny transistor can do the amplifying job which formerly required a vacuum tube. Even more important, it can be operated from a small hearing-aid battery. The long exten-

Improve your flash photos with this compact, low-cost, easy-to-handle unit

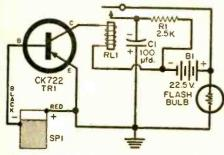


Inside the slave unit. Sun Battery is mounted behind opening in box, and special miniaturized relay is at the right.

sion cords are eliminated entirely. Couple the transistor with an equally small, self-generating, selenium Sun Battery and a miniature relay, and you have a very small, light, highly portable unit with no trailing cords. Clip it to or hang it on anything handy at the spot where you want the sup-



Components of the transistorized slave flash should be physically interconnected as shown in the pictorial diagram above; schematic diagram and parts list are given below.



B1-221/2-volt hearing-aid battery

C1-100-µfd., 25-volt electrolytic capacitor

R1-2500-ohm, 1/2-watt resistor

RL1—Relay (Advance Type SO with 10,000-ohm coil)

SPI—Sun Battery (International Rectifier Corp. Type B2M)

TR1—Type CK722 transistor

plementary light to originate, and you're ready to shoot.

Assembly. This very simple transistorized BC slave flash circuit is cheap and easy to assemble. The photocell can be salvaged from an old exposure meter or it can be the inexpensive Sun Battery now on the market. The relay may be purchased cheaply from surplus stocks or it may be a new unit especially selected for small size. All new parts can be used for a total cost of \$8, exclusive of flash socket and reflector.

If the components are carefully selected for small size, everything can be easily assembled in a small aluminum box. The unit shown was built into a $5\frac{1}{4}$ " x 3" x $2\frac{1}{8}$ " Minibox cut down to $2\frac{1}{2}$ " x 3" x $1\frac{1}{4}$ ". The Sun Battery is mounted inside the box behind an opening the size and shape of the sensitive surface. The socket-reflector assembly is rigidly mounted; although the Sun Battery must face the camera flash, you can clip the slave unit in place either right side up

or inverted, depending upon whether it's to the right or left of the camera.

The transistor can be soldered directly into the circuit using a pair of thin-nose pliers between the transistor body and the soldering gun to drain away the heat. Hearing-aid battery (B1) can also be soldered in place, but a mounting clip is inexpensive and permits quick, easy replacement. Be sure to mark the clip with the correct battery polarity.

Relay Adjustment. Some relay adjustment is required. When construction is completed, short the flash socket with a wire and connect a voltmeter across the relay contacts. With the contacts open, a voltage reading will be noted. Adjust the gap between relay contacts to the minimum which will remain open when the unit is shaken.

Now expose the Sun Battery to the maximum light intensity it will encounter under normal operating conditions. If the relay contacts are still open, gradually reduce armature spring tension until the contacts close as shown by disappearance of a reading on the voltmeter. Tighten the spring very slightly until the contacts open.

At this setting, ordinary room lights should never flash a bulb accidentally, but (Continued on page 110)

HOW IT WORKS

This circuit is designed so that the flash bulh is, in effect, the switch which turns the unit off and on. Until a live flash bulb is placed in the socket, the battery is completely isolated from both the amplifying and flashing portions of the circuit. Placing the flash bulb in its socket charges C1 with current flowing from the battery through the bulb and resistor, but the rate of current flow is insufficient to flash the bulb. When light from the flash on the camera strikes SP1, it generates a small d.c. voltage which permits current to flow through the base-emitter circuit of transistor TR1. This current flow, in turn, permits a collector current flow, amplified 10 to 12 times, which is sufficient to operate relay RL1 dependably. When the relay contacts are closed, the capacitor is discharged instantareously into the bulb, causing it to flash.

LOUDNESS CONTROL

Low-cost unit lets amplifier sound "hi-fi" at low volume

OUR EARS often play tricks with frequency response—particularly at low listening levels. They seem to hear middle frequencies better than they do bass tones or—to a lesser extent—very high pitched tones. Therefore, some tonal compensation is needed to restore an over-all balance to music reproduced by a sound system. As was pointed out in our December, 1956, issue, a loudness control provides this compensation automatically, and makes it possible to enjoy wide-range reproduction at relatively low listening levels.

Amplifiers not equipped with such a control can be fitted with one quite readily. A loudness control in kit form—Model 02-200 "Compentrol"—is made by the Centralab Company of Milwaukee, Wisconsin. Included in the kit are all the parts needed for assembling one's own loudness control (see photo at right). This kit costs \$4.75 and is carried by most electronic parts dealers.

The loudness control replaces the regular volume control. Before making the change, however, determine whether or not the regular volume control also serves as the power "on-off" switch. If it does, you will need one more part—Centralab "Fastatch" switch, Model KB-1, which costs an additional 50 cents. If your power "on-off" switch is separate and not part of your volume control, KB-1 will not be required.


Making the Change. Exact wiring and assembly instructions are furnished with the kit. Here are a few hints for assuring best results. For example, when you disconnect the old volume control, the leads wired to it should be left in their same relative positions, or labeled to facilitate reconnecting them to their proper terminals on the Compentrol.

Note also that three printed-circuit plates are supplied. One provides bass compensation and is the mainstay of the loudness control. The other two (PC-60 and PC-61) provide varying amounts of treble boost and

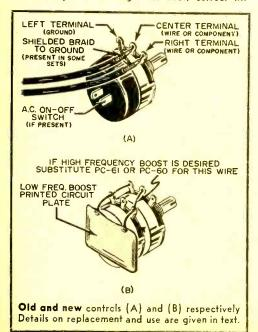
By LEONARD FELDMAN Parts supplied in kit are assembled to form loudness control, which replaces conventional volume control.

you should use the one that best suits your tastes and needs. If your system has always been somewhat deficient in highs, try PC-61; this unit provides more treble boost than PC-60 does. On the other hand, if you have a multiple speaker system with separate tweeter, you're more apt to find that PC-60 is just right for your system (less treble correction). Another thing—you can always clip one of these two printed-circuit plates out and substitute the other—or a simple direct wire if you feel you need no treble correction.

The shafts supplied with the kit are oversized, to permit trimming them down to any



Mounting the control behind the front panel takes little time and effort. Control shafts may be cut to any desired length for neat, correct fit.



Dual concentric knobs at far left symbolize newly installed loudness control. White dots on knobs help recall positions.

required length for neat and proper mounting. A simple hacksaw will cut these shafts effectively.

Control Knobs. The Compentrol is a dual control and requires two concentrically fitted knobs. These are supplied with the kit. If you find that their appearance conflicts with other knobs on your equipment, you may be able to get a set of dual

knobs that match the other knobs. Another alternative is to get an entirely new set of knobs for all controls on your set. Most parts jobbers stock a wide variety of control knobs for you to choose from. In any case, the audible improvement in the system's sound will far outweigh any "knob problems."

Using the Control. Probably the nicest thing about the loudness control is that you can set it up to suit your own personal listening tastes. As a rule, once set up, it needs no further adjustment and can then be used as if it were a volume control. It is important, therefore, to make the following adjustments exactly as outlined.

Turn the small knob fully clockwise. With music (preferably full orchestra) as the program source, gradually turn the rear (larger) knob clockwise until what you hear is as loud as you would ever want it to be. Now, to lower the volume to more reasonable "living-room" proportions, use only the forward (small) knob which—from now on—is the only knob with which you need be concerned.

If, for some reason, you should want to cancel the compensating effects of the loudness control even at low volume settings (as, for example, when listening to a speaking voice or a normally soft solo instrument), simply turn the forward knob fully clockwise and work with the rear knob as your level control. When this is done, no compensation is afforded, and conventional volume control action is restored.

It will probably take you a while to get ideal settings of the two knobs to suit all listening conditions. The dots on the knobs are for convenience in noting what optimum settings you finally arrive at for different types of program material. You may want to make a list of these settings, as for example: "Symphony Orchestra, rear knob 3 o'clock, forward knob 12 o'clock," etc. With a little patience, this new control can provide a flexible means of bringing you closer to the hi-fi goal of lifelike reproduction of music in your home.

Transistor Topics By LOU GARNER

WITH NO FILAMENT to burn out or elements to shake loose, the transistor is one of the most reliable of components. As reliability must be the key word in the design of military equipment, the U. S. Armed Forces have been extremely interested in the possibilities of this semiconductor amplifier since it was first announced by Bell Telephone Laboratories. Latest news is the adoption of a new policy by the Army . . . to use transistors wherever possible in all receivers and low-power transmitters operating up to 70 mc. and designed for combat areas.

And now this important word, reliability, is entering into the design of commercial equipment. From Philco comes word that its all-transistor radio will carry a five-year guarantee. During this period, the radio can be returned for free factory repairs. What's more, the guarantee applies to the battery as well for the first year! This unusually long guarantee is made feasible by the life expectancy of transistors, as well as by the use of high-quality components and rugged printed-circuit wiring panels.

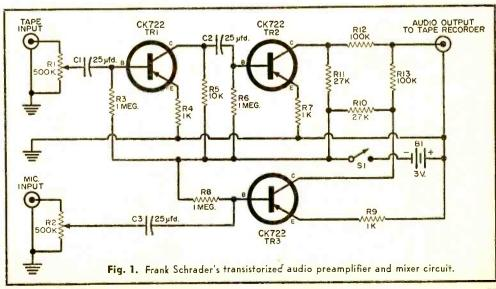
Readers' Circuit. We have been receiving a number of cards and letters which say . . . in essence . . . "don't forget

us—the hi-fi and audio fans." So this month we are featuring a circuit for a transistorized audio preamplifier and mixer. Submitted by reader Frank W. Schrader of 18 Carey Ave., Butler, N. J., this circuit uses three Raytheon transistors as resistance-capacity-coupled audio amplifiers

As shown in the diagram (Fig. 1), two separate channels are provided. The highgain channel (tape input) uses a two-stage amplifier; the low-gain channel (mike input) uses a single stage. Separate gain controls are provided for each channel (R1 and R2), and the amplified output signals are combined through isolating resistors R12 and R13.

In operation, base bias current for *TR1* is supplied through *R3*, with *R5* serving as the collector load. An unbypassed emitter resistor, *R4*, introduces degeneration to stabilize circuit operation. The second stage in the high-gain channel is essentially a duplicate of the first, with base bias supplied through *R6*, and *R11* acting as the collector load; *R7* provides the degeneration. The low-gain channel amplifier, *TR3*, is similar to the other stages.

Large-value electrolytic capacitors, C1, C2, and C3, are used to insure adequate



April, 1957

low-frequency response. Operating power is supplied by a 3-volt battery, B1, made up by connecting two penlite cells in series. Frank used miniature controls (Lafayette No. VC-18) for R1 and R2 in his model, but standard volume controls having an audio taper may be employed if space is not a problem.

You may want to make a few experimental circuit modifications. Frank suggests experimenting with the final values of base bias resistors R3, R6 and R8 to obtain the best compromise between over-all gain and signal distortion. While the values specified should be adequate in most cases, best results will be obtained if these resistors are chosen to match the individual transistors used. The final values should fall between 100,000 ohms and 2 megohms.

Finally, if the tape recorder, p.a. system, audio amplifier, or other instrument you

(A) (B) E = EMITTER B= BASE C = COLLECTOR RED DOT OR (C) (D) RED DOT Fig. 2. Identification of popular transistor lead connections. See text for details.

use with the preamp does *not* have a d.c. blocking capacitor in its input circuit, you may want to provide one. Simply connect a 0.5-µfd., 200-volt tubular capacitor between the juncture of *R12* and *R13* and the "hot" terminal of the output jack, in place of the direct connection shown.

Frank is a tape recording enthusiast. He has mounted an extra recording head on his tape recorder just in front of the existing head. He uses this as a pickup, feeding the signal into the "high-gain" (tape input) channel of the preamp. Here it is combined with a signal from a microphone fed into the "low-gain" (mike input) channel. The combined output signal is then fed into the input jack of the tape recorder itself, where it is re-recorded by the regular recording head.

This technique enables him to make multiple recordings with a single tape recorder. According to Frank, it's a cinch to sing a quartet with yourself if you rerecord the tape an appropriate number of times, adding a new "voice" each time.

But you'll find many applications for the preamp-mixer even if tape recording is not your pet passion . . . you can use it to combine signals from two musical instruments, from a microphone and an instrument, from a radio tuner and a microphone, or from phonograph pickup and microphone . . . in fact, wherever there are two audio signals you would like to combine.

Transistor Lead Connections. A popular and often-asked question concerns the identification of transistor lead connections. The connections for most common types are shown in Fig. 2, together with typical transistor body outlines. This sketch is *not to scale*. All lead connections are shown from the bottom of the transistor.

"High power" transistor connections are shown in Figs. 2(A) and 2(B). The arrangement used for CBS-Hytron's Types 2N155, 2N156, 2N255 and 2N256, as well as many similar types of other manufacturers, is given in Fig. 2(A). Note that the metal body or shell of the transistor serves as the collector terminal. A separate lead is provided for the collector electrode in power transistors with the pin arrangement shown in Fig. 2(B), but the collector is still connected internally to the metal shell. Typical units using this arrangement are Sylvania Types 2N68, 2N95, 2N101, and 2N143. Note that two of the pins are closer together; this provides the necessary "clue" to lead identification.

The arrangement shown in Fig. 2(C) is used in RCA Types 2N215, 2N217 and 2N269, among others. Leads are arranged

(Continued on page 115)

Transtopic Experiment No.



"Musical Light" Magic Toy

THIS is another in the series of transistor experiments that started in the March, 1956, issue. Reprints of the earlier experiments are available from Lafayette Radio, 165-08 Liberty Ave., Jamaica 33, N. Y. The last published experiment appeared in the March, 1957, issue on page 83.

As you move your hands over the "musical light" toy, making "magical passes," various tones and sounds emanate from the loud-speaker, changing with each movement of your hands. These movements are for stage effect only . . . for the actual position of the hands has little or no effect on the operation of the device. It is the shadow cast by the hands on a photocell that varies the tones.

The circuit is a standard two-transistor direct-coupled audio oscillator. The B2M Sun Battery (SP1) is substituted for the base resistor of transistor TR2. As the light intensity falling on SP1 is changed, the base resistance and the base bias current both change, shifting the operating frequency of the circuit.


With the wiring completed and checked, and the transistors installed, close switch S1 and allow a moderate

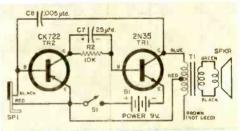
amount of light to fall on *SP1*. Pass your hand over *SP1* so that more or less shadow falls on the sensitive surface of this unit, and listen for the changes in audio tone. With practice, you may even be able to play tunes!


One precaution: too much or too little light may result in improper operation. Don't try to use the instrument in a completely darkened room . . . nor in bright sunlight. For the most mysterious effects, you can assemble the circuit in a closed box, with the photocell mounted in the top and more or less hidden from view.

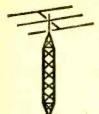
Have fun! And don't tell the "secret" of operation to your friends. Let them marvel at your ingenuity.

—Louis E. Garner, Jr.









THE TRANSMITTING TOWER

Herb S. Brier, W9EGQ

A PPEARANCE of a new transmitter or transmitter kit on the market always interests Novices and Generals alike. The most recent one is the Heathkit DX-20, which replaces the famous Heathkit AT1. The DX-20 has been assembled and tested for a report to the readers of the Transmitting Tower. You will get a good idea of what it looks like when assembled from the photographs below.

Technically speaking, the DX-20 is a crystal-controlled, 50-watt, bandswitching transmitter covering the amateur bands between 3.5 and 29.7. (This coverage includes the Novice 3.7-, 7.15-, and 21.15-mc. assignments.) It is housed in a handsome 13½" x 8½" x 7" grey cabinet and weighs

16 pounds.

Circuitwise, the DX-20 employs a 6CL6 crystal oscillator/frequency multiplier to drive a 6DQ6A, capable of feeding power into many different antennas via a pinetwork output circuit. Band changing is automatic through a rotary switch which selects appropriate taps on the air-wound oscillator and amplifier coils. A built-in milliammeter measures the 6DQ6A plate and grid currents to facilitate tuning. An internal power supply, utilizing a 5U4GB rectifier and choke-input filter, delivers 500 volts, d.c., at 125 ma.

Eighty-meter crystals are normally used

for 80-meter output from the DX-20 and may be used for 40- and 20-meter output. Forty-meter crystals are used for output on 40 through 10 meters. Access to the crystal socket, which is mounted inside the transmitter, is through an opening in the left side of the cabinet. A knob serves as the handle to the cover of this opening—the function of which has puzzled many who have seen pictures of the unit.


For the information of General Class operators, the output of any standard VFO tuning 160 meters or 80 meters and 40 meters, and equipped with its own power supply, can be plugged into the crystal socket of the DX-20 for VFO control. Crystal control is mandatory for Novice opera-

tors

Assembling the DX-20. Putting the DX-20 together should not be difficult for anyone who will carefully follow the step-by-step assembly instructions in the complete instruction manual furnished with the kit. All parts, except key, crystals, and antenna are furnished, and all holes are drilled. This reduces essential tools to pliers, two screwdrivers, a knife for removing insulation from wire, small-tipped soldering iron or soldering gun, and a small quantity of rosin-core solder.

Ten days of spare-time work is not too (Continued on page 119)

External and internal views of the Heathkit DX-20 which was assembled by the author.



HELP US OBTAIN OUR HAM LICENSES

In this section of the Transmitting Tower, the names of prospective amateurs requesting help and encouragement in obtaining their licenses are listed. To have your name listed, write to Herb S. Brier, W9EGQ, c/o POPULAR ELECTRONICS, 366 Madison Ave., New York Please print your name and address 17, N. Y. clearly. Names are grouped geographically by amateur call areas.

K1/W1 CALL AREA

Russell Studer, 82 Wainwright Circle W., So. Portland, Maine. (Code and theory) John Krzewicki (15), 1028 Walnut St., New-

ton Highlands 61, Mass. Phone: BI 4-6762. (Code and theory)

James Falcon, 50 Jay St., Rumford, R.I. Phone: GE 4-2238. (Theory)

Ray Archambault (13), Ingleside Ave., Worcester 4, Mass. (Code)

K2/W2 CALL AREA

Ernest Tischetti (14), 208-12 St., Brooklyn 15, N. Y. Phone: ST 8-6351. (Code)
Russell Walker (14), 35 Sleepy Hollow Dr., Packanack Lake, N. J. Phone: MOuntain View 8-3317M.

Ronald Stanczyk (13), 264 Forest Rd., Palisade, N. J. Phone: WH 3-6152. (Code and theory)

theory)
William Jewtraw Jr. (16), 51-53 71st St.,
Woodside 77, N. Y.
Richard L. Abbott, 952 Downing Rd., Valley
Stream, N. Y. (Code and theory)
Bobby Weinfeld, 1013 Bryant Ave., Bronx 59,
N. Y. (Code and theory)
Michael S. Zak, 9 Brighton 10 Path, Brooklyn

5 N. Y.

35, N. Y.

John Lewis, 24 Caroline Ave., Elmont, N. Y.

(Theory and selection of equipment)

Jimmy Volinsky, 1210 Elder Ave., Bronx 72,
N. Y. Phone: TI 2-2874. (Code and theory)

K3/W3 CALL AREA

Jackie Foote, 329 Massasoit St., Lester 13, Pa.

(Code and theory)

Thomas F. Nolan (14), 360 Lakeside Dr., Levittown, Pa. Phone: Windsor 6-4651. (Code and

theory)
Ed Price, 710 Grant Rd., Folcroft, Pa. (Code and theory

Thomas Howell, Petersburg, Pa. (Code and

Henry A. Tumpa, 30 Richard St., Coraopolis, Pa. (Code and theory)

K4/W4 CALL AREA

Larry Segrest, 1258 Pine Hills Rd., Orlando, la. (Theory) Fla.

Bobby Mills, 1261 Pine Hills Rd., Orlando, la. (Theory)

John Daniels, 325 Shepherd St., Raleigh, N. C. John Daniels, 325 Shepherd St., Raleigh, N. C. (Code and theory)
Donald Murray, 1780 N.E. 146th St., North Miami, Fla. Phone: 6-7725.

John Abramson, 7005 Fairfax Dr., Arlington 13, Va. Phone: JE 2-1145.

Roy L. Eger, Route 1, Box 291-M, Leesburg, Fla.

Fla.

Edsel Williams (13), 4 Maryland Ave., Greenville, S. C. Phone: 3-1553. (Code and theory)

K5/W5 CALL AREA

Edward Mikulencak, Box 304, Moulton, Texas. (Code)

Richie Hoff, 2828 N.W. 44th St., Oklahoma City, Okla.

William N. Thomas, Star Rt. 2, Box 31, Ana-

huac, Texas. (Code and theory)
Sanford Hutson (14), 2004 South Prairie,
Stuttgart, Ark. Phone: WA 2-6293. (Code and selection of equipment)

James McWain, 517 W. Prairie St., Arlington, Temas

Andrew L. Phillips, Star Route, Morton, Miss. (Code and theory)

K6/W6 CALL AREA

Samuel Martin Bledsoe, P.O. Box 261, Dinuba, Calif

nuba, Calif.

Steven Holzman (11½), 503 N. Arden Blvd.,
Los Angeles 4, Calif. (Code and theory)
Jerry Ziliak (15), 5506 W. 115 St., Los Angeles 45, Calif. (Code)
Lew Christy, 1336 Poplar St., San Bernardino, Calif. (Code, theory and selection of

equipment)
Gary Andersen (14), 936 Anza Dr., Pedro Valley, Calif. (Code and theory)

K7/W7 CALL AREA

Stephen Owen, 2405 E. Lincoln Way, Chey-

enne, Wyo. (Code and theory)

E. L. Wilson, 505 N. 41st St., Phoenix, Arizona.

E. L. Wilson, 303 N. 41St St., Phoenix, Arizona. (Code and General theory) Bob Schmieder, 6012 N. Second Ave., Phoenix, Arizona. Phone: CR 7-0357. Mike Irwin, 312 Park St., Grangeville, Idaho.

(Code and theory)
Jon Haterius, 200 Beacon Dr., Eugene, Ore.

K8/W8 CALL AREA

Lyle Rogers (14), 1115 Hawk St., Toledo, Ohio. Phone: LA 2972.

Ralph Wittman Jr. (14), 1044 Hawk St., Toledo, Ohio. Phone: KI-4377. (Code and theory)

Prof. Lloyd C. Rudy, 12113 Woodward Ave., Highland Park, Mich. Phone: TO 8-1387.

Dick Goodman, R.D. #1, Vienna, Ohio.

Phone: WArren 8-2032.

Jack R. DiBlasi, 16660 Stansbury, Detroit 35,
Mich. (Code and theory)
William Schuster, 72 Birckhead Pl., Toledo 8,
Ohio. Phone: CH 2-8680.
Trevert Blackburn, Box #148. Clyde, Ohio.
(Would like to trade SWL cards)
Wm. C. Thiele, 2555 Lakewood Ave., Detroit
15. Mich. (Code and theory)
Jerry Seelhoff (15), 625 N. Hickory St., Owosso, Mich. (Theory)

so, Mich. (Theory)
Russell Schroeder II. 11 Southlawn Ct., Sagimaw, Mich. Phone: PL 5-1020. (Code and

theory) Robert W. Kocsis, 1920 Merl Ave., Cleveland

9, Ohio. E. J. Camaglia, 13301 Littleton Rd., Garfield Hts. 25, Ohio. (Help in obtaining General Class

Rudge Kosteeka, 464 E. 272 St., Euclid 32, nio. Phone: REdwood 1-3872. (Code and Onio. theory)

K9/W9 CALL AREA

Daryl L. Waite (17), R.R. #1, Ursa, III. (Code) Dan Bednar, 7347 So. Mozart St., Chicago 29, III. Phone: GR 6-6711. (Code) Gilbert Grom (15), 525 So. Tenth St., DeKalb,

Ill Stephen Cook (16), 3538 N. DeQuincy St., Indianapolis 18, Ind. (Code and theory)

KO/WO CALL AREA

Neil Dresbach, Groton, S. D. (Code) James Donna, 2351 Harding St. N.E., Minneapolis 18, Minn. Paul Haefner (15), 4401 N. Second St., St.

Louis 7, Mo. (Code and theory)

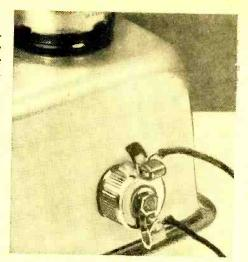
To help prospective amateurs obtain their Novice licenses, the Radio-Electronics-Television Manufacturers Association offers a set of code records (recorded at a speed of 331/3 rpm) and a Novice Theory Course for \$10.00, post-paid. The complete course or more information on it is available from RETMA, 1721 DeSales St., N.W., Washington 6, D. C.

Mike Connection Adapter

In experimental work, it is sometimes necessary to make quick wire connections to a male mike chassis connector. The easily made adapter shown at right solves this problem at little cost.

Obtain an Amphenol Type 75-CCC1 dust cover and chain (about 25 cents net). Clip off the chain and drill a 7/32" hole through the center of the flat side. Then place a small fiber extruded washer on each side of the hole, pass a ½"-long round-head 6-32 screw through washers (with the head on the inside), and fasten a size-15 Fahnestock clip under hexagon nut on the outside. This will insulate screw and clip from dust cover and provide a round-head contact on the inside. Now solder a size-15 Fahnestock clip onto side of dust cover as shown.

—Art Trauffer



Permissible Operating Range for Radio Control

R/C systems are widely used in such applications as model control, garage door opening, remote tuning of radio and TV receivers, switching lights, remote transmitter tuning, sounding of alarms, and telemetering. Flea-powered transmitters are also used in phono oscillators, wireless microphones, and metal locators. Experimenters find all of these applications useful, edu-

cational and—of course—entertaining. When such a system is NOT operated in the Citizens band or on an assigned control frequency, such as 27.255 mc., its distance coverage must be restricted; otherwise, it becomes an unlawfully operating radio transmitter.

The Federal Communications Commission defines operation of a transmitting device

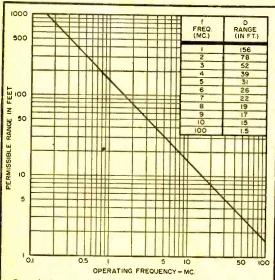
in this category as permissible when the signal strength of its transmissions does not exceed 15 microvoltsper-meter at a distance from the transmitter equal to operating wavelength (λ) divided by 2π .

Curiosity naturally arises in the mind of the prospective user of radio control as to the maximum distance which may be covered under these conditions at various operating frequencies. But many get bogged down in the calculations. Frequency must be changed to wavelength (in meters) and the result divided by 2π , which is 6.28. Then this answer must be converted into feet, since it comes out in meters. To save steps, the author has worked out a simplified equation: D=156.46/f, where D is permissible distance in feet and f is frequency in megacycles.

As an illustration of the use of this equation, consider the problem of a phono oscillator to operate at 1200 kc. (1.2 mc.), this point having been found to be clear on the receiver dial. Permissible distance is:

D=156.46/1.2=130.38 feet
To save the labor of making even this calculation, use table and graph at left.

-Rufus P. Turner, K6AI



Graph for determining permissible operating range, with range table for common operating frequencies at upper right. For operating frequencies equal to 1/10 f, multiply D values by 10; for operating frequencies equal to 10f, multiply D values by 0.1. Not all frequencies are entirely satisfactory for control purposes. At 50 to 100 kc., antennas must be very long. Above the broadcast band, care is necessary to prevent long-distance radiation. At very high frequencies, operating distance becomes too short for practical interest.

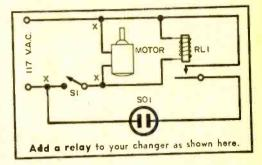
Record-Player Changer Will Shut Off Amplifier

Does your record player selfishly turn itself off but leave you to take care of the amplifier? My changer used to do that, until I took hold and shook it up a little. Just \$3.00 and about one hour of effort will easily take care of your changer, too.

All changers have a light duty switch to turn the motor off. This switch might be used to handle auxiliary equipment, but the amplifier load is much greater than the motor load, and the switch will not safely handle the additional current. Hence, a 117-volt a.c. relay is called for.

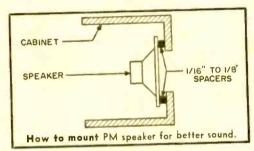
The relay should be mounted as far from the tone arm as possible in order to prevent hum from being induced in the magnetic cartridge by the relay field magnet.
The a.c. socket may be located anywhere that is convenient.

-Russell D. Shattuck



Improve Your Table Radio Speaker

When a small PM speaker is mounted in a small cabinet, the sound will sometimes tend to have a hollow cracker-box quality.



Eliminate this objectionable condition by locating the speaker slightly behind the front panel of the cabinet to provide a small air space between the panel and the speaker.

If the speaker is mounted on the receiver chassis, moving the whole chassis back slightly will do the trick. In the event that the speaker is mounted on the panel of the cabinet, small spacers $\frac{1}{16}$ " to $\frac{1}{8}$ " thick may be inserted between the speaker and panel, as shown in the diagram at left. The width of spacing depends on the size of the speaker and cabinet. Try various spacings until optimum results are obtained.—F. H. Tooker.

Space-Saving Idea for Electronics Workbench


One of the advantages of electronics as a hobby is that a large workshop is not necessary. Sufficient space for a workbench can usually be found even in a small house. The principal drawback to a small bench lies in the reduction of working space if a vise is permanently mounted to the bench.

On my bench, which measures only four feet long, I have solved this problem through the use of an interchangeable tool mount. Only the indispensable drill press is permanently attached to the bench. As shown in the photograph, wooden guides are bolted to the base of the drill press. Tools, such as a vise and grinder, are mounted on wooden bases which fit snugly within the guides.

As the need for it arises, each tool may easily be slipped into the mounting. This mounting permits the use of a number of tools which require a rigid mounting, and yet does not reduce the available working space. Incidentally, the drill press table makes a convenient place to set a test instrument so that it will be close to the

work but not in the way. Naturally, the guides can be mounted directly to the bench top at the most convenient location.

—Wm. B. Rasmussen



April, 1957

Tuning the Short-Wave Bands

=with Hank Bennett=

SHORT-WAVE LISTENING is a hobby attractive to people of all ages. Many of the steady contributors to this SWL column prove that statement. Some of them are well along in years, while at the other end of the scale several of the most active SWL's are teenagers. A good example is Silas Dunn, 712 South Cedar St., Little Rock, Ark. Silas will be thirteen years old on the date that this issue is released nationally. He is a seventh-grader in the Little Rock Junior High School.

Silas has found that equipment is not a big stumbling block to getting started in SWL'ing. He has used a standard broadcast receiver and, as shown in the accompanying photo, he is now DX'ing with a five-tube, four-band Silvertone Portable. He has this attached to a 59-foot inverted "L" antenna. During his first year of DX'ing, Silas heard over 70 countries. He has just started to receive QSL cards from such DX favorites as Radio Pakistan, Radio Ankara (Turkey), Radio New Zealand, and Radio Omroep Nieuw Guinea (Dutch New Guinea). Silas reports that his favorite station is Radio Australia because of its many fine programs that seem to be

Silas Dunn (on the left), and his brother, at the controls of his Silvertone portable receiver.

especially directed to short-wave listeners. He prefers the 20-meter band for reception of amateur stations, and likes the 19-, 25-, 31-, 49-, and 60-meter tropical bands for s.w. reception.

Station Listings. Your Editor would like to remind you that, although the times and frequencies in each month's station reports are correct at the time of writing, he cannot guarantee that they will be correct at time of publication. Many s.w. stations find it necessary to change their schedules and/or frequencies without notice. In most cases, however, the listing will prove to be correct.

In an attempt to serve the interests of the Novice SWL as well as the experienced DX'er, we list stations that are received with little difficulty. Most of the larger European transmitters can be heard throughout the United States. On the other hand, stations in Africa require dexterity and patience in tuning. Although they have been heard in the Eastern United

If you hear a call that you cannot identify, send a self-addressed and stamped card or envelope to Wade H. Williams, 2327 Wheeling St., El Paso, Texas. Mr. Williams has excellent reference material on U. S. Ships and Yachts, Radio and Air Navigation Aids, and other data that are helpful to SWL's. This service, which is free of charge, covers most phases of s.w. radio with the exception of short-wave broadcast stations and amateur radio stations.

States, they present a formidable challenge to DX'ers in the Middle and Far West. You will find these stations listed under Angola, French Equatorial Africa, French West Africa, and Nigeria; they are best received during middle and late afternoons (EST) in the 60- to 80-meter tropical band (3300 to 5000 kc.).

Club Notes. The two Swedish Clubs, The Universal Radio Club and the Swedish Amateur Radio Club, have joined to become one club. It is now known as SARC, The Swedish Allround Radio Club. The address is Box 440, Hoor, Sweden.

(Continued on page 123)

POPULAR ELECTRONICS

ESSENTIAL!

For every reader of this magazine.

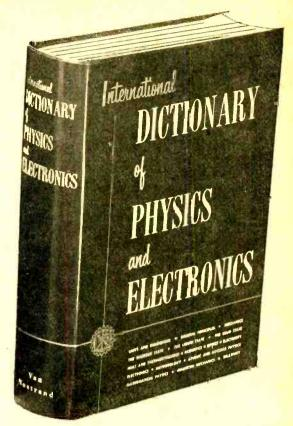
For the first time! A unique new dictionary of physics and electronic terms to meet the demands of our electronic and atomic age.

OVER 12,000 TERMS! OVER 500,000 WORDS! OVER 1000 PAGES!

Now you can find all the principal terms in one big book, covering pure and applied science, that will be most helpful in your work.

Each of the more than twelve thousand definitions and articles have been chosen and written to supply quickly and exactly, clear and unambiguous definitions.

They include laws, relationships, equations, basic principles and concepts, as well as the most widely used instruments, apparatus and their components. All definitions, wherever possible, which have been established or recommended by recognized groups are included. Many terms that have been defined from the subject areas bordering on physics will be especially helpful. And, for those without an extensive mathematical background, both explicit and discursive



statements and entries are given, as well as the definitions of the more common mathematical terms encountered.

More than five years of planning and preparation by a distinguished group of scientists and educators were needed to produce this important volume. Thumb indexed for convenience, and containing a helpful cross referencing plan, it is perhaps the most valuable addition to your professional library you can make. Order your copy for 10 days free examination. Actually see and use this great book to prove its immense value to yourself.

SPECIAL OFFER


To enable you to quickly and easily acquire this monumental work send only a small first payment of \$5.00 (plus postage) and then just \$5.00 a month for three months until the purchase price of \$20.00 is paid in full. Act now while this offer lasts! Fill out and mail the coupon today.

D. VAN NOSTRAND COMPANY, Inc.

Princeton, N. J.

Save! Send \$20.00 with order and we pay postage.

D. VAN NOSTRAND COMPANY, Inc. 120 Alexander St., Princeton, N. J.
Gentlemen: Kindly send me your new International Dictionary of Physics and Electronics. I want it on easy terms. After 10 days I will either remit \$5.00 (plus postage) and then pay \$5.00 per month for three months, or I will return book post paid, and owe nothing.
NAME
ADDRESS
CITYZONESTATE




BUILDER'S KORNER

A LTHOUGH it was our first intention to omit "Kit Builder's Korner" in this issue (to test reader reaction), we ran across such a hot item that it seemed imperative to do an about-face. The item in question is the "Power-Lab" Model 711 or 713 manufactured by Precise Development Corp., Oceanside, N. Y.

We were particularly attracted to the "Power-Lab" because here at long last is

designed particularly for the fellow who knows his way around electronics.

Special Features. There are several unusual components employed in the "Power-Lab." The square selenium plates seen in the foreground of photo at left must be assembled by the kit builder. Protection of the "Power-Lab" is provided by a miniature circuit breaker; this unit should not be tampered with—so don't let your



an instrument that permits operating 6- or 12-volt automobile radios from the lab or workshop bench. It loafs along at a 10- to 15-ampere output that would have jerrybuilt low-voltage rectifiers gasping for breath.

If you need an a.c. line ammeter, the "Power-Lab" becomes one at the throw of a switch. It can also measure wattage taken from the line, isolate the 117-volt a.c. line whenever necessary (a big factor when working on a.c.-d.c. radios or TV sets), or even act as a variable voltage supply. In fact, the "Power-Lab" can be used to charge batteries.

Putting It Together. The method of showing inter-component connections is unusual (color is used extensively) and should help those who have doubts of their kit wiring ability. About the only word of caution that your editors can provide concerning the "Power-Lab" is that you should wire it up carefully—and, if you're a rank novice, preferably do it under competent supervision. The "Power-Lab" is

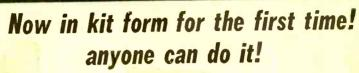
curiosity run away with you. The giantsize capacitor, exceeding 1000 µfd., is required in the low-voltage filtering circuit to insure smooth d.c. output.


Comment. The "Power-Lab" is an instrument for the lab or service shop, and can be employed particularly well in TV servicing and car radio servicing.



The "Power-Lab" is conveniently portable.

Build it yourself Famous BOGEN DB20 Amplifier





BUILD THE BEST! Of 3 dozen, hi-fi amplifiers examined, a famous consumer testing organization found the BOGEN DB20 to be the finest! Take a look at the specifications at the right and you'll see why. It's the ideal 20-watt amplifier for any home installation. Never before has BOGEN offered any kit. Now you can do it yourself and save up to one third of the regular price!

STEPpak* MAKES IT EASY.

All parts needed for each step are packaged together in a separate envelope. No guesswork. No mistakes. No trouble identifying what goes where. Even the wires are pre-cut to the proper length. Detailed STEP-BOOK tells you and shows you exactly what to do every step of the way, and gives basic theory in non-technical language so that you understand why your amplifier works so much better than any other.

NO EXPERIENCE NEEDED.

No knowledge of electronics or hi-fi required. Anyone who can turn a screwdriver can build this DB20. A great do-it-yourself project. A gift that will always be remembered. Complete BOGEN guarantee. See your BOGEN dealer now.

DB20 SPECIFICATIONS

CONTROLS

Separate 5-position loudness contour selector; 4 input positions; 7 record equalization positions; continuously variable damping factor control; separate continuously variable bass and treble controls; volume control.

SPECIFICATIONS


0.3% distortion at 20 watts; peak 30 watts; response, 20-20,000 cps ± 0.7 db.

Price to be announced

with instructions, tubes and sockets

FOR THE SMALLER SYSTEM

BOGEN DB110 12-watt Amplifier Kit. Assemble this BOGEN DB110 at home. Only 0.65% distortion at rated 12 watts; response, ± 0.5 db from 15-30,000 cps. 4 controls: volume, separate continuously variable treble and bass controls, one control provides four input selector positions plus 3 record equalizer positions.



Price to be announced

with instructions,

SEE YOUR BOGEN DEALER

 Or write to us today for his name & address.
 David Bogen Co., Inc.,
 P.O. Box 500, Paramus,
 New Jersey.

component or kit...buy

Bogen HIGH PEDELITY

because it sounds better

-COPYRIGHT

April, 1957



the superb new HF-50K
POWER AMPLIFIER KIT from

Kegency

YOU ASSEMBLE IT
YOURSELF AND SAVE \$100!

If you know how to solder two wires together, you can now enjoy matchless amplifier performance—50 of the cleanest watts you've ever heard—for the price of a 20-watt unit!

ever heard—for the price of a 20-watt unit! The Regency HF-50K gives the audio perfectionist plenty of reserve power to handle the increased dynamic range of present day program sources and to drive low efficiency, wide range speakers. High stability and low phase shift prevent bounce or flutter when amplifier is pulsed. Frequency response: ±0.2 db, 20 to 20,000 cps. IM and harmonic distortion: less than 1% at 50 watts.

Striking black base and gold finished metal cage provide "show piece" styling that makes cabinet mounting a needless extravagance.

The HF-50K can be put together in about four hours. No shock hazard. Separate chassis and wrap-around base permit ready access to all points while connecting circuits. Easy to follow directions included.

Regency Kit Model HF-50K... the ampli-


Regency Kit Model HF-50K... the amplifier buy of a lifetime ... only \$74.50 complete! See it now at your distributor, or write:

REGENCY

-also available wired and tested, Model HF-50A \$89.50

DIVISION, I.D.E.A., Inc.

Dept. D • 7900 Pendleton Pike INDIANAPOLIS 26, IND.



LEVEL TAPE SQUARE

An accurate and unbreakable level, a square at the lower right corner, and a 10' replaceable Wyteface tape have been combined into a three-way tool. The "LST"



level tape square is appropriate for home, workshop or professional use, and is available at hardware stores for \$1.98. Accurate inside and outside measurements are assured by the tape's sliding end-hook, and the rugged, die-cast case is chrome-plated. (Keuffel & Esser Co., Hoboken, N. J.)

CAPACITOR-RESISTOR ANALYZER

Model CRA-2 helps remove the guesswork from circuit trouble-shooting. When making leakage current measurements, the values are read directly from the meter while the rated operating voltage is applied to the capacitor. In addition, the



vacuum-tube ohmmeter scale reads accurate insulation resistance of capacitors.

The extended-range calibrated power factor control permits power factor measurements of electrolytic capacitors rated as low as 6 w.v.d.c. and as high as 600 w.v.d.c. Rapid "in circuit" tests for short, (Continued on page 98)

Always say you saw it in-POPULAR ELECTRONICS

HEATHKITS... are fun to build, and you save by dealing directly with the manufacturer!

It's easy to follow simple step-by-step directions with large-pictorial diagrams as your guide. You save labor costs and get more real quality for less money.

Your greatest dollar value in fine kit-form equipment. BUDGET YOUR PURCHASE . . .

We invite you to take advantage of the HEATH TIME PAYMENT PLAN on any order amounting to \$90 or more. Just 10% down, and the balance ir. twelve easy monthly payments. Write for complete details.



MODEL V-7A

\$2450

Shpg. Wt. 7 lbs.

\$2.45 DWN...

\$2.06 MO.

... etched circuit board

Largest selling VTVM in the world!

HEATHKIT VACUUM TUBE VOLTMETER KIT

Sensitivity and reliability are combined in the V-7A. It features 1% precision resistors, large 41/2" panel meter, and etched circuit boards. AC (RMS) and DC voltage ranges are 0-1.5, 5, 15, 50, 150, 500 and 1500. Peak-to-peak AC ranges are 0-4, 14, 40, 140, 400, 1400 and 4000 volts. Ohmmeter ranges provide multiplying factors of X1, X10, X100, X1000, X10K, X100K and X1 megohm. New improved . . full 5" size ... etched circuit for only



Shpg. Wt. 21 lbs.

\$4.25 DWN...

MCDFL OM-2



HEATHKIT 5" PUSH-PULL OSCILLOSCOPE KIT

This new and improved oscilloscope You can have a full 5" oscilloscope at the remarkably low price of only \$42.50. The OM-2 provides wider vertical frequency response, extended sweep generator coverage, and increased stability. Vertical channel is essentially flat to over 1 MC, and down only 6 DB at 1.5 MC. The sweep generator functions from 20 CPS to over 150 KC. Amplifiers are push pull, and modern etched circuits are employed in critical parts of the circuit. A 5BP1 cathode ray tube is used. The scope features external or internal sweep and sync, one volt peak-to-peak reference voltage, threeposition step attenuated input, adjustable spot shape control, and many other "extras."



MODEL M-1 \$ 1 50 Shpg. Wt. 3 lbs.

\$1.45 DWN., \$1.22 MC.

Compact, portable . . . a favorite in the home and in the service shop

HEATHKIT HANDITESTER KIT

Measures AC or DC voltage at 0-10, 30, 300, 1000, and 5000 volts. Direct current ranges are 0-10MA and 0-100MA. Ohmmeter ranges are 0-3000 and 0-300,000 ohms. Sensitivity is 1000 ohms/volt. Features small size and rugged construction in sleek black bakelite case.

HEATH COMPANY . BENTON HARBOR 10, MICH. A Subsidiary of Daystrom, Incorporated





\$3.60 DWM. \$3.02 MO.

Shpg. Wt. 18 lbs.

BRAND NEW MODEL

HEATHKIT

CW TRANSMITTER KIT

Here is a straight-CW transmitter that is one of the most efficient rigs available today. It is ideal for the novice, and even for the advanced-class CW operator. This 50 watt transmitter employs a 6DQ6A final amplifier, a 6CL6 oscillator, and a 5U4GB rectifier. It features one-knob band switching to cover 80, 40, 20, 15, 11 and 10 meters. It is designed for crystal excitation, but may be excited by an external VFO. A pi network output circuit is employed to match antenna impedances between 50 and 1000 ohms. If you appreciate a good signal on the CW bands, this is the transmitter for you!



MODEL SG-8

\$1.64 MO.

\$1.95 DWN...

MODEL AR-3

HAM BANDS CLEARLY MARKED

incl. Fed. Excise Tax (less cabinet) Shpg. Wt. 12 lbs.

\$3.00 DWN., \$2.52 MO

HEATHKIT RF SIGNAL GENERATOR KIT

POPULAR WITH SERVICEMEN

Produces RF signals from 160 KC to 110 MC on fundamentals on 5 bands, and covers 110 MC to 220 MC on calibrated harmonics. Output may be pure RF, RF modulated at 400 CPS, or audio at 400 CPS. Prealigned coils eliminate the need for calibration after completion.



MODEL GD-1B

\$2.00 DWN... \$1.68 MO.

Shpg. Wt. 4 lbs.

FULL SET OF COILS INCLUDED WITH KIT

HEATHKIT GRID DIP METER KIT

An instrument of many uses for the ham, experimenter, or serviceman. Useful in locating parasitics, neutralizing, determining resonant frequencies, etc. Covers 2 MC to 250 MC with prewound coils. Use to beat against unknown frequency, or as absorption-type wave-

HEATHKIT COMMUNICATIONS-TYPE ALL BAND RECEIVER KIT

This receiver covers 550 KC to 30 MC in 4 bands, and is ideal for the short wave listener or beginning amateur. It provides good sensitivity and selectivity, combined with good image rejection. Amateur bands clearly marked on illuminated dial scale. Employs transformer-type power supply - electrical bandspread - antenna trimmer - separate RF and AF gain controls - noise limiter - headphone jack - and automatic gain control. Built in BFO for CW reception.

CABINET: Fabric-covered cabinet with aluminum panel as shown. Part 91-15A. Shipping wt. 5 lbs., \$4.95 incl. Fed. Ex. Tax, \$.50 dn., \$.42 mo.

HEATH COMPANY . BENTON HARBOR 10, MICH. A Subsidiary of Daystrom, Incorporated




EASY TO BUILD A "LEARN-BY-DOING" EXPERIENCE

HEATHKIT BROADCAST BAND RECEIVER KIT

You need no previous experience to build this table-model radio. It covers 550 KC to 1620 KC and features good sensitivity and selectivity. A 51/2" speaker is employed, along with high-gain miniature tubes and a new rod-type antenna. The power supply is transformer-operated. The kind of a set you will want to show off to your family and friends. Construction is simple. You "learn by doing" as the project moves along.

CABINET: Fabric-covered plywood cabinet as

shown. Shipping Wt. 5 lbs., 50 dwn., .42 mo., part No. 91-9A. \$4.95 incl. Fed. Excise Tax.



AODEL BR-2

\$1895

incl. Fed. Excise Taz (less cabinet)

\$1.90 DWN. \$1,59 MO. Shpe. Wt. 10 lbs.



incl. Fed. Excise Tax \$1.80 DWN., \$1.51 MO.

MODEL A-7D

\$1795

Shpg. Wt. 10 lbs.

REAL HI-FI PERFORMANCE AT MINIMUM COST HEATHKIT 7-WATT

AMPLIFIER KIT

This 7-watt amplifier is more limited in power than other Heathkit models, but still qualifies for high fidelity, and its capabilities exceed those of many so called "high fidelity," phonograph amplifiers. Using a tapped-screen output transformer, the model A-7D provides a frequency response of \pm 1½ DB from 20 to 20,000 CPS. Total distortion is held to surprisingly low level. The output stage is pushpull, and separate bass and treble tone controls are provided.

Model A-7E: Similar to the A-7D

except that a 12SL7 tube has been added for preamplification. Features two inputs, RIAA compensation, and extra gain. \$20.35, incl. Fed. Excise Tax, \$2.04 dwn., \$1.71 mo. MODEL CR-1

incl Fed Excise Tax Shpg. Wt. 3 lbs.

\$.80 DWN., \$.67 MO.

... INTEREST'NG PROJECT FOR ALL AGES

HEATHKIT CRYSTAL RECEIVER KIT

The crystal radio of dad's day is back again, but with big improvements! Sealed diode eliminates "cats whisker" Uses two high-Q ank circuits to tune 540 to 1600 KC. No external power required. Easy to build.

FOR AMATEJR OR PROFESSIONAL

PHOTOGRAPHERS HEATHKIT

ENLARGER TIMER KIT

This is an easy-to-build device for use by photographers in controlling their enlarger. It covers the range of 0 to 1 minute with a continuously variable control. Handles up to 350 watts. T ming cycle controlled electronically for maximum accuracy.



MODEL ET-1

Shpg. Wt. 3 lbs. \$1.15 DWN., \$.97 MO.

HEATH COMPANY . BENTON HARBOR 10, MICH.

A Subsidiary of Daystrom, Incorporated



NEW EDGE-LIGHTED TUNING DIAL FOR IMPROVED READABILITY

HEATHKIT HIGH FIDELITY FM TUNER KIT

This FM tuner can provide real hi-fi performance at an unbelievably low price level. Covering 88 to 108 MC, the modern circuit features a stabilized, temperature compensated oscillator, AGC, broad-banded IF circuits, and better than 10 UV sensitivity for 20 DB of quieting. A ratio detector is employed for high efficiency, and all transformers are prealigned, as is the front end tuning unit. A new feature is the edge-lighted dial for improved readability, and a new dial cord arrangement for easier tuning. Matches the models WA-P2 and BC-1. Easy to build.



MODEL FM-3A

\$2595

incl. Fed. Excise Tax (with cabinet) Shpg. Wt. 7 lbs.

\$2.60 DWN... \$2.18 MO.



\$2.60 DWN., \$2.18 MO.

incl. Fed. Excise Tax (with cabinet) Shpg. Wt. 8 lbs.

NEW EDGE-LIGHTED TUNING DIAL. MATCHES MODEL FM-3A

HEATHKIT BROADBAND AM TUNER KIT

The BC-1 was designed especially for high fidelity applications. It features a low-distortion detector, broad band IF's, and other characteristics essential to usefulness in hi-fi. Sensitivity and selectivity are excellent, and audio response is within ± 1 DB from 20 CPS to 2 KC, with 5 DB of pre-emphasis at 10 KC to compensate for station rolloff. 6 DB signal to noise ratio at 2.5 UV. Covers 550 to 1600 KC. RF and IF coils are prealigned, and the power supply is built in. Features AVC, 2 outputs, and 2 antenna inputs. Tuning dial is edge-lighted for high readability.

MODEL A-9B

Shpg. Wt. 23 lbs. \$3.55 DWN., \$2.98 MO.



FULL 20 WATTS FOR PA OR HOME APPLICATIONS

HEATHKIT 20-WATT AMPLIFIER KIT

This high-fidelity amplifier features full 20watt output using push pull 6L6 tubes. Builtin preamplifier provides 4 separate inputs, selected by a panel-mounted switch. It has separate bass and treble tone controls, each offering 15 DB boost and cut. Output transformer is tapped at 4, 8, 16, and 500 ohms. Designed primarily for home installation, but used extensively for public address applications. True high-fidelity performance with frequency response of ± 1 DB from 20 CPS to 20,000 CPS. Total harmonic distortion only 1% (at 3 DB below rated output).

HEATH COMPANY . BENTON HARBOR 10, MICH. A Subsidiary of Daystrom, Incorporated




FEATURES GOOD LOOKS

AND HIGH PERFORMANCE

HEATHKIT HIGH FIDELITY SPEAKER SYSTEM KIT

The model SS-1 covers 50 to 12,000 CPS within ± 5 DB, and can fulfill your present needs, and still provide for the future. It uses two Jensen speakers and has a cross-over frequency of 1600 CPS. The speaker system is rated at 25 watts, and the impedance is 16 ohms. The enclosure is a ducted-port bass reflex type and is most attractively styled. It is easy to build and can be finished in light or dark stain to suit your taste.



MODEL SS-1

\$2095

\$4.00 DWN... \$3.36 MO.

Shpg. Wt. 30 lbs.



MODEL SS-1B

\$8.40 MO. Shpg. Wt. 80 lbs.

ATTRACTIVE STYLING MATCHES MODEL SS-1 HEATHKIT HIGH FIDELITY

RANGE EXTENDING SPEAKER SYSTEM KIT

The SS-1B is designed especially for use with the model SS-1. It consists of a 15" woofer and a compression-type super tweeter to add additional frequency coverage at both ends of the spectrum. Crossover frequencies are 600, 1600, and 4,000 CPS. Together, the two speaker systems provide output from 35 to 16,000 CPS within ± 5 DB. The kit is easy to assemble with precut and predrilled wood parts. Power rating is 35 watts, and impedance is 16 ohms.

Free 1957 CATALOG

Our new 56-page 1957 catalog describes more than 75 different kit nodels for experimenters, hams, students, engireers, industrial Imboratories, etc. Send for your free popy now!



HOW TO ORDER

m's simple - just identify the kit you desire by its model number and send your order to the address listed below. Or, if you would rather budget your purchase, send for details of the Heath Time Payment Plan!

ORDER BLANK

HEATH COMPANY . BENTON HARBOR 10, MICH. A Subsidiary of Daystrom, Incorporated

Name Addre City_			SHIP VIA Parcel Post Express Freight Best Way
Quantity	1tem	Model No.	Price
postage encl	check money order for general post orders include postage for weight shown. osed for bs. On express include transportation charges be collected by the express ject to change without notice.	POSTAGE	

Globe Chief Kit

	Only \$500 per mo.				
Pay \$5.	00 Down				10
	Sash Price:		94 61	(
A 90 wa	tt Xmttr. (75	watts for			

se). Completely band-, 160-10M. Built-in, switching. switching, 100-10M. Built-in, well-filtered power supply. Pi-Net matches most antennas, 52-600 ohms. Modified Grid-Block keying for max. safety. Provisions for VFO input and operation. Fully shielded for TVI-reduction. Easy to assemble; kit contains complete simplified manual, pre-punched chassis, and all parts with wires pre-cut and pre-tinned. Completely wired: \$64.95.

THE WRL Printed Circuit Only Screen Modulator Kit \$**13**95

Designed for use with WRL Globe Chief; may be used with Heath AT-1, Johnson Adventurer, Knight 50 watt, etc. Permits radio-fone operation of CW Xmttr. at min. cost. Self contained. All connections to Xmttr. included. Detailed assembly manual.



THE WRL Printed Circuit TRANSISTOR CODE OSCILLATOR



Pleasant audio tone. Screw terminal input key; output jacks receive standard phone tips. Complete with two pen cell batteries and detailed instructions structions. Only \$395

Write for complete information on WRL's Globe Scout Xmttr. and Globe Spanner Beams.

and the latest list of Reconditioned Eapt. with Factory-New Guarantee

Here's Just A Sample: Heath AR-2 \$22 50 National NC-57 69.00 Johnson Adventurer \$34.50 Heath AT-1 19.95 RME-84 65.00

Diagra sand samulate tot

City & State:__



r icase sen	a complete	into on the	124
Name:			
Address:_			

WORLD RADIO LABORATORIES 3415 West Broadway Council Bluffs, Iowa

Have Your Head Examined?

(Continued from page 67)

you know for sure that everything else is all right (your turntable level and your stylus pressure are correct), you may have reason to suspect lack of compliance.

No accurate, sensitive test for compliance is available for home use. To measure such small forces as effect the sideways motion of a phono pickup takes rather fancy machinery. But you might try this rough "rule of the thumb." Let the stylus rest on the crest of your thumb nail. Then gently wiggle your thumb back and forth a small fraction of an inch—no further than the width of a record groove. If the stylus follows this short motion, chances are that its compliance is all right. It will then follow the undulations of the record groove with equal ease. But if the stylus remains ramrod while your thumb slides under it, ask your dealer about it. He may advise you to replace the stylus assembly or, if you use a moving coil pickup, to send it to the factory for fitting a new stylus.

Dirt, plain or otherwise, is as natural to a stylus as to a pig. They just dig it up. Yet while pork is none the worse for it, music is. During the play of a single 12-inch LP side, the stylus literally sweeps up



WUERTH TUBE-SAVER

By reducing high inrush voltage the TUBE-SAVER lets tubes warm up slowly, eliminoting the greatest cause of tube failure . PROVEN TO TRIPLE the life of all tubes including the expensive internal tubes including the expensive picture tube. The TUBE-SAVER will pay for itself many times over . . . Just plug in to operate.

P	PROVEN IN MILITARY USE	
		-
	Please send meW	
	Enclosed is my check (or money order) fo	or \$
	Name	
	Street	
	CitySto	äte
	Wuerth Tube-Saver Corp. 9125 Livernois	
	Detroit 4, Michigan.	

. JOBBER & DEALER INQUIRIES INVITED .

Always say you saw it in-POPULAR ELECTRONICS



Here's a special high fidelity catalog that you'll find particularly useful, because we have included only equipment which we at Musi Craft consider the best-from the standpoint of compatibility and stable operating efficiency—in every price range.

Page after page pictures the newest high fidelity equipment with

detailed information about characteristics and specifications.

Whatever you want—whatever you need—speakers, tuners, amplifiers, turntables, "do-it-yourself" kits, etc.—MusiCraft's new catalog features all the top quality components from leading manufacturers.

Send now for your free c	opy of the new MUSICRAFT HIGH FIDELITY CATALOG:
MusiCraft 48-B East Oak Street Chicago 11, Illinois Delaware 7-4150	name address zone state

SURPLUS SAVINGS



SPEAKER Alnico V Magnet

Lots of 80 \$.99 each Less than 80 \$1.19 each

21/2" 31/2" 4" x 6" \$1.95 ea. ·\$1.95 ea. 6" x 9 1.75 ea 2.45 ea. 1.75 ea. 8" 2.45 ea. 1.75 ea. 10" 2.95 ea. " x 7" 12" 1.95 ea. 3.95 ea.

6"—1800 ohm Field, Electro Dynamic Speaker..\$1.49 ea.

Solenoids



Telephone \$7.95 ea.

Latching relay type .99 ea.



Foot \$5.95 ea

MALLORY CAPACITORS #FP227.3 30-30-MFD 350-350 Volt

FP 135 30 MFD 350 Volts

\$1.49 ea. \$0.95 ea.

D.P.D.T. TOGGLE SWITCHES, BAT HANDLE Minneapolis-12TS1-5

Honeywell AN 3027-6 12TS1-8 AN 3027-8

\$1.98 eg.



SPECIAL Door Catch Magnets \$.79 ea.



¶ 19 ea



Transformers Transistor Experimental \$1.95 ea.

Output Transformers

Output Transformers . S.55 ca.

Amphenol Plugs, #91-MC4M,
4 prong . S.49 ea.

Sockets . S.04 ca.

DEPOSIT WITH ORDERS ON C.0.D. CASH ORDERS PREPAID

ELECTRONICS 417 Fernando Court, Glendale, Calif.

about 2½ miles of groove—the curviest, nookiest dust-catcher you ever saw. Mounting in miniature heaps and forming pinhead balls around the stylus shank, the caked dirt clogs the free motion of the stylus. Besides, the magnet poles always seem to find some metal filings to clasp to their bosoms. Result: distortion and muffling of the highs.

Again the home remedy is simple and effective. During your regular "head examination," just pry loose these little pads of dirt. Do it gently with a pin, and don't bend the stylus shank. Don't use alcohol, carbon tetrachloride or similar solvents. These might attack the small rubber damping blocks of the stylus suspension and bring about premature arthritis (see p. 67). In that case, the cure may be worse than the disease. So keep it dry.

A more or less regular "head check" along these lines is a fine prophylactic for audio complaints. When there's trouble in the head, it won't helpyou to drag outyour signal tracers, oscilloscopes, and what-haveyou. They'll give you no clue. A defective phono pickup head poisons your music at the source, where no signal tracer can catch it. In a high percentage of hi-fi ailments, you will save yourself a futile run-around by going right to the head! -30-



BUILD 16 RADIO

CIRCUITS AT HOME

with the New Improved 1957 PROGRESSIVE RADIO "EDU-KIT"

A Practical Home Radio Course

Now Includes
SOLDERING IRON, HIGH
SIGNAL TRACER, COD IRON, HIGH TESTER FIDELITY OSCILLATOR. SIGNAL INJECTOR

- No Knowledge of Radio Necessary
- No Additional Parts or Tools Needed
- Excellent Background for TV

NOW! FREE TOOLS WITH 'EDU-KIT

WHAT THE "EDU-KIT" OFFERS YOU

The "Edu-Kit" offers you an outstanding PRACTICAL HOME RADIO COURSE at a rock-bottom price. Our Kit is designed to train Radio & Electronics Technicians, making use of the most modern exception of the modern except

You do not need the slightest background in radio or science. Whether you are interested in Radio & Electronics because you want an interesting hobby, a well paying business or a job with a future you be the second to the second for the second for the paying business or a job with a future you want an interesting hobby, a well paying business or a job with a future you have the the second for the paying business or a job with a future you had been except for many pleasant hours in constructing the radios from the schematics in your book, and have learned a great deal from them. Being as I am interested in Radio, I consider the moncy spent for your course as a wise moncy spent for your course as a wise fourse by actually doing than I did from an expensive course. "Many thousands of individuals of all ages and backgrounds have successfully used the "Edu-Kit" has been

carefully designed, step by step, so that you cannot make a mistake. The "Edukit" allows you to teach yourself at your own late. No instructor is necessary.

The "Edu-Kit" is also used for sourself at your of study, extra-curricular activities, indistrial personned training by Jr. High Schools, From the study of the

PROGRESSIVE TEACHING METHOD

The Progressive Radio "Edu-Kit" has been tric current, whether AC or DC.

The Progressive Radio "Edu-Kit" is the foremost educational radio kit in the world, and is universally accepted as the standard in the field of electronics training. The "Edu-Kit" uses the modern educational principle of "Learn by Doing." Therefore you construct, learn schematics, study theory, practice trouble-shooting—all in a closely integrated program designed to provide an easily-learned, thorough and interesting background in radio. You begin by examining the various radio parts of the "Edu-Kit." You begin by examining the various radio parts of the "Edu-Kit." With this first function, theory and wiring of these parts. Then you studions, learn theory, practice testing and trouble-shooting, and ly, on a progressive manner, and at your own radice testing and trouble-shooting, and progressive manner, and at your own rady your will find yourself constructing more advanced multi-tube radio circuits, and doing work like a professional Radio Technician.

THE "EDU-KIT" IS COMPLETE

You will receive a parts and instructions necessary to baild 16 different radio and electronica circuits, each guaranteed coefficient of the conting the coefficient of condensers, resistors, tie strips, coils, hardware, tubing, punched metal chassis, Instruction Manuals, etc.

In addition, you receive Printed Circuit enastis, special tube sockets, hardware and instructions. You also receive a useful set of

tools, a professional electric soldering ron, and a self-powered Dynamic Radio & Electronics Tester. The "Edu-Kit" also includes Code Instructions and the Progressive Code Oscillator, in addition to F.C.C.-type Questions and Answers for Radio Amateur License training. You will all proceed to the Progressive Signal Code of the Progressive Signal of the Pr

FREE Hi-Fi, Radio & TV Servicing Manuals on request (see coupon below) SERVICING LESSONS

Reg. U.S. Pat. Off.

You will learn trouble-shooting and servicing in a rongressive manner. You will learn spreading the popular on the sets that you will learn symptoms and causes of troubles in home, portable use the professional Signal Tracer; the unique Signal Injector and the professional Signal Tracer; the unique Signal Injector and the professional Signal Tracer; the will be able to do many a repair job for your friends and neighbors, and charge fees which will far exceed the price of the "Edu-Kit." Our Consultation Services will help you with any technical problems you will help you with any technical problems bury. Conn. writes: "I have repaired noney. The "Edu-Kit." paid for itself. I was ready to spend \$240 for a County of the tracer was ready to spend \$240 for a County

FROM OUR MAIL BAG

Ben Valerio, P. O. Box 21, Magna, Utah: "The Edu-Kits are wonderful. Here I am sending you the questions and also the answers for them. I have been in Radio for the Radio Kits, and like to build Radio Testing Equipment. I enjoyed every minute I worked with the different kits; the Signal Tracer works fine. Also like to let you know that I feel proud of becoming a member of your Rad Robert L. Shuff, 1534 Monroc Ave., Huntington, W. Va.: "Thought I would drop you a few lines to say that I received my Edu-Kit, and was really at accept the sum of th

CONSULTATION SERVICE

One of the most important aspects of the "Edu-Kit" is the Free Consultation Service which we provide. Our staff of experts carries on an extensive correspondence with students in all parts or the world. Our defension of the world considerable to the consultation of the world control of the world control of the world control of the material covered in the "Edu-Kit" course, or encountered in other experiences in the field of electronics.

UNCONDITIONAL MONEY-BACK GUARANTEE

FREE	EXTRAS
------	--------

 SET OF TOOLS ● RADIO & ELEC-TRONICS TESTER . ELECTRIC SOL-DERING IRON . TESTER INSTRUC-TION MANUAL . HIGH FIDELITY GUIDE • QUIZZES • TELEVISION BOOK . RADIO TROUBLE-SHOOT-ING BOOK . MEMBERSHIP IN RADIO-TV CLUB: CONSULTATION SERVICE • FCC AMATEUR LICENSE TRAINING . PRINTED CIRCUITRY

		IRECT FROM	
RECEIVE	FREE BONU	S RESISTOR	KIT WORTH \$5
THE RESERVE OF THE PARTY OF	the second second	CONTRACTOR OF THE PARTY OF THE	BELLEVICE AND ADDRESS OF THE PARTY OF THE PA

	Send	"Edu-Kit"	Postpaid.	I enclose full	payment of \$19.95.
=			000	144 man 610 0E	plus postoro

Send "Edu Kit" C.O.D. I will pay \$19.95 plus postage.
 Send me FREE additional information describing "Edu-Kit." Include FREE value Hi-Fi, Radio and TV Servicing Literature.

PROGRESSIVE "EDU-KITS" INC.

497 Union Ave., Room 531, Brooklyn 11, N. Y.


BEST BUY IN HI-FI Grommes KITS



61-PGK 20 Watt HI-FI AMPLIFIER

Single unit amplifier with built-in pre-amplifier and all the controls. This exceptional Kit provides separate turnover and roll off record compensators and loudness, volume, feedback bass and treble tone controls. Freq. Response: ±0.5 DB, 1.5 to 30,000 CPS. Charcoal and Gold Finish. Shipping Wt. 20 lbs. Complete with easy-to-

follow instructions.
61-PGK.....Net \$5950



MUSIC LOVERS AMPLIFIER

Featured by Life Magazine as the best buy in the field . . . now available in Kit Form. It's easy and fun to assemble. Power Output: 10 Watts. Freq. Response: ±1 DB, 20 to 20,000 CPS. With 3 inputs: Radio, Magnetic and Crystal Phono and Microphone. Charcoal and Gold Finish. Including 5 tubes and complete instructions. Shipping Weight: 9 lbs.

LJK KIT. Net

See your Hi-Fi Dealer.

If he cannot help you, write . . .

Grommes—A Division of Precision Electronics, I	nc.
Dept. P-3, 9101 King Ave., Franklin Park, Illinois	
☐ Send complete Kit details. ☐ Send	Cit. en-
Name	
Address	
CityZoneState 10-day money back guarantee on all Kits	


Tools

(Continued from page 88)

open, intermittent, high r.f. impedance and high power factor can be performed. (*Pyramid Electric Company*, 1445 Hudson Blvd., North Bergen, N. J.)

VIBRATOR CHECKER


The Model 906 will check both 6-volt and 12-volt vibrators, reading their condition on a "Bad-Good" scale. It will check both



interrupter and self-rectifier type vibrators for proper starting point as well as for quality of operation. Supplied with a new-style plastic front meter, this instrument is priced at \$28.90, wired and tested, and at \$15.50 when furnished in kit form. (Electronic Measurements Corporation, 280 Lafayette St., New York, N. Y.)



Always say you saw it in-POPULAR ELECTRONICS



L. C. Lane, B.S., M.A. President, Radio-Television Training Association. Executive Director, Pierce School of Radio & Television.

TRAIN FOR A TOP-PAY JOB AS A TELEVISION TECHNICIAN NO PREVIOUS EXPERIENCE NEEDED — study AT HOME in your SPARE TIME

Next to the atom and hydrogen bombs, the biggest noise being made today is by the booming radiotelevision-electronics industry.

Now, while the boom is on in full force, is the time for you to think about how you can share in the high pay and good job security that this ever-expanding field offers to trained technicians.

Just figure it out for yourself. There are more than 490 television broodcasting stations operating right now

YOU GET ALL

and hundreds more to be built; more than 40 million sets in the country and sales increasing daily. Soon moderately priced color television sets will be on the market and the color stampede will be on.

All these facts mean that good jobs will be looking for good men. You can be one of those men if you take adventage of my training now — the same training that has already prepared hundreds of men for successful careers in the radio-television-electronics field.

RADIO-FM-TV TECHNICIAN TRAINING

FM-TV TECHNICIAN TRAINING

EPTRA LABORATORY
TRAINING IN NEW
YORK CITY AT
NO EXTRA COST!

TV STUDIO TECHNICIAN TRAINING

No experience necessary! You learn by practicing with professional equipment I send you. Many of my graduates who now hold down good paying technician jobs started with only grammar school training.

If you have previous Armed Forces or civilian rodio experience you can finish your training several months earlier by taking my FM-TV lechnician Course. Train at home with kits of parts, plus equipment to build YCUR OWN TV RECEIVER. ALL FURNISHED AT NO EXTRA COST!

After you finish your home study training in the Rodio-FM-TV Technician Course or the FM-TV Technician Course you get two weeks, 50 hours, of intensive Laboratory work on modern electronic equipment at our associate school in New York City, Pierce School of Radio & Television, NO EXTRA COST.

With our TV Studio Technicion Course (Advanced training for men with previous radio ar TV training or experience) I train you at home for an exciting top-pay job as the man behind the TV camera. Wark in the TV studios or "on location" at remote pick-ups1 Optional N.Y.C. additional training.

THESE IN THE BASIC COURSE If you have finish your course, Trai Radio Reteiver TV RECEIV After you Course or intensive L. School in his school in his remainder. Otherwise Ammeter-Ohemeter LEARN BY DOING—As part of your training I give y

VETERANS!

My Srhoo' fully approved to train Velerans under new Koream G.t. Bill. Don't lose your school benefits by waiting two long. Write discharge date on Postage-Free card bylow.

SEE OTHER SIDE

Yours FREE

NO STAMP NEEDED!

WE PAY POSTAGE!

SANPLE LESSON
HOW
TO MAKE
Plantament
Statement

(PLEASE PRINT PLAINLY)

Name ______Age____

Address ______

City _____ Zone ____State____

Dear Mr. Lane: Send me your NEW FREE BOOK and FREE SAMPLE LESSON that will show me how I can make TOP MONEY in TELEVISION. I understand I om under no ab-

I AM INTERESTED IN

- Radio-FM-TV Technician Course
 FM-TV Technician Course
- TV Studio Technician Course
 Color-TV Course
 (send me Color-TV Brochure only)

Write discharge date

Radio-Television Training Association

the equipment you need to set up your own hame service shap

and prepare for a BETTER-PAY JOB. You build and keep a Tele-

vision Receiver designed to take any size picture tube up to 21-inch, (10-inch tube furnished. Slight extra cost for larger sizes). . . . also a Super-Het Radio Receiver, AF-RF Signal Gen-

erator, Combination Voltmeter-Ammeter-Ohmmeter, C-W Telephone Transmitter, Public Address System, AC-DC Power Supply.

EARN WHILE YOU LEARN—Almost from the very start you can earn extro money while learning by repairing

radio-TV sets for friends and neighbors. Many of my students earn enough from spore time earnings to pay for their entire training... start their own profitable service business.

FCC COACHING COURSE—Qualifies you for Higher Pay! Given to all my students of NO EXTRA COST. Helps you qualify for the TOP JOBS in Radio-TV that demand an FCC license! Full training and preparation at home far your FCC license.

Everything supplied, including all tubes.

52 EAST 19th STREET . NEW YORK 3, N.Y.

Licensed by the State of New York
Approved for Veteran Training

There's a "POT of GOLD" waiting for YOU — at the end of this COLOR-TV servicing rainbow!

Introducina RTTA's

COLOR-TV TECHNICIAN COURSE

Color television receivers will demand installation, set-up, adjustment and servicing by highly trained specialists - train adjustment and servicing by highly trained specialists—training and skill which you can acquire in your spare time, at home through RTTA's up-to-the-minute COLOR TELEVISION TECHNICIAN COURSE. All of the latest information and methods for the servicing and maintenance of all color TV receivers and equipment. Trains you thoroughly, accurately and reliably. You will be an a par with the best, anywhere! To qualify for this specialized training it is necessary to have had previous radio, television training or experience.

The step-by-step approach found so successful in teaching our Rodio-FM-TV Course, FM-TV Technicion Course and TV Studio Technician Course is used in this new, up-to-the-minute COLOR TELEVISION TECHNICIAN COURSE. With the RTTA way, you set your own pace for learning—os rapidly or as moderately as suits your own personal convenience. Lessons are written in easy-to-understand language that everyone can follow. They are illustrated throughout enabling you to grosp the full mean-

The course begins with an introduction to the Laws of Calar and defines the differences between the transmission and reception of block-and-white and of color television. Starting at the transmitter you are guided through the development of, and transmission of, the composite Color TV signal. With an over-all view of how the receiver functions each circuit is then onalyzed. A knowledge of how Color TV circuits work, both as individual and as cooperative units in the receiver, prepares you for all future developments in the field of Color TV You also receive thorough instruction on test instruments, alignment, as well as servicing. The RTTA Colar TV Course features all of the latest information.

For a complete description of the course, send today for your FREE copy of the RTTA COLOR TV Course Brachure.



SLYVANIA SELECTS RTTA'S COLOR TELEVISION COURSE FOR ITS EDUCATIONAL PROGRAM

Service dealers throughout the U.S. will soon be able to learn Color Television from the best available information

The selection of RTTA's COLOR TELEVISION COURSE by Sylvania Tube Divisian, one of the nation's top manufacturers of receiving tubes and picture tubes is an added assurance to you of the tremendous value of this course. We are proud of this endorsement by Sylvania. It indicates the outstanding merit of the RTTA course. We know that a company such as Sylvania which has earned its fine reputation over the years through the high standard of its products and through leadership, would extend such recognition only after careful cooperation and examination by its staff of experts and engineers. They concluded that the RTTA course offers the best opportunity of studying Color Television on a practical basis—to learn the subject thoroughly.

The Color Television Technician Course is being made available to authorized Sylvania Dealers throughout the 48 states who are interested in expand ing their knowledge and experience in Color TV



SEE OTHER SIDE



CUT OUT AND MAIL TODAY POSTAGE FREE!

FIRST CLASS Permit No. 62058 (Sec. 34.9, P. L. & R.) New York, N. Y

BUSINESS REPLY CARD

No Postage Stamp Necessary if Mailed in the United States

POSTAGE WILL BE PAID BY

RADIO-TELEVISION TRAINING ASSOCIATION

52 EAST 19th STREET, Dept. 57

NEW YORK 3, N.Y.

14 THOROUGH LESSONS

- FORMATION OF THE COLOR SIGNALS
 THE CHROMA SIGNALS
- GENERAL OPERATION OF THE COLOR TELEVISION RECEIVER
- PICTURE TUBES FOR COLOR TELEVISION
- PICTURE TUBES FOR COLOR TELEVISION RECEIVERS PART II
- DETAILED OPERATION OF THE COLOR
- TELEVISION RECEIVER
- THE CHROMINANCE CHANNEL
- 9 COLOR TELEVISION CIRCUITS PART I 10 COLOR TELEVISION CIRCUITS PART II
- 11 ADJUSTING THE COLOR TV RECEIVER
- COLOR TV TEST EQUIPMENT
- TROUBLESHOOTING THE COLOR TV RECEIVER 14 SERVICING PROCEDURE

SEND FOR YOUR ENROLLMENT APPLICATION TODAY!

Amplifier Kits

(Continued from page 48)

reached its greatest development in terms of amplifier kits. Working quite independently of each other, kit engineers have almost universally agreed—as evidenced by the number and variety of kits now available—that amplifiers are the most likely components to be considered workable as home construction projects.

The prospective kit buyer invariably wants to know how simple or difficult it is to put together the unit. Many enthusiasts who have never looked inside a kit package, or leafed through the accompanying instruction booklet, have a kind of awe and fearful reluctance about getting themselves involved in the apparently complex wiring that is evident from a quick glance under the chassis or at a conventional schematic diagram.

It is true that to start "cold" and build an amplifier merely from a schematic and parts list does take some experience and training. You must, of course, identify parts and relate their symbolic and functional location on the schematic to their actual location and layout on the chassis. This is not always easy, and involves such things as length and dressing of leads, tube pin connections, mounting and orientation of parts, use of terminal lugs, etc.

Happily, such considerations do not apply to the kits listed here. The modern amplifier kit is conceived of as an exercise in horizontal procedure in which layer after layer of circuitry is added only after the foundation is secure. Rather than wire "stage by stage," you wire those things common to all stages at the same time, such as the filament circuits of the tubes. You don't have to know a resistor from a capacitor when you start—but you will know by the time you're finished.

Kit instructions—prepared, by the way, by skilled technical writers and illustrators—are based on the assumption that you know nothing about wiring or schematics. Every conceivable possibility of inexperience, and every chance for error is carefully taken into account. Illustrations provide you with views of the unit in various stages of construction, including detailed close-ups of important and/or relatively complex sections. Hook-up procedures are arranged to facilitate the steps that follow.

For example, there are instructions as to when to solder and when not to solder. The unguided novice might be tempted to solder a connection as soon as the lead has been hooked around its connecting point. This could create trouble and waste time when another connection must be



GRANCO HIGH FIDELITY FM-AM TUNER

A new adventure in sound from leading sound specialists . . . a most versatile FM-AM tuner of fine quality, designed to provide the best static-free FM as well as AM radio reception by simply "plugging it in" . . . yet, in the Granco tradition of producing much more for much less, priced lower than any other available tuner.

More than just a component, this elegantly styled tuner easily connects to any instrument with an amplifier and speaker and affords complete radio listening pleasure ... FM and AM.

- Exceptional sensitivity and selectivity insure superlative FM and AM reception
- 6 tubes plus selenium rectifier
- Famous Granco coaxial tuner for smooth, sharp, no-interference, drift-free tuning
- Straight A. C. chassis
- A complete package built-in antennas eliminate installation
- Compact decorator cabinet fits handsomely into any decor

T-270 FM-AM TUNER only \$5495*

TECHNICAL FEATURES

2.5 volts maximum audio output — tuning knob and OFF-AM-FM phono switch knob FM Section: 5 microvolts sensitivity for 20 db. quieting — 88-108 mc. frequency range — 20-15,000 cycles flat audio frequency response — 220 kcs. at 3 db. down selectivity — 1.0% total harmonic distortion for 2.5 volts RMS output — built-in antenna. AM Section: 20 microvolts sensitivity per meter (on loop stick) — 533-1650 kc. frequency range — 8 kc, selectivity at 2 times down — 2.5% total harmonic distortion at 1 volt RMS output — built-in antenna.

T-160 FM TUNER \$3950*




*Prices slightly higher South and West
SEE YOUR GRANCO DEALER TODAY!
For additional literature, write

GRANCO PRODUCTS, INC. 36-07 20TH AVE. • LONG ISLAND CITY 5, N.Y.

- the leader in FM and UHF

April, 1957

Gear Reduction MOTORS



DELCO 5069370 (Pictured at left.) 27 VDC Reversible PM Motor and Gear Assembly, in an aluminum case output speed is 80 RPM through a friction clutch to a double shaft— 1/4 " x 34," on one side. ½" x 1½" on the other side. Complete Assembly Size: 35%" x 2 " x 4½" excluding shaft. Has built-in noise filter system. Weight: 1 lb. 5 ozs. \$5.95 Price.

SAME MOTOR as used in above Assembly—Size: 11/8" x 11/2" C2 OF x 21/4". Weight: 4 oz... \$3.95

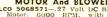
General Electric 58A10AJ52
27 Volts @ .65 Ann. Gear reduction 145 RPM output on a 1/4 × 8/4 splined shaft. 14 oz. inch torque. Motor size: 18/4 × 3/4 × 9/4 veight: 8 ozs. (Pletured Price)

\$4.95

General Electric 5BA10AJ370 \$4.95

JOHN OSTER Shunt Motor B-9-1—27½ volt DC @ .7 Amp. 5600 RPM. Aluminum cased motor and gear assembly. Motor is flange mounted to gear case. Two gear reductions: 22 and 5½ RPM on 1½" x 1½" shafts. Size: 23¼" x 3" x 7" Weight: 1 lb. 14 ozs.

MINIATURE BLOWERS





MOTOR And BLOWER

DELCO 5068571—27 Volt DC Reversible
PM Motor, 6000 RPM, with Blower,
Overall Size, including Blover: 25% x
21/4" x 3", Weight: 9 0z, (Pictured at \$4.50 DELCO 5069267—27 Volt DC 6000 RPM.
1.5 oz. inch torque, teversible Shinit Motor. Flange mounted. Size: 134" x 25%", L. Flange: 214", D. Shaft: 14", Blower Fan attached.

No. 10D267.

\$2.95

AC TO DC KIT—RECTIFIER KIT to operate small DC input: output 24 VDC 1.5 Amps. Complete with Rectifier Transformer, Wire, Terminals, Instructions, etc... \$4.95

INDUCTION MOTOR-EMC 41314-110 Volt AC Induction Motor with mounting feet. 1550 RPM through a gear reduction to 24 RPM. Right angle drive. Size: 4" x 31½" x 73½" x 8hat size: 5/16" x 5½" with removable Gear, Weight: 5 lb. 13 oz. \$9.95

POWERFUL MAGNETS

As pictured at right—Horseshoe Type—as used with Magnetron Radar Tubes. Ideal for locating hidden metals, lifting, and many other

1888; 25 lb. Lift—Size: 2½" x 2½" x 1½" ... \$2.95
75 lb. Lift—Size: 4" x 3½" x 3" ... \$4.95
Assorted Magnets — Round and Square 14-12-1 lb. 3 For \$1.50



MINE-DETECTOR

SCR-625—Famous Army Mine-Detector—For Prospectors, Miners, Oil Companies, Plumbers, etc. Portable unit for locating all types of buried metal objects up to 24" or more, depending on size and ground condition. Detection by means of a tone. Operating weight approx. 15 lbs. Shipping weight approx. 40 lbs. Complete with batteries.

MICROPHONES and HEADSETS



F-1 BUTTON CARBON MICROPHONE F-1 BUTTON CAKBON MICRO-ID-AS pictured at left—High Gain—May be used on desk, in car. In hand, or strapped to chest. Complete with on-off momentary switch. New: \$1.95 RS-38 Carbon Mic.—With PL-68 Pluc. Used: \$2.50 Sound Powered Mic. No cord-Used, checked set—learing Aid type
HS-13 Headset—learing Aid type
HS-18 Headset—4000 ohm . Used: \$1.50
Sound Powered—One Headpiece only.
Used: \$1.00 TS-10 Sound Powered Handset—Used, checked checked - Push to talk switch No. 1910gs.
TS-9 Handset - Push to talk switch No. 1910gs.
Used: \$3.95 - No. 5 To 1910gs.
PL-68 and PL-55 Plugs. Used: \$5.95

Address Dept. PE • 25% Deposit on C.O.D. Orders \$5.00 and over. • All prices are F.O.B., Lima, Ohio

RADIO

LIMA, OHIO 132 SOUTH MAIN ST.

made to the same point later. Kit directions take care of this and everything else. If followed carefully, they insure perfect

Advantages of Kits. If you have a yearning to "build it yourself," the kit idea is an excellent one. Regardless of which you choose, you know the circuit has been designed, built, tested, and revamped if necessary, by top flight engineers. It represents a standard, substantial, and thoroughly reliable piece of engineering which, while not factory-built, has been factory-tested and is factory-guaranteed.

There's no shopping around for parts or the possibility of last-minute substitutions that may or may not work in place of what was originally and rightfully planned. All the parts you need are conveniently selected, packaged, and labeled. You are even instructed as to what tools you'll need.

Finally, there is the educational value of assembling a kit. From one standpoint, kit assembly can be regarded as a virtual beginner's course in practical electronics. You can't help working with parts and circuits even if only by rote—without absorbing some technical understanding. What's more, working with your hands and with such simple tools as a screwdriver and a soldering gun can add to your total mental and emotional capital. As a relaxing hobby, as sheer fun, and even as an occupational therapy aid, kit building has rewards that can't be measured in terms of decibels or cycles-per-second.

Available Kits. The tables on pages 45 and 46 list amplifier kits now available, arranged by basic types: complete amplifiers, preamplifier-control kits, and basic or power amplifiers. Details on any kit may be obtained from your local hi-fi dealer or by writing directly to the company at the address listed.

Of all the specifications that should have some meaning, "frequency response" and "intermodulation distortion" are the most widely used (and abused). Without thorough and explicit technical data, neither term has much meaning to the hi-fi user. They sound imposing and impressive, but that is little excuse to include them in this survey. Thus, we have made no attempt to rate the amplifiers in terms of their comparative technical specifications.

Each manufacturer attempts in his own fashion to maintain a standard of quality control. All of the amplifiers listed "can reproduce" the desired hi-fi range of 40 to 16,000 cps. Some of them do it the hard way, but they all do it. Some of them can undoubtedly work well within the entire range of, say, 20 to 20,000 cps without a second thought. Price may serve as a guide to

(Continued on page 106)

Always say you saw it in-POPULAR ELECTRONICS

MANUFACTURERS OPPERS INVITED

EXPORT ORDERS INVITED

Below Is A Partial List—Send For FREE Complete List and Order Form

75 7A4 775 7A6 777 7A76 777 7A8 777 7A8 775 7A8 775 7A8 775 7B4 3.6 7B6 3.1 7B6 47 7C4 4.3 7C6 3.3 7C7 A 7GT 183GT 1C5G 11C5G 11C6G 11GGT 11H4G 11L64 11L64 11L64 11L65 1

79 | 68K7 199 | 68K7 179 | 68K9 48 | 68K95 179 | 68K95 179 | 68K95 179 | 66K95 179 | 66K9 179 42 SATB
42 SATB
42 SATB
442 SJ6
460 SU48
460 SU48
475 SU48
475 SV6GT
486 SY3
486 SY3
486 SY3
486 SY3
486 SAC4
4

Any 10" Tube Any 12" Tube Any 14" Tube Any 16" Tube Any 17" Tube Any 19" Tube Any 20" Tube Any 21" Tube

FEATURING FAMOUS FACTORY

- . INDIVIDUALLY BOXED!
- GUARANTEED ONE YEAR!
- . FACTORY BOXED . FACTORY IRREGULARS . NEW JAN SURPLUS . EQUIPMENT TUBES

ALWAYS 1000

FREE POSTAGE! On All Orders Shipped In U.S.A., Territories and A.P.O.'s. Send 25c for handling on ox ders under \$5.00. Pease send approx. postage on Canadian and foreign orders. Excess will be refunded.

Receiving Tubes Sent Parcel Post

Standard Line PICTURE \$10.75 \$12.75 \$14.75 \$16.75 \$17.75 Guaranteed One Year \$20.75 All Picture Tubes Sent Rail. \$22.75 way Picture Tubes Sent Rail. \$22.75 shipments. Sorry, no A.P.O.

Free 16" TV SET with every re-

ceiving tube or-der of \$200.00 or more!

Thousands of TRADE-IN TVS

Please Specify Console or Table Model When Ordering Table Model When Ordering
10" \$25.00
12" \$30.00
14" \$42.00
16" \$42.00
17" \$56.00
19" \$63.00
20" \$70.00
21" (when available)
27" (when available)

27" (when available) \$129.00

Reconditioned By Fac-tory Trained Techni-cians! Guaranteed To Be In Working Condi-tion When You Re-ceive Them!

Get yourself a second set or buy some for resale!

FREE BONUS two set coupler given with each set.

All TV's sent motor freight or Railway Ex-press F.O.B. our ware house. Sorry, no A.P.O shipments.

FREE 12" TV SET

with every receiving tube or-der of \$100.00 or more!

FREE ASSORTED 25

RESISTORS with every receiving tube order of \$6.00

Bonus TV sets
are shipped comand with cabinet
F.O.B our tube F.O.B. our ware.
adjustments slight
minimum and
thou can have a stored like

We Are Not Selling Price-We Sell Only Quality

Remember— You Buy Quality When You Buy Standard. Quality Never Shouts - It Always Whispers

ELECTRIC COMPANY 432 HARRISON AVENUE, HARRISON, N. J. . Phone: HUmboldt 4-4997

Lafayette's

4 AND 6 TRANSISTOR SUPERHET KITS POCKET AND HOME RADIOS FOR SPEAKER AND EARPHONE OPERATION



POCKET SIZE: 4"L x 3-5/16 W x 1"D BUILT-IN ANTENNA! REQUIRES NO EXTERNAL ANTENNA OR GROUND!

Lafayette engineers have designed this fascinating 4-transistor superhet receiver kit in a unique and interesting form. It is, by itself, a completely self-contained, pocket sized personal partable set which operates a miniature earpiece so only you pocket sized personal portable set which operates a miniature earpiece so only you can hear; by plugging into the KT-96 kit listed below, it is instantly converted to a full 6-transistor home radio, complete with speaker for the entire family to enjoy. The set is completely subminiaturized and utilizes the new, radically different Arganne "Poly-Vari-Con" uttra miniature 2-gang variable candenser. You will be delighted with the truly subminiature parts, from the variable which measures only 1-1/16" square x 3/8" deep, to the finy 1.F. is and electrolytics. The chassis measures only 4" L x 3-5/16" W x 1" D. You'll be amazed at its performance. Circuit features use of 4 transistors (2 high frequency and 2 audio type) plus a germanium diode, 2 1.F. stages and built-in high gain ferrite core and antenna. The result is a sensitive, stable and selective set covering the entire broaders hand. a sensitive, stable and selective set covering the entire broadcast band. Requires no outside antenna or ground connection. The kit is furnished complete with transistors and all parts, including battery and chassis already drilled and punched. The earpiece and carrying case are accessory items, not supplied. All necessary pictorial and circuit diagrams are furnished with simple, easy-to-follow instructions. Shpg. wt., 2 lbs.

KT-94 Kit

Net 19.95 MS-311 LEATHER CARRYING CASE..... Net 1.95 MS-260 Super power dynamic earpiece Net 3.95 MS-278 Economy earpiece Net 1.95



BUILD

THIS

2-TRANSISTOR CLASS B PUSH PULL OUTPUT STAGE KIT WITH SPEAKER SELF-CONTAINED IN BEAUTIFUL PLASTIC CASE.

CONVERTS 4-TRANSISTOR KIT INTO A 6-TRANSISTOR HOME RADIO WITH SPEAKER

Add a completely transistorized push-pull audio stage to your 4 transistor receiver. Complete stage including speaker and case measures only 3" H x 2\%" W x 1\%" D. Plugs right into 4 transistor kit above. Converts your 4 transistor set to a 6 transistor plus diodes superhet receiver. Performance equal or yuperfor to commercially wired sets selling at more than twice the price. Kit includes 2 transistors, 2 transformers, 2\%" PM speaker, pre-punched chassis. speaker case to hold entire stage, battery, hardware, instructions and diagrams. KT-96....



FM-AM TUNER KIT

Basic FM-AM Tuner having outstanding specifications and delivering astonishing performance - all at a budget price in easi-34.95 ly assembled kit form.

AFC DEFEAT CIRCUIT WITH FRONT PANEL CONTROL

• FOSTER-SEELEY DISCRIMINATOR CIRCUIT

• GROUNDED GRID TRIODE AMPLIFIER

• 20-20,000 CPS RESPONSE

Choose this 7 tube compact high-fidelity FM-AM tuner whose characteristic features are found in units costing many times as much, and whose performance is unheard of at this low price. There are two front panel controls, a function control for AM, FM, PHONO, TV and a tuning/AFC defeat control. Features Armstronf FM circuit with limiter and Foster-Seeley discriminator. Simplified tuning with slide-rule dial and flywheel counterweighted mechanism, high impedance phono input and high impedance audio output. weighted mechanism, mg, impedance audio output.

SPECIFICATIONS

FREQUENCY RANGE: FM 88-108MC, AM, 530-1650 KC. AN-TENNA INPUT: FM, 300 ohms, AM Ferrite loopstick and high impedance external antenna. DISTORTION: Less than 1% at rated output. FREQUENCY RESPONSE: FM, + . 5 db 20 to 20,000 cps, AM ± 3 db 20 to 5000 cps. SENSITIVITY: FM, 5 UV / for 30 db quieting, AM, Loop sensitivity 80 UV/meter. SELECTIVITY: FM, 200 KC bandwidth, 6 db down; 375 KC FM discriminator peak to peak separation, AM, 8 KC bandwith, 6 db down. IMAGE REJECTION: 30 db minimum. HUM LEVEL: 60 db below 100% modulation: TUBE COMPLEMENT: 2-12AT7, 1-6BE6, 1-BA6, 2-6AU6, 1-6ALF plus selenium rectifier. SIZE: 51/4 high x 9% wide x 9½ dege (excluding knobs). CONSUMPTION: 30 watts. For 110-120V 60 cycles AC. Attractive etched copper-plated and lacquered finish. Less metal case. Shpg. wt., 9 lbs.

KT-100 ... 34.95 ML-100....Metal cage for above, Shpg. wt., 3 ibs. 5.00 LAFAYETTE SIGNAL GENERATOR



COMPLETELY WIRED AND TESTED! ACCURACY AND QUALITY GUARANTEED!

FREQUENCY 120KC

120MC ON FUNDAMENTALS!

** 120KC to 120MC ON FUNDAMENTALS!

3 DAY TRIAL PERIODI FULL REFUND IF YOU ARE NOT SATISFIED FOR ANY REASON Completely wired and tested instrument. Do not confuse with kits sold in the same price range. Has the quality and accuracy of instruments selling for 3 to 4 times as much. Six overlapping ranges — 120KC to 320KC, 320KC to 1000KC, 1MC to 3.2MC, 3.2MC to 11MC, 11MC to 38MC, 37MC to 130MC — all on fundamentals — calibrated harmonics from 120MC to 260MC. Switch between internal modulation at 400 cps or any external source at other frequencies. 400 cps signal can be used separately. Outputs are unmodulated RF, modulated RF and 400 cps audio. RF output is in excess of 100,000 micro volts. Jacks are provided for high or low RF output.

Highly stable special circuit design. Fine adjust RF con-

Highly stable special circuit design. Fine adjust RF control. AF output 2-3 volts, input 4 volts, across 1 megohm. 5 inch etched dial plate — protected by clear plastic bezel. Common AF terminals for EXT-MOD input and INT-AF output eliminates need for special connectors. Gray metal case — earrying handle — complete with leads, line cord and plug. For 105-125V. 50-60 cycle A.C. Shpg. wt., 8 lba.

ISG-10 - Signal Cenerator

22.50

Tafayette Radio

100 SIXTH AVE. NEW YORK, N.Y. PLAINFIELD, N. J., 139 W. Second St.

BRONX SQ, N. Y., 542 E. Fordham Rd.

HEWARK 2, N. J., 24 Central Ave.

Include postage with order.



Packed with the largest selection of Electronic, Radio and T.V. Parts, and equipment, PA. Hi-Fi systems, tubes, antennas, Transistor Kits, parts and components, Test Equipment, new build your own kits, tools, books, Microscope, drafting equipment, Binaculars, Telescopes, All Radio, TV and hom supplies – ALL AT GREAT SAVINGS — For the economy minded servicemen, depler, engineer and technician. CHUCK FULL OF BUYS! SEND FOR YOUR FREE COPY TO-DAY.



TRANSISTOR HI-FI PREAMPLIFIER KIT

New Lafayette Hi-Fi Pream Kit using new GE 2N190 quality audio transistors. Separate Volume, Bass and Treble controls. Frequency response 20-20,000 eps. Three phono and microphone. Provides tow-noice, stable preamplification without hum and microphones. Complete with all parts transistors, pre-punched chassis, battery and detailed step-by-step instructions. Size 44%" x 3%" x 1½". Shpg. wt., 2 lbs.

KT-117 -- Complete Kit ...

.....Net 18.45

5 TRANSISTOR PUSH PULL AMPLIFIER KIT



NATT CLASS B. PUSH-PULL OUTPUT CRYSTAL AND MAG-NETIC INPUT SEPARATE BASS AND TREBLE CONTROLS

5 transister audio amplifier New for phonos—microphones—tuners—etc. Excellent for the experimen-

Uses new G.E. 2N189 and 2N186A transistor. Inverse feed back for reduction of distortion. Transformer coupled driver and output stages. Complete with punched chassis, knobs, transistors, all parts and detailed instructions and diagrams.

KT-105-8



TRANSISTOR CODE PRACTICE OSCILLATOR KIT

For those interested in mastering the international code, an audio tone oscillator is essential. The circuit of this transistorized feedback oscillator has the simplicity of the neon gibe, and signal simple the simplicity of the neon gibe, and signal simple two penities of the simple that it is not seen to be seen to KT-72 Net 2.99
Cannon ECI—Single Headset Net 1.13

2 TRANSISTOR POCKET RADIO KIT



Packed into a 2½"x3½"x1¼" plastic case This Two Transistor plus crystal diode radio kit offers many surprises, utilizing a regenerative detector circuit with transformer coupled audio stage, gives you high gain and excellent selectivity. Pulls in distant stations with case with more than ample even the selectivity of the selectivity. Pulls in distant stations with the selectivity of the sel

music transions etc. Including sentences tructions, KT-68A Complete Kit less earphones. 10,95 MS-260 New Super Power Dynamic Earphone, ideal for Transistor Circuit imp. 8000 ohm. D.C. 2000 ohm.

NEW POCKET AC DC VOM MULTITESTER 2,000 ohm per Volt on AC & DC



Completely wired - Not a kit • Completely wired — Not a kift Accurate VOM with a sensitivity of 2000 ohms per volt on both AC and DC. Single selector switch. 3" 160 amp. meter. Scales: OC Volts: 0-10-50-600-1000; AC Volts: 0-10-50-600-1000; AC Volts: DC Current: 500 ua and 500 ma; Decibel: DC Urrent: 300 ua and 500 ma; DC Urrent: 300 ua and 500 ua ... 8.95

EW! Mail Order Center -----

TRANSISTOR SUPERHET POCKET RADIO KIT



A TRUE POCKET SUPERHET RECEIVER-NO EXTERNAL ANTENNA! • NO EXTERNAL GROUND!

A remarkable sensitive, super-selective pocket superher receiver with astonishing performance over the complete broadcast band. Uses 2 high-frequency and one audio transistor plus efficient diode detector and features 2 specially matched IF transformers for maximum power transfer. The components are housed in a professional looking being plastic case station dial. Sensitive built-in ferrite antenna eliminates need for external antenna. A designer's dream in a true pocket superher receiver! Complete with all parts, transistors battery, case, dial and easy to follow step-by-step instructions. 4%"x2%"x1-1/16". Shpg. wt., 1 lb.

KT-116 -Complete Kit, less earphone.......................... Net 16.95Net 3.95 MS-260-Super Power Dynamic Earphone

1 AND 2 TRANSISTOR POCKET RADIO KITS

ONE TRANSISTOR POCKET RADIO KIT-KT-97

IDEAL FOR STUDENTS, HO
ISTS AND EXPERIMENTERS



ISTS AND EXPERIMENTERS

PRE-PUNCHED CHASSIS FOR ADVANCEMENT TO 2 TRANSISTOR KIT
Ideal, low-cost transistor pocket radio kit.
Super-selective ferrite loop antenna permits
sood reception up to 50 mile radius with
approx. 50 ft, antenna and good ground.
Provisions for advancement to 2 transistor
receiver. Complete Kit with simple destalled instructions. 3%" x 2%" x 1". Shpg.
wt. 1 lb.

KT-97--Complete, less earphones. . Net 4.50 TWO TRANSISTOR POCKET RADIO KIT-KT-98

Contains all KT-97 components plus additional R-C coupled transistor stage for increased sensitivity and output. Complete with instructions: Shps. wt. 1 lb.

KT-98 — Complete 2 Transistor Kit, less earphone.....Net 5.95

MS-111-Crystal earphone for KT-97 and KT-98......Net 1.49 MS-260-Super power dynamic earphone............ Net 3.95

20,000 OHM PER VOLT MULTITESTER SEMI KIT



DEPT. 1D


OD

A new kind of kit—the difficult work is already done—you wire in only a few multipliers and mount the battery holder to complete the unit. A fine high sensitivity (20,000 ohms per volt DC —5000 ohms per volt AC). Instrument employing a 3" 40 mitroamp movement. Has 4 DC voltage, 4 AC voltage, 2 DC current, 3 resistance and 2 of the contract of the c

KT-20-. 165-08 Liberty Ave.

SEND FREE CATALOG NAME - -ADDRESS --ZONE CUT OUT AND

April, 1957



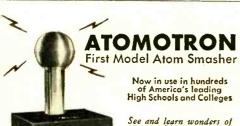
\$13.95* radio kit by Packard-U

AN AMAZING VALUE, IN CHOICE OF CLEAR PLASTIC OR IVORY CABINET

The famed Packard-Bell 5R1 in an exciting new kit perfect for student instruction in elec-Powerful 5-tube superheterodyne circuit. Everything included: tubes, wiring diagrams, complete parts layout sheets. \$13.95%, plus \$1.50 for postage and handling. Add 4% tax in Calif. Write for free illustrated catalog on other kits.

ELECTRONIC KITS SUPPLY CO.

Dept. P4, 1727 Glendale Blvd., Los Angeles 26, Calif.



ATOMOTRON

See and learn wonders of Nuclear Physics and Electricity with miniature highvoltage generator. Make ar-tificial lightning . . . pith

tificial lightning . . . pith balls dely gravity, propellers turn at a distance. Only 7" high. Produces 75,000 volts on a 2-inch diameter sphere, zet is absolutely safe for the youngest child. Operated by stardy 110 volt A. C. motor . . . comes complete with Smog Control Unit, Field Reaction Rotor, Plattic-encased Pith-Ball, Paper Strand Cluster, Electric Wind Unit, Neon Light Wand and Illustrated Experiment Manual. Price assembled, \$19.95, post paid, in kit form, \$14.95, post paid.

NEW 3-IN-1 ELECTROMAGNET

Insert D. C. coil, suspend 100 lbs. with only 1 flashlight battery. Insert A. C. coil, push switch and levitate aluminum ring 3 inches. Light bulb included to demonstate transformer action. Magnet & keeper precision-machined of low carbon steel. Long-life coils wound with Formvar-insulated copper wire. Complete with all accessories & experiment manual, \$14.95 post paid.

Cash, check or money order. (In California, 4% Sales Tax.)



this point since obviously only the more expensive amplifiers can afford to use the optimum output transformers as well as other fine parts that make for high quality.

As far as the mysterious "Intermodulation Distortion" (IM) is concerned, tests reveal that all of the amplifiers operate well within tolerable limits when operated at "reasonable" volume levels. Leading authorities agree that even with 3% IM distortion (which seems a whopping amount in the light of present-day amplifier design), a critical person can listen intently without really hearing any distortion and without suffering fatigue. There is virtually no question that the IM of the amplifiers listed here fall below that amount.

The bulk of the information selected for inclusion in these tables is of prime importance to the hi-fi user of the equipment and is frankly slanted toward an oper-

ational approach.

We are no longer sorting out amplifiers as "good" or "bad" or "hi-fi" or "not hi-fi." For the same reason, no attempt has been made to advise readers which kits to buy. Properly constructed, any of these kits can provide years of service. The one to choose is the one that meets your individual needs in terms of power requirements, space requirements, flexibility of installation, matching to other components, anticipated expansions or changes in the system, individual styling, and—of course—your budget.

From Stem to Steam . . .

(Continued from page 43)

lines—digesting a long list of variables, such as coal consumption and prices, transmission losses, generator output, turbine efficiency, load distribution and peak demands.


A power company, consisting of many widely scattered substations and generating plants, has varied demands for power output. The demand changes from minuteto-minute, hour-to-hour and day-to-day, depending upon when Mrs. Homemaker decides to use her vacuum cleaner, toaster, range or sewing machine.

Add to these varying demands the differing efficiency of each substation and generating plant, and a knotty problem results. Substation efficiency (the ability to distribute power) varies with each station and can only be accurately determined by knowing such variables as the age of the various boilers (often several per station), the turbine output and generator output.

When all the variables are computed by

Always say you saw it in-POPULAR ELECTRONICS

ave at Esse



RADIO LOOP SYSTEM AS-81

Convert your present receiver for loop reception for direction finding. Freq. range 2.3—10 mes. Ideal for mobile or marine use. Has self-contained 12 V. DC vibrator power supply. Connection is simple by merely connecting 12 V. DC source and antenna output to receiver antenna input. Has sensing and phasical with and multicolor vernier. ing switch and multicolor vernier illuminated dial. Increased sensi-tivity will be found over most usual antenna systems. Size of unit 7" x 24" x 9" mounted on shock base. Shipped in wood and metal carrying case with spare tubes, vibrators, etc. All necessary lead wires incl. Orig. price \$315.00. Shipping wt. Orig. p

BRAND NEW-\$19.95 SURPLUS BARGAIN



FIND TREASURE HIDDEN WATER PIPES METAL IN LOGS LOST MARINE EQUIP., etc. FAMOUS ARMY METAL DETEC-TOR SET SCR-625 \$79.50

The most successful detector of the U. S. Army which has had countless articles written on its successful U. S. Army which on its successful operation in finding treasure, buried operation in finding treasure, buried operation sunken items. If you want the best in a metal locator, don't pass up this item. We have sold these in the past on the surplus sold these in the past on the surplus market for as high as \$229.00. A new purchase allows this price while quantity lasts. Normal penetration approx. 30". More under favorable conditions. We have reports of location of large masses up to 8' in water and 30' in sand. Unit comes complete in carrying case but less batteries. Ship. wt. 55 lbs.

55 lbs. Batteries for above \$6.27 -рет set.....



TU25-A TUNING UNIT News....\$1.95

Transmitter type in range of 3500-5250 Kc. Origi-nally used on BC-223 transmitter but makes ideal ideal foundation for your home constructed transmitter. Contains sockets for crystals

4 channel opera-Size 11"x9 ½ "x5 ½". bs. **\$1.95** tion or M.O. Ship. wt. 21 lbs. New, Price

Metal case for above unit with piano hinged cover and slide fas-teners. Constructed of 3/32" steel with approx. dimensions of TU above. Black crackle finish. Ideal for storage of above unit or other use. Price with TU— \$1.00 Addn. Separate...\$1.95



Described in Radio TV News, Jan, 1949, for use in 220 Mc. converter. Essentially a two stage RF acorn tube superhet converter as it now stands. Also can be used for a preselector. Small enough for mobile only 3½" w. x 3" h. x 10" d. Rugged aluminum construction. Has four 954 acorn tubes. Filaments now operate on 12 or 24 volts by merely throwing switch in unit or can be easily medified for 6 V. operation. Dial is calibrated in range of 234-258 Mc. Operation can be changed for use from 50 to possibly 300 Mc. Cover not shown but included. Complete with conversion as written in above mag. Brand new units, not demilitarized. Ship, wt. 4 lbs...

Co-Axial antenna relay for use with above or other transmitter-receiver combinations. Ship. wt. 2 lbs. New. \$1.25



A ONCE IN A LIFETIME SPECIAL 30 WATT TRANSMITTER BC-604 \$9.95

ORIGINAL COST-\$504.00

Mobile for 12 or 24 V. DC. Our fortunate purchase allows us to pass on this tremendous bargain to you. Don't delay ordering as these units won't last long at the price. A 30 watt 20-27.9 Mc. 10 channel push-button control crystal controlled FM transmitter that requires trolled FM transmitter that requires only power supply and accessories to put on the air. Meter switch allows use of single self-contained meter for checking and alignment. All tubes included which in themselves are worth more than our price. Ship. wt. 60 lbs. Guaranteed

new to excellent.....

Circuit diagram on top cover.

SYNCHRO Motor and Generator Only \$4.95 Per Pair

Simply connect Simply connect like stator wires of each unit (marked with S on unit) and rotor wires

on unit) and rotion (marked with R on unit) in series with 110 V. 60 cycls current, you have an electrical equivalent of a flex, shaft without usual limit to length, backlash error, and friction. Ideal for your beam direction indicators, wind direction indicators, wind direction indicators, wind direction indicators, antenna rotation, etc. Popular size 5 (6½) (ong 3½) (dia.). Units orig, made for 400 cycle when connected in series as above. Ship, wt. 12 lbs. per pair.

Price per pair, used units. \$4.95 Price per pair, used units. \$4.95 Regular 60 cycle units, per pair, .\$9.95

> RL-42-B Antenna Reel/Motor, \$2.50 Used originally

Used originally for remote controlling of automatic trailing wire antenna. Motor is \$\frac{1}{2}\text{ hp. x 24 V. DC}\$ with oil-less sleeve bearings.

The gear train, breaking and disconnect mechanism, reversible and variable speed motor makes this an ideal unit for conversion to coil winders, etc. Ship. wt. approx. 5 lbs

New—each.

REMIT SHIPPING CHARGE AND INSTRUCTIONS WITH ALL ORDERS. OTHERWISE ORDER WILL BE SHIPPED EXPRESS COLLECT. ALL ITEMS GUARANTEED TO YOUR SATISFACTION OR MONEY REFUNDED IF RETURNED PREPAID WITHIN 10 DAYS OF RECEIPT.

RADIO CO. • 42 WEST SOUTH 57. • INDIANAPOLIS 25, IND.

human beings using mechanical equipment, a time lag results, causing some equipment to overload while a neighboring substation remains below its operating capacity.

With the new computer, variables from the entire system are digested electronically, computed automatically and the necessary adjustments made instantaneously.

Similar techniques for gathering and analyzing data from distant and inaccessible places have been developed for the U. S. Air Force Missile Test Center at Cocoa Beach, Florida, a rocket range which has become a kind of "main stem" traveled by the awesome harbingers of future forms of flight.

A ground-based computer, generously dubbed "Mr. Genius" by the scientists who spent their own genius and five years on its design, effectively becomes part of the instrumentation of the missile. It digests large quantities of missile flight data, producing answers to problems in a small fraction of the time formerly required for solution of these complex equations.

To give engineers a chance to correct possible mistakes, data recorded during the firing of each missile should be computed, correlated, and analyzed before the next missile is launched. In the past, there was no way to complete this tremendous math-

ematical task in the short time between launchings. Now the computer with its fast answers makes it possible for each missile to "learn" from the one just ahead. Tying in this computer with the many research problems of the Air Force missile program, Air Force scientists are making "Mr. Genius" very much at home on the range.

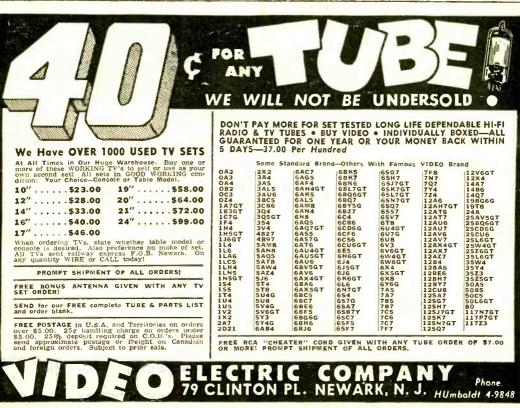
Computers thus keep a controlling grip on our prime sources of power, from the time-honored steam engine to the latest rocket motor. These electronic units whip up the raw energies of fuel combustion to the limits of efficiency and at the same time keep these forces from getting out of hand by becoming dangerously explosive.

Build This "Electronic Brain"

(Continued from page 72)

chatters, check both transistors and also the polarity of C1 and C2. Check both of these capacitors for a possible defective unit. Make sure no light from the controlled lamp is getting into the photocell. And check the adjustment of RL1. If one of the other relays chatters, make sure all relay contacts are clean.

If the lamp turns on and off about twice





"I'M WITH UNIVAC"

People sit up and take notice when you say you're with Univac.®

The mere mention of this world-famous organization sets you apart as someone interesting and important. And rightly so ... for Univac engineers and technicians are involved in some of the most fascinating scientific work of all time. Their achievements in the field of automatic data processing and automation have revolutionized concepts of national defense, manufacturing, business procedures, communications and transportation.

The special pride you feel when you say "I'm with Univac" is just one of the satisfactions of a career with this world-leader in the field of electronic computers. Investigate the unusual opportunities offered by a career with Univac as a Field Location Engineer or Technician.

Immediate openings for: FIELD LOCATION ENGINEERS • FIELD LOCATION TECHNICIANS



Remington Rand Univac DIVISION OF SPERRY RAND CORPORATION

at any of these three plant locations

MR. D. A. BOWDOIN Dept. MP-31 2300 W. Allegheny Ave. Philadelphia, Pa.

MR. R. K. PATTERSON
Dept. MS-31
1902 W. Minnehaha Ave.
St. Paul W4, Minn.

ROBERT MARTIN Dept. MN-31 Witson Avenue South Norwalls, Conn.





for as little as

Specifications: I to 5 mile range with 18-inch antenna and much more with directional beam antenna. Tunes from 144 to 148 mcs. High level amplitude modulation. Silver plated tank circuit and many other exclusive features assure maximum efficiency and long battery life. Fully portable—no external connections ever needed. Meets FCC requirements for general class amateur license. No minimum age requirement.

The following components are all you need to assemble a complete walkie-talkie as illustrated. Factory wired and tested transceiver chassis complete with special dual tube \$6.98 High output carbon mike \$1.49 Miniature mike transformer \$.98 Powerful alnico magnet headphone \$1.25 Strong 16 gauge aluminum case (8"x5"x2") with all holes punched, battery compartment, battery switch plus all hardware and fittings including 18" antenna Uses standard batteries available at your local radio store. All components except tubes guaranteed for one year. Include 5% for postage. COD's require \$2.00 deposit SPECIAL: Limited quantity, brand new Western Electric telephone handsets Receiver impedance matching transformer for using handset with walkie-talkie \$.98

All orders immediately acknowledged

SPRINGFIELD ENTERPRISES

Springfield Gardens 13, N. Y.

1957 ELECTRONIC SUPPLY GUIDE

ALLIED MADIO

Save on Everything in Kits, Hi-Fi, Electronics

Send for the leading Buying Guide to the world's largest stocks of Electronic equipment, including the great line of Knight-Kits, Hi-Fi equipment, recorders, TV accessories, Ham gear, P.A., test instruments, parts, tubes, tools 356 PAGES
packed with value
and Books—all at lowest
prices. Write for your
FREE copy today.

ALLIED RADIO

ALLIED RADIO CORP., Dept. 79-D-7 100 N. Western Ave., Chicago 80, III.	
Send FREE 356-Page 1957 ALLIED Catalog	
Name	
Address	
CityState	

a second, light from the controlled lamp is getting into photocell SP1. Move the position of the lamp, or the control unit, until the condition ceases.

If the lamp goes off when another lamp is turned on, light from the second lamp is getting into the photocell. Relocate the second lamp, the control unit, or both.

Regardless of the setting of R3, if the light remains on when daylight is falling on the photocell, check SP1 and its connections. The black lead must go to the base of TR1, the red lead to the base of TR2. Make sure that the bracket of SP1 is insulated from the box, and that resistors R4 and R5 have not been accidentally interchanged. Check the sensitive relay adjustments and the continuity of the coil.

With the photocell in total darkness, if the light remains off regardless of the setting of R3, check TR1 and TR2. Make sure CR1 has been connected in the circuit with the proper polarity. If it has been accidentally reversed, check the condition of both transistors for possible damage due to the wrong connection. Check the sensitive relay adjustments, and check the continuity of the coil of RL3. Finally, make sura all relay contacts are clean.

***** Transistorized Slave Flash

(Continued from page 74)

the unit should be very responsive to the bright burst of light from the cameramounted flash. (When placing a bulb in the socket, however, it's a good idea to keep your thumb over the photocell to prevent accidental discharge.) Disconnect the meter and remove the short. You're ready to go.

ADDITIONAL NOTES TO CAMERA FANS

When similar flash hulbs are used in both the camera gun and the slave, they cannot, of course, reach peak brilliance at exactly the same time. Using Class M bulbs, for instance, which reach their peak light output 20 milliseconds (ms.) after the circuit is closed, the bulbs might peak 20 ms. apart plus the 2 to 4 ms. required for the slave circuit to respond.

Actually, with the relay carefully adjusted and the slave 10 or 15 feet from the camera, the two bulbs peak only 10 or 15 ms. apart, since the slave is generally actuated long before the camera bulb reaches peak output. This small difference is relatively unimportant since at 1/50 second the camera shutter is open for 20 ms., adequate to catch both flashes if the shutter is properly synchronized. However, if you are operating the slave at some distance from the camera and find you are missing the light from the slave, you might try a slower shutter speed.

In practice, it has been found very satisfactory to use a Class M bulb (20-ms. delay), such as a Press 25 or No. 5, on the camera and a Class F bulb (5-ms. delay), such as SF or SM, on the slave. This combination pulls the two flashes 15 ms, closer together and they peak almost simultaneously. 30-

FREE! ANY \$1 ITEM FREE WITH \$10 ORDER!

April Shower of FREE! NEW SPRING

FAMOUS



DOLLARBUYS!

20 PRINTED CIRCUITS. Asstd-top makes, for transistor-radio, hobby circuitry. Reg. \$1

3 AC-DC CHOKES. 800 ohms, 3H-50ma. For holby power supplies. Open frame mtg. Wt. \$1 2 lbs. Reg. \$1 each.

plastic, friction, rubber. For loone, shop or lab. Reg. \$1.50.

MINI-METER BUY! 134" round, chromed. 0 to 6 amps, AC. For model railroads, power supplies, mobile. Reg. \$3.

60 XFMRS & COILS. IF, RF, ant., slug-tuned coils, chokes, 25 types! Wt. 3 lbs. Reg. \$1

WORLD'S SMALLEST RADIO K1T. 2½ x 1¼ x 3¼". Permea-bility tuner, diode, pre-drilled case. All parts, instructions. \$1 Reg. \$3.50.

8 TRANSISTOR SOCKETS, for subminiature tubes, too. \$1 Mica filled. Reg. \$3.

10 FP ELECTROLYTICS. Asstd. twist-lock units; singles, duals, triples, Wide variety values. \$1 Wt. 2 lbs. Reg. \$12.

10 TUBULAR ELECTROLYTICS. Variety of pigtail units. Radio, TV and hobby must! Wt. \$1 1 lb. Reg. \$8.

30 DISC CAPACITORS. Mostused ceramics; standoffs, tool Asstd. hobby values to .01 mf; to 3kV. Wt. 1/2 lb. Reg. \$1

2 TRANSISTOR LOOPSTICKS. Tapped, ht-Q ferrite adj. core. Best selectivity & sensitiv-ity. Wt. 1/2 lb. Reg. \$5.

2 AC HOBBY MOTORS. Scoop! 115 VAC, 60 cycles. 3,000 rpm for fans, blowers. Priced to sell! Reg. \$10. Wt. 3 lbs.

2 SUB-MINI Transistor Couplers for coupling transistor circuits. Center-tapped, 100K imp., 5,000 DC ohms. Va x Va". Reg. \$1 \$10

SUN BATTERY/PHOTO CELI 11/8" dia. unmounted. Bet-ter than B2M! Reg. \$5.

0-60 MIN. PHOTO TIMER. "Min-ute Mizer" by Rhodes. Less dial & hardware. Built-in 15A micro-switch. controls appliances, \$1 too! Wt. 2 lbs. Reg. \$6.

SUB-MINI CRYSTAL MIKE. Postage stamp size, 3/4" sq.! Styrene cased. High imp., clear, \$1 crisp response, Reg. \$6.

125 RESISTORS. 1/2 to 2w. 40 values: 5 ohms to 10 megs. 51/5, too! Reg. \$15.

3 LBS. HARDWARE. 2000 po asstd, screws, springs, wash-ers, etc. Reg. \$8.

G-E PREAMP KIT for magnetic cartridges. Chassis, parts, diagram. Less 6SC7 (88c stra). Wt. I lb. Reg. \$4.50.

175-ft. HOOKUP WIRE in 25-ft. rolls. Asstd. colors, stranding, insulation. #18 to 24. Wt. \$1 lbs. Reg. \$3.75.

100 CERAMIC CONDENSERS. Assid. types top makers. 30 values, color-coded. Discs, 51 too. Reg. \$15.

4 CRYSTAL DIODES, popular types—IN56, IN58, IN69, \$1 IN81. Reg. \$5.

5 SILICON DIODES, IN21, two IN22, IN23, IN105. Reg. **\$1** \$15.

60 TUBULAR CONDENSERS. 30 types, .0005 to 0.5 mf to 1500V, Wt. 2 lbs. Reg. \$12.

70 RESISTORS. Insulated IRC, A-B, etc. 5 ohms to 10 megs; $\frac{1}{2}$, 1 & 2w. $\frac{1}{9}$ & $\frac{5}{9}$, **\$1** too. Wt. $\frac{1}{2}$ lb. Reg. \$10.95.

70 TERMINAL STRIPS and boards. 15 types, 1 to 20 screw & solder pts. Wt. 1 lb. 51 Reg. \$5.

60 STANDARD KNOBS. Asstd. colors, bakelite & plastic. \$1 Wt. 2 lbs. Reg. \$8.

70 MICA CONDENSERS. 30 values: .00001 to .01 mf to 1000V. Silver, 5% included, Wt. \$1 lb. Reg. \$5.

100 RADIO PARTS including resistors, condensers, strips, controls, forms. Wt. 2 lbs. \$1 Reg. \$6.

40 POPULAR BULBS, 1.1 to 6V, screw & bayonet types, miniature. Wt. 1/2 lb. Reg. \$1 \$3.20.

EMERSON TUNER. HI-Q, permeability tuned ANT & OSC coils, w/padders, on 2 x 4" plate; w/variable tuning mech., \$1540 to 1600kcs. Reg. \$5.

40 MINIATURE CONDENSERS. Asstd. miniature, subminiature, printed circuit types; Centralab, Sprague.

40 MINIATURE RESISTORS in poly box. 1/4" long. 20 values: 15 ohms to 10 megs, 1/5w. \$1 Reg. \$5.

40 MOLDED CONDENSERS, .0001 to 0.1 mf up to 1000V. Brown, black, ceramic cased. \$1

30 POWER RESISTORS. WW, candohm, sand coated vitreous. 15 values, 5 to 50w, 35 to 11,000 ohms. Wt. 2 lbs. \$1 Reg. \$8.

\$0 PRECISION RESISTORS. WW & carbofilm. 20 values. 56 ohms to 1 meg; 1/2, 1 & 2w. 1% \$1 tol. Wt. 1/2 lb. Reg. \$21.

35 TUBE SOCKETS. 4 to 14 prong. Transistor, printed circuit, 7 & 9's, octais, Ceramic & mica, too. Wt. 1 lb. \$1 Reg. \$8.

15 PRINTED CIRCUIT SOCKETS. Cinch mica-filled. 7-pin mini tubes. Etched circuits, too. \$1 Wt. 1/2 lb. Reg. \$4.

15 TRIMMERS, asstd. values, mini types included. Air, ceramic; some w/shafts. Reg. \$1 \$10. Wt. 1 lb.

15 VOLUME CONTROLS. Singles, concentric, TV, some w/switch. Std. shafts. Up to 1 meg. \$1 Some \$2.50 each!

15 ROTARY SWITCHES, ceramic & bakelite; 1, 2, 3 gangs. Std. shafts. Shop must! Wt. 3 \$1 lbs. Reg. \$10.

20 AC/DC LINE CORDS for clocks, motors, etc. 2-cond. w/molded plugs. Wt. 1 lb. \$1 Reg. \$5.

10 "POLY" BOXES. Asstd. sizes, clear plastic hinged boxes \$1 w/snap locks. Reg. \$2.50.

8-PC. NUTDRIVER SET. Plastic handle. 3/16. 7/32, ¼. 5/16, 11/32. 3½. 7/16" steel socket wrenches in plastic case. \$1 Wt. 1 lb. \$3 value.

15-PC. TWIST DRILL SET, 1 thru 1/4" by 64ths, in grated plastic holders. Reg. \$4.

15 PANEL SWITCHES. Scoop! Push, toggle, micro, thermal, power. Wt. 2 lbs. Worth \$1 \$17.

FLYER!

HUNDREDS OF BARGAINS! SUBMINIATURE . AU-SOLAR KITS HOUSE-HOLD MOTORS TOOLS PARTS OP-TICS PHOTO EQPT. WRITE TODAY!

_____ R/C CONTROL SCOOP! Chassis includes 115 to 6.3-1.5A fil xfmr; 3.000 ohm mini control relay, resistors, cond., pot. \$1 sockets. Wt. 2 lbs.

4 HOBBY TIMERS. 3-second limit. Multigeared, hand-wound. Wt. 1 lb. Reg. \$12.

3 P-P OUTPUT XFMRS. Match push-pull 50B5, 50L6, 35L6 & 6V6 to 3-4 ohms. Open \$1 frame. Wt. 2 lbs. Reg. \$8.

3 HVY DUTY CHOKES. 200 mils, 60 ohms, 2H. Open frame. \$1 Wt. 3 lbs. Reg. \$9.

50 PLUGS & RECEPTACLES. Fine asst. of pop. chassis, panel, speaker, power plugs & receptacles. connectors. Wt. 2 \$1 lbs. Reg. \$8.

18,000-OHM MINI RELAY. DPDT cont. for plate & control circuits. Wt. 1/2 lb. Reg. \$5.50,

4 HOBBY CHASSIS, 10 x 10 x 21/2" for power supplies, s1 amps, etc. Total wt. 12 lbs.

4 PRTD CIRCUIT RECTIFIERS. 1/2-wave, herm, sealed. 1/8 x 3/8" w/axial leads. For transistor circuitry, too. Reg. \$5.50.

2 ASTATIC XFMRS, hi-fi type. 500/15 ohm Pri. to hi-imp. grid, Herm. sealed. Wt. 5 \$1 lbs. Worth \$5 ea.

VEEDER-ROOT COUNTER, 000 to 999, reset type. For all count-ing jobs. Motor, coils, re-corder. Reg. \$6.

10 PRTD CIRCUIT PARTS. Hobby must! Incl. "dime-size" 10K pot, switch, xfmr, rectifier. \$1 sockets & resistors. Reg. \$8.

MULTI-FIL. XFMR. As isolation and/or Fil. Pri: 115 or 220; Sec: 115 @ 70 watts; 6.3 @ 1A: 6.3 @ 3A. Encased. leads. Wt. 3 lbs. Reg. \$8.

2 TRANSISTOR "OUNCER" XFMRS. Interstage, 1 x 3/4 x 3/4". Wt. 1 oz. Impedance ratios unknown. 5 color-coded \$1 leads. Reg. \$8.

100 COLL FORMS. Wide variety sizes, insulation. Wt. 1 lb. \$1 Reg. \$10.

6 JEWELER'S SCREWDRIVERS. A must for transistor, ultra-mini hobby work! Swivel top, chromed brass construction. Reg. \$1 \$3.50.

SUPER SOLAR BATTERY

High output Sun Battery, NEVER WEARS OUT! 21/2 x 18/4 x ½" moided case w plastic window banana plugs. For all sun-powered gadgets. In leather \$2.98 case. Reg. \$10.

WORLD'S SMALLEST SPKR.

For transistor radios. 1½" sq., l oz., Alnico V magnet. 3.2 or 10 ohm V.C. available. \$1.99 Reg. \$5 ...

HI-IMP. MAGNETIC PICKUP

By Pacific Audio. Used in "name" playbacks. Includes cartridge, arm, etc. Wt. 1 \$1.49

WORLD'S MOST SENSITIVE

REG. \$15 \$2.98

Imaginel Only 100 to 500 microamps; as low as 0.5 VDC excites
4,000 olim oil; SPDT adj. contisting as Natural for TRANtisting AMPLIFED PHOTO
ELECTRIC RELAY w/our \$1
bhoto-coll (instruction) photo-cell (instructions included). Wt. 2 oz. Reg. \$15, only \$2.98!

8,000-ohm TRANSISTOR DYNAMIC PHONE

Hearing aid type, worth \$10! Sensitive, Hi-Fi. Super-powered, makes weak sigs loud. \$3.99 Alnico magnets.



EXCLUSIVE! TRANSISTOR RADIO KITS

by Kit King

KIT #1-"SOLAR/CELL." Dual-powered, pocket sizel Sensitive, ample volume. Sun Battery for daylite or electric light; Mercury Cell for nite—outlasts regular batteries 5 times! MINUTES TO COMPLETE—ALL PARTS MOUNTEDI Pre-drilled styrene cabinet, step-by-step instructions, higain transistor, diode, latest loopstick permeabilisation masts jacks wire hardware. Wt. 3 oz. \$5.88 istor, diode, latest loopstok per sold posts, jacks, wire, hardware, Wt. 3 oz... \$1.00 posts, jacks, wire, hardware, Wt. 3 oz... \$4.98 ty tuner, posts,

#1 less Mercury Cell.) ... \$4.98

#1 less Sun Battery.) ... (Kit \$3.98

ORDER BY "BLACK TYPE" HEADLINES, i.e. "One EMERSON TUNER, \$1.00"

HOW TO. ORDER Simplified ordering procedure speeds delivery. check or M.O. including sufficient postage; excess returned. C.O.D. orders. 25% down. Rated, net 30 days. (Canada-postage 45c 1st lb.; 28c each addtl. lb.) MONEY BACK GUARANTEE OF SATISFACTION



Chelsea 50. Mass.

Get

Your First Class Commercial

F. C. C. LICEN

in

12 Weeks!

More Jobs Than We Can Fill

Jobs in radio-TV-electronics are going begging. A commercial (not amateur) F.C.C. license is your ticket to higher pay and more interesting employment. We train you quickly-then help you find the job you want!

Learn By Mail or In Residence

Correspondence training from Washington, D. C. and Hollywood, Calif. Also, resident DAY and EVENING classes held in both cities.

Grantham Training Is Best

Grantham School of Electronics specializes in preparing students to pass F.C.C. examinations. We train you quickly and well. All courses begin with basic fundamentals—NO previous training required. Beginners get 2nd class license in 8 weeks, 1st class in 4 additional weeks.

Here's Proof! Recent graduates, the license they got, and how long it took them:

D (11)	License	Week
D. Seigler, 216 Dowling, Walterboro, S. C.	1st	10
and March, P. U. Box 9167 Shiffand Ma	1 04	13
W. Reynolds, 328½ Wash. Bl., Venice, Calif.	1st	12
Richard Jones, Station KGHF, Pueblo, Colo Joe C. Davis, Waynesboro, Miss.	1st	13
W. D. Mains, 6332 S. Paramount. Rivera, Cal.	1st	11
D. A. Willins, 1401 E. Muriel Orlando Ela	1	12
J. E. Murphy, Wesley Hotel, Washington, D. C.	1 of	12
Tracel Mashington, D. C.	· - 18t	12

OUR GUARANTEE

If you should fail the FCC exam after finishing our course, we guarantee to give you addi-tional training at NO ADDI-TIONAL COST. Read details in our free booklet.

FCC-TYPE EXAMS

FCC-type tests are used throughout the Grantham course. Constant practice with these FCC-type tests helps you prepare for the actual FCC examination.

MAIL TO SCHOOL NEAREST YOU

(mail in envelo	pe or paste on	postal card)	1
GRANTHAM	SCHOOLS,	Desk 73-D	1

821-19th Street N. W. 1505 N. Western Ave. OR Washington 6, D. C. Hollywood 27, Calif.

Please send me your free booklet, telling how I can get my commercial FCC license quickly. I understand there

is no obligation and no salesman will call.
Name
Address
City

The Mettle Locator

(Continued from page 59)

wealth of the Dons was carried through here-huge hordes of it mysteriously disappearing, murderously thefted and buried . . . its owners then dying violently and the secret of its location lying silently within the breast of the sullen earth for, lo, these-"

"Let's not make a production out of it, chum," she said. "If what you say is true —let's just keep our mouths shut and start making with the locator."

"Muy bien!" I agreed, still caught up

with my own rhetoric.

RMED with spade, locator and greed, A we spent the following hours testing portions of the yard and, when the instrument indicated buried metal, digging furiously. For awhile I watched and she dug. Then, for change of pace, she dug while I kept an eye open, leaning alertly against a tree, for treasure-jumpers . . . a fine, cooperative system which worked smoothly allowing us to cover (and uncover) a considerable amount of ground.

The only flaw in the entire operation: we found no gold or silver objects. True, we found other aged and interesting things like tire-irons, skillets, ancient bottle-caps, rusted bed-springs, a ceremonial sword (later identified as belonging to a neighbor who returned, unsteadily, from a lodge meeting), several unknown chunks of steel that didn't appear to be much of anything, two pipe-wrenches (in excellent condition), a wheel (circa Whippet '30) and, lastly, assorted lengths of round-rod.

"Nuts!" snorted Friend Wife, casting the spade into the hole she had just neatly dug. "No treasure around here! You read the wrong books-those Spaniards must've lugged that stuff all the way home with them!"

"B-But I tell you, this locator-"

She glared stonily at the locator. "That thing's a fake!" she announced in the cold tones of hate. "That thing couldn't find gold in Fort Knox! And I've got the

broken back to prove it, chum!"
"Listen!" I protested. "According to the instructions-

"I say it's a phoney!"

This was pretty strong talk. And strong talk calls for strong measures. I mentioned her to follow me. Stalking indignantly over to Junior's sandbox, I turned and eyed her belligerently.

TAKE off your watch!" I commanded. "My-" She hesitated. "Why mine?"

"Because I unselfishly bought you a good, gold one, that's why. Mine's a five-

buck, nickel-plated job—and I want something goldy to prove, once and for all, that this locator works!"

Unwillingly, she removed the wristwatch and handed it over. I promptly buried it in the sandbox, making certain it was well covered. Then, I rose and put the headphones on her head. Holding the locator over the buried watch, I demanded: "Hear that difference in tone? That lower quality to the beat-note?"

She nodded.

"That's the locator's way of saying GOLD!"

"That doesn't prove much," she complained, removing the headphones. already knew there was gold there."

"B-But . . .b-but . . ." I stammered.

"Where's my watch?" She pawed intently in the white sand. "Hey! Where's my HEY, I DON'T SEE watch? WATCH!"

"In the sand," I replied, factually.

"Yeh, but where?" Now she scrabbled frantically in the sand, digging with the intensity of a demented gopher. "I can't find it!" she wailed, miserably. "I can't find the little watch I've had ever since my twenty-eighth birthday!"

Quickly, I brought the locator into play again. In a moment the beat-note indi-

cated gold . . . the pitch changing noticeably. "Here-right here!" I told her, pointing to a spot. "The locator says it's right . . . here!"

Swiftly, she dug right . . . there. No watch.

"Now see what your crazy old ideas have she screeched in anguish-laden done!" tones. "That improbable locator-thing has lost my watch! I want my watch!" And she returned to methodless excavation with the fury of a pursued mole.

SEVERAL DAYS have passed, now, and the situation is still fraught with unsolved mystery and inexplicable circumstances. Friend Wife is removing a ton and a half of sand from the sandbox, by the admirable (if tedious) process of a bucketful at a time—screening each load with more scrutiny and care than a riverside miner expecting nuggets.

My personal disgrace has been com-pounded by another failure. The locator seems to be living up to her heated description of being "improbable" . . . in fact, so improbable that I'm seriously thinking of mailing it to the FCC-and letting experts tussle with this fantastic instrument.

Although I followed directions to the



Coyne's great 7-volume set gives you all the answers to servicing problems—quickly! For basic "know-how" that's easy to understand, you'll find everything you want in Volumes 1 to 5 on over 5000 practical facts and data. Every step from fundamentals to installing, servicing and trouble-shooting all types of radio and TV sets. So up-to-date it covers COLOR TV, UliF and the latest on TRANSISTORS. All this plus Volume 6—NEW Coyne TECINICAL DICTIONARY with over 4000 definitions of the latest terms, symbols and abbreviations in radio-TV, electronics and electricity. electricity.

EXTRAL 900-PAGE TELEVISION CYCLOPEDIA INCLUDED

And then, for speedy on-the-job use, you get volume 7—the famous Coyne TELEVISION CYCLOPEDIA. It answers today's television problems on servicing, alignment, installation, etc. In easy-to-find ABC order, cross-indexed. Use this 7-volume TV-RADIO LIBRARY FREE for 7 days; get the valuable Servicing Book ABSOLUTELY FREE!

Educational Book Publishing Division ELECTRICAL SCHOOL 500 S. Paulina St., Dept. 47-PE Chicago 12, III

SEND NO MONEY! Just mail coupon for 7-volume set on 7 days free trial. We'll include book of 150 TV-Radio Patterns and Diagrams. If you keep the set, pay \$2 in 7 days and \$2 per month until \$24.50 plus postage is paid. (Cash price, only \$2.295.) Or you can return the library at our expense in 7 days and owe nothing. YOU BE THE JUDGE. Either way, the book of TV-Radio Patterns is yours FREE to keep! Offer is limited. Act NOW!

K-FREE TRIAL	TATES OF A TELE

Educational Book Publishing Division COYNE ELECTRICAL SCHOOL. Dept. 47-PE 500 S. Paulina St., Chicago 12, III.

YES! Send 7-volume "Applied Practical Radio-Television" for 7 days FIREE TRIAL per your offer. Include TV-Radio Patterns & Dlagram book FREE.

Address

Where Employed.

□ Check here if you want library sent C.O.D. You pay postman \$22.95 plus C.O.D. postage on delivery. 7-day money-back guarantee.

OK!BUYHI-FI

But plan for the future



Wouldn't it be frustrating to buy a speaker and have to discard it when you are ready for something better? But not any more! You can buy a University speaker and add to it until you have the finest speaker system you'd ever want. University's P·S·E* makes this possible ... and it's so easy. Buy a

speaker or system now and enjoy immediate listening satisfaction. When because of musical taste, finances or just whim, you want a more elaborate system, you can add speaker components without discarding what

P.S.E is really ingenious ... more than that, it is a blessing to all Hi-Fi'ers. If you're interested in "planning for the future" learn all the facts. Send for FREE illustrated brochure to Desk A66. University Loudspeakers, Inc., 80 So. Kensico Ave., White Plains, N. Y.



*P.S.E-Progressive Speaker Expansion Plan-is a concept first introduced by University ... and is still the best.

University sounds better



WAY PORTABLE RADIO SET

SENDS—RECEIVES UP TO 10 MILES AS SHOWN with built-in antenna or hundreds of miles with outside antenna! Works on 80 and 40 meter amateur radio bands—also alregaft and powers broadcast bands (3 to 8mc). PORTABLE SELF-CONTAINED OF A CONTAINED OF A SENDS-RECEIVES UP TO 10 MILES AS SHOWN

RADIO COURSES. FCC LICENSE PREPARATION COMMERCIAL CODE BRUSH-UP
 THEORY AMATEUR TELEVISION AND RADIO SERVICING Residence Courses Only Personal Counseling Approved for Veterans TRADE & TECHNICAL SCHOOL of N. Y. 15 West 63 St. New York 23, N. Y.

LEARN PLASTI



COMPLETE LOW COST SHOP METHOD HOME TRAINING NOW AVAILABLE

Get in on Big Money opportunities in Plastic molding, casting, forming, carving, etc. Earn as you learn with Interstate's professionally prepared course. All plastic materials furnished.

WRITE FOR BOOKLET

INTERSTATE TRAINING SERVICE DEPT. C-95, PORTLAND 13, OREGON

last conventional shielded-coil, oscillator and audio-amplifier—that crazy locator's picking up ham calls now!

And I'm going batty with frustration since I can't seem to figure out a way to answer them.

Hi-fi was never like this.

-30-

******* Getting More from the "Peaker"

(Continued from page 57)

Series coupling of the "Peaker" is most useful when the receiver's input impedance is relatively low. If you obtain poor or no results from link coupling, and if you find it impossible to tune the "Peaker" to resonance with series coupling, the chances are your receiver has a high input impedance. In this case, you'll probably find that parallel coupling works out best for you.

Parallel Coupling. In the circuit of Fig. 4, the antenna coil of the receiver is placed in parallel with the resonating coil in the "Peaker," making the receiver's antenna coil a part of the "Peaker's" tuned circuit. Some receivers intended primarily for short-wave broadcast listening may have a relatively high input impedance and perform best with parallel coupling. With any receiver, it is best to try all three methods of coupling, experimentally, and select the one which gives optimum results.

The circuits in Fig. 3 and Fig. 4 both achieve their effective performance through very tight coupling between the "Peaker" and the receiver. If the receiver has no r.f. stage to provide isolation, severe pulling of the receiver's oscillator may occur with the tuning of the "Peaker" at the higher frequencies. Such pulling is indicated when no stations can be received and the receiver howls at certain settings of the "Peaker." As this is primarily a re-

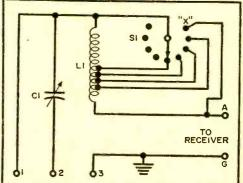


Fig. 3. Series coupling between "Peaker" and receiver. Extra tap on switch, marked "X", may be added to short out coil LI entirely.

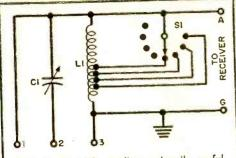


Fig. 4. Parallel coupling, primarily useful with receivers having high input impedance.

ceiver fault, the best solution is a better receiver. In cases where pulling is not too bad, it is helpful to use variable coupling between the link coil and the resonating coil in the "Peaker."

Regardless of whether link, series, or parallel coupling to the receiver is employed, connecting the "Peaker" to antenna and ground, as well as the method of tuning it, is exactly as described in the earlier article.

—Frank H. Tooker

Transistor Topics

(Continued from page 78)

in a simple triangle. The clue to proper identification is that two of the leads are on an imaginary "center line" drawn across the face of the transistor.

A slightly different triangular arrangement of leads is shown in Fig. 2(D). This is employed by Amperex, CBS-Hytron, and Philco. The leads are identified by a colored dot or line (often red) placed on the body of the transistor next to the collector lead. Reading in a clockwise direction from this point, the leads are collector, base, and emitter.

Raytheon Types CK722, CK721, 2N132, 2N133 and 2N138, as well as some Tung-Sol types, are provided with three equally spaced leads arranged in a straight line. While the shape and size of the transistor's body, as well as the actual spacing of the leads, will vary with the type of transistor, all have the same "clue" to identify the collector electrode—a colored dot (often red) on the side of the transistor next to this electrode connection. The center terminal is the base lead. See Fig. 2(E).

Finally, the RETMA "standard" in-line pin arrangement is shown in Fig. 2(F). The leads, while in a straight line, are unequally spaced, with the base and emitter leads close together and the collector lead further out. The base is the center lead. This arrangement is used with most of the

Complete Training FOR BETTER RADIO-TV SERVICE JOBS



Let these two great Ghirardi training books teach you to handle all types of AM, FM and TV service jobs by approved professional methods—and watch your efficiency and earnings

Each book is a complete service training guide. Each contains the up-to-date data on the methods and equipment—NOT a re-hash of old, out-of-date material. Each is co-outhored by A. A. Chirurdi whose famous RADIO PINSICS COURSE and MODERN RADIO SERVICING were, for 20 years, more widely used for military, school and home study training than any other books of their type!

THE NEW Ghirardi

Almost 1500 pages and over 800 clear illustrations show step-by-step how to handle every phase of troubleshooting and servicing.

1—Radio and Television Receiver TROUBLESHOOTING AND REPAIR

A complete guide to profitable professional methods. For the beginner, it is a comprehensive training course, For the experience serviceman, it is a comprehensive training course, for the experience develop injuries. In the service of the service profit of the service of the service profit of the service of the service profit of the service of the s

2—Radio and Television Receiver CIRCUITRY AND OPERATION

This 669-page volume is the ideal guide for servicemen who realize it pays to know what really makes modern radio-TV receivers "tick" and why. Gives not consider the pays to know to recognize them at a glance; how to recognize them at a glance; how to riminate guessian and useless testing in servicing them, 417 illus. Price separately \$6.75.

Special low price...you save \$1.25

If broken into lesson form and sent to you as a "course," you'd regard these two great books as a bargain at \$50 or more!

Under this new offer, you sace \$1.25 on the price of the two books—and have the privilege of paying in easy installments while you use them! No lessons to wart for. You learn fast—and right!

F STUDY 10 DAYS FREE!	•
Dept. PE-47, RINEHART & CO., Inc. 232 Madison Ave., New York 16, N.Y. Send books below for 10-day FREE EXAMINATION. In 18 days. I will either remit brice indicated (plus postage) of	0 or
days. I will either every return books postpaid and owe you nothing. Radio & TV Receiver TROUBLESHOOTING & REPAIR (Pric \$7.50 separate of the price	e e is
postage after 10 days if you decide to accompany to month for 3 months until the total of \$13.00 has been paid mane	
Address	*
City, Zone, State. Outside U.S.A.—S8.00 for TROUBLESHOOTING & REPAIL S7.25 for CIRCUITRY & OPERATION: \$14.00 for both. Car only, but money refunded if you return books in 10 days.	R; sh

transistors manufactured by General Transistor, with "low power" transistors manufactured by Sylvania such as Types 2N34 and 2N35, with many RCA types including the popular 2N109, with most popular G.E. types including the 2N107 and 2N170, with many of Raytheon's types—the CK768, CK760 (2N112) and CK761 (2N113), etc., and by most other manufacturers. While the lead spacing and arrangement remain the same, the actual shape and size of the transistor's "body" will vary considerably from one type to another; two typical body outlines are shown in Fig. 2(F).


Superhet Receiver Kits. While there are many, many, one- and two-transistor receiver kits on the market, relatively few superheterodyne construction kits are offered to home builders. Yet the superhet is generally considered to be "tops" as far as receiver circuitry goes, and most commercially available receivers employ this circuit arrangement. Recently, your columnist obtained and tried all the currently available superhet kits. Here's a quick rundown.

The KT-116 is a *three-transistor* kit offered by Lafayette Radio, 165-08 Liberty Ave., Jamaica 33, N. Y. One transistor serves as a converter (mixer-oscillator), another as an i.f. amplifier, and the last

one as an audio amplifier. A diode detector is used. The kit assembles into a small plastic case, has a self-contained antenna, is powered by a self-contained 9-volt battery, and is designed for earphone operation only.

KT-94 is a four-transistor kit offered by Lafayette Radio. Two r.f. transistors serve as converter and i.f. amplifier. Two audio transistors are used in a capacity-coupled two-stage audio amplifier. A diode detector is employed. The kit assembles on a small metal chassis, has a self-contained ferrite antenna coil, and is powered by a self-contained 9-volt battery. A leather carrying case is an optional accessory. Although the basic receiver is designed for earphone operation only, a power amplifier-loudspeaker kit is available as an accessory item.

The TK-104 is a four-transistor kit manufactured by Tran-Kit Electronics Co., Inc., 467 So. 5th Ave., Mt. Vernon, N. Y. This kit is available through a number of local distributors. Two r.f. transistors are used as converter and i.f. amplifier. A diode detector is employed. Two audio transistors are used in a two-stage transformer-coupled amplifier, with the final stage driving a self-contained PM loud-speaker. The kit assembles on an etched



NEW SONOTONE CA-12 12" CO-AXIAL LOUDSPEAKER

The price will be music to your ears, too!

40-14,000 cycles—elliptical cone tweeter—complete dividing network. And the price...\$19.50. That's right, \$19.50. Yet it outperforms speakers selling at three times the price. Interested? Listen to the CA-12 and be convinced.

Ask your dealer for a demonstration, or send your name and address for full details.

Electronic Applications Division

SONOTONE® CORPORATION ELMSFORD, N.Y.

NAME	
ADDRESS	
CITY	ZONESTATE

116





nut driver

screwdrive

6-in. SNAP-IN **EXTENSION**

COMBINATION HANDLE



XCELITE No. 99-X10 SHAFT FOR 99-PR AND 99-JR SETS

- Fits single-end screwdriver and nut driver blades in Xcelite multi-purpose sets!
- For those hard-to-reach jobs!
- Ask your electronics supplier!

XCELITE, CORPORATION Dept. D, Orchard Park, N. Y.

In Canada: Charles W. Pointon Ltd., 6 Alcina Ave., Toronto, Ont.



843 "O" St. LINCOLN, NEBRASKA

SPECIAL OF THE MONTH! SAVE-TO-70% DC MILLIAMMETER • Brand new genuine Weston • I MA basic meter. 18.6 MV full scale with external precisiten multiplier. In square metal case with test lead. \$26. 3"x3"x2'x2'x2". Cost Govt. 0,149 Ppd. \$4.49 Ppd. 99¢ . . . KITS . . . 99¢ GEARED AC MOTOR * 50-v. 60-c. Will run on 115-v with 60 to 150-w bulb in series with motor. Gear ratio 334 to 1. Output speed 9½ rpm. Shaft diam. 3/16". Enclosed gears run in oil. State 3½"x3". Cost over \$15. SALE. Your Choice—Prepaid in U.S.A. 11 Potentiometers. Good values. 26 Resistors. To 10·w. 5 Vacuum Tubes. A real buy. 14 Capacitors. Tubulars. bathfubs. 16 Tube Sockets. 4, 7, octals. et. 1 Surprise Package. Min, value \$6 ELECTRONIC SPECIALS HIGH FREQUENCY RECEIVER i and G Band-Battery Operated Brand new. Really 2 receivers in 1. Use as tuner for auto radio or operate as headphone battery. Portable. Size 8 "88"x14". Wt. 10 lbs. Govt. 0. SALE. \$8.95 FOB DM-42 DYNAMOTOR (New) . Hams and field engineers. Ideal for mobile transmitters and test gear. Input 12-v DC. Output 515. 1030.12 and 8-v 225 Ma. 322.25 M HIGH VOLTAGE PLATE TRANSFORMER Hermetically sealed, top grade unit, 115-v primary, tapped, Seondary 750-0-v center tapped, SeMA Size 8"x7"x10", Wt. 40 lbs. Cost Govt, over \$25. \$9.95 FOH Solution of the properties of the p

LET RCA TRAIN YOU FOR A LIFETIME CAREER IN



TELEVISION ADVANCED ELECTRONICS

Resident classes, day and evening start May 20th, September 3rd, November 26th, and February 25, 1958. Free graduate placement service. Approved for Veterans. Send for free catalog now.



RCA INSTITUTES, INC.

A Service of Radio Corporation of America 350 West 4th St., New York 14, N. Y.

Good News for Owners of Recorders

Now it is possible for English speaking students to learn Spanish and for Spanish speaking students to learn English, QUICKLY AND EASILY AT HOME, by means of teletapes, exchanged between the student and his instructor, recorded at 3% ips, dual track. For the student who wishes to learn Spanish for self improvement, business or travel we recommend

"SPANISH OF TODAY ON TELETAPE"

To enter a new world of knowledge, charm, culture and enjoyment, enroll now for our eight months course of personal instruction for each student. Easy terms, Small enrollment fee with tuition payable monthly. For full information write to

THE HAVANA RICHMOND SCHOOL OF LANGUAGES

Santa Clara, 16 La Habana, Cuba

2504 Third Ave., Richmond, Va., U.S.A.

NEW MAGIC RADIO WALKE JALKIE

YOUR OWN POCKET SIZE RADIO STATION!
BROADCASTS TO ANY HOME OR CAR RADIO WITHOUT WHES OR HOOKUPS! W. only 5 oz. Size (1½ 2½ ½x
4½ "). Bull-in telescoping antenna. Powerful Transistorsensitive microphone. Frequency setter, break-in awitch!
Runs for weeks on self-contained liashlight batteries. Durand the self-contained liashlight batteries. Durand the self-contained liashlight batteries. Durand YOUR FRIENDS in Endo Talks you CAN TALK
TO YOUR FRIENDS in Endo Talks you CAN TALK
AWAY! Talk up to 1 mile or more between to the MORE.

AWAY! Talk up to 1 mile or more between button to
talk! No license needed. Uses inductive field magnetic
radiation. Useful and real fun in a million ways!
GUARANTEED TO WORK, I YEAR SERVICE
GUARANTEED TO WORK, I YEAR SERVICE
SEND ONLY \$2.00. (cash, ck, mo) and pay post-

SEND ONLY \$2.00. (cash, ck, mo) and pay postman \$9.99 COD postage or send \$11.98 for prepaid
delivery. COMPLETE READY TO OPERATE with
instructions and hundreds of ways and tricks for broadcast threa may radio you desire. Pires may go up soon se
VOW. Available only from:

WESTERN RADIO, Dept. REL-4, KEARNEY, NEBR.

WANT A BETTER JOB: BECOME AN ELECTRONIC ENGINEER

ONLY 32 MONTHS TO EARN A BACHELOR OF SCIENCE DEGREE IN ELECTRONICS ENGINEERING ass enrollment limited to allow for individual instructions. Asserted by state of California. Nonprofit-nonsectarini, co-Class enrollment li Chartered by state educationa

lucational—established 26 years.

APPROVED FOR VETS—ENROLL NOW!

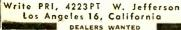
SEND FOR FREE CATALOG

PACIFIC STATES UNIVERSITY

1516 S. WESTERN AVE., Dept. M., LOS ANGELES, CALIF.

ROAD TO RICHES

You can be the next uranium millionaire! Government guarantees huge bonus! PRI instruments from \$29.95. See your local dealer today! FREE CATALOG!





circuit board and has a self-contained antenna coil, with the circuit powered by a 9-volt battery. It is supplied complete with a leather-like plastic carrying case. A jack is provided for earphone operation.


KT-119 is a six-transistor kit offered by Lafayette Radio. The r.f. transistors are used in the converter stage and in a twostage i.f. amplifier. Audio transistors are used in a two-stage transformer-coupled amplifier, with the output stage consisting of two transistors in Class B push-pull driving a built-in PM loudspeaker. A diode detector is used, with an a.g.c. (automatic gain control) circuit incorporated in the receiver's design. The receiver operates from a self-contained ferrite antenna coil and 9-volt battery. An earphone jack is provided. The receiver assembles on a metal chassis, with a leather carrying case available as an accessory.

In addition to the complete receiver kits, one manufacturer offers a "basic" kit of i.f. transformers and local oscillator coil. The manufacturer, Vokar, 7300 Huron River Drive, Dexter, Mich., supplies these kits through regular radio parts distributors.


Product News. Superex Electronics Corporation, 4-6 Radford Place, Yonkers. N. Y., is offering eleven different transistor Loopsticks to experimenters and to home builders. Both conventional solenoid coils and the new "flat" design coils are available.

Cadillac's new Eldorado Brougham comes equipped with a transistor receiver as standard equipment. Other autos offering transistor receivers either as standard equipment or as optional accessories include Chrysler's Imperial, Chevrolet's Corvette and some Ford models. Motorola manufactures a number of "hybrid" transistorized receivers for standard automobiles.

But auto transistor applications are not limited to radio receivers. American Motors' Rambler Rebel models can be had equipped with an electronically controlled



Always say you saw it in-POPULAR ELECTRONICS



This transistorized code practice oscillator introduced by Jackson Electrical Instrument Company was discussed in the March Transistor Topics.

fuel injection system. Designed and manufactured by Bendix, the fuel injector uses power transistors in the control circuit.

John Ould, USA Ltd., Mount Vernon, N. Y., has introduced a fully transistorized portable public address system. The amplifier is rated at 10 watts and operates on self-contained batteries.

That's all for now . . . see you next month.

Lou

The Transmitting Tower

(Continued from page 80)

much for the average person to allot to the task. Probably the unit can be assembled over a weekend, but I must admit that I often hear about how fast someone has put together an electronic kit while I have that very kit before me correcting "Speedy's" mistakes. Actually, taking a bit more time to do the job right is usually a lot faster than having to go back and do it over again. It's a lot more fun, too.

Testing the DX-20. As many Novices do not have a very clear picture of what happens when they tune a transmitter, I shall describe the method of testing the DX-20, because a similar tuning process is used with most two-stage Novice transmitters.

Plug an 80-meter xtal into its sockets and connect a 40-watt, 117-volt light bulb to the transmitter output connector. Set the three tuning knobs to "0," and the bandswitch to "80," the meter switch to "grid," the on-off switch to "off," the transmit-standby switch to "standby," and the tune-operate switch to "tune." Then plug in the key and power plug.

Allow the tubes to warm up, turn the transmit-standby switch to "transmit," and



ELECTRONICS ENGINEERING DESIGNER

Out of high school just 2 years ago, this young man has already started a fascinating, highly rewarding career in electronics engineering. No matter whether you are now 18 years old—or 28—a 26-month Embry-Riddle education will prepare you for a quick start in this lucrative professional field.

Electronics Engineering Design course concentrates on essential technical studies and practical projects. With the aid of top flight Embry-Riddle instructors you'll master many absorbing fundamentals...Microwaves and Radar, Servomechanisms, Industrial Electronics and Television, to mention a few of the subjects.

The demand for trained engineers is greater than the supply—and will be for years! So take the first step now—mail this coupon. And remember, study and play in Miami's perfect year-round climate is stimulating and exciting.

FOUNDED 1926

Authorized International School of Aviation Mail This COUPON TODAY	
DEAN OF ADMISSIONS Dept. 47 Embry-Riddle School of Aviation, Miami 30, Florida Without obligation, please send FREE and postpaid ful particulars. □ ELECTRONICS ENGINEERING DESIGN □ AERONAUTICAL ENGINEERING DESIGN	11
Name	
CityState	n

April, 1957

U. S. ARMY SIGNAL CORPS HANDIE-TALKIE

RADIOPHONE

\$89.50 EACH

Box 54-E

Complete with tubes and padded canves pro-

For those who want the very best this is The famous BC-611 completely reconditioned and guaranteed.

Designed to operate under the most severe conditions,

- Watertight cast aluminum case.
- 5 tube superheterodyne receiver.
- 4 tube crystal controlled, amplitude modulated transmitter.
- Very loud audio output designed to be heard over gunfire.

 Completely retractable antenna.
- Range I to 3 miles depending on terrain.
- Supplied with coils and crystals for one Supplied with coils and crystals for one frequency, as received, in the 3500 kc. to 6000 kc. band. Can be changed to any frequency within this band.
 A marvel in engineering. Extremely compact yet all parts easily accessible.
 Total weight with batteries only 51/2 lbs.

Batteries are not included but we can supply them at \$5.50 a set (fresh not surplus).

Quantity very limited. Rush your order today. For immediate shipment send postal money order or certified check. COD's require \$20.00 deposit.

To assure safe delivery all shipments are made by Railway Express shipping charges collect.

SPRINGFIELD ENTERPRISES

Surplus sales division

Springfield Gardens 13, N. Y.



AM FM Television Broadcast Engineering Marine Radio Radar

CHECK THESE FEATURES: tuition \$34 per mo., room & board \$50 per mo. in dorm on campus. College operates 5 KW broadcast station. Students get on-the-job training at studios on campus. FCC license training with all courses. Well equipped classrooms & lab., am fm transmitters, radar & marine eqmt., television camera chain, experiment lab test eqmt. & other training aids. Our graduates in demand at most selection. in demand at good salaries. Free placement service. Have trained men from all 48 states. Approved for GI. Write for details.

PORT ARTHUR COLLEGE Established in 1909

Port Arthur Texas

THERE IS AN AC BATTERY HOLDER FOR EVERY BATTERY POWERED ELECTRONIC APPLICATION



Spring-clip style made of non-corro-sive aircraft aluminum, all connec-tions fibre insulated. For all types of Dry or Mercury cells. More than 50 stock models making a complete range of voltages available. Write for FREE illustrated Folder and Circuit Chart!

AUSTIN-CRAFT CO., Dept. PE 431 S. Victory Blvd., Burbank, Calif.

BIG MONEY FOR YOU THROUGH V.S.I. ELECTRONICS & TV SCHOOL

AGE—NO BARRIER—FUTURE UNLIMITED—EQUIP-MENT—ALL THE LATEST—TECHNIQUES—THE BEST APPROVED FOR VETS—CORRESPONDENCE OR RESIDENCE

WRITE FOR YOUR CATALOG-NOW V.S.I. TELEVISION SCHOOL

4570 Firestone Blvd. Dept. P.E. South Gate, Callf. press the key. Tune the oscillator knob for maximum meter deflection, which will probably "pin the meter." Then, detune the oscillator for an indication of approximately 2.5 ma. on the meter.

Release the key and return the transmitstandby switch to the "standby" position. Shift the meter switch to "plate" and the tune-operate switch to "operate." Again, put the transmit-standby switch to "transmit," and press the key. The meter should immediately "hit the pin." Quickly tune the amplifier dial for minimum plate current, which will be in the neighborhood of 20 ma. The output light bulb will probably glow dimly at this time.

Turn the loading control to about "10." This will cause the amplifier plate current to increase sharply. Retune the amplifier dial for minimum plate current. Its minimum value will be higher than before, but the light bulb will also be glowing more brightly, proving that increased input energy is being converted into useful power output.

Repeat the loading and amplifier adjustments until the 6DQ6A plate current reaches its rated value of 100 ma. when the amplifier dial is "dipped" for minimum plate current. Then, carefully readjust the oscillator control slightly for maximum brightness of the 40-watt bulb, which will be very nearly its normal brightness. If this last adjustment changes the amplifier plate current from 100 ma., readjust the amplifier and loading controls, as described above, for 100 ma. of current. Upon switching the meter switch back to read grid current, you will discover it to be around 2 ma. This is the optimum value of "loaded" grid current.

Repeat these operations on each band in turn. On 10 meters, where the 6DQ6A operates as a frequency doubler, output will be noticeably less than on the other bands, and maximum transmitter output will occur with the oscillator control adjusted for maximum amplifier grid current. Both conditions are normal.

To test the DX-20 on the air, I tuned it up to a multimatch antenna* on each band, following the same procedure as with the dummy antenna, although final settings for the amplifier and loading controls were different. I made about ten contacts on the different bands in an afternoon of operation, getting very good reports.

Conclusions. The design of the DX-20 leaves little to be desired, either mechanically or electrically. Compared to the Heathkit AT1, it has about 50% greater power input rating. And because its output tube works as a straight amplifier instead of a

^{*}See Transmitting Tower, January, 1957.

frequency multiplier on 40, 20 and 15 meters, its output is over three times as great on these bands. On 10 meters, its output is about double that of the AT1.

Worth special mention is the *tune-operate* switch on the DX-20. In the "tune" position, only the oscillator functions, permitting the operator to tune it or to spot his exact frequency on his own receiver without overloading ("blocking") the receiver and without putting a signal on the air to interfere with other amateurs.

If assembled and operated according to instructions, it is hard to see how anyone could go wrong with a DX-20 at its price of \$35.95, plus postage. It is available by mail from the Heath Company, Benton Harbor, Mich.

News and Views

Al. KN2TNV, is 19, was born in Italy, lived eight years in Ecuador before coming to the USA nine years ago, and has lived in or visited about 25 different countries. He became interested in amateur radio through the Transmitting Tower. In four months on the air, he has made 375 contacts in 47 states and 15 countries in four continents. His equipment includes a DX-35 transmitter, an NC-98 receiver, and a 40-meter doublet antenna, with most of his work being on 40 and 15 meters. . . . Of special interest to Technicians is the report of Bob, K6PHE. Between March and January, he worked Argentina (LU) and all the U.S. call areas, with the exception of WØ on the 6-meter band. He reports that many of the west-coast boys have been working Japan and Hawaii as well as the east coast regularly. Bob predicts that 6 meters will be wide open in April and invites more stations to join the fun. He uses a Gonset Communicator with a 100-watt amplifier and a 4-element beam.

Lance, KN8CDE, is one of those who has been prevented from putting up an outside antenna. So he tacked up a 15-meter folded dipole to the ceiling of his bedroom. As the room is not 22' long, he had to bend the ends of the antenna to fit it in. In four months on the air, he has worked 26 states, Alaska and Puerto Rico with it on 15 and 40 meters, using a DX-35 transmitter and an RME-45 receiver. . . . Chuck, WN3HSW, uses an AT1 transmitter and an S-38D receiver, on which he uses a Q-Multiplier powered by the power supply described in POPULAR ELECTRONICS last May. His states-worked total is 20, best DX being California, all on 40 meters. He would like to work Grand Junction, Colorado. Chuck also reports that the Etna Radio Club (W3EXW), 3 Vine Street, Etna, Pa., a suburb of Pittsburgh, helps prospective amateurs obtain their Novice licenses and then their General Class ones.

Joe, KØIAN, (father) and Jim, KNØHJW, (son) are putting Nebraska on the air. They use a Globe Scout transmitter and an NC-98 receiver. In three months on the air, Jim has worked 32 states, Alaska, and Hawaii. Joe has been doing a lot of listening on 6 meters, hearing amateurs from all over the country

LEARN MORE...EARN MORE

and enjoy yourself at the same time

Rider Books are the quick, easy, economical way to increased electronic and technical knowledge. You know more, you advance your career... at the same time you can enjoy such wonderful hobbies as high fidelity, TV and radio kit building and amateur radio.

ELECTRONICS TECHNOLOGY SERIES

edited by Alex. Schure, Ph.D., Ed.D.

An economically priced series of books devoted to the explanation of the basic concepts and principles of individual phases of electronics technology. Each book deals with a specialized subject; groups of these books form broad categories in the study of electronics technology. Soft Covers, illus.

#166-RC & RL TIME CONSTANT	\$.90
#166-2-F-M LIMITERS & DETECTORS	\$.90
	\$.90
#166-4-CRYSTAL OSCILLATORS	\$1.25
#166-5-A-M DETECTORS	\$1.25
	\$1.25
	\$.90
	\$1.25
	\$1.25
#166-10-BLOCKING OSCILLATORS	\$1.25
#166-11-WAVE PROPAGATION	\$1.25
#166-12-SUPERHETERODYNE	ų
CONVERTERS & I-F AMPLIFIERS	\$.90
	\$1.25
	\$.90
	\$1.25
#100-10-KESUMANI CIKCUITS	4

REPAIRING TELEVISION RECEIVERS

by Cyrus Glickstein

The most modern completely practical book, written by an expert with long experience in television receiver repair. Devoted to troubleshooting and repair techniques which are modern, yet down-to-earth. Covers the use of simple as well as elaborate test equipment of all kinds. It explains step-bystep procedures. Profusely illustrated. Soft cover, 212 pp. 2191 Only \$4.40

TELEVISION -- HOW IT WORKS (2nd Edition)

by J. Richard Johnson

The most modern and authoritative text describing the theory of operation of all black-and-white television receivers. Each part of the receiver is explained in thorough detail and in a manner that makes the functioning of the components and the organization of the circuitry completely understandable. Illustrated with specially prepared drawings. 352 pp., illus.

#101, Leather Finish MARCO cover. Only \$4.60 #101H, Cloth Bound Only \$5.50

HOW TO TROUBLESHOOT A TV RECEIVER

by J. Richard Johnson

A book written for the newcomer, to aid in a systematic procedure for trouble-shooting. An easily understandable, step-by-step guide. Soft Cover, 128 pp., 5½ x 8½", illus. #152 Only \$1.80

ORDER TODAY! These books are sold by electronics parts jobbers and bookstores. If your dealer doesn't have these books, mail this coupon today.

JOHN F. RIDER PUBLISHER, INC. 116 West 14th Street, N.Y.C.	
l have enclosed \$ Please send me. □ Electronics Technology Series (fill in catalog number desi	ired)
Repairing Television Receivers, \$4.40 Television — How it Works (2nd ed.), \$4.60, \$5.50 cloth both to Troubleshoot a TV Receiver, \$1.80 Add state or city sales tax where applicable. In Canada, 5% his	į
Name	
	E-4

Build it Yourself!



AND SAVE 50%

ARTISAN ORGANS

14 models ...

from 1 to 4 manuals Save hundreds of dollars with our easy-to-assemble electronic organ kits which sound and look like a pipe organ. . CHURCHES . SCHOOLS . HOTELS

ORCHESTRA BELLS!

(Glockenspiel) Easily attached to ANY organ, piano or accordian. No amplification required.

IN KIT FORM . . . \$110 SEND FOR BROCHURE



Send \$1.00 for "Organ Builders Manual." Full plans for home, church and concert models. Includes parts catalog.

ELECTRONIC ORGAN ARTS Dept. A 4878 Eagle Rock Blvd. • Los Angeles 41, Calif.



ACME BATTERY HOLDERS

Used the World over by Experimenters, Invention and the World over by Experimenters, Invention and the World over the Acme Battery Holders are a complete ready to use unit & Spring Tempered Aircraft Aluminum • Positive contact • Pretinned Copper Solder Lugs • Approved Histulation.

The Spring Tempered County of the Spring Tempered Aircraft Aluminum • Positive Contact • Pretinned Copper Solder Lugs • Approved Histulation.

The Spring Tempered County of the Spring Cou

holder for shipping.

Free Price List and Cross Reference Guide
Jobbers, Manufacturers, Dealers, Radio Supply, Schools, etc. Write Acme Model Engineering Co., 4703-14 Third Ave., Brooklyn 20, N.Y.



REALLY WORKS-FOR LIFE! REALLY WORKS—FOR LIFE!

GURANNTEED TO WORK FOR YOUR
LIFETIME! USES NO TUBES, BATTERIES OR ELECTRICAL FILID
THAN A PACK OF GIGARETTEES!
RECEIVES LOCAL RADIO STATIONS MOST ANYTIME ANYWHERE WITHOUT EXTRA ANTENNA. Uses perma-crystal dode Hi-QTuner—Built-in Speaker-Phone.
Beautiful Black gold plastic case.
SEND ONLY \$2.00 (bill. ck. down a revenue of the post of the post

MIDWAY COMPANY

DEPT. WPL-4

KEARNEY, NERR

ENGINEERING DEGREE IN 27 MONTHS

8.5. Degree Aeronautical, Chemical, Civil, Electrical, Mechanical, & Electronic Eng. inc. Radio & TV), B.S. degree in 36 mo. in Math. Chem., Physics. Prep. courses. Low rates. Earn board, Large industrial center. Students from 48 states, 21 countries. Demand for grads. G.l. appr. Enter June, Sept. Dec., March. Catalog. 2347 E. Washington Boulevard Fort Wayne 2, Indiana

TECHNICAL COLLEGE

on the band—no transmitter, yet. . . . Buddy. KN4LNC, has worked 16 states in six weeks on the air with his AT1 transmitter and S-40B on the 80- 40-, and 15-meter Novice bands. His only complaint is that his 15-meter crystal puts him up with the foreign phone stations, making it hard to work DX.

Ray, KN9DWI, uses an AT1 transmitter into an antenna he "dreamed up" on 40 meters. It must have been some dream, because in five months he has worked 43 states, Hawaii, Alaska, Panama Canal Zone, Puerto Rico, and three Canadian provinces. He feels that he could have worked the other five states but he prefers to chase DX. . . . Irv. KN2VGU, has been on the air for three months, but he has made only nine contacts in three states, all on 80 meters. Apparently the trouble is in the antenna-a 125', offcenter-fed Hertz-although a local noise generator of some sort doesn't help matters. For the information of the Brooklyn gang who might be able to help, Irv's sister Bunny is about ready to take her amateur examination, and his father is Joe, KN2VGV.

Dick, KN2UTC, uses a Johnson Adventurer transmitter to feed a "Windom" antenna, 132' long, through a "match box," and does his receiving on an NC-300. He started on 80 meters, moved up to 40, and then to 15 meters, where he now spends most of his time. In a couple of months on the air, he has worked 38 states and 13 foreign countries, including the Azores, Algeria, Sweden, Belgium, Poland, England many times, and Brazil. He has also called several Australians without success—so far. . . . Jerry, KNØHYA, has really been getting some use out of his Novice license. In two weeks on the air he has worked 23 states in all call areas except the second. All work has been on 40 meters with a DX-35 and an S-85 receiver. His goal is WAS as a Novice, even if it means losing a little sleep.

Usually space limitations prevent listing requests for pen pals in the Transmitting Tower, but, because so many of our readers are interested in foreign pen pals, I attempt to squeeze in a foreign request from time to time. This one is from Karlheinz Kranz (18) 1 Berlin-Tempelholf, Siegertweg 13, Germany. He is an SWL and hopes to get his amateur license soon. He promises to answer all letters received.

Offer of Help. Bob, KN2TWK (14), has had so much fun on the air since getting his Novice license last July that he is now offering to help some "poor SWL" get started in ham radio. When you contact him, he will undoubtedly tell you about the 15-meter beam and tower he is building from W6SAI's article in Popular Electronics, November, 1956. Bob's address is: Robert E. Lee, 40 E. Palisade Blvd., Palisades Park, N.J.

Contributors to News and Views: Alex Goldberger, KN2TNV, 2629 East 22nd St., Brooklyn 35, N.Y.; Robert W. Hastings. K6PHE, 2116 Allesandro St., Los Angeles 39, Calif.; Lance Foley, KN8CDE, 5004 Duck Creek Road, Cincinnati, Ohio; Chuck Haser, WN3HSW, 179 High St., Etna Pgh 23, Pa.; Joe Stoupa, KOIAN, and Jim Stoupa, KNOHJW. Papillion, Nebr.; Buddy Sims, KN4LNC, Darlington, S.C.; Ray Smith, KN9DWI, 6725 Colo-

122

rado Ave., Hammond, Ind.; Irwin Schwartz, KN2VGU, and Joe Schwartz, KN2VGV, 742 New Jersey Ave., Brooklyn 7, N.Y.; Richard Ebeling, KN2UTC, 33 Randolph Road, White Plains, N.Y., and Jerry Niznik, KNØHYA, 3246 Bryant Ave. No., Minneapolis, Minn.

Keep your letters and pictures coming.

Until next month, 73,

Herb, W9EGQ

AAAAAAAAAAAAAAAAAAAAA

Tuning the Short-Wave Bands

(Continued from page 84)

The following is a resume of the latest reports received. All times shown are Eastern Standard Time, using the 24-hour clock system.

Albania—Radio Tirana broadcasts in Albanian at 1930-2000 daily on 9700 kc. It follows Radio Moscow on that channel and is in

turn followed by Radio Sofia. (JS)

Angola—CR6RI, Dondo, 9340 kc., is excellent at 1400-1430 with a program of classical music; fades in around 1330; identifies in Portuguese at 1430 with chimes and anthem to denote close/down. (166)

Australia—The new Melbourne Overseas Service schedule including the new 50-kw. VLD is as follows: on 7220 kc. at 0430-1230 to South Asia; on 9580 kc. at 0714-1230 (VLD) to South Asia; on 11,740 kc. at 2330-0415 to Europe and the Pacific; on 11,760 kc. at 0230-0445 to the Mid-Pacific; on 11,770 kc. at 0714-0845 to Fastern N.A. 0900-1000 to South Asia.

and 1014-1115 to Western N.A.; on 15.160 kc. at 1500-1700 to the South Pacific, 1715-1930 and 0100-1230 to South Asia; on 15,200 kc. at 0500-0845 to the Northeast Asia sector; on 17,790 kc. at 1600-1930 and 0100-0700 to Northeast Asia; on 17,840 kc. at 1500-1700 (VLD) to the Mid-Pacific, 1714-0700 (VLD) to South Asia; on 21,540 kc. at 1714-0045 to South Asia; and on 21,590 kc. at 2330-0045 to Africa. Use of 15,320 kc. and 21,600 kc. has evidently been dropped. (100)

Belgian Congo—OTM, Leopoldville, 4758 kc., is heard on this new channel from 1548 with a program in Flemish. This station is parallel with the 9380-kc. outlet, closes at 1600. (166)

Belgium—Radio Brussels resumed an experimental English program heard Saturdays at 1815-1900 over ORU3, 9705 kc., ORU4, 11,850 kc., ORU5, 9745 kc., and relayed by OTC, Leopoldville, Belgian Congo, on 9655 kc. (WW, 39, 87, 171, 173, 177)

Ceylon—The Commercial Service of Radio Ceylon, Colombo, is heard on 9520 kc. daily with strong signals in English at 0600-0730. The programs are mostly musical, with some

commercials. (133)

China—Radio Peking has been noted on a new frequency of 7297 kc. at 1720 with an oriental language program. This runs dual to 11,835 kc. Another new outlet is 9705 kc., tuned at 1100 with a march, English ID, and news. This one was lost by 1120. (166)

Colombia—Two stations often heard but not often reported are HJLB, La Voz del Tolima, Ibaque, 6040 kc., and HJGF, Radio Bucaramanga, Bucaramanga, 4845 kc. Both

National Union



Motorola

· Westinghouse

• Sylvania



IDEAL FOR TRANSISTORS & PRINTED CIRCUITS

Now you can easily solder parts that are concealed without worrying about the solder "bubbling over." Just brush on the exact amount of Swif needed, neat with soldering iron or a match and the job is done. Applying Swif is a safe, fast, one-hand operation. It's perfect for hard-to-reach spots, "blind spots"...for all the times you seem to need three hands when soldering.

Never confuse Swif with so-called "cold solders"

Swif is real 60/40 thr-lead solder in paste form combined with an active flux cars suitable for all applications including those where high soldering temperatures must be avoided.

- Up to 1000 connections from one 4 oz. jar of Swif.
 No waste. You always control the exact amount needed.
 Pin-point accuracy for all precision electronic work.
 Never any corrosion of the soldered parts.



-- 10 DAY TRIAL OFFER . . . MAIL COUPON TODAY -AME CORPORATION . 111 John Street . New York 38, N. Y. Please send me the large-size 4 oz. Jar of new Swif at the spe-cial introductory price of only \$2. I understand that if after 10 days I am not convinced Swif is everything you have said, I can send back the remaining quantity and receive a full refund. Enclosed please find \$ (cash, check or money order).

ADDRESS

THIS IS A LIMITED OFFER! ACT NOW!

Top Pay Jobs in TV-ELECTRONICS-RADIO

High pay, opportunity, prestige, security
all yours, as a qualified Electronics
Technician! Get your training NOW in the big, recognized shops, Labs, and TV-Radio Studios at National nized shops, Labs, and TV-Radio Studios at Nationa Schools in Los Angeles, foremost since 1905. Here you work with latest Electronics equipment—proyou work with facest electronics equipment — pro-fessionally installed — finest, most complete facilities offered by any school. Expert, friendly instructors. Personal attention, Graduate Employment Service. Help in finding home near school. Part time job while you learn. Mail coupon NOW, TODAY... for full information. information.

NATIONAL SCHOOLS

National Schools Dept. RX2G-47 00 So. Figueroa Los Angeles 37, Calif. Send Free Electronics Opportunity Book Today 4000 So. Name

Address

State

a complete CODE COURSE for the Novice or Technician. Twelve expertly prepared lessons on a 12" Long Playing Record complete with a thoroughly detailed instruction book. An outstanding Code Course at a realistic price.

See it of your dealer or order direct from ELEKTRA RECORDS
New York City, N. Y. \$350 postpaid

361 Bleecker Street



stations are noted late evenings with L.A. music and Spanish announcements. (52)

Cook Islands-One of the more elusive stations in the Pacific is ZL1ZA, Radio Rarotonga, Rarotonga, 5050 kc. It has been noted on Thursdays only at 0500-0600. This station is anxious to receive reports and issues a nice card. (GA)

Cuba-Havana has a new xmtr on 5085 kc. Heard well at 1900-2300, it relays CMC, Reloj de Cuba, and CMW. No s.w. call has been announced; it may be COCW, listed for 5045 kc. but not active on that frequency. (7,100)

Czechoslovakia - Radio Prague is being widely reported on 9585, 6055, 6105, and 6170 kc. at 1930-2000, 2200-2300, and 0000-0030 to N.A. in English. They have "Answers to Listeners" at 0000 on Mondays and at 2200 on Sundays. (WF, CB, 73, 85, and many others)

Dominican Republic-La Voz Dominicana, HI7T, Ciudad Trujillo, is heard on 3285 kc. around 2200 with music. This 1000-watt station is relatively easy to find. They will verify reports in English with a very nice QSL Card. Also widely heard on HI2T, 9735 kc. (JS)

Egypt-Cairo has several new frequencies in use. They include: 9490 kc., heard with French news at 1300; 9773 kc., tuned at 1530 with ID in English, followed by news; and 7090 kc., excellent at 1635 with Arabic chanting, parallel with 9490 kc. (166)

The Voice of Free Egypt, an Arabic-language Clandestine station, is heard well on 17,787 kc. at 0900-1045, dual to 15,136 kc. (formerly 15,129 kc.), and at 1230-1245 with 15,160 kc. This is not Djaddah, Saudi Arabia, as previously reported. (100)

Ethiopia-Radio Addis Ababa, 15,010 kc., has been noted around 1315 with an English news session to Europe. This station is 7500 watts (BB)

Finland-Radio Finland, OIX4, 15,190 kc., is fair to good at 0700-0745 and fair at 0745-0900. English news is noted at 0700-0715. (104)

French West Africa—Dakar, 3336 kc., was noted at good level from 1630 with variety music; ID is Ici Dakar at 1715, then French news. The s/off was at 1730, no anthem. (166)

Guatemala-Radio Central Musical, TGXB,



ELECTRONIC TECHNICIANS ARE IN DEMAND TRAINED MEN ARE NEEDED NOW!

In just 18 months you can complete Electronic Technicians training to enter this ever-growing industry. Day or evening classes. Opportunity

for employment in local industry. Approved for Korean Veterans.

Terms beginning April, July, September, January Write for Catalog 224 TODAY

INDIANAPOLIS ELECTRONIC SCHOOL

312 E. Washington St.

Indianapolis 4, Indiana

Send for PATENT INFORMATION Book Book and INVENTOR'S RECORD without obligation

GUSTAVE MILLER 37-PE WARNER BUILDING WASHINGTON 4, D. C. REGISTERED PA ASSOCIATE EXAMINER U.S. PAT. OFF. 1922-1929

Patent Attorney & Advisor U. S. NAVY DEPT. 1930-1947 PATENT LAWYER

Always say you saw it in-POPULAR ELECTRONICS

City

6200 kc. (listed 6050 kc.), Guatemala City, is heard at 1800-1930 and 0000-0058 s/off with all Spanish language and American popular and L.A. music. Music is excellent; frequent ID as Parks Central Musical on Guatemala. (61)

Radio Central Musical en Guatemala. (61)

Haiti—The Evangelistic Voice of the West
Indies is good at 0800-0930 (except Thursdays) on 15,415 kc. (4VE) and 9656 kc.
(4VEH). On Saturdays this xmsn is extended to 1030. They have a "Listener's Post" (Mailbag program) on Saturdays at 0930-1015 and 1630-1715, also on Mondays at 2130-2215. These stations do not transmit evenings on Wednesdays and Thursdays. 4VEH is currently looking for monitors to send reports to them at least once a month. If you want to be a regular monitor, write to 4VEH, Box 1, Cap Hai-

Publications Available

The National Bureau of Standards publishes reports of the CRPL-D series, Basic Radio Propagation Predictions, which are issued monthly, three months in advance of prediction, and the NBS publication (Circular #465), Instructions for Use of Basic Radio Propagation Predictions. Both may be obtained from the Superintendent of Documents, U. S. Government Printing Office, Washington 25, D. C. The price is \$1.00 per year (12 issues) or 30 cents per copy in the USA. Foreign prices are \$1.25 and 40 cents, respectively. (32)

Radio Sweden now sends weekly program schedules to anyone desiring them.
Write to Radio Sweden, International
Service Stockholm 7, Sweden, (11)

Service, Stockholm 7, Sweden. (11)
The British Broadcasting Corporation is now sending free quarterly folders to North American listeners who participate in their Audience Research. For details, write to BBC, North American Audience Research (Overseas), London. (11)

For an annual folder entitled "Lisbon Calling," write to Emissora Nacional, Servico de Intercombio, Rua Do Quelhas 2,

Lisboa, Portugal. (11)
A log book specially designed for SWL's
available from the National Company,
Malden, Mass., for 50 cents. You will find
this log a good method of keeping a per-

manent record of your DX.

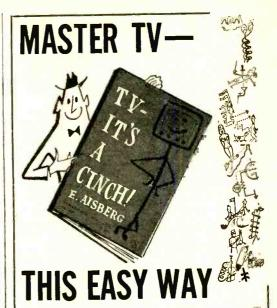
tien, Haiti. You will receive special reporting forms. (104, 116)

Honduras — HRN, La Voz de Honduras, Tegucigalpa, has moved to 5960 kc. where there is severe QRM from HJCF. Best reception is at 0700. HROW has moved from 5880 kc.; new frequency not yet located. (100)

India—All India Radio, Delhi, is being heard on 11,711 kc. at 1020 with Indian music; ID in English at 1030; English news after 1030. English news was also noted on 9765 kc. at 0730. The 9630-kc. outlet was noted in language at

0720-0745. (28, 59, 166)

Israel—The Voice of Israel is not to be confused with the Voice of Zion which Just broadcasts its programs over the Voice of Israel's transmitters. The Voice of Zion is the most widely reported, but here is the schedule for the Voice of Israel: in Hebrew at 0000-0010 on 6740 kc., at 0400-0405 and 1630-1645 on 9008



At last—a new book by an author who believes TV is a cinch—and proves it! The international TV authority, E. Aisberg, teaches you what you should know about TV theory in a colloquial dialogue form that actually makes learning fun! Hundreds and hundreds of sprightly line illustrations like those shown here appear throughout the book on every page to make it easier for you to understand the points the author is making. You'll remember what this unique volume teaches with a smille long after you've forgotten many conventional textbooks. TV—IT'S A CINCH is a must for anyone—beginner or experienced technician—interested in understanding TV. Order your copy today. No. 62. 224 pages. Paper cover \$2.90.

JUST A FEW OF THE CONTENTS

VHF and video frequencies • The CR tube • Deflection and focusing • Time bases • Synchronization • Sawteeth in action • The electron image • Rf and if circuits • Detectors and video amplifiers • Sync separation • Power supplies • Antennas • Color TV

OTHER BASIC BOOKS YOU'LL FIND HELPFUL

#44—Basic Radio Course—Popular Electronics' contributing editor John T. Frye's easy-reading classic on fundamentals teaches you basic radio from Ohn's law to servicing techniques. Hard cover only. 176 pages. \$2.25

#45-Radio Tube Fundamentals — How and why tubes work as they do in modern circuits. Paper cover only. 96 pages. \$1.00.

#51—Transistors — Theory and Practice—By Rufus P. Turner, contributing editor

of Popular Electronics. Probably the best book ever written on transistors for the practical man. Paper cover only. 144 pages. \$2.00

#61—Transistor Techniques
— How to use transistors in practical circuits.
Paper cover only, 96 pages.

#66—Basic Audio Course—Covers everything from the nature of sound to recording techniques. 224 pages. Paper cover \$2.75. Deluxe hard cover edition \$5.00

See your parts distributor or use this coupon

GERNSBACK LIBRARY, 154 West 14th St., New York City
My remittance of \$is enclosed. Please send me postpaid the books checked below.
TV It's a Cinch 🔲 62 Paper Cover 🖂 Hard Cover
□ 44 □ 45 □ 51 □ 61 □ 66 Paper Cover PE-47
☐ 66 Hard cover.
NamePlease print
Street
CityStateState.

Shrinks Hemorrhoids New Way Without Surgery

Science Finds Healing Substance That Relieves Pain - Shrinks Hemorrhoids

For the first time science has found a new healing substance with the astonishing ability to shrink hemorrhoids and to relieve pain-without surgery.

In case after case, while gently relieving pain, actual reduction (shrinkage) took place.

Most amazing of all-results were so thorough that sufferers made astonishing statements like "Piles have ceased to be a problem!"

The secret is a new healing substance (Bio-Dyne*) -discovery of a world-famous research institute.

This substance is now available in suppository or ointment form under the name Preparation H*. Ask for it at all drug counters-money back guarantee. *Reg. U.S. Pat. Off.

MAKE SURE, SAFE INSULATED **Electrical Connections**

With The New

SUPER Champ Hand Tool

The ONE Tool for ALL Wire Sizes used it Home Wiring, Appliances, Automobiles. CUTS Wire - STRIPS Wire sizes #22-#10 CRIMPS Solderless Terminals and Connectors without solder or tape for safe connections —SHEARS Bolts and screws without dam-oging threads—no filing or hack sawing

ORDER DIRECT-USE COUPON

FREE with Each Tool me post paid the new Super Chan

PRE-INSULATED

3.95

Post Paid

NAME Hand Tool. I am enclosing \$3.95 (Ohio residents add 12c sales tax.) ADDRESS check money order

ZONE STATE

PEN-OHIO DIST. CQ., 2631 N. Main St., Dayton 5, Ohio

YOUR F. C. C. LICENSE

GUARANTEED PREPARATION

Get Your License by the Easy Emig Method—Paced at Your Speed—Study Time at Your Convenience. Write Now For Free Information

EMIG SCHOOL OF ELECTRONICS

4902 SUNSET BLVD

HOLLYWOOD 27, CALIF.



HOW TO BE THE HAPPIEST CREATIVE ENGINEER IN CALIFORNIA

Engineers (E.E., M.E., Mfg., Sales) can have the kinds of jobs that creative men dream about. Top salaries and benefits. Suburban locations in Fullerton, Newport Beach, Richmond, or Palo Alto.

Write Beckman Instruments, Inc., 2999 W. 6th Street Los Angeles 5, California. Ask for Career File #92-D

GARAGE DOOR OPENER Actuator Mechanism

EASY TO INSTALL, SAFE, RELIABLE WRITE for interesting free information...TODAY

P. E. HAWKINS CO. 631 Prospect

Dept. PE Kansas City 24, Mo. and 6740 kc., at 1300-1315, 1400-1415, and 1515-1530 on 9008 kc.; in English at 0410-0415, 0645-0700, and 1500-1515 on 9008 and 6740 kc.; in French at 0415-0420, 0700-0715 on 9008 and 6740 kc., and at 1430-1500 on 6740 kc. (37)

Japan — The Far East Network, Tokyo, 17,825 kc., is heard in Eastern N.A. at 1700-1730 dual to 15,225 kc. and at 1930-2000 on 11,705 and 15,225 kc. The 11,705-kc. outlet is tuned at 0100-0125 with English news and weather to 0105. Dictation-speed program reviews follow. (JH, 61)

A new standard frequency and time service noted on 15,000 kc. at 2200-2300 is probably JJY, Tokyo, usually QRM'ed by WWV/WWVH. (23, 31, 149)

Lebanon-Beirut, FXE, is being widely heard on 8022 kc. (varying to 8040 kc.) with music at 1250, time pips at 1300, then ID and Arabic news. It also has been noted closing at 1800. The 1400 news is in French rather than English as listed. English news is heard at 1010 but is hard to read. Another xmsn was noted at 2345-0100 with chanting, Arabic and French news, and western music. (DK, 25, 27, 28, 51, 61. 166)

Luxembourg-Radio Luxembourg, Junglinster, is heard on 6090 kc. from 1600 to 1900 s/off with all programs in English and consisting of commercial broadcasts to England. At times there may be heard QRM from Radio Commerce, Haiti, on 6091 kc. Tune for Rock-and-Roll music at 1830. (JS, FS)

Netherlands-Radio Nederland operates in the first N.A. xmsn at 1615-1655 on 15,365 and 11,950 kc. and the second xmsn at 2130-2210 on 11,950 and 9590 kc. (104)

Nigeria - The National Program of the Nigerian B/C Service at Lagos is now heard

SHORT-WAVE ABBREVIATIONS

-Approximate frequency Amnut—Announcement
BBC—British Broadcasting Corporation
ID—Identity. Identification kc.--Kilocycle(s) L.A.—Latin America(n)
N.A.—North America(n)
s/off—Sign off Transmission from station xmtr-Transmitter used by station

daily on 4990 kc. instead of 4800 kc. It is noted from 1600 to 1656/close with ID at 1600 and musical programs until s/off. (37, 166)

Pakistan-Karachi can be tuned on 7138 kc. at strong level from 0700 to 0710 with English news, and on 15,355 kc. at 2000-2005 with another newscast. (59, 166)

Poland-Radio Warsaw, 6025 kc., has a "Mailbag" program on Mondays at 1930 and Tuesdays at 0745. English news can be heard at 2130-2140. This station verifies with a card. (GJ, 127)

Portugal-Radio Lisboa is noted on 21,700 kc. at 1200-1245 with news, talks, and classical music, in an English xmsn. They give frequent ID's. It is also heard at 1415-1430 in a Portuguese language session. Another Portuguese xmsn was tuned at 1330-1500 on 17,895 kc. (39, 61)

Sierra Leone-The Sierra Leone B/C Service at Freetown was noted on 3316 kc. with BBC features at 0210. After a short music and

ALL TUBES UNCONDITIONALLY GUARANTEED FOR 1 YEAR

On orders of less than 100 tubes - 41¢ each

BRAND **NEW TV PICTURE TUBES**

RCA and DUMONT Licensed

Partial Listing No dud required

Type	T.M. Price
10BP4	\$10.95
12LP4	12.95
12QP4	10.00
14CP4	15.25
15DP4	16.95
16DP4	18.50
16GP4	19.25
16KP4	17.00
16RP4	\$17.00
17BP4	19.00
17GP4	21.00
17LP4	18.00
19AP4	23.00
20CP4	24.00
21ALP4	
21 FD/	24.00

Picture tubes F.O.B. PASSAIC, N. J. via Railway Express

PRETESTED TUBES-INDIVIDUALLY BOXED

0Z4	6AU6	16SH7	12BA6
1B3GT	6AU5GT	6SJ7GT	12BE6
1 H5GT	6AV5	6SK7GT	12AZ7
1LC5	6AV6	6SL7GT	12BH7
1LN5	6AX4GT	6SN7GT	12BY7
1N5GT	6AT6	65Q7	12SA7
1Q5GT	6AH4GT	6SR7	125G7
1R5	6BA6	618	12SJ7GT
154	6BC5	6U8	125K7
155	6BE6	6V3	125L7GT
174	6BG6G	6V6GT	125N7GT
175G T	6BJG	6W4GT	12507
1U4	6BK5	6W6GT	125R7
105	6BK7	6X4	1978
1 X 2	6BL7GT	6X5GT	19BG6G
304	6306GT	6Y6G	25BQ6GT
354	6BQ7	7C5	25L6GT
3V4	6BY5G	7C6	25Z5
5U4G	6BZ7	7E7	25Z6GT
5V4G	6C4	7F7	35BS
5Y3	ecBe	7F8	35C5
6AB4	6CDGG	7N7	35L6 GT
6AC7	6F6	12ALS	35W4
6AGS	6H6GT	12AT7	35Y4
6AG7	6J5GT	12AU6	35Z5 GT
6AF4	616	12AU7	50AS
6AK5	6K6GT	12AV6	50BS
6AL5	6L6	12AV7	50C5
GAQE	654	12AX7	50L6GT
6ASS	658GT	12AX4GT	11723
6AT6	6SA7	12BY7	

Free Postage on all prepaid continental U.S.A. orders. 50¢ handling charge on all orders under \$5.00. 25% deposit on all C.O.D. Subject to prior sale.

HOUSE DISCOUNT

PRescott 3-0330

The Lokpet Bldg.

Passaic, N. J.

international short wave

reception



take your pick

any assortment

receiving

FREE! 3-in-1

Push Button Converter

Provides excellent SW reception when operated with 12 volt* autoradios having manual tuning dial.

Install it yourself! No need to open or alter auto set. Just connect leads provided to radio and to 12 volt* accessory terminal under dash. No fitting, no drilling, nothing else to buy.

Push button selection of 13, 19, 31 and 49 meter SW bands ensures daylight, night-time reception.

At radio stores handling amateur equipment. Also many automotive parts stores.



*(Usable only on cars having 12V battery systems.)

GONSET BURBANK CALIF DIVISION OF L.A. OUNG SPRING & WIRE CORPORATION

AUDELS RADIC

2 VOLUMES

TELLS HOW TO ANSWER RADIO RADIO TV.QUESTIONS

HERE IS LATE INFORMATION IN A HANDY FORM FOR RADIO AND TELEVISION REPAIRMEN, SERVICEMEN AND STUDENTS

AUDELS T.V. RADIO SERVICE LIBRARY — Over 1500 Pages — 1085 Illustrations & Diagrams. 1001 Important Facts & Figures on Modern T.V. Radio, Electronic Devices at your fingers ends. Highly Endorsed.

INCLUDES TRANSISTORS

& Transistor Circuits, Rectifiers, Record Changers, P.A. Systems, Tape Recorders, Phonograph Pick-ups, F.M., Auto Radio: Radio Compass, Short Wave, Radar, etc.

ASK TO SEE IT!

The Basic Principles - Construction Installation - Operation - Repairs Trouble Shooting, Shows How to get
Sharp, Clear, T.V. Pictures.
Install Aerials—How to Test.
Explains Color Systems,
Methods of Conversion, Terms, etc. Includes Ultra High Frequick Ready Reference
and Home Study.

Get this Information for Yourself

COMPLETE

Get this Information for Yourself 7 DAY TEST-PAY ONLY \$2 MO.

127

.....MAIL ORDER..... AUDEL, Publishers, 49 W. 23 St., New York 10, N.Y.

Mail AUDELS T. V. RADIO SERVICE LIBRARY (2 Volumes) S8 on 7 day free trial, If O.K. 1 will remit \$2 in 7 days and \$2 monthly until \$8, plus shipping charge, is paid. Otherwise 1 will return

PI

April, 1957

BE QUALITY WISE .. BUY QUAL-KITS!



HI-FI AMP. KIT Complete 6 tube-10 watt amplifier. Push-pull beam power output, built-in pre-amp. 5 position selector switch, 3 position record equalization, LP, RIAA, Eur. Response ½ db. 20-20,000 cps. Output 10 watts at less than 2% IM. Low noise level and harmonic distortion. \$28.50

Every kit complete with 28 page fully illustrated instruction and assembly manual. Cover and legs optional



HI-FI AM-FM TUNER KIT HI-FI AM-FM TUNER KIT Advanced 7 tube circuit plus Rectifier for full sensitivity and selectiv-ity. Distortion less than 1%. Sensitivity is 5 uv for 30 db quieting on FM, 25 uv AM. Armstrong FM Circuit with limiter. Foster-Selev Discrimi-Foster-Seeley Discriminator. 20-20,000 cps response. Full AFC control—no drift. Easy assem-

Add 10% Fed. Tax
Write for fREE catalog
and name of nearest
dealer carrying carrying these remarkable units.

QUALITY-ELECTRONICS 319 Church St. Dept. P-4 New York 13, N. Y

Arkay Amp. Kit

AFRAY

ONLY \$42.00

30 WATT HET SUPER LIN

AMP-PRET SUPER LIN

TRANSISTORIZED FOOT END

FREQUENCY RESPONSE: ± 1 20
10-40,000 cps. ± ½ db 20
Local Company Services (No. 100 pc)

AMP Se TRANSISION...

FREQUENCY RESPONSE: ± 1 u.

10-40.000 cps, ± 1/2 db 20
20.000 cps, below 28 watts, INPUTS: for photo tuner, tags, and the property of the party of the part



LEARN

RADAR MICROWAVES TRANSMITTERS CODE RADIO

Phila. Wireless Technical Institute

1533 Pine St.

Philadelphia 2, Penna.

A Non-Profit Corp. Founded in 1908

Write for free catalog "P"

NEW! 4-Transistor Pocket Radio!



Size of cigarette package. No external antenna needed. Brings in stations 800 miles away at night. Loud' volume. Uses 121-cent flashlight battery that lasts 600 hours. Printed circuit. Free literature.

Complete kit, \$23.50. Fully wired, \$29.50. 2-transistor kit, \$15.50. 1-transistor kit, \$9.50. Order now from

GARDINER ELECTRONICS CO., Dept. 13 2545 East Indian School Road

Phoenix, Arizona

news period, they went into language at 0224. They also ID as This is Freetown Calling. (27)

Surinam—PZC, Paramaribo, 15,406 kc., was noted around 1900-1935 with American pop tunes and Dutch language anmts. (128)

Sweden-Radio Sweden is heard well on 9620 kc. at 2000-2045 with an English program of music, news, weather, and press comments. The West Coast xmsn is noted at good level

SHORT-WAVE CONTRIBUTORS

SHORT-WAVE CONTRIBUTORS

George Adams (GA), White Plains, N. Y.
Byron Bennett (BB), Pleasant Hill. Mo.
Christopher Bennion (CB), Riverside, Conn.
Arno Feltner (AF), New Braunfels, Texas
Walter Ficht (WF), St. Louis, Mo.
Jack Hughes (JH), Montreal, P. Q.
George Jigerjian (GJ), Middleboro, Mass.
Don Kenney (DK), Pacific Palisades, Calif,
Frederick Smith (FS), Augusta, Ga.
Jacob Schanker (JS), Brooklyn, N. Y.
Gordon Weldon (GW), Eastview, Ont.
William Willus (WW), Jersey City, N. J.
William Flynn (7), Berkeley, Calif.
Chuck Maxant (11), Baldwin, N. Y.
Francis Welch, Jr. (25), Worcester, Mass.
Gerry Dexter (27), Waterloo, Iowa
Bob Knowles (28), San Diego, Calif.
Gordon Nelson (31), Inglewood, Calif.
David Bergdahl (32), Valley Stream, N. Y.
Stuart Fidler (37), Jordan, N. Y.
J. Ross Brownell (39), Vancouver, B. C.
Bill Schultz (51), North Arlington, N. J.
R. D. Kimpton (52), Cobourg, Ont.
Grady Ferguson (59), Charlotte, N. C.
John Beaver (61), Pueblo, Colo.
Kurt Metzger, Jr. (73), Ortonville, Mich.
Frank Gilmore (85), Springfield, Mo.
Jack Parsons (87), Pittsburgh, Pa.
Tom Watkins (98), Mansfield, Ohio
Roger Legge (100), McLean, Va.
Ed Kowalski (104), Philadelphia, Pa.
Bob Jacobs (116), New York, N. Y.
Howard Kass (127), Brooklyn, N. Y.
Tibor Gasparik (128), Cleveland, Ohio
Fred Kent (133), Winterset, Iowa
J. Art Russell (149), San Diego, Calif.
Robert Schwartz (156), Brooklyn, N. Y.
George Cox (166), New Castle, Del.
William Grimm II (171), Newtonville, N. Y.
Silas Dunn (173), Little Rock, Ark.
Chester Stemp (177), Hammond, Ind.

from 0000 to 0030. Swedish follows this xmsn

until 0100 s/off. (AF, GW, 61)

Switzerland—The English xmsn to N.A. is heard at 2030-2215 on: 6165 kc., HER3; 9535 kc., HER4; and 11,865 kc., HER5. The DX program is broadcast on the first Thursday of each month at 2050. The last hour on Mondays, Wednesdays, and Fridays is in language for the Swiss abroad. (156)

Syria—Damascus is now using 15,165 kc. at 1430-1630 to Europe, replacing 17,865 kc. (100)

USSR-Radio Moscow is being widely reported in its "Pacific Service" at 2000 on 15,140 kc. and at 0000 on 17,870 kc. English news can be tuned at both times. (61, 98)

Yugoslavia—Radio Belgrade, 6100 kc., is heard with English news to Europe at 1330-1345 (dual to 7200 kc.) and at 1715-1730. On the Thursday evening program, they feature "Writers and Poets." (JS, 116) -30

EASY TO LEARN CODE

Learn or increase speed with an Instructoranh
—the Radio-Telegraph Code Teacher that takes
the place of an operator-instructor and enables
anyone to master code without further assistance. Available tapes from beginners alphabe
to typical messages on all subjects. Speed
to typical messages on all subjects. Speed
Thousands have incurred as ready no GRM.
Instructograph System. Write today for convenlent rental and purchase plans.
4713-F Sheridan Road, Chicago 40, Illinois

INSTRUCTOGRAPH COMPANY



128

POPULAR ELECTRONICS

BASEME BARGAIN

SAVE ON THESE SPECIAL BUYS OF THE MONTH



19.95 LAFAYETTE SPECIAL RADIO CONTROL TRANSMITTER

Completely assembled — tested — and guaranteed R/O transmitter. Includes tube and 27.255 MC crystal. 6 sect. telescoping antenna. Size: 4" x 4" x 12", Approx. 1 mile range. Shpg. wt., 3 lbs. Less batteries.

Net 19.95 F-249

Tatayette Radio

DEPT PE-D

165-08 LIBERTY AVE., JAMAICA 33, Include postage with order.

JUNEERO Miniature MACHINE SHOP



Stock No. TL-125 \$393

Deluxe Model Stock No. TL-128 \$5.11

Made - in - England Bends, shears & punches strip metal. Makes all kinds of complex brackets. Holes & slots too. Includes supply of steel strip. Deluxe Model also has rod material & threading die.

OLSON RADIO WAREHOUSE, 275-C E. MARKET ST. AKRON 8, OHIO

HARMONICA CONTACT MICROPHONE

Makes a one man band out of every harmonica player.

A fine quality, sensitive, crystal microphone with a high output especially designed to fit harmonicas. May be connected to any P. A. system, or the audio section of a phonograph or radio. Installation is simple. Sturdily bull: and measures only 1%" L x %" W X %" D. Complete with 7 ft. shielded cable. Dept. PE.D. . Net 2.95



Tafryette Radio 165-08 LIBERTY AVE. RADIO CONTROL Headquarters

For model airplanes, boats, cars, etc. FREE CATALOG "P."
No operator's license required. FREE—SEND FOR FCC FORM 505
Garage Door Radio Control Transmitter & Receiver Kits Available. R/C TRANSMITTER & RECEIVER KIT—271/4 Mc. 5 Watt 2-Tube Simple Transmitter & Supersens. 2-Tube Receiver—R/C Transmitter: SW. Power. HAND-HELD, Compl. \$17.95; Kit \$11.95 incl. Drilled Bases Wound Coil, Res., Cond., SIGMA Relay, \$995

AC-SYNCHROS MOTOR, GENERATOR & TRANSFORMER

Perfect for your experiments and motorized requirements-wind direction indicators, antenna rotation, slave drive units, etc. 115 V-60 Cycle.

Price per pair, used units while

they last . . . Only \$3.79
SANFORD ESTES & COMPANY

ELECTRICAL DIV. 4548 Cottage Grove

Chicago 15, Ill.

ATOMIC ENERGY AN CONNECTORS

* IDEAL FOR ALL YOUR VOLTAGE REQUIRE-MENTS—Small or Large—Tiny— ONLY MENTSsize of your index finger, yet car-37 ries up to 10,000 volts. 20 amp. — gold alloy contacts. POST PAID

SANFORD ESTES & COMPANY ELECTRICAL DIV.

CHICAGO 15, ILL. 4548 COTTAGE GROVE

7.95

LAFAYETTE SPECIAL R/C RECEIVER

npietely wired and assembled, with tube, ready to operate on exam free 27.255 MC remote control band. Size: 13% x 1-15/16" x 3". Weight 3.3 oz. Uses one 1.5 volt and one 45 volt battery. Less batteries. Shpg. wt., 6 oz.

F-208 Net 7.95

Fayette 100 SIXTH AVE. 80300H 10, MISS... 110 Federal St.
NEW YORK, N.Y. HEMBER 2, H. J. 24 Central Arc.
Radio DEPY PED Include postage with order

Sale on Transistor Supplies

	49
1 gang 365mmf variable condensers	69
2N109-2N138 equiv, transistors	39
2N109-2N108 edity, translators	69
	49
	89
Magnetic III-IIIIp, earphones	89
Kit of 3-IF trans, & Osc. Coil	
	95
500 CT to 3.2 ohm transformers	
10K to 2K min, transformers	95
Transistor IF transformers.	19
Paythoon calingle (6Y3Y11/a)	98
Sub-min, volume controls w/switch.	99
COMPLETE STOCK OF ARGONNE TRANSISTOR SUPPLIES	
COMPLETE STOCK OF ARGUNNE TRANSISTOR SOLLET	
GROVE ELECTRONIC SUPPLY CO.	

4103 W. Belmont Ave. Chicago 41, Ill.

Experimenters—Amateurs—Hobbyists

Experimenters—Amidreurs—nounyists
we are reducing a large inventory of brand new vacuum tubes and
this get-acquainted offer is limited to the stock on hand. 15
different electron tubes, including 5" CRT-a \$50 value for only
\$2.95 postpaid in the U.S.A.; two assortments for \$4.95. Order
early and we will include "giant Somple deal of half a dozen
and an electron tube of the stock of the stock of the stock
and including 3" CRT \$1.85 ppd. 3" CRT alone \$1.00 ppd.
42.44.4/ARP. receiver 234.258 MC with all 10 tubes, very good
used condition \$5.95. 28 volt dynamotor \$2.95. Ship. wt revr.
10 lbs:

BC-1206 beacon receiver 200-400 KC with all tubes, very good used cond, \$5.95. Operates from 28 volts DC. Ship, wt. 6 lbs. MN26-S compass receiver 150-1500 KC with 12 tules and dynamotor for 28 volt DC operation, very good \$14.95. Ship. wt. motor for 28 voic bo opening of the form of the form of the government surplus bargain bulleting the form of the f

JOE PALMER

Sacramento, California 1440 Las Salinas Way

BUY YOUR PHOTOFLASH SLAVE PARTS FROM LAFAYETTE AND SAVE!

(as described in APRIL 1957 POPULAR ELECTRONICS)

 BATTERY • ELECTROLYTIC · RESISTOR

• "SUN BATTERY" • TRANSISTOR

YOUR COST FOR ABOVE PARTS...... Net 8.15



Dept PED

165-08 LIBERTY AVE. JAMAICA 33, N. Y.



FOR SALE

ELECTRIC Pencil: Engraves all Metals, \$2.00. Beyer Mfg., 10511-P Springfield, Chicago 43.

WALKIE-Talkie chassis \$6.98. See our display ad in this issue. Springfield Enterprises.

CITIZENS band radio plans for building your own receiver and information on transmitter design, FCC requirements, etc. plus special discount on type approved transceivers. All for \$1.00. Springfield Enterprises, Box 54-E2, Springfield Gardens 13, N. Y.

DIAGRAMS for repairing radios \$1.00, Television \$2.00. Give make, model. Diagram Service, Box 672-PE, Hartford 1, Conn.

WALKIE-TALKIE. Build wireless portable radiophone for less than \$10.00. Plans for variable frequency and crystal control types, only 50¢ for both, including assembly photographs. Springfield Enterprises, Box 54-E2, Springfield Gardens 13, N. Y.

TRANSISTOR devices, walkie-talkies, VHF AM-FM portable radios, wireless mikes, etc. at wholesale prices direct from our factory. Free literature. Springfield Enterprises, Box 54, Springfield Gardens 13, N. Y.

TUBES-TV, Radio, Transmitting And Industrial Types At Sensibly Low Prices. New, Guaranteed 1st Quality Top Name Brands Only. Write For Free Catalog or Call Walker 5-7000, Barry Electronics Corp., 512 Broadway, New York 12N, N. Y.

DIAGRAMS! Repair Information! Radios—Amplifiers—Recorders \$1.00. Televisions \$1.50. Give Make, Model, Chassis. TV Miltie, Box 101-PE, Hicksville, New York.

COMPLETE Television sets \$11.95. Jones TV, 1115 Rambler Avenue, Pottstown, Pa.

STILL Using Outside Antenna—Battery!? Reconsider "January" Advertisement Beginning "Remaining—!"

BUY Government Surplus—Walkie-Talkies; Radio-TV Electronics; Transceivers; Test Equipment; Oscilloscopes; Radar; Voltmeters—Fraction of Army costs—Buy Direct from U. S. Government Depots—List & Procedure \$1.00—Brody, Box 8-PE, Sunnyside 4, N. Y.

"COIL Winding Methods" Handbook 30¢. Laboratories, 328-L Fuller, Redwood City, California.

CAR Television. Television in your car. Easy to build and install. Complete diagrams and instructions. \$1.25. C. Carrier Co., 734 15th St., N.W., Wash. 5, D. C.

TELEPHONE Extension in your car. Answer your home telephone by radio from your car. Complete diagrams and instructions. \$1.25. C. Carrier Co., 734 15th St., N.W., Washington 5, D. C.

EAVESDROP with a pack of cigarettes. Miniature transistorized radio transmitter. Complete diagrams and instructions. \$1.25. C. Carrier Co., 734 15th St., N.W., Washington 5, D. C.

ELECTRIC Guitars, amplifiers, wholesale. Free catalog. Carvin, PE, Covina, California.

TRAMSOSTPR Wireless Broadcaster Kit, miniaturtzed, self-contained Literature. Amerlabs, 471 Clifton Ave., Newark 4, N. J.

ARMY Throat Microphone, New, 50c. Surplex, Box 118, Jersey City 4, N. J.

BUSINESS OPPORTUNITIES

TO \$100.00 Weekly. Sparetime, Home Operated Mallorder business. Successful "Beginner's" Plan. Everything Supplied. Lynn, 10420-E National, Los Angeles 34.

\$60 WEEKLY, spare time—easy! Home Venetian Blind Laundry. Free book. Burtt, 2434 BY, Wichita 13, Kansas.

VENDING Machines—No Selling. Operate a route of coin machines and earn amazing profits. 32-page catalog free. Parkway Machine Corporation, Dept. 12, 715 Ensor St., Baltimore 2, Md.

\$200 MONTHLY Possible, Sewing Babywear! No house selling! Send stamped, addressed envelope. Babygay, Warsaw 80, Indiana.

WANTED

SELL Your Way To Wealth! Wanted: Surplus military and commercial aircraft electronics: ARN-7, ARC-3, 51R-3, APN-9, BC-348, RTA-1B, BC-788, I-152, L-5, MN-53, 18S-4, BC-610, CW-3, test equipment and All Vacuum Tubes. Top prices paid! For fattest checks—sell to Rex! P. E. Sanett, W6Rex, 1524 S. Edris Drive, Los Angeles 35, California. Phone: REpublic 5-0215.

CASH Paid! Sell your surplus electronic tubes. Want unused, clean transmitting, special purpose, receiving, TV types, magnetrons, klystrons, broadcast, etc. Also want military & commercial lab test and communications gear. We swap too, for tubes or choice equipment. Send specific details in first letter. For a fair deal write, wire or telephone: Barry, 512 Broadway, New York 12, N. Y. WAlker 5-7000.

INVENTIONS WANTED

INVENTIONS wanted. Patented; unpatented. Global Marketing Service, 2420 77th, Oakland 5, Calif.

HELP WANTED

HIGH Paying Jobs: Foreign, U.S.A. All trades. Travel paid. Information. Application forms. Write Dept. 21M National, 1020 Broad, Newark, N. J.

INSTRUCTION

LEARN While Asleep! Complete instructions \$2.00. Guaranteed. Research Association, Box 610-PE. Omaha, Nebraska.

CODE Courses, Novice to 8 WPM, \$5.95. Advanced, 9 to 18 WPM, \$4.95. Both, \$9.95. Each—" magnetic recording tape, dual track, 334 IPS. Rush Order today. Tapedcode, Box 31-B, Langhorne, Pa.

BECOME Tax Consultant. Graduates earn \$3,000 every tax season preparing returns evenings. State approved. Union Institute, 68 Hudson, Hoboken 3W. N. J.

ENGINEERING Degrees earned by home study. (Residential Courses also available.) Pacific Internation University, Box 27724-D, Hollywood 27, California.

TRANSISTOR Workshop. Write for details! Transit, Box 15-05, Alden Manor, New York.

HIGH FIDELITY

DISGUSTED of "Hi" Hi-Fi Prices? Unusual discounts on all high fidelity requirements. Write now. Key Electronics Co., 120 Liberty, New York 6, N. Y.

RECORDS from your tapes. Complete high fidelity recording service. Sample record \$1.00. Free information. Baron's Sound Recording, Lynden, Wash.

TAPE RECORDERS

RECORDERS, Tape. Hi-Fi. Wholesale Prices. Catalogue. Kerstin, 215 E. 88 St., N. Y. C. 28.

TAPE Recorders, Tape. Unusual Values. Free Catalog. Dressner, 69-02F, 174 St., Flushing 65, N. Y.

PRE-RECORDED Tapes, Recorders, Accessories, Unusual Values, Catalog. Efsco Sales, 270-A Concord Avenue, West Hempstead, N. Y.

REPAIRS & SERVICING

PROFESSIONAL Wiring and Testing of Kits including all Mam Gear. McSwan, Box 1101, Culver City, Calif.

MISCELLANEOUS

SONGPOEMS and Lyrics Wanted! Mail to: Tin Pan Alley, Inc., 1650 Broadway, New York 19, N. Y.

1000 BUSINESS Cards \$3.55 Postpaid. Free Samples. Astral, Box 141, Hempstead, N. Y.

A DIVERTICEDIC INDEV

ADVEKTISEK 3	INDEX
ADVERTISER	PAGE NO.
ABC Electronics Acme Model Engineering Co. Allied Radio Corp. Altec Lansing Corporation Atomic Laboratories Audak Company Audel Publishers Austin Craft	117 127 120
Bailey Technical Schools Beckman Instruments, Inc Bell Telephone Laboratories Bogen Co., Inc., David Burstein-Appiebee Co.	32 126 14, 15 87 98
C.B.SHytron Candior System Co. Capitol Rado Engineering Institute Capitol Rado Engineering Institute Civeland Institute of Radio Electronics Coyne Electrical School Utick Electronics	6
DoVey Technical Institute	11
Dyna Co. Electro-Voice Electronic Experimenter's Handbook Electronic Experimenter's Inc. (ElCO). Electronic Measurements Corp. Electronic Measurements Corp. Electronic Organ Arts. Elektra Straford Record Co. Embry-Riddle School of Aviation. Emig School of Electronics. Esse Radio Co.	21 26 38 106 20 122 124 119 126 107
Gardiner Electronics Co. Garfield Co., Oliver General Electric Gernsback Publishing Company. Gonset Company Granco Products Grantham School of Electronics Greenlee Tool Co. Grove Electronics Gyro Electronics	. 18, 19 28 28 125 127 101 112 30 129
Havana Richmond School of Language	s
Havana Richmond School of Language Hawkins Co., P. E. Heath Company Hercules Chemical Company. Hershel Radio Co. Hi-Fi Guide and Yearbook.	
I.D.E.A., Inc. Indiana Technical College Indianapolis Electronic School Instructograph Co. International Correspondence Schools. Interstate Training Service.	
Lafayette Radio	104, 105, 129
	104, 105, 129
Lafayette Radio Lektron Specialties Midway Company Miller, Gustave of Engineering Mirwaykee School of Engineering Morror Electronics Distributing Co., Inc. Musicraft National Company National Radio Institute National Schools North American hillips Co., Inc. Olson Radio Warehouse	
Lafayette Radio Lektron Specialties Midway Company Miller, Gustave Milwaykee School of Engineering Morrow Radio Manufacturing Co. Muss Electronics Distributing Co., Inc. Musicraft National Radio Institute National Schools North American Philips Co., Inc. Olson Radio Warehouse Pacific States University Palmer, Joe Pen-Ohio Distributing Co. Philadelphia Wireless Technical Inst. Port Arthur College Precise Development Corp. Precision Electronics Co.	
Lafayette Radio Lektron Specialties Midway Company Miller, Gustave Milwaykee School of Engineering Morrow Radio Manufacturing Co. Moss Entrolice Distributing Co. Inc. Musicraft National Company National Radio Institute National Schools North American Philips Co., Inc. Olson Radio Warehouse Pacific States University Palmer, Joe Pen-Ohio The Wireless Technical Inst Precise Development Corp. Precision Electronics Co. Precision Radiation Instruments Inc. Progressive "Edu-Kits" Inc. Ovality Electronics Plectronics Precise Company Precise Company Precise Company Precise Company Precision Radiation Instruments Inc. Progressive "Edu-Kits" Inc. Ovality Electronics Post Plectronics Ovality Electronics Post Plectronics Progressive "Edu-Kits" Inc. Ovality Electronics	104, 105, 129 111 122 124 300 132, 3rd & 4th Covers 27, 124 129 118 129 118 129 120 7 98 118 97
Lafayette Radio Lektron Specialties Midway Company Miller, Gustave Milwaykes Sch Man Variantering Co. Moss Electronics Distributing Co., Inc. MusiCraft National Company National Radio Institute National Radio Institute National Philips Co., Inc. Olson Radio Warehouse Pacific States University Palmore Inc. Palmore Inc. Palmore Inc. Processor Company Precise Development Corp. Precision Electronics Co. Precision Electronics Co. Progressive "Edu-Kits" Inc. Quality Electronics RCA Institutes RCA Insti	104, 105, 129 1124 124 134 139 132, 3rd & 4th Covers 327, 124 129 118 129 128 129 128 129 128 129 128 129 128 129 128 129 128 128 129 128 128 129 128 128 129 128 128 129 138 197 128 197 108 197 108 109 109 109 115 109 115 115 115 115 115 115 115 115 115 11
Lafayette Radio Lektron Specialties Midway Company Miller, Gustave Milwaykes Sch Man Variantering Co. Moss Electronics Distributing Co., Inc. MusiCraft National Company National Radio Institute National Radio Institute National Philips Co., Inc. Olson Radio Warehouse Pacific States University Palmore Inc. Palmore Inc. Palmore Inc. Processor Company Precise Development Corp. Precision Electronics Co. Precision Electronics Co. Progressive "Edu-Kits" Inc. Quality Electronics RCA Institutes RCA Insti	104, 105, 129 1124 124 134 139 132, 3rd & 4th Covers 327, 124 129 118 129 128 129 128 129 128 129 128 129 128 129 128 129 128 128 129 128 128 129 128 128 129 128 128 129 138 197 128 197 108 197 108 109 109 109 115 109 115 115 115 115 115 115 115 115 115 11
Lafayette Radio Lektron Specialties Midway Company Miller, Gustave Milway Mee School of Engineering Morrow Radio Manufacturing Co. Mossicraft Maiorat Distributing Co. Inc. Musicraft National Company National Radio Institute National Schools North American Philips Co., Inc. Olson Radio Warehouse Pacific States University Palmer, Joe Pen-Ohol Stributing Co. Precision Electronics Co. Precision Electronics Co. Precision Electronics Co. Precision Radiation Instruments Inc. Progressive "Edu-Kits" Inc. Quality Electronics RCA Institutes Radio TV Training Association Raytheon Mig. Co. Revers Sounderalt Corp. Remington Rand Univac Rider, Publisher, John F. Remington Rand Univac Rider, Publisher, John	104, 105, 129 112 122 1346 30 132, 3rd & 4th Covers 27, 124 24 129 118 129 118 120 7 99 118 118 120 7 121 128 120 129 121 131 141 151 161 161 161 171 181 181 191 191 191 191 191 191 191 19
Lafayette Radio Lektron Specialties Midway Company Miller, Gustave Midway Company Miller, Gustave Midway Company Miller, Gustave Midway Company Miller, Gustave Morrow Radio Manufacturing Midway Mational Company National Company National Radio Institute National Schools North American Philips Co., Inc. Olson Radio Warehouse Pacific States University Palmer, Joe Pracific States University Palmer, Joe Precision Electronics Corp. Precision Electronics Co. Reconstruction Radiation Instruments Inc. Progressive "Edu-Kits" Inc. Quality Electronics Radiation Instruments Inc. Remington Radiation Association Raytheon Mig. Co. Remington Radiation Corp. Retex O Kut. Remington Radiation Living Remington Radiation Sanford Estes Co. Sigma Instruments Inc. Senotone Corp. Springfield Enterprises Standard Line Electric Co. Stupplus Center TAB Tech-Master Products Co. Triplett Electric Instrument Co.	104, 105, 129 112 122 124 136 30 132, 3rd & 4th Covers 27, 124 129 128 118 129 126 120 177 18 199 18 199 191 18 191 191 191 191 19
Lafayette Radio Lektron Specialties Midway Company Miller, Gustave Milway Mee School of Engineering Morrow Radio Manufacturing Co. Moss Electronics Distributing Co., Inc. Musicraft National Radio Institute National Schools North American Philips Co., Inc. Olson Radio Warehouse Pacific States University Palmer, Joe Pen-Ohio Distributing Co. Philadelphia Wireless Technical Inst. Precise Development Corp. Precision Electronics Co. Precision Radiation Instruments Inc. Progressive "Edu-Kits" Inc. Quality Electronics RCA Institutes. Radio TV Training Association Raytheon Mig. Co. Reves Sounderaft Corp. Rev O Kun Rand Univac. Rider, Polisher, John F. Rinehart Books Rockbar Corporation Sanford Estes Co. Stanley Electronics Corp. Sariffed Enterprises Standard Line Electric Co. Stanley Electronics Corp. Surplus Center TAB Tech-Master Products Co. Triplett Electric Instrument Co. Tube Mart, The U, S. Air Force University Loudspeakers V.S.I. Television School Van Nostrand Company Inc., D. Video Electroric Co.	. 104, 105, 129
Lafayette Radio Lektron Specialties Midway Company Miller, Gustave Midway Company Miller, Gustave Midway Company Miller, Gustave Midway Company Miller, Gustave Morrow Radio Manufacturing Midway Mational Company National Company National Radio Institute National Schools North American Philips Co., Inc. Olson Radio Warehouse Pacific States University Palmer, Joe Pracific States University Palmer, Joe Precision Electronics Corp. Precision Electronics Co. Reconstruction Radiation Instruments Inc. Progressive "Edu-Kits" Inc. Quality Electronics Radiation Instruments Inc. Remington Radiation Association Raytheon Mig. Co. Remington Radiation Corp. Retex O Kut. Remington Radiation Living Remington Radiation Sanford Estes Co. Sigma Instruments Inc. Senotone Corp. Springfield Enterprises Standard Line Electric Co. Stupplus Center TAB Tech-Master Products Co. Triplett Electric Instrument Co.	. 104, 105, 129

	I D	ES	"TAB		UAR	ANTE	ED
	J D	ES	TESTE				
	_		(OUR 12th	TEAR IN	BOSINES	3
OA2	.80	9LP7	2.00	6806	2.00	7Q7	.79
OB2	.72	2C22	20/51	6BQ7	.99	12AT6	.59
OB3	.82	7193	20/51	6C4	.49	12AT7	.79
OC3	.84	434A	1.98	6CB6	.69	12AU7	.69
0 D 3	.80	1N34A	2/51	6CD6	1.49	12AV6	.59
OZ4	.50	CK722	.99	6H6	:59	12A6	.59
1AX2	.98	5 U 4	.59	635	.59	12AX4	.79
183	.78	5 V 4	.89	616	.59	12AX7	.79
1L4	.82	5 Y 3	.59	6K6	.59	12BH7	.89
1R4	.88	6AB4	.59	6K7	.79	128Y7	.89
1R5	.78	6AC7	.79	6L6	1.19	125A7	.69
154	.78	6AG7	.97	654	.59	125K7	.69
155	.68	6AH4	.89	6SA7	.79	125N7	.69
1T4	.69	6AH6	.95	65H7	.69	125Q7	.69
1U5	.59	6AK5	.69	6 S J7	.69	14A7	.69
1X2	.66	6AL5	.59	65K7	.69	198G6	1.69
2D21	.68	6AQ5	.66	65L7	.69	25BQ6	1.29
2X2	.48	6AS5	.75	6SN7	.69	25Z6	
2V3	.48	6AT6	.49	65Q7	.59	35C5	.59
3A5	.69	6AU4	.89	6T4	1.19	35L6	.59
954	10/51	6AU6	.59	618	.98	35W4	.59
955	.33	6AX4	.79	608	.98	3525	.55
957	.30	6BA6	.59	6V6	.59	50A5	.69
1619	4/51	6BC5	.59	6W6	.79	50B5	.79
1625	.29	68E6	.59	6X4	.39	50C5	.69
1626	5/\$1	6BF5	.79	7A8	.79	50L6	1.00
1629	4/51	6BG6	1.49	7C5	.79	75	5/\$1
807	1.15	6BK5	.89	7F7	.79	76	5/\$1
808	.89	6BL7	.99	7F8	.79	77	1.75
5BP1	1.49	6BN6	.89	7N7	.79	117L7	1.75



NEW 60 Wath HIFI

U-Build-It Preamp & Amplifier Tech-Master Model 19, 20 to 400 cycles at 60 watts with minimum distortion. But for Treble Tone Consolectory. Signal Selector, Taps Recorder Input, 251b Hi-Fi Output Transformer feeds 4, 80 or 16 ohm speakers & electrostatic units also. 2 wer outlets. The Newest, Latest & Finest design easily builded 19 Assembled. \$7.50 odd 19 Assembled. \$69.75 power outlets. The KIT
Cover Grill Cabinet
Model 19 Assembled
DYNA MARK II SO Watt Amp Kit.
MARK II ASSEMBLED.

SPECIAL! SPECIAL! SPECIAL! MALLORYINDUCTOR-TUNER 3-SECTION COVERS TV & HE HAM BANDS \$18 COST. SPECIAL \$1



NEW IMPROVED "TAB" HI-FI SPEAKERS

NEW IMPROVED "TAB" HI-FI SPEAKERS
With Inbuilt Network Ticonal Alnico 5 Plus Magnet. 4 to 8 Ohms V.
15" TRIAX. 25 Watt/20-20,000 Cycles.
15" TRIAX. 25 Watt/40-20,000 Cycles.
12" TRIAX. 20 Watt/40-20,000 Cycles.
528.50
12" COAX. 20 Watt/35-18,000 Cycles.
MODEL F12H2X

522

KITS! KITS!

KITS!

Each "TAB" Kit Contains the Finest Selection of Top Quality Components in the Most Popular Values and Sizes ONE EACH 25 KITS—SPECIAL \$20

EXTRA:

25 Precision Resistors

10 Switches
25 Knobs
75 Carbon Resistors*
36 Panel Lamps

10 Electrolytic Cond's
15 Volume Controls
25 Tube Sockets

50 Tubular Condensers 500 Lugs & Eyelets* 10 Bathtub Oil Cond's

5 lbs. Surprise Package 10 Transmit Mica Cond's

1,000's OF SATISFIED

CUSTOMERS

Free Kit with Each \$10 Kit order

\$10 Att order
40 Insulators
25 Power Resistors
65 Mica Condensers
5 Crystal Diode
250 ft. Hook Up Wire, Asst'd
100 Fuses
10 Grammic Condensers
10 Rotary Switches
6 Crystals & Holders
60 Inductors & Coils
5 Microswitches

5 Microswitches
10 Wheat Lamps
* In Plastic Box

KIT ONLY 990 EACH

ELECTRONIC FLASHI LUCKY PURCHASE \$59 SHAWLITE 40011 SPECIAL \$20

Assembled & ready to work! Not a Kit. Latest features SUPER CHRCUIT—Low cost flash less 134c, inbit AC & Batteries* all in one take, nowerful, compact. Guide ± Color 60+. Lew 200-. Recycles 2 seeds. Special. \$2.00 *Batteries not included. Two (2)/240V. \$10



FREE! WRITE TODAY FOR OUR NEW CATALOGS



"TAB" FINEST HI-FI RECORDING TAPE
7" Reel—1200 Ft. Per Reel
51.45 Lots
Sold on Money Back Guarantee. 1 45 Lots
Bighest quality HI-FI Precision Coated & Sitt,
Noise FREE, Splice FREE Plastic Tape, Free 1 45 17/3/510-50 ea.

Oxide Wind in. TAB" STAPE 3/3/510-50 ea.

New 1st Quality "MYA" COAT-7" Roel
Ferro-Sheen processed RECORDING TAPE 3/512; 1245

Guaranteed Replacement Needles-All Cartridges

Single Diamond \$8.98; Dual Dia \$16.98; Dia-Sapphire \$10.98
Please Send Cartridge Name & Number

111P Liberty St.,

TERMS: Money Back Gtd. (cost of mdsc. only), \$5 min. order F.O.B. N.O. 25%, O.B. Charles or for Co.D. 25%, O.B. Tubos Gtd. via R-Exp. orly Prices shown are sub-ject to change.

New York 6A, N. Y. Rector 2-6245___

Superior's new Model

670-A

A combination VOLT-OHM MILLIAMMETER PLUS Capacity Reactance, Inductance and Decibel Measurements.

SPECIFICATIONS:

D.C. VOLTS: 0 to 7.5/15/75/150/750/1,500/7,500 Volts A.C. VOLTS: 0 to 15/30/150/300/1,500/3,000 Volts OUTPUT VOLTS: 0 to 15/30/150/300/1,500/3,000 Volts D.C. CURRENT: 0 to 1.5/15/150 Ma. 0 to 1.5/15 Amperes RESISTANCE: 0 to 1,000/100,000 Ohms 0 to 10 Megohms CAPACITY: .001 to 1 Mfd. 1 to 50 Mfd. (GOOD-BAD scale for checking quality of electrolytics)

REACTANCE: 50 to 2,500 Ohms 2,500 Ohms to 2.5 Megohms INDUCTANCE: .15 to 7 Henries 7 to 7,000 Henries

DECIBELS: -6 to +18 +14 to +38 + 34 to +58

ADDED FEATURE: Built-in ISOLATION TRANSFORMER reduces possibility of burning out meter through misuse.

The Model 670-A comes housed in a rugged crackle-finished steel cabinet complete with test leads and operating instructions.

The new Model TV-50

versatile all-inclusive GENERATOR which provides ALL the outputs for servicing:

A.M. Radio • F.M. Radio **Amplifiers** Black and White TV Color TV

7 Signal Generators in One!

R. F. Signal Generator for A.M.
R. F. Signal Generator for F.M. Bar Generator Cross Hatch Generator
Color Dot Pattern Generator Maudio Frequency Generator Marker Generator

4.01035

CROSS HATCH GENERA-TOR: The Model TV-50 Genometer will project a cross-hatch pattern on any TV picture tube. The pattern will consist of non-shifting, horizontal and vertical lines interlaced to provide a stable cross-hatch effect.

DOT PATTERN GENERA-TOR (FOR COLOR TV): Although you will be able to use most of your regto use most of your regular standard equipment for servicing Color TV, the one addition which is a "must" is a Dot Pattern Generator. The Dot Pattern projected on any color TV Receiver tube by the Model TV-50 will enable you to adwill enable you to adjust for proper color convergence.

R. F. SIGNAL GENERATOR: The Model VARIABLE AUDIO FREQUENCY TV-50 Genometer provides complete GENERATOR: In addition to TV-50 Genometer provides complete coverage for A.M. and F.M. alignment. Generates Radio Frequencies from 100 Kilocycles to 60 Mega-cycles on fundamentals and from 60 Megacycles to 180 Megacycles on powerful harmonics. MARKER GENERATOR:

The Model TV-50 in-cludes all the most frecludes all the most frequently needed marker points. The following markers are provided: 189 Kc., 262.5 Kc., 456 Kc., 600 Kc., 1000 Kc., 1400 Kc., 1600 Kc., 2500 Kc., 2500 Kc., 3579 Kc., 4.5 Mc., 5 Mc., 10.7 Mc., (3579 Kc. is the color burst frequency).

BAR GENERATOR: THE MODEL TV-50 The Model TV-50 projects an actual complete with Bar Pattern on any shielded leads and projects an actual Bar Pattern on any TVReceiverScreen. Pattern will con-sist of 4 to 16 horizontal bars or 7 to 20 vertical bars.

a fixed 400 cycle sinewave audio, the Model TV-50 Gen-ometer provides a variable 300 cycle to 20,000 cycle peaked wave audio signal. operating instruc-

tions.

FOLLOWING PAGE

PRINTED IN U.S.A.

Superior's New Model TV-12

RANS-CONDUCTA



ALSO TESTS TRANSISTORS!

POSITION LEVER SWITCH ASSEMBLY. Permits application of separate voltages as required for both plate and grid of tube under test, resulting in improved Trans-Conductance circuit.

TESTING TRANSISTORS

A transistor can be safely and adequately tested only under dynamic conditions. The Model TV-12 will test all transistors in that approved manner, and quality is read directly on a special "transistor only" meter scale. The Model TV-12 will accommodate all transistors including NPN's, PNP's, Photo and Tetrodes, whether made of Germanium or Silicon, either point contact or junction contact types.

Model TV-12 housed in handsome rugged portable cabinet sells for only

Superior's new Model TW-11

STANDARD PROFESSIONAL

damage due to overload or other form of im-proper switching. • NEWLY DESIGNED FIVE

- Tests all tubes, including 4, 5, 6, 7, Octal, Lock-in, Hearing Aid, Thyratron, Miniatures, Sub-miniatures, Novals, Sub-minars, Proximity fuse types, etc.
 Uses the new self-cleaning Lever Action Switches for individual element testing. Be-
- cause all elements are numbered according to pin-number in the RMA base numbering system, the user can instantly identify which element is under test. Tubes having tapped filaments and tubes with filaments terminating in more than one pin are truly tested with the Model TW-11 as any of the pins may be placed in the neutral position when
- The Model TW-11 does not use any combination type sockets. Instead individual sockets are used for each type of tube. Thus it is impossible to damage a tube by inserting its above the sockets. in the wrong socket.
- Free-moving built-in roll chart provides com-plete data for all tubes. All tube listings printed in large easy-to-read type.

. NOISE TEST: Phono-jack on front panel for plugging in either phones or external amplifier will detect microphonic tubes or noise due to faulty elements and loose internal connections.

EXTRAORDINARY FEATURE

· SEPARATE SCALE FOR LOW-CURRENT TUBES -Previously, on emission type tube testers, it has been standard practice to use one scale for all tubes. As a result, the calibra-tion for low-current types has been restricted to a small portion of the scale. The extra scale used here greatly simplifies testing of low-current types.

The Model TW-11 operates on 105-130 Volt 60 Cycles A.C. Comes housed in a beautiful hand-rubbed oak cabi-net complete with portable cover.



ED ON APPROVAL NO MONEY WITH ORDER — NO C. O. D.

We invite you to try before you buy any of the models described on this page, the preceding page and the following pages. If after a 10 day 100. completely satisfied and decide to keep the Tester, you need send us only the down payment and agree to pay the balance due at the monthly indicated

NO INTEREST OR FINANCE CHARGES ADDED!

If not completely satisfied, you are privileged to return the Tester to us, cancelling any further obligation.

SEE OTHER

'UT OUT AND MAIL TODAY!

MOSS ELECTRONIC DISTRIBUTING CO., INC. Dept. D-331 3849 Tenth Avenue, New York 34, N. Y.

Please send me the units checked. I agree to pay down payment within 10 days and to pay the monthly balance as shown. It is understood there will be no finance or interest charges added. It is further understood that should I fail to make payments when due, the full unpaid balance shall become immediately due and payable.

- ☐ Model TW-11...Total Price \$47.50 \$11.50 within 10 days. Balance \$6.00 monthly for 6 months.
- Model TV-12...Total Price \$72.50 \$22.50 within 10 days. Balance \$10.00 monthly for 5 months.
- ☐ Model 670-A... Total Price \$28.40 \$7.40 within 10 days. Balance \$3.50 monthly for 6 months.
- ☐ Model TV-50...Total Price \$47.50 \$11.50 within 10 days. Balance \$6.00 monthly for 6 months.
- Total Price \$26.95 Model 76 \$6.95 within 10 days. Balance \$5.00 monthly for 4 months.

ame			
ddress		14.50	
ity	State	200	

All prices net, F.O.B., N.Y.C.

N

C

For the <u>first</u> time <u>ever</u>: ONE TESTER ALL THE SERVICES LISTED BELOW!



with a range of .00001 Microfarad to 1000 Microfarads (Measures power factor and leakage too.)

IT'S A

with a range of 100 ohms to 5 megohms.

IT'S A

which will enable you to trace the signal from antenna to speaker of all receivers and to finally pinpoint the exact cause of trouble whether it be a part or circuit defect.

A 2'TI

The TV Antenna Tester section is used first to determine if a "break" exists in the TV antenna and if a break does exist the specific point (in feet from set) where it is.

✓ CAPACITY BRIDGE SECTION

CAPACHT BRIDGE SECTION

4 Ranges: 00001 Microtarat to 005 Microfarad; 001 Microfarad to .5 Microfarad; .1 Microfarad to 50 Microfarads; 20 Microfarads to 1000 Microfarads. This section will also locate shorts, and leakages up to 20 megohms. And finally, this section will measure the power factor of all condensers from .1 to 1000 Microfarads. (Power factor is the ability of a condenser to retain a charge and thereby filter efficiently.)

✓ RESISTANCE BRIDGE SECTION

2 Ranges: 100 ohms to 50,000 ohms; 10,000 ohms to 5 megohms. Resistance can be measured without disconnecting capacitor connected across it. (Except, of course, when the R C combination is part of an R C bank.)

As Design Engineers, we the undersigned would like to say that the Model 76 is in our opinion the best combination unit of its kind we have been privileged to design. Although it is comparatively a low-priced tester, it will, after you become acquainted with its multiple services, be your most frequently used instrument S. LITT

L. MELENKEVITZ

√ SIGNAL TRACER SECTION

A built-in high gain pentode voltage amplifier, plus a diode rectifier, plus a direct coupled triode amplifier are combined to provide this highly sensitive signal tracing service. With the use of the R.F. and A.F. Probes included with the Model 76, you can make stage gain measurements, locate signal loss in R.F. and Audio stages, localize faulty stages, locate distortion and hum, etc. Provision has been made for use of phones and meter if desired.

Loss of sync., snow and instability are only a few of the faults which may be due to a break in the antenna, so why not check the TV antenna first? The Model 76 will enable you to locate a break in any TV antenna and if a break does exist, the Model 76 will measure the location of the break in feet from the set terminals. 2 Ranges: 2' to 200' for 72 ohm coax and 2' to 250' for 300 ohm ribbon.

Model 76 comes complete with all accessories including R.F. and A.F. Probes; Test Leads and operating instructions. Nothing else to buyOnly A.F. r. erating ins else to buy

BUSINESS REPLY CARD

No Postage Stamp Necessary if Mailed in the U.S.

New York, N. Y.

FIRST CLASS Permit No. 61430

POSTAGE WILL BE PAID BY -

MOSS ELECTRONIC DIST. CO., INC. 3849 TENTH AVENUE NEW YORK 34, N.Y.

VIA AIR MAIL

to pay the balance due at the monthly indicated rate. (See other side for time-payment schedule NO INTEREST OR FINANCE CHARGES ADDED!

We invite you to try before you buy any of the models described on this and the preceding pages. If after a 10 day trial you are completely satisfied and decide to keep the Tester, you need send us only the down payment and agree

If not completely satisfied, you are privileged to return the Tester to us, cancelling any further obligation.

SEE OTHER

CUT OUT AND MAIL TODAY!