Special Supplement With This Issue



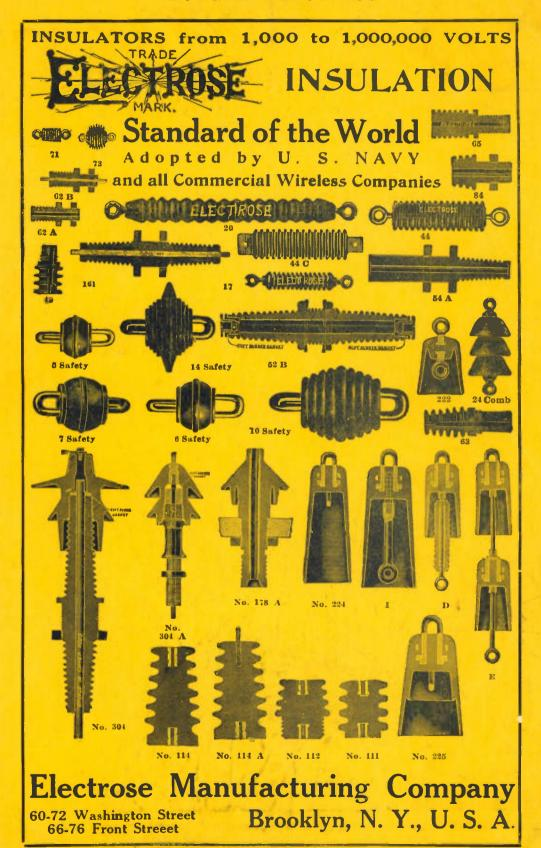
PRICE 15 CENTS

JUNE 1912



"THE ELECTRICAL MAGAZINE FOR EVERYBODY"

Copyright 1912, by Modern Publishing Co., 231 Fulton St., New York City.



PICTURES AND POST CARDS

REAL PHOTOGRAPHS OF BEAUTIFUL women. Three poses, 25c; 7, including one 6½x 5½ photo, 50c. Cat. classy books and pictures. Atoz Co., AS, West Jefferson, Ohlo. (1)

FOR SALE

2 H.P. DETROIT STATIONARY GASOLENE Engine, excellent condition. Sell for \$40, or exchange for ½2 K.W. complete transmitting outfit. Send photos and full particulars. Charles P. Speck, Saco, Maine.

YOU MAY OBTAIN BEAUTIFUL W. A. O. A. Watch Fobs, either silk or leather, prepaid, by sending \$54 to Wireless Association of America, 231 Fulton St., New York.

FOR SALE: RECEIVING OUTFIT; ALSO other things, cheap. Louis Vlcek, 2915 Dupont St., Omaha, Nebr.

St., Omaha, Nebr.

FOR SALE: WIRELESS OUTFIT, INCLUDing masts, etc., \$10. Write to II, Schmidt, 1216 St.
Lawrence Ave., Bronx, N. Y. City.

"WIRELESS HOOK-UPS," CONTAINING 96
pages and 160 hook-ups, is full of diagrams fully
illustrating every possible wireless connection.
This book will enable wireless men to get excellent results. Sent postpaid for \$.25. Modern
Eliectrics, Book Dept., 231 Fulton St., New York
City.

FREEMAN'S STOMACH AND LIVER TAB-lets, an enemy to rheumatism; guaranteed by W. H. Freeman under the food and drug act, June 30, 1906, serial No. 41,198, registered; a trial lox of 12, \$25c.; made for and sold only by W. H. Freeman, 77 West 115th St., New York City. Sold by mail only. by mail only.

1/2 K.W. COIL. FIRST \$5 TAKES Alfred J. Hanks, 5 Jones Street, Jersey City.

NATURE'S HERBS 90 DAYS TREATMENT and paper year, 75c. C. Little, Granite Falls, N. C.

HELP WANTED

FREE ILLUSTRATED BOOK TELLS ABOUT over 360,000 protected positions in U. S. service. More than 40,000 vacancies every year. There is a big chance here for you, sure and generous pay, lifetime employment. Easy to get. Just ask for booklet A 947. No obligation. Earl Hopkins, Washington, D. C.

WHY NOT PREPARE FOR CIVIL SERVICE Examination? Teaching? Stenographer? Book-keeper? Stationary Engineer? Electric Wiring? Electrical Engineer? Mechanical Draftsman? Electric Wiring? Matriculation, \$5. Tuition free. Mall course. Address Carnegie College, Rogers, Obio. (tf).

ELECTRIC METERMEN WANTED IN EVERY state—\$900-\$1.800 yearly. Rapid Introduction of electricity creating new positions daily. We will fit you for a splendid position and assist you to get it. Booklet glving full particulars sent free. Write for it to-day, Fort Wayne Correspondence School, Dept. 50, Fort Wayne, Ind. (5).

BE A MIRROR ENPERT. \$3-\$10 DAY; SPARE time home first; no capital; we train, start you making and silvering mirrors; French Method. Free Prospectus. W. M. Derr, Pres., 1151 Pacific St., Brooklyn, N. Y.

I WILL START YOU EARNING \$4 DAILY at home in spare time silvering mirrors; no capital; free instructive booklet, giving plans of operation. G. F. Redmond, Dept. A. G., Boston,

EARN GOOD PAY COPYING ADDRESSES; particulars six stamps. Hinchey, 177, Middleport,

MACHINERY AND TOOLS

FOOT AND ELECTRICAL AND POWER ENgine lathes; hand and power planers, shapers and drill presses; the most modern; the most practical; various attachments; supplies. Shepard Lathe Co., 134 W. 2d St., Cincinnati, Ohio. (5)

SMOKERS

GENUINE MEERSCHAUM PIPES ON CREDIT plan; write to-day for catalog and terms. Jobber, P. O. Box 1303, New York City.

REAL ESTATE

FOR SALE: 60 ACRES OF FINE LAND, ON Grand Island, N. Y., fronting on the beautiful Niagara River, right across from Buffalo; sultable for high grade development, bungalow plots, gentleman's estate or farming; nearly 600 feet shore front with riparian rights; price \$300 per acre; worth \$500; liberal terms will be made with responsible parties; house and barns near shore. Address W. H. Northop, Grand Island. Erle County, New York.

MOTORCYCLES

A. C. C. A. PRICES TALK. ENDLESS variety, latest models, every make: Indians, Merkels. Harleys, M. M.'s, hundreds others, \$20 up. Every machine guaranteed five years, Freight prepaid. Largest and only Illustrated catalog published, sent free. The Automobile and Cycle Company of America, Dept. I.A., 1769-1787 Broadway, New York City. (tf)+

MOTORCYCLES, SAVE DEALERS' PROFITS, buy direct from the owners. I have all makes on my lists. indians, Marshes, \$20.00 up, shipped for my lists indians, Marshes, \$20.00 up, shipped for my list before purchasing. M. E. King, Automobile Broker, 213-217 W. 125th St., New York (first).

SUPPLIES—THE LARGEST STOCK IN AMerica. immediate shipment. Lowest prices. A hundred new ideas shown in our big free catalogue P. Keller's big book. Care and Construction of Motorcycle, now 15c. The Motorcyclist, a dollar magazine, trial quarter year, 25c. Motorcycle Equipment Co., Hammondsport, N. Y. (4).

INSTRUCTION

CHANCE BEST CHANCE EVER OFFERED FOR young men to obtain, in a short time, a working knowledge of electrical engineering, by working in our electrical laboratories during the summer. Tuition small. No entrance examinations. Number limited. Write at once to I'rof. F. E. Austin, Hanover, N. II., 11 South Park. EVER OFFERED

THE THIRD ANNUAL OFFICIAL WIRE-less Blue Book of the Wireless Association of America is now ready for delivery. It contains U. S. Land and Ship Stations and wireless map of the U. S., in three colors, suitable for hanging in stations. \$.15 by mail. Modern Electrics, Book Dept., 231 Fulton St., New York City.

FREE—ILLUSTRATED BOOK ON HYPNO-tism and other occult sciences to all who send their address. Write to-day and learn how to influence and control others. M. D. Betts, Sta. 174, Jackson, Mich. (tf)-

LEARN VENTRILOQUISM AT HOME. PAR-ticulars for stamp. M. Bailey, Box 253, St. Panl, PAR-(tf)+

PATENT ATTORNEYS

PATENTS. SEND SKETCH OR MODEL, FOR free advice on patentability. Book telling truth about prizes. "No Patent, No Pay," sent free, John J. Thompson, Pat. Atty., Box T. 1110 F. St., Washington, D. C.

PROTECTIVE PROTECTIVE PATENTS
promptly. Our books telling how
realize therefrom sent on request.
Trade Mirks Registered. Beeler & Robb, 812-815
Southern Bldg., Washington, D. C.

SEND FOR FREE BOOKLET, ALL ABOUT
Patents and Their Cost. Shepherd & Campbell.
Patent Attorneys, 500P Victor Bldg., Washington, D. C. PATENTS PROCURED

MONEY IN IDEAS—MY BOOK "THE INVEN-tor's Assistant" tells how to get it out. Mailed free. Henry N. Copp, Registered Patent Attorney 54. Washington, D. C.

BOUND VOLUME NO. 3 OF "MODERN ELECtries" is now ready, which contains 740 pages, over 1,000 illustrations and writings of 300 authors. 650 articles of unnsual interest, with 1173 questions and answers. Bound in handsome black cloth, gold stamped. \$1.25; \$30 extra by mail. Modern Electrics, Book Dept., 231 Fulton St.. New York City. New York City.

TYPEWRITERS

TYPEWRITERS: CALIGRAPH, \$6.00; HAMmond, Yost, Densmore, Williams, \$10.00; Remington, \$12.00; Smith Premier, \$15.00; Oliver, \$24.00; Underwood, \$30.00; aii makes on hand; fifteen days' trial allowed, and a year's guarantee. Send for catalogue. Harlem Typewriter Exchange, bept. M. E., 217 West 125th St., New York City. (tf)+

REAL VALUES IN ALL MAKES OF TYPE-writers, guaranteed for two years. Olivers, L. C. Smiths, Remingtons and Underwoods. Choice 300 typewriters \$10 to \$15. Send for special value price list to-day. Dearborn Typewriter Exchange, Dept. 3, Chicago.

STAMPS, COINS, ETC.

\$7.75 PAID FOR RARE DATE 1853 QUAR-ters, \$20.00 for a Half-Dollar. We pay cash prem-lum on hundreds of coins. Keep all money coined before 1880, and send 10 cents at once for

coined before 1889, and send 10 cents at once for our New Hitustrated Coin Value Book; size 4x7. It may mean your fortune. C. F. Clarke Co., Coin Dealers, Dept. 16, Le Roy, N. Y. (tf). GET ACQUAINTED WITH THE LARGEST philatelic supply house in the South. See adv. on page 284. Special this month, 50 all-different P. O. Box 785, Jacksonville, Fla.

Mexican revenues for only 20c. H. Leonard,

24 VARIETIES CUBAN STAMPS 10 CENTS. List of 6,000 low-priced stamps free. Chambers Stamp Co., 111 L. Nassau St., New York City.

ALL DIFFERENT, FREE. STAMPS, 100 ALL DIFFERENT, costage 2c. Mention paper. Quaker Stamp Co., (11) Postage 2c. Toledo, Ohio.

OLD COINS FOR SALE. 5 D. L. J. Mathewson, Waubay, S. D. 5 DIFFERENT, 10c.

PRINTING & ADVERTISING SPECIALTIES

LOOK HERE-100 LETTERHEADS, 100 ENvelopes, 100 return envelopes or business cards, printed for \$1, postpaid; 500 of each by express prepaid, \$4. Walden Press, Roxhury, Mass. (1)

3,000 ADVERTISING STICKERS Everything low. Catalogue mailed. V Printery, 35 Myrtle Ave., Brooklyn, N. Y. Walter's

PHOTOGRAPHY, CAMERAS & SUPPLIES

GREAT BARGAINS IN EXCHANGED GREAT BARGAINS IN EXCHANGED AND slightly shopworn Cameras and Lenses. Full line of new and latest Kodaks, Century, Premo and Grafiex Cameras. Send 3c in stamps for illustrated Catalogue and Bargain List M. Gloeckner & Newby Co., 169 Broadway, N. Y.

KODAK FILMS DEVELOPED, 10c PER ROLL, any size. Prompt attention given mail orders. Prints 24x34 to 34x414, 3c; 4x5 to 34x54, 4c J. M. Manning, Box D, 1062 Third Ave., New York

KODAKS, CAMERAS, LENSES—EVERY-thing photographic. New and Second Hand. Get latest bargain list; save money. Willoughby, 814 Brondway, New York. (10)+

WIRELESS

LISTEN, LOOSE COUPLER AND VARIO-meter receiving set and containing 9 different hook-ups, Change hook-ups in instant. Carry in pocket. Separate parts sold. Descriptive circu-lar for stamp. L. Miller, 382 Brooklyn Ave., De-troit, Mich.

troit, Mich.

CLOSED CORE TRANSFORMERS. SELFcontrolling, four variations. ¼ K.W., \$10; ½
K.W., \$15; 1 K.W., \$25; 2 K.W., \$50. Guaranteed.
Sent on trial. Send stamp for circular. PhilipsRoadhouse, Shelby, Mich.

BEST QUALITY WIRELESS APPARATUS.
Complete sets or separate instruments. Also apparatus built to your specifications. Write for
our Prices. Wachusett Wireless Supply Co., 50
Mt. Vernon Street, Fitchburg, Mass.

LOOSE COUPLER, PRIMARY, SINGLE slide. Secondary, four-point switch. Base, 6 x 14 inches. Price, \$2.80. Jas. Leroy Hodges, Booneville, Miss.

WIRELESS AND ELECTRICAL APPARATUS. Send for list. Frank H. Keiling, Jr., 115 Market St., Newark, N. J.

IT IS IMPORTANT THAT ALL INTERESTED in wireless should join the Wireless Association of America, which is helpful to those interested in any way in the wireless industry. For full particulars address, Wireless Association of in any way in the wireless indus particulars address, Wireless A America, 231 Fulton St., New York.

NOTICE

▲Members Wireless Association of America

HE Annual Official Wireless Blue Book of the WIRELESS AS-SOCIATION OF AMERICA goes to press June 30th.

The new Blue Book will be a radical departure from others that have been issued and will positively be the most complete book of the kind published anywhere. The book will be at least twice as large as hereto fore and will contain the greatest number of wireless amateur stations in the United States. Hereafter it will be an honor for the amateur to be licensed in the United States as it gives him a recognized standing not possessed heretofore.

We refer to this month's editorial which should be of utmost interest to every amateur in the

Listing in the Wireless Blue Book will be 25 cents, the same as heretofore. This includes one copy of the Blue Book and the Wireless Chart which is given with the Blue Book. Inasmuch as the Blue Book lists at \$.15 the listing consequently is only \$.10.

OFFER EXTRAORDINARY

We will make the following unparalleled offer:

1st. Send you MODERN ELECTRICS for an entire year beginning with the July issue.

2nd. List your name in the new Wireless Blue Book.

To send you copy of the Blue Book and Chart.

ALL FOR \$1.15

IMPORTANT-When sending application for listing, give name and address, location, power used type of aerial, also any other information to enable us to figure your wave length, etc., correctly. Remit by Cash, Stamps or Money Order, to

WIRELESS ASSOCIATION OF AMERICA

231 FULTON STREET

NEW YORK CITY



"THE ELECTRICAL MAGAZINE FOR EVERYBODY"

For the Novice, the Amateur, the Experimenter and the Student.

THE brightest and most interesting "plain English" electrical monthly magazine published, nearly five years old. 112 to 144 pages monthly. New departments on aeronautics and "with the inventor,"

THE AUTHORITY ON WIRELESS

THE magazine to read if you want to keep up to date on wireless and progress in electricity.

With one year's subscription to Modern Electrics for a limited time only you may have your choice of the following icon









3 DOUBLE MAGNETIC RE-VERSIBLE ENGINE WITH SPEED CONTACT LEVER 1000 to 2500 revolutions per minute. FREE

SEND \$1.50 TO-DAY in cash, stamps or M. O. and get MODERN ELECTRICS for one year and your choice of the above offers postpaid ABSOLUTELY FREE.

Money refunded immediately if not pleased in every way.

MODERN ELECTRICS 231 Fulton St.,

New York

15c per Copy (Act quickly as our supply of the above is limited) \$1.50 per Year



R'l'y Mail Clerk [\$800 to \$1400]... Custems Positions [\$800 to \$1500]
Postoffice Clerk [\$600 to \$1200]... internal Revenue [\$700 to \$1800]
P. O. Carrier [\$600 to \$1200]... Stenngrapher [\$300 to \$1500] Rural M. Carrier [\$500 to \$900] ... Clerk In the Depts.

[\$900 to \$1800] ... at Washington [\$800 to \$1500] Rookkerper

Address .. Use this before you lose it. Write plainly.

Electricians Wireless Operators Telegraphers



THE United States Navy offers exceptional opportunities to men who have had experience as electricians, radio (wireless) operators or telegraphers.

It offers them permanent employment at pay which is better than that of most electricians on land. And it offers chances for promotion and positions of responsibility which come to few men in civil life.

If you have ambitions to become a first-class electrician or wireless operator; if you have had experience in electrical work or telegraphy; and if you are healthy in body and mind and not over 25 years of age—you will do yourself the best turn you've ever done by investigating the Electrical Branch of the Navy.

Send for full information about pay, hours and promotion. We will send you matter which will inform you truthfully about the pleasant healthy life in the Navy; the companionship of steady, ambitious men; the incentive to rise and to save money. You will find this information interesting. Send today to

Bureau of Navigation, Box 10 Navy Department, Washington, D. C.

UNITED STATES NAVY

A Book of Valuable Ideas for Beautifying the Home



FREE!

We will send you FREE our book "The Proper Treatment for Floors, Woodwork and Furniture" and two samples of Johnson's Wood Dye and Prepared Wax. (This text book of thirty-two pages is very attractive--it contains eighty Illustrations, forty-four of which are in color.)

You will find this book particularly useful if you are contemplating building—if you are interested in beautiful interiors—if you want to secure the most artistic and serviceable finish at least expense. This book is full of valuable information for everyone who is interested in their home. Mail coupon for it today.

With the book we will send you samples of two shades of Johnson's Wood Dye—any shade you select—and a sample of Johnson's Prepared Wax-all FREE.

should not be confused with the ordinary water stains which raise the grain of the wood—or oil stains that do not sink be-neath the surface of the wood or bring out the beauty of its grain or varnish stains, which really are not stains at all but merely surface coatings which produce a cheap painty effect.

No. 126 Light Oak No. 123 Dark Oak No. 125 Mission Oak No. 140 Early English

No. 110 Bog Oak No. 128 Light Mahogany No. 129 Dark Mahogany No. 130 Weathered Oak

Johnson's Wood Dye is a dye in every sense of the wordit penetrates deeply into the wood bringing out its natural beauty without raising the grain. It is made in fifteen beautiful shades as follows:

No. 131 Brown Weathered No. 132 Green Weathered


No. 172 Flemish Oak No. 178 Brown Flemish No. 120 Fumed Oak No. 121 Moss Green No. 122 Forest Green

Half Gallons \$1.60

Johnson's Prepared Wax

a complete finish and polish for all wood flors, woodwork and furniture—including planos. Just the thing for Mission furniture—Johnson's Prepared Wax should be applied with a cloth and rubbed to a polish with a dry cloth. It imparts a velvety protecting finish of great beauty. It can be used successfully over all finishes. Johnson's Artistic Wood Finishes are for sale by all leading drug and paint dealers. If your dealer hasn't them in stock he can easily procure them through his jobber. Fill out the attached coupon for booklet and free samples S. C. JOHNSON & SON Use This Racine, Wis. Free Coupon I accept your offer of Free Booklet Edi-The Wood Finish. of Free Booklet Edi-tion M. E. 6 and two sample bottles of John-son's Wood Dye. Send me shades Nos..... ing Authorities

and one sample can of Johnson's Prepared Wax. Address



VOL. V.

JUNE, 1912

No. 3

The Practical Electrician

A Popular Course in Electricity on the Construction of Electrical Apparatus and Experiments to be Conducted with them

> By PROFESSOR W. WEILER, of the University of Esslingen, (Germany) Translation by H. GERNSBACK

CHAPTER III.

(Continued)

TANGENTGALVANOMETER, READING 1 AMPERE AT 45° DEVIATION.

URN a wooden circle 8.8 in. diameter and 0.315 in. thick, the opening may be 5.9 in. On each side of this ring glue a ring 6.3 in. inside measure and 9.2 in. outside measure. These rings may be cut from thin veneer board. Thus one obtains a groove running around the ring of about 0.197 in. depth, Fig. 106. This ring may of course be turned from a single piece of wood, but this of course







Fig. 107

is somewhat harder to accomplish. In this ring wind five turns No. 15 B. & S. copper wire, double cotton covered, and twist the ends around each other.

Now place the ring on the wooden stand, illustrated in Figs. 106 and 107. Next obtain a box either of wood or

cardboard, about 2.36 in, high and 4.72 in. in diameter. On the bottom of the box glue a cardboard scale divided in 360°; such a scale may be bought ready-made.

One-quarter inch from the top of the box, on the inside, glue a strip of cardboard, which will serve as a rest for the glass circle which should fit the box snugly. This glass circle should have a very small hole in its exact center.

Now magnetize a piece of a sewing needle about one-quarter inch long. In its exact center tie a single cocoon thread, which, in order so as not to slip, should be shellacked or glued to the needle. This cocoon thread is now fed through the hole of the glass disc and attached by means of a drop of sealing wax. To the needle itself is glued a fine glass thread or else a fine piece of straw, which serves as the hand playing over the scale.

The box is now glued on a wooden stand, as shown in Fig. 107, in such a manner, that the plane of the needle is perpendicular to the center of the ring. This is shown by the black line passing through the center of the box in Fig. 107. The distance between the center of the open ring and the center of the box must be 2.2 in. Two binding posts

not shown in the illustration may be fastened to the base. A current of 1 ampere will deviate the needle exactly 45°.

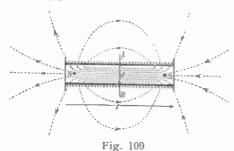
80. MAGNET FIELD. EXPERIMENTS.



Fig. 108

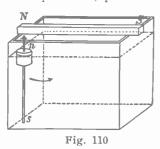
Place a piece of paper or a thin piece of glass over a permanent horseshoe magnet, shown in Fig. 108, and sift fine iron filings over the paper or glass. These filings will arrange them-

selves in certain lines running from one pole to the other; these lines are called the magnetic lines of force, and the entire space which is under the influence of the magnet, is called the magnetic field.



It is usually agreed that the lines of force go from the north to the south pole. This is shown in Fig. 109, which represents the lines of force in a solenoid or magnet; they form closed curves and seek to traverse the shortest path.

This may be demonstrated quite nicely by means of an arrangement of the author, Fig 110. Over the edges of a glass vessel, the shape of which is of no importance, place a strongly mag-



n e t i zed
steel bar.
Th rough
a fairly
large size
cork stick
a steel
k n i tting
n e e d l e,
which latter must
also b e

well magnetized and its north pole

should come quite close to the bar magnet. If now the north pole of the needle is placed directly under the north pole of the bar magnet, the needle will describe a certain curve and will come to rest directly under the south pole of the steel bar. Therefore:

Like directional lines of force repulse each other, unlike directional lines of force attract each other and seek to

permeate each other.

Fig. 111. Take a piece of cardboard or mica or any other good insulating plate, and bore a small hole in the center of same. Through the opening run a copper wire, which passes through the hole at right angles to the plate. If now a powerful current passes through the wire, and if one sifts iron filings on top of the plate, these filings will group themselves in circular lines, as shown in the !!lustration. The plate is slightly tapped by means of the finger, which assists the forming of the lines. It will be bserved that the lines have the wire as a common center. This shows that, from a conductor, traversed by a current, magnetic lines of force are projected, the plane of which is perpendicular to the conductor.

In Fig. 112 is shown a conductor bent into a circle. If a piece of card-board be introduced into this ring, in a horizontal position, and the current be



Fig. 111 Fig. 112 Fig. 11

sent through the conductor, the lines of force will appear again in circular form. All these lines of force run in the same direction and the magnetic field obtained in the ring will be very strong.

The same lines of force could be obtained from a steel magnet, provided that the magnet were in the form of a circular plare, having a thickness equal to that of the wire, and a diameter equal to that of the wire loop.

Referring again to Fig. 109, if we take a wire spiral, i.e. a solenoid, and place same in a glass vessel contain-

ing glycerine, in which fine iron filings are held suspended, and if a strong current is sent through the spiral, the filings will show that the lines of force arrange themselves into a bundle, in which the greatest intensity is inside of the coil opening, and there will be curves outside the solenoid, which are closed upon themselves exactly as shown in Fig. 109.

Fig. 114. Again, if we lay a glass plate on a leg of a norseshoe magnet and place iron filings on same, and, if we place between the poles, a piece of soft iron, it will be seen that the filings group themselves thickly around this iron piece, and, in a greater degree if the iron is soft. The same experiment may be tried with the poles of a bar magnet. The iron becomes magnetic through the absorption of the lines of force, and in such a manner that it becomes oppositely magnetized with re-

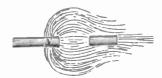


Fig. 114

spect to the neighboring magnetic pole; pole and iron, consequently, attract each other. The magnetic lines of force pass through iron a thousand times more readily than through air. For this reason, the iron filings group themselves more readily around the soft iron. This phenomenon is usually termed "permeability."

Conclusions:

- 1. Magnets and currents send out lines of force.
- 2. Magnets, and current carrying wires, attract iron.
- 3. A magnetic needle, and a solenoid, traversed by a current, place themselves in a north to south direction, i.e. in the magnetic meridian.
- 4. Currents act on each other similarly to magnets.
- 5. A current field and a magnet field stand perpendicular to each other.
- 6. As the earth is magnetic there must of necessity be an electric current flux flowing in the direction from east to west.

7. The cause of the electrical magnet field lines is the constant movement of the electrical energy alongside of the path of the current.

If we have a metal sphere on which there is a quantity of electricity rotating with the velocity of light, or 300,000 kilometers per second, we will have the same magnet field as would be produced by the like quantity of electricity flowing, as a current, around this circle, in one second.

To be continued.

NEW METHOD OF MAKING SOLDERED JOINTS IN WIRES.

A unique method of making soldered splices in electrical conductors has been developed by Messrs. Carl Egnér and



Fig 1

Seth Ljungqvist, of Stockholm, Sweden, whereby, by the use of practically no tools and very little material, satisfactory soldered splices may be made.

The materials used vary slightly with the type of joint to be made, but the method consists in inserting the ends of the two conductors into a specially prepared sleeve and heating with a small torch, or even a match, or, in the "self soldering" type simply firing the combustible compound surrounding the sleeve.

The "self soldering" sleeve is shown in Fig. 1, and consists of: (1) a spirally wrapped sleeve of solder-coated, rosined, copper strip, of oval section, somewhat resembling a McIntyre sleeve; (2) a wrapping of sheet solder over the copper sleeve; (3) a wrapping of sheet alumi-




Fig. 2

num over the solder; (4) a combustible body composed of a material similar to that of a "fusee match"; and (5) an igniting tip of material similar to the head of a safety match.

In making a joint the ends of the wires

are cleaned, smeared with a good soldering paste and inserted in the sleeve, the joint held level, and the tip scraped against the side of a safety match box or a strip of similar material. The tip then

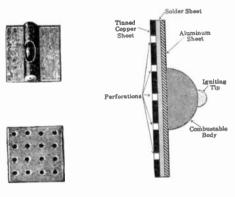



Fig. 3

flares up and ignites the combustible material which develops sufficient heat to cause the solder to flow into all the spaces between the sleeve and the wires, making a very good joint. The sheet aluminum, being a good conductor of heat, evenly distributes the heat from the combustible material, confines the solder to the joint, and protects the joint from the ashes and gases resulting from the combustion. Since solder will not stick to it, it is easily removed after the solder cools, leaving the finished joint ready for insulation. The material composing the combustible portion does not fall off during the firing



process but remains firm. It is easily removed by the fingers.

Fig. 1 shows a "lap joint," Fig. 2, a "but joint," Fig. 3, a soldering plate for joining small stranded conductors, and

Fig. 4, the method of applying the latter. The soldering plate differs from the sleeve in that it is flat, and has a perforated, tinned copper plate instead of the copper strip. It is simply bent around the splice by means of a pair of pliers, the corners bent over to hold it shut, after which it is fired in the ordinary

nary manner.

A solder composed of 63 per cent. tin and 37 per cent. lead is used. The amount of solder and combustible material is so proportioned for each sized joint that there will be just sufficient to complete the splice without waste. It is said that wind, rain, or snow will not put out the combustible material, once it is fired, but it is advisable to protect the joint while the combustion is going on in order to prevent wasting the heat. About fifteen seconds are required for the combustion to take place. The completed joint is, both electrically and mechanically, fully equal to soldered joints made by any other method.

MARCONI PRESS SERVICE PRE-VENTS AT LEAST ONE VES-SEL FROM GETTING THE TITANIC'S DISTRESS CALL.

The wireless operator on the Steamer Ilelig Olav is quoted by a New York evening paper as saying that while he was within easy communicating distance of the Titanic and was nearer than the Carpathia at the time she was trying to summon help, he did not hear her calls for the reason that he was copying "press" from the high power station at Cape Cod. Inasmuch as the Cape Cod station operates on a wave of about 1500 metres it is almost certain that he couldn't have heard the Titanic's call even if she had been close by

by.
This suggests a query: Why, when the Marconi stations at Cape Race or Cape Sable, or Sable Island, first picked up the calls, was the news not telegraphed at once direct to Cape Cod with instructions to stop the "press" and send out the Titanic's distress call? Had this been done, practically every steamer within 1000 miles of Cape Cod would have known of it, and those that were nearest could have gone to her assistance. This could easily have been done as all these offices are connected with land wires.

Transmitting Photographs by Wire

There has been perfected in Paris a method of sending photographs over metallic circuits for long distances, of


which the following is a de-

scription.

Pictures are sent regularly from Paris to Berlin and also to Monte Carlo and the results are so good that such pictures are published in the French illustrated journals and even Paris daily papers are beginning to use them when anything of special interest takes place. At present the line is being worked between Monte Carlo and Paris for the most part, the distance being about 550 miles.

The first method used by Dr. Korn, which was described in our January, 1910, issue has been abandoned for long distance transmission, as the selenium method involves the use of extremely small line currents and, when it comes to long distance transmission the disturbances on the line interfere too much with the work of the apparatus. The new apparatus uses a simple contact point on a prepared copper plate carrying a picture so that there is nothing essentially new except in the details.

One of the engineers at Paris, M. Chatenet, has a laboratory for preparing the copper plates, one of which is illustrated here, which are a special kind of half tone plate made up of light



Sending Apparatus Open.

and heavy parallel lines. The material forming the lines in the finished plate is an insulating substances and the base of the plate is a flexible piece of thin sheet copper. These plates are made entirely by photographic proces-



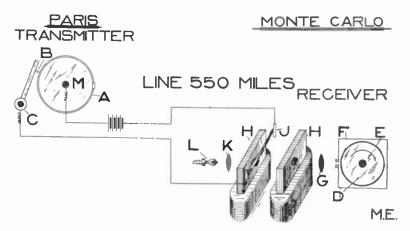
Photograph as received in Paris, by wire, from Monte Carlo.

Sometimes line drawings or sketches are used. The lines or sketches being drawn on the copper sheets with an insulating ink. The use of these prepared metallic photographs working by direct contact is preferred to the use of transparent films and a selenium cell, for the reason that the new method allows the use of heavier line currents which are not much affected by disturbances on the line. For the line a double telephone wire is used without a ground. The laboratory with the instruments is in charge of M. Carazzolo, and when he receives the thin copper half-tone plate or drawing he wraps it upon the cylinder, which resembles a large phonograph cylinder, and adjusts the metal contact point so as to press upon it.

As the cylinder is revolved by a synchronous motor, a similar cylinder

at the other end of the line rotates at exactly the same speed, and receives

electrical impulses come in over the line wire. When the film has been ex-




the transmitted picture. The recording is done entirely by the photographic method, utilizing the action of a small beam of light which passes



Photograph Ready to be put on the Sending Drum.

through the hole in a diaphragm, and strikes the surface of the photographic film which has been wrapped around the recording cylinder. In the path of the beam is a galvanometer shutter by which the light is shut off or allowed to strike the photographic film as the posed the light tight box which contains it is taken to the dark room and the film removed from the cylinder and developed and fixed in the ordinary manner, a negative of the picture transmitted being the result. From this negative, bromide prints are made, which are sent to the photo-engraving rooms, where half-tone cuts are made from the photographs and the latter are used for printing.

In the diagram showing the electrical connections, A, is the special copper half-tone plate, wrapped around the cylinder, N, at the sending end. B, is the contact point, which is moved along as the cylinder revolves by means of the screw shaft, C. At the receiving end, the shutter referred to above consists of a wire, J, stretched between poles of the electro-magnet, II. The line current passes through



Receiving Apparatus Ready to Reproduce a Picture.

the wire, J, and moves same aside from the path of the beam of light and allows it to fall on the photographic film. When no current is flowing through the wire it obstructs the passage of the beam. L, is an incandescent lamp, K, and G, lenses for concentrating the



The Receiving Apparatus Open.

beam of light. D, is the recording cylinder, E, the photographic film, and F, the light tight box containing the film.

THE TELELECTRON.

The telelectron is a new, scientific, electro-therapeutic appliance demonstrating a principle which has been fruitlessly sought after by thousands of previous investigators. By its use, concentration of thought is attained and the cure of disease made certain, purely through electrical means.

The treatment of the human body with electricity is beneficial, but the voltage of the current obtained from medical coils is often too powerful, and the beneficial results are destroyed. It is similar to the fact that a warm-water bag is usually more efficient than a red-hot poker. As it is, the current generated by the telelectron is hardy felt by the patient. Whereas the current from an ordinary medical coil is usually applied to the various parts of the body, the telelectron is placed only on the head by means of a strap.

The apparatus is very simple, consisting of a single dry cell placed in a cylindrical box with a switch of two contacts on top. Connecting cords lead to the head electrode which is equipped with a strap for holding on the head of the patient. A small interrupter is also contained within the battery box, and serves to create the desired current.

The apparatus has claimed the at-

tention of the medical profession, for its uses are broad and the results noteworthy. The manufacturers do not claim that it will cure all sicknesses, as in the case of patent medicines or electric belts, but simply that it will induce sleep in the victims of insomnia, which is in itself a great cure. For run down nerves, the apparatus is of extreme value, and in a



natural way brings forth results which could not be obtained permanently through patent medicines or drugs.

OKLAHOMA STATE WIRELESS ASSOCIATION.

The Oklahoma State Wireless Association has been organized in the city of Muskogee, for the purpose of promoting the art of Wireless Telegraphy among amateurs. This association started with a membership of about five and has already interested seven or eight more in the art.

Meetings are held every Friday night and all amateur operators in the state of Oklahoma are requested to write for membership. The members also answer questions on Wireless from out-of-town amateurs and if any amateur in Oklahoma is having trouble with his apparatus or desires information about wireless he is requested to write the Secretary and his questions will be brought up for discussion at the first meeting. Ralph Jones, Corresponding Secretary, Box 1448, Muskogee, Oklahoma.

500,000 Volt Testing Transformer

In the accompanying illustrations is shown a testing transformer recently completed by the Westinghouse Electric and Manufacturing Co. at East Pittsburgh, for making insulation tests on high tension power transformers and other high tension apparatus. An ingenious arrangement of the interior parts enables the handling of this ex-


M.E.

The Transformer Complete.

tremely high voltage without unduly increasing the amount of insulating material used or the bulk of the apparatus.

Only one high tension terminal is provided, the other end of the high tension winding being grounded inside the case. This arrangement has many advantages inasmuch as most insulation tests are made from one terminal of the apparatus under test to ground. With one end of the winding grounded it is necessary to insulate the terminal for the full voltage of the transformer. If the middle point of the winding were grounded instead of the end, both ends would have to be brought out, each

insulated for half the voltage; but when making insulation tests it would be necessary to insulate the testing



Core and Windings.

transformer, and the apparatus under test, from ground for half the testing voltage.

By the ingenious sub-division of the high tension winding into a large number of small sections and so connecting these sections that the higher the voltage in any section, the further it is away from the core, the amount of insulating material has been kept down to within reasonable limits. The transformer has developed a potential of 600,000 volts without any sign of distress in the windings.

The high tension terminal is of the well known condenser type, made up

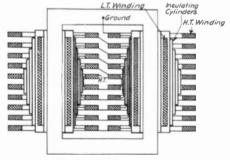


Diagram of Windings.

of alternate layers of paper and tinfoil, so proportioned in length and thickness that the potential gradient along the surface of the terminal from the

The Modern Theory of Electricity

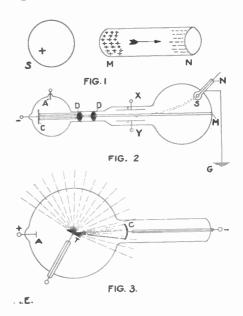
By Karr Parker.

The simple question, "What is Electricity?" has always led to endless wonder and speculation. Many theories have been advanced from time to time which endeavored to account for electrical phenomena by considering electricity as a weightless fluid; an excess of this fluid causing a positive charge and a deficiency, negative, according to the "one fluid" theory of Franklin; or assuming two entirely different fluids, positive and negative, as in the "two fluid" theory. But these theories were at best only speculative and up until 1902 nothing definite was known as to the real nature of electricity.

In recent years, however, experimental work has been done which throws light on the subject and gives definite information as to the true nature of electricity. The modern electrical theory, known as the "electron theory," has been advanced by some of the most prominent men in the scientific world; particularly by Sir J. J. Thompson, of Cambridge University, whose work in this field has excited universal admiration

This theory holds that a certain amount of positive electricity forms the nucleus of every atom; around this postive charge revolves a number of minute negative particles, the electrons, each of which has a mass approximately 1/1700 of that of a hydrogen atom and bears a negative charge of 3.4×10^{-10} electrostatic units. These electrons, the units of negative electricity, are the ultimate constituents of matter and are universal, i. e., precisely alike in all sub-The fundamental assumption of the electron theory is: "The electrical properties of matter can be attributed to the action of discrete particles each bearing an electric charge." In insulators the electrons are held to fixed centers by elastic forces; in a conductor they are free to move, except for the frictional resistance which varies for different conductors. When a metal cylinder, MN, Fig. I, is charged by induction from the sphere, S, the negative electrons stream away to the opposite

end leaving the fixed positive charges, charging the cylinder +, at M, because of a deficiency of electrons, and —, at N because of an excess. Since the electrons are negative, a current passing through a wire from right to left, + to —, is really nothing more or less than a stream of electrons moving in the opposite direction, from left to right. Although the electrons are so minute that they can move with ease through a dense solid, yet their properties, the amount of the charge they bear, their weight, and size are all definitely known.



In this article it is impossible to go into the experimental evidence that confirms this theory, but that such particles as the electrons really exist and have characteristic properties may be seen from the following experiment.

CATHODE RAYS.—If we take a vacuum tube of the form shown in Fig. II, and excite the tube by passing a high tension current through it from the anode, A, to the cathode, C, a steady stream of particles, the electrons, will be projected, from C, at right angles to its face. These particles passing through the diaphragms, D, are concentrated

into a ray and strike the wall of the tube, at M, producing a brilliant yellowish-green phosphorescence. If we hold a magnet near the stream of particles forming the cathode ray, the ray will be deflected, showing that it is composed of particles susceptible to magnetism. If a small mica vane be placed in the path of the ray the impact of the particles will cause it to rotate. If an electric charge be given to the plates, X and Y, the ray will be deflected, as shown, proving by the direction of deflection that the charge of the particle is negative. the ray be deflected so as to pass through the slit. S. and fall upon the conductor, N, it will communicate a negative charge to N. establishing beyond question that the cathode ray is composed of material particles bearing a negative charge and traveling with high velocity. These particles are the same, no matter what gas is contained in the tube and their weight is 1.1×10^{-24} grams.

X RAYS.—The rays given off by radium, and other radio-active substances, are divided into three classes: alpha rays, composed of positive corpuscles; beta rays, composed of the negative electrons; and gamma rays, which are not material particles, but waves or energy pulses in the ether, unaffected by magnetism. X rays belong to the third class. the gamma rays, and are produced by the sudden change of motion of an electron, either a sudden increase or decrease in its speed. Since an electron has an electric charge it possesses an electrostatic field and in consequence the ether around every electron is in a state of strain. In an X ray tube, the cathode ray is focused on a platinum target, T, Fig. III, from which the X rays radiate. Now the sudden expulsion of an electron from a radio-active substance, or the sudden stoppage of one, on the target, T, of an X ray tube, produces a short pulse of energy in this electrostatic field in the ether, this pulse is the The steady succession of impacts of the rapid moving electrons gives rise to these rays, which are ethereal pulses of very short wave length and high penetrative power.

The electron theory is one of the most important additions to scientific knowledge and will undoubtedly throw much light on electrical phenomena in general.

ANENT THE "VALUE" OF THE WIRELESS.

By Felix J. Koch.

A trans-Atlantic traveler tells an interesting anecdote of the wireless and its real positive value which may perhaps open the way to an interesting discussion.

"I was bound for the Coronation last summer," he relates, "and had taken a comparatively slow boat, out of Montreal, calculating to get into Liverpool, and so London, just in time for the fete. and, not be subject to the exorbitant over-charge of London shop-keepers. about which we had read, any longer than necessary. I had my arrangements for the Coronation fixed as perfectly as I could from this side the pond. When, however, we began approaching England, I believed it wouldn't do the least bit of harm to dispatch a Marconigram to our Embassy, letting them know, among other things, that I was coming.

"Anyway, I took the message to the Marconi operator. a clever young chap, and he accepted it for transmission 'as soon as possible.' That was shortly after breakfast. Trying the instruments, or however they do discover those things, he informed me that while we were having most delightful weather all about us, and the day was perfect so far as I could see, up in the ether somewhere, an electric storm was raging, and he could not get my message through.

"Off and on, all that day, with the greatest fidelity, the operator made his attempts with my message, while like the returned shade of Peter Grimm, I stood near, waiting for him to get it through.

To cut a long story short, it was close on to supper time when finally I got word from him that he had managed to catch another ship, who would send it on.


"The crux of the matter is this: We were on comparatively well traveled seas, the route between the mouth of the St. Lawrence and Liverpool is hardly a desolate path of cean, and yet had our ship been in the utmost distress, had we been caught in this catastrophe, or that, the wireless must obviously have been quite useless.

"That is at least the obvious conclusion a layman must draw. It would be interesting to hear an expert's explanations."

Paris Cetter

ELECTRIC COLOR TOP.

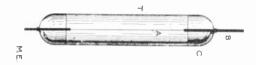
This apparatus, designed by P. Dosne, and made by Poulenc. Paris, consists of a cylindrical box, suitably mounted, and containing a rather elongated electric motor, the shaft of which projects from the box, and is adapted to receive the color discs. The color



discs are adjustable so that any amount of the three primary colors may be combined to match any given color. A graduated circle shows the exact amount of each color used. An apparatus of this sort is very useful in matching or analyzing colors. The motor operates on the lighting current with a resistance in series. At the right is also shown a hand operated machine.

NEW CONDENSER.


This condenser consists of a glass tube, T, in which is a filament, A, con-

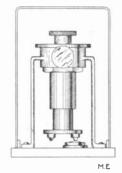


nected to terminals. B, fused into the ends of the tube. The inside of the tube is silvered at C. By flashing the filament by a high voltage the filament is burned out and the particles which composed it are projected against, and deposited upon, the inside surface of the tube. This, together with the silvered ends, forms the inside coating. So far as we can see there is no particular advantage in forming the condenser this way. The entire inside surface might just as easily be silvered.

DETECTOR CRYSTAL TESTER.

In this apparatus, metal points, G, are brought in contact with the crystal which is held in the insulated support, II. The strap, S. carries a rotating piece, A, which is provided with a screw thread to permit its turning around. It is held in any position by the set screw, F. The piece, C, slides up and down, (it has a pin to prevent rotation). It has a spring inside, with a washer in which is a screw, E, worked by the milled head, B. This screw alters the tension of






the spring, and so varies the pressure of the points, G, on the crystal.

HIGH POTENTIAL SPARK GAP.

In the measurement of the extremely high voltages now used for power transmission, it is impracticable to connect a voltmeter directly to the circuit, so recourse must be had to a volt-



meter connected to a step down transformer of known ratio. If the voltage must be measured directly a needle point spark gap must be used. The illustration shows such a gap for very high potentials, connected in series

with a non-inductive resistance to limit the amount of current flowing across the gap when it sparks over. The left hand terminal is adjustable, to vary the length of the gap, and is moved by means of the small crank at the left hand end of the base. This gap was made by the Swiss Oerlikon company.

QUARTZ TUBES FOR MERCURY ARC LAMPS.

A Frenchman by the name of Daguerre, a nephew of the inventer of the original Daguerreotype photographic process, has invented a meth-



od of making the tubes for mercury vapor are lamps from quartz. The process is started by placing the quartz, in small lumps, in an electric furnace, and when it softens, the lumps are taken out and worked thereafter by means of the oxy-hydrogen blowpipe. The material is drawn into rods of small diameter, which are then wound on mandrels of suitable size, in much the same manner as a layer

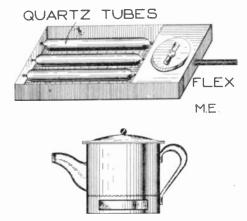


of wire is wound on a magnet core. The resulting coil of quartz rod is then fused together, to form a tube. The process is continuous from the time the pieces are taken out of the electric furnace until the tube is finished. This is necessary on account of the fact that quartz is very brittle and fractures readily if heated suddenly in one spot. By this process odd shaped pieces are readily made that could not be made from a straight quartz tube on account of the difficulty of working it and the liability to fracture when unevenly heated.

One of the illustrations shows a number of odd shaped pieces made by this process while the other shows a water sterilizer, which simply consists of a pipe containing several quartz lamps around which the water to be treated flows. This sterilizer makes use of the excessive amount of ultra violet rays emitted by the quartz arc lamp. It has a capacity of 100,000 litres per hour.

QUARTZ TUBE HEATING UNIT.

The little electric heater shown herewith consists of three quartz tube



incandescent units having the heating wire sealed into exhausted tubes. This arrangement allows the heat to be freely radiated, with little absorption, and, at the same time protects the wire against oxidation. The heater is adapted to slide into a recess in the bottom of the double bottomed kettle, like a drawer in a cabinet, and is provided with a heat regulating switch.

HEATING INCREASES CURRENT OUTPUT OF PRIMARY BATTERIES.

A French inventor, Jules Hagarde, has found that heating a battery to nearly the boiling point greatly in-

creases the current and lessens the polarization. Weak acid, caustic soda, and bi-chromate solutions are all affected alike.

One form that the cell may take is shown in the figure. The jar is of porcelain to stand the heat, and the solution may be any of those mentioned. In the solution are placed two carbon plates, and a cylinder with a funnel shaped top. The bottom of this cylinder is closed by some form of grating that is not attacked by the solution; and the cylinder is then filled with granulated zine, which feeds down into the solution as it is con-

C C

sumed. An arrangement may also be applied that removes the spent solution and replaces it with fresh liquid.

ELECTROYL HOUSEHOLD RANGE.

This is not a gas range, although it looks like one. It is an electric range made by Purcell and Nobbs, London. It doesn't possess any particular advantages over those of American manufacture, but is gotten up in a form which suggests a cooking range rather

than a counter in an electrical supply store, which most American electrical



ranges resemble more than anything else.

ENGLISH—AS SHE IS WRITTEN. By Terrell Love Holliday.

A farmer boy who had a cough Made up his mind his job was tough, So hied him to a well-stocked slough Where he could fish the whole day through.

And listen to the soft wind sough
And sigh and kiss each leaf and bough.
"My work's not done," he said, "although

I think that I have done enough. If dad should kick and cut up rough, Some other way than at the plough I'll find to earn my daily dough."

TAKING CHANCES.

An aviator descended in a field, and said to a rather well-dressed individual: "Here, mind my machine a minute, will you?"

"What?" the well-dressed individual snarled. "Me mind your machine? Why I'm a United States Senator!"

Why, I'm a United States Senator!"
"Well, what of it?" said the aviator.
"I'll trust you."—Argonaut.



A Magazine devoted entirely to the Electrical Arts.

H. GERNSBACK, Editor

O. J. RIDENOUR, Business Manager

Subscription Price: For U. S. and Mexico \$1.50 per year, payable in advance.

New York City and Canada, \$1.85. Foreign Countries, \$2.00 in Gold.

Checks on out of town Banks cannot be accepted unless the usual exchange is added.

SINGLE COPY, 15 CENTS

Forms close the 20th of the month preceding date of publication. Advertising rates on application.

The Editor will be pleased to receive original contributions of timely interest pertaining to the electrical and the afiliated arts. Articles with good drawings and clear photographs especially desired. If accepted, such articles will be paid for on publication, at regular rates.

No manuscripts will be returned unless re turn postage is enclosed.

Address all communications to:

MODERN PUBLISHING CO.

231 Fulton Street, New York, N. Y.

Chicago Office: 1106 Trude Bidg. Parls Office: 12 Boulevard Arago Brussels Office: 23 Rue Henri Maus

Copyright, 1912, by MODERN PUBLISHING COMPANY.

THE MODERN PUBLISHING CO.

H. GERNSBACK - - President and Secretary
O. J. RIDENOUR - - Vice President and Treasurer

Entered as second class matter March 31, 1908, at the New York Post Office, under the Act of Congress of March 3, 1879.

Vol. V.

JUNE

No. 3

S predicted in our last issue the Alexander (and Bourne) bill passed the Senate.

The new bill (S. 6412) passed the Senate on May 7th, and is now fairly well under way to becoming law.

While the present bill must of course first pass Congress, and be signed by the President, there is every reason to believe that neither Congress, nor the President, will prevent the passage of the bill as it stands to-day. In all probability, S. 6412 will be placed upon the Statute books before another year has passed.

Let us now look at the bill, and see how it will affect private stations, that is, the experimenter, and the amateur at large.

We are struck, first, by the seemingly humorous part, that "nothing in this act shall be construed to apply to the transmission and exchange of radiograms or signals between points situated in the same State; provided, that the effect thereof shall not extend beyond the jurisdiction of the said State or interfere with the reception of radiograms or signals from beyond said jurisdiction."

Translated into plain English, this would read somewhat along these lines:

If you live, let us say, in the state of Illinois, and own a wireless outfit, you need not take out a license if you do not wish to do so, provided that your transmitting apparatus is not powerful enough to send your messages across the state border line into any of the adjoining states: Wisconsin, Iowa, Missouri, Kentucky, Indiana or Michigan. Therefore if you live in the central part of Illinois, you can use a fairly powerful sending outfit, while, if you live close to the state border line, you must either use a weak transmitter, or take out a license.

You may, however, erect, and operate, anywhere in the United States, a receiving station, without taking out a license, as long as you don't catch messages coming from another state.

However, let us state right here, that it is our own firm conviction that every amateur will only be too anxious to take out a license as soon as the wireless bill becomes law. For, will his station not have the endorsement of Uncle Sam? Of course it will. The amateur who, in former years, trembled every time somebody said "Government," will hereafter push out his chest and proudly proclaim: "I will have you understand, Sir, that I am licensed by the United States Government, and

that my station is registered in Washington!" That surely commands respect, and the amateur's millennium seems close at hand. Furthermore, every citizen of the United States has the right to be licensed, and there will not be any license fee; all that is necessary will be, to make application to the Secretary of Commerce and Labor, and, if your station conforms to the requirements of Paragraph No. 15 of the act, you will receive your license in short order.

Turning to Paragraph No. 15—the one of importance to the amateur,—we find that he must not use a greater wave length than 200 meters, nor use a greater power than a 1 K.W., input in either his transformer or spark coil,—nor more than ½ K.W. if he is within five nautical miles of a government station.

If, however, he wishes to use a greater wave length, or a greater power, upon proper application, permission to do so will be granted by the Secretary of Commerce and Labor, provided, the applicant shows cause why he should require additional wave length and additional power.

Summing up, the amateur is to be congratulated, as he has received all the consideration he could possibly have asked.—and more. He has all the liberty he wants, and, on top of it, he will be recognized by the Government. He will have a standing which was denied him heretofore. He will no longer be looked upon as a public nuisance, but quite the contrary, he will be treated with the respect that is due him. For does he not pursue the study of the most wonderful and elevating art ever known to man? And, will not the science advance, due to his efforts?

Verily, "Wireless," meaning not alone Wireless Telegraphy or Telephony, but also transmission of energy through space,—during the next few years, will see tremendous progress. Inventions will be made, so staggering, to our present imagination, that we cannot even conceive them. Immense, new, industries will spring up, all supported by the magic "Wireless," and the young man who gets in "on the ground floor" to-day, will surely have a great and brilliant future.

This is not the silly optimism of a romantic brain, it is the expression of cold facts, which must be apparent to anyone who has watched, and studied, the phenomenal progress made during the last fifteen years. in the newest addition to electrical science, for let us not forget that: "There are more things in heaven and earth, than are dreamt of in your philosophy."

Mireless Legislation

SENATE BILL S-6412.

On May 7, 1912, the wireless bill known as S-6412 passed the United States Senate, and on May 8th, was sent to the House of Representatives and referred to the Committee on the Merchant Marine and Fisheries.

This bill is the same as the amended Alexander Wireless Bill, which we printed in our May issue with the following exceptions:

After the word "State," in the ninth line of Sec. 2 add the words "of the United States."

Between the words "said" and "stations" in the sixth line of Sec. 4 add words "private and commercial."

At the end of the first paragraph of Regulations add the words "Every coastal station open to general public service shall at all times be ready to receive messages of such wave lengths as are required by the Berlin Convention."

Under Secrecy of Messages, substitute for the word "cancelled" in the last line of this paragraph "revoked by the Secretary of Commerce and Labor."

Under Penalties omit "as provided in Sec. 1," in the last line of the first paragraph, and "as provided in Sec. 3" in the last line of the second paragraph.

Sec. 10 has been changed to read "That this act shall take effect and be in force on and after ninety days from its passage."

D'Arsonval Currents

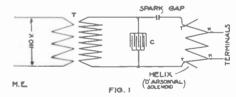
By James H. Doran.

The history of high frequency Currents extends back to 1842, when the experiments of the American scientist. Professor Henry, showed that the discharge of a Leyden jar is oscillatory in nature. In 1859 his experiments were confirmed by Dr. Feddersen by the use of a rapidly revolving mirror. The mathematical calculations of Sir William Thompson, afterwards Lord Kelvin, and those of Maxwell also tended to show that under certain conditions currents of very high frequency and also electric waves could exist. These conclusions were proven in 1888 by Professor Heinrich Hertz in a series of brilliant experiments at Karlsruhe and later in his new laboratory at Bonn. About two years later the aircore transformer or Tesla coil as it is now called, was developed independently by Prof. Elihu Thomson and Nikola Tesla. The practical uses of the high frequency currents and electric waves has rapidly developed due to the efforts of such men as Marconi, DeForest, Fessenden and many others and it is on these principles that we have wireless telegraphy, telephony and recently the developments of multiplex telephony. It is also on this line that the wireless transmission of power is expected. To Dr. Tesla more than any other man we owe the experimental development of high voltage high frequency currents and he has experimented extensively with currents of extreme voltage and frequency.

The fact that electricity of high frequency is not fatal or dangerous in its results was noticed by many experimenters early in its development and currents of very high amperage have been taken through the body of many who have worked in this line. Since the experiments of Prof. d'Arsonval of Paris these currents have been used extensively by doctors all over the world for treatments and at the present time the application of this form of electricity in medicine marks a well defined branch of electro-therapeutics. The voltage most generally used for these purposes varies from 5,000 to about 50,000 and the frequency one million or above. From their application to electro-therapeutics by d'Arsonval they are generally known as d'Arsonval currents. When the voltage goes above about 50,000 they are generally termed Tesla High Frequency Currents or simply high frequency currents, although no fixed voltage has been set for these terms. The amperage is relatively much higher in the d'Arsonval than the other high frequency currents.

The instruments used for the production of this form of electricity is identical with those used in the spark method of wireless telegraphy. The outfits put on the market by electro-medical houses vary in power, usually from ½ to 1 K. W. and transformers are being used more and more to replace the induction coil.

The following experiments give best results when performed by ½ to 3 K. W. instruments and the experiments where the current is taken directly



through the body should be performed only by persons who thoroughly understand the use of their instruments and care should be taken to pass only the high frequency current through the body and never the secondary current of the transformer itself which with large transformers would be very painful and probably fatal. Fig. 1 shows the connections for the instruments. The connections, H. H, may be made by ordinary helix clips and may be varied to obtain the best results; but are the only ones that should be used. The tuning may be accomplished the same as is done when the instruments are used for wire-The helix used may be made of brass, copper or aluminum ribbon or No. 4 or 6 B & S gauge wire. Ten or twelve turns may be used and the helix should be rather small, six to twelve inches in diameter, so as to obtain a high fre-

Tune the apparatus to give the best results and after shutting off the current grasp the terminals in the hand, 34 in.

aluminum rods a foot long are excellent for this, and have the current again turned on, which can hardly be felt if the spark gap in the primary circuit is not opened out too far. It is a good plan to clamp one of the clips to the bottom turn of the helix and first taking the current from only one turn, gradually increase the number and in this way an idea can be gained as to the relative amount of current taken.

While the current is passing through the body bring the ends of the handles held in the hands, together. An intensely hot and noisy spark passes between the ends of the rods and if they touch each other will be lightly welded together. This is an experiment which is always puzzling to the electrician who has never worked with high frequency currents as an ordinary current of that voltage would rather pass through the body than jump even a minute spark

Turn off the current and short circuit the handles with a heavy piece of fuse wire 2 or 3 inches long (a 1 K. W. outfit will easily blow a 15 ampere or even heavier). When the current is turned on the fuse will blow out instantly with almost explosive violence. This experiment is an excellent one to perform when a visitor having a slight knowledge of electricity asks what amperage was taken through the experimenter's body.

Hold a piece of magnesium wire in a pair of pliers, and, grasping the handle of one terminal in the free hand, gradually bring the wire to the other terminal. After a few seconds the wire will catch fire and may be taken away from the terminal and it will continue to burn with a dazzling white light. The spark used to light the wire should not be over an inch long.

Connect a 32 c. p. 220 volt carbon filament lamp in series with the body and first using one or two turns gradually increase the number until the lamp lights up to full candle power. If a little more current is used the lamp is easily burned out, and if given during an entertainment always brings applause, although it is rather expensive for ordinary amusement.

Take a foot or so of about No. 24 copper wire and wind into a small coil by wrapping around a pencil. Connect to the terminals of the helix and when the "juice" is turned on for a few seconds the wire can be made red hot and

if iron wire is used can often be melted. Crumple two or three sheets of tinfoil

in the hand and place in the center of the helix and turn on the current for a minute or two. The ball is made hot by the eddy currents induced in the rum-

pled sheets of tinfoil.

Bend a heavy coil of wire into an inverted U shape and short circuit its ends by the lamp used in one of the experiments above. On making connections with the helix and adjusting the number of turns, the lamp can be brought to incandescence although the resistance of the wire is less than one thousandth of an ohm.

Form a coil of five or more turns of heavy, well insulated, wire and about three or four feet in diameter and connect the ends with the clips, T, T, using the coil of wire in place of the helix. Arrange three people in the center of this in the form of a triangle and have small Geissler tubes held between them. The induced current set up in the closed circuit formed by their bodies is sufficient to light up the tubes.

The experiments in impedance, induction and electro-static action performed by these oscillatory currents are innum-The higher the frequency the better and more numerous the experiments, and it is a good plan to always use a frequency of over 500,000 as then the danger of a painful shock is much less and currents which would ordinarily be fatal can be taken with little discomfort and only a slight warmth and tingling of the wrists.

SUGGESTS TIME SCHEDULE FOR ALL WIRELESS STATIONS.

The Pacific States Wireless Association has sent to its representatives in Congress a resolution protesting against the licensing private wireless stations under the Alexander bill and suggesting instead an arrangement whereby government, commercial and private stations be allowed 40 minutes each in each two hours,—that is, the government stations will take the first 40 minutes, the commercial stations the second 40 minutes and the third period of 40 minutes to be reserved for all private sta-They recommend that wireless clubs throughout the country formulate and send similar resolutions to their own representatives.

Loud Acoustical Reproduction of Wireless Signals

By Stanley E. Hyde.

The tendency of wireless experimenters, at the present time, in regard to receiving apparatus, has been

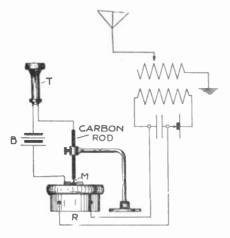


FIG. 1 M.E.

to perfect an appliance whereby the audibility of the incoming signals could be considerably increased. The outcome of these experiments is the production of a telephone relay called the ampliphone.

The most essential parts of this instrument are shown in Fig. 1, where

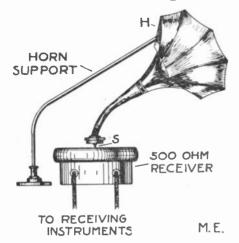


FIG. 2

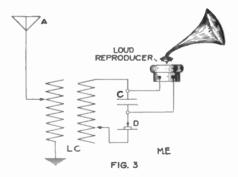
(R) is an ordinary wireless receiver, (M) a microphonic contact and (T) a loud speaking telephone.

loud speaking telephone.

As data on telephone relays is very scarce, the writer constructed the

above apparatus to see how the experiment would work. As the vibrations of the telephone diaphragm are very weak, a sensitive contact must be used in conjunction with it. On, and in the middle of the diaphragm is soldered a small brass container, in which is a small quantity of mercury. This forms one of the elements of the microphone. The other element consists of a carbon rod (C) which is mounted so that it can be lowered until it just touches the pool of mercury. This forms a self-restoring microphone which was used some time ago as a detector.

Ordinarily the movement of the telephone diaphragm is still and the current through the reproducing tele-

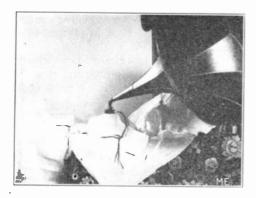


phone is constant and its diaphragm does not disturb the air with sound waves; but as soon as wireless signals pulsate through the receiver (R) its diaphragm vibrates according to the frequency of the received oscillations and lets the current flow through the microphonic contact accordingly. The battery used consists of three dry cells.

This experiment worked to a certain extent but the adjustment of the carbon rod is a very delicate operation and jarring any of the apparatus threw the contacts out of adjustment immediately.

After working in vain for good results the writer tried the following experiment which made it possible to stand twelve feet from the reproducer and plainly hear signals from a 2 kilowatt station 350 miles distant.

The apparatus is a departure from the telephone relay principle and is shown in Fig. 2 and consists of the following, a telephone receiver, phonographic reproducer and a horn. The horn and reproducer were taken from an Edison phonograph. The needle or stylus (S) is mounted with the horn so that it presses gently on the center of the receiver (R), and the motion of the receiver diaphragm is transmitted to the sounding disk of the reproducer, and thence from the horn out into the surrounding air. The tone of the incoming signals can be varied by adjusting the pressure of the needle on the telephone diaphragm; the highest pitches being obtained when the pressure of the stylus is very light.



To obtain the best results a pyron or iron pyrites detector should be used as this form of detector gives a clear pitch and gives a solid tone to the signals.

The arrangement is shown in the photograph. The receiver is a 500 ohm wireless receiver with the usual connecting cord and time.

necting cord and tips.

Such a device could be used in any wireless station to great advantage as the use of head telephones is eliminated and the horn can be turned so that the signals are directed to the operator's ear.

PACIFIC COAST WIRELESS NOTES.

Atmospheric conditions for wireless on this coast seem to have been exceptionally good through the whole winter, leading to several wonderful and, heretofore, impossible records.

The United Wireless station at San Francisco (power 10 k.w.) used a rotary spark gap for several months, and on

one occasion (October 24, 1:30 a. m., Pacific Coast time) was in communication with the Naval Station at Washington, D. C., (NAL). These stations exchanged weather reports, and worked, altogether, over an hour.

On several other occasions the 'Frisco station has cleared ships over 4,000 miles

out at sea.

Amateurs along the coast are making wonderful records this winter, both in sending and receiving. One or two Los Angeles amateurs are working regularly as far north as Cape Blanco, Oregon (NPF), while a regular service between amateurs is maintained between Seattle, Wash., Portland, Oregon; Walla Walla, Washington, and San Francisco, Calif.

The average amateur of this coast with a fair sized aerial does not consider picking up Kahuka Head, Hawaiian Islands (HU) as extraordinary, and at least one amateur in San Francisco has copied a 5 k.w ship station 3,000 miles out. Another leading San Francisco amateur occasionally picks up Key West, Florida, (NAR), but of course, this is possible only with a very large aerial.

The Navy, however, is doing wireless work on this coast which is even far in advance of that already mentioned.

The new 300 foot towers and the latest design of Telefunken 500 cycle transmitting set are bringing marvelous results at Mare Island Navy Yard. Regular work is carried on by this station with Sitka, Alaska; Key West, Florida; and Colon, Panama. Several stations on the Atlantic coast have copied Mare Island, among which are Washington, D. C., and Norfolk, Va.

The Telefunken system is also used at Puget Sound Navy Yard, Bremerton. Wash.; Table Bluff, Calif., and Point Loma, Calif. The latter has just been installed and great results are expected from it.

During the recent visit of the Pacific Coast Division of the Fleet to Honolulu, the two cruisers "South Dakota" (NSX) and "California" (NCZ) were in communication each night with Mare Island. Both of these ships have only 3 k.w. outfits, and such regular and efficient work with them is considered a notable feat.

Contributed by

Simple Experiments in Chemistry.—Air

By Philip Edelman.

Air is a mixture of gases. It has weight, one cubic foot weighing 1.28 Without calculation it will be readily seen that the total weight of the atmosphere runs into the billions of tons. As a result of this immense weight, every square inch of the earth is subjected to a pressure of about 15 pounds. The pressure of 15 pounds to a square inch is taken as a standard unit called an "atmosphere." weight of the air is the force which causes water to be lifted in pumps and through siphons.

The chief ingredients of the air are nitrogen and oxygen, and for ordinary purposes, it may be said to contain 78 parts of nitrogen to 21 parts of oxygen. Other gases present are, carbon dioxide, argon, helium, and water vapor. Hydrogen, hydrogen-peroxide, ammonia and nitrogen compounds, dust, and germs, are also likely to be present. The exact composition of the air varies slightly with the locality. Thus air in Chicago naturally contains more dust, ammonia, sulphur compounds, and acids than the air in the

country, while the air over the ocean

contains an appreciable quantity of

The chemical activity of the atmosphere is employed in countless manners, not the least of which are the support of life, combination with coal and other materials in combustion, purification, etc. The oxygen which it contains is the active agent and the nitrogen merely serves to dilute the oxygen. In this manner the activity of the oxygen is subdued and made useful.

The atmosphere always contains some water vapor on account of the continual evaporation of water from the lakes, rivers, and other bodies. Warm air contains more water vapor than cold air and the variations in the quantity, from day to day, play an important part in the comfort of human beings. Stuffy air, in poorly ventilated rooms, is caused by the presence of too much water vapor. To prove that water is present in the air experimentally it is only necessary to expose a small quantity of Calcium Chloride to the air. It soon absorbs the water

vapor and deliquesces.

The air receives carbon dioxide from the respiration of animals, from the combustion of coal, wood and similar materials, and from the decay of plants and similar matter. The proportion of this gas in the air may vary from 4 to 30 parts in 10,000, according to conditions. Its presence is proved experimentally by exposing a solution of lime water to the air. The gas unites with the lime in the solution and forms calcium carbonate which is insoluble. A crust of the carbonate forms upon standing. If the air is forced through the solution the lime water merely turns milky. This is a delicate test for carbon dioxide.

Lime water is prepared by slaking a little lime and dissolving it in water. The solution should be filtered before using and the solution which is not to be used immediately should be kept in

a tightly stoppered bottle.

Air can be be liquefied by subjecting it to extreme cold and pressure, as can most of its components. The great practical uses which were promised when liquid air was first obtained do not appear to have materialized and it is little more than a laboratory and lec-

ture curiosity as yet.

Perhaps the most important component of the air is nitrogen. It constitutes about four-fifths of the air. It is a colorless gas and is an inert element. It is lighter than air, has neither taste nor odor, is practically insoluble in water, and will not sustain life or support combustion. Nitrogen is a very necessary constituent of plant and animal matter. It is one component of ammonia and nitric acid and their related compounds.

Human beings and other animals obtain the required nitrogen from meat, fish, wheat, and similar foods. Human beings do not assimilate the nitrogen in the air which they breathe but only combined nitrogen such as is present

in food matter.

Plants receive their nitrogen from the soil. They receive the combined nitrogen only, usually in the form of nitrates.* Since nitrogen in the combined state is continually taken from the soil some means must be adopted for replenishing the supply or it will soon become exhausted. The use of fertilizers, which are nothing more nor less than mixtures containing nitrogen compounds, is often resorted to. Certain nitrogenous matter is often allowed to decay upon the soil to accomplish the desired result.

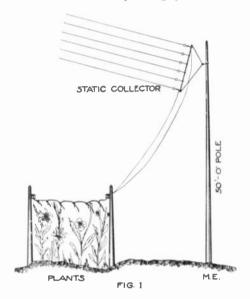
The problem of supplying the soil with nitrogen is becoming one of great importance and it deserves particular mention because electricity is counted on to do the work in the future, when other means are exhausted. Successful experiments have already been carried on and the results seem to indicate that the methods proposed are entirely feasible.

It has been known for some time that electric sparks will bring about the combination of nitrogen with oxygen and hydrogen to form nitric acid and ammonia. Rain which falls during an electrical storm has been found to contain compounds of these sub-Great processes for making stances. artificial nitrogen fertilizers are already in commercial use in Norway where electrical power is cheap. Currents of air are passed through great arcs and the desired change is thus brought about. Since the only part of the process which actually costs anything is the electrical energy, the process must certainly be profitable. The arcs are many feet in length and are maintained by strong air currents.

By other methods the electrical energy is applied directly to the plants at the spot. A system of wires is brought over the plants and a high voltage discharge of low or high frequency is passed from it to the plants. There are many variations of the system just outlined. The latter method is said to increase the growth from 50 to 100 per cent. A Minnesota man tried the method shown in Fig. 1 recently. The garden treated was very small but he claims that the treated area showed a greater output than the non-treated part. As is readily seen the energy in this case was obtained from the atmosphere and is very cheap. While it is doubtful if the method would be practical over large areas, it would be worth trying as an experiment.

The matter of nitrogen and the soil has been emphasized in this hurried account because it is of great importance. The readers would doubtless find it instructive and profitable to try similar experiments on a small scale.

Amateurs who operate powerful wireless transmission sets have probably noticed the collection of a whitish material on the spark gaps of their



sets. The material may even short circuit the gap. This merely illustrates the manner in which an electrical discharge may form nitrogen compounds.

Copyright 1912 by Philip Edelman.

WATERBURY WIRELESS ASSO-CIATION.

The Waterbury Wireless Association was organized March 18, 1912. Our aim is to help amateurs in this vicinity to build up their sets and to become better operators. We would like to hear from other wireless associations. Address all communications to 11. M. Rogers, Jr., 26 Linden Street, Waterbury, Conn.

GREATER BOSTON WIRELESS ASSOCIATION.

All amateurs wishing to join this association are requested to write to C. R. Eldredge, 41 Lawrence Street, Wakefield. Mass. We want to make the association a success. Help us.

^{*}Certain climbing plants receive nitrogen directly from the air.

The Underwriters Rules for Wireless Installations

Now that the country is pretty well covered by wireless stations, either government, commercial or private, it is well to call attention at the present time to the requirements of the National Board of Fire Underwriters for the installation of wireless equipment, including aerial and ground connections.

We reprint below the sections from the National Electric Code which cover wireless installations, and call our readers' attention to the fact that these requirements should be complied with in every instance in order to avoid difficulty with their insurance companies.

It is well to bear in mind that should a fire occur in a building in which a wireless station had been installed, and the installation had not been approved by the underwriters, there would almost certainly be difficulty in adjusting the losses, if indeed the insurance company did not refuse to make any payment whatever.

86. WIRELESS TELEGRAPH APPA-RATUS.

In setting up Wireless Telegraph apparatus (so-called) all wiring within the building must conform to the Rules and Requirements of the National Electrical Code for the class of work installed and the following additional specifications:—

- a. Aerial conductors to be permanently and effectively grounded at all times when station is not in operation by a conductor not smaller than No. 4 B. & S. gage copper wire, run in a direct line as possible to water pipe at a point on the street side of all connections to said water pipe within the premises, or to some other equally satisfactory earth connection.
- b. Aerial conductors when grounded as above specified must be effectually cut off from all apparatus within the building.
- c. Or the aerial to be permanently connected at all times to earth in the manner specified above, through a short-gap lightning arrester; said arrester to have a gap of not over 015 inch between brass or copper plates not less than 2½ inches in length parallel to the gap and 1½ inches the other way with a thickness of not less than one-eighth inch mounted upon non-combustible, non-absorptive, insulating material of such dimensions as to give ample strength. Other approved arresters of equally low resistance and equally substantial construction may be used.

ly substantial construction may be used.

d. In cases where the aerial is grounded as specified in paragraph 1, the switch employed to join the aerial to the ground con-

nection shall not be smaller than a standard 100 ampere knife switch.

e. Where supply is obtained direct from the street service the circuit must be installed in approved metal conduits or armored cable. In order to protect the supply system from high potential surges, there must be inserted in circuit either a transformer having a ratio which will have a potential on the secondary leads not to exceed 550 volts, or two condensers in series across the line, the connection between said condensers to be permanently and effectually grounded. These condensers should have capacity of not less than one-half m.f.

In addition to these rules of the National Board, in a good many cities there is a local department of the city government, whose approval it is also necessary to secure. It is advisable to look up their rules also and if they differ from the National Board requirements they should also be complied with.

NEW ELECTRICAL FACTS ABOUT TUNGSTEN AND MOLYBDENUM.

By Dr. Leonard Keene Hirshberg, A. B., M. D. (Johns Hopkins).

It seems but yesterday that many metallic elements were considered brittle. Only a year or two ago, the physical-chemists who would have dared to say that tungsten and molybdenum could be obtained in ductile or in a non-brittle condition, would have been riddled with contempt. Tungsten, as the filament, and molybdenum as the support, in the incandescent lamp, were known to every newsboy.

Scarcely more than a year ago, chemists began to seriously predict that malleable and ductile tungsten would soon be in general use. This prophecy is now fulfilled on a large scale, for in England and the United States, finely drawn tungsten wire, is now being manufactured in commercial quantities.

Diamond wire apertures in very small dies, permit the making of ductile tungsten, fine enough for the highest candlepower lamps.

A tungsten or molybdenum electric furnace, is now having extensive use. It is of course cheaper, and much superior to the platinum-wound electric furnace. Diamonds may be made in the tungsten electric furnace, and higher temperatures may be obtained, than are obtainable in the platinum furnace.

Tungsten and molybdenum are just beginning to play important roles in the manufacture of contact-making instruments. Having a high melting point, which prevents them fusing together, and a heat conductivity twice that of platinum, they are rapidly replacing the latter, which is apt to become overheated.

Tungsten is now replacing silver in the relay contacts of voltage regulators, replacing iridium in similar contact regulators, and governors. It is reducing the use of expensive platinum in railroad signal relays, telephone jacks, in automobile engines, stationary ignition work, spare coil contacts, magneto-circuit breakers, etc.

The troublesome obstacle of obtaining good heat conducting contact between tungsten and molybdenum on one side and iron or brass on the other, here been eversome

has been overcome.

Until recently, Crooke's tubes, and the other X-ray paraphernalia used by scientific and practical physicians, were made with platinum connections. The target or anti-cathode upon which the rays are bombarded, will henceforth be made of tungsten or molybdenum.

Electrons, those electrically charged particles that shoot with high velocity parallel to the vacuum tube's surface, leave the concave cathode and converge upon a platinum disk at the focusing point of the electrons. When they meet this obstruction, their velocity is lowered, and the denser the target, the greater is this slowing. And the more rapid is this lowering of velocity, the more penetrating are the X-rays sent out.

In most X-rays work, as high as six kilowatts are used to excite the Crooke's tube. At the point where the electrons butt the target, the greater quantity of electro-energy is changed into heat. This at the focus, is great enough to melt the platinum disks, so that the latter has always been placed safely beyond the focus. This also spreads the electrons over a larger sur-

face.

Since the X-rays picture is a shadowgraph, and since the Roentgen or X-rays arise at the target of platinum, the less the focus and the wider the rays, the more ill-defined will the resulting picture be. Hence our Roentgen rays have been limited in scope and development because of the platinum. Even cooling devices and platinum alloys have failed to solve the problem of good definition for X-ray pictures.

Platinum melts at 1755 degrees, but tungsten does not melt until 3000 degrees are reached. Consequently the Roentgen rays of the future will be sent out from tungsten disks placed exactly at the focus of the bombarding electrons. More energy will be available, more heat will flow rapidly from the focus point of indestructible tungsten to the surrounding metal, and the most wonderfully defined X-rays photographs will soon be made in every doctor's office.

When all is said and done, it will soon be evident that the tungsten age is about to dawn upon us.

THE NAVY DEPARTMENT'S WIRELESS PLANS.

The Bureau of Steam Engineers of the Navy Department, of which Rear Admiral Hutch I. Cone is chief, and which has charge of all wireless engineering, construction, maintenance and repair for the Navy, plans to erect, as soon as funds permit, six new highpower wireless stations, and a mediumpower station on the Island of Porto Rico.

It is probable that these high-power stations will be placed: 1—In the Canal Zone; 2—In California; 3—At the Pearl Harbor Naval Station; 4—At Tutuila, Samoa; 5—At Guam; 6—In the Island of Luzon, Philippines.

It is planned that all these stations shall be within defenses, in view of the fact that their importance to naval operations would invite attack: and it is proposed that they shall be of the type of the high-power station now building outside of Washington, known as the Arlington station.

The Washington correspondent of the Electrical Review and Western Electrician has obtained from the Bureau of Steam Engineering these and other de-

tails of the Navy's plans in wireless matters. It is stated at the bureau that during the coming summer a new mediumpower station, for which funds are available, is to be established on Unalga Island, near Unalaska, and near the entrance to Bering Sea, to connect all Alaskan stations for day work, and for the benefit of all vessels crossing the North Pacific or entering the Bering Sea. This station will be expected to communicate with stations in the State of Washington by day in favorable circumstances, regularly at night, and to talk with Honolulu and Japanese stations occasionally at night.

The Department's wireless staff is constantly experimenting and improving at the forty-tour naval stations now in op-

eration.

The following is a schedule of improvements now being made at the stations:

Substituting 500-cycle for 60-cycle transmitters.

Increasing heights of masts and towers supporting aerials.

Substituting steel towers for wooden masts in the tropics.

Substituting flat-top aerials for um-

Duplicating power units to avoid probability of a complete breakdown of any station.

Placing oil engines in fireproof build-

ings.

Extension of the time signal service and extension of all available land lines to each station.

Furnishing two or three receivers to be used in connection with "listening-in" devices.

The Department's wireless staff is engaged upon numerous unsolved wireless problems, believing as it does that experimenters are still on the threshold of discovery. In order to show the trend of thought in the Department, the following list of Navy wireless needs is set down.

An amplifone, preferably one which is selective in itself.

A light, portable wireless set, of about 500 cycles, quenched-gap, capable of giving two amperes in a suitable aerial, to operate on 110 or 125 volts direct-current, using a commutator interrupter.

Same, to run on 10 to 20 volts, current to be supplied by portable storage

battery.

A light aeroplane set.

A 500-cycle hand-generator set.

A small, inexpensive set, power supplied by oil or gasoline engine, to give out a certain signal on a certain pitch at definite intervals, say, once a minute, during fog.

Distant-control, quick-starting arrangement for kerosene and gasoline engines.

Wireless direction finder made in the United States.

Transmitter which will send in one direction only.

Receiver which will receive from one direction only.

Sensitive detector which will retain its sensitiveness indefinitely and which can not be knocked out of adjustment by gun fire and can stand nearby heavy sending and static.

Wireless set which can be made to send either one of a number of pure musical notes at will, with a quick change feature, for experiment in the search for standard calling tunes.

Wireless telephone good for 12 miles over sea between modern battleships.

Secret sending device; i. e., one whose signals can be picked up only by a special type of receiver or are intelligible only to the initiated.

Means of radiating energy for longrange wireless communication without the necessity for high towers.

The Navy Department is also trying to find an American manufacturer or company who can deliver efficient modern wireless sets, 500-cycle, quenched gap, sizes 1, 2, 5 and 10 kilowatts, within six months, and one who can furnish 50 and 100-kilowatt sets within six months.

THE ELECTRIC ST. LOUIS WIRE-LESS CLUB.

This club was recently organized with about eleven members; and the following officers were elected: Henry Dahm, President, Ralph Voepel, Vice-President; Robert Stevens, Treasurer; Alois G. Neuwirth, 2008 Allen Avenue, Secretary.

Any amateur wishing to apply for membership, must send a list of his instruments together with his application to the Secretary.

Applicants for membership must live in the vicinity of St. Louis, Mo.



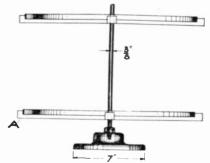
This department has been started with the idea to encourage the experimenter to bring out new ideas. Every reader is welcome to contribute to this department, and new ideas will be welcomed by the Editors. WHEN SENDING IN CONTRIBUTIONS IT IS NECESSARY THAT ONLY ONE SIDE OF THE SHEET IS USED. SKETCH MUST INVARIABLY BE ON A SEPARATE SHEET NOT IN THE TEXT. The description must be as short as possible. Good sketches are not required, as our art department will work out rough sketches submitted by contributors. IT IS THEREFORE NOT NECESSARY FOR CONTRIBUTORS TO SPEND MUCH TIME IN SKETCHING VARIOUS IDEAS. When sending contributions enclose return postage if manuscript is to be returned if not used. ALL CONTRIBUTIONS APPEARING IN THIS DEPARTMENT ARE PAID FOR ON PUBLICATION.

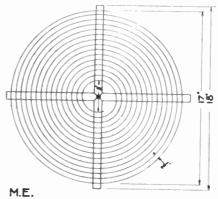
FIRST PRIZE-TWO DOLLARS.

AN IDEAL OSCILLATION TRANSFORMER.

An oscillation transformer made as per sketch certainly has advantages over the "squirrel cage" type. In most cases the mutual inductance of that type is rarely adjustable. Not only that, but it is rather difficult to reach every point on the winding without considerable "fuss-In the flat type of helix, every inch of both windings is easily accessible and the mutual inductance is variable within the widest limits. A and A are 4 pieces of hardwood 34 x 34 x 18 inches, finished, sand-papered and heavily varnished, lapped together at the center so as to be flush. A 3/8 inch hole is bored through each cross thus formed directly in the center. The slots for the ribbon may be either cut by a fine band saw before the crosses are assembled or may be cut afterwards by means of a small hack saw. Each slot is 1-16 by 3/8 inch deep. The slots are spaced 1/2 inch apart. On starting to lay off the slots from the centre lay off each one, around the cross 1/8 inch farther out from the centre than the preceding slot, in this way the 1/2 inch pitch will be obtained upon completing the circle. It is hardly practical to start the slots any nearer the centre of the circle than about three inches, that is, have the inside diameter of the winding approximately three inches, and the outside approximately 17 inches. After the slots are cut to the required depth the ribbon may be put in position and driven down with a wooden mallet. If the slots have

not been cut too wide the ribbon will readily retain its place after once putting it in position. Attention must be paid to see that the ribbon is formed in a true circle between the arms, that is, have each convolution well rounding between the arms.





The base is simply a piece of hard-wood turned to a pleasing shape, with a diameter of about 7 inches. A 3/8 inch hole is bored through the center of base and counter bored on the bottom for a 3/8 inch nut. The 3/8 inch brass rod is

inserted into the base and the lower, or primary winding of the helix placed in position and the nut tightened up. The secondary winding may then be slipped

into place on the rod above.

The woodwork may be finished in any color but the writer would suggest that all parts be finished in black shellac in imitation of hard rubber. By shellacking all over and rubbing out with fine sand paper, and then again shellacking, a very fine imitation of hard rubber may If made according to be obtained. sketch and finished in black, it certainly makes a piece of apparatus of which you may be proud.

Contributed by

MOORE STUART.

SECOND PRIZE ONE DOLLAR.

NEW TYPE OF VARIABLE CONDENSER.

Here is an easily made variable con-

It consists of a cylinder, A, fixed on a shaft, B, and arranged so that it can be made to rotate. A semi-cylindrical piece of sheet aluminum, C, is screwed to the cylinder, A, in a depression in the latter so that both surfaces lie flush. This is clearly shown in Fig. 2.

Over the cylinder, A, is glued a thin sheet of insulating material, G.

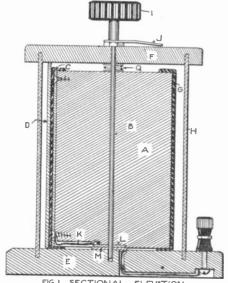


FIG. 1. SECTIONAL ELEVATION

this instance it was paraffined paper, but a coating of shellac, asphaltum, mica, etc., would be just as good.

The seam, if it is made of paper or mica, is not over the metal plate.

Over this cylinder is made to bear another semi-cylindrical aluminum plate, D. This has four ears (two at the top and two at the bottom),




FIG.2 CROSS SECTION

projecting, and bent over four corresponding pieces of spring-brass wire. These wires are inserted in holes made in the base, E, and the cap, F, and are so bent that the plate, D, is made to bear upon the cylinder, A, with a light pressure.

The base, E, and cap, F, are turned out of hardwood, to the shape shown, with grooves to admit the covering cylinder, H. This is made of aluminum, but it might as well be made of a sheet of black fibre, the seam being a lap joint. The reason a metal case was chosen was because it is more durable than fibre. It should have a tight fit in the grooves, as it is the only thing holding the base and cap together.

A large knob, I, is screwed on the shaft, B. and, beneath it, an aluminum index, J, is clamped with a hexagon mut.

The connections to the bindingposts are made as follows:

A wire, K, is caught under one of the screws holding the plate, C, to the cylinder, A. This wire is passed through a groove in the cylinder, as shown, to a washer, L, to which it is soldered. This washer makes contact with another washer, M, to which a wire is soldered. This wire is passed through a groove underneath the base to one of the binding posts. The other binding post is connected to one of

the ears of the stationary plate, D, by a wire, running through another

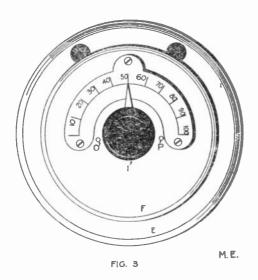
groove underneath the base.

Mention was made above of the cylinder, H, being of metal. The reader may have, at first thought, believed that this was not good, inasmuch as a short-circuit could accidentally be made. If the drawings are carefully observed, however, it will be seen that contact *might* be made between it and the plate, D, but a contact with the plate, C, is absolutely impossible.

A scale, H, for the index, J, to indicate the comparative capacity is made from a sheet of German silver and screwed to the cap, F. In my case the numbers and lines were etched upon it

as follows:

It was covered with a thin coating of paraffin wax, and the characters scratched on it, so as to leave the surface of the German silver bare at those points. Then it was dipped in a bath of dilute nitric acid and left there for a while. When taken out it was washed in water and then dipped in boiling water to melt off the wax. The engraved surface was then paintasphaltum with over and when the latter had dried, it was washed off with a rag wet with gasoline. The varnish in the grooves made by the engraving remained, so that a neat and attractive, as well as durable,




scale was the result. It will be noticed that German silver was used, instead of aluminum. This is because

aluminum cannot be etched easily, as nitric acid has no effect upon it.

Two pins, O and P, are inserted in the cap, F, at the points shown, to prevent the knob from being turned more than 180 degrees.

As the condenser may be operated at any angle, a small spring, Q, was inserted between two washers at the



place shown, to keep the washers, L and M, in contact.

From the description above, it would not seem that a condenser of this type could have a high capacity in a small space, as there are only about twenty-four square inches of active surface with a cylinder three and one-quarter inches in diameter and four and three-quarters inches long, the size which I adopted.

However, it must be borne in mind that the two plates, C and D, may be very close to each other, by making G very thin. In my case it is only 0.001 in. thick, resulting in a capacity of about 0.02 mfd.! The total space occupied by the condenser is seven and one-quarter inches by six inches by six inches.

The results were so gratifying that a smaller one was made, having a capacity of 0.005 mfd., and occupying a space of less than three and three-quarter inches by three inches by three inches (Fig. 4)! This also shows a different form of case.

Although not absolutely necessary, I found it to greatly increase the efficiency of the condenser if all the sharp edges of the plates, etc., were rounded with a file.

Contributed by

P. MERTZ.

Note.—The case should not be made of metal for the reason that if a short circuit occurs between the case not only batteries, but also magnetos, small dynamos, and the like.

Contributed by

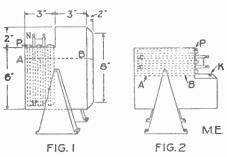
P. MERTZ.

A NEW BICHROMATE BAT-TERY.

The following diagrams illustrate a very efficient as well as economical battery for operating induction coils, miniature lamps, locomotives, motors and other devices requiring an ener-

getic current.

Referring to Fig. 1, we note dimensions there given. The box shaped affair is made entirely of wood, thoroughly soaked in paraffine, and is held tightly together with brass screws. The elements or plates (carbon and zinc) are spaced about 1/4-inch apart, and may be two amalgamated sticks of zinc, with rubber rings as separators at the lower end of each, and the carbons taken from old dry batteries. These are assembled, sealed in, and connected as shown in diagram, with binding posts, N and P. The battery is now mounted upon two supports and held firmly in place by two screws, binding the supports against the sides of the battery, in order that it may be



held at any desired angle. A one-half inch hole is bored at K, into which a tight fitting cork is inserted after battery is charged. For charging pour in three ounces of Bichroniate of Potassium, six ounces of Sal-Ammoniac, then fill up with water and allow to dissolve. If a weak solution of Sulphuric Acid be used in place of the Sal-Ammoniac, we get a more energetic current, but the life of both the zinc and the solution will be greatly shortened.

Fig. 1, shows the level of the solution, A-B, and the relative position of the Zinc and Carbon while in use. In Fig. 2, their position is also shown

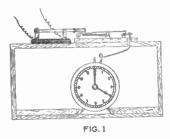
while at rest. (Note that both Zinc and Carbon swing clear of the solution). It is obvious that any degree of current may be had by simply tilting the battery, thereby immersing the whole or any part of the plates. In this way lamps may be dimmed, speed of a motor regulated and other unique results accomplished without the use of a rheostat.

Contributed by

S. K. C.

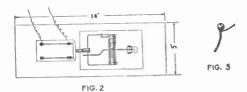
AN AUTOMATIC TIME SWITCH.

Here is a scheme which I have used successfully in turning off lights at night, automatically, at any desired time. The materials necessary are: alarm clock, a single throw knife switch, a throw rat



M.E

trap, a piece of jack chain six or seven inches long, and a box, (I found one 14 inches long, 10 inches high, and 5 inches deep to be a very good size). The diagram, (Fig. 1), shows the princple upon which it works, and if carefully constructed, will give good results. Place the box on its side, facing yourself, and, on the upper left hand corner, near the edge of the top screw the switch on the box, with the handle of same facing to the right. Next place the trap in position so that when the lever of the trap flies up it will open the switch, as in Fig. 2. When the right position is found screw the trap



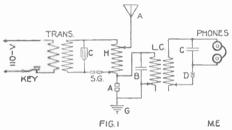
down firmly. Bore a hole, about onehalf inch in diameter, directly under the trigger of the trap, Fig. 2. The bell is next taken off the clock and the clock is placed in the center of the box below the switch and trap. Two blocks are sawed, as in Fig. 1, and are placed as in Fig. 1 so that the clock will be held firmly in position, by the legs of same sliding into the slot. The jack chain is next fastened to the trigger of the rat trap and drawn through the hole bored in trap and box and when the right length is found, open one of the links of the chain and place it around the tapper. It would be well to solder this near the top of the tapper as shown in Fig. 3. The switch is now ready for use. It should be screwed to the walls to give best results.

Contributed by

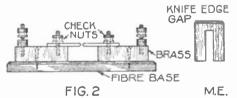
CLIFFORD W. VICK.

BREAK-IN SYSTEM WITHOUT KEY ATTACHMENTS.

In most of the so-called "break-in systems" that are in use at the present time an extra attachment is fixed to the sending key to short circuit the detector so that it will not be thrown out of adjustment.



The connections shown below are provided to overcome the necessity of having this key contact and they work very satisfactorily on a half kilowatt outfit and will probably work the same with larger outfits. In the diagram, at A, is inserted a knife edge spark gap which can be made of sheet copper as shown in Fig. 2. This gap is merely an anchor gap inserted between the helix and the ground and it is set very close so that the current will pass into the ground direct. The in-



ductance from the tuner will make enough resistance so that practically no energy will flow through the receiving instruments and destroy the detector adjustment. The length of the gap can be regulated by inserting a piece of paper and closing the electrodes till they are separated by the thickness of the paper.

If the leads from the gap, A, to the receiving instruments are very long a

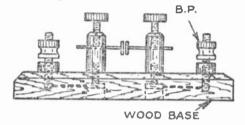


FIG. 3 M.E.

second gap should be put across the leads as shown at B, Fig. 3, so that the accumulated energy that is taken from the aerial leads will spark across the auxiliary gap. This one can be much smaller than the first one as the current that will flow through it will be very small. It can be made by screwing two binding posts into a piece of wood and using the heads of small nails for the gap.

When the gaps are adjusted all you have to do is send and receive without stopping to throw an aerial switch.

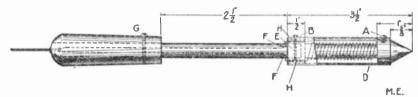
This serves to protect the station from lightning during storms.

STANLEY E. HYDE.

om lightning during stori Contributed by

AN ELECTRIC SOLDERING IRON

If the directions given below are carried out properly you will find this tool to be the most useful in your shop. File one end of a 5%-inch round copper rod 31/2 inches long to a point like that of an ordinary soldering iron back to 5% of an inch. Next file, or turn out in a lathe, to a depth of 3-16 of an inch, a groove, D, for the heating element. Tap each end for an 8-32 screw at A and B, the one at B to a depth of 9-16 of an inch. Drill a hole 3/8 x 3/8 at E for the handle. Now obtain a brass tube 3/8-inch outside diameter, and 4 inches long. This is held, in the hole, E, by the screw, B. Get a hard wood handle and drill a 3/8-inch hole from end to end fitting this on the tube and fastening it with an 8-32 machine screw at G. Now get some flat heating wire and wind in the groove, D, first insulating the copper with mica, and using mica between the



layers of wire. Enough wire should be wound on so that when the current is turned on the wire gets a cherry red. The right amount of wire can easily be found by testing. Grooves should be filed, at H H, for the terminals, and holes bored in the tube directly under the grooves, at F F; then the terminals can be brought through the grooves and tubes in beads. After the wire is wound on, fit a brass tube 5/8 of an inch inside diameter and 23/4 inches long over the copper, drilling holes for the screws, A and B. Care must be taken not to get the wire too hot, otherwise it would burn out easily. The iron is ready to use in 20 or 30 seconds after the current is turned on.

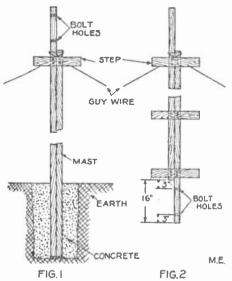
Contributed by

G. A. HIGBEE.

AN INEXPENSIVE MAST.

The construction of this pole is very simple and the expense is small.

The holes for the foundation and the guy posts are one foot in diameter and



four feet deep. The guy posts are four inches square and eight feet long. They, and the mast are set in concrete as in Fig. 1.

The first section of the tower is made

up of two pieces of two by four, one, sixteen feet long and the other fourteen feet, eight inches long. These pieces are nailed together with the bottom ends even, thus forming a four by four timber. In the end overlapping, are then bored two holes, one half inch diameter in the places shown in Fig. 2. After this has been done, the guy wires, which are long enough to reach to the posts, are put on as in Fig. 1, and 2. This wire is No. 12 or 14 galvanized iron

Then beginning six feet from the bottom nail on steps every twenty inches. These steps are two and one half inches wide and sixteen inches long.

This section is then set in the concrete and the guy wires tightened. This makes this section ready to be climbed up to put on the next section, as soon as the concrete has hardened.

All the rest of the sections are like Fig. 2. This is the way it is made: Take two, two by fours, ten feet long and nail them together with their ends slipped past each other sixteen inches. Fig. 2 shows this in detail. The holes for the bolts are bored as in the other section, care being taken to have them accurately placed, or the holes won't Then fix the guy wires as in match. Fig. 2 and on the other section. After this is done the steps are put on. The section is carried up and bolted on, then guyed, and it is ready for the next section. In this way the pole may be built as high as desired.

Contributed by

WALKER M. JAGOE.

CAT WHISKER DETECTOR.

I enclose diagram of a wireless detector which I wish to enter in your prize contest. It is easily made and will give good service. Almost any kind of mineral may be used. Following are dimensions and directions for making:

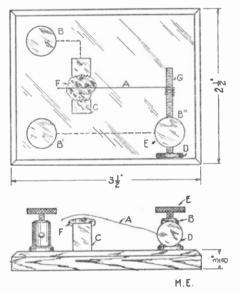
Base is of hard wood, three and onehalf inches by two and one-half inches by three-eighths inch.

First procure three large binding

posts. In one of these tap a hole for the screw, G.

In a piece of brass, three-eighths inch wide and about two inches long, drill a hole in center for fastening to base, bend to shape shown, and file the edges like a saw, to hold crystal. Fasten binding posts and brass clip in positions as shown.

Thread a brass rod about one inch long, so as to fit the hole previously tapped. To one end of this, fasten a small rubber knob. Screw the rod into the binding post. To the other end of the rod solder a fine silver, or silver-plated, wire, so as to be in line with center of crystal holder. Connect one post to the clip and the other to the wire holder.



A, is the silver wire; B, B', B" are binding posts; C, is crystal holder; F, is crystal; E, is a lock screw on wire holder; D, is rubber knob; and G, the threaded rod.

Pressure of contact is adjusted by means of rubber knob and screw.

Contributed by

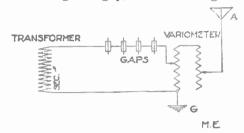
EARL ZANDER.

METHOD OF GROOVING PLATES FOR QUENCHED SPARK GAPS.

I have read with interest your article on the "Quenched Spark System," by C. A. Le Quesne, Jr.

In constructing this gap, I used circular plates of copper, three-sixteenths inch in thickness, with a groove on one side of each, one-quarter inch wide and one-eighth inch deep.

This groove was so placed that, in assembling the gap, the inner edge of



the mica ring coincided with the middle of the groove, thus protecting the edge of the mica from being burned

by the spark.

As I had no lathe, with which to groove the plates, I gave each plate a thin layer of paraffine on the side to be grooved. Then with a pair of dividers I marked the "ring" where the groove was to be, and removed the paraffine from this ring. I then pur strong nitric acid on this bare ring, and in a short time each plate was grooved as neatly as could be desired. The paraffine, which was put on the plate to confine the action of the acid to the ring, or space to be grooved, should be thoroughly removed.

I used mica rings 0.135 inch in thickness. Also retained all principal dimensions of the gap described in the February issue of *Modern Electrics*.

When carefully adjusted, this gap gives twenty per cent. higher radiation than when the ordinary spark gap is used.

I use a small variable sending condenser and a variometer in connection with this gap, as shown in the hook-up herewith.

Contributed by

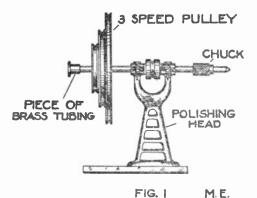
G. S. CORPE.

Note.—When using grooved flat plates instead of the built-up plates, specified in the article mentioned, mica rings 0.01 inch thick should be used. It is important that the distance the spark has to jump in each gap does not exceed 0.01 inch.

C. A. L., Jr.

A HOME-MADE, MOTOR-DRIV-EN LATHE.

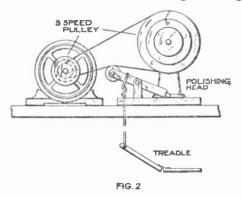
I have recently made a very inexpensive and serviceable lathe, details of which are shown on the enclosed sketches.



7.5.

A polishing head, such as used by jewelers, may be obtained for about \$1.50, having on one end of the shaft a chuck. If it does not have a chuck, a drill chuck should be fitted.

On the other end of the shaft, mount a three-speed pulley—the largest being



9 inches, the intermediate one 7 inches and the smallest 5 inches in diameter. These pulleys may be easily made by

sawing out of pine, roughly to shape, and then truing up by being held against a rapidly revolving emery wheel. The sharp edge of the emery wheel will soon cut a "V" groove around the periphery for the belt. Details are shown in Fig. 1.

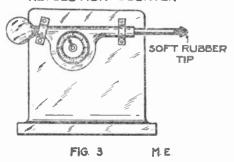
For driving the lathe, I have used a one-eighth H.P. induction motor. Aside from its inherent simplicity, the induction motor runs at practically constant speed, whether loaded or not. If overloaded, it simply

stops. With a series wound motor, the speed is entirely dependent upon the

load and voltage. If the load is suddenly thrown off, the motor will speed up. My induction motor runs at 1,750 RPM.

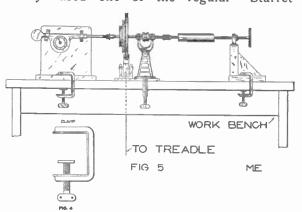
In Fig. 2 is shown the polishing head, mounted on a piece of board, together with the motor, and a footoperated belt tightener, or idler. It will be noted that when the treadle is fully depressed, the belt is slackened and the end of the lever comes up against the largest pulley, acting as a brake. By releasing the treadle, the gum band pulls the idler pulley

REVOLUTION COUNTER



against the belt, tightening it, and starting the lathe. This arrangement will be found especially valuable for coil winding. The lathe can be stopped instantly, and started without any jerk.

Fig. 3 shows a very useful kink I have used in winding transformer coils. Counting the turns is impossible, with a motor-driven lathe—at least, it is exceedingly difficult, and the likelihood of error is great. I have used one of the regular "Starret"



speed or revolution counters, mounted as shown.

In Fig. 1 it will be noted that there is a small brass ferrule, or piece of tubing on the end of the shaft, into which the soft rubber tip of the speed indicator is placed. Of course, if the end of the shaft has a cup center, the The number ferrule is unnecessary. of revolutions may be read at any time, direct from the dial. I have found this a great help.

Instead of making a lathe bed, I mounted the polishing head, revolution counter, and lathe center on small pieces of board, which were then clamped in position along the edge of my work bench, as shown. These cast iron clamps may be purchased for five cents apiece, and will be found very convenient for other purposes as well.

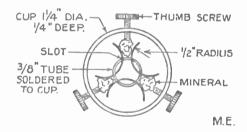
For a belt I used a piece of very heavy cord, which receives a dressing of beeswax, occasionally.

Contributed by

WESLEY G. PAULSON.

MINERAL HOLDER.

Enclosed please find sketch of a mineral holder for a perikon detector. Although the space for the mineral seems small, it is enlarged by the spreading of



the curved brass pieces, and, as a matter of fact, the "Zincite" usually comes in small pieces.

Contributed by

H. W. THOMPSON.

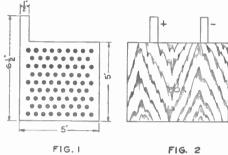
HOW TO MAKE AN 8 A. H. STOR-AGE CELL.

The materials required are: 1 sq. foot of 1/16-inch sheet lead; some 3/8inch wood; some red lead; some yellow lead or litharge (both procurable at a paint store); some chemically pure sulphuric acid; and some tar.

From the wood make a box 1x6x6 inches, coat the inside and outside thoroughly with the tar, which should be put into a can and melted and applied with a brush.

Now take the lead and cut it as shown in Fig. 1. Make three pieces. When these have been made, get a piece of soft wood a little larger than one plate. Lay a plate on this wood, then, with a nail set and a hammer. punch it full of holes as shown (Fig.

When all of the plates have been punched, take an old crockery cup,



put in some red lead, and mix with it a twenty per cent. solution of sulphuric Mix well with a glass rod, being careful not to get it too thin. When it is about the consistency of sticky mud, plaster one of the plates with it. Be liberal, but do not put it on too thick. Do the same with the yellow lead and the other two plates. Before the plates are put into the box, two pieces of wood should be put in the bottom to keep the plates from being short circuited by pieces of filling dropping off the plates.

The plates are separated by pieces of wood taken from an old peach basket. The plates are now ready to be put together. Lay a separator on the table, then lay a negative or yellow plate, then a separator, then the red or positive plate with its lug at the opposite side, then a separator, and last a yellow plate and a separator. Bind all together by heavy rubber bands. Put plates in box, and just cover with 20 per cent. solution of sulphuric acid. Make a cover of cardboard or thin wood with holes in the top for lugs and a vent to come through. Solder the two negative lugs together. Drill a hole in each lug for a binding post. This cell gives two volts and one ampere for about eight hours. Finished cell looks like (Fig. 2).

Contributed by

E. H. BRADLEY.

A WIRELESS OUTFIT FOR A DOLLAR.

Recently I finished constructing a wireless outfit, with which, while it cost me only one dollar to make, I am able to send and receive to the extent of over a quarter of a mile. My idea in building it was to see just how cheaply an outfit could be built.

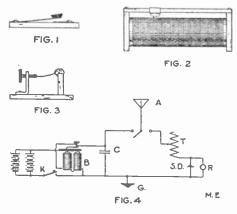
The materials I bought are as follows,

together with the prices:

together with the prices.	
1 Phone	\$0.35
1 Buzzer	0.35
1/4 Lb. No. 24 bare copper wire	0.10
1/3 Lb. No. 14 bare aluminum wire	0.20

Total\$1.00
The rest of the material I found lying around the house and was merely scrap.

The sending battery consists of (12)



twelve dry cells connected in multipleseries (two rows of six cells in series). These batteries I got for nothing at different garages in the city, being considered no longer fit for use; but I found I could get quite a respectable current from them when a large number was used.

The key is made of strips of brass, (or other metals may be used) 1-32 inch by ½ inch. Figure 1 shows the key. The condenser is made of a 4 x 5 inch photograph plate with a sheet of tin foil 3 x 4 inches on each side and having a lug ½ inch wide extending out from the glass. Wrap the condenser with some thick brown paper and glue or bind it. The lugs should be wrapped around two (2) pieces of copper wire about six (6) inches long, and soldered or bound tightly with thread.

For the receiving set you will need a small tuner made as shown in Figure 2.

The No. 24 bare copper wire is wound on with a thread between the turns. The design for the detector is shown in Figure 3. The contact on the silicon is made by a fine silver, gold or copper wire, but I find silver is the best.

The set is wired up on a baseboard as

shown in Figure 4.

The aluminum wire was used in making the aerial.

Contributed by

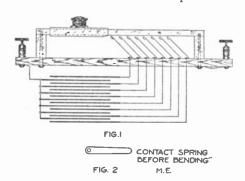
LANCE BOYD.

A SEMIVARIABLE CONDENSER.

The following described variable condenser, which is built in sections, is very useful when one of the rotary, or plate type, cannot be obtained; or it may be used as an auxiliary. The condenser is of paraffined paper and tin foil, built in sections of whatever capacity is desired, and the method of construction is shown in sketch.

Procure a piece of one-quarter inch rod, seven inches long. Also a piece of five-sixteenths inch (outside) tubing, three inches long, to fit the rod. Tap the rod at both ends for an eight-thirty-two screw. Also procure two brass pillars, one-half inch high, five-eighths inch thick, with holes for an eight-thirty-two screw, an electrose knob, and some thin sheet brass.

Cut up the sheet brass into pieces and bore holes in them, as shown in Fig. 2. Cut as many as there are sections of the condenser. Then, assemble on the condenser case, or receiving cabinet, as shown in Fig. 1. Bend the brass contacts into the shape shown



and fasten to the wood with small screws, connecting a section of the condenser to each one. Bend them up until each one nearly touches the one-quarter inch rod. Now, when the five-sixteenths inch tube slides over the rod it

should touch all contacts. By pushing back and forth the number of sections, and hence the capacity, may be varied. The one-quarter inch rod is fastened to the board by eight-thirtytwo screws from below, through the pillar, or by wood screws passing down from the top. A flat-headed eight-thirtytwo screw is soldered to the tube and the electrose knob placed on it.

If one side of each section be one sheet of tinfoil, having ten square inches of surface, and using paraffined linen paper, the capacity of each will be approximately .0001 mfd. If desired a pointer or hand from a clock may be fastened under the electrose knob, and a scale made, showing the

capacity in circuit.

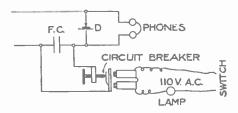
This condenser may be used wherever a variable condenser, or a fixed condenser of several capacities, is needed. It may be shunted across one of the rotary or slide plate type. Rough adjustment for capacity is made on this while finer adjustment is obtained by the plate type condenser. Sharp tuning is thus made possible.

Contributed by

HENRY L. DAHM.

SIMPLE POULSEN TICKER.

The present is a diagram of a Poulsen Ticker, which, I think, will be of interest to some amateurs. It is not necessary to have a telegraph relay, as shown in the February issue, in the Experimental Department. The fact that a relay was required



M.E.

would prevent some from attempting

to construct the ticker.

Instead of a relay I used a buzzer. Disconnect the magnets from the contact points and connect them as in the relay. Now connect to the contact points just as you would connect the relay contacts. You now have a

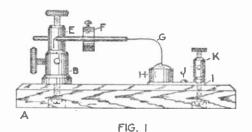
ticker that is just as good as the one constructed from the relay, and it costs very much less.

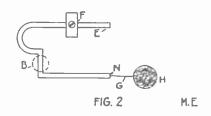
Contributed by

JAS. LEROY HODGES.

BALANCED DETECTOR STAND.

A is the base 5x2 inches; B is a double binding post, with top set screw removed; C is hole where lead wire goes in; D is hole in binding post for the balance rod, and the rod should fit easily in the hole, or the hole may be drilled to fit one-eighth inch rod; E





is balance rod (one-eighth inch copper). The part, N, in Fig. 2 should be made first and put through the hole in B and then bent as shown. F is a counter weight and should be onehalf inch in diameter and one-quarter inch thick with one-eighth inch hole in center to slip over balance rod E, and should have a small set screw, M. A small hole should be drilled in rod. E, at N, to receive the No. 30 steel or phosphor bronze wire, G, which should be bent as shown in Fig. 1, and be three-quarters inch from the end of balance rod to the point where it bends down to the mineral. Cup, H, should be not less than one-half inch in diameter, and should be soldered to plate, I, and drilled to receive small screw, J, and binding post, K, as in

Contributed by

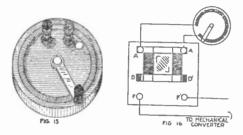
M. E. ARMSTRONG.

Simple Experiments in Alternating Currents

(Continued.)

By P. Mertz.

9. While the induction motor as explained in §8* is very simple and therefore adapted to many uses, it cannot start well under load. If the



amount of current flowing in the field winding be lowered for starting, the torque (twisting power) is greatly reduced. On account of this, the wound induction motor is often used.

To experiment with this you will need the use of a starter. This is nothing more nor less than an ordinary rheostat; in Fig. 15 is shown a type that can be bought more cheaply than could be conveniently made, and is perfectly adapted for this experiment. You should connect it with the rotary converter (§1)† and mechanical converter as shown in Fig. 16. You will notice that when the motor is wired in this way the resistance of the starter controls the amount of current flowing through the armature coils, and therefore the speed of the motor.

However, it does not decrease the torque. From this you will see that simply by turning the starter lever the speed can be adjusted, the torque remaining constant, so that the motor can be started under load. Some motor designers go even farther than this, by placing the whole starting arrangement on the shaft, next to the armature, and controlled by centrifugal force, so that the motor will be self-starting. This feature, however, complicates the construction very much, so that it is used only on large motors.

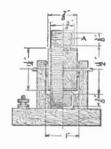
10. Another type of induction motor used to some extent is known as the

* See p. 156 May Issue. † See p. 153 May Issue. creeping field motor. This motor cannot, like the preceding ones, be made by using the rotary converter (§1)†, but must be specially constructed. It is shown in Fig. 17.

It consists of a circular core, A, which can be made of a number of thin sheet iron laminations of the required size. It can also be made by winding a ribbon of thin, soft iron or a length of soft iron wire around a wooden mandrel. The field winding consists of two layers of No. 24 S.C.C. wire wound as shown in Fig. 18. The first layer is represented by the inner circle, and the winding should be reversed at every 90 degrees. The second layer is wound in the same way as the first, but the starting point should be 45 degrees away from that of the latter.

The armature simply consists of a wooden cylinder over which are wound a few layers of thin, soft iron ribbon or soft iron wire. A tin box may be used instead, if it is of the same dimensions. A piece of steel wire passes through it, serving as shaft. standards, base, and other minor things should be constructed and the connections made to the binding-posts. For running this motor you will also This is similar to need a choke-coil. the field of the motor, except that only one layer of wire is wound and it is not reversed at every 90 degrees. You





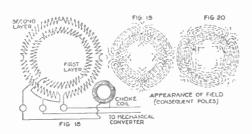
should then connect all the apparatus together as in Fig. 18.

To understand the working of this motor we will have to first study the operation of the field. You will notice that the choke-coil is connected in series with the inner winding. The re-

sult is that at every alternation the outer winding will be first energized, the choke coil holding back the magnetization of the inner winding till about the middle of the alternation. Let us now study the aspect of the field when the outer winding is being energized. It will be something like that shown in Fig. 19; when like poles are arranged together they are known as consequent poles. Now at the next instant the whole field will move 45 degrees, as shown in Fig. 20. At the next alternation of current it will move another 45 degrees, and will again be like Fig. 19, except that the poles will be of opposite polarity. In this manner the whole field will keep creeping steadily around the core.

Now iron, you will remember, has magnetic inertia (hysteresis), that is, it will resist to some extent any change of magnetic polarity, so that the armature, always being attracted to the same pole, will keep following the field.

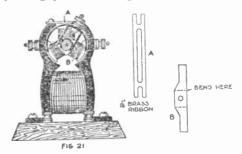
This motor runs much more smoothly than the ordinary induction motor, and will be spoken of again under two-phase currents.



11. Still another type of induction motor in use at the present time is known as the repulsion motor. To experiment with this you will need to restore the three-pole armature to the toy motor from which the rotary converter (§1) was made. The brushes should be removed, and in their place, a piece of brass ribbon cut as at A, Fig. 21, and bent into a semi-circle, should be fastened at its ends. other piece of brass ribbon, B, should be cut, and bent as shown by the dotted lines, the space between these lines being nearly equal to the diameter of the commutator. This piece, B, should then be fastened to the piece, A, by a battery binding-post, as depicted in the illustration. It will be seen by this that the piece, B, can be clamped at any angle with respect to the field

poles. The field coils should then be connected to the mechanical converter.

The principle of operation of this type of motor is quite simple. Instead of the current having to flow through all the coils as in the ordinary induction motor (§8), it flows only through those so situated as to have the maximum number of magnetic lines of force passing through them, together with the highest pulling power. That is, the coils whose axes are parallel to the lines of force can cut a large number of lines of force, but they have little pulling power, being on the dead cen-



ter. On the other hand, those whose axes are perpendicular to the lines of force, have the maximum pulling power, but few lines of force can thread Therefore only those whose axes make approximately 45 degrees with the lines of force should be included in the circuit. The two pole armature cannot be used with this motor because it will be seen that the same two poles will always be in the circuit, and no advantage will be gained. The above system utilizes a great amount of current that would otherwise be wasted in passing through coils in useless and inefficient positions.

The result of this is that the efficiency of this type of motor is very high, although its construction is somewhat more complicated than that of the ordinary induction motor.

(To be continued.)

THE LEXINGTON WIRELESS CLUB.

This is a club for boys and we take members between the ages of 10 and 15, and they must be interested in the art.

Please communicate with the president, John F. Schlichting, 254 Sumner Avenue, Brooklyn, N. Y.; Secretary, Edward Goetz; Chief Operators, Frank Wilson and John H. Schlichting.

The Wireless Screech

OUR MOTTO

THE ETHER HEAVY DOWNPOUR OF WAYES EXPECIED

No. 0.01+

IUNE

Price 5 Sparks

The Wireless Screech

A noisy noisemaker, echoing truthful as well as near-truthful noises in a foolish, noisy valley, called the noisy world at large.

FIPS, The Big & Original Noise.

FIPS. Echo at large.

F-I-P-S, Cheef Editor in Chief.

Subscription Price on Planet & elsewhere 1.50 Bones, payable on the installment plan. Pink trading stamps given.

Single Copy, 5 slow oscillations.

Double Copy, 5 damped oscillations.

The Editor will be pleased to receive original brainstorms and aboriginal nightmares as well as subconscious daymares.

Illustrated brainstorms with good X-Ray photographs especially desired. If accepted, the Editor will send you a bill before publishing the MS.

No manuscript will be returned unless patented in U. S. and possessions.

Address all communications to Fips, Incorporated, U. S. and everywhere.

Copyleft 1991, by F. P. Co.

Idiotorial



The Editor is Pickled to Death over the outcome of our voting contest. The replies came in by the barrelful and the Post - office could hardly handle

Our Editor. the immense traffic. 596594 readers like Fips, 5965941/2 others would like to catch him on an open lot. (The "14" happens to be a 1/2-brother | hanced at least 51 per cent. to one of our readers.) Nothing succeeds like popularity.

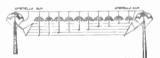
The Editor urges our readers to read every word of the "Wireless Screech Association of America"; every reader should belong to this illustrious league, as it fathers and mothers only the highest standards of human endurance

The Editor cannot but feel proud of his great achievement of bringing about this condition on our little planet and unless someoue gets his goat, he will surely keep up the fine work.

Expearimental Department FIRST PRIZE: TWO YEARS IN SING-SING.

SIMPLE UMBRELLA AERIAL.

Having tried a great many aerials, such as the loop aerial, flat top aerial, and others, but finding that all of them do not work well in the rain, on account of the inevitable leakage caused thereby, I set about to construct an umbrella aerial, of which I had read so much. Altho I have never seen such an aerial I constructed one after my own plans



Umbrella Aerial

and specifications and I can only say that it beats positively anything I have ever seen or heard.

My father being in the umbrella business, I had no trouble in securing twelve large umbrel-Between two masts stretched a regular 5-wire aerlal and on top of each mast I mounted a big umbrella. Between the top of the two umbrellas I stretched a light aluminum wire and on this I attached the ten umbrellas as shown. The handles of all the umbrellas were attached to the aerial proper as shown in illustration. This is for the purpose of keeping the umbrellas from flying away and also to steady the aerial.

No matter how much it rains, my umbrella aerial keeps nice and dry and thus my sending as well as receiving radius is en-

Contributed by

K. NOWSITALL.

The Grattle

This department has startled to answer questions submitted by those having a rattled forecastle. Ask anything you like. We have an answer ready for any fool, on all topics. The more you ask the better we like it. Our sole purpose on this planet is to answer questions, especially those originating from 'gazooks" with brainstorms and those "garunts" with a leak in the cylinder.

Don't send any money when asking information. We don't need it. We work for love and fame.

RECEIVING DISTANCE

(B1269%.) Jonathan Slickguy, Tomahawk, L. I., shricks:

My aerial is composed of 14 strands of 14-stranded, stranding cable. The aerial stands on the strand. I have eighteen loose couplers, close coupled together, except two of the loose couplers, which being close loose couplers, are of course loose coupled by means of a loose coupled loose coupler. Each loose coupler is close coupled to a detector of my own design, except the two close loose couplers, which are close coupled to the two detectors, also of my own individual design.

I have an eighteen pole, triple throw switch, which close couples the loose couplers or else loose couples the close couplers, except the two loose close couplers, which are loose coupled ordinarily but close coupled extra ordinarily. I use a 75-Ohm receiver. What is my receiving range?

A. While we do not generally make it a practice of indulging in higher mathematics, it would appear that in order to thoroughly circumscribe the ordinary methods of the procedure from the standpoint of modern ethics, contrary to the necessary disturbing secondary effects which perforce underlie such problems as these, it cannot be denied that, bearing the aforementioned facts in mind it should be possible to analyze with mathematical exactitude the resulting polarization plane with respect to the rising node of the vernal equinox, also of course bearing in mind, that in order to come to a satisfactory as well as bi-

WIRELESS SCREECH

ological conclusion, it should be remembered, contrary to adopted adaptations, that the negatively charged ions from the positively (+) charged meridian would in noway be directly affected by the equatorial parallax in the horizontal plane of the prevailing atom, but that it must be clear even to the casual layman that the distance will be inversely proportional to the cube of the longitudinal aberration of the angular retrogression superimposed directly upon the nehular hypothesis, ad ipso factum.

A QUESTION.

(C96591/4%.) Reggy Vanderpuysterboom, Lala, La., lisps:

O. What is the foolishest | since you don't know, here goes: question you have ever been asked?

A. Yours.

200 METERS WAVELENGTH. (D400191/2%.) S. W. Itch, Point, Tex., bowls:

I am an amateur and want to know my rights. I have a 13 K.W. Transformer, a 15 K.W. spark gap and a 16 K.W. aerial. How can I prevent this outfit from sending out over 200 meters wave length, which, so I am told, is all we amateurs will be allowed to use shortly?

A. Why my dear Mr. Itch! You amaze us. You might as well ask us if your grandmother had any children!! However,

Strike a circle of 200 meters radius with your aerial in the exact center. On this circle erect 200 poles, 200 meters high. Then stretch 200 wires from one pole to the other, all around the circle. When all the wires are stretched attach between every two poles two hundred wire gieves.

Now when you send messages, the wire sieves, 200 meters away from the aerial, will pass only waves 200 meters long; the longer waves will simply drop down on the ground, where they can be collected and used over again or else they may be used as fer-

The Wireless Screech Association of America

DIRECTORS:

Prof. Spif Marseroni, P.S.; N.B.; T.O.; R.S.V.P., of the Etherial University of Canaljo, Planet Mars.

The Right Hon. Sipf Cocodyplosaurus, B.C.; C.O.D.; H.M.S., I.e., of the Parthenon of Athens.

Prof. Ipfs Francisco del Cervantes Beaucoupdeschmierkaesheimer, R.R.; N.Y.C.&H.R.; B.&O.; S.P.; U.P.; K.T.C., of the Wireless Observatory of the Bastille, Paris.

H. R. H. Mohammed Ulysses Socrates Fips, M.S.S.; e.g.; A.M.; P.M.; N.N.W.; S.S.E.; A.T.&S.F.; S. W.; P.R.R.; A.D.+, Editor of the Wireless Screech, U. S. A.

The Wireless Screech Association of America has been founded with the sole object in view of spreading the wireless disease in these United States.

The illustrious directors who organized the new association have observed with the greatest regret that the wireless amateurs of America do not screech loud enough—they do not make enough propaganda—they do not advertise themselves sufficiently. Butting in in other people's messages or "jamming" the ether is not the best way to advertise Wireless in America. There are other methods of informing the public at large that there is a great federation of Wireless Screechers on this continent, and it is mainly for this reason that the great association has been founded. regret that the wireless amateurs founded.

One method of exciting interest, is, of course, through the daily press. While quite a few wireless screechers have had their pletures and their stations in the local papers, there is no reason in the world why every paper from Portland, Me., to Portland, Ore., should not have some news of an amateur station each and every day. The amateurs should cultivate the friendship of the reporters. These poor fellows are only too glad to get some "dope" for their paper, especially in the summertime. They usually "swallow" everything eagerly and the less they understand about wireless the pictures and their stations in the

drop a few casnal words about your having received last night at 11.55 P. M. a strange lot of unreadable signals in a strange, never-heard-of pitch, and you will read next morning at breakfast in the "Bungville Hurrah" something like this:

GETS MESSAGES FROM MARS. AMATEUR HAS CAUGHT THEM.

"Down at 69 Clinton street, "Down at 69 Clinton street, "Ted Tinkersome, the young "Edison of our city and wireless "amateur, when visited last night "in answer to an urgent call, "gave an uncanny demonstration.
"The young 'etherslinger' clapmed a pair of odd-looking rescivers on the reporter's ears and after manipulating a few "strange levers, switches and "ceivers on the reporter's ears "and after manipulating a few "strange levers, switches and "knobs, the most extraordinary "signals were heard, extending over a period of 12½ minutes. "After a few minutes our reporter became so unnerved listenting to the uncanny message, "that he sank down on his knees "overawed; he became so befudded in his brain that he started "to pray: "Now I lay me down "to sleep —"." And so on for columns and col-

better their story will be. Just | bang out a wireless shingle, and if displayed conspicuously everybody who passes will know that a wireless amateur lives there. We give an illustration of such a shingle or sign. We might even call it a wireless crest. Of course the owner may make it to suit himself, but the crest shown covers the subject fairly



This Month's Supplement

This month we present as a supplement, instead of a photogravure, a working drawing for an oscillation transformer of the flat spiral type. It is capable of handling any transmitting

set up to 1 kw.

A word concerning inductances of the flat spiral type. This type of sending inductance has not found favor generally with amateurs in the past, principally, because they did not realize its advantages over the cumbersome helix. It is of the type used today by the Telefunken Company in connection with their singing spark sets, the carrying power of which is well known, and it will be used, more and more, as people come to realize its advantages over inductances of other types.

This oscillation transformer has been designed for use on a wave length of 200 meters or less. As mentioned elsewhere in this issue, a bill has passed the United States Senate, which is practically the same as the Alexander Bill, which we printed in full in our last issue. This bill, which will

probably pass the House of Representatives before the close of the present session, limits the wave length of private stations to 200 meters; and as this oscillation transformer is intended to be used mainly by amateurs and experimenters, it has been designed to conform to this wave length and has been purposely made small on that account, though longer wave lengths than this may be obtained under certain conditions.

Either coil contains sufficient inductance to permit the use of either a rotary or a quenched spark gap and obtain a pleasing musical tone to the spark. The limits for the spark frequencies when using a rotary or a quenched spark gap using all of one coil in the condenser circuit are as follows: ¼ kw, 650 sparks per second; ½ kw, 1290 sparks per second; 1 kw, 2670 sparks per second.

The new wireless regulations specify the use of a pure wave, also that it be sharply tuned. This is the apparatus that will give it to you, so get busy

boys, and build one.

A NEW POULSEN WIRELESS STATION.

Much active work is being done by the Federal Telegraph Company, who operate the Poulsen System of Wireless Telegraphy. They are making notable progress in the building of many new stations in various parts of the United States, in accordance with their plan of establishing wireless telegraphic communication on a commercial basis from one end of the continent to the other.

They have just purchased an elevenacre tract of land in Oregon. It is situated in Jackson County, in the southwestern part of the State, about one-half mile east of the town of Centralpoint, on

the Southern Pacific Railroad.

It is their intention to erect a large wireless telegraph station on this property, and equip it with apparatus of such a nature as to make this one of the most powerful and complete stations on the Pacific Coast. To support the aerial wires, two lofty towers will be constructed, each 300 feet in height. These will be 100 feet higher than the standard wireless towers of the Navy Shore Stations, which are 200 feet high.

This company already has twelve stations in full operation, some of which are located on the Pacific Coast, whne others are situated east of the Rocky Mountains. They are handling regular messages, day and night, charging the same rate for fifteen words that the other companies charge for ten words. All these stations have a power rating of 12 K. W. each; their equipment has all been manufactured at the company's own plant at Palo Alto, California.

The successful accomplishment by the Federal Telegraph Company of the task which they have undertaken will unquestionably be a great achievement in wire-

less work.

TURBO-GENERATORS FOR LO-COMOTIVE HEADLIGHTS.

The Westinghouse Machine Company, of Pittsburg, has developed a new type of turbine and generator for supplying the power for the electric headlight of a steam locomotive. The generating unit is very compact, and as it operates on exhaust steam from the locomotive, it costs almost nothing to run it.



The Dorner Monoplane

One of the few really original and distinctive types of successful monoplanes is the Dorner machine, a product of H. Dorner, of Berlin, one of Germany's most consistent aeronautical designers and pilots. Although the

Dorner m o n o plane differs radically from most accepted designs, it n evertheless has proved itself a capable flier and record breaker.

It is of the low centre of gravity underslung type, having the weight of both the engine and the pilot situated below the m a i n plane. The motor, which is situated in

front, is hand cranked and drives the large two-bladed propeller through a clutch, shaft and chain transmission as shown in Fig. 1. This system of transmission has the advantage of allowing

the operator to start his motor when on the ground without the propeller turning and also permits him to accomplish glides with his motor running and the propeller stationary.

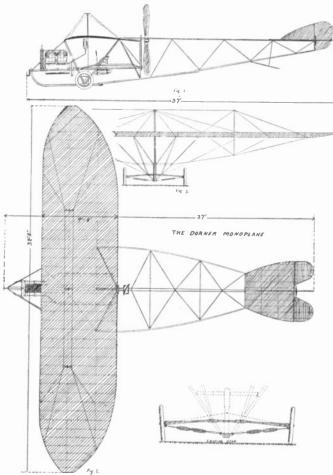
The principal dimensions of the ma-

chine are folas lows: Span, 31 ieet; length, 37 feet; chord oi wing, 9 feet 8 inches: engine, 36 H. P., 4c y l i nder Korting, which drives a large "Eta" propeller at reduced s p e e d through s p r ocket and chain transmis sion.

The Fuselage. The fus-

elage, which is built of wood and steel tubing, is of

the open triangular type tapering front and rear with the single main spar running along the bottom and acting as a skid. The two upper spars are spread out in the vicinity of the propeller to



allow plenty of clearance, but taper to a point both front and rear. The fuse-lage uprights are put in slanting fashion, thereby acting as cross braces and eliminating the necessity of wire bracing. Owing to the depth of the fuselage in front the pilot is provided with roomy seating accommodation and also has an unobstructed view in all directions.

The Main Plane.

The construction and warping arrangement of the main plane is the chief peculiarity of the Dorner machine. It is built up, contrary to general practise, with three main spars, one in the centre and the other two near the edges of the planes. The centre main spar is rigid and has three vertical posts mounted on it, one in the centre and one near each end of the A system of wiring runs through pulleys mounted on these posts and is so connected to the two outer main spars of the wings that these can be moved equally, one up, the other down in such a manner as to warp the plane the same amount at each end, thereby overcoming the usual drag on the low side. A careful study of the accompanying drawing will show clearly how the Dorner warping system works.

The Tail.

The tail of the machine is of the flat non-lifting type and is longer than it is wide and is intended to act as a stabilizer. Two elevator flaps attach to its rear while the rudder is placed directly between them.

The Chassis.

The landing chassis is of the single skid and two wheel variety and in principle is somewhat similar to the Nieuport, although its construction is somewhat different. The two wheels are mounted on a springy arched wooden axle which is strengthened without losing its flexibility, by a system of springs stretched across between the wheel centres under the arch of the wooden axle.

JEWISH BOYS' MODEL AERO CLUB.

This club has recently been organized for the purpose of furnishing instruction in the art of aviation and the stimulation of the interest of its members in the construction and flying of model aeroplanes by means of contests which are held Sunday afternoons at Hamilton Fish Park, New York.

Anyone interested should communicate with Mr. Samuel Wein, 51 East 98th street, New York City.

WIRELESS TELEGRAPHY FROM AN AEROPLANE.

The accompanying photographs were taken recently, at Hendon, England, in connection with some successful experiments in transmitting and receiving messages from an aeroplane in flight. The first picture shows Mr.



Photo Underwood & Underwood.

Fitting up the Aeroplane. Valentine's Bristol monoplane being fitted with the necessary aerial and apparatus, which required but eight minutes time and but forty feet of wire. The second shows Mr. Valentine operating the transmitter. It is said that the experiments were entirely success-



Photo Underwood & Underwood.

Operating the Transmitter. ful, up to distances of five miles; and that the greater the altitude, the clearer the messages were received.

CALIFORNIA WIRELESS CLUB.

The amateur Wireless Telegraphy Club of California. Evan S. Marlin, Irving Sawyer, Managers; Evan Marlin, Secretary. Box 55, Capitola, Cal.

"One on the Editor"

Editor *Modern Electrics*. Dear Sir:

In glancing over the ads. (which I always do), I noticed in your last, page 828, a notice to Rudolph Harris to send in his correct address, Ha! ha! Excuse my hilarity, but I am writing to tell you I perpetrated that little joke myself. Sh-h! Don't tell anyone. But honest, now, I was way up there in Yuba City last Summer, and nothing to do, so I cleared off part of my desk, went outside and took the set of four coils off the auto dash (see 'em on the table?), stuck the telephone and an M.E. in evidence, took a show card, pinned it in a cylinder and wrapped some 12 R. C. C. on it (helix?). and had my friend sit for the picture. Now, you will admit it was a good one! Ha! ha! It won first prize anyway! O, I forgot one—see the little portable box in front? That's my little portable I carry in my grip wherever I go. It helped some.

On the level, you're not peeved, are you? I'm not looking for the prize, but, say, if you can see where it's your treat, why I'll be glad to have you send me a year's subscription to M. E. How about it, old scout? Sure the treat's on you, hi! hi! How did you like that article (description)? That took imagination, old man. What, to build a transformer with galvanized iron core, 37 turns primary, 40,000 secondary (figure voltage), and hearing that awful distance, 125 miles with 200 aerial? He, he! and ho,

ho! The rest is juicy, too.


To change. Say, I've been an amateur

on the coast here for some years. If there's anyone who don't know W. O. I haven't heard him yet. I've read M. E. since the first little red one (got 'em stacked up near the arc), every issue, and I like it. Of course, I don't like everything, but you can't please everybody. However, I enclose a filled-out voting blank, which is the average opinion among the fellows in my radius (1200 mi.).

The amateurs in your magazine, and their stations, are a source of endless enjoyment to us fellows out here, and we'd just as soon see 'em continue as not.

We enjoy those wonderful records of 25 to 30 mi. on a one-inch. Pretty fair, but on this coast, nix! (I have done 125 overland in the daytime, amateur receiv-

ing, with a motorcycle coil on 110 with lamp in series and Caldwell interrupter. E. W., of San Jose, has signed evidence from Tatoosh Island of having heard his one-inch "National" up there. That's only about a thousand miles, but what do you expect on 30 watts? Freakish, no doubt, but E. W. worked regularly 150 and 200 overland day and night). Also in regard to receiving, I have copied (verified) NAR at Key West here myself and have only 102 foot pole, 20 foot spreaders, 6 wires, 250 feet long, other end within 15 feet of the ground. I can copy Sitka. Alaska, any time (night). and have heard 2 K. W. boats out 1700. There's a mountain range between me and the coast too. Mr. Lotz, of San Jose, call AZ, has a letter (1 have read it), from Colon, Panama, saying they heard him down there. Oh, pretty fair,



The Photo That Fooled the Editor.

about 4,000 miles with a 5 K. W. amateur joint! I am doubtless the first one of the amateurs on this coast to write you people, as we keep the dope to ourselves, but, some of those records (?!) grate on my nerves. Well, is drawing out a letter pretty long, but might as well do a good job. Why do we hear about Marconi doing 4,000 miles a couple of times with 500 K. W., when NPH at Mare Island handles messages every night with Key West on 2 K. W.? I have heard the N SX work XPH in Honolulu harbor at daylight in the morning with those Telefunken sets. Enough of that. would like very much to see more technical articles in M. E. and keep up the good work on the Paris Letter and like I'm especially interested in articles. wireless telephony (have worked spark system four miles), and would appreciate a few new points very much. We have a number of companies with telephones

on the coast here and get them great. Our

difficulty is, we cannot get D. C.

Well, don't forget the subscription if you see the joke the right way. I ask your pardon for any offense, but I assure you none was intended. Thank you for your time in reading this.

Yours very sincerely,

WM. R. ORGAN.

Palo Alto, Calif.

PACIFIC STATES WIRELESS ASSOCIATION.

There has recently been organized in Los Angeles a new wireless association, which, through the progressive spirit which has been exhibited in its foundation and membership, gives promise of becoming an institution of the greatest influence and value among the wireless operators of Southern California. This association has, since its inception a few months ago, maintained a heavy attendance, and unlike similar organizations of the past, is

steadily growing in membership. Programs of value are being provided, and measures have been adopted toward the welfare and advancement of the interests of both the experimenter and the commercial operator. The association contemplates the installation of a comprehensive library of works upon the subject, which shall be open at all times to its members.

The discussion of various topics appertaining to the art is to be taken up by members best informed upon each subject, and many points of value should be brought forth. All who are interested in the art of wireless communication, and reside in Southern California, are urged to lend their support to the rapid development of an organization which is destined to prove of the greatest value to every wireless enthusiast upon the coast. The organization has its headquarters and meeting place at 400 Germain Building, and applications for membership should be forwarded to this address.

LIMITED WAVE LENGTHS. A CORRECTION.

A serious error has been brought to our attention in connection with the article on Limited Wave Lengths in the March issue. The error consists in the use of the numeral, 4, instead of the quantity 2 II, in formula (1) on page 871. The formula, as given, shows the natural frequency of transmission line; but, unfortunately, does not apply to a closed circuit including lumped capacity and inductance as used in a wireless transmitting set.

On account of this error, the following changes should be made in the various numerical expressions throughout the article, including the table, as fol-

lows:

In the second line above formula (1) the quantity 0.000000000000278 should be 0.000000000000001125. Formula (1) should read:

Frequency= $(2^{11})^{1}$ (LC)^{-0.5}. and the quantity 2^{11} should replace the word, four, in the second line following. Formula (3) should read:


Wave length= $3x10^8x2$ (LC)^{0.5}. = $18.85x10^8$ (LC)^{0.5}.

and in the line following, the quantity 1,200,000,000 should be replaced by 1,885,000,000.

In the first line in the left hand column on page 872, the quantity 0.00029 should be 0.00014; and in the fifth line 21.5 should be 14.

The table on page 873 should read as follows:

10 11 3 .					
	No. of Plates.	Condenser Capacity, Microfarads.	Inductance, Microhenrys.	No. of the	turns. O. T.*
		SPARK	COILS.		
1/2"	3	0.002	5.62	3.	3.
1"	6	0.004	2.81	2.1	1.8
2"	12	0.008	1.41	1.5	1.3
		TRANSFORME	RS 60 CYCLES.		
1/4 KW	16	0.0046	2.45	2.	1.7
1/2 KW	32	0.0092	1.22	1.4	1.2
1 KW	40	0.019	0.59	1.	0.8
1 12 11		TRANSFORME	RS 125 CYCLES.		
¼ KW	8	0.0022	5.11	2.9	2.3
½ KW	16	0.0044	2.56	2.	1.7
1 KW	20	0.0091	1.24	1.4	1.2



Our Wireless Station and our Laboratory Contest will be continued every month until further notice. The best photograph for each contest is awarded a monthly prize of Three (3) Dollars. If you have a good, clear photograph send it at once; you are doing yourself an injustice if you don't. If you have a wireless station or laboratory (no matter how small) have a photograph taken of it by all means. Photographs not used will be returned in 30 days.

PLEASE NOTE THAT THE DESCRIPTION OF THE STATION MUST NOT BE LONGER THAN 250 WORDS, AND THAT IT IS ESSENTIAL THAT ONLY ONE SIDE OF THE SHEET IS WRITTEN UPON. SHEET MUST BE TYPEWRITTEN OR WRITTEN BY PEN. DO NOT USE PENCIL. NO DESCRIPTION WILL BE ENTERED IN THE CONTEST UNLESS THESE RULES ARE CLOSELY ADHERED TO.

It is also advisable to send two prints of the photograph (one toned dark and one light) so we can have the choice of the one best suited for reproduction.


This competition is open freely to all who may desire to compete, without charge or consideration of any kind. Prospective contestants need not be subscribers for (the publication) in order to be entitled to compete for the prizes offered.

to compete for the prizes offered.

FIRST PRIZE THREE DOLLARS.

Herewith is a photo of my wireless telegraph outfit.

The sending set consists of a 1-inch induction coil run on six dry cells, brass ball testing spark gap as seen



Bogardus Station.

on top of helix, zinc spark gap, which I use for transmitting, a helix, of long wave length, which I constructed to be used on either 1/4 K. W. transformer or the 1-inch coil, one Leyden jar condenser, wireless key with heavy conall operated by necessary tacts. switches.

My receiving outfit consists of two tuning coils, loose coupler and double slide, operated by a D. P. D. T. switch, two condensers, fixed and variable (rotary type), and a combination, silicon and galena, mineral detector.

My aerial is 85 feet long, 60 feet high at both ends, and is composed of 4 copper wires on 12-foot spreaders.

With this outfit I have obtained excellent results. I can send in both Morse and Continental codes, but receive in the Morse better than Continental. I communicate evenings with another amateur who is about a mile or so away. My call letter is (R. S.).
I am an International Correspon-

dence School student, preparing to become a telegraph engineer, and have been an experimenter in wireless for over two years; and can recommend Modern Electrics, from which I have received so many helpful hints, to any amateur who is an experimenter in the wireless field.

KING JAMES BOGARDUS. Connecticut.

HONORABLE MENTION.

Enclosed find a photograph of my wireless station. I made most all my instruments.

The receiving instruments are placed on the left side, and my transmitting instruments are on the right.

The receiving instruments are: Double slide tuning coil, two fixed condensers, two variable condensers, two detectors (one silicon and one galena), and a pair of E. I. Co. 2,000ohm phones; also a test buzzer for the

receiving set.

The transmitting instruments are: A six-inch spark coil, spark gap, helix, adjustable glass plate, sending con-denser, a T. P. D. T. switch to throw from receiving to sending, or vice versa, an automatic plunger for 110-V. A. C. which I use, an electrolytic interrupter, and a wireless key.

The aerial (loop type), is 55 feet high at one end and 45 feet at the other. It is 60 feet long, 12 wires No. 12 B. & S., aluminum, 22 inches apart. I also have a short telegraph and tele-

phone line.

I use a lead water pipe for a ground; and have a lightning arrester on the house.



Edwards Station.

I have obtained much help from Modern Electrics and believe it is the best magazine for amateurs.

This station is the result of 2 years'

study and experimenting.

My call is P. N. PAUL EDWARDS.

Colorado.

HONORABLE MENTION.

Here is a flashlight of my wireless telegraph outfit.


The receiving set consists of a large loose-coupler, fixed condenser, galena detector, Brandes 2,000-ohm phones

and all necessary switches.

Sending: ½ K. W. closed core transformer, No. 6 aluminum wire helix; wireless key with 3/4-inch contacts; large zinc spark gap; lamps in aerial circuit; glass plate condenser.

Since picture was taken, the transmitting set has been mounted in a

cabinet and a rotary spark gap added. The aerial is 200 feet long, 45 feet high at one end, 50 feet at the other



Bien Station.

and consists of four No. 14 aluminum

With this set I hear "PD", Tampa, Fla., "MSW", Wellsfleet, Mass., "NY", New York, "HA", Cape Hatteras, "NEP", U. S. Dixie, down in the Gulf of Mexico.

I would be glad to hear from any station from 8:00 to 9:00 any night.

Call letters "DI."


GILBERT G. BIEN, Ohio.

HONORABLE MENTION.

Enclosed find a flashlight picture of my wireless station. My set consists of:

For sending, Bunnell key, E. I. Co., 11/2 inch coil, a closed core Carpenter coil 10 by 12 inches, helix, plate condenser, of 13 glass plates 8 by 12 inches, E. I. Co.'s zinc spark gap, an anchor gap, and a D.P.D.T. switch to change from sending to receiving.

For receiving, Loose coupler, E. 1. Co.'s Junior tuner, also one of their



Elliott Station.

electrolytic detector stands made into a silicon detector, a Massie cup and point detector, E. I. Co.'s potentiometer, 1,000 ohm receiver, and Junior fixed condenser.

I am making a coherer to use with

a 75-ohm Gernsback relay.


I am a constant reader of Modern Electrics, and think it one of the best wireless magazines I ever saw or read.

MORTON ELLIOTT,

Montana.

HONORABLE MENTION.

Find herewith a flashlight photograph of my wireless telegraph station. I have avoided all complicity in the design of these instruments; resulting in a simple and effective installation. The woodwork is of birch and



Denny Station.

mahogany, and the metal parts all fin-

ished correspondingly.

The receiving set comprises a loose-coupled tuner, combination electrolytic and silicon receiving set with variable and fixed condensers, rotary potentiometer and 2,000-ohm, Western Electric head phones.

The transmitting set consists of 1½ K. W. closed core transformer, glass plate condenser, variable choke coil, muffled air cooled spark gap and helix.

My aerial wires are 75 feet high and my wave length about 200 meters.
ROBERT C. DENNY.

Missouri.

HONORABLE MENTION.

I enclose a photo of my wireless station.


For sending I use an E. I. Co.'s 1-inch spark coil, a helix, an E. I. Co.'s zinc spark gap, a condenser, and a transformer to reduce the electric light

For receiving I use an E. I. Co.'s loose coupler, which gives perfect results, an E. I. Co.'s detector stand, in which I use perikon, a loading coil of my own construction, and five condensers.

With this set I have picked up Cape

Cod, Fire Island, and Portsmouth, N. II., and many other stations.

I can send about 8 to 10 miles.




Benson Station.

My call is P. B.
PHILIP BENSON.
New York.

HONORABLE MENTION.

Enclosed is a picture of my wireless station. My receiving set consists of one double slide tuning coil, provided



Rowland Station.

with pure platinum sliding contacts, also a transformer tuner, two fixed condensers and one variable (not shown in picture), silicon detector and 2,000-ohm head set. To the right is the push button operating buzzer test set.

My sending set consists of one 2-inch spark coil, key, sending condenser,

helix and spark gap.

My receiving range is about 800 miles and sending about 8 miles. For a ground I use the water pipe. My aerial is 100 feet long, 50 feet high at one end and 35 feet at the other, and is composed of 6 wires, 18 inches apart.


I am able to hear any of the great lake stations and as far east as Erie, Pa., and on several occasions I have

heard Cleveland, Ohio.

J. C. ROWLAND, Missouri.

HONORABLE MENTION.

Enclosed herewith please find photo of my high frequency apparatus. It consists of a 1-inch coil, electrolytic interrupter, condenser and Tesla Trans-



Lucas High Frequency Apparatus.

former. In using the Electro 1-inch coil I obtain a 6-inch spark, which I consider remarkable; using E. I. Co.'s, half K. W. coil, a 10-inch spark is obtained; and with the E. I. Co.'s quarter K. W. closed core transformer, a

20-inch spark, which is almost the length of the transformer, is obtained. I also have a small wireless station, which is composed of instruments built according to instructions published in *Modern Electrics*, and several of E. I. Co.'s make.


HOWARD LUCAS, Pennsylvania.

HONORABLE MENTION.

Here is my wireless station.

My sending apparatus consists of the following instruments: 2-inch coil, glass plate condenser, zinc spark gap, and key.

For receiving, I use a pair of 2,000-



Petit Station.

ohm phones, a large double slide tuning coil, fixed condenser, peroxide of lead, and mineral detectors, potentiometer, and a 2-point switch, for changing from one detector to the other.

L. E. PETIT, Illinois.

HONORABLE MENTION.

Please find enclosed a flashlight photograph of my wireless outfit, consisting of: Helix, two-inch spark coil, one-quart Leyden jar, tuning coil, vari-



Instone Station.

able condenser, 2.000-ohm phones and two detectors, silicon and perikon. JOSEPH INSTONE, New York.





-and the busy American, when "Time is Money," as seen through French eyes,-Pêle Mêle. THE LATEST AERONAUTICAL INVENTION.



"What's the idea of wearing that lightning arrester?"

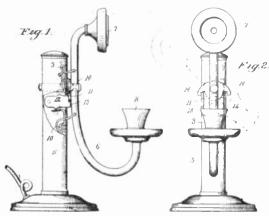


"To save my scull, as you may perceive!"



CHARLES C. BLACKHAM, OF BRIDGEPORT, CONN., HAS BEEN GRANTED PATENT NO. 1,022,350 FOR A TELEPHONE.

The object of this invention is to provide an instrument in which the receiver and transmitter are combined upon a single bracket and pivotally connected to the portable stand, so that when the receiver is in proper position at the ear the transmitter is also in position for use in front of the mouth; to so arrange and construct the pivotal connection of the bracket and stand, that the electrical connections for receiver and transmit-



ter will be automatically regulated with the adjustment of the bracket.

At the first thought this invention is quite unique and one could think that it would surely replace the present style of telephone desk apparatus. But on looking over the specification it becomes apparent that there is a great defect incorporated in the device, inasmuch as it is necessary for the person using the telephone apparatus, to reset the arm into a vertical position when through talking. In the present telephone apparatus this objection is of course, also present, but the most convenient place to put the receiver, after you are through using it, is on the hook, and placing it on the hook disconnects the circuit. Of course, with Mr. Blackham's instrument, one could get into the habit of pushing the arm back; but unfortunately, it seems to us that, being that the arm must be in a strictly vertical position, many people, although they would shove the arm back, especially if in a hurry, would really not disconnect the instrument. However, we believe

that this defect could be overcome as in other respects, the invention seems to have merit.

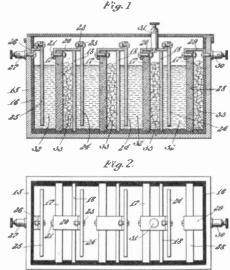
PATENT NO. 1.024,577, FOR A PRIMARY BATTERY, HAS BEEN GRANTED TO CHARLES E. HITE, OF BURLINGTON, N. J.

The purpose of this battery is to make a two-fluid battery having different compartments. The carbon plates, 17, which act, at the same time, as a porous vessel, are sunk in a compound, 16, which compound, in turn, is supported by the walls of the box, 15. The

supported by the walls of the box, 15. The zinc plate is shown at 25. Such a battery is partitioned off by the well, 18, which may be of glass, hard rubber or the like, and this wall thus forms a complete battery by means of the elements, 17 and 25.

Our illustration shows four such batteries, all in one case. The elements are connected together by means of a novel aluminum connector, 20, which really presents the only novel point about the invention.

We really do not see how the United States Patent office could issue the patent, inasmuch as identically the same idea has been described in the Muirhead battery used by the British Post Office.

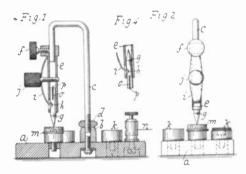


This battery, as do all others of this class, suffers from the common defect that it is ex-

tremely hard to make the cells waterproof and current-proof. There will also be some leakage from one cell to the other as the current goes through a crack where water or acid would not penetrate. Such latteries cannot be used at all when transported, as the shaking will surely provide the means to make the current leak worse than ever.

EDWIN R. CARLSON, OF BROOKLYN. N. Y., HAS BEEN GRANTED PATENT NO. 1,027,238, FOR RECEIVER FOR ELECTROMAGNETIC WAVES.

The invention relates to a detector stand and presents some novel features. The means of moving the pin, g, up and down is quite novel, and the regulation is made by the screw, j, which bears upon the spring, i, fitting in the indentation in the pin, h. When j is screwed down, pin, g, moves down, thus a good regulation is had. The same pin, g, when taken out, and turned upside-down, is



used for an electrolytic detector, and the Wollaston wire, p, is clamped by the spring, o, also a novel arrangement.

This idea is quite novel, as well as clever, and will be of particular interest to our

readers.

The detector shows a few other features which have been described lots of times in Modern Electrics, namely, the stanchion may be revolved so that the point, g, may be used on other minerals or substances, and the inventor provides five cups for this purpose. Aside from the movement and general execution of the pin, the patent does not present anything novel.


OTTO FRICKE, OF NEW YORK, HAS BEEN GRANTED PATENT NO. 1,026,388, FOR A MAST FOR WIRELESS TELEGRAPHY.

The present invention relates to an improved mast for wireless telegraphy.

Here is something real novel, although we do not know how great the usefulness of the device will be. From the illustration it will be seen that the part. 1, which is a regular latticed tower, has a cone-shaped part. 7, which engages with the stationary mast, 5, by means of the support, 4. As will be seen the mast, 1, is not secured, except at the point, 7, and is held in position by means of the counterweights, 3. Consequently the mast, 1, can swing back and forth on the point, 7.

For some mysterious reason the inventor advises the use of an unfreezable liquid, such

This Murdock



Receiving Transformer AT \$8.00 AND This Murdock



Variable Condenser

make the most efficient selective tuning combination ever offered at such low prices. In design, in materials, and in workmanship, they sustain the MURDOCK reputation. In operation, they work as well as any similar instruments on the market, regardless of price differences, amounting in some cases to triple the prices here asked.

The Receiving Transformer has hard rubber composition tubes; primary, bare copper winding; secondary, silk-covered copper; primary and secondary variation switches, unique in construction, and simple and perfect in operation. Altogether, a well-bal-

anced, good looking and efficient instrument. The Variable Condenser has seven plates: capacity sufficient for secondary of receiving transformer circuit; perfectly insulated; minimum loss by leakage; hard rubber composition top and bottom with scale and pointer. Nothing can touch it in efficiency of operation. Its popularity is shown by its wide sale, which has completely eclipsed the records of any similar instrument.

Your station is the place to prove the truth of our argument. Get either or both of these instruments and learn what they can do under your conditions. You'll keep them.

WM. J. MURDOCK CO.

40 CARTER STREET

CHELSEA, MASS.

162 MINNA ST., SAN FRANCISCO

ELECTRICITY

Complete in One Year SCIENTIFIC ELECTRICITY IN ALL ITS BRANCHES **Bliss Electrical School**

Studies restricted to theoretical and practical electricity, mechanical drawing and necessary engineering work. Teaches simplicity, concentration, hard work. For young men of energy and character. 20 years of greatest success. Graduates hold first-class positions. Opens Sept. 25. Write for new catalog.

18 Takoma Ave., WASHINGTON, D. C.

CHEAP SETS OF STAMPS

7	Bolivia10c	1 4	New:	found	lland.	. Ke
- 5	Canal Zone &c	13	Nyas	sa		35c
8	Crete 5e	5	Pana	ma.,		. Sc
	Cuba and Porto	6	Pers	a		. 5c
	Rico 5e	10	Phill	ipine	s	. 5c
ш	ustrated Album bound	in 1	heavy	cove	т, 108	good

stamps, 1000 hinges and perforation gauge, 25c post free. Approvals at 60% discount.

H. LEONARD, P. O. Box 785, Jacksonville, Fla.

W. A. O. A WATCH FORS Style B

Style A These two beautiful watch fobs will be acclaimed with enthusiasm by every W. A. O. A. member. They are the very thing you have wanted and they are within the reach of every-

We have contracted for a large quantity of these folds with the foremost makers and the same quality fols usually sell for 75 cents or \$1.00 at most stores.

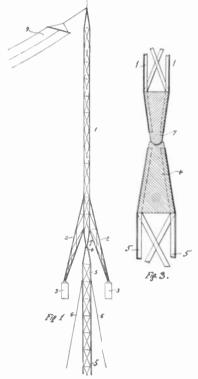
Style A shows our genuine silk fob with GOLD ROLLED metal rim; our standard wireless button is furnished in TRIPLE GOLD PLATE, guaranteed for years. This is our best fob. PRICE 50 CENTS. By mail extra 4 cents.

Style B shows our leather watch fob. is a very classy design. Only the best Morocco leather used. Button is TRIPLE GOLD PLATE. This fob will last for long years. PRICE 50 CENTS. By mail extra 4 cents. WINELESS ASSOCIATION OF AMERICA, 231 fulton St., new York City.

When writing, please mention "Modern Electrics.

as glycerine, in the counterweights, 3. It would seem to us from a casual observation that the weights, 3, had better be a carload of lead, or mercury, as it is inconceivable to us how the aerial, 9, would be held in position unless the weights, 3, are of enormous weight. The mast, 1, as pictured, affords an extraor-dinarily good lever; and the slightest pull at the aerial, 9, would, of necessity, pull the mast over, 1, on account of the great leverage.

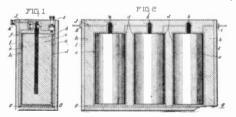
It would seem to us that while the idea is good, the weights, 3, would have to be enor-



mous, in order to put even a small strain upon the aerial, 9. The inventor also states that four counterweights, instead of two, could be used.

PATENT NO. 1,027,088, FOR A WATER-PROOF BATTERY, AND METHOD OF MAKING SAME, HAS BEEN GRANTED TO RALPH V. VILLIERS, OF EAST FREETOWN, MASS.

The illustration shows the idea as well as words can describe it, and there is really



nothing novel about the invention, as far as we can see.

The inventor simply places the battery in a container, and pours insulating compound

around the various parts, thereby waterproof-

ing the cell, or cells.

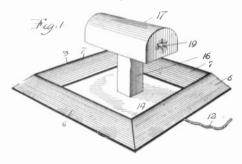
The writer has been in the habit of doing this for years, and the idea is so obvious to everybody, that it is strange that anyone should have even applied for a patent on the arrangement. Most of the motorboat owners, having dry cells, connect them together with flexible cord, place the batteries in a box and pour hot pitch around and over the top connections of the battery, leaving only the two cords to take off the current.

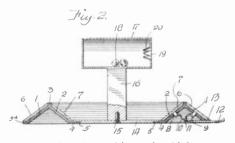
This method is practically the same in all

respects as the present patent.

JOHN BALINT, OF CINCINNATI, OHIO, HAS BEEN GRANTED PATENT NO. 1,024,967, FOR AN ELECTRIC RAT-TRAP.

This is another patent on rat-traps and suffers from the same evils as its predecessors. We have pointed out, in connection with former patents, that no electric rat-trap is a success, that does not entirely do away with the carcass of the rodent, after it has been electrocuted. It is obvious that in the present invention the carcass will be set on fire, nine times out of ten, when falling across the corner pieces, 6 and 7, which are only insulated by the insulating piece, 3. It is almost impossible to prevent the carcass from smouldering, after it has been killed, and no other rodent will come near the trap as long as the dead one lies in the trap.





It seems that these things should be uppermost in the mind of would-be electric rat-trap inventors, but they are usually lost sight of.

PATENT NO. 1,027,376, FOR A TELE-GRAPH TRANSMITTING MACHINE. HAS BEEN GRANTED TO FRANCESCO DE A. DEL VALLE ATILES, OF SAN JUAN, PORTO RICO.

The present invention refers to a mechanical keyboard, which can be used by anyone


THE BLITZEN ROTARY VARIABLE CONDENSER

Don't chase away the small amount of energy in an incoming signal with condensers which slide in grooves and provide a large leakage path on

ni groves and provide a large leakage path on every edge of every plate.

Capacity is large (.0008) and by filling with castor oil may be increased five timesto .004. Has 15 rotary and 16 stationary aluminum plates, nickel plated brass case and hard rubber top and handle (not composition).

Better send 4e stamps for our complete catalog...to-day.



Price \$5.00

CLAPP-EASTHAM COMPANY 143 Main St., Cambridge, Mass.

Aylsworth Agencies Co. J. J. Duck
148 Second Street 430 St. Clair Street
San Francisco, Ca'. Toledo, Ohio
Western Sales Agents Central Sales Agent

ireless Key No. 4281-\$2



The best low priced wireless key made. Base is polished black composition. Lever is connected to binding post by a phosphor bronze strip. Silver contact points 5/32 in. diameter in removable holders to facilitate renewal. Can be used on sets up to 1/2 K. W.

WALLACE å CO. FORMERLY WIRELESS DEPT. O. T. LOUIS CO. 59 FIFTH AVE., NEW YORK

WIRELESS OPERATORS.

Special for May: Detectors, \$1 and up; receiving condensers, \$1.25 and up; variable condensers, \$5.00; loose couplers, \$12.50; tuning colls, \$3.00 and up; minerals, \$15 and up; ½ K.W. transformer coils, \$10 and up; transformers, \$25 and up; condensers, \$12 and up; spark gaps, 75c and up.

Send 2 cents for particulars.

G. S. CROWTHER, 1414 Pembroke St., Victoria, B. C., Canada

TRANSFORMER BARGAIN

Just three 21 K. W. Transformers, hardly used, like new, special price to experimenters \$22 each, transportation charges prepaid.

LLOYD STICKNEY

136 Liberty St.,

Electrical Exchange Bldg. New York City

When writing, please mention "Modern Electrics."



WIRELESS AMATEURS ATTENTION!

We are pleased to announce hat we are now prepared to atisfactorily supply your wants on the Amateur Wireless and iExperimental field.

We are now regularly carrying in stock a full stock of the famous E. I. Co. products, in addition to our regular line of electrical supplies.

Send 2e postage today for our catalog giving complete information and prices of our entire line.

M. MUELLER

18 DEVONSHIRE ST. 22 EXCHANGE STREET BOSTON, MASS.



WIRELESS SPARK COILS

These coils are designed especially for Wireless Telegraphy and High Frequency Work. We believe our coils the most efficient made. A trial will convince you.

			-		_		_		•	-			 -	_	_	_	-	- 9 -
34	inch inch inch .											٠	٠					\$2.00
- %	inch							۰										3.00
%	inch .																	3,65
1			,	,														3.95
11/6	inch .			٠		,											,	5,50
2	inch																	7.75
					,													15.50
	inch																	25.00
6	inch																	50.00

Not mailable.

FLETCHER-STANLEY COMPANY No. 82-84 Frankfort Street, New York City



Big Offer on Spark Colls

We cap the climax with our coils which stand alone in style, quality and price. As a special offer we will include FREE with each coil a set of 12 pieces of apparatus and directions with which interesting experiments can be performed. These coils are specially adapted for wireless.

Send 3c for Catalogue, Thomas M. St. John 848-M NINTH AVENUE NEW YORK

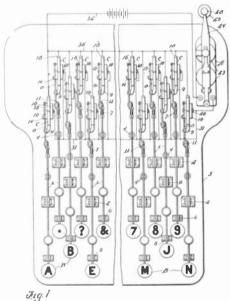
1.8 In.	Coil	and	Apparatus	1	\$1.15
1-4 in.					1,75
1-2 in.	1.0	4.5	4.5		2 50

When writing, please mention "Modern Electrics.

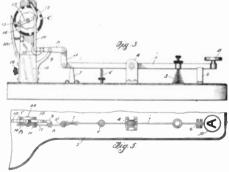
who does not know the Morse code, and the signals are transmitted simply by pressing down the keys, as on a typewriter.

The general arrangement of the outlit is shown in Fig. 1, which shows the keyboard with the keys. Fig. 3 shows how the keys are worked. By pressing down the key, B, which is attached to the pivot, 2, the lever, 14, operates the ratchet, 17 and 13.

The Morse characters are cut in the edge of the wheel, the white spaces representing the



metal, while the black spaces represent insulation, such as hard rubber. Thus the wheel, C, when revolving, will transmit the dots and



dashes, through the arm, 18, contact, and the

line being connected to the post, 19, will

transmit these signals faithfully. Thus it will be seen that when pressing any of the keys on the keyboard, the actual dots and dashes represented by the letters will be sent out over the line.

How fast the apparatus may be worked, is not known to us.

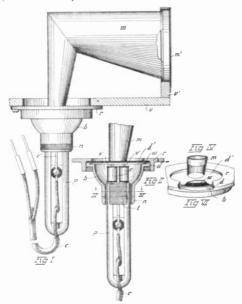
PATENT NO. 1.027,351, FOR ELECTRIC SIGNAL-RECEIVING APPLIANCE, HAS BEEN GRANTED TO JAY G. MITCHELL, OF CLEVELAND, OHIO.

This invention relates to a loud, audible

signal, giving a trumpet-like sound, the sound being produced by means of an ordinary telephone receiver.

It is well known that if a telephone diaphragm be made to vibrate rapidly by means of an alternating current, or a pulsat-

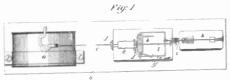
ing current, a loud tone will be emitted.
While Mr. Mitchell's patent does not show anything revolutionary, he has added several new features to make the whole apparatus more handy and easier to adjust. He accomplishes this by two means:

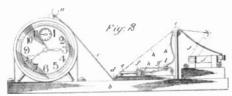


First—The part, p. is a screw portion fitting the part, n. Thus the electromagnets, e', are made to approach or recede from the diaphragm, to obtain the best results.

Another novel part is that Mr. Mitchell uses two diaphragms, d and d', which are only 1-32 inch apart, thus only very little air is compressed, which helps to make the sound more powerful. The diaphragm, d', is perforated to take the horn, in-

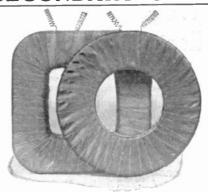
PATENT NO. 1026,905, FOR A CLOCK-OPERATED ELECTRIC SWITCH, HAS BEEN GRANTED TO FRANKLIN PIERCE CAUBLE, OF HIGH POINT, N. C.





This invention relates to a clock-operated

SECONDARY UNITS



Something New in Secondary windings for Wireless

Transformers and Spark Coils.

— Prices for Secondary Units are practically equivalent to the weight of whre they contain at List Price of Magnet Wire.

Secondary Units for Open Core Transformers.

1/2 K. W.—10 Units required.—\$.85 each, or 10 for \$8.10

1/3 K. W.—12 Units required.—1.00 each, or 12 for 11.40

1 K. W.—16 Units required.—1.52 each, or 16 for 23.10

2 K. W.—20 Units required.—2.44 each, or 20 for 46.36

The quantity and size of wire in these units is as follows:

Mr. W.—10 Units.— 4½ total pounds, No. 34 S.C.C. ½ K. W.—12 Units.— 9½ total pounds, No. 32 S.C.C. 1 K. W.—16 Units.—25½ total pounds, No. 30 S.C.C. 2 K. W.—20 Units.—64½ total pounds, No. 30 S.C.C.

E Balance of Transformer specifications will be furnished free with each order for complete Secondary.

Must go by express. Send 2c stamp for descriptive matter. Must go by express.

DAWSON & WINGER ELECTRIC CO., 729 So. Dearborn St., Chicago, Ill.

Wireless Bargains the Wireless Bargain House?

	Spa	rl	E (C	oil	8
1-4	Inch			-	-	\$ 2.00
1.2	10	-	-	-	-	3,00
i "		-	-			4.00
1.1-2	1	-	-			5.25
9		-	-			7.50
3	1.1			-	-	15.00
1-2 K	-W T	rati	ьfo	rm	er	6.00
	W Ti					8 00

These Coils are absolutely without a doubt or question, the best Standard Spark Coils on the Market Money back if you want it.

Ln	ame	elec	1 W	ires
12-14	Inch.		Pound	\$,30
16-18	-20-22			+40
24.26		1.1	6.1	.50
28-30		1.1	1.0	.70
82-34		1.1	4.4	1.25
36-38		6.1		2 35
8-14	Alumi	nun	Aeria	
	on M	aliv		. 50

Send 2 cent stamp for our Catalog and big bargain Bulletin. No Postals.

BROOKLYN WIRELESS AND ELECTRICAL NOVELTY CO. Brooklyn, N. Y. C. 766 Broadway, Dept. G.

Impregnated Black Fiber Tubes for Loose Coupler and Tuning Coil. Highest insulation, neat in appearance. Loose Coupler Primary Tubes 3½x7 inches, threaded for 28 wire or not threaded, 50 cents. Secondary tubes, 3x5 inches plain, 35 cents. 7-inch tuning coil, 40 cents. Write for prices on other sizes and wireless parts.

Haller. Cunningham Electric Co. San Francisco, Cairí. 428-30 Market Street

Limited Number of Special FERRON DETECTORS
This Month Only

GLENN SABIN & CO.

TOWN HALL BLDG. AMHERST, MASS.

When writing, please mention "Modern Electrics."

Wireless Supplies Electrical Novelties

Boys in Chicago and vicinity are invited to call at our store and look over our We are Western Distributors for lines.

THE ELECTRO IMPORTING CO.

Same Catalog. Same Prices.



Auto-Coherer, Like Cut-Special 55c.

Anderson Light & Specialty Co.

ENOWN AS

La Salle Light Store

140 No. La Salle Street - -Chicago

Opposite New City Hall



EVERY PROFESSIONAL **OPERATOR**

knows that the use of sliders in tuner construction haa been one of the weak points in wire-less. We have over-

weak points in wireless. We have overcome this in our Professional tuner by the
use of switches instead, with the result that
we get greater selectivity, distance, louder
signals, quicker tuning and more convenience
to the operator. In tuners the best only is
good enough, and we make it.

MILLER WIRELESS INSTRUMENT CO.
ESSA Ballard Avanua Resitie. Weak

Ballard Avenue Scattle, Wash. Send 4 cents postage for catalogue.

DETECTORS

Perikon, Silicon and all other mineral and solid rectifier detectors, are covered by patents owned by this Company, and all infringements will be prosecuted to the full extent of the Law, including makers, users and sellers of such detectors, or supply and repair parts thereof. No catalogues!

WIRELESS SPECIALTY APPARATUS COMPANY

126 State Street.

Boston, Mass.

When writing, please mention "Modern Electrics."

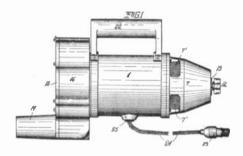
electric switch, and while the patent does not state it, it is really nothing but a combination of a rat-trap, an alarm clock and a switch. It will be seen that the cord, c, as it is pulled by the hammer, a, of the alarm, operates the trigger, e, pivoted at its forward end to the base board, and provided, at the same end, with a projection, f.

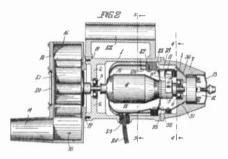
After the trap springs open the lever, J, of the switch, is jerked open also, by means of a second cord, h, which opens the circuit.

JAMES BURKE, OF ERIE, PA., HAS BEEN GRANTED PATENT NO. 1,026,904, FOR AN ELECTRIC MOTOR.

This invention relates to an improvement in electric motors and more particularly to a motor for blowing air, for cleaning out dust and the like.

The armature of the motor revolves the blades. 21, which, in turn, move the air in the





chamber, 16, and the air is thus forced out from the funnel like arrangement, 19. A handle, 22, is provided, to carry the motor; and the motor may be switched on and off by means of switch, 12. An ordinary plug and cord, 23 and 24, are used to make connection. In action the air is sucked through the

opening, in 18, covered by the screen, 20, While there is nothing absolutely novel

about this invention, it has the one redeemable feature, that the outfit is very compact, and will probably find a good use where a strong air current, produced by a small, compact, instrument, is needed.

Sawdust mixed with wheat and baked into bread is now recommended in Austria as a cure for chronic constipation. And so here is our warrant for the use of our breakfast foods.-Critic and Guide.

Advice on Patents

MERCURY CONDENSER.

(38a.) Richard Clark, of Newton, Mass., sends a blue print and specification of a mercury condenser, and would like us to express our opinion as to its practical

A. This department cannot tell its correspondents as to the commercial value of any invention, as, at the most, it would only

be a guess.

The invention in question, however, seems to be a particularly good one, and has some features which certainly would make it worth while for any manufacturer to take up the article. As far as we know, the idea is absolutely original, and would think that no trouble would be experienced in patenting the article.

CONVERSATION RECORDER.

(38b.) Charles J. Brooks, of Lititz, Pa.,

writes as follows:

"Can you inform me whether there is any machine on the market at present which will do the following:

"I have made a machine which I can hear and reproduce any conversation which was held in a room, of which I below give

a drawing.

"This machine will take down any conversation in any room. The transmitter is a common telephone transmitter, which sends the conversation into the box which contains a phonograph which is geared to run so that it will run any time desired.

The turning of a switch will swing on the other mechanism and reproduce the conversation. I have it also equipped with a switch, instead of the alarm, which will operate the machine while anybody is in the room. The use of the machine is to reproduce any conversation to the boss which the clerks may have had in his absence."

A. The drawing in question shows a transmitter connected with batteries through an induction coil with a recorder. This recorder has a stylus which, as far as we can judge, is supposed to take down the record on an ordinary phonograph cylinder. We mention the device fully for the reason that the idea has been patented quite a few years ago, and a much better instrument is had in the telegraphone. The device which our correspondent describes is not a very satisfactory one.

There is also a patent on a similar device which is practically the reverse of the one shown by our correspondent, namely, where a transmitter, having a stylus, is made to send phonograph messages over a

line to a distance.

AIRSHIP BALANCER.

(39) Joseph Gregorich, of Chicago, Ill., sends in a specification of an Airship Balancer and side motion controller which he has designed and wishes us to give an opin-

ATENTS

Secured or Fee Returned

Send model or sketch and description of your invention for free search of the U. S. Patent Office Records.

Our OUR BOOKS mailed free to any address. Send for these books; the finest publications ever issued for free distribution.

HOW TO OBTAIN A PATENT. Our illustrated 80 page Guide Book is an invaluable book of reference for inventors and 100 mechanical movements illustrated and described.

FORTUNES IN PATENTS. Tells how to invent for profit and gives history of successful inventions.

what to invent. Contains a valuable list of inventions wanted and suggestions concerning profitable fields of invention. Also information regarding prizes offered for inventions, among which is a Prize of One Million Dollars offered for one invention and \$10,000 for others. PATENTS THAT PAY. Contains fac-similes of unsolicited letters from our clients who have built up profitable enterprises founded upon patents procured by us. Also endorsements from prominent inventors, manufacturers, senators, congressmen, governors, etc. We advertise our clients' inventions free in a list of Sunday newspapers with two million circulation and in the World's Progress. Sample copy free.

Electrical Cases a Specialty. We have secured many important electrical patents.

Victor J. Evans & Co.

(Formerly Evans, Wilkins & Co.)
Victor Sidg., 724 9th Sl., N. W., WASHINGTON, D. C.

PROTECT YOUR IDEA! Patents That

"MY TRADE-MARK"

"Your business will have my personal attention."-E. E.V.

"What and How to In-BOOK "What and How to Invent—Proof of Fortunes in Patents" Free, containing: "Patents Wanted," "How to Advertise Your Patent," etc.

FREE: Instructive 112-page Guide Book mailed upon request.

REFERENCES

Texas

Expert-Prompt Services. Highest References.

E. E. VROOMAN

Registered Patent Attorney, Patent Litigation, Patent Lawyer

809 F St., N. W., WASH., D. C. WASH., D. C.

When writing, please mention "Modern Electrics,"



Send your business direct to Washington. Saves time and insures better service.

> Personal Attention Guaranteed 30 Years Active Practice

SIGGERS & SIGGERS

Patent Lawyers

SUITE 2, N. U. BLDG., WASHINGTON, D. C.

SUCCESS

is impossible without a strong and valid patent. Defective patents will not "pass" these days. An invention may be worth millions, but not a penny of profit can be actually derived from the same until after it is PROPER-

rived from the same until after it is PROPER-LY l'ROTECTED by patent.

Many paths lead to failure, but only one path leads to success. Why some inventors succeed where others fail is fully explained in my new book. "PATENTS AND PATENT POSSIBILITIES." Also tells what to invent and where to sell it. This interesting booklet will be mailed to any inventor upon receipt of 6 cents in stamps to defray postage.

H. S. HILL, Patent Attorney,

520 McGill Building, Washington, D. C.

Patent Lawyer 8 McGill Bldg., Washington, D. C.

Patents, Trademarks, Copyrights, Patent Litigation

Handbook for Inventors. 4 Protecting, Exploiting and Selling Inventions 2 sent free upon request.

PATENTS PROCURED AND SOLD; your idea will have a cash value when patented; build a business on your idea or pateut and sell it outright; good inventions make fortunes; copyright, trademarks and designs also; BOOK FREE; send sketch to-day.

H. J. SANDERS 2 Crilly Building, Chicago

YOUNG MEN 50

Wanted at once to learn Wireless Telegraphy, and wanted at once to learn Wireless Telegraphy, and be ready for good positions with Wireless Tele-graph Companies who are notified to prepare for passage of new law effective July 1st. Special rates given. Write NATIONAL TELEGRAPH INST. CO. Seattle, Wash. Portland, Orc.

THAT PROTECT AND PAY

Books, Advice, Search and List of Inventions Wanted FREE, Send Sketch or Model for Search. Highest References, Best Results, Promptness Assured.

Watson E. Coleman, Patent Lawyer 622 F ST. N. W. WASHINGTON, D. C.

When writing, please mention "Modern Electrics."

A. A careful study of the subject reveals the fact that the apparatus, as described by our correspondent, is quite feasible and will surely help to control the airship as far as side motion is concerned. This, however, does not take care of a forward or backward motion, and we presume another apparatus would have to be used at right angles with the first one. Aside from this, we think the idea practical and believe that a patent may be obtained on same.

WIRELESS GENERATOR.

(40) Percival D. Lowell, of Washington, D. C., sends a specification of an apparatus to convert 110 volts direct current to 110 volts alternating current of 500 eycles for use in wireless telegraphy.

A. The apparatus shown comes pretty close to an ordinary alternator, such as are on the market already. There is nothing new about this and no patent could be obtained on such a device.

A SENSITIVE RELAY.

(41)Wm. Rethorn, of Chicago, Ill., sends in a lengthy description of a new relay which he thinks might be used in connection with a detector to operate a Morse register.

A. The idea is very similar to the highgrade galvanometers in use now, and while there is no question that the apparatus will work, it could never find application in wireless telegraphy, for the reason that apparatus as the one described where fine wire moves back and forth has too much inertia, and in each case dots and dashes could only be received very slowly with such an arrangement. In fact, we venture to say that the speed would be much less than with an ordinary coherer and deco-herer. Another bad feature of the device is that the wire, making imperfect contact with the carbon blocks, will cause the register to work irregularly.

NEW LOOSE COUPLER.

(42) Albert W. Duy, Jr., of Blooms-burg, Pa., sends in a drawing of a selective loose coupler which presents some original features

A. Although the connections are somewhat complicated we believe that the apparatus has some merits, and while we are not sure that a patent could be obtained on the device, we think it would pay to have a patent attorney make a search for patentability. While there is nothing radically new about the apparatus, the idea of using separate sections of the coil pre-sents some good points which seem to have merit.

AUTOMOBILE REAR LIGHT.

(43) Elmer H. Briggs, of Frankford, Pal, has devised an automobile rear lamp electrically lighted, and on looking this over we find that a number of such devices are already on the market and in actual use on many automobiles. In fact, there are a great many that are much better than

the one shown in the applicant's drawing; and if he will visit any automobile supply store he can easily convince himself that the idea is not new, nor could it be pat-

BUGGY SPRING.

(44) Arthur G. Carlson, of N. Easton, Mass, sends in a drawing showing a spring for rear wheel of a bicycle or motorcycle

and wants our opmion on same.

A. Inasmuch as this department can only give advice on electrical devices, or devices using electricity in connection with them, we cannot give an opinion upon the idea, and advise car correspondent to get in touch with some patent attorney.

COST OF PATENT.

(45) D. H. Ingwasen, of Ballard, Wash., advises he has been working on a patent for three years and wants to know how much it would cost to have the device pat-

ented.

A. An ordinary patent, with one sheet of drawings, costs from \$55.00 np, all depending on the patent attorney and his ability to draw up the patent. If there are one or more sheets to the patent the cost will usually be more, and we would advise our correspondent to get in direct touch with some of the patent attorneys that advertise through our columns. Our correspondent will, no doubt, find the right party through this means.

SECRETS OF SUCCESS—THE ELECTRICIAN.

By Thomas W. Hotchkiss, Vocational Counsellor.

The term electrician covers a wide range of occupations in the study and use of electricity. It includes telegraph and telephone engineering, electric lighting, electric railways, electric-car running, dynamo running, wiring, and power-house work. A boy may begin as a helper in a concern that does interior wiring, may study at home much of the technical science of electricity. and in due time qualify as a practical electrician; but beyond this, there is the field of the professional Electrical Engineer who has had the advantage of a University training for his degree. The one may be the skilled repairer, operator, and installer of electric machinery and appliances; the other designs electric machinery.

The young man can best determine the fitness of his natural qualifications for success as an electrician as the term is ordinarily understood, by looking over the courses of study that must be pursued to enable students to qualify in the various branches of this

Boys, Here is Your Miniature Power Plant

You can have leads of sound fun with a THORDARSON TOY TRANSFORMER. Simply fasten its long connecting cord to any alternating current lamp socket and it will operate small fans, motors, electrical tovs, Ruhmkorff

or other induction coils, ring bells, buzzers and light small lamps. New uses for a

Thordarson Toy Transformer

will occur to you the longer you use In handsome

black enamelled steel case. Practically indestructible Prices are

\$5, \$7, \$8 and \$10

according to type and output.

For alternating current only


Write to-day for circular giving full particulars.

Thordarson Electric Company 509 South Jefferson St. Chicago

Listen LOOSE COUPLER = and VARIOMETER

receiving set with nine different hook ups-


Carry in pocket



change hook up in an instant. Parts sold separate. Descriptive circular for stamp.

MANUFACTURING CO PHELPS Detroit, Mich. 265 Jefferson Ave.,

VAL



We have changed our Gap from the above illustration and greatly improved it $2\frac{V_1}{K}x5\frac{h}{h}$ inch Porcelain Base; Heavy ornamental brass Standards nickel plated—Arms have fine thread with hard rubber knobs, permit of fine adjustment while sending—zinc points V_1 inch long by V_2 inch diameter.

Catalog V_1 H'' free.

J. ELLIOTT SHAW CO., 632 Arch Street, PHILA.

When writing, please mention "Modern Electries."



"WIRELESS" TRANSFORMERS

are guaranteed for two years

1/4 K. W., 12,000 Volts, \$15.00

We've had 30 Years' Experience in Transformer Building

THE PACKARD ELECTRIC CO.

349 DANA AVENUE WARREN, OHIO

—Many Lives— Have Been Saved

BY PROMPT USE OF RELIABLE WIRELESS EQUIPMENT. A RECEIVER SENSITIVE TO THE SLIGHTEST VIBRATIONS FORMS AN IMPORTANT PART OF A DEPENDABLE WIRELESS STATION.—



Holtzer Cabot

receivers have long enjoyed an enviable reputation, they meet the most exacting requirements.

THEY ALWAYS SATISFY

SEND TO-DAY FOR FOLDER 20M3

The Holtzer-Cabot Chicago, Ill.

Brookline, Mass.

FOLDER 20M3
Electric Co.

science. It takes four years of study in a correspondence school, at the rate of two hours a day for six days in the week, to complete the full electrical engineering course. Such a course, though not a complete substitute, corresponds as nearly as possible to a resident college course in electrical engineering. Special courses can be completed in telephone engineering, telegraph engineering, electric lighting, electric railways, interior wiring, or dynamo running, in nine months, a year and a half, or two years.

The difficulties he has to meet in trying to get ahead are the limitations of the human mind in its struggle to grasp the mathematics, mechanics, power and usefulness of the most wonderful element in all Nature—electricity. It is easy enough to carry the tools of the wireman, to have them ready when called for on the job of wiring a house or in laying cables in an electric conduit; but he must have the real talent of the technical student and workman, beyond a mere "taste for mechanics," if he is to reach a paying proficiency.

As a practical electrician, he can earn from \$25 to \$40 a week; but before he qualifies as such his earnings will be less than in many other occupations. There are practical electricians who earn large salaries as managers, superintendents, contractors, draftsmen, and machine builders and operators in the electrical field; and there are electrical engineers whose training, ability, and capacity for work have been completely proved by study and practice who are employed by corporations glad to pay for their valuable services as high as from \$5,000 to \$25,000 a year.—New York American.

WHAT WORRIED HIM.

- "You look worried, Biffkins."
- "I am."
- "Somebody ill at home?"
- "No."
- "Business isn't what it should be, eh?"
 - "That ain't it."
 - "Well, then, what worries you?"
- "I was just wondering how it's going to be possible to heat them aeroplanes in the winter."—Cleveland Plain Dealer.

THE INWESCO HIGH SPEED WIRELESS CODE CARD

- SYSTEM E. A. KERN

which instructs you to read any Wireless Message without difficulty and also enables you to become an Expert Operator. No one interested in Wireless should be without one.

Price 25 Cents

In announcing to those interested in Wireless Telegraphy we beg to state that in the manufacture of our

High Grade Inwesco Standards

that every detail as to

APPEARANCE, EFFICIENCY, WORKMANSHIP and QUALITY

have been taken in consideration and which we offer at prices which are extraordinarily low, when compared with others.

Our goods must be seen to be appreciated and tested to prove their superiority. Everything in each and everyone of our apparatus is of the best, and remember,

THERE IS ONLY ONE BEST-INWESCO WORKS

West New York

New Jersev

Send 3 cent stamp for Catalogue

NOMIE ROTARY MOTOR



The Lightest and Most Powerful Miniature Engine in the World

Type "A" 3 Cylinder 1-4 H. P., weight complete outfit 16 ounces, Speed 2,500 R.P.M.

Type "B" 6 Cylinder 1-2 H. P., weight complete outfit 26 ounces, Speed 2,000 R.P. M.

EFFICIENCY, RELIABILITY AND DURABILITY GUARANTEED

Just the power plant for working models of Aeroplanes, Hydroplanes, Boats, Gyroscopes, Monorails, Fans, etc., etc. Not expensive to operate, only 3 moving parts. Designed on the principal of the famous French "GNOME" aviation motor which holds all world's records. The "NOMIE" is operating with success Model Aeroplanes, Speed model Boats, Gyroscopes, Lynamors, etc.

Dynamos, etc.

All the salient features of our motors are fully protected by letters of patent. Every motor is fully guaranteed for one year, and if you purchase question. Our motors have been adopted by a leading Auto manufacturer for standard equipment as an Auto Starter; another Steam Auto is using it for generating power for Dynamo electric lights. The NOMIE runs on Steam, Carbide Dixide Gas or Compressed Air. With each motor is furnished a reservoir which is charged with 1000 lbs. of Liquid Gas non-explosive, this is our standard outfit.

Price of type "A" motor fully compress.

Price of type "A" motor fully equipped \$15.00. Type "B" \$30.00 F.O B. factory. Those who live in N. Y. City are requested to call on the Electro Importing Co., 69 West Broadway and see the "NOMIE" in operation. ORDER A NOMIE MOTOR to-day. If your dealer doesn't handle our motor, kindly give us his name when sending your order, direct to the sole manufacturers and patentees.


Illustrated Catalogue and list of testimonials on request-

NOMIE ENGINE COMPANY (Ltd) AVIATION FIELD

Models Built to Clients Own Design



CICERO, ILL. 1/4 SIDE VIEW TYPE B NOMIR SIX-CYLINDER



Queries and questions pertaining to the electrical arts, addressed to this department, will be published free of charge. Only answers to inquiries of general interest will be published here for the benefit of all readers.

On account of the large amount of inquiries received, it may not be possible to print all the answers in any one issue, as each has to take its turn. Correspondents should bear this in mind

when writing.

when writing.

Common questions will be promptly answered by mail if 10 cents to cover expenses have been enclosed. We can no longer undertake to furnish information by mail free of charge as in the past. There are as many as 150 letters a day now and it would be ruinous for us to continue acting as a free correspondence school.

If a quick reply is wanted by mail, a charge of 15 cents is made for each question. Special information requiring a large amount of calculation and labor cannot be furnished without renumeration. TITE ORACLE has no fixed rate for such work, but will inform the correspondent promptly

tion. THE ORACLE has no fixed rate for such work, but will inform the correspondent promptly as to the charges involved.

NAME AND ADDRESS MUST ALWAYS BE GIVEN IN ALL LETTERS. WHEN WRITING ONLY ONE SIDE OF QUESTION SHEET MUST BE USED; DIAGRAMS AND DRAW-BINGS MUST INVARIABLY BE ON A SEPARATE SHEET. NOT MORE THAN THREE QUESTIONS MUST BE ASKED, NOR SHALL THE ORACLE ANSWER MORE THAN THIS NUMBER. NO ATTENTION PAID TO LETTERS NOT OBSERVING ABOVE RULES, If you want anything electrical and don't know where to get it, THE ORACLE will give you such information free.

ANCHOR GAP. ELECTROLYTIC IN-TERRUPTER.

TERRUPTER.
(2009.) C. A. Bilms, New Jersey, says:
Q. 1.—Please explain the advantage of using an anchor gap. What systems use it?

A. 1:—About the only advantage we know of is that a loop aerial may be used with a two pole antenna switch. It is connected as shown in the answer to 1945. page 918, in the March issue. It is marked AG in the diagram. It was used by the DeForest system and is now used by the United Wireless Telegraph Co.

Q. 2 .- Would an electrolytic interrupter work on six volts, using a I inch coil?

A. 2.-No, the electrolytic interrupter requires at least 30 volts before it begins to operate.

INSULATED GROUND WIRE.

(2010.) C. R. Eldrege, Massachusetts, asks:

Q. 1.—Do I need to insulate my ground wire, using a quarter k.w. transformer?

A. 1.—It is not absolutely necessary,

but it is better to do so.

Q. 2.—Is an antenna 100 feet long and 30 feet high, seven strands connected in the middle, with a good receiving set capable of doing 1000 miles?

A. 2.-You might do 1000 miles under freak conditions, but your aerial is hardly

high enough.

Q. 3.—What is the best kind of wire, and what could I make to reach a wave of 2000 or 3000 metres in sending?

A. 3.—For a helix aluminum wire about as good as anything. For an oscillation transformer copper ribbon is the best. The amount to be used depends on the size of your transformer and the capacity of your aerial.

WIRELESS SCHOOLS. TYPE E TUNER.

2011.) Clyde Price, Indiana, inquires: Q. 1.—Does Mr. Marconi have a school

teaching wireless telegraphy, and if so where is it located?

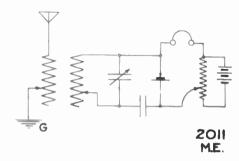
A. 1.—The Marconi Company maintains a school somewhere in England for training operators for its service.

Q. 2.—What is the address of the Philadelphia Wireless School mentioned in Modern Electrics?

A. 2.—Skerritt Building, Ridge Greene Streets, Philadelphia.

Q. 3.—I would like to have a diagram of what is known as the "Type E" tuner.

A. 3.—The type E tuner is the loose coupled set used by the United Wireless Co., and is connected up as shown below.



WIRELESS CONTROLLED BOAT.

(2012.)Albert W. Anderson, Texas, writes.

I am constructing a model boat which I intend to drive by wireless. The boat is four feet long, twelve inches wide and

ten inches deep.
Q. 1.—What instruments should mount on the boat, and what size?



ELECTRICAL

MAILED FOR 6c. in stamps or coin which may be deducted on first order of \$1

CELEBRATED FERRON

DETECTOR
yet remains the peer of all
sectors licensed for private
ase PRICE ONLY \$5,00



The Ferron Detector contains to same high grade crystal and adjustment equally as admir-ole as the Pyron Detector li-med for commercial use which lls for \$0.00. License for tivate use permits of low price, ration in Georges writes: patron in Georgia writes; Put Ferr n in circuit and sily picked up several ships f Norfolk and New Orleans. If Norlick and New Orleans, ilso land stations. Signal-came in so loud I could hear them with telephones removed from

OUR LOW PRICES ON WIRELESS SQUIRM COILS Makes Our Competitor

Last month a competitor that has the advantage of seeing our advertising in advance, almost went into hysterics at our low prices on wireless coils They met our prices but could not meet our quality. They claimed we forced them to sell their coils at a loss, and that we were making our profit on something else Neither statement is true. We can buy their coil from them and sell it for less than our coils, and make more money. But-No, we will be more than fair. We will now repeat this unprecedented offer for another month, just to cause more excitement. Read their reply this month. They have undoubtedly read our add.



1-2 K. W. Transformer Coll without Vibrator \$6.25

J. J. DUCK, 432-434 St. Clair St., TOLEDO, O.

EVERYBODY'S DOING IT --- WHAT? LEARNING TO USE SLIDE RULES — WHY?



Because the Richardson Direct Reading Slide Rule is so simple that a child can operate it, be-

Ex-Chief Electrician U. S. Navy.

G. W. RICHARDSON 4206 24th PLACE, CHICAGO, ILL.



YE! HEAR YE! \$2.00-OPPORTUNITY-\$1.00 HEAR

\$2 is the regular price of this excellent Detector Stand, but as an advertisement for the next sixty days ONE DOLLAR will make you the owner of one of these useful and ornamental trouble-savers.

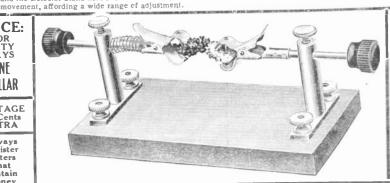
And please remember—don't forget—I am the manufacturer of the VIBROPLEX transmitter, the sending machine of

Naturally all of my wireless instruments embody the same perfection of design and construction as the VIBROPLEX and the Detector Stand here shown is no exception to this rule. The clamps have an eccentric as well as a longitudinal

PRICE: FOR SIXTY DAYS ONE DOLLAR

POSTAGE 20 Cents EXTRA

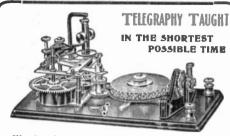
Always Register Letters that Contain



NO Minerals or Crystals are Supplied with this Instrument

If you want a Tuning Coil that is in a Class by itself I have it.

Money HORACE G. MARTIN MANUFACTURER OF FLECTRUME 78 & 80 MURRAY ST., NEW YORK, N.Y., U.S. A



The Omnigraph Automatic Transmitter combined with standard key and sounder. Sends your telegraph messages at any speed just as an expert operator would. Five styles \$3 up. Circular free.

Omnigraph Mfg. Co., 393/2 Cortlandt St., New York



Learn Wireless, Railroad, and commercial telegraphy; classes day and evening; latest wireless apparatus used; pupils receive wireless messages from ships and stations many miles away. Write or call for descriptive matter and terms.

call for descriptive matter and testing the PAINE Uptown BUSINESS SCHOOL
The PAINE Uptown BUSINESS SCHOOL
New York City Box A" 1931 Broadway, near 65th St.,

LEARN WIRELESS BY MAIL.

This is your opportunity to study wireless right in your own home. Wireless men in demand. Let us send you First Lesson Free. Our course is thorough, complete, practical and up-to-date. Write to-day.

KENOSHA WIRELESS SCHOOL AVENUE M KENOSHA, WIS.

Brooklyn Celegraph School

LEARN TELEGRAPHY; telegraphers wanted, both sexes, or wireless, commercial and railroad; account new 8-hour aw; salaries \$14 to \$30 per week; easily learned; day or vening; positions assured.

BROOKLYN TELEGRAPH SCHOOL
313 Fulton St., near Borough Hall, Brooklyn
Catalogue free
LARGEST AND OLDEST TELEGRAPH SCHOOL

WIRELESS LEARN

Learn to be an expert wireless operator. The course given by this school is up-to-date and practical. We teach the student how to become an expert in the shortest possible time. Day and evening classes. Call or write to-day for plan and terms.

BARRETT'S WIRELESS SCHOOL,
New York City.

SUMMER COURSE IN WIRELESS ENGINEERING

Starts July first. Students may enter Operating class at any time. Graduates with Western Union, United Wireless, and Postal Telegraph Companies.

BOOKLET "X" Free to any address. EAST SIDE Y. M. C. A. TELEGRAPH SCHOOL 153 East 86th Street, New York City

STUDY
This new profession offers unlimited opportunities to the young man who wants to learn wire learn how to become a licensed wireless operator and best commercial instruments obtainable and is in direct communication daily with shore stations and ocean steamers. Students who complete our course readily obtain positions with wireless and steamship companies. Endersed by leading autherities. Write or call teday for free bookiet "A." with complete plan and terms.

SHI INFIRIL CUMMI AS WIRFIRC THECEDRAY

PHILADELPHIA SCHOOL OF WIRELESS TELEGRAPHY Skerrett Bldg. Ridge & Green Sts. Philadelphia, Pa.

A. 1 .- A sensitive coherer, together with the necessary tapper and a sensitive relay, together with the necessary battery for operating the relay and tapper. will also probably need a small tuning coil. Possibly the relay and tapper may be operated by the same battery which furnishes power for the motor, if not, ordinary flashlight batteries may be used. It will be necessary, of course, to mount a small aerial on the boat and this should be as long and as high as can be conveniently made.

2.--What apparatus should I install 0

at landing? What size?
A. 2.—At the landing you will need a one-inch spark coil with the necessary battery, a small high tension sending condenser, spark gap, and an aerial which need not be of very large capacity.

Q. 3.—Should the field of the motor be

a permanent or electro-magnet?

A. 3.—It makes no great difference whether the field of the motor is a permanent magnet or an electromagnet. motors, having permanent magnet fields, as a rule are more bulky, and do not develop as much power as those with electromagnet fields.

SPARK COIL.

(2013.) Samuel W. Murphy, Jr., New

York, writes:
Q. 1.—I am thinking of constructing a spark coil with a core 10 inches by 1 inch. The primary to be wound with 3 layers of No. 18 DCC wire. The secondary to be wound with a pound and a half of No. 30 enameled wire. Is such a coil practical, and what spark will it give?

A. 1.—Your coil should work all right and give a spark about 1/2 inch long.

Q. 2.—Do you know a good, reliable firm where I can purchase said wire?

A. 2.—The wire may be purchased from the Electro Importing Company or any other good supply house.

WANTS A HOOK-UP.

(2014.) Nellie B. MacQuarrie, Massachusetts, writes:

Q. 1.—Please give me the best hook-up for the following instruments, and can you suggest anything that I can add, or do to improve the set? The instruments are: loose coupler, primary 13 inches long, 8 inches diameter, wound with No. 22 bare copper wire, secondary 11 inches long, 7 inches diameter, wound with No. 28 SCC magnet wire, with taps taken out every % inch; a double slide tuner 14 inches long, 3 inches diameter, wound with No. 22 bare copper wire; 2 loading coils, one a 7 step, each wound with No. 24 enameled wire; three detectors, galena, iron pyrites and silicon; fixed and slide plate variable condenser, and phones 2000 ohms. Have buzzer test also.

A. 1.—Here is your hook-up. It is not necessary to add anything to your set. Rather we would suggest that you get rid of the double slide tuner and one of the loading coils, unless you want to receive from stations operating on extremely long wave lengths. For all ordinary wave lengths a loose coupler, one fixed con-

TRANSATLANTIC 2,800 Ohms

BRANDES

Either illustrated pair of receivers are guaranteed to beat anything on the market for long distance

ading at the same price.
THE TRANSATIANTIC RECEIVERS are very light THE TRANSATIANTIC MERCHISMS are very light in weight and used extensively for professional work THE SUPERIORS are undoubtedly the best amateur receivers made, and can't be duplicated anywhere for the money.

If the above statement does not prove true, you may return the receivers, and your money will be refunded immediately.

TRANSATLANTIC SET, - \$9.00 SUPERIOR SET. - - 5.00 SUPERIOR SET. -Send for illustrated pamphlet on

Receivers and Hot Wire Meters.

C. BRANDES, INC. 111-113 BROADWAY, NEW YORK

AGENTS FOR SAN FRANCISCO—FORD KING, No. 163 Belvidere Street AGENTS FOR LOS ANGELES—C. E. Cook Electric Co., No. 745 So. Spring St..



— HI-GRADE WIRELESS — AND FIFCTRICAL SPECIALTIES

You save money when buying your wireless instruments from us. The best and largest stock in the east, prompt shipments.

Send for Catalogue.

JOHN Y. PARKE & CO.. 129 North 7th Street PHILADELPHIA, PA.

ETECTORS



SOMETHING NEW

in the detector line, SIMPLICITY, EASE AND PERMANENCY OF ADJUSTMENT. Hard fibre base Heavily nickeled plated. \$1.50

Merker-Flocker Electric Co. 957 Liberty Ave. Pittsburgh, Pa

ELECTRICAL SUPPLIES

Cheapest in the State—Compare Our Prices

No. 14 S.B.R.C. Approved Wire \$5.50 per M. No. 18 Reinforced Lamp Cord 16.00 per M.

Woven Loom 1/4-inch, \$17.00 per M., \$4.50 per 250 ft. Iron Conduit 1/2-inch \$33.00 per M. Union Switches, Boxes, \$11.00 per C. .12 each

S. P. Flush Sw. Plates of any finish, 3-Way Flush Sw. Plates of any finish,

Hubbell Shade Holders \$3.50 per gross Cleat or Concealed Rosettes \$5.50 per C. Pull Sockets, 1/8-P. B. or B. B. 26.00 per C. Refilled Lamps (as good as new),

4 to 16 C. P.......\$6.00 per C. Iron Boxes and Covers..... Wood Brackets 2,00 per C. Glass Insulators 2.00 per C. 3-Inch Round Outlet Boxes....... .07 each 1/2-Inch A. or B., V. V. Fittings Entrance Fittings, with Bushings

A-2 Wire Grip Moulding 1.15 per C.

ASK FOR PRICES

M. RUTKIN

287-89-91 Fifteenth Ave.,

Newark, N. J.

Motors for Wireless Stations

1-12 and 1-8 H. P. Direct and Alternating Current Motors

VARIABLE SPEED SINGLE PHASE Motors that absolutely will not heat



These machines are the Wireless Operator's ideal as the most practical means to operate the modern Rotary Spark

They are equally well adapted for Washing Machines, Vacuum C camers, Air Purifiers, Ventilating Devices, Coffee Mills, Meat Choppers, Printing Presses, etc., etc.

Deutal and medical work a specialty. Positively the best motor for use where motor-driven work is necessary = greatest power—highest efficiency.

Write at once for prices and catalog Let us figure on your requirements

BARNES MFG. CO. 777 Belmont St. Susquehanna, Pa.

ELECTRICAL INSTRUMENTS AND FINE MACHINERY

Novelties and specialties, inventions developed, special tools, dies, patterns, gear cutting, repairs, etc., machine work.
Experimental and model work a specialty.

Let us know your requirements.

E. V. BAHLLARD CO. 18-24 Frankfort St., cor, William St., New York

SPARK GAP

WHICH MAY ALSO BE USED AS A

MINERAL DETECTOR

Base is of black composition, and is fitted with polished binding posts. Rods are zinc with hard rubber knobs. By mail 5c extra—send for Free Catalogue,

VAIL SUPPLY CO. 265 NINTH STREET BROOKLYN, N. Y.

WIRELESS COIL BARGAINS
% inch coil\$1.85 1 inch coil der 50.
38 1DCH COH
% inch coil \$1.20 2 inch coil \$7.00
Aluminum Wire, No 14 gage, per pound
Galine and Silicon in large pieces, per piece\$,25
Send a two cent stamp for our cata-
logue: no attention usid to postale
The Broadway Wireless & Elec. Nov. Co., 780 Broadway, Brooklyn, N. Y.

CHEMICALS ESPECIALLY EXPERIMENTER

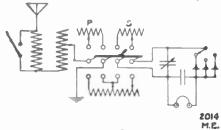
SPECIAL OFFER

We have prepared a special catalogue for experimenters, and are making a 6 month Special Offer to introduce our goods. Send stamp for Special Experimenters' Catalogue.

THE S. & S. CHEMICAL CO. 139 No. Main St. Phillipsburg, N. J.

When writing, please mention "Modern Electrics."

denser and one variable condenser detector and phones are all that are necessary.



Q. 2.—Will you also tell me how to reckon my receiving distance?

A. 2.—See article "Determining Range of Radio Telegraph Stations Mathematically," in the March issue.

HELIX. COIL TROUBLE. (2015.) Charles E. Huber, Delaware, writes:

Q. 1.-Kindly give me data for making a helix for a one inch coil.

A. 1.—Ten turns of No. 6 aluminum or copper wire spaced ½ inch apart on a frame 6 inches in diameter.

Q. 2.—I have a coil that has three binding posts on the primary, and when connected with 110 volt A. C., and an interrupter, and I throw the aerial switch on. the vibrator vibrates (this is when there is no primary circuit), but as soon as I press the key, the action of the vibrator stops and a funny buzzing sound is heard in the coil box, and no spark occurs at the secondary terminals. Kindly tell me why, and how to remedy this strange action.

A. 2.—You have probably got the primary circuit connected up wrong. We would suggest that you write to the maker of the coil, to find out how it should be connected with batteries, after which you can probably figure out how to connect it to the 110 volt alternating circuit with the electrolytic interrupter. We never heard of a spark coil, except an automobile coil, that had three binding posts on the primary side.

3.—Kindly give me data for a 3 inch coil.

A. 3.-Core 111/2 inches long, 11/4 inch diameter; primary winding, 2 layers No. 14 DCCC; insulating tube between primary and secondary, inside diameter 1% inch, wall 3-16 inch; diameter of secondary pies, 4 inches a number of pies 30. Limith of secondary inches; number of pies, 30; length of sec-ondary winding 9½ inches; weight of secondary wire 3 pounds; number of secondary wire 36 SSCC; area of tinfoil in primary condenser 2,400 square inches; primary volts 14.

LOOSE COUPLER. George W. Hobart, Massachu-(2016.) setts, writes:

Q. 1.—Please tell me if a loose coupler can be used without a variable condenser, A. 1.—Yes, it can be used, but gives better results with a variable condenser across the secondary.
Q. 2.—Please give dimensions for helix


for one inch spark coil.
A. 2.—See answer to 2015.

Q. 3.—Please give hook-up for silicon

SENDING AND RECEIVING WIRELESS OUTFITS

-- PORTABL

IDEAL SETS FOR HOME, PICNICS, CAMPING OR BOATING




No. 796 – \$5 Value **\$3.90**

Sends 1/2 to 1 Mile-Receives up to 500 Miles

Sends ½ to 1 Mile—Receives up to 500 Miles

This new, up-to-date, guaranteed, portable set, consisting of one ½-inch spark coil, equal to the average ½-inch existing of one ½-inch spark coil, equal to the average 2-inch spark coil, equal to the a



No. 800: \$8.50

\$15.00 Value

Sends 8 to 10 Miles. Receives 600 to 800 Miles

New-Up-to-Date-Guaranteed

IRELESS SPARK COILS

No. 200	1/4	in.	eoil													82,00
No. 201a	3.4													۰		. 3.00
No. 201b	1/2	* *	* *							٠						3,30
No. 201c	3,	1 .						h		٠				۰		3.65
No. 202	1										,	,			۰	3.93
No. 203	15		٠.						,					٠		. 5.50
No. 204	13		* *							,		,	۰		٠	. 7.75
No. 205	11	5 *								,		,				.15.50
No. 206	1	4.0														25.00
No. 207	G									,						20.00
No. 208	>			,	h		۰	,								75.00
	_		_	_	-	=	=	=	-	=	=	=	Ξ			

For the Beginner



No. 797 Mounted on Solid Oak Base Receives up to 500 Miles

This consists of a combination universal detector: 7 : ohm

By Mail 32c Extra

DON'T BUY BEFORE WRITING US. SEND AT ONCE FOR CIRCULAR M.

Laboratories 255 Washington St. (The House of Wonderful Values) **NEW YORK**

General Offices 92-94 Murray St.



enables my students to become proficient in a short time. I have the oldest, largest and best telegraph and railway instruction school in America. Established 1874. Thousands of my former students successfully employed everywhere. Railway and train dispatchers and Western Union Telegraph wires in classrooms. Complete high power wireless station, also an unexcelled course in railway accounting as applied to station agency work. ENROLL NOW.


Steady Work-Good Wages-A Bright Future

Expenses very low and may be earned while learning. Easy payments and many other big advantages. Large illustrated catalog tells all. FREE. Write for it now.

GEO. M. DODGE, Pres.

DODGE'S INSTITUTE OF TELEGRAPHY VALPARAISO, IND.





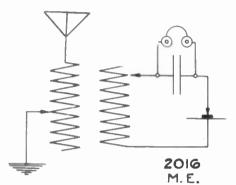
we have been making porous cells since 1855. We are the makers of the famous Gray & Clark Patent Reinforced Top Cell. We make to order any kind of a

or jar if it can be manufactured on a practical scale. If you have occasion to use porous cells or earthenware jars for batteries or other purposes, get in touch with us at once.

NEW ENGLAND POTTERY COMPANY, 149 Condor St., East Boston, Mass.

detector, fixed condenser, loose coupler and 1,000 ohm head set.

A. 3.—Here it is.



WEEDING OUT TUNER.

(2017.) B. L. Miller, Illinois, writes:

Q. 1.—Will you kindly tell me how much wire No. 27 DSC and No. 30 DSC to buy for winding the primary, secondary and weeding out circuits on the "Selective Tuner with Weeding Out Circuit," by H. H. Holden, described on pages 46 to 50, inclusive, of your book, "How to Make Wireless Instruments"?

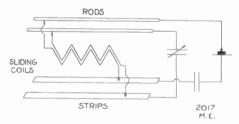
A. 1.—You need about $\frac{1}{4}$ 1b. of the No. 27 and about 2 oz. of the No. 30.

Q. 2.—Would enameled wire of same sizes mentioned be as efficient as the DSC?

A. 2.—Enameled wire would not be as efficient, but the difference would be slight.

Q. 3.—Will you please give me diagram of connections from secondary and weeding out circuits to brass strips on bottom of tube and brass rods running through to binding posts?

A. 3.—Here is your diagram.



SENDING AND RECEIVING SETS.


(2018.) L. O. Buckner, New York, writes:

Q. 1.—What instruments would I need for a wireless, receiving 250 miles, using 1,500 ohm phones, sending 25 miles, with an aerial 60 feet high at one end and 50 feet at the other, and 60 to 100 feet long? Also, how many dry cells needed?

A. 1.—Sending spark coil, 2 or 3 onequart Leyden jars, oscillation transformer, spark gap, 12 volt battery. Receiving 2 or 3 slide tuner, a good crystal detector, one fixed condenser, one variable condenser, and your phones.

Q. 2.-Please give hook-up for same.

Λ. 2.—Here it is.



The Efficiency of Our Instruments

ARE KNOWN THROUGHOUT THE COUNTRY

Our Loose-Coupling Tuner Is the acme of perfection, and increases the efficiency of your station fully 50 per cent. Price complete, \$8.00 Send 2c stamp for complete catalogue. No postals answered.

Brooklyn, N. Y. T. WIRELESS CO., 1040-a Broadway, THE I. W.

There are XX chapters in all, XIX carrying you from the fundamental principles of electri-There are XX chapters in all, XIX carrying you from the fundamental principles of electricity on through the various branches to a point where the careful student comprehends the complete designing, care and operation of a dynamo or motor, and one chapter on electric automobiles, outlining their construction, care and operation, and all about storage batteries and how to handle shem. Each subject is carefully written and to the point. After a student studies a subject, he is questioned on that subject in such a manner as to bring clearly to his mind the points he needs to know regarding same. The book contains a dictionary defining 1500 Electrical Words, enabling the reader to ascertain the meaning of any electrical word, term or phrase used in this book, as well as hundreds of others in common use. All required tables necessary in the study are in it.

\$2.00 PER COPY—SIXTH EDITION—30,000 COPIES SOLD. The offer we make of refunding money if book is not satisfactory upon examination is AN UNUSUAL ONE in connection with the sale of a book. But we have no fear of its return. Your decision will be what thousands of others

not satisfactory upon examination is AN UNUSUAL ONE in connection with the sale of a book. But we have no fear of its return. Your decision will be what thousands of others have been. Money would not buy it if it could not be duplicated. We could print testimonials by the hundreds. It is best to order and be your own judge of its merits.

Armatures and Fields Wound—Commutators Filled.

CLEVELAND ARMATURE WORKS, Book Dept., 4732 St. Clair Ave., FASI CHYELAND, OHIO

Experimenters Supply House

Mica or micanite in sheet or any special forms, samples for stamp Aluminum, iron, steel, brass, copper, bronze, in sheet, strip, rod, wire and other forms. Platinum, fine and sterling silver for all purposes. Small parts for anything Small accurate machine and bench work for amateurs a specialty. If you need machine tools, small lathe, vices, pulleys, small gas or oil engines, write us. Small parts for condensers, detectors, rotary spark gaps, transformers, and anything electrical, state your requirements. Books upon any subject Lists for stamps.

WOODSIDE ELECTRICAL SHOPS, Newark, N. J.

Electricians

are you up-to-date in house wirning for wiring bells, lights, annunciators, gas lights, burglar alarms, telephones, fire alarms, etc.—everything known in house-wiring to date, for saving time aud material. These drawings are bound in the form of a flexible book (9 x 12) for convenience in using on the job. No one interested in house-wiring can afford to be without these drawings as they're a house-wiring due atting the without these drawings as they're a house-wiring oduceation in themselves. Send for them, and if they don't make you more efficient as a wireman and save you a hundred times their cost as a contractor, return them and money will be refunded.

times their cost as a countries of the cost as a San Francisco, Cal. 462 Sanchez Street,

Four Extraordinary Offers

To make this our banner subscription month, we are willing to make the following FOUR WONDERFUL OFFERS. Frankly, we would like to see your name appear among the 55,000 readers, who are now regular subscribers to MODERN ELECTRICS, among the 55,000 readers, who are how teginal statements in order to do so, are willing to go to an EXTRAORDINARY EXPENSE never before attempted by any magazine.

OFFER No. 1. Send us \$1.50 cash, stamps, or money order, and in return we will send you; I--Modern Electrics for one year (next issue free) 1-- Modern Electries for one year fact issue free 2-Rook. How to Make Wire less Instruments, cost 3-- Book. The Wireless Telephone, by H. Gernsback, cost 4-- Book, Construction of Induction Colls and Transformers, by H. W. Scort, cost (If books are to be mailed add 6c postage) Total Net Saving, \$.75

OFFER No. 3. Send us \$1,50 cash, stamps, or money order, and in return, we

(Mail charges for items 2 and 3 45c, extra) Total Net Saving, \$.75

GREAT WIRELESS OFFER No. 2.

end us \$1.50 cash, stamps, or money order, and in return, we I send you; will send you:

1-Modern Electries for one year (next issue free)

2-Wireless Code Chart, cardboard, size 9312 in Morae, Navy and Continental codes.

3-Wireless Chart with 20 Wireless Standard "Hook-Ups"

4-Join the Wireless Association of America and Wireless Pin, including Official Wireless Blue Book, 32 pages, and 13x10 in, thart of U.S. stations.

5-Any one of the three books shown in offer No. 1 30 \$2.25 Total

(Mail charges for Items 2, 3, 4, 5, 6, 8c, extra)

Total Net Saving, \$.75

OFFER No. 4.

Send us \$1.50 cash., stamps, or money order and in return we

Total Net Saving, \$.75

The offers as shown must not be changed nor can articles from any one offer be exchanged with any article of another offer. The selection is quite complete and we are positive that you will find a suitable offer among the four. IMPORTANT: For Manhattan and Canada, add 35c.; Foreign, 60c.

MODERN ELECTRICS, 231 Fulton St., New York, N. Y.

AERONAUTICS

The Leading British Monthly Journal Devoted to the Technique and Industry of Aeronautics.

(FOUNDED 1907)

Yearly Subscription One Dollar, Post Free Note: A specimen copy will be mailed free on receipt of 10 cents. - HEAD OFFICE: -

3 London Wall Bldgs., London, England American Office: 250 West 54th St., New York


AERONAUTICAL HEADQUARTERS

Complete stock carried of material for all models at prices that will surprise you. Our big catalogue gives tull instructions for holding contests and illustrates and describes every part with proper methods of construction. This catalogue should be in the hands of every boy who is interested in aeronautics; send for it now.

For a limited time only we will send free with each catalogue a copy of the Boy Scout's Review and Aeronautical Bulletin, containing History of Model Aeronautics in America. Send 5c. in stamps today and get it by return mail.

AERONAUTICAL BUREAU

Room 218 World Bldg , Park Row, New York City



Absolutely Free

Sfoot Blerint Model Aero-plane, knockplane, knod down; wood

cut to size and marked to correspond with detail blue-

rint abo all other material, with full printed instructions, with which any boy can assemble it. To the first 100 Boys sending me one dollar for four of my silk four-in-hand ties I will forward with same an aeroplane postpaid FREE. These ties can readily be sold 25c to 50c each.

L. M. WYGANT

335-337 Fulton St.

Brooklyn, N. Y.

Model Aeroplanes & Accessories

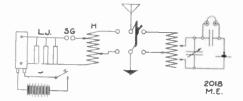
We manufacture the highest grade of seroplane models on the market.

Every part is well made from the best of materials and in exact accordance with the designs submitted to us. We have not a start accordance with the designs submitted to us. We carry a complete stock of stock models of all descriptions—miniature pneumary a complete stock of carcemories of all descriptions—miniature pneumary hereis, ball-bearing shafts, turnbuckles, eyeholts, light model wood. Para rubber, wire, etc. Our simple and compound elastic motors are the materials and of our prices are very reasonable. Send at once for our catalogue 6, and see particulary our labor saving elastic motor winder.

Acro Mfg. & Accessories Co.

18 Dunham Place

Brooklyn, N. Y.



CLOSED CORE AUTOMOBILE COIL.

(2019.) Clarence C. Hess, Illinois. writes:

Q. 1.—Could it be possible to ignite an automobile with a closed core transformer and could the transformer be operated with the magneto? The purpose of using the transformer is to do away with the troublesome vibrator.

A. 1.—It might possibly be done, although we never heard of its being tried. The Splitdorf and Remy people make ignition systems similar to this, except that they use open core transformers, and have a mechanical interrupter in the primary circuit, the interrupter being mounted on the end of the magneto armature shaft.

SPARK COIL VOLTAGE.

(2020.) Roy F. Pittman, Califor

California. writes:

Q. 1.—Should a wireless receiver buzz?

A. 1.—Yes.

Q. 2.—How many volts will a one inch

spark coil give? .\. 1.—20,000.

3.—Is iron or steel wire as good as ().

aluminum wire, and why (for aerial)?

A. 3.—No. Iron or steel wire is not as good as aluminum, for the reason that they have a choking effect on the high frequency current used in wireless telegraphy.

ELECTRICAL DICTIONARY. (2021.) J. Edgar Finn, New writes:

Q. 1.—Please tell me the author of a good electrical dictionary now on the market.

A. 1.—Webber's Pocket Electrical Dictionary, 25 cents; Sloane's, \$3.50.
Q. 2.—Where can I purchase an aerial grounding switch (100 amp.)?
A. 2.—Any good electrical supply house

can furnish one of these switches.

Q. 3.—Where can I get a copy of the Marconi Time Chart?

A. 3.—Marconi Wireless Telegraph Company, 27 William street, New York

CONDENSER TROUBLE.

(2022.) Lawrence McGrath, Massachusetts, writes:

Q. 1.—I have had considerable trouble the last two weeks. The trouble is, I send messages to a friend by wireless as he gets it O. K. and answers me. The first time I send, it works all right, but I don't like the tone. It is a sort of harsh tone. I want to get a low tone, but can't seem to get it. As I said before, when I first send, it works fine, but after I have sent, say about five minutes, the condenser has a buzz or arc to it, and it will not spark in gap until after that noise is over in the condenser. The condenser is in linseed oil. I am using a ¼ k.w. transformer. It



How to Design a Modern Aeroplane

By E. R. ARMSTRONG


FREE: The above volume consisting of the eight bound numbers of AERO containing this comprehensive, practical treatise, simply told so that you can understand it. It includes designs for a speed monoplane and a weight-carrying biplane. It will be sent free to readers of MODERN ELECTRICS who subscribe to AERO, America's Aviation Weekly, on or before July 1, 1912.

AERO is recognized throughout the world as the only authoritative aviation journal im America.

Founded in 1910. It is fully illustrated, size 9x12 inches. Besides covering the full-sized aeroplane, dirigible, and balloon field, it gives practical informa-

tion weekly on the construction of model aeroplanes, gliders and kites. It publishes the officiabulletin of the Aviation Association of America, the national junior governing body Subscription \$3 a year, including the above book free. Six months, \$1.75. Three months, \$1. Sample copy at your newsdealers or from us, 10 cents.

AERO, 315 North 8th Street, St. Louis



2 reet long (\$1,00) 5 other models

A 2-FOOT MODEL AEROPLANE—\$

We will send postpaid an exact model of any of the following popular machines, Wright, Curtiss, Farman, Blerrot, Anthinette, Demoisselle. They are made of durable materials, measuring two feet across the planes. Easily put together by following very complete directions sent with seals model. Each part distinctly numbered to correspond with a detailed blue print. Machine built on scientific lines. A good chance to istudy avisation: You may suggest an idea that will yield a fortune. Pomput shipment insured. Be sure to state style desired (\$1.00 money order or stamps).

Be sure to state style desired (\$1.00) money order or stamps.

PICELLER AEROPLANE CO.

1228 Fulton Street, Brooklyn, N. Y. Dept. B.

BOYS ELECTRICAL POWER PLANT KNAPP DYNAMO MOTOR

Type S 6 Volts 4 Amperes





To introduce our new Hand Drive we will ship one free of charge on receipt of \$5.00 for the Dynamo Plenty of other Specialties. Catalog on request. Ask for name of our dealer in your city.

Knapp Electric Novelty Co.
517 West 51st Street, New York

LICENSED AGENTS FOR THE BALE OF PERIKON CRYSTALS

By the Wireless Specialty \$1.00 per Set LONG DISTANCE WIRELESS CO. SUPPLIES

CEO. S. SAUNDERS & CO.
168 Washington Street BOSTON, MASS. 11 Devocable Street

"AERONAUTICS"

Oldest Aero Journal. American authority. Purely practical. Subscription \$3.00. Compare a free sample copy with any other magazine.

SPECIAL TO M. E. SUBSCRIBERS Yearly subscription \$2.00—or \$1.50 book free with subscription at \$3.00. Send for sample and mention M. E.

"AERONAUTICS"
250 West 54th St., New York



E.B. MF C.CO. "S BROADWAY No. 602 "ULERY" Electricians Tool A HANDY PRACTICAL NECESSITY Pocket Book, Knife,



Reamer. File, Saw Chisel, Screw Driver, Cork Puller,

Sold With An Unlimited Guarantee This outfit is practical, yet so small, being contained in a Leather Pocket Book 1% x 3% inches, is, by carrying it in your pocket, always at hand

Tool

Firmly Attached

to Knife

Second

for immediate use.

Invaluable to electricians, experimenters, amateurs, central station men, as well as around the camp, shop, factory, office, warehouse, automobile, farm, bleycle, motorcycle, home, etc.

Sent postpaid on \$2.25 each, receipt of PRICE Use it 5 days and if not satisfactory, return it and we will refund

U. J. ULERY CO., 25 V Warren Street, New York, N. Y.

A RED DEVIL PLIER GUARANTEED QUALITY This No. 1025 THIN NOSE slip joint combination plier is DROP FORGED TOOL STEEL 6 -in long. Gun Metal Finish. 5&H CO NY USA 1025 50c. Has knurled handles. It's the Has knurled handles. It's the handlest plier you ever used in your life. The THIN NOSE is a feature. You should use this RED DEVIL PLIER on your auto, boat, battery, wireless, or in fact anywhere, it's so practical.

Your local dealer has it. Ask for Red Devil, No. 1025, but if you can't get it locally, send us 50c and your dealer's name and one sample pair only will be sent you prepaid.

SMITH & HEMENWAY CO.

152 Chambers Street

New York, U. S. A.

The Lagest Makers of the BEST Pliers in the World.

is really a ½ k.w., but am using a k.w. Am using a water resistance to reduce power, but it seems to me that I am not reducing it enough. I am using about 18 glass plates for condenser, but I get such a spark that it fills the gap up on the outside edges. What is the cause of this trouble?

A. 1.—It is probable that one of the condenser plates is punctured or that the margin at the edges of the plates is too small; also, it would be better to use transformer oil instead of linseed oil.

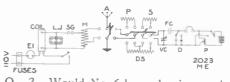
HOOK-UP. GROUND WIRE.

(2023.) Fred Gray, Illinois, writes:

Q. 1.—Please give me a hook-up for the following instruments: 1 acceptance.

the following instruments: Loose coupler, two slide tuning coil, fixed and variable condensers, galena, and electrolytic detectors, with a potentiometer, batteries and a two point switch, to be used for either galena or electrolytic detectors. For sending: E. I. Co. interrupter, used on 110 volt A. C. spark coil, key, helix, six jar condenser and a spark gap.

A. 1.—Here it is.



Q. 2.-Would No. 6 bare aluminum wire do for lightning ground, if not, tell me what size, etc., I have to have?

A. 2.—Your ground wire should be at

least equivalent to No. 4 copper. This would require about No. 2 aluminum.

LOOSE COUPLER DATA. (2024.) E. A. Holmberg, New York, writes:

Q. 1.—What gauge of wire would be suitable for the primary of a loose coupler. size of primary 6 inches diameter by 6 inches long, and what size secondary should I use in connection with the above

primary, wound with what gauge wire?
A. 1.—Use No. 22 B. & S. for the primary and No. 24 or No. 26 for the secondary. Make secondary core 6 inches long ary. Make secondary core 6 inches long by 5½ inches in diameter.
Q. 2.—Would enameled wire be the

best for both primary and secondary, and,

if not, what would?

A. 2.—Bare wire wound as close as possible without touching is better than anything else, although enameled will do very well.

3.—How many layers should be wound on the secondary?

A. 3.—There should be only one layer on both primary and secondary.

BUZZER TEST. (2025.) Ralph Jones, Oklahoma, writes: Q. 1.—I am using a buzzer test and have the vibrator contact screw grounded. The detector tests O. K., but I find that this is not a good test, as I have to readjust while I am receiving. Can you give me a better way of testing other than the electric light method?

A. 1.—Instead of grounding your vibrator contact, connect it to one side of a



Your Chance Awaits You Somewhere

This country abounds with opportunities—chances ready and waiting for the trained man.

Business men in all lines are seeking trained men-men that can "produce." You may find your chance right in your own town if you have the training to "deliver the goods." Training produces wealth, happiness, comforts, independence.

What the world wants of you is success. And what you want is success.

I. C. S. Courses have taken the pick out of the laborer's hands and replaced it with the civil engineer's transit; they have taken the lathe hand from behind the machine and placed him at the draftsman's board; they have lifted the fireman from the boiler room and set him in the chief engineer's chair; they have transformed carpenters into Architects; clerks into Advertising Managers; masons into Contractors; apprentices into Mining, Mechanical, and Electrical Engineers.

THE CHANCE THAT CAME TO FINE

I was a stationary engineer, earning \$18.00 a week, when I enrolled with the I. C. S. for the Electric Power and Lighting Course. I became an applicant for the position of Electrician at the new plant of the borough of Lansdale, Pa. Through the recommendation of your Students' Aid Department I secured the position, afterwards becoming superintend- . ent. I am now mechanical superintendent of the Williston and Buford-Trenton Projects, U. S. Reclamation Service, ton, trade, or profession before which I have marked X. Department of the Interior, having from 50 to 75 men under . my control. My salary is \$2,700 a year.

J. M. FINE, Williston, N. Dak.

An I. C. S. Course will place you where you want to be, and where you ought to be.

Mark and mail the coupon. The I. C. S. will show you where to find your chance, and send you the names of men and women in your vicinity who have won out through I. C. S. training.

Mark and Mail the Coupon NOW

International Correspondence Schools Box 992, Scranton, Pa.

Electrical Engineering
Electric Lighting
Electric Raiiways
Electrician
Electric Car Running
Dynamo Foreman
Wireman
Mining Engineer
Telephone Eypery Telephone Expert Surveyor Civil Engineer Automobile Running Agriculture

Mechanical Engineer
Mechanical Draftsman
R. R. Con structing
Concrete Construction
Architect
Contracting & Building
Architectural Draftsman
Plumbing & Heating
Chemist Chemist Bookkeeper Advertising Man Civil Service Ex Civil Service Exams. Salesmanship

Name		
St. and No.		
City	State	
Present Occupation		



Only 40 Cents

The bowl abnorbs the nice Calabash Pipe

HERE'S my splendid Calabash
Pipo, fashioned after theoriginal African Calabash gourd,
with handsome lines, German silver mountings, and
my original Anti-Nicotine bowl which absorbs the nicotine and uses it to make the pipe color like the finest meerschaum.

"Get the Pleasure Without the Polson"

You don't have to "break-in" this pipe. Always clean, sweet; brings out the richest aroma of any tobacco. Worth three times this special price—40 cents.

Three for One Dollar anywhere prepaid. Money back it not satisfied. Send for one or three today—and know the fullest pleasure of all-day-long pipe smoking.

H. MENGES, The Smoker's Friend 637 Menges Bidg., • ST. LOUIS, MO.

G SEND US ONLY 20 CENTS

Coin or stamps, and we will print your name and address in next issue of our Mailing Directory, and send you a copy as soon as printed. We will also send you, at once, the Clown Joke Book and our big catalogue of goods. Write quick, and return this ad. for Premium Coupon. All the above for only 20c. THE MODERN MONTHLY, Indianapolis, Ind.



General Agents Wanted, selling this remarkable new patented attachable fan for Sewing Machines, prevents sickness, purifies theair in your home, retails \$1.00, sold everywhere, can be made fortune in one season, liberal price. Go information. Attachable Fan Co., W. 124th St., New York City.

small fixed condenser, the other side of the condenser being ungrounded. You will find that while this does not give so loud a sound on the receivers, it gives a better test than using the grounded buzzer arrangement.

Q. 2.—If you have an aerial with a wave length of 200 meters and you wish to receive from some station using a wave length of 65 meters, how would you do it?

A. 2.—Connect a variable condenser in your ground lead.

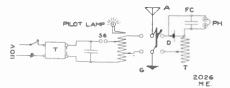
O. 3.—Please give me a hook-up that will cut out static using the following instruments: Loose coupler, loading coil, 013 mfd. variable condenser for primary circuit, 0001 mfd. variable condenser for secondary circuit silicon detector, 2000 ohm phones and fixed condenser.

A. 3.—In order to cut out static, it is necessary to use a balanced receiving circuit similar to that described on page 870 of the March issue. Crystal detectors requiring batteries may be used in place of the Fleming valves.

WAVE LENGTH. INTERFERENCE. (2026.) Harry C. Otten, New York, writes:

Q. 1.—Please give me a diagram for the following instruments: Sending—¼ KW Blitzen transformer with glass plate condenser, key, spark gap helix and pilot lamp. Receiving—Single slide tuning coil. universal detector, three point switch, fixed condenser, 2000 ohm receivers and small fixed condenser. Also double pole, double throw knife switch.

A. 1.—Here is your hook-up.



Q. 2.—What would be the approximate wave length of a four-wire aerial, 115 feet long and 30 feet above the street at both ends, but only 10 feet above the instruments? If I used this aerial with the above instruments would I disturb any commercial or naval stations.

A. 2.—About 175 meters. With all of your helix connected in, and your set close coupled, you probably would disturb commercial or naval stations if you use an ordinary spark gap. If, however, you use an oscillation transformer, and a rotary or quenched spark gap, and have your set loosely coupled, you should not disturb them to any extent.

Q. 3.—Is the following condenser suitable for receiving with the above instruments: 18 sheets of tinfoil separated by twenty glass plates of medium thickness constructed according to diagram on another sheet? The sheets of tinfoil measure 4½x5% inches.

A. 3.—Yes. This condenser should be suitable, although it will be rather bulky.

ELECTROLYTIC RECTIFIER.
(2027.) Russell H. Lindsay, Pennsylvania, writes:

MAGAZINES

CUT PRICES

For the benefit and convenience of our readers, we have prepared a number of attractive offers in combination magazine subscriptions. The offerings cover a selection of the leading publications in electricity, mechanics, aeronautics, photography, fiction and all topics which would be of general or particular interest to our readers. While our list is compiled to meet the general demand, any publications not listed can be quoted on by us, on request.

The prices given below are for American subscribers only. Periodicals sent to Canada and foreign countries are subject to the additional postage charges, which may be quoted on application. The individual publications incorporated in

one offer may be sent to separate addresses if so desired.

Aside from the GREAT SAVING IN PRICES on the publications listed below, the advantage in sending subscriptions to us and receiving the magazines regularly is a point not to be overlooked. We adjust complaints and changes of address promptly, inasmuch as we are in direct communication with the various publishers. Subscriptions sent through agents or agencies often prove a source of dissatisfaction, the transaction being handled through a number of different concerns who do not hold themselves responsible directly to the subscriber.

FOR THE ELECTRICIAN.

Modern Electrics. Popular Electricity.

Electrician and Mechanic.

Regular Price \$4.50 Our Price \$3.40

FOR THE BOY.

Modern Electrics.

American Boy.

Boy's Magazine. Regular Price \$3.50

Our Price \$2.70

FOR THE BUSINESS MAN.

Modern Electrics.

System.

Business and Bookkeeper.

Regular Price \$4.50 Our Price \$3.80

FOR THE MACHINIST.

Modern Electrics.

American Machinist.

Machinery.

Regular Price \$4.50

Our Price \$3.95

FOR THE FICTION READER. Modern Electrics.

Cosmopolitan.

Everybody's.

Regular Price \$4.50

Our Price \$2.95

FOR THE AERO ENTHUSIAST.

Modern Electrics. Aircraft.

Fly.

Regular Price \$4.00

Our Price \$2.95

FOR THE HOME.

Modern Electrics.

Woman's Home Companion.

Cosmopolitan.

Regular Price \$4.50

Our Price \$2.95

FOR THE FARMER.

Modern Electrics.

Farmer.

Farmer's Home Journal.

 Regular Price
 \$3.25

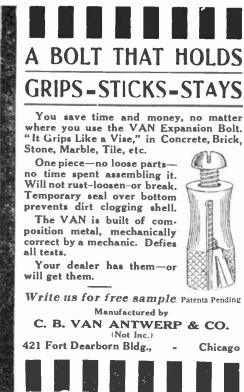
 Our Price
 \$2.60

Send today 2c stamp for our 32 page Magazine book giving complete list and prices of over 2000 American periodicals, the most complete book of this kind published.

Address All Communications and Remittances to

ELECTRICS MODERN

231 Fulton Street, New York, N. Y.







Q. 1.-What are the electric laws and principles involved in the electrolytic rectifier, or, how does the electrolytic rectifier work?

A. 1.—On the surface of the negative plate a film forms, which permits the current to flow from the electrolyte into the aluminum plate and thence to the outside circuit; but will not allow the current to enter the solution from the aluminum plate.

Q. 2.—Is the direct current (as it comes from the rectifier) pulsating or throbbing, instead of even and steady, on account of this characteristic of alternating current?

A. 2.—The current delivered from the direct current side of the rectifier is pulsating.

CROWFOOT BATTERIES.

(2028.)Edwin T. Facev. Massachusetts, writes:

Q. 1.—Could crowfoot cells be used to run a spark coil if the batteries were short circuited, when not in use? Would a piece of wire or an old telegraph sounder be the best to short circuit them with?

A. 1.—Crowfoot cells may be used under these conditions, but the number required would be large, inasmuch as the cells have a voltage of 1.1 and their current output is only about 0.1 of an ampere.

Q. 2.—Is it better to use a smaller aerial for sending than is used for receiv-

ing?

A. 2.—Yes. Under the conditions of the Alexander Wireless Bill which we printed in the May issue, it will be necessary to make the sending aerial small in order to keep within the wave length limit specified therein.

CONDENSER CHARGING CURRENT.

(2029.) Clare Dolan & Marion Thompson, Iowa, write:

Q. 1.-Why is it that we can hear a faint click in the receiver when we connect it in series with battery and E. I. Co. junior fixed condenser (new) and good glass plate sending condenser?

A. 1.—The click in receivers is due to the current which flows into the condenser and charges it up when the battery circuit is closed. You will probably find that if, after opening the battery circuit, you short circuit the condenser through the receivers, you will get another click, which is the current discharging by the charged condenser through the phones.

Q. 2.—Is the enclosed piece of carborundum the kind to be used in making a sensitive wireless detector?

A. 2.—The sample you sent us looks all right, but we have not had time to test it out, and we cannot tell good carborundum, for detector use, by its appearance.

Q. 3.—Is there any danger, if I use 12 volts A. C., on a one inch coil, of burning out coil or condenser? The current is supplied from a step down transformer. I use vibrator.

A. 3.—We would advise you to consult the maker of the coil on this point. There are a number of coils on the market which

SAVES TOOLS, TIME, MONEY, MAKES WORK **EASIER**

30 Days Free Trial

JIG SAW

ATHE AND SH

BORING



DIMO-GRIT — "the wheel for steel"—25 times faster than grindstone — 10 times more efficient than emery — will not draw temper

part with it, send it back at my expense.

Dimo-Grit the new artificial diamond abrasive, is a twin product of carborundum, but Dimo-Grit is especially suitable for steel, leaving the smoothest, keenest edge—cuts hardest steel as emery does soft copper. peels steel away in tiny shavings instead of wearing it away like grindstones or emery wheels-never glazes, no heat developed-no need of water cooling-

no danger of drawing temper. Genuine South African diamonds could cut steel no quickeroutwears any number of emery and grindstones. Carborundum wheels furnished if wanted.

Luther Hummer Tool Grinder

Foot or engine power - runs by foot power easy as sewing machine—built all of steel—shaft drive like automobile-dust-proof ball bearings-gravity lubrication-costs no more than cheap chain drive grinders — half a million Luther Grinders now in use—5 years guarantee—shop outfit provides for every sharpening, grinding, buffing and polishing need for mechanics, carpenters, and all other tool users. Extra attachments convert it into turning lathes, jig and circle saws, force feed drill, etc. - 16 extra attachments -- completely equips your work shop at low cost.

40 Page Free Book Tells the interesting story of artificial diamond abrasives as printed in McClure's Magazine—gives valuable pointers on tool grinding—fully describes all attachments and outfits. No red tape—no promises—no money needed to try this money-saving shop outfit free-for 30 days. Return the coupon for full information and decide which outfit you want on 30 days free trial.

Return	This	Coupon
for Free	Trial	Offer

You put yourself under no obligation by returning this coupon we will tell you all about our Free Trial Offer, and send you our 40 page book free. Don't delay-return this coupon today.

LUTHER GRINDER MFG. CO. 699 Michigan St. Milwaukee, Wis.

MECHANICS

OUTFIT - 14

MACHINES

IN ONE

THIS

COUPON

Guaranteed

5 Years

DIMO-GRIT SHARP-ENING STONES

Ask your dealer for Dimo-Grit Sharpening stones - the fast-est, smoothest stones for steel-look for the name

" DIMO - GRIT "

on the stones.

Please send me 30 days Free Trial Offer and 40 page Free Book.

It is understood that this coupen does not obligate me in any way. NAME....

	•									,	•										٠	
A	ķ	D	E	ı	t)	E:	SS								•					,		

Luther Grinder Mfg. Co. 609 MICHIGAN ST. MILWAUKEE, WIS.



He Built This Boat

Himself H. A. Kent of Hamilton, Ont., whose boat is shown above, is one of the thousands of men and boys who have assembled Brooks boats, suring two-thirds boat-builder's price. You can build a boat if you can handle hammer, saw and screw driver. We send you all parts shaped and fitted here at the factory ready to fasten together—and we quarantee satisfaction.

Write For Brooks Boat Book

illustrating cruisers—speed bcats—sailboats—row boats—canoes—boats of all kinds and sizes. If you wish, you can build from instructions and full size patterns costing from \$2 to \$12. Mail a postal for the Boat Book to day. Address

Brooks Manufacturing Co.

166E Rust Avenue

Saginaw, Michigan

ONLY \$25 for the Knock-down Franc of this patterns and illustrated instructions to finish-speed 9.1.2 to 14 miles an hours-11 passengers. FREE BOAT BOOK, Shows is and other models.





LEIMAN **BLOWERS**

PUMPS

for all Gas and Oil Appliances, Sand Blasts, Boat Whistles, Calliopes, Gas Producers, Gas Boosting, Testing.

VACUUM CLEANING Take up own wear. Small Piston. Big Air Space. No Springs. Powerful. Noise-less. Can't get out of order.

Blower Catalog No . 138 LEIMAN BROS. 62 AU John St. Vacuum "No. 139 LEIMAN BROS. NEW YORK

Faucet WATER MOT



Complete with emery wheel \$2.50 buff wheel, pulley to run \$2.50 sewing and washing machine, polish. In some cities where we have no agents, and where the water pressure is good, a sample meter will be given free; apply at once if you want to make some extra money, or if you can devote your whole time, liberal sataryand commission will be paid.

ALCOHOL STOVES I ARRES

ALCOHOL STOVES, LAMPS
AND FLAT IRONS
ENGINEERS WANTED to send for catalog of im
basters. Reducing Wheels Planimeters. Address. LIPPINCOTT M. S. CO.

52 Columbia St.,

would stand this, while, on the other hand. there are a number which would be ruined thereby.

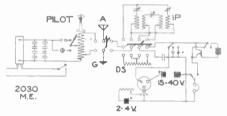
THREE SLIDE TUNER.

(2030.) L. Baecker, New York, writes: Q. 1.—Please tell me how a three slide tuner is made, and if there is more advantage obtained from a three slide tuner than from an interference preventer?

A. 1.—The three slide tuner is built in the same manner as the double slide tuner. but is provided with three sliders instead of two. Much better tuning can be done with the three slide tuner than with the double slide, and in fact, it is almost as good as a loose coupler. Most amateur interference preventers do not prevent.

Q. 2.-Please publish a hook-up for the following instruments: Sending—14-inch spark coil, eight 2 qt. Leyden jars, helix, key, rotary and fixed spark gap, pilot lamp. Receiving-Loose-coupler and interference preventer, double slide tuner; two variable condensers and one E. I. Co. junior fixed condenser, Perikon, electrolytic and audion detectors and phones.

A. 2.—Here is your hook-up.



Q. 3.—Inclosed is a diagram of my aerial. Could you see any way it could be improved upon?

A. 3.-Your aerial looks all right. The only improvement we may suggest would be that you get it up higher into the air.

RECEIVING TROUBLE.

(2031.) Jerome Labor, writes:

Q. 1.—Please tell me why I don't receive. I live on the ground floor of a five-story house. Another boy and I are re-ceiving on the same aerial, which is 65 feet long and consists of five strands. My set consists of a tuning coil, one 1000 ohm receiver, a silicon detector, and a home-made condenser. I run the wire from my aerial down between two houses and in my window.

A. 1.-If you and the other boy are working with two complete receiving sets connected to the same aerial, it is probable that when the other fellow tries to tune his set it throws yours out of adjustment, and when you tune yours it throws his out. With a single set of instruments such as you describe, and provided your detector is sensitive and your apparatus and aerial properly connected and insulated, there is no reason why you should not

receive messages.
Q. 2.—Please tell me how to connect my instruments.

A. 2.—Here is a diagram for connecting up your instruments.

HIGHEST CLASS OF Molded Electrical Insulation

Shellac Composition

-black-brown-Mica: substitute for hard rubber.

Sternoid

We are the PIONEERS in this country of HEATPROOF ELECTRICAL MOLDED INSULATION.

500 ° F. without softening. A perfect insulator.

CLAIMS

Non-Hygroscopic.

High mechanical resistance, can be tapped or drilled.

Metal parts can be molded in.

Stern BAKELITE

Heatproof-splendid for high tension, line and overhead insulation.

PRACTICALLY UNBREAKABLE

We solicit your correspondence-blue prints, models

Dickinson Manufacturing Co.

Springfield, Massachusetts

KURT R. STERNBERG, Treasurer and Manager,

J. H. PARKER, SALES AGENT, No. 6 HAWLEY ST., BOSTON, MASS.



My system is positively the only system in the world that can be successfully taught by mail.

My system of teaching by mail is a New Idea-it's different from others. I will so thoroughly train you that you will not only be able to drive a car, but you can repair meters, overhaul ears, repair tires, repair launch engines, repair station-ary gasoline engines-you could ge late the repair mainess-and also sell are and engines.

SEE THIS WORKING MODEL

Dyke's Correspondence School of Motoring Box 19, Roe Building, ST. LOUIS. MO. L. Dyke is the originator of the first Auto Supply Co, in Americal



ING MODELS

ether meter astherities say.

SEND FREE BOOK

'How to get into the Auto Business and Its Opportunities.

and Its Opportunities.

MOTOR CAR.



in exchange for a little time and less effort than you think. You unconsciously advertise us while playing, driving our CYCLEMOBILE on business errands or touring.

The CYCLEMOBILE is a newly perfected machine not on the market for sale on account of our large exclusive contract with the inventors. It is built like a real Motor Car with two speeds, forward and reverse, besides a neutral coaster speed. The Body and Hood are Pressed Steel and second growth ash, supported on a Chassis frame of Rolled Steel angle fron, capable of carrying the weight of five full grown men. The Axles are also of Steel and wheels Rubber Tired. The front wheels pivot on regulation Motor Car steering knuckles, eliminating all danger of upsetfing on curves. We simply cannot give you one-hundredth part of the real Specifications in this limited space, but send in the coupon and we will TELL IT ALL.

MOTOR CAR PUB. CO..

Kindly mall me full details and Specifications of your CYCLEMO-BILE offering, and oblige.

Sincerely yours,

Name

Good News for WIRELESS Amateurs




A. F. Collins, America's greatest authority on wireless apparatus, has written a book that tells in plain every-day language, and shows by simple, easily understood diagrams how to make experimental and

one to five mile wireless sets that will do real work. This book places at the disposal of every amateur the boiled-down experience of a world-famous wireless authority. Stop working in the dark. Send 25c to-day for this book and START RIGHT.

SPON & CHAMBERLAIN

123-G LIBERTY STREET. **NEW YORK**



"SWICO" OSCILLATION TRANSFORMER

This transformer consists of two spirals of brass ribbon set in frames, and mounted on a standard. The efficiency obtained by using our Oscillation transformer is fully 20% greater than with a helix, Finished in either oak or mahogany, and can be used on all sets from 1/4 to 2 K. W. Price only \$5. Send 2 cent stamp for catalog.

SUPERIOR WIRELESS INST. CO., 407 RHODE ISLAND ST., BUFFALO, N. Y.

T. W. C. **TRANSFORMERS**

EFFICIENT 254 OVERSIZE PERFECT CONSTRUCTION Highest Quality Reasonable Prices

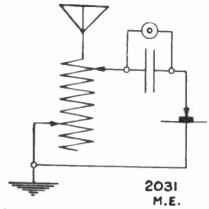
1-4 K. W. \$12.00 1-2 K. W. \$15.00 "Compare These Prices With Others" ONE YEAR'S GUARANTEE

EVERYTHING IN THE TRANSMITTING LINE

Send Stamp for Catalogue A Few More Agencies Open Address Dept C

TOLEDO WIRELESS COMPANY DEPT, D. TOLEDO, OHIO

When writing, please mention "Modern Electrics.



Q. 3.—How far can I receive with the above set?

A. 3.—We do not answer questions of this sort. See notice in the August (1910) issue.

HUMMING AERIAL.

(2032.) Sinclair Smith. York. writes:

Q. 1.-I have a two wire aerial 60 feet long and 60 feet high, and when I have it connected, as shown in the diagram, I get a humming noise in my receiver. I cannot account for it.

A. 1.—The noise is probably due to induction from a high potential lighting or power circuit near your aerial. The only way to get rid of it is to swing your aerial around so it will be at right angles to the

lighting or power circuit.
Q. 2.—Will you please give me a diagram for connecting a two wire aerial, tak-

ing the leads from the end?

A. 2.—Here it is.

2032

TO INSTRUMENTS

WIRELESS RECORDERS.

(2033.) L. W. Owens, New York, asks: Q. 1.—What apparatus will be necessary for a 3 to 5-mile recording wireless set, both transmitting and receiving?

A. I.—For short distances like this some such outfit as the "Telimco" sets sold by the Flatter Importing Co. should

by the Electro Importing Co. should operate satisfactorily.

Q. 2.—Can a recorder be used on an apparatus of 200 miles capacity successfully?

A. 2.—Yes, but the apparatus is expensive.

ONE INCH COIL ON LIGHTING CIR-CUIT.

McCullough, (2034.)Alvin Pennsylvania, asks:

Q. 1.—Could an incandescent lamp be connected in series with a one inch spark coil, to be connected to a 110 volt lighting circuit?

A. 1.—Yes, but the vibrator contacts will be rapidly burned away.



WIRELESS OPERATORS WANTED!

TO JOIN

WIRELESS DIVISION NO. 37



Commercial Telegraphers' Union of America

The C. T. U. A. was organized in 1902. Its jurisdiction includes all branches of telegraphy except the railroad. It is affiliated with the American Federation of Labor and the Trades and Labor Congress of Canada. It is the strongest union of commercial telegraphers ever organized. Each member receives monthly, without cost

THE COMMERCIAL TELEGRAPHERS' JOURNAL

Established in 1903 and issued the 15th of each month. Owned and published by the union.

FEES AND DUES

Dues are \$8.00 per year or \$4.00 semi-annually in advance

RATES ON NEW MEMBERS

ADMITTED	700	AMOUNT	ADMITTED	7 3 9	AMOUNT
January	Car	\$6.00	July	Car	\$6.00
February	and o	5.34	August	a u e	5.31
March	r ad	4.67	September	2 4 d	4.67
April	F.E. 5	4.00	October	\$ H .	4.00
Мау	Pay exp 30	3.34	November	N C I	3.34
June	H + 62 P	2.67	December	<u>គេម៉ូល គ</u>	2.67

Application blanks and further information can be had by addressing The Commercial Telegraphers Union of America.

Rooms 922-930 Monon Building, 440 South Dearborn Street, CHICAGO, ILLINOIS.

MODEL ENGINEER AND ELECTRICIAN

Edited by Percival Marshall, A. I. Mech. E. Published weekly at London, Eng.

The paper which tells you how to make model locomotives, steam and gas engines, aeroplanes, motor cycles, boats, dynamos, motors, colls, batteries, wireless apparatus, and everything mechanical and electrical. Just the paper for the man or boy with a workshop. It is written by experts, and is read by scientific amateurs and professional mechanics and electricians all over the world. It has thirteen years' reputation for high-grade instruction in the theory and practice of small power engineering.

Every issue is fully illustrated.

Single copies 8 cents. Annual subscription three dollars postpaid.

Sole Agents for U. S. A. and Canada.

SPON & CHAMBERLAIN
123G Liberty Street
NEW YORK

A LEADING

Writes the following:

"I take a number of engineering magasines, but THE ELECTRIC JOURNAL is without doubt the best of all."

If THE ELECTRIC JOURNAL is of such value to one who has a thorough knowledge of electrical engineering, what will it mean to you? It contains articles written by experts in their special lines of work. It is a magazine of reference, is right up to date on new electrical methods and is written in plain English. You cannot afford to be without the JOURNAL.

The subscription price is only \$1.50 a year in the United States and Mexico. Single copies 15c. Send your order at once and get the first issue of the new volume for 1912.

THE ELECTRIC JOURNAL

110 Murdoch-Kerr Bldg. PITTSBURGH, PA.

Make \$200.00 a Month with the 1912 Camera Sensation



Six entirely different style pictures, including Post Cards instantly developed. No experience needed. My new Model Camera is the sensation of the Camera world. Twenty years ahead of them all. With it you can take and instantly develop before the very face and eyes of enthusiastic customers, six entirely different style pictures, including POST CARDS, 4 styles of Tintype pictures and Brooch Pictures. You can take either one person or as universal. Not the slightest experience is required, and I send with the outfit everything ready to begin work with. The Camera comes to do is to set the machine up and the money starts pouring into your pocket at once.

complete with Tripod, 25 Buttons and Frames, 25 Tintypes and Mounts (2½ x 3½), 25 Tintypes and Mounts (1½ x 2½) 25 Post Cards, 1 bottle Liquid Developer.

6 the mouey making certainties with this outfit, g. Le me make you a special introductory offer.

Positive proofs of purs for the asking. L. E. LASCELLE, Mgr., 627 West 43d Street, Dept. 359, NEW YORK, N. Y.

PRICE Make \$20 a Day \$7.50 with our wonderful Champion Picture Machine. Takes, develops, finishes photo in half minute; 300 an hour, No dark room, Experience unnecessary Photo Post Cards and Buttons are all the rage! You coin money anywhere. Small investment: big prafit Be your own boss. Write for Free Book Testimonials etc. AMERICAN MINUTE PHOTO CO. 569 Nehoc Bik., Dept, B-569, Chicago, III.



CLEARANCE SALE


Remingtons, Densmores, Jewetts, Manhattans, \$11.50 each. Franklins, Chicagos, Postais, Hammonds, \$9.00 each. Bargains in Underwoods, Smiths, and all others. All guaranteed Simplies Write today. Supplies. Write to-day.

STANOARD TYPEWRITER EXCHANGE.

23Y Park Row,

New York

THE ONLY BOOK COMPLETELY COVERING THE FIELD OF



Fully covers OUTSIDE and INTERIOR
WIRING,
POWER
PLANT
WORK, SURFACE and
RLEVATED
RLECTRIC
RAILWAYS,
TELEGRAPHY,
WIRELESS TELEGRAPHY,
TELEPHONY, INTERIOR EGRAPHY, TELEPHONY, and DIRECT and ALTERN-ATING CUR-RENTS, in-cluding a clear explanation of ALL the prop ALL the properties and effects of alternating currents
and circuits.
Not a mere
real PRACTICAL

compilation of tables, but compilation of tables, but a real PRACTICAL book, fully explaining the PRINCIPLES of electric wiring and installation, containing 304 pages, including 102 illustrations and 21 Tables, with a complete digest of the Underwriters' Code and a Complete Index.

This book will be sent you, postpaid, on receipt of \$2.00. Write at once.

THE JOS. G. BRANCH PUB. CO. 608 S. Dearborn St. Chicago, Ill.

When writing, please mention "Modern Electrics.

Q. 2.-If so, what voltage and wattage should the light be?

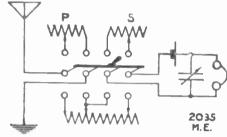
A. 2.—Use ten 110 volt, fifty watt lamps

connected in parallel. ROTARY GAP. THREE SLIDE TUNER.

(2035.) A. S. Francis, Massachusetts. writes:

Q. 1.-Kindly publish the best hook-up for a double slide tuner, a loose coupler, silicon detector, telephones, and a variable condenser.

A. 1.—Here you are.



Q. 2.-Can a rotary singing spark gap be used with a one inch coil to great advantage?

A. 2.—It may be used to advantage, and will increase the sharpness of tuning and the carrying power of your spark, but it won't make it sing.

Q. 3.-Please explain the connections

for a three slide tuning coil.

A. 3.—Connect the aerial to one end of the winding, ground to one of the sliders, and the detector circuit to the remaining two sliders.

FIXED CONDENSER.

(2036.) Leroy P. McBrayer, Ohio, writes:

Q. 1.—Please tell me how to make a fixed condenser for receiving.

A. 1.—The condenser should contain about 36 square inches of tinfoil, in small sheets, separated by paraffined paper about 0.001 inch thick.

Q. 2.—How many ohms resistance should the receivers be for receiving 500 miles with a tuning coil 18 inches long and five inches in diameter?


2.—Get a high grade double head set

of 2000 to 3000 ohms resistance.
Q. 3.—How must I connec must I connect a three slide tuning coil?

A. 3.-See answer to 2035.

FLICKERING LIGHTS.

(2037.) J. A. R., Illinois, writes: Q. 1.—The art of wireless telegraphy is ont very well advanced in our home town for the following reason: Two stations were set up, the current from the city lighting mains being used for working the transformers; but so many complaints were made about the flickering of the lights in made about the flickering of the lights in other buildings that the company has refused to supply current to wireless outfits. In one instance, the operator was drawing from a 7½ KW transformer which was connected to only two other subscribers. He drew not more than ten amperes, but when drawing not more than five the lights in the other houses flickered (inductances



We Buy, Sell 🖫 Quote Marconi Wireless Stocks

American Marconi English Marconi Canadian Marconi

We will buy these stocks for you on margin or our Monthly Payment Plan. Write for Our Marconi Circular

W. Salinger

Stock Broker New York 44 Broad St.

C. Q. D. C. Q. D. C. Q. D. STOCKS WANTED.

50 Eng Marconi pf. 200 Canadian Marconi. 30 Eng. Marconi com. 100 American Marconi new. 100 Eastbrook.

25 A. D. S. 15 Gary Interurban 25 Oxford Linen Ser. A 40 Chi. Air. Line pf. 100 Am. Telegraphone 100 Standard Motor Constr.

STOCKS FOR SALE.

STOCKS FOR SALE.

250 Autopress pf.
50 Ame ican Marconi.
30 Eng. Marconi pf.
250 Am. Tele. Type.
300 Am. Telegraphone.
35 C. N. Y. El. Air Line.
ENGLISH MARCONI COMMON (delaved delivery)
BUY SPANISH MARCONI WIRELESS AND WATCH
IT ADVANCE.
Send for our Wireless Quotation Sheet.

P. C. KULLMAN & CO

THE WIRELESS BROKERAGE HOUSE. Tel. 4047-4048-John. Wall St., New York.

How can you put your money to work in such a way that it will yield more than the 2 to 4 per cent. per annum paid by the savings banks, and at the same time be absolutely safe and "drawable" at a moment's notice? The answer is, "Buy shares of a first-class security paying from 10 to 20 per cent. per annum-and buy on our PERIODICAL PAYMENT PLAN."

By this method customers purchase their securities outright without, however, having to pay down the entire amount of the purchase money. Their stocks, being bought outright, are unaffected by market fluctuations and are not subject to calls for margin. Securities are bought by them on a first payment down of 20 per cent., balance of the purchase money being met by monthly payments spread over a period of about a year. stocks may be taken up or sold at any moment regardless of how many payments have been made and, not being bought on margin, cannot be affected by breaks in the market.

Dividends accruing during the payment period are remitted directly to the purchaser, who has the right to sell his securities at any time, thus taking advantage of a market rise.

Special letter giving complete details sent FREE on request.

PODNUS & CO., INVESTMENT BROKERS,

78-80 Broad Street.

New York City

and resistances were used to cut down current). The wires leading to this station were joined to the wires of a subscriber about half way from the transformer to the house. A grounded condenser was used on the A. C. mains with no apparent result. In another case the company claimed that a meter had been ruined by the wireless. In another instance where a station is located in the downtown district, no effect is noted except in the building in which the station is located. Here one KW is used. In all cases standard wiring diagrams were used. The current is at a voltage of 110, and 60 cycles.

Is there any way of remedying these faults, or do you think that the trouble lies in the fact that the company is using antiquated machines? Would peculiarities in the current have anything to do with it?

A. 1.—The trouble is due to two causes: first, the regulation of the lighting transformers, and, second, the drop in the service wires from the transformers to the subscribers. The only cure would be the installation of a separate transformer connected to the high tension mains for each wireless outfit. As to the meter being ruined, this was probably caused by a kick back from the wireless transformer. These kick backs may be prevented by the installation of a non-inductive high resistance, the middle point of which is grounded, or of two ½ mfd. condensers in series, with the middle connection grounded. The resistance or condensers should be connected across the power leads close to the wireless transformer. See also answer to 1992 in the May issue.

LOCATION OF AERIAL.

(2038.) Vernon Deal, Illinois, writes:

Q. 1.-About four feet from the end of my aerial are two electric light wires, running into my station, and about seven feet right under my aerial is my ground. Will this be correct for receiving a long distance, and if not how can I fix it so it will?

A. 2.—If the ground connection is made to the piping in your house, it brings the ground up to within seven feet of your aerial, so to speak, and reduces the effective height of the aerial to that figure. The editor of this column has found, that where the instruments are placed in the upper story of a house, that it makes little difference whether the ground be connected to the piping in the same room, or a heavy ground wire be run down to the water pipe in the basement. This is for receiving. Perhaps for sending there would be some difference noticeable. With regard to the electric light wires, if they do not cause a humming noise in your receiving set, you need not bother with them.

Q. 2.—How far apart should the wires be for a four wire aerial 75 feet above the ground?

A. 2.—The wires should not be closer together than one-fiftieth of their length.

Q. 3.—What is the best way to connect the aerial at each end?

A. 3.—If the aerial is of the "T" type, connect the horizontal wires together each end by means of a cross wire. If the

When writing, please mention "Modern Electrics."



You Can't Go Wrong When You Buy A STAR. There Are Five Reasons Why.

- 1. STAR Blades are forged from the finest Sheffield steel. They are hand made and individually made throughout. You can't get a better blade. They take a marvelously keen edge—and keep it. Many STAR blades have been used constantly for over twenty years.
- 2. STAR Blade Clip is self-adjusting. It insures always perfect alignment of the blade. No other safety razor has this necessary device.
- STAR Lather Cup affords ample room for the accumulation of lather while shaving. If you have ever used the ordinary safety razor you know the convenience this means.
- 4. STAR Frame Hinges make cleaning easy and quick. Fingers are not plastered with lather. Razor is always clean. Simply turn back the frame and run water through it. Then snap into place again.
- 5. STAR Guarantee means that if you are not satisfied with a STAR you purchase, you can send it direct to us and have it replaced or your money refunded, as you wish. You take no risk when you buy. The STAR must make good.

If your dealer doesn't sell the STAR, write us

PRICE, AS ILLUSTRATED \$3.75

Other Styles from \$1.50 to \$20.

KAMPFE BROTHERS 8-12 Reade St. New York City



CORUBIA'S PRACTICAL GAS LIGHTER

WORKS LIKE MAGIC



CORUBIA MANUFACTURING CO. 71 Third Avenue New York

LEARN TO BE A PRACTICAL ELECTRICIAN

We can teach you in a short time how to be a First Class Electrician. The expense is small and Electricians ger good salaries. Don't delay. Write us now for details. Fra (a rrespondence School, Dept. R., 60 State Street, Bosion, Mass.



ELECTRICIAN'S WATCH-NON-MAGNETIC

Send now for my non-imagnetic watch, only \$5.00 (delivered). This watch will positively withstand all magnetic attractions Tested to 2000 volts, absolutely guaranteed to keep the most accurate time under all conditions. Approved by everybody in the Electrical Industry. Stem wind and set; dust proof; \$\frac{1}{2}\$lm model.

E. KIRCHBERG, 132 No. STATE STREET (One No. 76) CHICAGO

Boy's Overalls Free To spread the fame FRIEND overalls, I will return to any purchase the 25 paid to the dealer upon receipt of the label attached to the overalls accompanied by this advertisement.

ROY'S FRIEND OVERALLS MFR., 89 E. BROADWAY, NEW YORK

The Baby Engine

1-2 H. P. 3 3-4 LBS. 1-2 H. P.

O R MODEL A ROPLANE



The Smallest 1-2 H. P. Gasoline Engine in the World AERO TYPE with 18 in. aluminum Propeller AIR-COOLED MARINE TYPE with cast iron Fly-Wheel, WATER-COOLED SEND 2 CENTS IN STAMPS FOR OUR LITERATURE

THE BABY ENGINE CO.

501 Fifth Avenue,

New York

ODEL

SPEED

В

When writing, please mention "Modern Electrics."

aerial is of the inverted "L" type connect the wires together at the end opposite that at which the lead-in is connected, and connect a wire to each of the horizontal wires, and, keeping the same spacing as used in the horizontal part, run them all down to the station. The aerial may then be used either loop or straightaway without taking it down to change it.

TUNER AND COIL DATA.

(2039.) Walter A. Smith, Illinois, asks: Q. 1.—How many ounces of No. 22 B&S enameled wire for primary, and number of ounces of No. 28 B&S enameled wire for secondary of the loose coupled tuner described in "How to Make Wireless Instruments"?

A. 1.—5.5 ounces No. 22, 2.4 ounces No. 28.

Q. 2.—Please give data for a spark coil using three-fourths of a pound of No. 33

using three-tourths of a pound of No. 33 B&S DCCC wire for the secondary.

A. 2.—Core, 4\%x\% inch; primary, 2 layers No. 22 B&S; secondary, \% 1b. No. 33 B&S, in two pies; primary condenser, 55 sheets, 2x4 inches; wall of insulating tube between primary and secondary, 1-16 inch; primary volts, 4; spark length

about ¼ inch.
Q. 3.—Can No. 14 aluminum wire be used for a helix for this coil, the lead-in and aerial being also No. 14? If so give dimensions.

A. 3.—A helix should not be used with such a small coil, except, perhaps, as a loading coil in the aerial lead, as the energy delivered to the aerial would be very little. Use No. 6 or No. 8 wire, if you make it.

OPERATORS' PAY.

(2040.) J. Arthur Evans, Virginia, asks: Q. 1.-What is the average pay of a wireless operator?

A. 1.—About thirty dollars a month.

STORAGE BATTERY AND TUNER DATA.

(2041.) Frank Nankivell, New York, writes:

Q. 1.—Please tell me regarding a leadsulphuric acid storage battery, the proportions, by bulk, of lead and paste that will give the best results in constructing the plates. Also how thick should each plate be, and how far apart should they be placed.

A. 2.-We haven't sufficient data this subject to advise you properly. You had better consult some good book on storage battery engineering, such as Lyndon's.

Q. 2.—I have covered 161/4 inches of a Q. 2.—I have covered 10¼ inches of a cardboard tube 2% inches in diameter with No. 20 B&S SCCC wire. I wish to use this as the primary of a selective tuner with weeding out circuit. How many inches of a 2%-inch tube must I cover with No. 28 B&S SCCC wire.

A. 2.—Seven inches.
Q. 3.—On page 18 of the April, 1912, issue of *Modern Electrics* there is a cut of the "Blitzen Tuner." Will you please tell me the gauge, number of layers,

The Little Wonder



- This is the Tungsten Flashlight Battery which has brought the pocket flashlight out of the class of mere novelties and placed it among the practical articles for daily service.
- With ordinary use a small pocket flashlight—when equipped with an Eveready Tungsten battery—will furnish service for months. No flashlight user can afford to carry other than the Eveready Tungsten Battery. It lasts four times as long as the average battery and gives four times the light. It saves not only the cost of these extra batteries, but also the time and trouble required in purchasing renewals.

It is the only flashlight battery that is or can be guaranteed. You can be sure you are getting the best if you see Eveready Tungsten on the label.

A Long Life and a Strong One



- The Eveready is an economical battery because of its exceedingly long life and the enormous amount of energy.
- ¶ It is the one battery you can depend upon to be absolutely uniform in its performance. It is built for the steady service that you want.
- ¶ Our Dry Cell Catalogue shows the amperage of the various sizes of cells and how batteries should be connected to get the best results. This booklet is free to all. Write for one and learn more about the famous Eveready Battery.

American Ever Ready Co.


304-322 HUDSON STREET NEW YORK CITY

BOSTON

CHICAGO

NEW ORLEANS

SAN FRANCISCO



LEARN TO HYPNOTIZE! Wonderful, Mysterious, Fasciuating! Easily learned by anyone of ordinary intelligence in a few hours' time. You can perform astonishing feats and produce fun by the hour. Surprise all your friends and make yourself famous. You can MAKE MONKY by giving entertainments or teaching the art to others. A veritable key to health, happiness and success in life. YOU may learn it! Very small cost. Success sure. Bend for my lilustrated FREE BOOK on Hypnotism, Personal Magnetism, Magnetic Healing and other occult sciences, Just send your name and address and I will send it by return mail, free and postpaid. Write today.

M. D. RETIS. Denf. 174. Jackson. Mich. return mail, free and postpaid. Write today.

M. D. BETTS, Dept. 174, Jackson, Mich.


If you want a simply "bully" vacation if you would like to travel to all the spots you have always wanted to see-if you want to do all this without expense -write today for full particulars, to

AMERICAN PUBLISHING CO. Kansas City Mo.

ROTARYSPARK

Will Increase Sending Distance Pearly 100 Per Cent. Gives High Musical

Note Easily Distinguished from Static and Interfering Stations.



Disc 4 inches in diameter. Renewable Zinc Gaps. Mounted on fibre base so as to be screwed directly to table.

Can be used on stations up to one Kilowatt. No. 1. Guaranteed to emit high musical note and to be free from heating, arcing and other taults.

With motor to operate on 110 volts A. C. With motor to operate on 4 dry cells

HALLER-CUNNINGHAM ELECTRIC CO

When writing, please mention "Modern Electrics."

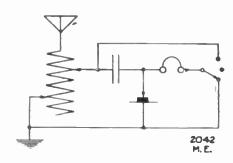
and number of turns per layer of wire on the primary and secondary rings? Also what is the diameter and width of the rings?

A. 3.-You can search us, Frank; we haven't bought one to pull apart. There is no other way to find out. Maybe the man-ufacturer will tell you, but we don't think

SENDING CONDENSER.

(2042.) William Barr, Alabama, writes: Q. 1.—Please give me a hook-up for a double slide tuner, 21/2 inches in diameter and 11 inches long, 2000 ohm receivers, silicon detector, fixed condenser, 3 point switch.

A. 1.-Here it is, William.



Q. 2.—How far would the above set receive with an acrial about 40 feet high at one end, 25 feet at the other, and 60 feet long?

A. 2.—This is too much for us. See notice in the August, 1911, issue.

Q. 3.—How many plates would a one inch spark coil require for a condenser?

A. 3.—Six plates 8x10 inches, with tinfoil 6x8 inches on both sides.

TRANSFORMER COIL.

(2043.) George B. Davis, Missouri, writes:

O. 1.—Please give data for condenser suitable for use with E. I. Co.'s ½ KW transformer coil and interrupter. I have about twenty plates 8x10 inches and tinfoil for same.

A. 1.—See answer to 2042.
Q. 2.—What is the secondary voltage of the above coil with interrupter? I use a zinc spark gap with 3-16 inch electrodes about one inch apart.

A. 2.—About 20,000 volts.

LARGEST WIRELESS STATION.

(2044.) Joe Mahan, Kansas, writes: Q. 1.—Please give me a hook-up for the following wireless instruments: Spark coil, rotary spark gap, glass plate conhelix, electrolytic interrupter; denser, double slide tuner, detector switch, silicon, carborundum, molybdenite detectors, Murdock variable condenser, potentiometer, W. E. Co., 2000 ohm phones, 2 mfd. and 1/2 mfd. condensers, volt and ammeters; together with the necessary switches, kickback protector, and some simple break-in

GUARANTEED TO FLY

This Bleriot Monoplane FREE!

WITH A YEARS SUBSCRIPTION TO

MODERN ELECTRICS

¶ The brightest and most interesting Electrical Magazine published.

¶ From 112 to 144 pages each month on Everything Electrical, Wireless News, Aeronautic Achievements and New Inventions.

¶ Subscription price \$1.50 for twelve big interesting numbers.

¶ Our supply of the new model Bleriot Monoplane is limited, make SURE of yours.

SEND \$1.50 TO-DAY
MODERN ELECTRICS

231 Fulton Street, New York

A HALF DOLLAR

Puts you in possession of a cloth bound volume of the

MOTORCYCLE MANUAL

A Motorcyclopaedia of useful Information—Motorcycle Engine and Frame Parts Illustrated and Described: Their Functions Set Forth and Trouble Remedies Given—How to Tour: State Liceuse and Other Regulations—Official Racing Records: Horsepower and other Mechanical Formulae—A Motorcycle Trade Directory, Etc., Etc.

All you want to know about the Motorcycle, in handy reference form

The Manual is Magazine size, 7×9 inches, beautifully printed throughout on coated paper. Indespensable to Motorcycle riders and dealers, and to those about to buy machines.

Bound in cloth, **50** cents; paper covers, **25** cents, postpaid. Send stamps, money order or cash to

Motorcycle Illustrated
51 CHAMBERS ST., NEW YORK

Learn by Doing

YOU learn ELECTRICITY in all its modern applied forms by DOING—not by theory from books. You are taught by "this is the way to do it " Teachers and then you work it out with your own hands right in the school. And what you learn, you know "for keeps."


No classes. You get individual instruction and go ahead without hindrance. Day and night sessions the year round.

Fill out the coupon and receive our illustrated prospectus free, telling of our practical course and easy payment plan.

The New York Electrical School 26 West 17th Street

OPEN FROM 9 A. M. TO 9 P. M,

NOT A CORRESPONDENCE SCHOOL



The New York Electrical School 26 West 17th Street, New York Please send me full information about your course in ELECTRICITY.

ADDRESS

DELICATE ELECTRICAL WORK SOLDER

by using the modern combined solder and flux

in wire or paste form. No special skill needed. The Tinol flux is non-corrosive, yet of highest cleansing power. Amateurs do work equal to experts. TINOL is largely used in Telephone and industrial work. Price of Tinol Alcohol Torch and can of Tinol Paste, \$1.20. Illustrated folder free, showing many household and other uses of TINOL.

HESS & SON

Dept. S, 666 N. Broad St., Philadelphia, Pa.



If you require Power and speed for any purpose, ask your dealer about the Norton Improved Water Motor, he can, or should be able to tell you all about them; if he cannot, we can.

Prices from \$3.50 to \$20.00.

Catalogue sent on request.

NORTON WATER MOTOR CO., Inc. Reslindale, Mass.

PRACTICAL BOOKS

ELECTRICIAN'S HANDY BOOK.

By Prof. T. O'Conor Sloane.

This work of 768 pages is intended for the practical electrician who has to make things go. The entire field of electricity is covered within its pages. It contains no useless theory; everything is to the point. It teaches you just what you want to know about electricity. It is the standard work published on the subject. Forty-one chapters, 610 engravings, handsomely bound in red leather with title and edges in gold. Price: \$3.50 \$3.50

DYNAMO BUILDING FOR AMATEURS, OR HOW TO CONSTRUCT A FIFTY-WATT DYNAMO. By Arthur J. Weed, Member of N. Y. Electrical Society.

A practical treatise showing in detail the construction of a small dynamo or motor, the entire machine work of which can be done on a small foot lathe. Dimensioned working drawings are given for each piece of machine work and each operation is clearly described. This machine, when used as a dynamo, has an output of fifty watts; when used as a motor it will drive a small drill press or lathe. It can be used to drive a sewing machine on any and all ordinary work. The book is illustrated with more than sixty original engravings showing the actual

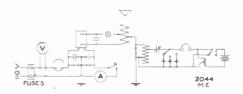
We can supply any mechanical book in print. MODERN **ELECTRICS**

BOOK DEPT.

231 Fulton St.

New York

A. 1.—Here is your diagram.



Q. 2.—What is the largest station in operation to-day, and what is the capacity of its sending apparatus in kilowatts?

A. 2.—We cannot say which one is the largest, but it is probably one of the following: The Marconi transatlantic stations at Clifden, Ireland, and Glace Bay, Nova Scotia; the Telefunken station at Nauen, Germany; or the Marconi station at Coltano, Italy. Details of the amount of Coltano, Italy. Details of the amount of power used at these stations are not available.

3.-Will you please explain the con-O. struction of the silicon-carbide detector in

detail?

A. 3.—This is nothing more nor less than the carborundum detector, consisting of a crystal of carborundum in contact with a metal point.

PLATING ALUMINUM.

(2045.) H. L. Breckinridge, Kansas, writes:

Q. 1.—Please let me know, through the Oracle, if the enclosed sample of aluminum wire has been nickel-plated; and if there has ever been any way discovered

by which aluminum can be plated.

A. 1.—As to the nickel plating, we are unable to say, but the wire, when received, showed a trace of copper, to which we got a drop of solder to stick. However, when the solder was pulled away, the copper came with it, so it may be safely said that you have not succeeded in putting on a coating that will stick. We never heard of anyone who has succeeded in plating aluminum satisfactorily.

D. C. MOTOR ON A. C. CIRCUIT.

(2046.) Frank F. N. Watson, New York, wants to know:

Q. 1.-If a type S Knapp dynamo will run on 6 to 8 volts alternating current?

A. 1.—Yes, but on account of the transformer action that takes place between the field and armature, it will probably spark

pretty badly.

Q. 2.—If so, why?

Ä. 2.—The armature and fields are connected in parallel. When the current reverses, the reversal takes place simultaneously in both armature and fields, so the relation between the magnetic flux of the armature and that of the fields is always such as to produce rotation in the same direction.

RECHARGING DANIELL CELLS.

(2047.) Ervin W. Epley, Ohio, asks: Q. 1.—Can a Daniell cell which is Q. 1.—Can a Daniell somewhat run down be recharged by pass-

WHY NOT MAKE \$200.00 A MONTH - - That's


\$50.00 a Week, almost \$10.00 a Day



Selling Victor Safes and fire-proof boxes to merchants, doctors, lawyers, dentists and well-to-dofarmers, all of whom realize the need well-to-do farmers, all of whom realize the need of a safe, but do not know how easy it is to own one. Salesmen declare our proposition one of the best, clean-cut money-making opportunities ever received. Without previous experience YOU can duplicate the success of others. Our handsomely illustrated 200-page catalog will enable you to present the subject to customers in as interesting a manner as though you were piloting them through our factory. Men appointed as salesmen receive advice and instructions for selling sales, giving convincing talking points which it is impossible for a prospective customer to deny. Why don't YOU be the first to apply from your vicinity before someone else gets the territory? We can favor only one salesman out of each locality.

The 25th anniversary of our





Our New Home. Capacity 20,000 Safes Annually.

The 25th anniversary of our The 25th anniversary company was celebrated by erecting the most modern safe lactory in the world. Wide-awake men who received our special selling inducement, rendered it necessary to double our output. We are spending many thousands of dollars enlarging our sales organization, but to learn all particulars, it will cost you only the price of a postal card.

Ask for Catalogue 6 T. THE VICTOR SAFE & LOCK CO.

CINCINNATI, OHIO

Volume No. 4 Modern Electrics READY

The Greatest and Most Instructive Volume Ever Issued by Us

Measures 10x71/2 in.; 21/2 in. Thick; Weight 41/8 lbs; 958 Pages; Over 2000 Illustrations; 600 Authors; 300 Articles of Highest Interest

Volume No. 4, a masterpiece in every respect should be in your electrical library; you will find occasion to use it almost every day; it represents the progress in electricity and particularly wireless progress for an entire. The Volume No 4 is a veritable gold mine of interest to you. This Volume contains the wonderful story of RALPH 124 C41+ of which you have heard so much. This story which plays in the year 2000, has been running serially in MODERN ELECTRICS and being bound in the Volume, the reader has a chance to read it from start to finish without delay.

1052 Questions and Answers of the "ORACLE"

It you have read Volume No. 4 you can truthfully say that your electrical knowledge is fully up-to-date. This holds especially true for the wireless man who would not think of being without Volume No. 4. It you have any puzzling questions you will surely find an answer in the 1052 questions and answers of the Oracle

Price of the Complete Bound Volume No. 4, bound in rich black cloth, gold stamped back

\$1.25

GRAND SPECIAL OFFER Bound Volume No. 2, 612 pages; Bound Volume No. 3, 740 Pages and Bound Volume No. 4

and Bound Volume No. 4
THE THREE FOR....\$3.25 By mail ex By mail extra \$.95

Address all remittances to MODERN PUBLISHING COMPANY, 231 Fulton Street, New York City

GOOD FOR

Its the magazine you need. A single issue may be worth \$25.00 to you. Its for the fellow that wants to get ahead. Every issue has 100 money making ideas, hints, formulas, gasoline engine, motorcycle, electrical, engineering, machinery and mechanical kinks, photographic, how to make articles, question and trouble department, etc., etc. All boiled down to hard data. No other magazine like it. Subscriptions are there say a sincle issue is worth the vearly subscription. boiled down to hard data. No other magazine like it. Sub-scribers say a single issue is worth the yearly subscription. 98i% of our subscribers renew.

SPECIAL TRIAL SUBSCRIPTION OFFER

For 25e we will send The lights one year and give you choice of one copy of the following books: 'How to Make Dynamo,' 'How to Make Storage Battery,' 'How to Make Telephone,' 'How to Make Storage Battery,' 'How to Make Jelephone,' 'How to Make Jung Spark Coli,' 'How to Make Electric Soldering Iron,' 'How to Make a Rheostat,' '200 Selected Formulas,' 'How to Silver Mirrors,' 'Methods for Tempering Steel.'

Send in your order NOW THE MECHANICAL DIGEST

Dept. M. E. 20-26 Livingston St., Grand Rapids. Mich.

ARE YOU INTERESTED ?

THE OBJECT OF

The Science and Art of Mining

is essentially educational, and therefore it is of value the world over to all whose work is centred in and about coal mines fortnightly, and profusely illustrated Annual subscription for U.S A. and Canada, 2 dollars 15 cents. Specimen copy sent free on application.

Our Courses of Instruction by Mail will suit you!

20 Lessons in Coal Mining for Under-Officials.

20 Lessons in Coal Mining for Managers. 20 Lessons in Electrical Engineering for all workers in Electricity.

Each Course of 20 Lessons with Examination mailed to U.S.A. and Canada for 6 dollars, and no further charge.

Write direct to us for information, stating your personal requirments, Address:

THOS. WALL & SONS LTD., The Science and Art of Mining. WIGAN, ENGLAND.



ing a current through it in the opposite direction? Would this not change the copper which has formed on the copper plate to copper sulphate solution, and the zinc sulphate solution which has formed by the dissolving of the zinc back into zinc on the zinc plate?

A. 1.—This can probably be done, but it would probably be as easy, and less expensive, to recharge them in the regular

Q. 2.-What primary battery is best for an experimenter to make?

2.—For moderate currents. Daniell cell; for heavy currents, the bichromate of potassium and sulphuric acid cell with zinc and carbon electrodes.

Q. 3.—What is the cost per ten watt hours to run this cell and the Daniell cell? A. 3.-We have no data on this, and do not know that any has been published.

RESONANCE. BATTERY RHEOSTAT.

(2048.) P. Mertz, New York, inquires:

Q. 1.-What is meant when it is said that the primary and secondary circuits of any transformer (oscillating, Tesla, or others) are in resonance?

A. 2.—This means that the natural period of alternation, or oscillation, is the

same in both circuits.


Q. 2.—Is there any advantage in having them so, and, if so, why?

A. 2.—When this condition is realized, the amount of energy in the secondary circuit is much greater than it would otherwise be. In some forms of transformer, for instance, Tesla, and oscillation transformers, this is a decided advantage; while, on the other hand, in the case of power transformers, where the period of oscillation is comparatively low, on account of the large values of inductance and capacity involved, sometimes enormous voltages, and at other times enormous currents are set up, which break down the insulation or burn out the conductors. While in wireless and high frequency work resonance is sought, in the design of power apparatus and circuits it is avoided at all costs.

Q. 3.—How is it that although electro rheostat, manufactured by the E. I. Co., is rated at only two amperes, a current from an ordinary dry battery, rated at 25 to 30 amperes, can be passed through it without any effects of heating or anything clse? I do not think it is because the rheostat is under rated nor because the

battery is over rated.
A. 3.—This is very simply explained by the application of Ohm's Law: I equals E divided by R. Current equals voltage divided by resistance. The resistance of the rheostat is about ten ohms. The voltage of the dry cell is about 1.5. Applying Ohm's Law, we have: Current equals 1.5 divided by 10, or 0.15 ampere, which is not sufficient to heat up the resistance wire to any appreciable extent. In order to force thirty amperes through it, it would be necessary to connect it to a circuit, the voltage of which is about 300. If this were done the rheostat would be destroyed, almost instantly.

\$5.00 Per Month



Buys This Visible Typewriter

Here is the offer that astounded the typewriter world:

The Famous Model No. 3 Oliver—The mathematical makes the 'write-in-sight' principle mechanically practical. It is so simple children learn to operate it in ten minutes—so fast the experts choose it—so strong a shrewd business man insists upon it—The World's Standard.

You Can Make It Yours So Easy—it's a shame to do without it.

No Cash Until You See It—until you try it in your make your decision—no salesmen to influence or hurry you—if you keep it you pay only \$5.00 down—it will earn its own way thereafter.

Stop Paying in Nine Months, only \$50 in All no interest—no chattel mortgages—no collectors—no publicity—no delay. Positively the best typewriter value ever given—the best selling plan ever devised.

If You Own a Typewriter Now-

trade it in to us as first payment—we will be liberal with you.

Send your name and address on coupon and we will tell you more about

this unusual offer—more about this splendid typewriter—it won't cost you anything and you will be under no obligation—we won't send a salesman.

Tear out the coupon now—you might forget.

Typewriters Distributing
Syndicate
159 ME N. STATE STREET
CHICAGO

Typewriters	Distributing	Syndicate
159 ME N	l. State St., C	Chicago

You may send without placing me under any obligation,
further information of your typewriter offer.
NAME
ADDRESS
My old mochine is a

[74]

THE FUTURE

ECONOMIC IMPORTANCE OF WATER POWERS

What the development of hydraulic power will mean for the Southern States.

The water power resources of the Southern Appalachian region alone is estimated by the U.S. Geological Survey at.

7,000,000 HORSE POWER

A Quantity Too Great for Comprehension

Civilization itself upon the globe will be in a large measure dependent upon

THE STORY OF

WATER POWER DEVELOPMENT IN THE SOUTH

By J. A. SWITZER

Asso. Prof. of Hydraulic Engineering, University of Tennessee.

WITH A LARGE NUMBER OF ILLUSTRA-TIONS

Professor Switzer describes fully and in an interesting manner the astonishing hydraulic work now being accomplished in the Tennessee River, at Hales Bar, the development of water power on the Ocee River, and other important hydraulic work in the southern section of the United States, and gives some startling figures concerning the future industrial growth in the South.

WILL APPEAR IN

Cassier's Magazine for June

\$3.00 A YEAR; 25 CENTS A NUMBER
THE CASSIER MAGAZINE CO., 12 W. 31st St., NEW YORK

Wanted—A man or woman to act as our information reporter. All or spare time. No experience necessary. \$50 to \$300 per month. Nothing to sell. Send stamp for particulars. SALES ASSOCIATION, 948 Association Bids. Indianapolis, Ind.

The Kansas City Messenger

a monthly magazine devoted to Baracas and Philatheas. Twenty-five Cents a Year.
ADVERTISERS desiring to reach high class young men and young women will find the MESSENGER a splendid medium.

THE KANSAS CITY MESSENGER CO.
Ricksecker Building Kansas City, No.

SOMETHING NEW.

WIRELESS TELEGRAPH MESSAGE BLANK adapted especially for the amateur. At the present time the wireless enthusiast does not take a record of his messages and uses most any kind of paper he comes across. Our new blanks in pads of 75 blanks, are very handsomely made, and should be in every up-to-date station. There are some very novel features connected with this blank, and the blank can also be used when folded in a certain way to be sent out as a letter without an envelope.

Keep your station up-to-date by keeping one of

Keep your station up-to-date by keeping one of the pads before you.

PRICE PER PAD PREPAID, 25c.

MODERN PUBLISHING CO. 231 Fulton Street New York City

When writing, please mention "Modern Electrics."

500,000 VOLT TESTING TRANS-FORMER.

(Continued from Page 238.)

upper end to ground is nearly uniform. The cap at the top which is placed there to reduce the corona effect is made of wood and covered with tinfoil. Its object is to make the static field from the live terminal to ground uniform and to prevent concentration of this static field. Without the cap corona was noticed at about 350,000 volts; while with the cap in place there was no corona up to 570,000 volts.

The transformer case is nine feet ten inches in diameter, by 9 feet eleven inches high, while the top of the high tension terminal is seventeen feet two inches above the floor level. The transformer is rated at 200 kilo-voltamperes, or 200 kilowatts at a power factor of 100 per cent.

TANTALUMS IN "LIGHTER" VEIN.

For some time past there has been a tendency among some of the leading manufacturing firms on the other side of the "Pond" to vary the slightly monotonous tendency of trade public-



ity by introducing humorous sketches into their schemes. These are, in many cases, by artists of distinction in this particular field, and there is no doubt that though they may be looked at askance by some of the more old-fash-

FREE

We offer below a complete assortment of FREE Premiums, any one of which may be ned by a little extra effort. You are now reading MODERN ELECTRICS, which means it obtained by a little extra effort. must be good, then show it to your friends. Help yourself and help us to build up the biggest circulation of any electrical paper in the United States. You don't have to be a subscriber to take advantage of this chance to obtain a valuable instrument for nothing; it only takes just a few minutes of your time. Show the magazine to your friend, give him a few pointers on the magazine and nine times out of ten, he will subscribe. Get the subscription, send it to us and we will forward by return mail the premiums you select. Your own (NEW) subscription will count. Now get busy and get something practical FREE.



sc S

K

3

Ì 3

K 3 1

3

Ì

3

5

元と元とかっ

3

5

3

3

5

K

Ì

5

きがきなりかり

かりかりかり

水の水の水の水の水の水

Junior Fixed Condenser Used in all modern receiving sets. Special dielectric giving

ルガンとしたしたしたしたしたしたしたしたしたいたい

extra high capacit Sealed in hard rubber base with binding posts, as shown. Sells \$0.50. (Add 6 cents for postage). Sells for

Given free for 1 subscription



on the You cannot see a piece of wire. Has two fly-wheels and beautiful balancer. Cast iron base; works on one dry cell. The engine sells for (Add He for postage) cents.

Given free for 1 subscription.



Zinc Spark Gap mounted on hard rub ber base- El tit

The

little

ever placed

ectrodes eed with rubber handles. th rubber handles. Pure zinc Used in all of the best sta-Spark gap sells for 60 cents. tions

(Add 7 cents for postage,)
on free for 2 subscriptions.



"Electro" Junior Tuning Coil-Slickest tuning coil on the market. Has solid hard rubber ends, bare copper winding, hard rubber sliders. Size, 8 x 3 4 x 3 4 in. Weight, 12 lbs. The most beautiful and most practi-cal coil made. "Electro" Tuner sells for \$2.00. Sent by express only. Given free for 5 subscriptions



Pony Telephone Receiver. This is the receiver

you have long want-ed. The best one on ed. The ocs. ... the market. Hard pole, powerful mag net. Hook can be screwed off. Stand ard resistance of ohms. Receiver sell (Add 7 cents postage.

for 40 cents. Given free for 1 subscription.



Rotary Air cool-ed. Very useful to vary the speed of mo-Wound with non

'Electro'

Rheostat

small lamps. rusting wire Given free for 1 subscription



"Electro" Medica Coil Al quality No end of fun with one of these coils,

besides its therapeutic properties. Complete with cords and handles Medical Coil sells for 70 cents. (Add besides its therapeutic 12 cents for postage.)

Given free for 3 subscriptions.



"Electro" Amateur Phones, 2000 ohus re-sistance. Wound with No. 50 copper wire. Thin diaphragms. Leather covered adjustable headband. Weight 15 oz-80 per cent-better than

ohm phones. Phones (Add 25 cents for postsell for \$1.50.

Given free for 10 subscriptions.



434343434343434343**434343**

Six Inch Geissler Tube With Liquid-A fine tube; works on any spark coil-Gives the most beautiful, astounding colors. Tube sells for 50 cents. (By mail extra ten cents)

Given free for 1 subscription.



Areo-Flying Machine A practical min i a ture aeroplane byplane type Guar anteed to

かりかり

大きが、

えること

かが

ラグラグラグラグラ

1

A well constructed machine. Aluminum propeller; rubbermotor Sells for 75 cents. (Add 12 cents for postage.)

Given free for 3 subscriptions.



"Electro" Lytic Bare Point Detector Holds the world's record for long dis-tance receiving. Mounted on hard on has "Electro" Lytic Detector sells for postage.)

Given free for 3 subscriptions.



One Inch Bull Dog Spark Coil.

This is the coil that has sent a message 90 miles with a suitable aeri-None bet ter made.

French vibrator and Sells for \$1.50. Can go Has looking fibre casing. only Given free for 12 subscriptions

Please understand that we have an invariable rule that premiums cannot be given unless you

ask for them, when sending in the subscriptions.

We are sure you can get any of the above premiums by showing this magazine to your friends, doing a little talking. Then is your chance, get the subscription before the other fellow gets it. Strike while the iron is hot. Act Now. Don't delay, the offer is new now and lots of peogets it. Strike while the ple will get busy at once.

This is the best season of the year for subscriptions. Everybody reads. Everybody sub-

Send money order, draft, express money order, cash or stamps; no checks please.

MODERN PUBLISHING COMPANY, 231 Fulton St., New York

The Latest is Now Out!

THE book which thousands of electrical workers have been waiting for, 'is acclaimed as the "last word" on applied electricity, up-to-date, present minute.

Practical Applied Electricity

By DAVID PENN MORETON, B. S., E. E.

Contains 450 Pages, illustrated with 273 line drawings and 50 half tones; 20 full pages of valuable tables. The index, one of the vital factors of any handbook, is complete and unsurpassed. Bound in flexible black leather, 4½ x 7¾, printed title on cover in gold letters.

All interested in electricity, old or young, artisan or amateur, expert or experimenter, should own this positive authority. It answers questions, and enables you 10 figure those complicated calculations.

Price, \$2.00

By mail extra 12c-

Modern Electrics, Book Orpt. 231 FULTON ST., NEW YORK CITY



W. A. O. A.

The Wireless Association of America was founded solely to advance wireless. IT I S NOT A MONEY MAKING ORGANIZATION. Congress will pass a law to license all wireless

stations. The W. A. O. A. already has over 16,000 members—the largest wireless organization in the world. Join it to-day, No dues.

THE BOY SCOUT

A Weekly Devoted to the Boy Scouts of America TROOP NOTFS, STORIES, Etc. Subscription 25c per Year Canada 75c AGENTS WANTED

The Boy Scout. 40 Charlotte St., Utica, N.Y.

If you are keeping your copies for reference, it is necessary to obtain one of our beautiful automatic binders, holding twelve issues. It is made of a rich, green vellum, stamped with gold lettering.

Price prepaid, 50 Cents.

Premium Catalog

Containing over 1500 electrical articles anyone of which you may acquire for NOTHING, simply by getting us new subscribers will be sent you on receipt of 2c. stamp.

MODERN ELECTRICS, 231 Fulton St. N. Y.

ioned and conservative houses, yet they "advertise the goods," and that is the main object, while, in addition, they lighten the general trend and rush of business and help to liven things up generally. The publicity department of Messrs. Siemens' well-known Tantalum lamp works at Dalston, England, have gained considerable notoriety (and, inter alia, business) in this particular direction, their "Satisfied Consumer" and "Little Bill" showcards being cases in point, and they are now issuing a new cartoon by Mr. MacBean on the subject of "Selling Tantalum Lamps," of which we give a reduced illustration herewith. In it our readers will observe there is a humorous drawing showing the greatly overworked "Tantalum" Sales Department, and an illustration of ship-ping "Tantalum" Lamps, showing barrels being tumbled over a parapet on to the steamer below, whilst there are three distinct instances of travellers' difficulties, perhaps more imaginary than otherwise, but distinctly humorous. One is entitled "Convincing the West." another "Delighting the East," and the third demonstrating the strength of "Tantalum" Lamps. We do not quite know what the charming damsel in the centre is supposed to be doing, but presume she is acting as "saleswoman" in the sense that she has explained to her fiancé that it is hopeless for him to ask her to name the day until he has promised to have "Tantalums" installed in every room in the "Dovecot.' On such terms a "sale" may be counted on, and if the future in the "Dovecot" is a "sell" that is not the fault of the lamps. They will give light to Algernon to stumble upstairs after the last S. S. Smoker.

INTER-COMMUNICATION BETWEEN AMATEURS.

By G. S. Corpe.

Many experimenters, after investing a good deal of money and spending much time with their wireless equipment at first, become indifferent and seem to lose interest. I have noticed this is principally because they do not have any "system" of working with each other—often not even learning how to send and receive. Consequently I believe a few suggestions in



THIS is the last word in Safety Razors. New—up-to-date—with splendid blades. We will send this handsome set, consisting of Telescoping Handle Safety Razor, 10 Blades in Metal Tubes, Black Keretol Pocket Case, postpaid to any address on receipt of two dollars. Or in genuine English pigskin case for three dollars.

United Safety Razor Co.

483 Greenwich Street

New York City

UNITED SAFETY RAZOR COMPANY NEW YORK

Central Station Sales Managers

Do you wish to increase your appliance sales and build up your offpeak load?

A Card to DEPARTMENT M

Electric St. Louis Publishing Co. ST. LOUIS

and they will tell you of an easy method.

Post Cards 25 and many Western Views given with a six months subscription at 25c. Was The First Paper in U. S. To Have

Illustrated Post Card Dept.

Organ of the Most and Largest Card Clubs. Send 10c and get 11 different colored Post Cards and for 3 months the oldest, largest and best collectors monthly for all kinds of Hobbies: Natural History and American Historical Discoveries; Coins, Stamps, Curios, Relics, old Books, Autographs, Pistols and Weapons, Photography, Minerals, Sciences, Illustrated Souvenir Post Cards, Rarities and New Finds for all kinds of Collections. Over 11,000 Ads. past two years.

THE PHILATELIC WEST AND COLLECTORS WORLD.

Greatest of its kind in the world. Fifty cents entitles you to a year's subscription and a free 20-word exchange notice in the largest exchange dept. extant. Over 3,000 pages in past two years.

This Illustrated 100-Page Monthly was established in 1895, and has the largest circulation of any collectors' monthly in the world, and in size has no rival. More ads in the WEST than in all other American collectors' monthlies combined. The best paying medium for advertisers. Rates small, results large. 2c a word, 3 times at price of 2. Our Motto: "The best and lots of it."

L. T. BRODSTONE, Publisher,

Superior, Nebrasks, U. S. A.
Send 5c for membership card to American
Camera Souvenir Card Club Exchange—over
10,000 members in all parts of the world—or
50c for one year's membership to largest Sou-Pest Card Club or Philatelic Society and Collectors Union.

regard to amateur inter-communication will not be amiss.

The beginner should learn to send and receive reasonably well before setting up any sending equipment. If one is interested in wireless, and really wishes to make a success of his station—when he does get one—I believe the best way is to buy a key and buzzer, interest some friend in wireless, and practice together sending and receiving at all possible times. At the same time he should read all Electrical and Wireless magazines and books which he can get his hands on.

In this way, at the end of a very few weeks he will have a good general idea of the electrical and mechanical side of the work, and will be sending and receiving perhaps fifteen words a minute in good shape. Also, as a result of this preliminary work he will know how to intelligently handle his outfit and his interest in the work will be such that "dropping it" will be an absolute impossibility.

After one knows how to send and receive he should learn about communicating with other stations-calling, signing off, message forms, etc.


Do You Like Good Stories

Send us your name and address with a two cent stamp for postage and we will send you a copy of our 48 page magazine. Just what you want. Single copies 5 cents at all newsdealers.

The Boy Scout's MAGA7INF

72 WEYBOSSET ST., ROOM 210 PROVIDENCE, R. I.

SECOR



Permanent Alignment

Visible Writing

Positive Type Bar Control
—the "Why" of Permanent Alignment

Inbuilt Decimal Tabulator and Billing Device

Ribbon Feeds Only When Type Bars Move—A Great Saver of Ribbons

Removable and Reversible Platen

Type Protector on Each
Type Bar

Complete Keyboard Control That Makes for Speed Line Finder at Printing Point

Paragraphing Keys

Back Space Key

Automatically Reversed
Two-Color Ribbon

Uniform, Light Touch

Fast Escapement

Automatically Adjusted Gear Driven Carriage


Removable Escapement

Independent and Flexible Paper Feed

The Secor Typewriter Company

General Sales Offices, 302-304 Broadway, New York FACTORY AT DERBY, CONNECTICUT, U. S. A.

THE GREAT HOME PIANO OF AMERICA



COLONIAL MODEL

CONWAY BOSTON MADE

NO need for the home to he longer without a plano. This handsome Conway is sold for \$300, and certainly there is no equal in the world at this price.

HANDSOME mahogany case, sweet, deep, rich singing tone, will last a lifetime.

THERE are thousands and thousands of these pianos in America's best homes. Our monthly terms make it very easy to own one of these pianos.

SPECIAL OFFER

WE have a special offer to make to readers of this magagine which will help pay for your piano. Don't fail to write for it. Fill out coupon and send in.

=COUPON=

HALLET & DAVIS PIANO CO. BOSTON:

Please send me free, Conway catalogs and prices and your special offer.

Address

HALLET & DAVIS PIANO CO.
FACTORY DISTRIBUTORS

CONWAY PIANOS

146 BOYLSON ST. BOSTON
Sold by Best Dealers Everywhere

When a station whose call is, for example, "RZ" wishes to call another station—"KY"—"RZ" should make "KY" about four times, then give his own signal—"RZ"—then give the call "KY" four times again; next signing his call "RZ" and closing with the "finish" signal. For this latter some operators use the figure 3, others 30; while some prefer merely a short dash.

When "KY" answers "RZ" he should say "RZ RZ ge ga KY," meaning "RZ RZ good evening go ahead KY." Of course, if it is before noon he will say "good morning" instead of "good evening."

Now suppose "RZ" has a message for "KY." When "KY" answers him, he will say "KY RZ ge hr msg no 1 ck 12 fm RZ 14 to Operator KY, Los Angeles, Cal." This form, when "translated," means: "KY good evening hear message number 1, check 12 (meaning the number of words in the body of the message), from RZ 14 (these figures show the date on which the message is sent) to operator KY, Los Angeles, Cal." He will then give the "body" of the message; after this the signature. It is customary to separate the introduction of a message from the body, and the body from the signature, by a period.

When one is wording a message to be sent by wireless, no unnecessary words should be included. Then after the message is sent the amateur should not "chew the fat."

Regular operators and advanced amateurs respect the beginner who uses his transmitting set very little, and who says something important and to the point when he does use it.

If the beginner in wireless practices faithfully with a key and buzzer and applies himself to a thorough study of the theoretical side of wireless, he will soon become known as a leading amateur and somewhat of an authority on the subject.

But if he sticks up an aerial, has a two kilo-watt transformer installed, and begins to fill the "ether" with a series of unreadable crashes before learning to send and receive or attend to the electrical details of his set, he will be generally disliked and known as a "ham."

MODERNE


"The Electrical Magazine for Everybody"


FOR THE NOVICE, THE AMATEUR, THE EXPERIMENTER AND THE STUDENT

THE brightest and most interesting "plain English" electrical monthly magazine published, nearly five years old. 112 to 144 pages monthly. New de-THE AUTHORITY ON WIRELESS partments on aeronautics and "with the inventor." The magazine to read if you want to keep up to date on wireless and progress in electricity. With one year's subscription to Modern Electrics for a limited time only we are making the following:—

THREE OFFERS







1

KNAPP LITTLE HUS-TLER MOTOR, 3½ in. high, finished in black enamel with nickle plated trimmings, three pole armature, fitted with pulley. FREE

2

MARBLES' POCKET SCREW DRIVER and Prest-o-Lite Key. Three sizes of blades locked in nickle plated handle which closes up like a knife. Closed 3½ in. Open 5¼ in. Just out and it's a dandy. FREE

3

BLERIOT MODEL MON-OPLANE — Guaranteed to Fly. FREE

Send \$1.50 Today in cash, stamps or M. O. and get MODERN ELECTRICS for one year and your choice of the above offers prepaid ABSOLUTELY FREE

 COUPON 6-12

MODERN ELECTRICS

MODERN ELECTRICS

231 FULTON ST., NEW YORK

15c per Copy Act quickly as our supply of the above is limited \$1.50 per Year

231 Fulton Street

Rew York, N. Y.


Enclosed find \$1.50 (cash,
stamps or M. O.) for which
send me prepaid tny choice
of the offers, as follows:

on terms described in this advertisement and Modern Electrics for one year to the address below:

Street



COMPLETE COURSE of WIRELESS INSTRUC-TION IN 20 LESSONS



This Course is not a gift—We owe it to you-It is your discount for cash on your future orders

Write us at once, mentioning this "ad" and include 4c, postage and we will send complete information, explaining details of this proposition; also our 196 page Electrical Cyclopedia No. 10 containing over 1,500 Articles and 450 Illustrations.


"ELECTRO" LILLIPUT BUZZER

These buzzers are similar in construction to our Lilliput bells, but without the gong. The design is similar as well as the general details. The cover and base are made of cold rolled steel. The tension is easily altered, and the contact adjustment held securely by a spring nut. The ribbed enges of the cover spring tightly over the base, making it likewise readily removed allowing inspection and adjustment of the moving parts if desired. This is just the buzzer to use for testing the minerals of the receiving wireless set, as it is compact and very

neat. Wound to 3 ohms. Base is japanned, cover nickeled. No. 965 The "Electro Lilliput" Buzzer, full nickel finish, 50c By mail, extra










Our Spark Coils are in the Ring!!



Unprecedented and Greatest **Price Reduction on** Spark Coils ever held in the U.S.

The high efficiency of our Bull Dog Spark coils has aroused the envy of our competitors who are unable to duplicate our coils on account of certain patent rights and can only resort to the imprindent practice of price cutting. Any intelligent person knows that price cutting spells disaster for the manufacturer in the long run. Either that or he must double his price on some other product to make it up. Whether our competitors do this or not we know not, neither do we care.

It stimulates our ambition to produce better goods and we are going to give "MR. PRICE CUTTER" a dose of his own medicine—that's where "MR. ENPERIMENTER" gets the benefit.

On every spark coil we sell during the next 30 days we will LOSE MONEY.

We are going to charge it TO ADVERTISING.

On every spark coil we sell during the next 30 days we will LOSE MONEY.

We are going to charge it TO ADVERTISING.

We will beat our competitors at their own game and place in the hands of every interested experimenter an Electro Bull Dog Spark Coil (NOT an automobile Box Coil) guaranteed for one year whose high efficiency and lasting quality will be a constant reminder of the "Superexcellence" of E.

These remarkable reductions will be in effect for ONE MONTH only. This is YOUR opportunity,

CAT. No. 4360 1/4-inch Spark \$1.90

CAT. No. 1087 1/2-inch Spark \$2.75

CAT. No. 1088 1-inch Spark. \$3.70

CAT. No. 4366 1 1/2 -inch Spark, \$5.25

CAT. No. 1089 2-inch Spark,

SPARK LENGTH GUARANTEED.

(SOFT METAL)

This wonderful alloy is in a class by itself and has properties not shared by any other metal or alloy. It must not be confounded with the so-called Woods metal, which, melting at about 158° Fahrenhelt, cannot be moulded by hand, being too hot at such temperature, and solidifying too

rapidly.

For mounting crystals or minerals, etc., Hugonium Alloy is unsurpassed, and the crystals retain their full sensitiveness, it not being necessary to use excessive heat to make the alloy pliable as in the cases of Woods metal and other alloys. Heat in most cases kills the mineral for all practical

Carbon brushes and battery earbons are provided with a solid contact of highest conductivity by pouring Hugonium Alloy around the head,

Ordinary Acid Does Not Attack Hugonium Alloy

DIRECTIONS FOR USING THE HUGONIUM ALLOY, Place bottle containing the alloy in hot water (not necessarily boiling) for about one or two minutes. This liquefies the metal entirely. It can now be poured in the open hand and kneaded like wax. It is to be recommended to have 200 everything in readiness, as the metal solidifies in 30 to 40 seconds becom-4c stamp for which elease send me your ing as hard as copper.

No. 9988-Hugonium Alloy, per oz.

in lb. lots. \$4.00 M. E. 6-12

Address

I enclose herewith

196 Page Electrical Cy-



THE ELECTRO IMPORTING CO.

"EVERYTHING FOR THE EXPERIMENTER" NEW YORK, 233-Z FULTON ST.

See Our Retail Store, 69 West Broadway



THE GREATEST WIRELESS

BOOK VALUES EVER OFFERED

HOW TO MAKE WIRELESS INSTRUMENTS, by Twenty Wireless Experts, 96 Pages, 75 Illustrations, Third Edition.

This book is chock full of information and shows how to make different instruments and wireless appliances and information not usually found in other books. You will be surprised how carefully this book is gotten up and how easy it is to make your own instruments. Price by mail, 25c.

\$1.00

for the Four Best Books of their kind published.



CONSTRUCTION OF INDUCTION COILS AND TRANSFORMERS, by H. Winfield Secor, 96 pages, 72 illustrations, second edition. If you want to build your own induction color transformer we unhesitantly say that this book will give you more information on the subject than any other one irrespective of price. Important tables for sp4rk coils from 1 inch to 20 inch and for transformers from ½ K. W. to 3K. W., both closed core and open core are given. A multitude of information is found in this book which cannot be found in others.

Price by mail, 25 Cents

Hureless "Look- Aps
wor a dearen py
H. 6ernibeth
"monories marries and analogs py
6 E. Embelgy

PRICE 25 CENTS

PRICE 25 CENTS

PRICE 100 PRIC

WIRELESS HOOK UPS, 100 Pages, 171 Illustrations, with a chapter by H. Gernsback. This book fills a distinct want and is the most valuable atjunct to a wireless station. 171 different hook-ups receiving and transmitting, and giving incidentally a lot of information about other things in the wireless station and about connections. Once you have this book you wonder how you could be without it before. Price by mail, 25 Cents.

\$1.00

for the Four Best Wireless Books for the Wireless Amateur.

THE WIRELESS TELEPHONE, by H. Gernsback, second edition, 86 Pages, 57 Illustrations. A unique book giving the student a good insight of the wireless tele. phone as it is today. In the next five years wireless telephony will play a tremendous role in the progress of the World, and the wireless student who has given the subject any thought at all will do well to obtain this book as it will give him a close insight of the intricate problems as yet to be solved. The book is written non-technically and even the layman will have no trouble to thoroughly understand it. Price by mail, 25 Cents





No. 454. Detector Stand. \$1.80



No. 479. Wireless Receiver, 500 Ohms.....\$4.50



No. 452. Wireless Key.....\$1.95



No. 482. Receiving Set....\$5.28






"A SATISFIED USER"

Red Seal Dry Battery

Round	or s	Squar	·e	C	at	tons
"A" 2.2 X	752 in					.40



No. 418. Anchored Spark Gap....\$0.81



No. 457. Variable Condenser....\$3.00



No. 439. Adjustable Primary Condenser\$5.00 No. 476. Transmitting Outfit\$9.00



No. 486. Leyden Jar ..\$1.05



No. 440. Fixed Receiving Condenser \$0.75



No. 462. Wireless Spark Coil, 1 in\$5.40



No. 417. Flanged Spark Gap \$4.50

Catalog C-26

contains these and hundreds of other electrical items clearly and plainly described. It is pocket

size, contains over 200 pages and is practically indispensible to any up-to-date user of electrical goods. A postal will bring it to you. Sit down NOW and write for it. It will pay you well.

NEW YORK: 17 Park Place CHICAGO: 114 S. 5th Av. ST. LOUIS: 1106 Pine St.

