


Brandes Wireless Headsets



Price, Complete, Five Dollars

This is the headset used by Mr. Chas. E. Apgar in conjunction with his special apparatus for making the phonographic records of the Sayville station as described on page 210 in August issue of the Electrical Experimenter. Mr. Apgar chose Brandes Receivers after careful comparative tests with other makes.

Send stamp for catalogue "E" fully describing all our headsets.



UNUSUAL

The "Albany" Rotary Variable Condenser is unusual insofar as it is an article with a conscience. It combines efficiency and beauty. Considered a real bargain at its reg-ular price of \$3.25. For a limited time it will be sold at the unusual price of \$2.50.




Note these specifications: The case is one piece of polished aluminum 4" in diameter and 4" high. It may he filled with oil with-out leakage, and this increases its capacity approximately five times. There are 31 aluminum plates, 16 station-ary and 15 rotating. These are fastened to a polished fibre top which rist tightly over the case. The top is provided with a celluloid scale, poluter, knurled knob and binding posts.

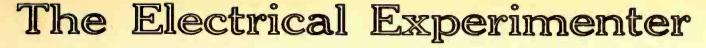
scale, pointer, knurled knob and binding posts. The maximum capacity, without oil, is .003 Mfd. It is particularly adapted for a series con-denser in the primary circuit of a coupler. After reading the above you must agree with us that we have an unusual article at an unusual price. Send for No. 102 Alhany Condenser at \$2.50, postage extra.

extra

stra. Shipping weight, 2 lbs. Deliv ock. Circular of our complete Delivery from mplete line on stock request.



You benefit by mentioning "The Electrical Experimenter" when writing to advertisers. www.americanradiohistorv.com



Published by Experimenter Publishing Company, Inc. (II. Gerusback, President; S. Gernsback, Treasurer; M. Hymes, Secretary), 233 Fulton St., New York

Vol. III Whole No. 30 CONTENTS FOR OCTOBER, 1915

No. 6

259

| FRONT COVER-"AURORA BOREALIS." From painting by | |
|--|-----|
| Thom. N. Wrenn. | |
| THE AURORA BOREALIS OR THE NORTHERN LIGHTS | |
| By H. Winfield Secor | 243 |
| BARON MUNCHHAUSEN'S NEW SCIENTIFIC ADVENTURES. | |
| By Hugo Gernsback | 246 |
| THE GRAVITATION NULLIFIER. (A Scientific Story.) | |
| By George Frederic Stratton | 249 |
| CONSERVING UNCLE GEORGEBy Thomas Reed | 252 |
| CAN ELECTRICITY TRANSFER THOUGHT WAVES? | 253 |
| ELECTRIC TOYS THAT RESPOND TO THE VOICE | 255 |
| A LIGHTHOUSE OPERATED AND CHECKED BY ELECTRICITY | 256 |
| By E. O., Catford ELECTRIC DENTAL SIGN THAT DEMONSTRATES "BEFORE" | 290 |
| AND "AFTER" EFFECTS. | 256 |
| INSTALLING A COMPLETE ELECTRIC SERVICE IN FIFTEEN | |
| MINUTES | 257 |
| TELEPHONE THAT TELLS WHO CALLED WHILE YOU WERE OUT | 258 |
| A TELEPHONIC NURSEMAID AND A BIRD ALARM | |
| By F. C. Perkins | 258 |
| | |
| | |

AN ELECTRO-MAGNETIC NAIL-PACKING MACHINE. By F. C. Perkins

By F. C. Perkins ELECTRICITY ON GERMAN SUBMARINES. MARCONI ILEADS WIRELESS CORPS OF ITALIAN ARMY. A NEW ELECTRICAL PHOTO PRINTER. HOW THE "MOVIES" EXPLOIT WIRELESS. LARGEST STATIC MACHINE IN THE WORLD. ELECTRIC SPARK FICTURES—HOW TO MAKE THEM. NEW TELEPHONE SET FOR AVIATORS. ELECTRICITY AND THE MODERN AUTOMOBILE TORPEDO. By Samuel Cohen 260 261 261 262 263 265 266 APPLICATIONS OF THE LOUD SPEAKING TELE 267

 MODERN APPLICATIONS OF THE PHONE
 269

 "THE CONSTRUCTOR" DEPARTMENT
 273

 "RADIO" DEPARTMENT
 273

 RECEIVING WIRELESS MESSAGES WITH ODD AERIALS...274-275
 273

 "INOW-TO-MAKE-IT" DEPARTMENT
 282

 "WRINKLES, RECIPES AND FORMULAS. Edited by S. Gernsback
 285

 "WITH THE AMATEURS"
 286-287

 LATEST PATENTS
 286

 PHONEY PATENTS
 280

 OUESTION BOX
 290

 WATENT ADVICE
 285

 MODERN

he Wireless Amateur

E have often had occasion to feel amused at the blank astonishment of the average wellinformed European when he first spies the 2000 hundreds of aerials which now decorate a multitude of houses in our cities. When we inform the stranger that, according to trustworthy statistics, there are now between 350,000 and 400,000 purely amateur Wireless stations scattered all over the United States, there is no end to his wonder.

This is not surprising if we consider the fact that the United States to-day is the only country that places practically no restrictions upon the Wireless amateur. In America everybody is allowed to put up a Radio receiving station, and while a license must be obtained for sending messages the regulations are far from severe and any intelligent youth, as a rule, finds it comparatively easy to obtain the coveted license.

Now let us turn to other countries. Of course, during the war in the affected countries no amateur stations are allowed to operate, the penalties for the offenders being extremely severe and usually a long term of imprisonment is meted out to the unlucky operator.

The conditions prevailing before the war and which will presumably prevail again after peace is re-established are briefly these:

Great Britain and its dependencies: No Wireless amateur stations can be erected without the consent of the Postmaster General. In Australia, previous to the war, amateur Wireless was all but suppressed. Of England's colonies Canada probably has the greatest Wireless freedom, although a license from the Postmaster must be obtained. In Great Britain proper, it has been estimated that not more than 2,000 amateur Wireless stations prospered before the war. In France and its colonies and in Belgium the same conditions prevailed as in Great Britain. It seems, however, that the French amateurs, just previous to the outbreak of the war, engaged in a petition to the Government, pleading for greater Radio freedom. Results of the petition are unknown at this time. Of all the foreign amateurs the French are probably the most active. Before the war some 1,500 amateur Wireless stations were known

to exist in France and Belgium, according to the best authorities.

S. PATENT OF

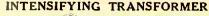
In Germany, Austria-Hungary and Russia amateur Wireless is absolutely unknown. There have never been any amateur Radio stations in these countries to the best of our knowledge. The governments of the above countries are exceedingly strict in the transmission of intelligence by Radio telegraphy and no licenses are ever granted, with the exception of those to savants and to a few universities. But even here the restrictions are formidable.

The rest of the world, with the possible exception of a few South American countries where less than 200 stations flourish, measures up poorly as far as the Wireless amateur is concerned. It is believed that outside of the countries named there now exist less than 300 amateur radio stations. Outside the United States there are, therefore, considerably less than 15,000 such stations. In other words, there are in America twentyfive times as many amateur Radio stations as in the entire world. It is, indeed, a surprising result and speaks well for the enterprise of the American experimenters.

Nor can the average European understand of what earthly good the youthful Radio amateur is, for he argues correctly that not all of them can possibly become commercial operators. But he forgets that the average amateur must of needs have a higher intelligence than his card-playing, dance-hall-resorting classmate. Indeed, when your average Radio amateur has mastered all the intricacies of a Wireless set, he has obtained a pretty thorough knowledge of electricity in general. As a rule, most of our electrical industries, big and little, require thoroughly practical young men, the ones who know how to do things. This is where the amateur shines, and nine times out of ten he lands the job over the head of the untrained, theoretical young man.

For this reason American parents, as a rule, encourage their son, for they know that he does not waste his time. The amateur wireless station seems to be a H. GERNSBACK. first-class investment.


241



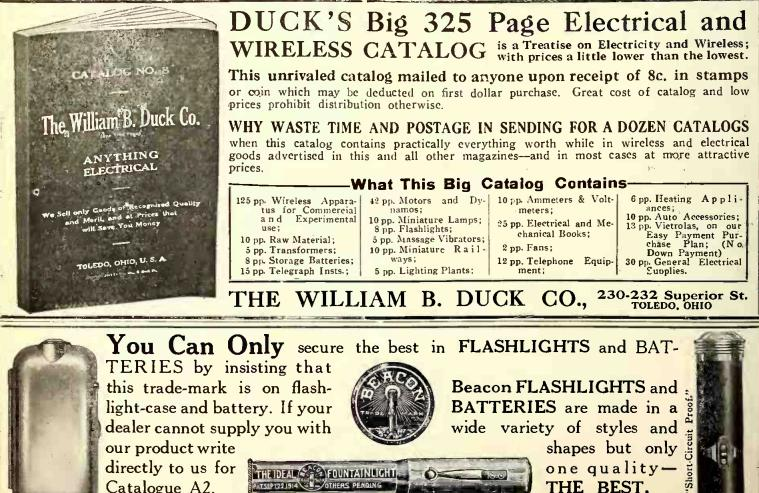
This Special Trans-former is construct-ed especially for in-tensifying in-coming signals. signals. It can be used for It can he used for intensifying signals received from any crystal detector hy connecting an audi-on detector on the other side of the transformer winding.

By employing it between two audion detectors s i g n a l s will be intensified f r om 10 to 25

As many as three of these transformers can be connected between audion detectors in easeade, forming an intensifier, making it possible to read signals not heard with any single known detector. No modern wireless station is complete without an intensifier as when it is needed it is wanted had, so why not provide heforehand. An intensifier makes possible the use of loose coupling, thus elim-inating part of static and other atmospherics. The wireless en-gineer or operator alone knows the vast interference caused by these unknown phenomena. Imagram of connections complete with full directions accompany each instrument.



Globe Battery Motor, which can be operated on a six-volt circuit. List. No. 222 Mesco Rotary Spark Gap, 6 volt. 233 Mesco Rotary Spark Gap, 110 v., A. C. or D. C. 216 Rotary Unit only, with two Stationary Electrodes, 1 3/16 ia, shaft.... Price \$12.00 13.00 5,00



Send for our Pocket Catalog W 28 It contains over 240 pages, with over 1,000 illustrations, describing in plain, clear language all about every-thing you need electrically. It is the most complete pocket electrical cat-alog issued. times. As many as three

Manhattan Electrical Supply Company NEW YORK, 17 Park Place CHICAGO, 114 So. 5th Ave. ST. LOUIS, 116 Pine St. [SAN FRANCISCO, 604 Mission St.

clectrodes with special adjusting devices. The Gap can be successfully used on any of our spark coils or transformers up to and in-cluding 1 K. W. capacity. Our standard Globe Motor is used, which will operate on 110 A. C. or D. C. circuits and attains a speed of 4,500 R.P.M. Also made with our volt circuit.

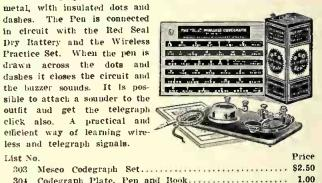


This Stand has a heavy brass cup, with four hinding screws, capable of holding crystals up to and including 34 in. diameter.

A hollow standard encloses a brass hall. Through an opening in the wall, a brass arm with hard rubher handle is secured fast to the hall, making a hall and socket joint, allowing it to be adjusted at any angle or used in any position. position.

A hole for the introduction of different size wires extends through the arm. A set screw in the side of the arm hinds the wire.

Supplied with two hinding posts. All mounted on a beavy genuine hard rubher base $2\frac{1}{4}x\frac{1}{4}x\frac{1}{3}$ for all motions the hall in the hollow standard and sets into a cup under the adjusting series, so that varying pressures can be had as circumstances require. Remains permanently in adjustment under jars and vibrations of every description.



CODEGRAPH

303 Mesco Codegraph Set..... 304 Codegraph Plate, Pen and Book Practice Set, no Codegraph Plate, Pen or Book 1.50 342


THE BEST.

BRANCHES: CHICAGO, SAN FRANCISCO

List No.



The Codegraph Plate is of



"Ideal Fountain Light.

118-20 DUANE ST. NEW YORK

www.americanradiohistorv.com

directly to us for Catalogue A2.

BEACON MINIATURE ELECTRIC CO.,

"Cigarette"



Vol. III. Whole No. 30 OCTOBER, 1915

Number 6

its first quarter, which

is, of course, quite weak, or in other words, reading an ordinary book page was just possible. The

duration of the Aurora display may be but a fraction of an hour or it sometimes exists for several hours, fluctuating

The color of the Aurora Borealis is one of the least un-

derstood at the present day by the lay-man. In general it is

usually composed of more or less vivid

red, yellow and green shades. The front cover illustration, re-

produced from an oil

all the while.

The Aurora Borealis or the Northern Lights

HE Aurora Borealis, or as it is com-monly known, the Northern Lights, constitutes one of those great scien-tific problems which bid fair to puzzle the keenest wits in their solution for years to come. Those of us who live in the tem-perate or tropical zones of the earth have probably never witnessed to any great ex-tent, the truly indescribable and marvel-

ously beautiful color effects, produced by the Aurora Borealis, or also by the Aurora Australis. When these spectacular effects of nature are seen in the neighborhood of the North Pole, or at least in that direc-tion, they are known as the "Aurora Bor-ealis." When seen in the winiping of the in the vicinity of the South Pole or in that direction (with respect to the observer's location), they are termed the "Aurora Australis."

The word Aurora Borealis (and referring to the northern polar lights, frequently observable in the heavens), was first used by Gassendi in the year 1621, or so our science books tell us.

Up until the last

century there were many wild tales published in various parts of the world with respect to the Aurora Borealis and as to what it looked like, as well as to the other physical properties manifested by this little understood phenomenon occurring in nature. It is generally conceded to-day to be an electrical dis-charge taking place through the highly rarefied upper atmospheric strata surround-ing the earth. Although many writers have claimed that there is a distinct sound accompanying such Auroral discharges or demonstrations, it is pointed out in most reliable scientific works on the subject that there is no sound noticeable when these

THE ELECTRICAL EXPERIMENTER is published on the 15th of each month at 233 Fulton Street, New York. There are 12 num-bers per year. The subscription price is \$1.00 a year in U. S. and possessions. Canada and foreign countries, \$1.50 a year. U. S. coin as well as U. S. stamps accepted (no foreign coins or stamps). Single copies, 10 cents each. A sample copy will be sent gratis on request. Checks and money orders should be drawn to order of THE EXPERIMENTER PUBLISHING CO., INC. If you change your address notify us promptly, in order that copies are not miscarried or lost. A green wrapper indicates expiration. All communications and contributions to this journal should be THE ELECTRICAL EXPERIMENTER is published on the 15th

By H. Winfield Secor

Auroral effects take place, or at least no sound that can be attributable directly to them. Several explorers and scientists who have studied this phenomenon closely mention distinctly that sounds have been heard simultaneously when these Auroral effects occur, but in many cases, and quite possibly in all cases, therefore, these sounds were found to emanate from such causes

Contrary to general belief the strength of the light given forth by the largest Auroras is much inferior to that of the full moon. This fact is mentioned by those who have studied the Aurora in the North-ern regions at close range. Tests carried out by reading a printed page, etc., prove that generally speaking the maximum light from the Aurora Borealis rarely exceeds that of the moon in




Fig. 1. Beautiful Ribbon Effect of Aurora Borealis When Viewed at Close Range in Northern Countries.

as the shifting of large ice fields, the continual changing of large snow deposits or other minor sources.

As regards the matter of any distinct odor or smell noticeable from the Aurora Borealis effect some authorities have claimed that there is discernible a dis-tinctly irritating odor similar to that pro-duced from "ozone," or practically speak-ing the same as we all have noticed after a heavy thunder storm has passed. The "ozone" in this case is due to the lightning discharges striking through the at-mosphere and purifying same. Ozone is thought to be a certain form of oxygen.

pristine glory by very few men indeed, as such a worthwhile view is obtained only by making a pilgrimage to the regions ad-jacent to the North Pole.

The above mentioned painting is the only one in existence to our knowledge showing the Aurora Borealis in its true colors. It was originally conceived by Mr. H. Gernsback who is responsible for its accuracy; it required several weeks of careful as well as painstaking work in order to enable the talented artist, Mr. Thom. N. Wrenn, to start the painting. Several experts on the

addressed to: Editor, THE ELECTRICAL EXPERIMENTER, 238 Fulton Street, New York. Unaccepted contributions cannot be re-turned unless full return postage has been included. ALL accepted contributions are paid for on publication. A special rate is paid for novel experiments; good photographs accompanying them are highly desirable. THE ELECTRICAL EXPERIMENTER. Monthly. Entered as second-class matter at the New York Post Office. March 1, 1915. under Act of Congress of March 3, 1879. Title registered U.S. Fatent Office. Copyright, 1915. by E. P. Co., Inc., New York. The contents of this magazine are copyrighted and must not be repro-duced without giving full credit to the publication.

painting especially painted for the *Elec-trical Experimenter*, shows some of the enchanting beauties of this wonderful display produced by nature and which has been viewed only in all its magnificent

www.americanradiohistorv.com

Aurora including Mr. Arctowsky, of New York, were consulted during that time.

A good idea as to the general appear-ance of the Aurora is best had by quoting a few words from Alexander Von Humboldt, the famous explorer, who had the good fortune to witness a number of excellent Auroras at close range.

Fig. 2. The Aurora Borealis Resembles a Mighty Curtain Flapping in the Breeze.

Says this scientist, "Consider that the sky becomes at first slightly overcast and a little later a dark segment seems to form in the firmament overhead. This dark segment passes from the form of a dark shadowy cloud into a beautiful brown or violet shade. A broad, brightly luminous arch is noted, which slightly encircles the dark segment. This arch remains sometimes for hours together, flashing and kindling in a marvelous and ever varying series of undulations before rays and streamers branch out from it, shooting upward toward the zenith. The more in-tensive the discharge of the Northern Lights, the more bright is the play of colors, furthered by the variety graduation from violet and bluish white to green and crimson. If the observer is fortunate, as some have been, he may perchance see the most wonderful sight possible for any human, or that known as the *Crown of* the Northern Lights. This effect is caused by the rays or streamers darting upward from the curtain-like band, closing in, so as to form a *bowl* or *halo*. It is practically impossible to artificially produce or describe in words the truly magnificent effect thus attained by nature's handiwork and which probably will never be dupli-cated by man artificially, or at least never on any such grand scale, as occurs in the Northermost regions of the earth, which few, indeed, ever visit." The illustrations at Figs. 1 and 2 give

a fair idea as to how the Aurora Borealis extends upwards into the sky in the form of a ribbon or waving sheet. This ribbon formation is made up of a myriad of flashes or stripes, so to speak, which are continually changing in intensity and color value, being of a bright red at their base, yellow at the center and green at the top

usually. When viewed through the "spectroscope," the light of the Northern Aurora apthe light pears a vivid green and its wave length has been established to have a value of 5,570 standard units.

Sir William Ramsay, the noted English scientisi, made a number of laboratory tests some time ago with vari-ous gases, notably Krypton. When electric discharges were passed through this gas, there was noted, when viewing it through a spectroscope, a vivid green light, similar to that produced by the Aurora Borealis, and its wave length was ascertained to be 5,570.5 standard units. On the strength of this phenomenon Sir William Ramsay believes that the Aurora seen in nature may undoubtedly be produced by electrical discharges (in the upper rarefied atmosphere of the earth) and passing through a gas in which Krypton is present to a large extent.

As regards the scientific theory covering the possible nature of the phenomenon known as the Aurora Borealis, it may be said that practically all of these now depend upon some electrical discharge action for their basis. In fact, as early as 1714, Halley, the famous as-tronomer, hazarded a guess that the Aurora Borealis was a magnetic phenomenon, due

isting on the earth and also in the air above it.

There are two principal theories now worth considering which endeavor to explain the whyfore and the where of the Aurora Borealis. One of these is that due to Prof. Birkeland, of Christiania, Norway, and the other comes from Prof. Svante Arrhenius, of Stockholm, Sweden.

To elucidate, it may be said that we have long known that violet light rays, and particularly the invisible rays of the ordinary spectrum beyond the violet (which are easily detected by photographic means), possess the property of discharging a nega-tively electrified body. It is suggested by Prof. Birkeland that the spots on the sun are caused by solar eruptions, and that the sun is then caused to give forth an extraordinary amount of negatively charged corpuscles, not unlike those which constitute the cathode rays. These rays are similar to those utilized for surgical practises in taking X-Ray pictures of the body.

Prof. Birkeland then supposes that such corpuscles are "sucked" into the earth's magnetic poles, giving rise to vortices or whirlpools of electric current in the upper strata of the atmosphere. As is well known, such rays can, of course, be deflected by a magnet. Also the presence of large solar or "sun spots" is invariably accompanied by powerful magnetic storms on the earth, as they are termed, and which often cause trouble on telegraph and other circuits

over many widely scattered parts of our globe. Also in conjunction with these large solar spots and magnetic storms there are invariably produced very brilliant Aurorae.

Prof. Arrhenius believes that the corpuscles emitted by the sun are not inconceivably minute bodies, but that they do have an appreciable size. For instance, let us say they are 1/1,000 millimeter or 1/25,000 inch in diameter. Furthermore, that these corpuscles are expelled from the sun by the repulsive action of radiant light. Also that such radiant light in thus capable of propagating or thrusting particles out into space in spite of the enormous gravitational pull of the solar planet. This latter fact has been demonstrated a number of times in the laboratory, viz., that it is possible for light to exert a distinct force. Again, Profs. Nichols and Hull have experimentally proved and demonstrated that light does exert pressure to a very marked extent, relatively speaking, and therefore there seems to be nothing inconsistent with Arrhenius's hypothesis.

Whether we like to accept the theories of Birkeland or Arrhenius as correct or not, it does seem quite possible that nega-tively electrified gaseous molecules are present in the upper strata of the atmosphere surrounding the earth. Also it seems quite likely that these molecules receive their electric charge most easily where they are most exposed to a vertical sun. In other words, this would be at the equator, or nearly so. These upper aerial currents, so to speak (and according to the theory of Prof. James Thomson), will carry these and other molecules towards the earth's magnetic poles, designated as the North and South Poles, respectively. These molecular streams would move spirally northward and southward with an easterly trend. As they approach the vicinity of the magnetic poles of the earth, their number per unit area would quite obviously be greatly increased, owing to the fact that the terrestrial parallels of altitude degrees grow less in circumference, the closer they are to the "poles." It can also be expected, we are led to believe, that before the mag-netic "poles" themselves are reached the potential of the upper air should increase to so marked an extent as to produce a distinctly apparent luminous electric dis-charge. This luminous discharge morecharge. over being in the form of a ring or halo about the magnetic poles of the earth. This particular fact has been noticed by most of the explorers and investigators of the Aurora Borealis. It is this ring or

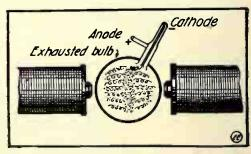


Fig. 3. Producing an Artificial "Aurora Borealis" in the Laboratory.

halo, which we see as an arch in the sky from most ordinary view points, attainable by the average observer. Figs. 1 and 2 show this arch effect that

some travelers in Northern regions have had the good fortune to see. These cur-tains of fire forming the Aurora rise upward and in the course of a short space of time they would close in so as to form a parabola or bowl formation. Also it was noted that the axial center of this bowl formation was the magnetic pole of the



earth. A number of mathematical calculations were made in order to check this, as

tions were made in order to check this, as well as the usual observations as taken by regular explorer's instruments. Prof. Paulsen classes the Aurorae into two divisions. Those considered in the "first class" are those which are widely extended in their formation and also quite steady. They show no streamers worth mentioning. Generally speaking, they tend to rise slowly toward the zenith, and they do not affect the magnetic or compass do not affect the magnetic or compass needle appreciably. An Aurora of this type usually appears in the form of an arch or a multitude of arches. Extended regions of the Arctic and Antarctic skies often glow with a faint light, like translucent

clouds. These luminous masses are very often observed 1,000 feet above the ground. In the "second class" in the category of Aurorae may be mentioned those characterized by streamers or very distinct rays, which may be either sharply separated or they may blend at the bottom, presenting the appearance of mighty curtains, flapping

gently, now rapidly, in the breeze. It has been noted that these rays are in-variably parallel with the magnetic or compass needle and when viewed perspectively, they appear to diverge from the center of a radially striped corona. Aurorae of this class are not steady, but are traversed by a series of waves, as they rise from the Northern horizon and also they deflect the compass needle to the east, but after passing the zenith they cause a west-ward deviation of same. From these ob-servations, Prof. Paulsen is inclined to believe that these streamers are only rays in which negative electric charges downward toward the earth itself. move

As our illustrations indicate, the Aurora Borealis does not start from the very edge of the horizon proper, but it begins at a considerable distance above the earth. The altitude of the base of the arches formed by the Aurora ribbon, if we may so call it, has been measured in various ways a number of times by explorers and others making a study of the subject. From various calculations by means of trigonometry and geometry and also by measurements made direct with surveying instruments, the average altitude of the arch above the earth's surface has been found to vary from 20 to 100 miles. Perhaps the highest altitudes that have been deduced, says Alfred Angot, in his excellent work on the Dalton, 150 miles: Loomis, 400 to 600 miles; Bergman, 468 miles; Boskovitch, 320; Fournerin, 1,006; Twining, 1,100 miles; Boller, 1.243 miles.

The upper altitude of these arches, of course, is naturally considerably higher, depending upon the magnitude of the particular Aurora observed.

Regarding the periodicity of the Aurora Borealis it may be said that for one thing it occurs as intimated previously, with every recurrence of large sun spots. Finally and in spite of its apparent irregularity, the Aurora Borealis seems to follow a well-established routine as to its occur-rence and recurrence. The periods fairly well established for its appearance may be summed up as follows:

The diurnal period, the annual period and the period of a little more than 11 years. Among the occurrence periods not exactly known, but of which the existence seems to be proven, there is one of about 28 to 30 days and another of about $55\frac{1}{22}$ years. Other occurrence periods have been surmised and mentioned by different authorities and investigators, especially a period of about 220 years, but they seem rather doubtful.

(Continued on page 300.)

Wireless and Telephone Find Extensive Use in European Armies

Wireless telegraphy, as well as wire telegraphy and telephony, has found very extended application in the vast armies now battling over the face of Europe. is surprising how quickly communication by telegraph, telephone or radio can be established between widely extended points of a mobile army. The telegraph and tele-



Our first photograph shows a modern wireless "cart" set as used in the British army. These sets are very compact and can be unpacked and set up, ready for operation in transmitting radiograms over sections of several hundred miles, in a few minutes' time.

An oil or a gasoline engine is usually employed to drive an alternating-current generator, and the transformers in the radio transmitting set are thus supplied with current. These sets, as here shown, are usually rated at 1½ to 2 kw. and utilize a collapsible steel or wooden mast having a total height of 80 to 90 feet.

The second illustration shows the field "wire" telephone apparatus in actual use by the signal corps of the German army. This particular photograph was taken at one of the outlying advance posts of the German army near the Aisne. These telephone sta-tions are indicated by a large letter "T" hung on the tree, as perceived. This is for the guidance only, of course. of members of the local regiment to which the instruments belong.

As may be seen, the apparatus is quite heavy in its make-up, and it is extremely necessary that such apparatus shall be very rugged, so as to withstand the severe wear and tear of military requirements. It

EXPORTERS ARE TOLD TO USE WIRELESS.

The American State Department, through the Atlanta Chamber of Commerce, re-cently notified Southern exporters to handle their foreign communications by wireless telegraphy to avoid the strict censorship which the belligerent nations have maintained on all cablegrams from the United States since the outbreak of the war.

This information was sent from Washington by Second Assistant Secretary of State Alvey A. Adee, following a protest from the chamber recently that a number of Atlanta exporting houses had been unable to communicate with their foreign agents on commercial matters by cablegram.

It has been advised by the State Depart-ment that the Postal Telegraph lines be used when wireless messages are sent via the Sayville radio station, and that the Western Union wires be used in the transmission of air messages from the Tuckerton radio station.

We want to buy May. '13, Oct., '13, and Jan., '14, copies "E.E." Address the Editor.

Baron Münchhausen's New Scientific Adventures

By Hugo Gernsback

Münchhausen Departs for the Planet Mars

NCE upon a time a grouchy old gentleman with a grievance for fiction writers, presumably because the latter received more emoluments for their stuff than the former for his poetry, thus vented his resentment in immortal song: "'Tis strange, but true; for truth is al-

246

ways strange-stranger than fiction.

From this some coarse soul, totally oblivious of any poetic infection whatsoever, took it upon himself to mutilate the above passage of one of Lord Byron's poems and taught us unsuspecting mortals to hawk, parrot-wise, ever after until the end of fiction, thusly: "Truth is stranger than fation in fiction !"

With all due regard to the memory and genius of Byron, I, I. M. Alier, a citizen of a free country, take it upon myself to correct his Lordship at this late and quarrelsome date, to wit: "There is no fiction."

If, as often — no, always — has been proved that the most violent fiction at some time or other invariably comes true, then by all proceeds of modern logic, there cannot be such a thing as fiction. It simply does not exist. This brings us face to face with the startling result that if fiction always comes true some time or other, why then, bless their dear souls, all fiction writers must be prophets!! Hurrah for the F. W.!! But hold on, boys; don't let our enthusiasm run away with us on a Ford. The spark plug has run afoul somewhere. While it's nice to be a prophet, don't you forget that a prophet is never, never recognized in his own country. Thus the New Testament teaches; so I think it will be safer for all F. W. to remain F. W.,

rather than to be honorless prophets. However, that is not what I had in mind when I started—it's so hard for me to say when I started—it's so hald for the to say what I mean, and a good deal harder for me to keep my thoughts running on the track. They ramble from one nothingness into another. My mind in that respect is a good deal like a one-eyed, religious old

cow on a pasture. She eats up whatever she sees alongside of her, but when she finally turns around she perceives with astonishment that there is still a whole lot to graze on the other side; so she steers around to starboard and returns to her original

starting point. But I am rambling again. So let's return to the original starting point.

Seriously speaking, and by way of emphasizing how much stranger truth how much stranger truth is than fiction. I have but to point to Jules Verne's famous stories. When 45 years ago he wrote "Twenty Thou-sand Leagues Under the Sea" no one took him serious. It is doubtful whether he himself be-lieved that the submarine lieved that the submarine which he invented

in that story would ever become practical. It was just fiction. Yet 45 years later we see how a submarine, almost exactly as his

vivid as well as prophetic mind conceived it, down to the most minute detail, emerges from a German harbor and travels under its own power over a distance of 4,000 miles, through the North Sea, the English Chan-nel, down the Atlantic, through the entire length of the Mediterranean and up through the Dardanelles to Constantinople! And by way of diversion it manages to sink several battleships of the enemy by means of its torpedoes. Now, bold as he was, Jules Verne never conceived such an "impossible thing," and while his famous Nautilus was equipped with almost every other modern submarine necessity, the infernal automobile-torpedo was missing. Truth is indeed very much stranger than fiction. Hundreds of similar instances could be cited, but lack of space prohibits it; besides, I mustn't ramble!*

Münchhausen, as will be remembered, had explained the mysteries of the moon to me, and he had also mentioned the great danger of falling meteors, which had been increasing alarmingly in number for some time. †The moon's attenuated atmosphere offered no protection from meteors, as did the earth's thick air. But few meteors ever reach the surface of the earth; the colossal friction between the meteor and the air ignites the former and most of it falls down on the earth as a fine dust. The burning of the meteors represents the shooting stars we see. On the moon, however, the meteors crash down bodily, caus-ing tremendous havoc. and this terrible hombardment goes on forever without letup.† Consequently, when Baron Münch-hausen stopped short that evening in the midst of a sentence, I naturally was alarmed not a little. Great, therefore; was my joy when, sitting before my radio set the next evening, 'phones clapped tight over my cars my aves glued on the clock over my cars, my eyes glued on the clock, the familiar high, whining spark suddenly reverberated in my ears at the stroke of II o'clock.

It was Münchhausen. But his usual

Generation HERE are more things in heaven and earth, Ho-

Planet Mars, the most fascinating, the most astounding revelation to the

feeble human intelligence. Shakespeare, the master of the drama, never

conceived anything like a drama of an entire world-millions of intelli-

gent beings-fighting a heroic battle, a battle for existence. Yet this

drama was going on right before his very eyes, but 35 million miles

away; for the Martians have been fighting for water ages ago, and the

nation, than this wonderful battle between organized intelligence on one

subject which is as absorbing as it is lofty in its grandeur.

There is nothing more inspiring, nothing more gripping to the imagi-

Mr. Münchhausen's scientific lecture gives you the latest facts-now almost universally believed-about Mars. You can spend no better half hour than turning your mind from your humdrum existence towards a

available supply becomes smaller each year.

side and unrelenting nature on the other.

ratio, than are dreamt of in your philosophy."

So sings Shakespeare. One of these "things in heaven" is the

sonorous voice to-night had an unfamiliar metallic timbre that puzzled me greatly; in a short time, however, the mystery was cleared, and this is what poured in my astonished ears:

"My dear Alier. No doubt you thought I had been killed by a meteor last night. Well, as you Americans put it, I had indeed 'a close shave.' A meteor crashed down on my aerial 50 feet from where I was sitting; it of course went up in smoke-metal vapor, to be correct-due to the tremendous heat generated by the impact of the meteor on the granite rocks. The whole meteor itself went up in a fiery cloud of red vapor and I was blown headlong a distance of over 50 feet, right down into the mouth of a giant crater, by the colossal resulting blast of the concussion.

"Now, this long-extinct crater is a very deep one; how deep I was soon to learn! I went down head first and kept on falling at a terrible rate of speed. I must have been fall-ing down that awful abyss what seemed to me like hours. As I kept on plunging down J was gloomily reflecting what an inglorious death it was to die down at the bottom of an unromantic crater on a dead and driedup moon. I thought of many things, when I suddenly became conscious of a terrific cold. Call it instinct or presence of mind, as soon as I had started on my downward journey I had jerked my body in such a manner as to righten it; in other words, after a few attempts I succeeded in falling feet down. It was indeed a fortunate circumstance that the sun was almost directly overhead the crater, for it saved me the overhead the crater, for it saved me the anguish of plunging down into a pitch-black abyss. While it was of course not as light as at the top, still I could see where I was falling, and that was at least some consolation. Thus, when I glanced down in the direction of my feet after a while, I am sure that my heart, which had stopped beating, stood still entirely for stopped beating, stood still entirely for some seconds. It took me a few seconds to collect my bewildered senses, for this is

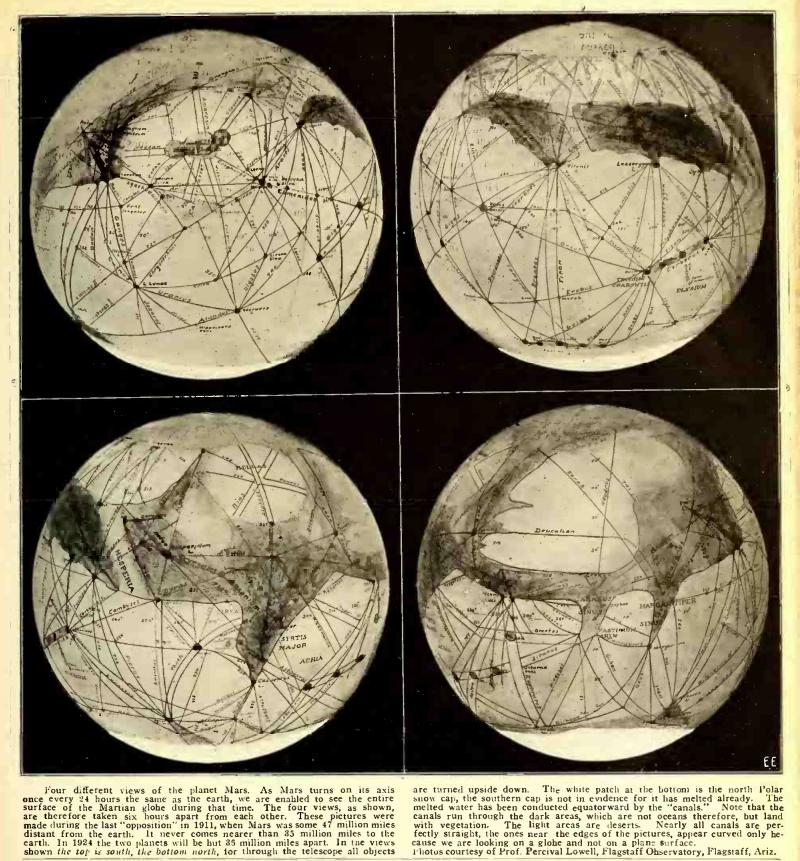
what I had seen: "The crater had no bottom at all, but went right through to the center of the moon, where it connected with another crater, which went to the opposite side of the moon. I knew this must be so because when I had looked down I had seen several stars shining through brilliantly from the night side of the moon. Then the awful truth flashed through me and I almost swooned. I was falling through the whole length of the moon! I had been in many tight quar-ters before during my somewhat exciting career, but this experi-ence indeed bade well to be the inglorious end of my adventurous life.

However, my far-famed presence of mind and my cool head soon

*In order to distinguish facts from fiction in

this instalment, all statements containing actual scientific facts will be enclosed between two i marks.—AUTHOR.

asserted themselves, as was naturally to be expected of me. "I knew the diameter of the moon to be



Four different views of the planet Mars. As Mars turns on its axis once every 24 hours the same as the earth, we are enabled to see the entire surface of the Martian globe during that time. The four views, as shown, are therefore taken six hours apart from each other. These pictures were made during the last "opposition" in 1911, when Mars was some 47 million miles distant from the earth. It never comes nearer than 35 million miles to the earth. In 1924 the two planets will be hut 35 million miles apart. In the views shown the top is south, the bottom north, for through the telescope all objects

2,164 miles. A quick mental calculation proved that it would take my falling body about 24 minutes to reach the center of the moon. As there was nothing to stop my fall, I must naturally continue to fall, due to the tremendous momentum acquired, till my body would almost emerge at the opposite side of the moon at the mouth of the other crater. At this point my speed would be zero and I would have fallen for 48 minutes. If I could not manage then to grasp a projecting rock I would commence to fall back again toward the center of the moon. I reasoned that once more my momentum would carry me past the center and L would then be almost carried to the mouth of the opposite crater-my original starting point.

"I say almost, for the friction of my body against the air would tend to retard my fall. If at this point, where my speed was again zero. I could not succeed in taking hold of a projecting rock of the crater's side I would begin to fall down once more, the same as before. I would then continue falling back and forward exactly like a bouncing ball, each time, however-just like a rubber ball-a little less than on the previous plunge. Thus my drops would become of shorter and shorter duration, and finally I would fall no more.

"As I had mentioned before, the sun was almost overhead, shining down into the crater. I also remembered that it was almost exactly 12 o'clock midnight, terres-

trial time, when the meteor smashed my aerial; this, then, was the time I started on my remarkable journey into the bowels of the moon. With a tremendous effort I pulled out my chronometer and noted that it was 12.23 a. m. In another minute I would fly past the center of the moon. Looking about, I saw in the uncertain light that I went whizzing through an inimense hollow, proving to me that the center of the moon was far from solid, due no doubt to the centrifugal force of the moon at the time when it had not solidified, some millions of years ago. I estimated later that the moon was an immense hollow sphere with a solid crust about 500 miles thick. By way of a homely comparison, the moon therefore must be a hollow globe

247

www.americanradiohistorv.com

"In another minute I had passed the center and was now dropping toward the other side of the moon. If I continued falling in my present position I must naturally emerge at the opposite side with my feet toward the sky, as a little reflection will reveal to you. So once more I jerked my body about, and I was now falling 'up,' with my head at the top, my feet pointing to the sun. At the end of another 24 minutes I could feel my body slowing up from the terrific speed. As the crater at this side of the moon was fortunately rather narrow, I found little difficulty in reaching for a projecting rock as soon as my plunge had come to a dead stop. I held on for dear life and clambered up a narrow ledge, where I fell down exhausted and panting from my dreadful experience.

'My sensations in falling through 2,164 miles of space. going over 16 miles per second at the center of the moon. you would, of course, like to know. Well, the first minute it is rather unpleasant. Highly The place where your stomach should SO. be by right is one vast area of nausea. But once you become accustomed to it it becomes bearable, for there is nothing else to do. You might think that the rush of air would kill you in a few seconds, or else draw all the air out of your lungs, thus asphyxiating you. Neither is the case, for the air is so thin on the moon that the rush is not so terrific as it would be on earth. Also, by keeping the mouth tightly shut and breathing—with difficulty, it is true, through the nose—one does not die in 48 minutes. The friction of the air against my body did not ignite the latter either, with a consequent burning of my dear self. For, as I told you some time ago, the temperature inside of the moon is near the absolute zero, the awful cold of the stellar world. But neither did I freeze to death, for the simple reason that the friction of my body through the attenuated air was just sufficient to heat me up enough so as to keep me comfortable. Thus you see that if it had not been so cold I would have burned up; and vice versa, if the

friction of the air against my body had not heated it, I would have frozen to death long before reaching the center of the moon. Then, too, another important point to consider is that on the moon, as explained previously, my body weighed but 27 pounds, against 170 pounds on earth.* This is, of course, a rather small weight, and for that reason my fall was not so terrible as if my body had weighed 170 pounds, as on earth. For that reason, too, I was not at-tracted so much to the sides of the crater as I would have been if my weight had been greater. Also it was fortunate that the two craters widened out considerably the further down they went into the moon's interior. As a matter of fact, the 'hole' of each crater at no point was

less than three miles in diameter. This was indeed very lucky for me. for the following reason:

t"If we drop a stone in a very deep and narrow shaft, as has been shown experimentally on earth, this stone will never reach the bottom. Instead, it will bury itself into the eastern wall of the shaft long before reaching bottom, providing the shaft is deep enough. The explanation is

*†An object weighing I lb. on Earth weighs 0.167 lb. on the Moon.†

that the earth rotates on its axis from west to east at a speed of 1,524 feet per second at the equator. Thus it is apparent that the earth revolves quicker than the stone can fall in a few seconds.* It therefore intercepts the stone's flight, with the result that the stone must of necessity strike the eastern wall of the shaft. This phenomenon is termed 'the falling of a body toward east.'†

"Now, precisely the same condition exists on the moon, of course. Fortunately, I started falling at the western side of the crater, but as the latter was so wide I never came near enough to its eastern wall to hit it. Likewise the other crater, at the opposite side of the moon, measured some four miles in diameter and, while I finally did reach the eastern wall, my flight had come to an end as explained already. In-deed, nature favored me all through, for the moon rotates with a velocity of but 15¹/₃ feet per second at its equator, against a like speed of 1,524 feet of the earth. For this reason there was no danger that my body would collide with the sides of the crater somewhere in the interior of the moon, for my flight was far more rapid than the speed of the moon's rotation on its axis.

"But in the meanwhile my troubles were far from being terminated. No sooner had I regained my breath than I became conscious of the terrible cold; for I was now but a few feet from the surface of the moon, but on that side which was turned away from the sun, where nothing but icy cold, darkness and desolation reign. Aside from this, I was some 2,160 miles away from Flitternix, my companion, and our 'Interstellar,' Walking around half of the moon was out of the question; neither could I stay where I was without freezing to death. So I climbed up to the surface of the moon with considerable effort. Then by aid of the starlight I ran rapidly around to the western side of the crater, for I had to run in order to keep warm. After having obtained my bearings by aid of the stellar constellations, to make sure that I was at the western side of the crater, I took a deep breath, looked down in the abyss through which the sun was shining from whatever to lose, but everything to gain. "My first experience was repeated with-

out any incident; furthermore, I calculated that I should land at the eastern wall of the far crater within 48 minutes if every thing ran smoothly. But I had left our good old sun out of my calculations. You see, the gravitational attraction of the sun controlled the fall of my body in the same proportion as it controls the rotation of the moon and the earth, as well as the other planets. I mentioned how in my former flight I had risen to the top of the moon; as a matter of fact, somewhat higher, for the opening of this crater was higher than the surface of the moon. But now I was falling toward the sun, and the sun was aiding as well as accelerating my flight; for I moved constantly nearer to it.

For this reason at the end of 48 minutes I did not strike the eastern end of the crater. Instead I whizzed right past the eastern wall, almost brushing it, and continued to rise up into the air about 100 feet before my speed was spent. I promptly prepared myself to plunge down into the crater again. Indeed, before I realized it I had begun to fall down once more when the unexpected happened.


"I suddenly felt a rope encircling my body, and before I had time to think I was jerked sideways, and in another second I had fallen on a heap of sand and looked with astonishment into Professor Flitternix's eyes, who stood over me grinning sheepishly!

"This is what happened: Flitternix had. of course, seen me fall into the crater, and as he had rushed to the edge he had seen how I dropped down at lightning speed. Looking closer, he also noticed what I saw, namely, that the crater went right through the entire diameter of the moon, for he could see the stars shining through from the other end. He was loath to believe that the fall would kill me, and, as a scientist of note, he calculated exactly in advance what was likely to happen to me. He reflected that it would take me some two hours to make the round trip, as he knew that I could not possibly stay at the other side of the moon. He reasoned, correctly, that in case I was not killed I would

come swinging through the crater in due time. Unperturbed as he is by such mere details, he went to the 'Interstellar' and had his lunch. Within two hours he returned to the crater, armed with a telescope and a long rope. It did not take him long to locate me down in the abyss by means of his glass, for I was rapidly coming to the surface then. Attaching one end of the rope to a near-by rock, he fashioned a sliding noose on the other side and waited.

"Now it must be said to the credit of Flitternix that in his younger days he had lived in the West on a ranch, and there had become an expert in the science of lassoing. He boasted that once he lassoed a common sparrow by its left hind leg, but this I believe to be some-what exaggerated. Be that as

it may, when I finally emerged to the surface, a living piece of lava ejected out of an extinct crater, Flitternix had but little trouble in lassoing me as I came whizzing up. Whereupon I thanked him and asked him if lunch was ready, for the trip had given me quite an appetite, as you may well imagine. Luncheon over, we decided right then and there to quit the moon, for Flitternix as well as myself were of the opinion that there was little further to be (Continued on page 297.)



the other side, and dived head down into space once more.

"You see, I had reasoned that it was far better to attempt the flying journey through the moon once more than to perish with the cold on the dark side of the moon. Besides, I had experience now and, having been successful once, it was natural for me to expect success again. I had nothing

*†The speed of a falling body at the surface of the earth after the first second is 16 1-12 feet. In 6 seconds a stone would have traveled but 579.†

www.americanradiohistorv.com

The Gravitation Nullifier

Ned Cawthorne, Millionaire, "Floats" a New Issue, but Not of Bonds

By George Frederic Stratton


THE gigantic mogul, No. 73, had been held on a siding on the Santa Fe Railroad waiting for three troop trains to pass on their rush to the Rio Grande. Behind her were 40 emptics which she was hauling back to be re-loaded with munitions and supplies and ogain to be rushed to the front again to be rushed to the front.

Blakely, the engineer, who had been 19 hours on the run and saw no relief un'il he reached Los Lunas, was doggedly morose, for his orders were coming from

But he found nothing wrong. The rails were dry and in perfect condition; and with a lowering puzzled look he climbed back into the cab, threw over the revers-ing lever and opened the throttle. There was not the slightest impulse backward or forward.

The sharp exhaust cut out the explosion of picturesque idiom and expletive from Blakely. Then he yelled to the conductor who had come forward: "Cut her loose, Hank!"

him and wafted him along as though he was thistle down. Fifty yards away he drifted against the telegraph wires and clung to them convulsively. Grouped beclung to them convulsively. Grouped be-tween him and the engine were the train crew and station helpers, staring in be-wildered terror, and a few yards behind them stood a man, dressed in gray, wav-ing what looked like a pocket searchlight, in signals to a biplane, far overhead. A cavalry lieutenant with a squad of troops galloped round the station and



". . . Thousands of Men Were Wriggling in the Air, Mixed Up with Machine Guns, Mortars and Small Arms."

dapper second lieutenants or curt, brusque majors, instead of through smiling station agents with their crisp telegrams. At last he got his signal and viciously pulled his throttle. There was a furious rush and whir of the 12-coupled drivers but no headway.

He instinctively shut off steam, turned on the sand and again slowly and cau-tiously opened the throttle with the same result—a whirl of the drivers as if they were the wheels of a child's wagon, spin-

where the where of a contract howled Blakely as he sprang from the cab.

The mogul was uncoupled and again the engineer gave her steam and his puzzle be-came a miracle. The great locomotive started forward with a plunge which threw the fireman back on the coal; the forward trucks sprang clear of the rails and a sharp gust of wind sweeping down the arroya lifted the huge machine into the air and floated it across the main track. Then it settled down in the sagebrush so gently

as not to displace one chunk of coal. Blakely slumped back on his seat, aghast, and the tan on his corrugated cheeks and forchead faded off to a sickly ashen gray. The fireman sprang from the cab, his hair standing on end, but instead of his feet reaching the ground the breeze caught

down the track, halting as they reached the man in gray.

"What does this mean, sir? What aeroplane is that, and why are you signaling? Who are you?" "My name is Cawthorne," smiled the other. "I'm interested in a new device

for suspending gravitation, and that bi-plane is operating it." He turned to the fireman in the wires and shouted: "Drop off at the first lull of the wind. You'll settle down, all right."

The lieutenant spurred close to him. "I suppose you know that the road is under martial law and that you're interfering with its operation. You're under arrest, sir !"

He stepped over to the great engine, followed by the officer and his squad, and placing one hand under the cowcatcher lifted the entire front of the locomotive clear of the sagebrush.

Gravity entirely gone!" he laughed. "Call on two or three of those men to help and we'll put this back on the track in a moment. Then we'll restore its weight and it can go ahead."

The officer scowled and hesitated. Then he ordered four troopers to dismount and help. Two minutes later they had carried it over to the head of the train. As they did so, Cawthorne again signaled the bi-plane. Then he stepped to the cowcatcher and heaved on it. "Weight's all back, lieutenant! Now

I'm at your service." Two hours afterwards Cawthorne, es-

corted by the cavalry squad, arrived at the headquarters of the Fifth Brigade and was immediately taken before General Illington. That grizzly old warrior scrutinized him keenly; then growled:

"You are Mr. Cawthorne-Edward Cawthorne, I am informed."

Ned bowed. The general smiled grimly and continued: "The man who devised those submarines

that have been putting the Jap dread-naughts to sleep?"

"I am the man who financed them, gen-eral. The deviser is a man named Wheaton, of Providence."

"Very effective, sir; whoever did it. But ____," and a scowl darkened his rugged face, "that is no excuse for experimenting on our battle line. Nothing can

be an excuse for that, sir !" "It was not experiment, general; but demonstration. Shall I explain?"

"I will listen to you, sir, but I warn you that no explanation can relieve you of the consequences of your action. You delayed that freight train for nearly ten minutes—a very serious matter at this time! Orderly! Request Captain Berger to come here."

In a few moments the artillery captain appeared. The general muttered:

Mr. Cawthorne proposes to explain the method by which he floated that locomotive off the tracks. Be seated, gentle-

"Four years ago," Cawthorne related, "a Mr. Farrow showed clearly that the law of gravitation is influenced by the Hertzian waves, and that they, in turn, could be influenced by electricity. I need not take up time to go into the technicalities of it all, but experimentation, right to the limit, has resulted in an apparatus—a condensing generator—which if so handled as to throw an electric zone around anything that has weight, will eliminate that weight, or more properly, will nullify the gravitation. That locomotive was treated from our gyroplane nearly 5,000 feet above it!" The captain gasped: "Do you mean, Mr. Cawthorne, that it was done without any communication with the earth-that

there was no receiving antennae?" Cawthorne grinned, slipped his hand in his pocket and drew out a few metal balls, as small as buckshot. He handed a couple to the general and the others to the captain.

"Those are the antennae. Simply solid metal balls! I don't care to tell the composition, just now; but they're perfectly harmless. A bushel of them was carried in the gyroplane and a few handfuls thrown down around the locomotive. Then, when the condensing generator was put into action the current found those

antennae and the gravitation-suppression instantly occurred." "Good heavens!" ejaculated the general.

"It's beyond the realms of possibility, Mr Cawthorne!"

"Edison says that the limits of the possibilities of science are not yet in sight. What we have done seems impossible because it has never been demonstrated. But, your officer has seen, and has reported to you about the possibility."

"And the influence—or whatever it is extends only to the radius covered by those balls?" broke in the captain.

"Much further than that, captain. On exhaustive experiments at my country home, conducted very secretly, we found that the influence—that's a good term—extends for fully half a mile on each side of any cluster of balls; although the intensity of the action is at its fullest among those balls. The suppression of gravitation becomes less as the distance increases."

"And yet the altitude of your gyroplane makes no difference?" demanded the gen-

eral. "We have worked up to 6,000 feet without finding any difference in the conditions or results.

The captain settled back in his chair and gazed at Cawthorne in blank astonishment, his arms hanging limply on each side of him. The general twisted one end of his gray mustache into his mouth and chewed it meditatively. Presently he growled:

Why have you not put the war authorities in touch with this, instead of daring to come right onto the field and make a demonstration without even consulting me?"

Cawthorne leaned forward, his brows furrowed deeply and his lips pressed tightly together:

"Two years ago, general, the war authorities were shown this apparatus and they shrugged their shoulders and turned it down. If we had gone to them now with the perfected machine they'd have red-taped it until those Japo-Chinee devils had reached Washington, and then they'd have appointed an investigation committee, with an unlimited period of time for the investigation and tests. War authorities are not field officers, general!" "That will do, sir! I can listen to no criticisms on the Government." But a

twinkle in the stern old eyes softened the harshness of his tones.

"Your gyroplane is here, I suppose you know?

Cawthorne grinned: "Yes! As soon as I heard where I was to be brought I signaled Kilroth, my assistant, to sail in here and descend. I suppose he's under ar-rest, too?"

The general smiled grimly but ignored the question.

"How did you expect to follow this up, Mr. Cawthorne?"

"First, by doing just what has happened getting an interview with you. Next, by sailing over the river and-with your permission-floating all of that Chinee-Japo-Mexican aggregation into the air. How's that ?"

The general glanced at the captain, his lips twitching. The next moment both burst into a roar of laughter. As it subsided, the general's hand shot out and grasped Ned's. "We can use you, sir! We'll have to, to save ourselves. I could spare 25 or 30 pounds very willingly, but the rest of my weight I want.

"But, under the regulations of war you'll have to come under my command. I'll appoint you a captain of aviation. Will that do?"

Cawthorne exclaimed bitterly: "It has

been my greatest ambition to hold a commission in this war, general; but I have a cork leg-lost the other at polo. Does that disqualify me?"

"Perhaps," smiled the general. "But the aviation service is hardly down to fine re-strictions, yet. We'll overlook the cork. What men do you carry in that aeroplane?"

"Two. Kilroth, one of the brainiest mechanics I ever knew, and Littleby, the —er—chauffeur, but there's room for two others."

"Cap-The general nodded exultantly. tain Berger, you are detailed to accom-pany Mr.-er-Captain Cawthorne. Your rank, as an artillery officer, is above his, but you will act together. Now, I am going to call a council of war which you will both attend. We will then decide on your future movements."

"And in the meantime," laughed Caw-thorne, "where am I to report? I am under arrest, you know."

Another laugh broke from the general. "You are on parole now, captain. Orderly l Report at the guard house that Mr. Kilroth and the pilot of that gyroplane are to be immediately released !"

As the orderly left, Cawthorne saluted and said:

"There are on the track at Denver three sealed freight cars consigned to me. They contain three more gyroplanes and a number of gravitation nullifiers. I didn't dare bring them any further for fear of --er--arrest; but they are now under your orders, general l"

"Good heavens! Three more of those machines all ready! Have them forwarded at once, captain! No! I'd bet-ter make the order-special run, too! We need all the reinforcements we can summon just now!" * * *

Four thousand feet in the air the two captains, Cawthorne and Berger, were cruising over the trenches of the mixed brown and yellow men. Around them were a score of United States aeroplanes guarding the G. N. 1 against attacks by Japo-Chinee airships.

The world just below was sparkling with angry flashes of flame preceding the rattle of machine guns and the explosion of shrapnel. The enemy had brought up no heavy guns, but from the American lines across the river came the terrific crash of field siege cannon. As far as Cawthorne could see on both sides of the Rio Grande were gusts of smoke; some-times spasmodic; sometimes continuous

clouds, for the entire line was in action. Berger was watching the seleniumphyscho plate on which, projected by the J-ray tube at headquarters, eight miles away, came their orders. Kilroth and Cawthorne were sifting handfuls of the globular antennae—Kilroth called them "attractors"—down onto the line of trenches beneath. Suddenly Berger ex-

claimed to the pilot: "Turn back, Everoth! Follow the same line! Now, Captain Cawthorne, put the generator-condenser into action!'

Cawthorne threw the switch and all gazed down. One aeroplane immediately below them was evidently deprived at once of its weight for its pilot lost control and it darted in a complete vertical revolution

and then rushed far into the south. "Must have caught a few of our at-tractors," grunted Kilroth. "Look below!" Beneath them was as much confusion

as if a tremendous explosion had occurred. Thousands of men were wriggling in the air, mixed up with machine guns, mortars and small arms. Evero h had slowed his motors down to 20 miles an

hour and in 15 minutes the generator condenser had passed over the five-mile line of trenches and utterly demoralized the enemy.

Firing ceased instantly and as the smoke swept away the fighters in the G.N.1 had a clear view as they turned and again sailed over the line. For a half mile ahead and behind them and to each side the enemy and its equipment were in the air, and as a stiff breeze was blowing into the north, thousands of those brown and yellow men and thousands of small arms and big guns were drifting like feathers towards the river.

As the gyroplane passed along and its zone of influence left those aerial enemies, their weight came back as suddenly as it had been nullified, and they dropped onto the plain or into the river. Firing from the American side had ceased and Berger yelled:

"Look Cawthorne! Our men are rush-ing down the pontoons. They'll have a bridge across in an hour! All we've got to do is to keep these fellows floating and

dropping until our troops get across?" They glided down within 200 feet of the surface. The enemy's aeroplanes had darted away, for as they came within the influence of the nullifier their control be-

came alarmingly erratic. The American airships, previously warned, were prepared and followed the enemy in fierce attack.

Suddenly there was a shrill yell from the pilot, a dark shadow and a crash. One of the enemy's biplanes, recklessly driven or out of control, had rushed into the path of the G.N.1. There was no weight to either of the fliers, but the initial strength of structure was there, and the speed, and in a moment—the nullifier being crumpled out

of action-both planes were toppling to the ground. All but Everoth, who came down on rocks and broke both legs, landed in one of the trenches on top of a party of quivering Japs who had crawled back there after the first attack of the mysterious influ-ence. But for the fact that in their aerial flutterings their rifles and even their re-volvers had wafted away from them, Cawthorne and his party would have met in-stant death. But they scrambled out and drawing their own revolvers, clustered about the wrecked gyroplane.

Captain Berger glanced around him. On every side sprawled men, clutching rocks, sagebrush, each other or parts of field guns; anything which, in their abject terror, might keep the weird, mys-terious unknown from fluttering them again off their feet. Many of them were dead from plunges from great heights when their weight was restored. Many others were crippled in limbs or ribs. Others were crushed under machine guns or howitzers which had dropped on them.

Down at the extreme right of the linea position which had been held by Cabellero's Mexicans-Berger saw a large body of them rushing in frantic disorder back across the great plain to timber far in the rear. At another point nearer to him was a Jap officer gesticulating to his men in an effort to reorganize them, but not a

man but himself was standing up. "Here's a rescue, Berger!" shouted Cawthorne, as a big aeroplane glided to the ground close by, and he saw the khaki uniforms.

Instantly a lieutenant sprang out and ran over to them.

"We've room for your party. Captain Cawthorne. You can do nothing more here, I suppose," with a glance at the smashed gyroplane.

Cawthorne looked at Berger, who nodded, and then said:

"One of our men is injured. Is it pos-sible to carry him out of this?"

"Here's another aero coming," replied the lieutenant. "Hi! What's this mean!" A hundred rods to one side a number

of armed Japs were rushing towards them. Cawthorne's party drew close to-

gether, revolvers in hand. "Hold your fire 'til they're within a hundred feet!" commanded Berger, but the next moment Kilroth gave a fearful shriek, sprang four feet in the air, his arms waving wildly, and as he came down, he clutched at the wheel of a gun

and clung to it, still howling. The effect on the Japs was instan-taneous and astoundingly effective. Everyone of them was groveling on his belly, clutching at brush, at rocks, at the hair or arms of his fellows, at anything for an anchorage to his dear old Mother Earth.

Kilroth doubled up in a paroxism of

VOU have read, of course, Mr. Stratton's interesting story "Omegon,"

last month. Here's the continuation: This story is as startling

five hours, or less; we could assemble a the most, general!" "Do it!" exclaimed of

"Do it!" exclaimed the general. "I'll order those cars sidetracked at-er-Captain Berger, find out what station that train will reach five hours hence, and distrain will reach nive hours hence, and dis-patch orders to drop those three cars there!" Then turning to Cawthorne: "The enemy has heavy reinforcements coming up, within a hundred and fifty miles of the river; and you'd be back in time to meet them. Take all the men you need and return with the first machine you can get together!"

Then he turned with a chuckling grin to

Kilroth. "You, my nullifier impersonator, can, I suppose, assemble the other machines and

bring them to the front without delay?" Kilroth grinned and bowed. Ten min-utes later the party, with four skilled mechanics, were sailing north.

Coming northeast from Guaymas Bay, in the Gulf of California, was the main army of the Japo-Chinee-Mexican alli-ance. Almost in sight of each other train sections were crawling along the railroad, bringing up heavy field guns, aeroplanes,

straggled in, amazing and terrifying the

new men with stories of their flotations. A great group of aeroplanes appeared,

three or four thousand feet above, for ex-

cepting a few held back for scouting purposes, every airship in Illington's division was escorting the G.N.2. Hovering about

them at respectful distances were a few

of the Japo-Chinee airships, and occasional

flashes from guns showed spasmodic at-

ing troops small pellets of metal which,

coming from so great a height, caused severe wounds on the few men they hap-pened to hit. Then one gyroplane—the G.

N2-darted below the others and glided directly over the column of troops be-

Again were the astounding conditions and demoralization at the Rio Grande re-

peated; but as there was not the slightest

breeze the effects were not quite so evident

to Cawthorne's party. Men lifting their feet to the march step were unable to re-

place them with any accuracy and would stagger or drift against each other in utter helplessness. Horses hauling heavy guns and baggage wagons suddenly plunged

ahead as all weight behind vanished and

then reared and sought in vain for secure

footing. In an instant, as the gyroplane

glided slowly over them, all order, all dis-

fluttered along the ground—sometimes head down, sometimes half a dozen clutch-(Continued on page 300.)

Men

cipline and all courage disappeared.

Presently there dropped on the advanc-

tempts at interference.

neath.

munitions, supplies and men. On the trails and plains mounted Mexicans of Cabellero's and Valejo's commands were advancing, devastating every ranch, village and town on the 10-mile wide trail.

The head of this army had reached Guadeloupe, 40 miles from the Rio Grande, and had en-camped there waiting for more forces to come up; but when the amazing news arrived of the mysterious disaster at the front. they were march. Presently fugitives from the river

as it is original; moreover it is exceedingly timely and it may sound far more impossible than it really is, for Professor Thomas Jefferson Jackson See, of the Naval Observatory at Mare Island, Cal., has just announced one of the most important and momentous discoveries of the age. He claims that gravity is but another electrical phenomenon caused by electrical currents circulating about atoms of matter. If this is really so-and we have no reason to doubt the new theory-then Mr. Stratton's story is not only probable, but highly possible.

You must read this tale by all means.

laughter, the contagion of which spread

to the others. "Pick up that wounded man!" shouted a voice, and they lifted him into the frame of the second aeroplane. Another instant they were all again in the air, sail-ing at full speed towards headquarters, while the Japanese officer was leaping among his prostrate men, striking them with the flat of his sword and using language which was perhaps appealing eloquence, but was certainly decorated with an unlimited assortment of profane trimmings.

"Marvelous! marvelous!" muttered General Illington as he heard their report. "Two hundred thousand of the enemy

routed, and not one of your men lost!" "One man injured!" grinned Cay thorne, "and we brought him out." Caw-

"The loss of the gyroplane is serious," muttered the general. "The enemy may rally before we get our bridge across; it

will take fully an hour, yet; even if the engineers are not attacked by shell." Captain saluted: "I think, general, that there isn't a gun over there in condition to go into action without repairs or ad-justments."

"Have the other gyroplanes left Denver yet?" asked Cawthorne.

The general growled: "A report came in just before you arrived that the train had reached Valencio. But it adds that the line is terribly congested and that the train cannot reach here for 40 or 50 hours --perhaps longer!" "Valencio!" muttered Cawthorne. "that's

400 miles. An aeroplane could make it in

Conserving Uncle George

OU know that gentleman by the name of Sloyd? He was the apostle of Care and Pains. If you are making a joint, he says fuss over it as though all the joiners of Joinville were watching you with their eyes bulging out. And don't you dare to fudge it up.

The article you are making is not so important. You simply think up some-thing to make that will have to have a joint

on it. Say you decide on a nice knife-tray for mother. Mother would rather have a Mother new set of knives and could keep them any old place; but father missed it on Amalga-mated Shoestring Common and can't see the knives just now. Sorry. All the same mother pats you on the shoulder and says what a dear, thoughtful boy you are, and the hired girl turns the tray over and uses it to set the garbage pail on. And so it goes. Sloyd may be all

right for certain natures-there's room for lots of things in the world—but the Experimental Bug thinks life is too short for his philosophy. If I confess something don't you tell Gernsback or he'd fire me out of the

E. E. with a splash. mother's overboard; but I'd rather see an odd contraption rigged up out of a tomato can and three umbrella wires than the most perfect skewangular joint in the world.

Sloyd begins at the back end. You and I start by wanting something and wanting it bad, and then we go to work and make it with what tools and materials we've got. When it's done it may look like a chance grab from the dump, but what of that if it works?

Then if our crude rinktum succeeds, we begin all over again and rebuild it in worthy form-doll it up with a mahogany base and plenty of binding-posts. Even a few superfluous switches and milled nuts are not amiss just to give it tone. Oh I'm

PROF. SEE CLAIMS TO KNOW CAUSE OF GRAVITATION.

Dr. Howard D. Minchin, of the University of Rochester, will inquire into the an-nouncement of Prof. Thomas Jefferson Jackson See, one of the best-known astronomers and mathematicians in the United States and at present in charge of the Naval Observatory at Mare Island, Cal., that he has discovered the cause of gravitation. Students in science are greatly interested in the announcement coming from a man of such standing. Dr. Minchin said he could not intelligently comment on the discovery until he had investigated.

Professor See contends that gravitation is an electrical phenomenon which is caused by elementary electrical currents circulating about atoms of matter. The theory of Professor See is an extension and elaboration of physical laws first demonstrated by the French physicist, Ampere, 95 years ago. Ampere, whose name has

By Thomas Reed

wise, I've been there: We want pa and the neighbors to exclaim respectfully, "Gee, ain't it great? what's it for?" instead of smiling scornfully as they recognize the gate-hinge, the dry-battery carbon and the shaving-stick box.

In the chronic state of a boy's exchequer it's a tough choice between tools and materials, because every dollar spent for one means one dollar less for the other. Well, you can pick up any time and say with tears of gratitude in your eyes, "Uncle George gave me that."

Well, humor him-that's the way we old fellows get to be so awful rich. Pretty soon Uncle George will begin testing out the ground in the guise of advance agent of S. Claus & Co., Ltd. Now don't let him, in his ignorance, blow you to one of those so-called tool-chests at which a pound

of cheese would laugh. What do you want of a young tack-hammer, a chalkline, plumb-bob and a square that isn't square? No, sir, hand it to him straight about the drill and the cen-ter-punch and the hacksaw. Head him off from one of those things you can imitate a suspension bridge or a flying-machine with. If he commences to talk in two figures like a sport, you can sug-gest that he who passes along a good lathe would surely avoid the appearance of a piker. Here's a list of tools

you want-tools to use, not to form a museum with. Paste it in Uncle George's hat or on his eyebrow, and you will never regret it, though he may. I don't include the neces-

sary hammer, saw, plane, etc., as I assume


you have pinched father's! Hand drill, \$1.25; hacksaw, 50c.; hand beading tool, \$1; center punch, 10c.; metal shears, 50c.; pliers, 25c.; iron rabbit-plane, \$1; marking auga 25c.; iron vise 3; shears, 50c.; pliers, 25c.; iron rabbit-plane, \$1; marking gauge, 25c.; iron vise, 3-in. jaw, \$1.50; miter-box, \$4.50; ratchet bit-stock. \$1; countersink, 10c.; hand emery-wheel, \$1.29; compass saw, 25c.; oilstone, 25c.; lathe, \$40; bench vise screw (make your own jaws), 50c.; files, flat and half round, 25c. each; twist drills, 1e to 1e by 64ths, about \$1; wood bits, 14, 3% and 1/2 in., 25c. each; expansion bit, 1/2 to 11/2 in., 75c.; 8/32 tap, and die, with die stock. 75c.; 8/32 tap and die, with die stock, \$1.50; tool handle with enclosed awl points, etc., 25 to 75c.

Hits any mark from a tightwad to a joy-rider, eh, Bugs?

U. S. NAVAL RADIO SCHEMES PROGRESS.

The naval radio construction program of the Government has gone far enough to warrant the statement that it is to be carried forward to completion without exceeding the \$1,500,000 limit of cost fixed by Congress. The system when in operation, it will be recalled, is to circle the globe, giving the American Government at Washington, D. C., direct control of its battleships, no matter in what part of the world they may be located.

The fund has been used in the construc-tion and equipment of the naval radio. station on the Canal Zone, which is now in operation; and is being used for the stations at San Diego and Honolulu, where work has begun; at Cavite, where arrangements for construction are under way, and at Guam, where the project is in the initial stage.



what'll we do about it? Conserve your

resources, I say. "What's that?" say you, "conserve 'em?

They're so small it's as much as I can do

to find 'em, let alone that con—con—that phoney word you used." "Well, listen," says I, "part of your resources is Uncle George, isn't it? Don't he generally come

across about Christmas time or the birth-

day? Sure he docs. Then he's a resource

Now it's this way: Don't tap Uncle George for materials, but let him buy the tools. The little roll of that silk-covered

wire that you want so much wouldn't ap-

peal to him. It disappears and he thinks

you're extravagant, and extravagance is bad for you. What he wants to give you is something large and shiny—something

been taken to denote the unit of electrical current, showed that two parallel currents

of electricity flowing in the same direction

attract each other, but repel when flowing

The more atomic electric currents around one body of matter flowing in the same direction as the atomic currents in an ad-

jacent body the more the two bodies will

be attracted, Professor See contends, and

this mutual attraction is nothing more nor

Gravitation, Professor See contends, does not act instantly across space, but is transmitted with the velocity of light. Thus it would come from the sun to the

and you want to conserve him.

in opposite directions.

less than gravity.

earth in eight minutes. Professor See's treatise on his discovery

is in the possession of the Royal Society of London. It was to this society that Sir Isaac Newton announced his laws of gravitation in 1685. The society has not yet passed upon the theory.

Can Electricity Transfer Thought Waves?

HETHER electricity can or can-not transfer thought waves from one human brain to another is a much mooted question which has for some time occupied the minds of many of the foremost scientists in the old and new worlds. Among some of the more wellknown and brilliant men who have seriously considered this matter there may be mentioned Thomas A. Edison, Sir Oliver Lodge and Prof. Alexander Graham Bell.

This whole subject revolves in a way about the science of psychic phenomena, it may be said, and this branch of little un-derstood science considers as an absolute fact that "thoughts can be transferred from one mind to another," and in many cases workers in this branch of *science* (shall we call it science?) even claim to com-municate with the departed spirits of deceased persons.

While most of us, in view of the present great intellectual activities and enlightenment of the day, are prone to scoff at all such theories and alleged demonstrations of a new art, it seemingly behooves when such great scientific investigators as Bell, Edison and Lodge will condescend to look into such things seriously.

At a recent meeting of the American In-stitute of Electrical Engineers at New York City, where Dr. Bell, inventor of the tele-phone, was presented with the Edison medal "For Meritorious Achievement in Electrical Science," he, in response to the presentation address accompanying the gift of the medal spoke as follows: of the medal, spoke as follows: "What will come next? We now have

electric light, electric power, electric speech and a swarm of electric appliances that

with cmphasis on the "you," and when the laughter had subsided he continued: "I have been struck by the fact that nearly all of the recent steps have had to do with vibrations. Suppose you have the power to make an iron rod vibrate with any desired frequency in a dark room. At first, when vibrating slowly, its movement will be indicated by only one sense, that of touch. Soon, as the vibrations increase, a low sound will emanate from it, and it will appeal to two senses. At about 32,000 vibra-tions to the second the sound will be loud and shrill, but at 40,000 vibrations it will be silent, and its movement will not be indicated by touch. Its movement will be indicated by no ordinary human sense. At 100,000, up to about 1,500,000 vibrations per second, we have no sense that can appre-ciate any effect. After that stage its movement is indicated first by the sense of temperature, and then, when the rod becomes red hot, by the sense of *sight*. At 3,000,000 it sheds violet light."

Now the thought has occurred to me that there must be a great deal to be learned about the effect of those vibrations in the great gap where the ordinary human senses are unable to hear, see or feel the move-ment. The power to send wireless messages by etheric vibrations lies in that gap, but the gap is so great that it seems there must be more. You must make machines practically to supply new senses, as the wireless instruments do. Can it be said, when you think of that great gap, that there is no field in the further development of electrical science for you?

The illustration herewith gives an idea of how the inductance coils proposed by Dr. Bcl. would appear on the head for

their heads with improvised induction coils, but the only result of the brief first experiment-revealed by chance two years laterwas that, while there was no transmission of thought, the sensation of nausea that afflicted Ellis at the time was communi-cated to Dr. Bell, a fact that he readily recalled when, in discussing the test after the lapse of time, the professor said he did not consider it a fair trial because he had a sick headache and a feeling of nausea. Dr. Bell thinks that it may be that various sensations can thus be more readily communicated than thought, and he expects at some future time to begin a more thorough experimentation.

Thomas A. Edison, the wizard of all inventors and probably the foremost American scientist, has been much impressed by some of this so-called mental telepathic or thought wave transmission, and particularly by one expert by the name of Mr. Bert Reese. Mr. Edison made a number of different rigid tests in connection with Mr. Reese, and also he made several experiments between the expert and employes at the Edison plant. Mr. Edison says of this matter: "Then I asked him to let me try. In my case I went into another building and wrote down the words 'Is there anything better than nickel hydroxide for an alkaline storage battery?"

"At that time I was experimenting with At that time I was experimenting with my new storage battery and felt somewhat dubious about being on the right track. In the meantime as I folded the slip of paper containing the above words in writing I filled my mind with a different problem and here writing an its celetion or the Paper kept working on its solution so that Reese could not by 'mind-reading' decipher what I had written on the slip of paper, and re-



Will the Day Come When Even Our "Thoughts" Can Be Transmitted From One Brain to Another, Electrically?

have come into use during recent years. All of our knowledge of the external universe is derived from our senses, and science has brought electricity to the service of practically all of our senses. Are you going on? The possibilities of fur-the development are inconceivable." "Men can do nearly everything else by electricity already, and I can imagine them with colls of wire obset their her do near

with coils of wire about their heads com-ing together for communication of thought by induction." The audience of 1,000 electrical engineers

and their guests showed no sign of being incredulous, even of this suggested pos-sibility of electrical development. How-ever, Dr. Bell added: "But that is for you to make possible,"

waves from the human brains.

Sir Oliver Lodge, in dealing with the development of news intelligence transmission has declared that it is not unreasonable to say we will eventually become so developed that one man may call another by name, seeking to find him among the millions of the world's population, and if that man answereth not then he must be no more in the flesh. This, indeed, seems to be one of the wonderful objectives toward which modern scientific investigation is directed.

Dr. Alexander Graham Bell has already experimented on the transmission of thought over long distances by means of elec-trical induction. The inventor of the tele-phone and his assistant, Prof. Ellis, capped

the transmission and reception of thought turned to the room where I had left Reese. At the moment I entered the room he said: No there is nothing better than nickel hydroxide for an alkaline storage battery."

"He had therefore read my question accurately, and to this day I am satisfied that there is nothing better than nickel hydroxide for that particular purpose. "About two years afterward the boy

from the gate-house of my laboratory came in and announced that Reese was in the in and announced that Reese was in the gate-house and wanted to see me. I took out my pencil and wrote in microscopic letters the word 'keno.' I folded the paper, put it in my pocket and then told the boy to bring Reese in. I greeted him and at once said: 'Reese, I have a slip of paper (Continued on page 254.)

CHURCH SERVICE BY TELE-PHONE.

By E. O. Catford. In Guernsey, England, if a Sunday happens to be disturbed by the elements, the populace can remain at home by their comfortable hearth and listen to the sermon, the organ and choir instead of tramping through the rain or snow, as the case may be, and then arriving at the church in so irritable and distressed a condition that they can hardly and whole-heartedly participate in the church service.

This is accomplished by having the telephone exchange connect you to the church by a switch. The charge for this service is 10 cents, but public officials, such as police, firemen, militia and others, who are kept from church services by their duties, are given the privilege free of charge.

are given the privilege free of charge. At Platte Fougère Light-house Station (Guernsey), where these photos were taken, frequently as many as eight persons sit around the table on a Sunday

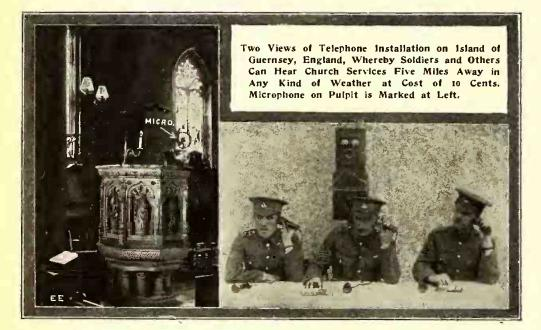
ergy twice as strong as is contained in an ordinary stroke of lightning. "Since then I have pursued my experi-

ments with that one point in view, namely, the discovery of a way of concentrating and absolutely controlling electrical energy. This result has been attained under the workings of the apparatus for which the Government granted me a patent last December.

"I now claim that I can confine any amount of electrical energy, and that, too, without the use of insulation. The Marconi and other existing systems of wireless telegraphy require that there shall be insulation in connection with the transmitter. I can now send a wireless current entirely across the ocean. "In transmitting a Marconi wireless cur-

"In transmitting a Marconi wireless current, for example, not more than 20 or 30 horsepower of energy is required; with my new apparatus I can concentrate and direct 5,000 horsepower of electrical energy.

"With this tremendous energy thus con-



evening, listening to the minister's sermon five miles away.

TESLA SUES MARCONI FOR WIRELESS CONTROL.

Nikola Tesla has appealed to the law to declare that he and not William Marconi is the inventor of wireless telegraphy. Many millions in money and world-wide control of the commercial use of the wireless transmission of energy are involved in the struggle.

The suit has been brought in the United States District Court in the name of the Nikola Tesla Co., of which the Serbian inventor is the president, and to which he has transferred all of his fundamental patent rights in wireless telegraphy. The defendant in the action is the Marconi Wireless Telegraph Co, of America.

Mr. Tesla announced recently in connection with the suit that he has just been granted a patent by the United States Government which will supersede and revolutionize all present forms and applications of wireless telegraphy and will enable him and the financiers who are associated with him to obtain and keep a hold on commercial wireless telegraphy. no matter what may be the outcome of the litigation he has begun against the Marconi interests.

"My earlier experiments in Colorado in 1899." he said, "demonstrated that I was on the right track, and with a transmitter of my invention of not more than 30 inches in diameter I succeeded in concentrating and applying an amount of electrical encentrated and controlled I can telephone by wireless across the ocean. I can use the apparatus, also, for sending a blaze of light over great distances."

Mr. Tesla in the complaint alleges that he is the inventor of a system of transmission of electrical energy and of apparatus arranged for that method and system, for which he received a patent, numbered 645,-576, applied for on Sept. 2, 1897, and issued March 20, 1900, and for which he also received a patent, numbered 649,621, applied for at the same time as the other, and issued by the commissioner on May 15, 1900.

Marconi's application for a patent on wireless telegraphy, the complaint asserts, was filed on Nov. 10, 1900, and was not granted and issued until June 28, 1904, being numbered 763,772.

The Tesla company asks the court to declare the Marconi wireless telegraph patent null and void, claiming that the Marconi patent covers the inventions and combinations of apparatus described and claimed in the Tesla patents.

The Marconi company has put in an answer denying any infringement.

The Tesla company also has begun a suit against the Marconi company for alleged infringement of the Tesla patents. [Ed. Note.—Tesla's patents and wireless

[Ed. Note.—Tesla's patents and wireless transmission of energy are covered in "Wireless Telegraphy" by Sewall, procurable from our Book Department at \$2.15 prepaid.]

CAN ELECTRICITY TRANSFER THOUGHT WAVES? (Continued from page 253.)

in my pocket, what is on it?' Without a moment's hesitation he said 'keno.'"

Mr. H. Gernsback, who has studied considerably such matters as mental telepathy and also such matters as "thought transmission" in so far as the matter can be studied at this time, has made a suggestion which may be mentioned as worthy of trial in this field. This suggestion embodies the use of a set of one or more sensitive Thermo-couples, which, as we know, produce an electric current whenever they are heated. It has been found that invariably whenever the brain is concentrated on some problem, or thought, that heat is produced in such a way that it will cause the forehead of a person to perspire, even though slightly. Now if this Thermo-couple arrangement is placed against the forehead there is a possibility that waves might be picked up and transmitted over a wire to a proper receiving apparatus or instrument attached to the head of a second person.

a proper receiving apparatus or instrument attached to the head of a second person. A theory promulgated by Mr. H. W. Secor takes for its basis a somewhat dif-ferent phenomena. This particular action is nothing more nor less than the Aurora, which we know exists for quite an appre-ciable distance about the human body. Some time ago a well-known English scientist and investigator made it possible to view these vari-colored aurorae surrounding the human body by utilizing specially devised screens, and when looking through these screens the ever-changing aurora about the body could be very clearly observed. Moreover, and in line with Mr. Secor's theory, these aurorae are of different colors or hues for different condi-tions of the mind or brain in the person under observation. They are red, or red-dish yellow, when the person is in great anger, and thus they change through variours colors for different emotions. If the inductance coils of Dr. Bell, and proposed by him to be strapped around the head, will work at all, it seems very likely that they would act by means of these aurorae discharge from the body and which quite possibly is electrical in its nature. If this is so then a simple coil at both transmitter and receiver end of the line should suffice, as the variation in the electrical aurorae setup about the body and controlled by the brain would then induce corresponding ever-changing currents in the first coil to be transmitted over the line to the second coil. This coil could then, in virtue of the fluctuating currents passing through it from the line, influence the auroral field about the body of the second person on whose head the coil was placed.

It has been pointed out by several electrical men, and particularly by Dr. Giuseppe Musso, the well-known consulting electrical engineer of New York City, that quite possibly the points at which to apply these transmitting and receiving coils, or other forms of apparatus, is not about the head at all, but at some other vulnerable point or points on the body which would have to be found by experiment, and also in consideration of the fact that these more vulnerable points have the strongest effect on the control of the electric charge on the body. He also has said that in thought transference it has been invariably noted that best results are obtained between two persons having a strong affection for each other, which in another sense might be considered as two minds "in tune" or syntony.

Are you a regular reader? It will pay you to become one!

October, 1915

THE ELECTRICAL EXPERIMENTER

Electric Toys That Respond To The Voice

NOTHER novelty for amusing chil-dren has arrived in the form of toys, voice operated by electricity. These new toys afford entertainment for




Fig. 1 (Above) Portrays Three Electric Toys Controllable by "Voice." Fig. 3, (Below) Depicts Interior of Toys.

pleasure-loving youngsters as well as the adult, and are operated by sound waves actuating a delicate microphone, by which the various movements of the toy are incited.

The toys herewith illustrated are the re-sults of continuous labor by Mr. H. Christian Berger, the inventor and originator of the submarine wireless system, which was described at length in the August issue of this magazine. These toys in order to operate require solely the human voice or a common whistle. Nor is it necessary to be near the toys; they will operate, for instance, if the whistle is blown 30 feet distant from the apparatus with a result



that is as uncanny as it is startling in its novelty.

Fig. 1 represents a group of three elec-tric toys. The one at the left is a *police-*man, enclosed in a case; who, when a cer-

tain sound is produced, suddenly jumps up from the case. In the center is a small doy, resting in his minia-ture kennel, the doors of which are closed. As soon as an ordinary whistle is blown the doors open and the little animal jumps out so suddenly that one is almost taken aback at the un-expectedness of his appearance. The third and most interesting is the dancing coon seen at the right. This coon will perform all kinds of dances as long as the proper tune or sound is produced.

The grate opening in the front of the cabinet is the collector of the sounds which are caused to act on the microphone.

Fig. 2 depicts a sche-matic diagram of the apparatus used within the dancing doll's abode. M is a microphone con-nected in series with a battery and relay D. operating a pair of electro-magnets H, which are connected in series with a vibrator L. In operation, when the

operation, when the discontract of the sound waves strike the microphone M, the resistance of same varies, and the current strength in the magnet D decreases. The armature closes the contacts, X Y, energizing the magnet H, and short-circuit-



Fig. 4. A Whistle Will Fire This Miniature Field Cannon.

ing the microphone. The excitation of the magnet D then again increases and attracts armature, consequently varying the its the fluctuations in electro-magnet H, which in turn operates the doll at Fig. 1, whose hands and feet are made of coiled steel springs. This metal is attracted by magnetism, generated by the electro-magnet H. Also the shoes may be of iron so as to be acted upon by the electro-magnet.

The interior view of these toys is shown at Fig. 3. The apparatus on the right is a microphone relay, operating any elec-trical device just by the production of sound, acting upon the microphone. The larger instrument, seen in the back-

ground of the photograph, is the exact apparatus used in the electric dancing coon; while the one towards the left is an auto-matic controlling relay. The whistle here shown is used as the sound actuator of

these novel toys. Miniature "field guns" are also operated by sound waves, and Fig. 4 illustrates such a gun, which is electrically fired and operated by sounds produced from the whistle shown at the extreme right, near the wagon containing the ordinary instruments used for operating the other toys.

Two very interesting toys are portrayed in Fig. 5; the one at the left, representing

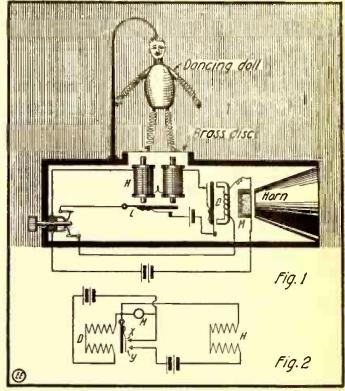


Fig. z. Diagram of "Dancing Doll" Apparatus Subject to Voice Control.

a device for throwing a "ball" into the air, while the other is a "Satan's Head" concealed in the chimney of the small house, as perceived, who immediately ap-pears at the sound of a voice.

A very suitable toy for Christmas time is illustrated at Fig. 6. This is a tree decorated with miniature electric bulbs, connected to a circuit, including a microphone and batteries, as seen at the left. The lamps on the tree are operated by the microphone whenever sounds are produced by the blowing of the whistle seen in the foreground.

These extremely interesting electric toys



Fig. 6. Electric Lights on Xmas Tree Con-trollable by Whistle and Microphonic Relay.

mark a distinct advance in the realm of amusement apparatus, and it seems this principle could be well applied further.

A LIGHTHOUSE OPERATED AND CHECKED BY ELECTRICITY. By Edwin O. Catford. ELECTRIC DENTAL SIGN THAT DEMONSTRATES "BEFORE" AND "AFTER" EFFECTS.

7 HEREVER men are placed in an isolated situation with long continued responsibilities the need for some kind of check or inspection be-comes evident. Personal inspection in such cases is necessarily infrequent and therefore inefficient. The men concerned, if they are competent and keen on their work, will welcome any device which is an aid to efficiency.

Some devices of the writer's in use at Platte Fougère Lighthouse Station, Guern-sey, England, may be of interest, since they constitute the equivalent to an hourly inspection day and night, year in and year out, with the advantage of automatic and therefore absolutely impartial working.

A clock is provided with a roll of paper attached on which the man on duty records his signature each hour. This clock is also used to note the time of starting and stop-ping the "fog signal," and in the event of any dispute arising in regard to these times the clock record proves invaluable.


Several electric attachments have been added by the author to this clock.

First, some contacts insure that if the man on duty has not "signed on" the clock will set three electric alarm bells ringing at 20 minutes past the hour.

These bells are situated, respectively, in the engine room and in each of two dwelling houses, so that they serve to call out the keeper who is off duty. Thus this clock may truly be said to be equal to the provision of an hourly inspection day and

night. Should the man on duty meet with an accident during the night, which is always possible with dangerous machinery as used for fog signaling, without these clock at-tachments he would simply lie until morning with the added probability, almost amounting to certainty, that the machinery also would come to a standstill with the fog still remaining.

The clock insures that should an accident occur which disables the man on duty so that he cannot sign at the clock, at 20 min-



utes after the next hour the alarm will automatically be raised and the second man called out to duty. Thus by calling aid the clock might save a man's life.

A very pretentious electric sign erected in New York City for a large dental parlor, as shown in illustration and the small insert picture, shows the countenance as it

is supposed to appear before visiting the dentist, and the larger photo the satisfied smile and improved appearance of the teeth after taking treatment.

This sign is a large affair and is made entirely of opal glass, which is lighted up from the interior of the sign by means of electric bulbs properly ar-ranged. These are operated by a motor driven flasher, so that the two different faces appear alternately. The features of the countenance where the two teeth are shown missing is also caused to change, so that the general appearance is one of sadness or pain.

This novel electric sign is one of the well-known Federal line, and attracts unusual interest in the endless crowds that throng the "Gay White Way" of the Old Town.

Such electric signs as here described are a great improvement upon those of a few years ago. to be sure.

The clock is also a complete safeguard against sleepfulness at night, for which

felony it provides instant punishment. The writer can testify that it is a most disagreeable experience to hear the bells ring out at night and to realize that the whole of your own household, as well as that of your neighbor, has been aroused from sleep by one's own delinquency.

In order to give an indication that the electric alarm attachment is in constant order, it is so arranged that each bell gives a single stroke every hour.

This notifies that all is in order and incidentally shows in both houses that the clock connections have not been tampered with. Twenty minutes later the alarm bells ring out in earnest, unless in the interval the man on duty has "signed on" at the clock.

The recording clock with the author's electric attachment compels the lifting of the clock handle once every hour.

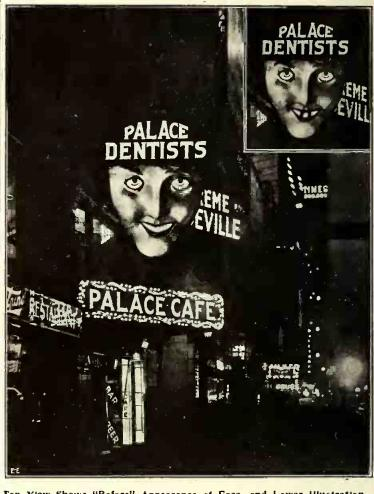
Seizing on this fact it was next arranged that by means of further electric contacts attached to the handle a testing current passes out to the lighthouse through one wire of the cable, returning by another wire, each time the clock is operated; that is, once every hour day and night.

This provides a test for continuity of the cable, it also indicates that the electric lamps and electric lighting circuit are intact and, further, by means of a special pressure gauge on the lighthouse it gives warning

www.americanradiohistory.com

LIMIT TUCKERTON WIRELESS.

None but Government and Embassy messages will be sent by way of the Tuckerton wireless station until further notice. Messages for Germany and Austria must be forwarded by way of Sayville at the same ra es.



Top View Shows "Before" Appearance of Face, and Lower Illustration, "After" Effect, Produced in New Electric Sign.

ashore when less than a fortnight's supply of acetylene remains for the light.

Double pole contacts are used so that no battery leakage can take place through the cable when the test is not being made. Those who know the insidious electrolytic troubles liable to introduce themselves wherever any continuous leakage of cur-rent, however small, becomes possible will appreciate this point.

These indications are useful at all times, but they are doubly appreciated on days and nights when the sea dashes with terrible fury on land and lighthouse, and it is evident that many days must elapse before a visit to the lighthouse will become possible.

To be able then, simply by lifting a handle (in safety) ashore, to obtain assurance as to the condition of affairs on the stormswept lighthouse is no small gain.


AUTHORS! ATTENTION!

What ideas have you regarding the construction and operation of wireless and electrical apparatus? Why not write up these ideas and experiments for the benefit of the Electrical Experimenter readers and thus help yourself and your fellow-worker at the same time. We are pleased to receive contributions of the above character with plain ordinary sketches or photo-graphs and pay regular rates for all such matter published in these columns. Ad-dress all communications to the Editor.

Installing A Complete Electric Service in 15 Minutes

As one of the features of the annual field day and outing of the Commonwealth Edison Company, of Chicago, service gangs from each of the company's three overhead districts competed in a service in-stallation contest. The crew representing

violation of the company's safety rules was to result in disqualifying the whole gang. Three judges with stop watches took the time and observed the work as it proceeded. In addition to the prize money offered to the winner of this contest as one of the



Insert Above Shows Service Gangs Installing Apparatus in Prize Contest. Lower View Portrays Transformer and Pole Work Contest.

each district had previously been selected by elim.nation contests conducted in regular service-installation work during the two weeks preceding the field day.

Before the day of the final competition a pole line carrying primary wires on single arms was erected on the field. A platform on which three sections of brick wall were mounted was also erected at a distance of 75 feet from the poles. Above it were placed three regular service outlets connected to groups of lamps. Each gang consisted of a foreman, two linemen and a groundman. The foremen were not al-lowed to do any work. Sitting in their trucks, which were loaded with standard tools and equipment, the men awaited the

signal to start. The rules of the contest required each crew to do the following work: Cut a gain and bore a hole for a buck arm on the pole; install the buck arm with braces and primary cut-outs; hang a transformer; connect the transformer to the primary circuit and to the service drop; install a bracket with three Pierce bolts on the brick wall; run a 75-foot two-wire service from the pole to the bracket, and connect the service to the outlets. All joints were to be soldered and properly taped. The last thing to be done was to insert the primary plugs to light the lamps above the outlets, indicating that the work had been com-Any failure to complete the job pleted. according to the company's standard practice was to result in a penalty equal to three times the time it would ordinarily take to do that part of the work. Any

regular field days events, an added bonus of two cents for each second under 20 minutes was provided for each man in the winning

None of the gangs were

disqualified for violating the company's safety rules. The winning crew was, however, penalized 15 seconds for spilling solder.

YACHT'S "MONEL" METAL HULL RUINED BY ELECTROLYSIS.

Alexander Smith Cochran's magnificent schooner yacht 'Sea Call," after being in commission only six weeks, is now being broken up for scrap in the yards of her builders at Neponset, Mass. The "Sea Call" is a splendid sailing yacht with auxil-

iary gasoline engine. She is being knocked to pieces on account of the disintegration ther bottom through electrical action. of

The electrolysis which has damaged the bottom of the boat is said to be due to the use of a steel skeleton and a bottom of monel metal, an expensive alloy composed of, roughly, two parts nickel to one part copper, with small additions of other metals.

It was understood that electrolysis affected the steel skeleton and not the plates of the

AN ELECTRIC BACTERIOLOG-ICAL INCUBATOR. By Frank C. Perkins.

The accompanying illustration shows a most interesting electric bacteriological incubator said to be in advance of the gasheated devices now generally used on account of the extremely uniform temperature regulation provided.

It was developed at Salt Lake City, Utah, and is so designed that when once adjusted to the desired temperature, it is claimed, it will operate for days at a time without any attention. The incubator is heated with electric resistance coils in the top of the device.

It may be stated that there is a wafer thermostat inside the machine which expands with rise in temperature and pushes a piston stem which raises and lowers a balanced lever arm carrying two electric contact points. These two contact points dip in mercury cups, which are connected in series with one side of the circuit. When the temperature inside the incubator reaches the desired point the contact point is lifted out of the mercury, thus opening the cir-When the temperature falls just a cuit. small fraction of a degree the contact points are lowered back in the mercury and the circuit is closed, thus bringing the machine back to the proper temperature.

It is held that a variation of less than 0.1 degree will cause the device to operate and to open or close the circuit. Temperature adjustment is obtained by means of a small screw. The incubator consists of a double-walled box having a 0.5-inch air space between the outer and inner walls. The box is finished in mahogany and is equipped with double doors, the inner door having a glass panel so that the contents of the machine may be readily inspected without opening the door.

By means of the hutton seen on top of the machine a miniature lamp inside the in-cubator can be turned on. The maximum input into the machine is 50 watts, and the average input per hour is about 25 watts. It measures 8 inches in width and 10 inches in height, with a length of 16 inches.



hottom, but reports from Neponset say that, while the action did start around the stem and stern posts, which are of steel, it resulted in the deterioration of the monel into "a chalky substance." It is said that there are evidences of deterioration in the monel plates of the bottom, but the suggestion has been made that this is only discoloration due to the electrolysis of the steel.

TELEPHONE THAT TELLS WHO CALLED WHILE YOU WERE OUT.

On a single-wire, par -line telephone circuit near Constableville, N. Y., each subscriber is provided with a telephone in-



strument equipped not only with a selective ringing attachment, but also with a device to inform the subscriber who, if anyone, called in his absence. The instruments were constructed under specifications covered in a patent issued to P. G. Bernholtz, Con-stableville, N. Y. They differ from the standard ground-return telephone in that a special battery has been added to the local circuit and a visual signal or drop, as well as a bell, has been arranged to operate through an especially designed selectivesignaling mechanism.

To call a subscriber on a line equipped with these instruments it is necessary to close the special battery (B) circuit through the push-button. The special battery op-erating all relays (R) on the line unlocks all instruments. The indicator then moves automatically to the desired number, and when the line is again energized the selective-signaling apparatus in the called subscriber's instrument rings the bell and operates the visual signal or drop. Other instruments return to their normal positions. If it so happens that the called party is not within earshot of the bell, he notes on his return that the visual signal has been operated. He then places his in-dicator on R and energizes the line by means of the special battery, ringing all bells on the line, but failing to actuate any of the visual signals because the indicator was set at position R. Hearing this call and observing that the visual signal has not been disturbed, all subscribers under-

(a)

Circuits of New Tell-Tale Telephone Set Illustrated Above. stand the signal, and only the one who previously called and failed to obtain the in-

A Telephonic "Nursemaid" and a Bird Alarm


The accompanying illustration shows the application of the telephone as a nursemaid as devised by an ingenious Englishman. Open air life is undoubtedly best for babies, who indeed showing a windom beyond who indeed, showing a wisdom beyond their years, sleep at once out of doors after strenuously refusing to sleep inside the house. The difficulty has been that where there is no housemaid the busy mother cannot spare time to be constantly outside looking after baby.

The photograph shows the details of a plan successfully employed by Edwin Cat-ford, the engineer-in-charge at Platte Fougeré lighthouse, Guernsey, where the baby carriage is provided with a cigar box containing a telephone transmitter and a small clock. Wires running up to the house. 20 yards away, enable the mother

telephone, devised also by E. O. Catford for the benefit of his little son.

As cats kept birds at a distance from the house so that this little boy could not have the pleasure of watching them feed from crumbs thrown out, a cat-proof tray was therefore set up in front of the windows at some distance from the house and here robins, finches and other birds came to feed.

It is of interest to note that the telephone transmitter was then added, so that when the birds sang they could be fistened to in the house. Doubtless a better plan would have been to conceal telephone transmitters among the branches of birdirequented trees, but here there were no trees available. The transmitter in use is the ordinary kind used for speech and is



A Telephone Nurse Maid (at Left) and an Electric Bird Alarm (at Right).

in the intervals of work to listen for baby's cry; if at the table and during meals it is easy to listen continuously.

A clock attachment was also provided. "No news is good news" does very well as

a popular saying, but the elec-trical engineer knows better, for no news often means a hitch in the means of com-munication. In this case the clock is added so that the sound of its ticking may indicate that the telephone is transmitting sounds correctly. The device proved entirely successful through baby's first year. Not only was baby's cry distinctly heard, but also the comments of persons not knowing of the telephone in the cigar box who approach the spot on the common where baby sleeps. A rain alarm was also evolved to give warning by causing an electric bell to ring should a shower come on. The second illustration shows an interesting birds'

dividual with whom he desired to communicate is supposed to answer.

www.americanradiohistorv.com

protected from rain by an inverted cocoa tin, well painted, open at the lower end to freely admit sound. After months of this outdoor use the telephone remained in perfect condition.

TELEPHONE NEW POLICE AID. Police Commissioner Arthur Woods an-nounced recently that the New York Telephone Co. will co-operate with the police department in capturing criminals. The territory within 100 miles of New York has been divided into seven zones, and as soon as headquarters notifies the telephone company descriptions of men wanted will be sent to all the zones.

Within a few minutes all chiefs of police, sheriffs, constables and railroad station men can be on the lookout.

WIRELESS AND PIGEONS.

Recent experience has tended to show that carrier pigeons and other birds of passage are guided by magnetic currents. W. A. Thauzies, a French student of pigeons, has noted that on two occasions when pigeon flights were unsatisfactory magnetic storms were occurring; and the flights of these birds have been becoming often uncertain and erratic since wireless telegraphy came into extensive use.


An Electro-Magnetic Nail-Packing Machine

By Frank C. Perkins

AHE accompanying illustration, Fig. 1, shows an interesting electro-magnetic nail-packing machine developed at Zurich, Switzerland, while Fig. 2 shows the scheme of packing and indicates the saving accomplished with this orderly method of doing the work as devised by Otto Gam-per. Note the new style packages at the right of Fig. 2, containing as many nails as the keg in the center.

One type of this electro-magnetic nailpacking machine is suitable for paralleling and packing nails 2 to 6 inches long, and a special construction for nails 2 to 10 inches Until recently, in spite of the fact long. that for a long time in the nail industry

trough in quantities of about 10 cwt., whence through the action of the shaking device they glide gradually into the paralleling mechanism and then, while still falling, are drawn in the direction of the magnetie lines of force. As a consequence they are paralleled in a mathematically exact manner. The objects, thus arranged in parallel and held suspended in the paral-leling mechanism by the lines of force, are by means of a lever, which simultaneously cuts out the magnetizing current, pressed into a tray which is fixed between the two magnet poles. This sheet iron tray swings downward, and from it the objects get emptied by a slight jerk into the paper



there has been felt the need of a really practical paralleling and packing machin, no one has succeeded in designing an apparatus capable of performing the time-wasting operations of paralleliug and packing of nails in a thoroughly satisfactory manner.

This packing machine is based on the principle well known to every electrician. that all linear iron objects, as soon as they are brought into a homogeneous magnetic field, must adjust themselves automatically. under the influence of the magnetizing current, in the direction of the magnetic lines of force, which, as is well known, always run parallel to each other. This being so, it, of course, follows that this machine is not only suited for the paralleling and filling of nails, but that it can be equally well used for packing all magnetically excitable linear objects. such as wire rods, coach screws, hairpins, pens and knife blades.

It will be noted that the machine con-sists of two main parts, a paralleling mechanism and a feed trough above it, into which a shaking device is fitted. The ob-jects to be packed are emptied into the feed

packet, the mouth of which is placed over the end of the tray by the operative in order to receive them.

It is stated that this simple working cycle, making it possible for a girl to at-tend to the machine, can be repeated so rapidly that one workgirl trained to a eertain extent for such work can in one hour deal with ordinary nails of No. 6-6-ineh equal to 1.700 to 2,400 pounds in packets of 10 pounds each and No. 10-3¹/₂-ineh equal to 1,300 to 1.600 pounds, in packets of 7 pounds each, while moulders' nails are handled at the rate of No. 15-6-inch equal to 600 to 800 pounds in packets of 10 pounds each and nearly the same num-ber of packets of 1¹/₂-inch, 2-inch, 3-inch and 4-inch nails.

It is claimed that the above quantities represent the following values when com-pared with those dealt with by hand: Ordinary nails, 4 to 5 times the quantity dealt with by hand, and moulders' nails, 10 to 15 times the quantity dealt with by hand, involving, of course, a corresponding saving in wages.

(Continued on page 260.)

WIRELESS ON MOTORCYCLE TO PACIFIC COAST. By A. J. Geiss. Mr. and Mrs. Wengatz, of Albany, N. Y., passed through Toledo, O., on their way to the Pacific Coast on July 20 last. Mr. Wengatz will be joined later on by Fred Wallace, also of Albany. Their out-




Wireless Set on Motorcycle Bound for Pacific Coast.

fit consists of a Dayton motorcycle with side car and trailer. They carry a complete wireless telegraph outfit, and Mr. Wallace, who is a licensed radio operator, will communicate with wireless stations at distant points along their route. They expect to reach the coast in three months, and if the war ends this fall the trio expects to make it a tour of the world.

THE SMALLEST ELECTRIC MOTOR.

A motor recently completed by Ivan T. Nedland, a jeweler of North Dakota, weighs only 5.5 grains and is said to be the smallest motor in the world. Its com-mutator, which measures 0.045 inch in diameter, is made up of four gold seg-ments insulted from each other with mica ments insulated from each other with mica. No glue or cement was used in its construction. The shaft on which the commutator is mounted is made of steel and is 0.009 inch in diameter. Fiber insulation is used between the commutator and the shaft. The tiny armature, 0.09 inch in diameter, has four pole pieces and is wound with No. 40 silk-covered copper wire. The weight of the revolving part is 125 grains. Between the armature and the 1.25 grains. Between the armature and the yoke two field coils are provided. The silver brushes measure 0.012 inch in diameter and are held against the commutator by springs 0.004 inch in diameter. In overall dimensions the motor measures 19/64




Said to be the Smallest Electric Motor in the World. It Measures 19/64 Inch Long.

inch long and 11/64 inch high. All visible parts are finished in Roman gold. When connected to a small flashlight battery the motor runs at a very high speed.

ELECTRICITY ON GERMAN SUB-MARINES.

Electricity plays the leading role in the operation and navigation of the modern



HOW "PUSSY" RINGS THE DOOR BELL.

An interesting photograph is shown herewith of an intellectual cat owned by Mr. E. L. Catford, of Guernsey (England). The feline announces his desire to enter



"Pussy" Gains Admittance by Hopping on this Electric Alarm Shelf.

the kitchen door by sitting on the small shelf observed in the photo. When the cat sits on the shelf an electrical contact spring

submarine, the terror of the undersea. The illustration herewith shows the compactly arranged electrical and gasoline engine unit installed in a modern German submarine,

half of the hull of the boat being left off, so as to show a sectional view. Those interested would do well to peruse an exhaustive article entitled "Electricity, the Power Behind the Submarine Boat," which appeared in the July, 1915, issue of this jour-nal, wherein all of the important functions of the electrical installation of modern submarines are fully discussed and illustrated.

The submarine of to-day is one of the most highly perfected mechanisms ever wrought by the hand of man, and enables the crew of same to sink beneath the surface of the sea and to cruise in this fashion, submerged entirely from sight, for a distance of 100 miles or more, without coming to the sur-face for air. Special air purlfiers and regenerators are provided. Powerful electric storage batteries drive the motors connected to the propellers of the boat when under water. On the surface the gasoline engines are generally used for cruising and, simultaneously, these also drive the motors as dynamos, thus generating current for charging the storage batter-ies. These boats carry wire-less installations of consider-

able range, as well as the very latest types of submarine signaling devices, operating on etheric as well as on the sound wave principle, whereby telegraphic signals can be transmitted from one submarine to another through the water and also from a submarine to its mother ship or tender.

The latest vessels of this class have a large cruising range of several thousand miles before returning to their base, and they can be submerged and raised from the sub-surface very rapidly, owing to the ingenious and highly perfected electrical

is closed, which rings the electric bell on the interior of the house.

With very little training this particular member of the cat family soon learned to . hop on the shelf whenever it desired to come in, especially during storms, and now makes regular use of the shelf. no matter what kind of weather ensues.


AN ELECTRO-MAGNETIC NAIL-PACKING MACHINE (Continued from page 259.)

It is pointed out that taking the average reduction in volume to be 50 per cent. for nails arranged in parallel, as compared with such nails shaken loosely into boxes, kegs or barrels, the advantages in connection with packing in boxes and barrels include 30 to 45 per cent. saving of wood through using smaller boxes, kegs or barrels and 10 to 15 per cent. saving in delivery charges through reduced tare. also

40 to 50 per cent. saving in storage. It is maintained that by using this ma-chine for box filling one obtains 50 per cent. reduction of space with ordinary nails and 70 per cent. reduction of space with moulders' nails, also a 30-45 per cent. saving of wood by using smaller boxes and

ELECRIC LIGHTING AT PANAMA CANAL.

Our illustration shows the beautiful electrical illumination of the Panama Canal at the Pedro Miguel Locks. The powerful electric lamps are placed on tall con-crete columns. The electric current util-ized for these lamps is generated at the Gatun Spillway. These ornate lamps serve a double purpose. They permit the pass-ing of the vessels through the canal at night and also make it easier to guard the locks from an attack by an enemy in time of war.



EDISON'S SECRET.

Thomas A. Edison says new methods of slaughter are in their infancy to-day, but that he cannot find it within himself to work along any line looking to the destruction of life.

He says the possibilities of chemistry and electricity have hardly yet been touched upon in modern warfare, that he knows of more deadly things than the gas bomb that he could invent, "but I can't get myself to work on any such stuff as that. I don't want to destroy life; I want to make the world a better place to live in.'

It's a beautiful thought of the great inventor. But maybe in the secret he holds is the awful something that would compel world peace.

control arrangements provided and which are all quickly available by means of a concentrated group of push buttons at the commander's side, when he is scanning the sea through the periscope for possible victims.

10-15 per cent. saving in delivery charges owing to reduced tare.

The electric drive of the machine is of interest. It requires about 1/2 hp., either from a high-speed line shaft, or where electric driving power is available from a motor erected on the machine. This latter drive is to be preferred because the pack-ing machine is made independent of the line shaft.

The electric current required is small. The feeding of the magnet coils, the current for which amounts to about 1.5 kw. hours per day, takes place by direct con-nection to an existing direct current supply line having a tension of 110 to 220 volts. Where no direct but alternating current energy is available the necessary direct curenergy is available the necessary direct cur-rent is generated by a small converter. If there is no electric energy available the same is generated by a direct current gen-erator mounted on the packing machine. The machine is 5 feet high and takes up a space 6 feet 8 inches to 4 feet 4 inches and its weight is event 12 out its weight is about 13 cwt.


OUR NOVEMBER ISSUE

will contain a wonderful article on "Seleni-You cannot possibly afford to miss um.' it.

THE ELECTRICAL EXPERIMENTER

NEW SCALE FOR WEIGHING LAMP FILAMENTS.

A precision torsion balance of special design is shown in the illustration here-with. This device is used in general for



weighing extremely light bodies, but its principal application is in connection with the incandescent lamp industry. In the manufacture of incandescent lamps it is essential that the filament possess certain characteristics, one of which is that its length and, therefore, its weight shall be uniform within certain predetermined lim-While high accuracy is, of course, its. requisite, the instrument must at the same time be rugged; and these two features are embodied in this instrument.

In use the balance is set on a vibrationless table and carefully leveled by means of the leveling screw and plumb-bob. The filament is then hung on the hook which is shown projecting from the right side of the case. The moving element is then freed by manipulating the lever which projects by manufacting the level which projects through the bottom of the case just to the left of the vertical support. The large pointer is moved slowly across the scale until the small pointer shown adjacent to the hook comes to the zero point. The indication of the large pointer is then that of the weight of the filament which is being tested.

In actual use the manually operated pointer is set at the presumed weight of the filament, and the position of the small pointer indicates whether the filament is above or below that weight or is exactly the same. These balances are in general use in practically all the lamp factories in this country.

HOW ELECTRICITY GROWS IN SOUTH.

In 10 years South Carolina's jump in consuming electricity by the kilowatt-hour was from 18,000,000 to 356,000,000. This is the largest proportionate gain of any State in the country. New York leads in output of electrical energy, more than 2,000,000,000 kilowatt-hours being used in 1915.

Marconi Heads Wireless Corps of Italian Army.

Signor Guglielmo Marconi, the famous Italian wireless inventor, is seen in our photograph herewith at the key of a large English wireless station located at London. This was taken on his recent trip to Eng-land, where he went on spe-

cial business regarding some new wircless sets he has recently developed for the use of the soldiers in the field and which are said to be small enough and efficient enough to permit officers obtaining information while on the battlefield without utilizing the more cumbersome "trunk" sets making up the regular radio equipment of the signal corps division. Signor Marconi is at the

head of the wireless division of the Italian army and navy and, needless to say, their equipment will be second to none in the great European war.

This master genius has had wonderful opportunities to test out wireless telegraphy over vast distances and with all kinds of apparatus in a more practical way perhaps than has been possible for any other engineer or scientist of our day. It has not always been so, however, as many of our greatest inventors and scientists, notably Hertz, have unfortunately never seen their ideas commercialized to any such ex-tent as has Signor Marconi. The Marconi corporations today operate over the greatest ranges and utilize the very latest apparatus known to the art. Marconi is to Italy what Edison is to the United States. He has rendered a service to man kind that will not be forgoiten for centuries to come




Photo (C) by Underwood & Underwood. Signor Marcon! at the Key of a British Radio Station. A Recent Picture.

COMPLIMENTS ARLINGTON WIRELESS. Captain Gowan, master of the Johnston liner "Swanmore," at Baltimore, pays a high compliment to the perfect working of the Arlington wireless station. Captain Gowan states that when 1,400 miles off the Amer.can coast he is able to catch with great clearness the noon-time signal sent signal come that each tick of it can be heard distinctly. Beyond 1,400 miles the time from the Eiffel tower at Paris is picked up, but it is not clear and often leaves him in doubt about the real time sent out. This superiority of the American station, Captain Gowan said, was not simply at times, but was always so satisfactory that he rated his chronometers by it without a doubt as to accuracy.

A NEW ELECTRIC PHOTO PRINTER.


The "you-do-the-rest" part is one of the most delightful phases of photography. It is a pleasure, of course, to take pictures. but you are not getting all the fun, all the delight till you make them.

For printing there now comes the kodak amateur printer, a new thing—new of ne-cessity embodying, as it does, the very latest ideas in photographic printing.

The printer consists of a box with a removable top in which is located the printing glass. Inside the box are two electric lights one, a small, red bulb which supplies the necessary illumination for the adjustment of negative and papers, the other, a power-ful Mazda lamp which provides the print-ing light. At the side of the box is a window covered with orange fabric which

serves as a dark-room lamp with the red bulb turned on or, with the Mazda lamp, a safe light for Velox developing. A particular feature is an automatic masking device. Thin metal strips which

may be adjusted as desired mask the paper with perfect accuracy, so that prints with white margins may be obtained from any



film negatives from the vest pocket up to and including the 4x5 and postcard size. A hinged frame holds the negative and paper tightly together.

The exposure is entirely automatic. When the hinged cover holding the negative and paper is closed the Mazda lamp is automatically turned on, when the catch is released the Mazda lamp is extinguished and the red bulb burns. This arrangement prevents wasted current in making prints.


NEW COMPACT BATTERY CHARGING SET.

The new battery charging outfit shown herewith is designed especially for service in garages for charging automobile ignition and lighting batteries. This outfit consists of a small motor-generator set on which is mounted a small switchboard panel bearing all the switches, instruments, etc., necessary for their control. The outfit is to be connected to the incandescent lighting circuit by means of lamp cord and plug, the motor generator being supplied for service on 110 or 220 volt, 60 cycle, alternating current circuit, or on 110 or 220 volt, direct current circuit.

The motor generator is supplied to deliver direct current at 12, 18 or 24 volts, such voltage being specifically adapted for charging 12, 18 and 24 volt batteries.

The switchboard, which is mounted upon these sets, has a snap switch in the line circuit for the purpose of starting and stopping the set; a snap switch in the circuit from the generator to the batteries to be charged, for opening the charging circuit; a voltmeter for reading the voltage delivered by the generator; an ammeter for reading the charging current, and a field rheostat for raising or lowering the voltage of the generator end of the set and, therefore, serving to adjust the batterycharging current.

This set needs practically no attention in service other than an occasional filling of the bearing grease cups with oil. The switchboard, bearing all of the instruments, rheostats, switches, etc., properly wired, leaves as the whole work of installation simply the necessity of connecting to lighting circuit and to battery by lamp cord.



RESISTANCE OF THE HUMAN BODY.

A human being is not generally looked upon in terms of ohms, yet if a man grasps two oppositely charged terminals, he be-comes as much a part of the circuit as the wire itself, and he offers a certain resist-

How The "Movies" Exploit Wireless

instrument somewhat resembling a Gal-vanometer This device is one of Prof. We reproduce herewith illustration from one of the popular "movies" of the day,



An Exciting Moment in "Romance of Elaine" Film When the "Wireless" Helps to Locate the Conspirators.

known as the Romance of Elaine, in which wireless telegraphy plays an im-

portant rôle The picture in ques-tion shows Prof. Arnold, as he is known in the film episode, which is entitled "The Wireless Detective," at the special wireless set on hoard his yacht. He is seen picking up secret radio signals being sent out from the hidden station of the conspirators, who play an important part in this exciting story.

The wireless outfits used are quite ordinary, generally speak-ing, but in our photo may be seen (at the left) lying on the table an

ance to the flow of current.

It has been estimated by capable authorities that the resistance of the human body is about 10,000 olums, but it varies greatly with the path the current takes through the body. If a person firmly grasps two metal conductors the resistance from one hand to the other is only from 1.000 to 3.000 ohms. If a shorter path be taken, as for instance through a man's head, the resistance is very much less.

Some interesting experiments have been made relative to the and it has been found, by means of very delicate instruments, that the resistance of the same body varies constantly, even different human moods affecting it

A change of diet also makes a difference. while such a slight event as a third person entering a room causes a change in the result. One very variable element in the result is the resistance of the skin. When dry, the skin may be regarded almost as an insulator, but by having the pores full

Arnold's marvelous inventions and when connected to any wireless set is supposed to show how far away and exactly in what direction a wireless station lies and from which the signals are being received.

Truly, this is a little ahead of applied science in this direction, as while we have the Radio-Goniometer, which will show quite accurately the direction in which a wireless station lies, we have not as yet any instrument which will show how far away a station is when signals are received from same at any other radio station. Possibly, however, such a device will be used by future radio engineers, and thus it is that the "movies" pave the way unwittingly in scientific advance, so it seems.

of liquid matter the resistance is much reduced.

Nervous people have been found to have a very low resistance, as have also heavy smokers and drinkers.

INVENTOR CLAIMS TO GET CURRENT FROM AIR.

Following the same principles as those involved in wireless telegraphy, A. Bloom-field, an oil district inventor of Pemeta, Oklas claims to have discovered a method of drawing current from the air and successfully propelling a motor without other power. So successful has he been in his demonstrations that the Federal Govern-ment has taken it up and has asked the inventor to take his model to the Brooklyn Navy Yard for a test. The model which Bloomfield has made is

a small motor of about one-quarter horsepower. By means of a mast, erected to a height of 75 feet, the current is drawn from the air and the motor is operated. [Ep.-Such schemes do not seem to be practical, and we have our doubts about


this one.]

LARGEST STATIC MACHINE IN A THE WORLD. What is claimed to be the largest Holtz

type static induction machine in the world is that shown in the illustration herewith. It was built by a well-known New York concern. The relative size of this mastodon

AN EXTREMELY USEFUL HAND MAGNET.

The hand magnet here described is designed for operation on 110 or 220-volt direct-current circuits, and is furnished with a 4-foot length of reinforced flexible cord and a standard attachment plug.



This is Claimed to be the Largest Static Machine in the World. It Produces Heavy 30-Inch Sparks.

of static machines may be judged by the comparative size of the man, shown in the picture. It is in use in the Battle Creek Sanitarium, Battle Creek. Mich., and presvious to its installation at that institution it was set up and demonstrated in the laboratory at the College of the City of New York, where its merits and electrotherapeutical properties were explained by Dr. Roger Doremus to countless hundreds of the medical and electro-therapeutical profession.

This monster static generator stands 8 feet high and carries eight stationary plates and eight revolving discs. These discs are 60 inches in diameter and they are excited primarily by a small 30-inch plate diameter Töppler-Holtz static machine, which may be observed in one corner of the massive plate glass cabinet, containing the larger machine elements. This machine is capable of producing heavy spark discharges 30 inches long and a wonderful brush discharge of considerably greater length.

LIST OF NEW RADIO STATIONS ANNOUNCED.

The Bureau of Navigation of the United States Department of Commerce announces a list of six additions made to the land stations of the country in the radio service and 16 additional ship stations since its last bulletin on the subject was issued. Of the land stations, the one of longest range is at Tolovana, Alaska, which has a normal reach of 300 nautical miles. The station is located in longitude 149:30 west and latitude 65 north; the wave lengths are 300 and 600 meters, the latter normal, and the system is Telefunken, with 1,000 sparks per second. It is operated by the Alaska Wireless Telegraph Co.

second. It is operated by an established are: Other land stations established are: Rialto, Cal., 250 miles range; Massie system, 200 per second; wave length, 600 normal, 300 and 1,610; longitude 117:26:53 west, latitude 34:12:08 north; operated by Southern California Edison Co., limited to correspondence with stations of that company. Two at Portland, Orc., each with range of 150 miles; one operated by The circuit to the magnetic coils is closed and opened by means of a quick make-andbreak snap switch mounted in the handle support. A brass push-button, insulated

Charles L. Austin; latitude 45:30:45. longitude 122:42:30 west; limited to correspondence on ships' business with vessels entering and leaving the port of Portland; composite system, 450 per second; wave lengths. 600 normal, 300 and 550; the second, operated by the Northwestern Electric Co., composite system, 400 per second; longitude 122:41 west, latitude 45:32; wave lengths, 600 normal, 300 and 1,700. Fort Adams, R. I., 125 miles range. United States Army system, 500 per second; wave length 1,200; operated and controlled by United States Signal Corps, War Department, and used exclusively for Government business. Marconi station, at Jualin, Alaska, statistics not available.

Of the new ship stations, the largest are the Ossipee and Tallapoosa, each operated and controlled by the United States Coast Guard, Treasury Department, with range of 300 miles, and the Roosevelt, operated and controlled by the Bureau of Fisheries of the Department of Commerce, with a similar range. The Ossipee and Tallapoosa are available for the general public, with rates of 4 cents per word, 40 cents minimum per radiogram.

The Bureau of Navigation has now in the hands of the printer an edition of the "List of Radio Stations of the United States," which will be issued within a short time. Inquiries should be sent to Superintendent of Documents, Washington, D. C.

Watch for wonderful article on "Warfare in the Future" in next issue. from the switch, is conveniently located for operation by the thumb when grasping the handle. Pushing the button closes the circuit to the coils and makes the magnet operative. Slight release of the button does not cause the circuit to be opened until the Latton reaches almost the normal position, when the switch mechanism operates with a quick break and opens the circuit. The magnet then becomes deenergized.


The hand magnet is used in machine shops for clearing chips and borings out of the machinery or removing them from parts of the work not easily accessible. Dropped tools, bolts, boring bars, etc., are easily recovered with the aid of the magnet from places from which it would be difficult to fish them by ordinary means. The weight of the hand-magnet is only 7½ pounds.

In shops where large quantities of brass and iron filings accumulate the hand-magnetic is not attracted by the magnet, like iron, thus enabling the two metals to be separated by merely passing the magnet through the mixed metals.

In foundries this magnet may be used to pick up hot or awkwardly shaped castings; smooth plates, which are sometimes difficult to secure a hold on when lying on a that surface, or for cleansing the molding sand of minute particles of metal.

Suspended with its two poles immersed in the liquid, the magnet will attract to itself any particles of iron or steel which it may be desired to remove from the tubs in which paints, glazes, chemicals, etc., are mixed. It is also used for dipping can covers, etc.

In the shipping department many hundreds of nails are recovered daily by hand



Useful Hand-Type Electro-Magnet for Lifting Nails, and Other Iron Pieces.

> from the sweepings. For work of this sort, or for handling nails, nuts, screws, etc., in hardware stores the hand-magnet is particularly useful.

Electric Spark Pictures

HE illustrations herewith present some new ideas on electric spark pictures.

While electric spark pictures, of course, have been taken right along, our illustrations presen: some modifications, and in order to show our readers how these p.ctures are made, a short treatise on the subject will not be amiss. An ordinary spark picture is taken as follows:

Any spark coil from one quarter-inch up to three inches with a fast vibrator should be used. Connect one lead of the secondary terminal to a piece of the foil or to a piece of sheet metal or metallic plate which should be level. Directly on top of this, with the gelatine side upwards, place an ordinary photo-graphic glass plate. It goes without saying that this operation must be carried on in red light, or else the photographic plate will be spoiled. the It is also necessary to carefully blind with black cloth the vi-

veloped will show a gray square or a gray round spot. If, however, an object with a relief such as a coin or similar metal object is used, and the plate is developed, subsequently, it will show faithfully all

The philosophy of spark pictures is as follows:

When a spark is made the electrical current passes between the object and the metallic plate underneath the photographic plate, the three acting

like a condenser. Wherever the metal

touches the plate upon developing the

negative will show a

black spot at that, point. When the

negative is printed on

paper this process is,

of course, reversed, and whatever is black on the plate will be

white on the paper

following explanation is given. Up to this

time no pictures were

known to have been t a k e n of common electrotypes or zinc cuts such as are used

for printing purposes, and it occurred to Mr. Gernsback that

good results might be

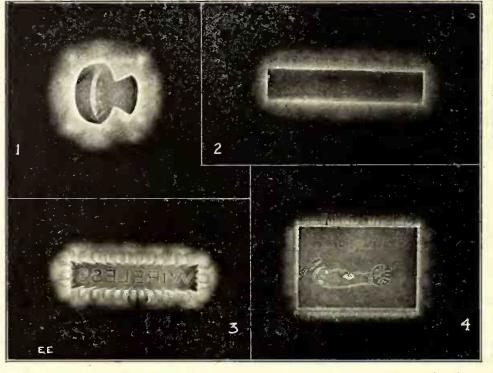
obtained if such

plates were used. The

illustrations show the

Fig. 1 shows an or-

and vice versa. The pictures as shown in this article were taken by H. Gernsback, and the



Some Out of the Ordinary Spark Pictures. (1) Made from Electrotype of Microphone, (2) Steel Rule, (3) Electrotype of "Wireless," (4) Zinc Line Cut of Arm and Hand.

brator of the spark coil so the white spark will not cast light upon the plate. When everything is ready, take the metallic object which is to be printed by

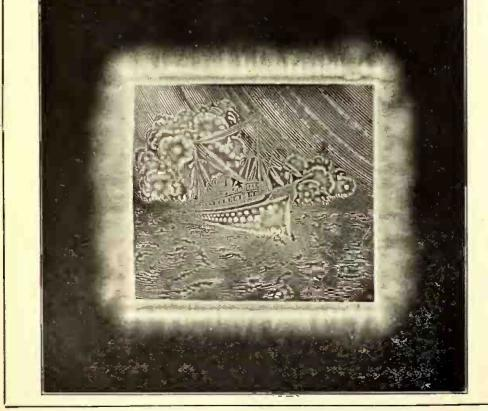
the details which the original article has. When making spark pictures it should be remembered that a short spark only should be made, and should under no cir-

dinary line cut, copper electrotype of a microphone which was placed face down upon the plate. The result is clearly shown.


result.

In Fig. 2 an ordinary three-inch steel ruler was used, and in the original photograph all the details down to the division of 1/64 of an inch were clearly shown. These details and also the details of the other three photographs have been lost in the half-tone process by making the plate for printing the illustrations in this magazine

Fig. 3 shows another copper electrotype



electricity and place it face down directly on top of the photographic plate, so it is in contact with the sensitized gelatine. If the object is square or round without any relief on its face, the negative when decumstances last longer than a second. Just starting the vibrator for a fraction of a second will usually give best results. Pictures taken with more than two seconds duration usually come out too black.



Above: Original Zinc (Line Cut) from Which Spark Picture at Left Was Made.

Left: Beautiful Spark Photo Made from Zinc Cut Shown at Right. Note Port Holes "Illuminated" by Spark Effect.

with the word "wireless" on it.

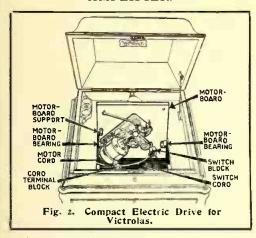
Fig. 4 shows an ordinary zinc cut illus-tration. This cut originally illustrated an article on page 66, June issue of this magazine. It shows much clearer in the original print. As will be seen, everything is reversed, i.e., white is black and black is white.

The aurorae which show around the illustrations are simply stray sparks during the time the spark was made.

Fig. 5 shows a unique spark picture made with the above process, and this also was a zinc cut, and was originally used in the *Electrical Experimenter*, page 52, June issue. We reproduce the original cut so it may be compared with the spark pic-ture. It will be noted that a curious effect is produced, and attention is called to the port holes which seem lighted up, whereas in the original they only show as points. The explanation is that these sharp points when they made contact with the plate blackened the latter at those points. and when the print was made they, of course, appcared in white. It will be seen that the electrical spark reproduces every detail of the picture down to the most minute detail.

Half-tone cuts were tried but without obtaining results for the reason that the multitude of points which make printing possible were too fine and too near together and the resulting picture therefore appeared simply as a blur.

NEW TALKING MACHINE UTIL IZES COMPRESSED AIR AMPLIFIER.



A new talking machine, which is known as the "Auxetophone" and constituting one of the well-known "Victor" line, is shown in our illustration herewith at Fig. 1.

As at present supplied, the Auxetophone constitutes an amplifying phonograph. It utilizes regular disc records. the same as

any talking machine of the "Vic-tor" type, and the sounds as given forth from the records and through the regular stylus needle on the phonograph arm are caused to interact on a special air valve hooked up with a compressed air tank, as illustration shows.

A compressed-air blower is driven by an electric motor, as perceived, and the machine is equipped either for direct or alternating current, as the service may require.

The motor is directly connected to the blower, which furnishes air for the pneumatic sound-box, in which the volume of the sound is augmented or amplified. An oil condenser is mounted on top of the blower, as

flexible tube to an air-pressure equalizing tank. A flexible tube connects to the top of the tank and leads to a filter. From the filter another tube leads off to the taper-arm equipment, which includes the taper tube leading to the horn. The tube is finally connected to a pneumatic sound-box. The turntable of the machine, which holds the disc records, is in the present



style operated by a spring motor; but of course it is readily fitted with an electric motor drive.

The second illustration shows the latest model Victrola, equipped with electric motor drive. This machine has no connection with the one aforementioned, known as the Auxetophone. A very neat and readily accessible method of mounting the electric motor drive for the standard Victrola is observed from the sketch, Fig. 2. The top table-board, containing the record holder or turntable, etc., swings on pivots. as observed, so that the motor and its speed governor, etc., become at once access.ble for repairs, oiling and other attention by simply pushing a button.

NEW TELEPHONE SET FOR AVIATORS.

Our two illustrations herewith show a new style telephone set, known as the "Aero-Phone," and particularly designed



The Aero-Phone in Use.

and intended for the use of aviators. Its express purpose is to permit the aviator and his mechanician or passenger to talk to each other freely without being in any way

interfered with, due to the excessive noise of the engine, etc.

These aero-phone sets utilize a regular head-band, specially made and carrying two compact type watch case receivers, as ob-served. These receivers are held against are ears by the spring head band, so that practically all of the extraneous disturbing noises are thoroughly excluded. The spring tension, however, is so arranged that the entire outfit is not in any way uncomfortable for the wearer of the phone. Special microphone transmitters are provided with soft rubber caps on each, strapped to the chest at a point below the collar bone and above the third rib.

In speaking the chest muscles transmit the voice vibrations to the transmitter, thus enabling telephone conversation to be carried on comfortably between the two oc-cupants of the aeroplane. The microphone is thus not placed before the mouth.

The telephone receivers and transmitters are connected by flexible cords, which terminate in a small plug. When the aviator or passenger takes a seat the plug is in-



Aviator with Aero-Phone, Talking Through His Chest.

sorted in a jack mounted on the framework

of the aeroplane. The only hattery current required is that furnished by three regular dry cells, which will provide continuous service for 100 hours without any appreciable loss of transmission quality.

This perfected telephone set for aeroplane use is of great inter-est, part cularly for military aeronautical applications.

BRONX RADIO CLUB.

The club is composed of 11 enthusiastic members, most of whom have stations of their own. Those wishing to further their knowledge of the subject are instructed by the more advanced members.

Officers are as follows: M. Haber, president; II. Berlin, vicepresident; L. Brodie, secretary; A. Richter, treasurer; J. Smith, business manager.

Communications from other clubs and individuals should be addressed to L. Bročie, secretary, 1382 Boston Road, Brodie, secretary, Bronx, New York.

Electricity and the Modern Automobile Torpedo

MONG the most ingenious weapons of modern warfare is the automobile torpedo, a cigar-shaped shell constructed entirely of steel, with an electromechanical brain and carrying a high-

explosive guncotion charge. This self-projelling demon is shown at Fig. 1 with its clever devices for steering and diving. It measures 22 feet long and 21 inches in diameter, with a weight of one ton. This modern fighting

By Samuel Cohen

roscope herewith shown, is entirely driven by electricity, supplied by a small turbo-dynamo set. The turbine itself is turbo-dynamo set. The turbine itself is operated by compressed air from the air flasks 6. This electrically operated gy-roscope consists of an alternating current induction motor, with its rotor and stator 12, while 13 is a gimbal ring. The gyro-scope wheel acts upon a small crank lever 15, which is connected to the control lever 16, operating the vertical rudders 21.

with a "fixed rudder" or steering gear on same, which shall cause this weapon to ab-solutely maintain its natural course along a straight line, as was previously intended when discharging same.

Therefore when the torpedo shell is deflected from its course, even to a slight degree, by tidal or wave currents, etc, it will be maintained in practically a *dead* straight course by the correcting action of the electrically driven gyroscope.




Fig. 1. Semi-Sectional View of Latest Type Automobile Torpedo.

machine consists of three parts, viz, War Head, carrying 250 pounds of high explosive; the central Flask, charged with compressed air at 2,250 pounds per square inch, and an after-body or Tail, in which the propelling and controlling mechanisms

The propening and controlling mechanisms are enclosed. The "war-head" (1), Fig 1, differs from the "practice-head" and is used only in actual fighting. It is loaded with a charge of guncotton (2) containing 25 per cent. moisture. At


4 is the detonating charge, which is fired by the plunger or striking rod 3. A safety pin is provided at the end of the plunger, as depicted, this being used for safety when loading the torpedo in the firing tube.

The central flask or air reservoir 6 (Fig. 1) is con-nected to the turbine through the superheater 8. This turbine is connected to a reducer gear 9 and then to the propeller shaft 10 which operates the two propellers 22, 22. These are rotated in opposite di-rections. The power developed by the turbine is 110 horsepower and the shaft runs at 1,200 runs at 1,200 R.P.M., enabling the missile to travel at the rate of 35 to 40

the rate of 35 to 40 Photo by Paul knots, with an ex-treme range of 10,000 yards. It is in the "Tail" that the brain of the weapon is installed, and the little electric gyroscope 16, which a few years ago was considered a toy, steers the torpedo to the right or to the left. It is an almost human pilot and steersman, so to speak. The gy-

As is well known, a gyroscope will always attempt to maintain its center of gravity with respect to a certain point or angle. That is to say, if we have a wheel of any type revolving at very high speed in a certain position, with respect to its axis of rotation, then any effort to change the plane of this wheel, in so far as its rotation is concerned, will be found to cause considerable effort necessary in or(C) Experimenter Pub. Co.

The rapidly revolving gyroscope element 12 will, as seen from the foregoing description, tend to rotate from in the same axial plane as at the moment previous to the deviation of the torpedo's true course. Hence the gyroscope will swing about, so as to maintain its original plane of rotation, even though the hull of the torpedo may be pointing several degrees off its true course at the moment due to interfering



Thus, the

water currents, etc.

When the rotating gyroscope element 12 makes this swing about its plane it will carry the gimbal ring 13 with it. On this ring is a trigger release cam which, as the ring 13 moves around, allows the spring-actuated cam rod 14 to slide forward.

gyroscopic principle is brought into play in

order to keep the modern automobile torpedo in a true course. As becomes evident, and especially when the water is very rough, it is practically impossible to dis-charge one of these high-speed torpedoes

der to accomplish this change.


When this cam rod slides forward, as described, it ejects or pushes upward the rud-der control trigger 15. When the torpedo has been thus automatically brought back into its true course it will be seen that the gyroscope will then have its gimbal ring 13 brought back into its normal plane, and in so doing it will, of course, reset the cam rod 14 to its normal position, and so on.

The depth of the torpedo is regulated

TENNESSEE TRI-STATE FAIR TO HAVE RADIO. to the Tri-State

to the Visitors fair at Memphis, Tenn., who want to send their regards to the Kaiser or Kitchener, can step into a wireless office, write out the message, pay a fee of a few dollars a word, and let 'er zip.

This became known recently when Frank Fuller, secretary of the fair association, stated that the Tri-State Wireless Asso-



by a depth-control mechanism 17. It consists of a metallic diaphragm 18, actuating lever 19 and in turn operating the rudders 20. This device is usually "set" for 15 feet below the surface of the water, so that when the tube is fired it will go below this mark, but the diaphragm immediately is actuated by the greater pressure of the water and in turn lowers the rudders 20, which raises the torpedo to its proper level.

A new method of controlling the depth of torpedo tubes has been recently tried which employs electricity. This is kept secret at present and information on the details of this system is unavailable now

The torpedoes are launched from a discharging tube by an impulse charge of compressed air. As soon as the torpedo is launched the trigger 11, at the center of the flask, is released, which disengages the high pressure valve of the reservoir and the turbine, and in turn operates the two propellers. As soon as the torpedo strikes the water it submerges to the proper depth and rushes with a mad pace straight to its target.

One of the latest 21-inch diameter automobile torpedoes of the Bliss-Leavitt type is shown in Fig. 2. This complicated machine costs nearly \$6,000 to build. Uncle Sam is now expending large sums of money in building these weapons, and the Newport naval factory is turning out about 100 of them annually. These fighting sea machines have proven a great suc-cess, as shown in the present European conflict.

NEW FLY CHASING CEILING FAN. The photograph portrays a new fly-chasciation was going to install a service branch at the fair grounds.

An aerial will be erected and apparatus with sufficient power to give the visitors an idea of what a real wireless station is, will be installed.

them in operation. The fans are a special type made up for the purpose, running at 100 revolutions per ininute and with a very slight pitched blade so there is practically no breeze de-veloped by them. The blades have a sweep of 90 inches. The purpose of the fan is simply to throw a moving shadow on the meats, fruits and vegetables to scare the flies away.


These fags have the advantage over an ordinary ceiling fan with a high speed, in that the ordinary fan causes meats to become black and also hastens the decay of fruits and vegetables. while this new design gives very little breeze and does not affect them. Flies are also in evidence where the

MODERN APPLICATIONS OF THE LOUD SPEAKING TELEPHONE. The "loud talker," or more properly the

loud-speaking telephone, is now being extensively employed in places where the ordinary telephone cannot be used, and the illustrations herewith presented depict some novel applications. Fig. 1 portrays a stenographer taking dictation from her employer by means of these loud talkers. The transmitter is placed on the left of the apparatus, as seen, and is utilized in ordinary talking, as for instance, when the stenographer desires repetition of a sentence, etc.

This method of dictating is very efficacious as a time saver, and eliminates the use of a buzzer or bell in calling the stenographer.

Fig 2 illustrates a field-type loud talker employed in high-tension line work, where the linemen need to keep in constant touch with the switchboard operator at the power station. This instrument is constructed en-tirely of an insulating material, so that the high voltage of the line does not enter the instrument in proximity to the person talking. The square-shaped horn leads to the receiver, and the long, round tube in the center is connected to the microphone transmitter. The small handles in front are the two switches operating the calling and talking circuits.





The Shadow, Not the Breeze, Chases the Flies. ing electric ceiling fan recently installed in the Reading Terminal Market, Philadelphia, Pa., and at present there are 42 of

ordinary fan is used. but the shadow effect scares the flies and has completely solved the problem for markethouse people.

Thus a little science added to practise has apparently solved a very troublesome problem.

A miniature hand-style transmitter for general use is shown in Fig. 3. It is of the ordinary carbon-grain type and it measures 6¹/₄ inches long by 2¹/₄ inches and weighs only four ounces. This transmitter can be placed in the regular telephone circuit. A small push-button is placed near the end, as depicted, and is used for calling pur-These instruments have been deposes. veloped by the Stentor Electric Co.

Sayville Once More

An Attack on the Electrical Experimenter

HE two letters reproduced herewith require no comment. The one illustrates the German viewpoint, the other the American. We leave it to our readers to decide which is the correct one.

Dr. K. G. Frank, as is well known, is the present executive head of the Sayville wireless station. On August 17 the Provi-dence Journal laid before the U. S. Neu-trality Board in Washington eight formal charges. One of these charges was that **Dr. K. G. Frank** is the head in the United States of what is known in Berlin as an Information Bureau (secret service).

The letters follow:

ATLANTIC COMMUNICATION CO. (Telefunken System of Wireless Telegraphy)

47-49 West Street,

The Experimenter Publishing Co.,

Attention Mr. II, Gernback, Editor.

Dear Sir :- With regret and surprise I have read your editorial in No. 28 of The Electrical Experimenter on "Sayv lle."

According to my knowledge your paper is the only technical paper which joins some of the daily newspapers in the contemptible attempt to cast suspicion upon Sayville. One would at least expect that your paper would take cogn zance of the fact that not only no single instance of an unneutral act can be proved, but also that there has never been any charge of such act made by any official of the United State: Government.

The standard of the technical and scientific press in this country is, fortunately, so high that I am convinced your paper will remain the only one which distinguishes itself in such manner.

Very truly yours. Signed) Dr. K. G. Frank. (Signed) New York, N. Y., August 17, 1915.

Atlantic Communication Co., New York City. Attention Dr. K. G. Frank.

Dear Sir:-

The writer was indeed surprised to receive your communication of August 17. He is at a loss to understand how you could possibly misconstrue the true meaning of his editorial in view of the fact that at the time it was published Sayville nad already been taken over by the Government. What the editorial meant to convey was that even though the Government had taken over Sayville, it was not at all certain that messages pregnant with unncutral information, yet harmless on their face, could not be sent in spite of all censorship. The imaginary case of the mes-sage from the "Adriatic" was cited as an illustration. Anyone by paying the usual tolls can even now send such a message. The management or the operators at the Sayville station obviously need not necessarily have cognizance that the message is an unneutral one.

That the writer's viewpoint was correct is best shown by the announcement of Secr tary of the Navy Daniels under date of August 18, "that as a result of the demonstration that unneutral messages could be sent through the Sayville station he had issued orders that in all cases where the, Government experts were in doubt about any message presented for sending it should be referred to Washington for judgment."

As to the second paragraph in your letter your attention is directed to page 210, September issue of The Electrical Experimenter. It gives facts with which you are doubtless familiar. These facts disclose ope of the main reasons why Sayville was taken over by our Government.

Your assertion that "The Electrical Ex-perimenter is joining some of the daily newspapers in the contemptible attempt to cast suspicion upon Sayville and, further, that no single instance of a dishonorable act can be proved, but also that there has never been any charge of such act made by any official of the United States Government," is as perverted as it is unfounded, Its tone is also resented by the writer. The Electrical Experimenter certainly never attempted to cast suspicion upon Sayville, but it has shown that the station can, and perhaps has been used to convey unneutral messages, though not necessarily with the knowledge of the management or its operators.

At the same time the writer desires to voice his opinion that there is sufficient circumstantial evidence at hand to lead anyone who wishes to view the matter in its true light to believe that the management of the Sayville station probably had some knowledge of the real purport of the many "irregular" messages sent over the Atlantic by Sayville before the station was finally taken over by the United States Government.

The slur contained in your last paragraph is best met by bringing to your attention the fact that The Electrical Experimenter to-day is considered an authority on wireless matters in this country. As such it is its duty to publish any matter of interest to the wireless world. It will distinguish itself in the future by continuing to do so. It will also continue voicing its opinion especially at times when the welfare of this country is concerned.

Very truly yours,

The Experimenter Publishing Co. (Signed) H. GERNSBACK, Editor. New York, August 30, 1915.

\$2,500.00 Edison Day Contest for Boys and Girls

Edison, the Wizard of Menlo Park, whose name is mentioned with reverence by all for his inventive ability, has always been liked by his fellow investigators. It was his invention of the incandescent lamp 36 years ago that will indirectly cause him to be equally liked by thousands of boys and girls throughout the country.

From the crude little carbon filament lamp that made its initial bow to the world on October 21, 1879, it has rapidly advanced to the modern high efficiency tungsten filament lamp of to-day known universally as the Alazda.

The manufacturers of the modern form of this lamp are planning a unique advertising campaign that will enable numerous children to win, in all, \$2,500,00 worth of valuable prizes.

These lamps are so saving of current and give such satisfying results that not to use them is a loss of money to the store-keepers and the householder; therefore, to introduce this lamp more widely this special campaign was organized. It is understood, of course, that you must live in a town having electric lights, but if you live sufficiently near a city you may enter the contest.

The plan outlined is as follows: You obtain cards from the local agent for Edison Mazda lamps and after signing your name in the proper space thereon you distribute them to persons whom you think can be induced to use the lamps. You get as many cards as you think you can distribute, then go in to "win." Make a list of people and visit them. Learn all you can about the prices and different sizes of lamps, so as to be able to talk intelligently on the subject.

Instruct the people you visit that they are to hand in your card with their order for lamps, so you can see it is necessary to get into action before another boy or girl can get in ahead of you. Don't distribute your cards before the 21st of September, although you can obtain the cards before that date.

Any further details are explained by the Conditions:

1. You must be under 18 years of age. 2. You must live in or near a town having electric light.

3. You must get a number of cards from the local lighting company or agent for Edison Mazda lamps.

4. You must sign your name and addre's to all the cards.

5. You must distribute the cards to users of electric light in homes, stores. factories, etc., from September 21 to October 21, 1915.

The cards will be returned to the 6. I ghting company or Edison agents as or-ders for Edison Mazda lamps at any time between September 21 and October 21, 1915.

7. A watt is a point. For example: A card with your name on is turned in as an order for four 40-watt Edison Mazda

www.americanradiohistorv.com

lamps. This credits you with (4x40) 160 points.

8. After October 21 the lighting company or Edison agent turns in all the cards to the Edison Lamp Works of the General Electric Company, Harrison, N. J.

9. The cards are sorted and the boy or girl whose name appears on cards totaling the greatest number of watts or points gets first prize, the next largest the second prize and so on down.

10. In case of a tie by two or more contestants, each one will receive the prize.

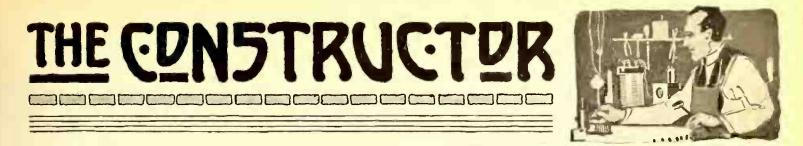
11. The prizes will be distributed by the Edison Lamp Works of the General Electric Company as soon as the cards are counted and the winners determined.

12. No prize will be awarded to any employe of the General Electric Company, lamp agent or lighting company.

You have the plan before you, now mobilize your forces, bring up your artillery, for there's an Indian motorcycle for first prize for the boys, and an Edison diamond disc Phonograph as first prize for the girls. The other prizes for boys run all the way from a row-boat motor to baseballs and gloves, including canoes, watches, boxing gloves, rifles; and girls' prizes include mandolins. wrist watches, electric chafing dish. toasters, desk sets, fountain pens. host of valuable articles, all told, and 2,000 flash-lights are to be given away.

It will require some work, but you will enjoy it as much as the premium you will win.





Construction of an Inductive Tuner.

N the design of this timer are incorporated all the advantages of the larger, more awkward designs, in a compact enclosed form, having a centralized control for the sharpest tuning by simple ad-justments. With the regulation size an-

By Milton B. Sleeper

sized. Get one 7¹/₂x39/16x4 inches and one 7¹/₂x3¹/₄x3¹/₂ inches. First cut them 3¼ inches long with a hacksaw, then finish the tubes to the proper length with sandpaper on a large block. As the larger coil is too small inside, it must be worked out

with sand paper or a coarse file to the required diameter. Keep the walls uniform in thickness. Onesixteenth of an inch must be taken from the outside diameter of the smaller core. This is to allow room enough for them to slide. After the cores are brought to size, rub them smooth with fine sand paper. Do not shellac or in any way moisten or heat the tubes, as this causes them to expand. After two or three weeks they shrink again, and if the coils are wound the wire loosens. One-half pound of No. 24 double

silk-covered wire is required for the primary.

Primary winding.—Begin at the left-hand end to wind. To start the winding, make two small holes one-sixteenth of an inch from the end of the tube. Put the This keeps the wire tight without rubbing the insulation. Hold the coil in your lap, facing away from the spool of wire. Turn the coil with one hand and guide the wire with the other. Do not turn the wire around the core, as this makes kinks. The taps are made in the following

order: beginning of winding, end of first order: beginning of what g, end of third, 7, 9, 12, 16, 20, 24, 28, 32, 36, 40, 44, 48, 52, 56, 60, 64, 68, 72, 76, 80, 84, 88, 92, 96, 100, 104, 108, 112, 116, 120. (1) Fig. 6 shows the method of making taps. The taps should be made in a straight line down the coil; however, the first ones should be staggered a little, so the bare wires will not come in contact with each other. Re careful in scraping the insulation where the taps are twisted (see Fig. 6) not to cut the wire. By scraping the wire in this way losses from taps are minimized. Leave a good 6 inches for connections to the switch. It is well to run a little sealing wax over the wire where the taps are made. When the winding is complete fasten the end through two holes as be-fore, leaving enough for connection. Next, cut up four strips of thin cloth, 4 inches by ½ inch. and soak them in fairly thick shellac. Then lay them lengthwise on the winding, 90 degrees apart. Cut off the ends of the cloth even with the ends of the tube; do not turn them under. This

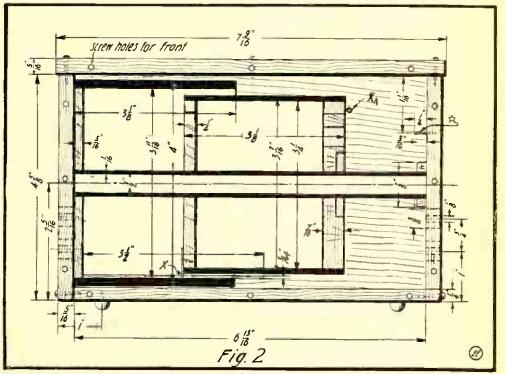


Fig. 2. Sidewise Sectional View of Coupler, Showing Primary and Secondary Coils. end of the wire from the outside into one hole and bring it out the other, leaving the loose end 6 inches long for connection. It is best to run the wire over a series of spools on spikes pounded into a flat board

will keep the wire tight without shellacking it all over. Inside the core at the hottom, 90 degrees from the line of taps, glue the two guides 1/16 of an inch apart (Figs. 2 and 3, which will keep the secondary

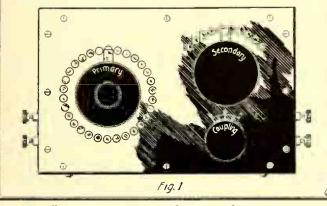


Fig. 1. Front View of Completed Coupler.

tenna it will bring in signals over 1,200 meters; the largest range any tuner can have without being affected by dead-end losses. Fig. 1 shows the unique tuning control. On the large 30-point switch every fourth turn of the primary is tapped, while with the compensator handle, in the middle of the other, three turns can be added, one at a time. This gives the sharpest tuning possible in the simplest way. Taps from the secondary, 10 in number, are brought to the right hand switch. The coupling, while sliding, is adjusted by rotating the handle 65 degrees, giving to this type the advantage of the variometer. Although it has ample variation of coupling, it is a very compact instrument. To keep the coils from being affected by the atmosfrom dust it is enclosed, except for the controls. These are closely grouped on the front of the case. Tuning can be done many times quicker, with less effort than is required with the ordinary type, where the primary switch or slider is at one end, the secondary switch at the other, while a movement of 5 or 6 inches is required to vary the coupling.

At the conclusion of the article is an entire list of parts, with their size, number, material, etc. Using this list, all the rough actual work is done. Then do not put any pieces together until they are all completed. Follow the drawings closely, otherwise the pieces will not fit.

Coils.

Cores.-These are shown sectionally in Fig. 2. While ordinary mailing tubes can be used for the cores by changing the diameter of the inside pieces, it is not at all advisable; the drawings are for tubes made by Beetle & Maclean. As they are not made just the right size, they must be purchased over-

from turning. Be careful they are perfectly parallel with the axis of the core. Secondary .-- One-fourth pound of No.

STA

Fig. 3

tails.

Fig. 3. Assembly of Primary and Secondary Coils in Cabinet.

26 double silk-covered wire is required for

the secondary coil. The taps (see (2) Fig.

6) are made differently. Instead of com-

ing from the outside, they must come from

the inside of the core. Beginning 1/16 of an inch from the end of the secondary

core, mark off 3/10 of an inch 10 times.

At these points make holes just large

TOD 10 10

006 19

Fig. 6.

this winding also.

enough to slip the wire.

turns of wire between these holes.

Fig. 6

holes are made right and the wire is tightly

wound this will be just the right distance. These taps must be at least 10 inches long.

Put thin strips of cloth with shellac on

Cabinet Details.

"Tap" Lead Details

There are 14

If the

nsulation

scraped

other parts fit in it properly. Put the bushings in from the outside; then it will not matter if the wood is chipped in forc-

ing the bushings into the holes. The staple X in Fig. 2 is 114 inches long. Drive it into the end-piece before the case is as-sembled. An excellent finish can be made with a dark mahogany stain. When it is perfectly dry apply three coats of thin white shellac and rub it down with finest sandpaper covered with linseed oil. This gives a duil, durable polish. The rubber feet on the bottom prevent the case from scratching the table and keep the case up to allow for the overhang of the front.

Primary Switch.

The parts of this switch must be turned out exactly. Fig. 4 gives the de-(1) shows the underside of the

(2) is a section through the handle; switch; (3) is the back side of the switch, The large

showing the compensator. switch contact is made of three thicknesses of No. 30 spring This gives a better conbrass tact than can be had with a single piece. It is fastened to the plate by a screw threaded into the handle. The plate is held to the center piece (D) by a little drop of solder. Connection is made by soldering a strip of copper to the spring (A) under the centerpiece. In this way connection is made to the switch-points through the switch contact, plate, centerpiece and spring. The handle must fit tightly over the end of (D) to keep it from slipping. The insulating from slipping. The insulating tube (C) is forced into (D), but the compensator rod (B) must turn easily in the tube.

The four switch-points for the compensator are made of round-head 8-32 screws, their heads turned down 3/16 inch in diameter and 1/16 inch thick, then lugs for the taps are fastened under the heads of the screws. To keep the compensator switch contact from turning off

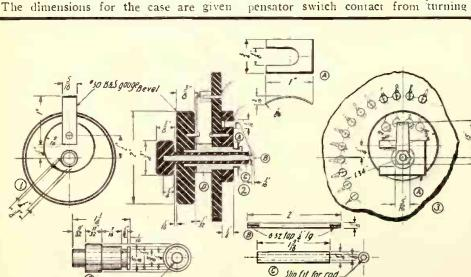


Fig. 4. Parts Making Up "Primary" Switch of Coupler.

Fig. 4

in Figs. 2 and 3 and in the list of parts. Each piece must be perfectly accurate or the case will not look well nor will the

Tight fit for

the points it is necessary to put in a stop-ping pin at each side. The spring (A) ping pin at each side. The spring (A) must be strong to hold the switch together.

www.americanradiohistorv.co

(EE)

The nuts which hold the compensator contact must not be screwed too far down or the compensator handle will bind. Get all the switches fastened to the front and in working order before fastening any taps.

Secondary Switch. Fig. 5 gives the dimensions of this switch. This contact is also made with three thick-nesses of brass strip. The connection is made by a copper strip soldered to the spring on the back side. Although it is rot necessary, it is best to knurl and bevel the edges of the handles as Fig. 3 shows. (To be concluded.)

TREATMENT FOR SULPHATED STORAGE BATTERY PLATES.

A great many experimenters have storage battery plates on their hands from time to time which have become badly sulphated as indicated by a tenacious white coating, which gathers on the surface of the plates. Of course this renders them practically inactive so far as the regular function of the storage battery is concerned.

A method not generally known is described below for the treatment of such sulphated plates, but great care should be exercised in using this method in the thorough washing of the plates after the bath below mentioned has been utilized.

Before replacing the plates in the bat-

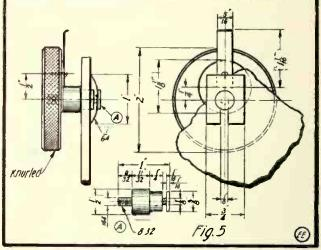


Fig. 5. Details of Secondary Switch.

tery they should be washed 12 to 15 times in different changes of water or placed for a considerable period under a running water spigot, or otherwise any remaining ammonium acetate in the plates would cause them to disintegrate when the battery was again put in service.

This special sulphation treatment "bath" is made up of about one-half pound of ammonium acetate, dissolved in one quart of water and put in an earthenware jar. The lead storage battery plates requiring treatment are immersed in this solution for about one-half hour, and they should be kept hot during this period by a gentle flame placed under the jar. The plates flame placed under the jar. The plates will now become freed from the sulphate coating, and they are then afterward removed from the jar and very thoroughly washed as previously explained. The ammonium acetate can be purchased at any drug store or chemists' supply house and is fairly cheap. A larger bath solution may be made up, of course, following the above proportions.

HOW TO CLEAN BRASS.

Brass instruments or parts thereof that have become tarnished from exposure to air may be cleaned in the following manner: Boil for a few minutes in a solution of one ounce of alum to every part of water. Then polish with any kind of brass polish, or even a dry cloth will do. This will remove tarnish from all crevices where other means have failed. S. C. V.

THE ELECTRICAL EXPERIMENTER

ELECTRIC IGNITION SCHEME FOR GAS RANGES.

The electrical experimenter may put some of his ideas to a good purpose in rigging up an electric ignition system on the kitchen gas range. Two methods are sug-

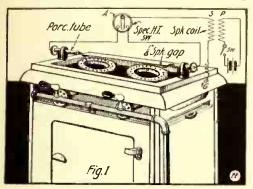


Fig. I. "Jump" Spark Applied to Gas Range.

gested in the drawings herewith, at Figs. 1, 2 and 3.

At Fig. 1 is indicated the connections for utilizing a small jump spark coil of about ½-inch rating, together with battery and primary switch, and also the specially insulated secondary switch. The secondary wiring for the jump spark circuit to the burners should be made with high tension or automobile engine cable. Ordinary wire may be used, as sketch shows, by leading this wire through porcelain tubes suitably secured to the top of the stove. Two or more burners may be provided with spark circuits by using two or more switch points on the high-tension switch A. This switch should have good spacing between the points and the blade on same should be about 4 inches long. It should be provided with a hard rubber stem and handle, so that the hand will be several inches away when manipulating same.

As evidenced from diagram, Fig. 1, both the primary and secondary switches have to be manipulated when the gas is turned on in the burner. The spark jumps from the wire (at the end of the porcelain tube), which is placed over one of the small holes in the burner, to the burner itself. One side of the secondary winding of the coil is grounded, at G, to the stove frame. It is very easy to rig up an automatic

It is very easy to rig up an automatic primary switching stunt for this outfit using a jump spark coil, as shown at Fig. 3 in detail. The one primary wire is joined to the iron frame of the stove and the other primary wire connects to an insulated copper or brass wipe spring, as observed. A metal pin, such as a machine screw. tapped into the knob of the gas valve han-

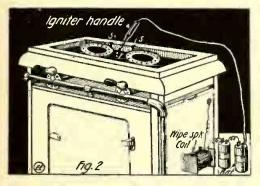


Fig. z. "Wipe" Spark Applied to Kitchen Gas Range.

dle makes contact through the first part of its swing with the wipe spring. Thus the primary circuit is closed while the gas valve is being first turned open and the secondary spark from the coil jumps at the burner, igniting the gas. As the valve handle is opened further it breaks contact with the wipe spring and the spark is cut off. The secondary H. T. switch still has to be used for the different burners.

At Fig. 2 is shown a common system used in shops and readily adaptable, of course, to the kitchen gas range, whereby a common "inductance" or "kick" coil is utilized in series with a battery. The spark produced in this way is a "wipe" spark, as it is commonly termed. To create the spark a metal-tipped handle T is used to make and break the circuit against a sparking wire or point over one of the holes in the gas burner, as at S S. This wire S may be a piece of steel or German silver stock.

In operation the gas is turned on and directly after it, the igniter handle T is passed across the spark point S, thereby producing a "wipe" spark, which ignites the gas. A battery of four dry cells is usually sufficient and ordinary bell wire may be used in hooking up the circuits between the battery, stove and coil. Inductance spark coils may be purchased

Inductance spark coils may be purchased cheaply at any electrical supply store and are commonly known as "gas lighting coils." It also may be made up from an iron wire core about 9 inches long by 1 inch in diameter. This core is provided

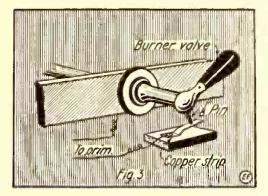


Fig. 3. Detail of Automatic Gas Stove Igniter Attachment.

with two wooden discs at the ends about $2\frac{1}{2}$ inches in diameter and the core is covered with several layers of heavy paper. Over this is wound 8 to 10 layers of No. 14 cotton-covered or enameled copper magnet wire. This coil will serve for all kinds of gas ignition, utilizing the "wipe" spark principle. Contributed by

JOHN GALLAGHER.

ELECTRIC LIGHT FROM HIGH TENSION MAGNETOS.

With the advent of magnetos for the purposes of ignition in internal combustion engines, the thoughts of motorcycle and automobile manufactures turned to the possibility of introducing in a satisfactory manner, some means whereby the electric current generated by the magneto, could be ntilized for illumination, as well as for ignition.

Accordingly, various devices to effect this happy combination have been given birth, and one of them because of its simplicity of construction and operation, is worthy of consideration.

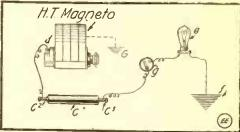
The device is of recent invention and is the subject of an English patent. The principle the inventors have worked upon is that of transforming the voltage at the primary terminals of the magneto down to that of the lamp to be used. The invention accordingly consists of a resistance in the form of an iron core choking coil, c together with an incandescent electric lamp e (preferably of the metallic filament type) connected between the primary winding d of the magneto and the

www.americanradiohistory.com

particular means employed to earth one end of this winding, say at f. A convenient arrangement is shown in

the accompanying drawing illustrating a diagrammatic view of the complete apparatus, including a *Bosch* high-tension magneto.

The one terminal c² of the coil is con-



Electric Light From High Tension Magnetos.

nected to the terminal d, which is in connection with the primary winding of the magneto, and is provided for use in conjunction with a switch g, whereby the ignition may be cut out by earthing the primary current and preventing an effective portion of it passing through the contact breaker. The other terminal c^* is connected to one of the terminals of the lamp; the other terminal of which is "earthed" at f. A switch g may be inserted in the circuit at any convenient place between the coil c and earth, whereby the lamp may be put into and out of action.

The inventors have subjected this device to a test with a one and two-cylinder motor-cycle engine, employing a Bosch magneto for ignition purposes, using a metallic filament lamp of 3.5 volts. Their experiments have shown that excellent results can be obtained from an iron core having a length of about 4 to 5 inches and a diameter of 5/16 inches, wound with approximately 517 turns of double cottoncovered copper wire No. 24 and efficiently insulated between the windings. The apparatus may be applied to other suitable magnetos in a substantially similar manner.

A POWERFUL ELECTRO-MAGNET FOR BATTERIES.

A great many electrical experimenters

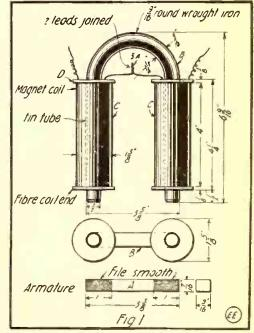


Fig. 1. Parts of Powerful Battery Magnet.

often wish to have a good strong electromagnet suitable for excitation on a few

battery cells, such as dry cells, for instance. The following describes the detailed con-struction of such a magnet. This data is struction of such a magnet. This data is from an instrument that has actually been built and, when operated on 10 ordinary dry cells, such as the "Columbia," it developed a lifting power of 50 pounds, the voltage being 15 and the current in amperes 0.95. This lifting effort was attained by tying the load to the center of the iron armature A.

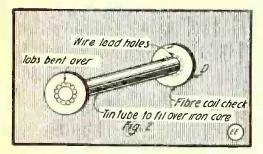
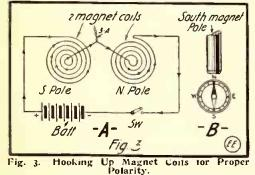


Fig. 2. Making Magnet Coil Spools.

To begin with, a piece of wrought iron bar should be obtained at the hardware store or from a blacksmith, and it should have a diameter of 9-16 inch. Its length should be sufficient to allow of bending to the dimensions shown in the sketch Fig. 1 at B. Another short piece of square wrought iron bar, A. Fig. 1. is required also to form the armature. One side of the armature bar, that which is to be in contact with the pole faces of the magnet, must be filed off smooth and flat for about 1 inch at both ends to insure a good magnetic circuit between these two parts of the iron circuit.

After the piece of 9-16 inch round iron bar has been bent to a "U" shape, as indicated in Fig. 1, the two pole contact faces must be filed up smooth and flat with respect to each other. Also to increase the magnetic density at the pole faces, and thereby gaining a greater pull, these pole face areas are reduced as shown, so that they have but $\frac{1}{2}$ inch diameter. This can be accomplished very easily with a file.

The magnetizing coils are wound on two tin spools or bobbins, made after the fashof these spools are made after the fash-board or fiber. The tin tubes should be about 4½ inches long and fit nicely over the iron core legs. After making the tubes, which can be held together by a little solder, the end cheeks are placed on them and the ends of the tubes (previously cut all way around for about 3% inch deep are bent upward to hold the cheeks on. One check on each bobbin should have two 1-16



inch holes drilled through them—one near the tube and the other close to the outer edge. These are to lead the coil or wire edge. terminals through.

When the two bobbins have been finished thus far they are insulated over the metal portions by wrapping two layers of ordinary notepaper around them. This paper must fit snugly up against the end cheeks to prevent the coil wires from touching the

HOW TO BUILD AN ELECTRIC FURNACE FOR LABORA-TORY USE.

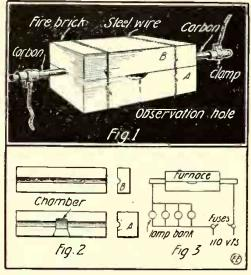
Following is a description of an inexpensive, but practical, experimental electric furnace.

The materials necessary are two fire bricks (such as those used in building fireproof structures), two carbon rods, and two pieces of No. 10 gauge steel wire, about 25 inches long, to be used in holding the fire bricks together.

Grind or file a groove in A and B, as shown in Fig. 2, so that when the bricks are placed in position the carbon rods to be inserted will slide easily back and forth.

On one brick, used for the base of the furnace, chisel a groove in the middle, two inches in diameter, so that it forms a semi-circle (see Fig. 1). This hole will be used in making observations of the reactions that take place and for the insertion and extraction of materials to be melted, which are placed in the grooved chamber between the ends of the carbon rods.

This simple furnace when properly as-sembled and connected to 110-volt lighting current, as illustrated in Fig. 3, will develop such an intense heat that some of the following refractory substances can be made: Calcium carbide (used for gener-



Simple Electric Furnace.

ating acetylene gas), carborundum and artificial gems. The current can be conartificial gems. trolled by a lamp bank made up of a number of 110-volt lamps (D. C. is best employed), as indicated in diagram. A water rheostat can also be used for the current regulation. Contributed by

ALFRED GWYNNE.

metallic part of the bobbins, as this would be liable to cause a "ground."

The bobbins are each wound with 14 layers of No. 22 B. & S. single cottoncovered copper magnet wire (this requires about 2¼ pounds of wire). These layers are to be placed on evenly, and not wound on any old way, as fewer turns are ob-tained on the coils in this way. 'fhe starttained on the coils in this way. 'fhe start-ing terminal of the coil is led through the inner hole in the end cheek, while the finishing terminal is brought out through the outer cheek hole previously made for it. The two magnet coils are joined in series at 3A in diagram. In assembling the complete electro-magnet the relative magnetic polarity of the two poles must be observed, and reference to Fig. 3 will make this quite clear.

The poles of a magnet are termed north and south, depending upon whether or not they attract the N. or S. pole of a magnetic needle, such as in the small compass shown in Fig. 3 at B. By looking at the diagram

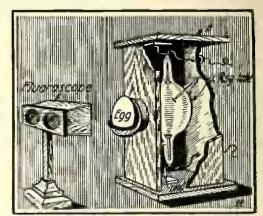
www.americanradiohistorv.com

INSPECTING EGGS WITH X-RAYS.

Eggs are now being examined by X-rays, and this new method is said to be a very good one.

October, 1915

A special darkened room is installed in the quarters where the eggs arrive and the apparatus consists of a closed lantern con-taining an X-ray tube. In the front of the



X-Rays Used to Test Eggs.

lantern is a small opening about the size of an egg, so that the rays can pass through The rays throw a shadow of the the egg. egg upon a fluoroscope screen placed in front. Fresh eggs are seen to be quite clear, but any defects are shown up as spots appearing on the screen. Such eggs are put in the second class, but if the spots are too large they are rejected. It is well to have a sheet lead front in the box A to screen off the rays not necessary in inspecting the egg.

UNIQUE COUPLER SWITCH.

The multi-point switch, shown in sketch herewith, provides a large number of switch points in a small space. This is accomplished by arranging a sliding contact shoe of thin copper or brass, as perceived, and as the switch arm is rotated this movable or sliding contact shoe gradually works outward from the center of the switch, at the same time making contact with each successive switch point, as will be apparent.

A fiber stop may be mounted, as shown, so as to prevent the switch shoe from moving past the final contact points either way. These stops are made level with the tops of the switch points, of course, so that the lever can pass by them, but so as the shoe cannot.




Unique Switch Enables Use of Many Contacts in Small Space.

Contributed by

E. L. H.

Fig. 3 A, it is perceived that the current must travel around the two magnetizing coils in opposite directions to give resultant (Continued on page 302.)



Tufts' College Professor Devises New Wireless Control Scheme

A NEW scheme for controlling various kinds of mechanical apparatus by means of wireless waves properly developed and propagated from an antenna has been devised by Prof. B. K. Shepard, of Tufts College. Our illustrations show Prof Shepard's apparatus as used in demonstrating his new system of radio control. It is said to be different from that involved in the well-known "Hammond" apparatus of this character, and also this new arrangement does not make use of any ground or "earth" connection, as is usual with practically all other systems of this type.

The first illustration shows the inventor holding his transmitting apparatus, which is quite light, as will be evident. This employs a spark similar to other radio systems and the waves are sent out from the vertical metallic antenna rod and the etheric waves set up are intercepted by the vertical antenna of the receiving set, mounted on a table. By means of this apparatus it is possible

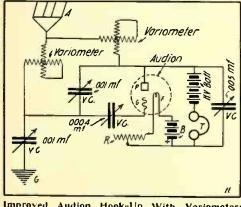
By means of this apparatus it is possible to ring bells, start and stop motors, operate semaphore arms, light lamps, steer a miniature auto, navigate a 7-foot model boat, fire a cannon, etc. Prof. Shepard is now at work on a wire-

Prof. Shepard is now at work on a wireless submarine boat destroyer. This apparatus, as so far developed, employs no ground connection, as previously mentioned, and in case a torpedo fitted with this device misses its mark, it can be steered back to the sender, in virtue of the wireless wave control involved in its operation.

The second illustration shows Prof. Shepard operating a miniature automobile, and the little girl in same is his young daughter, Miss Leonora Shepard.

A NEW AUDION RECEIVING CIRCUIT.

Herewith is illustrated a new receiving circuit employing two variometers and four variable condensers in connection with an audion detector. With these condensers, having maximum capacity, it was found that best efficiency can be realized. Each variometer, as well as condenser, is independently tuned and a regular audion hookup is utilized, as perceived, with the ex-



Improved Audion Hook-Up With Variometers for Sharp Tuning.

ception that across the phones and highvoltage battery a variable, high capacity condenser is shunted. Very sharp tuning is readily accomplished with this new circuit and static is practically eliminated.

SAYVILLE WIRELESS STATION COMPLETED. The Sayville wireless station, recently



HAMPTON, IA., GETS RADIO TIME.

Hampton will soon be one of the few small cities in Iowa to receive correct time signals by wireless direct from Springfield. Ill., and Arlington, Va. C. H. Haney has had an aerial wire installed extending from the top of the standpipe to the tower of the court house and thence to the roof of the Rule block, and wires will lead from there to an instrument in his store, enabling him to get the time by wireless direct. For the present he will be able to receive messages only, but later an apparatus may be installed enabling him to send out signals also.

The November issue will eclipse even the present one. Don't miss it.

www.americanradiohistorv.com

Photo (C) International News Service.

taken over by the United States Government from the Atlantic Communication Co., is now completed and is one of the largest stations in the world. The fourth of the new reinforced towers has just been tinished. This makes a total of 11 towers. The new powerful 100 K.W. transmitter

makes direct communication with Germany easy, regular and intelligible.

WIRELESS STATION IN CAMP. A wire'ess station has been set up by David Meirowitz at S. Melnik's cottage on Orlando avenue, at Pontoosuc Lake. The aerial has only one wire 200 feet long. After some experimenting very good results have been obtained.

A UNIQUE CHEMICAL RADIO AMPLIFIER.


At last an amplifier for the radio amatcur, which will boost incoming wireless messages fifteen hundred times their original audibility in scrength of signals, has been devised.

This new amplifier consists of a special chemical placed between two electrodes which arrangement changes the resistance by virtue of a diaphragm attracted to an

Receiving Wireless Messages With Odd Aerials

THE composite illustration shown on the opposite page indicates a num-ber of odd aerials, which may be

used more or less successfully under certain conditions for the reception of wire-less messages, especially in large cities. The action of these freak aerials is based, of course. upon the fact that they are of metal, and that also they have a distinct



electro-magnet. This will be more clearly understood by referring to a cross-section view of this instrument, which is depicted in Fig. 1. It consists of a permanent magnet A, supporting a metallic case N, having a threaded screw cap M. The case contains the amplification parts, comprising the electro-magnet B, which has a small iron core E connected to a very fine steel dia-phragm D, carrying a cup F upon its phragm D, carrying a cup F upon its surface. Another cup G is placed on the opposite side and within it, the (secret formula) chemical is placed at I. A tube H is provided so that the material is re-tained within the cups. The cup G is con-nected to a threaded rod J and lever K, supported by a rubber standard L on the steel magnet A. The diaphragm D is gold-plated in order that the chemical will not plated in order that the chemical will not affect the steel. The electro-magnet B is connected by means of the wires O, while diaphragm D is joined to wire P. Rod J connects to terminal Q The complete am-plifier is shown in Fig. 2 The knob at the front is used to regulate the cup G

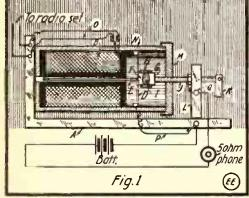


Fig. I. Diagrammatic View of New Chemical Amplifier.

(Fig. 1) and is used in place of lever K. This is done in order to regulate the pressure on the chemical mixture between the cup electrodes. The action of this amplifier is somewhat

microphonic, and as the diaphragm is caused to vibrate by the incoming signals it varies the distance between the elec-

electrical capacity and inductance, the same as any regular antennae, used especially for the purpose.

The first scheme, shown in Fig. 1, has recently been tried out by a radio experimenter quite successfully, and involves the use of the metal frame and strings of a Piano for receiving wireless messages. It may be said that in most of these cases a Ground connection is invariably used, the same as with a regular wireless, and the ground wire may be connected to a gas, water or steam pipe in the building. Fail-ing this, an artificial ground may be provided by driving a piece of pipe several feet into damp earth. Also, the ground wire may connect to a metal plate immersed in a brook, etc.

Of late there has been a great deal heard regarding the use of Spiral Aerials where space is at a premium, and Fig. 2 shows such a structure. These are said to work over quite long distances indeed, and a great many turns of copper wire are thus provided, which give the entire aerial considerable inductance value, as will be appreciated. The turns of wire can be quite

trodes, consequently varying the resistance of the chemical and thus also the phone circuit. A 5 ohm 'phone is used in connection with this apparatus, so it is perceived that a large current is used in this secondary circuit. A horn is usually fitted to the receiver so that messages can be readily heard around the room without using a pair of head phones. If two or more of these units are used in tandem signals can be boosted to such an audibility that one cannot stay in the room on account of the terrific loudness of the signals. These am-plifiers are also used in long distance telephone work and also for detective work on account of the remarkable sensitiveness.

L. Bishop, the inventor of this wonder-ful instrument, has spent four long years experimenting on different types of ampli-fiers and has found after more than a thousand different experiments that the chemical amplifier of this type gives the best results. Fig. 2 depicts the interior of the amplifier, while Fig. 3 illustrates the complete apparatus in cabinet.

www.americanradiohistorv.com

close, even 1/2 inch apart, the diameter of the turns being 11/2 to 2 feet or even more. Iron Fire Escapes on buildings have been

used successfully in picking up wireless signals, especially in cities, as seen in Fig. 3. Another freak aerial, which generally works quite well unless the leader pipes are grounded through iron water pipe con-ductors, is that shown at Fig. 4, making use of a Tim React on a house use of a Tin Roof on a house.

A scheme described in detail in the March, 1914, issue of this magazine is indicated at Fig. 5, for the reception of wireless messages, and which employs a Cardboard Tube wound closely with a layer of fine insulated magnet wire. This method was tried out by a French engineer, P. Dosne, with considerable success in receiving wireless time signals as sent out by the Eiffel Tower Station at Paris, France. In this case the 'phones are shunted across the detector and the detector in turn is joined in series with a fixed or variable condenser and the inductance coil afore-mentioned. In this case no ground what-soever is used. The coil is about 20 inches long; its diameter is 2 inches.

At Fig. 6 is depicted a method which was tried out by Major G. O. Squier, of the U. S. Signal Corps, some years ago quite successfully for short range work. As observed, two large *Iron Nails* are driven into a *Tree* of fair height; one nail is driven in the truth of the true work the is driven in the trunk of the tree near the ground, while the second nail is driven in the trunk just below the foliage. A tuning coil may be used in series with the phone and detector, as the diagram shows, although the coil is not absolutely neces-

Some experimenters have had quite good success utilizing Wire Fences as antennae. A gentleman located on Long Island and at a considerable distance from the Sayville radio station succeeded in picking up the signals from that station very nicely indeed.

At Fig. 8 is shown an idea which is often adaptable to some experimenters' sur-roundings, and this considers the use of the steel Elevator Hoisting Cable as an antenna. A peculiar feature about this scheme is that as the elevator goes up the wave length becomes less and thus, if the elevator is doing service pretty regularly elevator is doing service pretty regularly, there is provided an automatic tuning system for the lucky experimenter making use of this make-shift aerial. If he should happen to use this scheme in such a build-ing as the 60-story Woolworth skyscraper in New York City he would have indeed quite a range of wave lengths automatically tuned in and out several times a minute!

A scheme which has been tried out by H Gernsback some years ago with con-siderable success in New York City considerable success in New York City con-sisted of pasting or temporarily pinning *Tin-foil Strips* on the wall of the room, as Fig. 9 portrays. Needless to say, all of the foil strips are overlapped or pinned together so as to make the whole act as a single capacity area. In these experiments single capacity area. In these experiments he used some 50 square feet of tin-foil.


Another substitute for the regular antennae is a metal ceiling, as pictured in Fig. 10. The scheme at Fig. 11 utilizes a Metal Bed, such as a brass or iron structure, for

an antenna.

Even Umbrellas with their metal ribs will serve for the reception of wireless signals, as Fig. 12 indicates.

In all the diagrams here outlined a 1,000-ohm 'phone is preferably used, or better yet, a pair of them, together with a sensitive mineral detector using galena or silicon, which requires no battery.


It goes without saying that where these (Continued on page 296.)



Full Explanatory Text on Opposite Page.

Telemechanics or Control by Radio Waves

The science of controlling distant machines or devices, such as boats, airships, or torpedoes, has been brought into the public eye very prominently in the past few years by the successful researches of John Hays Ham-



mond. Jr., and several European scientists. The possibilities and usefulness of "telemechanics," as this branch of wireless science is termed, is of great importance in time of war. How do we know that some of the war vessels reported as blown up in the present war by mines were not blasted into eternity by a sharp-nose torpedo guided by invisible etheric waves?

Some six years ago the French tried out a successful wireless

a successful wireless torpedo controlled from shore by a radio sending station. A view of one of these demons of war gliding swiftly through the waters of the River Seine is shown in the photograph, Fig. 1. This particular torpedo carries a ntenna structures above the water, as perceived, and was per fected by M. Gabet.

A most interesting phase of this subject is how can it be done without the etheric waves from various radiotelegraphic stations interfering with it, causing it to become erratic in its behavior or changing its course? It may be said that some of the finer developments of the art of telemechanics are.

pretty well locked up in laboratory note books as yet, but, however, a few methods of interest to those interested in such work are cited here.

In the diagram, Fig. 2, is outlined the plan for rigging up a small model boat with propelling motors, batteries, wireless control devices, aerial, etc. The boat may be made of tin or galvanized sheet iron, soldering all the joints. Details are not mentioned on the design of the boat, as most readers would probably prefer to make or use a stock form procurable cheaply from most toy stores.

Let us now take up the scheme of radio wave control applicable to such an experimental mode!. One of the simplest means, theoretically (and also practically if the proper apparatus is used), such as a quenched spark transmitter. etc., is shown in the diagram. Fig. 3. The

in the diagram, Fig. 3. The basis of this whole s c h e m e now under discussion is the accurate transmission and reception of sharply tuned waves h a v in g different lengths or vibration periods.

The arrangement is not complicated, although it may appear so at first sight. At the sending station an aerial At is connected to a variable tuning coil B. It is supposed that several wave lengths or tunes are obtainable in this way, each wave being several hundred meters, if necessary, different in value from the next nearest wave. For instance, suppose the six steps shown vary from each other by a difference of 200 meters 1f the switch

difference of 200 meters. If the switch' lever B on step 6 gave a wave length of 400 meters, then step 5 would give 600 meters, etc. As the wave is changed in the aerial circuit A-B-G the closed oscillating circuit C-Q-D is simultaneously varied in proportion so that both open and closed oscillating circuits are in syntony or tune.

If a good quenched spark transmitter is employed the tuning will be very sharp, as we well know. The transmitter may be a coherer C₁, C₂, C₃ and C₄. Each coherer actuates its own relay R₁, R₂, etc. The relays in turn control their respective local circuits through batteries B, B₂, motor A₂, motor B, etc. All batteries can be of the flashlight type.

Every coherer circuit is properly attuned to the various emitted wave lengths by means of tuning coils L_1 , L_2 , L_3 , etc. These inductances may be shunted by variable




Fig. 2. Miniature Boat With Radio Control Set on Same.

condensers to more sharply tune the circuits. Also the coils are best made adjustable. A common antenna A serves all the resonant circuits, as well as a common ground G, which can be the metallic hull of the boat.

To simplify matters permanent magnet field motors are utilized at A_2 and B, which motors, if on a boat, may control, say, the rudder and propeller. To cut off the motor current from A_2 or B two extra tuned

circuits with coherers and relays are necessary, but a r e n o t shown for the sake of clearness. As the various waves of differing lengths are sent out from the transmitter the corresponding coherer and relay circuits respond actuating their respective motor circuits.

Two sets of batteries are used to control one motor of the type mentioned, and by passing the battery current into the motors in opposite directions alternately by the relays R_1 and R_2 , for example, the motor is caused to rotate right or left handed, as the case may be.

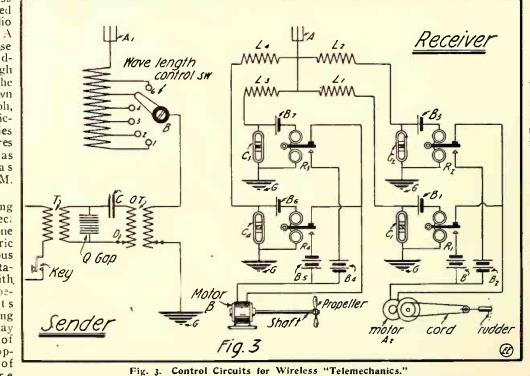
This is only one idea for radio control and many others have been worked out. One of the sim-

spark coil, but preferably a small transformer working on 120 or more cycles frequency A.C. A Clapp-Eastham "hy-tone" set will create sharp tuning facilities on 60 cycles.

So much for the emitting of the successive tunes or waves. At the receiving station on the model boat or other device several attuned circuits are provided. Each properly tuned receiving circuit contains a

www.americanradiohistory.com

plest, but disadvantageous in that prompt selective control is not possible can be had by utilizing the old step-by-step relay with a ratchet wheel and pawl. A solenoid or plunger type electro-magnet acts on a pawl tooth, as seen in Fig. 4, serving to pull the drum and switch lever S around step by step over the various circuit contact buttons, 1-2-3, etc. The contacts are usually arranged in a circle.



able with the apparatus in use. Of course

good design is necessary, but the object of these paragraphs is to point out the best methods of utilizing instruments that are

For instance, take the amateur who pos-

sesses an X-Ray coil. It gives a long thin

spark, ideal for the purpose for which it was designed, but in the average set its efficiency is very low, due to the fact that most articles describing the use of coils

for radio telegraphy take it for granted

that the proper coil is employed, and deal with the standard apparatus in connection

A coil of this description when con-

nected, as shown in the usual hook-ups, gives a long wave or else a highly Jamped wave. The first is the result of the enor-mous amount of capacity used to shorten

up the spark gap. A short gap is neces-

sary if the decrement is to be kept low, as

the spark gap is a form of resistance which

affects the decrement. On the other hand,

CODDER Strip

Compact Arrangement of Wireless Sending Set on Shelf.

really unfitted for radio work.

E

with it.

125 × 120

Fig. 2=A.

Efficiency in the Amateur Radio Station By Thomas W. Benson

A very unique scheme said to be prac-tical is illustrated in the diagram, Fig. 5. Here the selenium cell is brought into play, which, as is well known, changes its electrical resistance in direct proportion to the strength or amount of light thrown on it. In this manner a relay is operated with a selenum cell and battery in series. If the relay be adjusted so it does not close its local circuit with the selenium cell in the

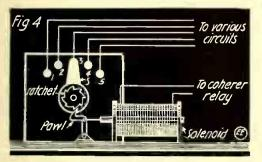


Fig. 4. "Step by Step" Radio Control Relay.

dark, then, when the cell is exposed to light, its resistance falls from 1/4 to 1/6 or more of i.s dark resistance, and the relay deriving more current from the battery will close.

The complete theory of Fig. 5, however, goes further than this and takes into consideration the latest discoveries in the art, which made known the fact that under certain physical conditions selenium will perform its function best as above explained when a certain colored light, corresponding to a definite etheric vibration fre-quency, is projected against it. With this in mind, a working arrangement possible is hypothecated at Fig. 5, where a powerful searchlight A is caused to project various colored beams of light on to the parabolic reflector R.F. In the focus of this reflector are grouped the battery of selenium cells 1-2-3-4, etc. Each cell operates a distinct relay, as did the coherers in Fig. 3. If a red light is thrown on the selenium cell, then a "red-sensitive" cell responds, causing the device carrying it to act accordingly.

This new science is undoubtedly only in its infancy, and at the toddling age at that, so that the wireless fiend will find plenty

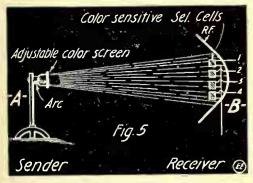


Fig. 5. Using the Selenium Cell for Wireless Control.

to keep him busy in this useful branch of the wireless art.

MEMBERS OF RADIO CLUB TO PREPARE FOR COMMERCIAL LICENSES.

A course of lectures and instruction will be given to the members of the Connecti-cut Valley Radio Club beginning with its next meeting, and after finishing the course the members are expected to be prepared to take the examinations in Boston for first-grade commercial licenses. The future meetings, which will begin the season in wireless telegraphy, will be featured by wireless telegraphy apparatus loaned by the various manufacturers.

FFICIENCY in wireless telegraphy then becomes a three-inch coil condenser, resolves itself in getting the longest range and the londest signal obtainand so on indefinitely.

It is also true that from time to time

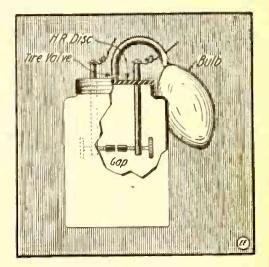


Fig. 2. Home-made Compressed Air Spark Gap.

tables appear in the various journals, stating the number of plates to use with the different size coils. These tables are very good, invaluable in fact when followed out properly, but many amateurs make a serious mistake in trying to obtain a very high pitch note with these condensers. They have, in most cases, speeded their inter-rupters up to the limit; when, of course, these condensers have been adapted for use with a medium speed interrupter. Therefore, it is necessary to adjust the voltage and speed of the interrupter for best results or efficiency.

I will not deal with spark gaps here, as they have been well covered in the past, but one thing necessary is to keep them cool by radiating wings, air blast or damp-

if a small condenser is used to keep within the 200-meter limit, an extra long gap is necessary and a broad, highly damped wave is emitted. The latter evil is the less noticeable because the Government stations will pick up and observe a long wave, paying little or no attention to the badly tuned wave if under 200 meters.

The proper method of employing an X-Ray coil for wireless telegraphy is sketched in Fig. 1. Here the coil is used without condensers, the aerial itself acting as the capacity, while a lumped inductance. I, is connected in the aerial lead. The gap used is of the compressed air type where the spark occurs in air at a pressure of two or three atmospheres. The exact design of the gap is left to the reader, but one that can be easily constructed is shown.

The container is an ordinary Mason fruit jar, one-quart capacity. The standards are mounted on a piece of hard rubber and the pressure is created by a hand hubber and the through a check valve. Soft rubber gas-kets are used to render the whole air-tight.

This method gives a sharp wave of good carrying power and with a very small gap it may be used with coils under one-inch spark length, whereas the helix cannot be employed very well.

Another point overlooked in amateur wireless stations is the relation between interrupter speed and the high tension con-denser. The usual practise in determining the proper condenser is to build one with as many plates as the constructor happens to have. If this condenser stands the dis-charge of a two-inch coil, it is a two-inch coil condenser. If someone else finds that a three-inch coil does not puncture it, it

Helix Gan Cóna Spark con (FE)

Fig. 2=B. Short Wiring Possible for Radio Set on Table and Wall.

ened sponges, and let me suggest that a vertical gap be used instead of a horizontal in straight gap sets. In rotary and quenched gaps this is not so important.

I have also noticed a number of articles on synchronized rotaries to be used with spark coils. A much better way is to use the interrupter end of the device and use a quenched gap instead of the rotary. Less noise and more satisfactory results are obtained. Efficiency again!

By all means keep the leads as short as

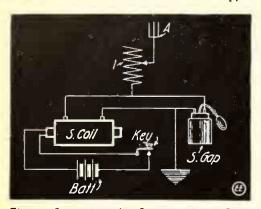


Fig. 1. Connections for Compressed Air Spark Gap.

strip for the sending set connections, not "bell wire"!

The aerial switch is another energywasting device. It puzzles me why amateurs persist in using a switch, which requires the best of insulation and is always more or less bulky, when a small switch properly connected is much better, or even a telephone key may be used. In Fig. 3 a hook-up is shown that has the usual aerial switch heat for several reasons. The first is that leakage does not affect the re-sults, thus making it cheaper and easier to construct. Secondly, it enables a sym-metrical wiring diagram to be used. The aerial enters at top of window, runs to helix, then to switch and thus to ground. An easier, better method is impossible. The hook-up, using a telephone key, is also added. This may be mounted on a table and the change-over can be made in an instant with the small finger. Who wants to use those big switches now?

Turning to the receiving set, most losses are incurred in dead ends, poor contacts, detectors and poor condensers.

To overcome dead ends, use fixed inductances and use variables for tuning. The primary of the coupler should have about 40 turns of No. 24 S.C.C. copper

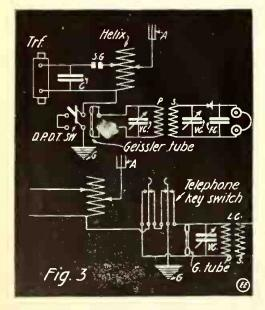


Fig. 3. Simplified Transmitting and Receiving Radio Hook-ups.

wire and the secondary 60 turns of No. 28 S.C.C. The tubes may be 4 inches and 31/2 inches in diameter, respectively. The variables. of a good commercial make, as

An Almost Human Wireless Receiving Set

An automatic receiving outfit, an "al-most human radio receptor," was the title giv.n to his latest device by Mr. Walter Goodchild, the well-known inventor of the "Permanent Wireless Detector" and other scientific apparatus.

This receiving set is operated entirely by an electric motor, as depicted in the center of the illustration at Fig. 1. This motor operates the various mechanisms by press-ing any of the control "keys," portrayed ing any of the control "keys," portrayed on the front panel, each of which performs a certain distinct function.

The complete machine comprises a specially designed inductive coupler, which consists of four reels containing a copper ribbon, one side of which is coated with a special flexible insulating compound. These reels are wound and unwound as required by the motor. Two sets of coils. one pair of primaries and one pair of secondaries, are provided, as Fig 2 shows. The inductive value between the primary and secondary is changed by moving the secondary back and forth parallel with the primary; this is accomplished by the same motor. operated by a different key. A scale and needle indicates this inductive value, as seen in the upper part of the instrument at Fig. 1. The dial indicator moves according to the position of the secondary coils. The dials on each side of the machine denote the wave lengths in meters, corresponding to the position and amount of ribbon in use on the coils.

Two specially designed variable condensers, placed on each side of the apparatus, are illustrated in Fig. 1. These are driven by two separate electric motors, also operated by control "keys" located on

compared with home-made variables (which are nothing more than makeshifts nine times out of ten), should be connected on parallel with the windings. Wave lengths up to 300 meters may be tuned on this coupler; the exact length depending, of course, on the length of the aerial. To receive longer waves a second coupler should be constructed, using 200 to 250 turns on the primary and secondary, respectively. A switch is arranged so as to throw from one coupler to the other, and the fear of "dead ends" is removed. The above construction does away with sliders and switches, thus lessening chances of poor contacts.

The detector is a trouble maker and many devices have been produced to obliterate this. Galena is the favorite and a stand for this excellent detector should be selected that is sturdy, simple and provided with fine adjustments.


All condensers should have an air dielectric, even the blocking condenser. from 70 sheets of aluminum, 4x5 inches, mounted in a case and separated from each other by strips of mica at each end. This condenser should be adjustable by a suitable switch. This is another factor for obtaining loud signals, which is often overlooked, as nearly every set of receivers The reason requires a different capacity. for this has puzzled many, but still the for this has puzzled many, but still die fact remains. However, it may be more clearly understood when the 'phones and blocking condenser are considered as an oscillatory circuit tuned to a certain harmonic of the secondary circuit. As a gen-eral rule, the higher the resistance the smaller can be the blocking condenser capacity

In closing, I would say, run parallel wires as far apart as possible; cross all wires at right angles and solder each and every joint.

the right hand corner of the instrument The condensers are of the variable plate type, i. e., instead of varying the dielectric as in the ordinary variable condenser; the number of plates in use are actually con-nected and disconnected electrically by changing the position of the plates. This is accomplished by the motors and in this way the condensers are absolute and -reliable in their work. Here the proper dials depict the capacity of the condensers in the regular units.

The detector is of the permanent type and is located inside of the case, as also the batteries for driving the motors. The central switch is used to vary the current supplied to the detector.

The operation of this remarkable set is very simple, requiring merely a pressure on the right "key," and watching at the same



Front and Back Views of Improved Radio Receiving Set That is Almost Human in Its Working. Fig. 1, Above; Fig. 2, Below.

time the dial indicators to see that the proper wave length is tuned for. It has been found in testing it out that it takes only 11 seconds to change the wave lengths from 200 to 8,000 meters. The set can easily be carried about, as it is very compactly built, adapting it for use on aeroplanes, battleships, automobiles, etc., as the keyboard can be located in any place desired.

WIRELESS SAVED GERMANY

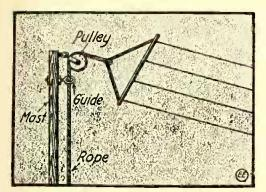
"War has been declared on England. Make as quickly as you can for a neutral port.

This message, flashed for a radius of 2.000 miles over the system of world-girdling German wireless telegraph stations at 5 p. m. on Aug. 4, 1914, saved Germany the bulk of her merchant marine, according to Godfrey Isaacs managing director of Marconi's Wireless Telegraph Co., London,

England, at a meeting of the company. The saving of the Hamburg-American liner "Vaterland" alone, he added, more than balanced the \$10,000,000 Germany had expended in erecting the stations.

THE ELECTRICAL EXPERIMENTER

GUIDE FOR AERIAL ROPES. A simple but efficient rope guide for an aerial pulley may be made from a ¹/₄-inch bolt about 6 inches long and a couple of nuts. The bolt is bent, after the head has been cut off, in a circle to fit the rope. A hole is then bored into the aerial mast to



Guide for Aerial Ropes to Prevent Jumping Off Pulley.

fit the bolt, and a nut is put on each side of the mast. The guide should be placed about 3 or 4 inches below the pulley. This simple device often saves much trouble when the rope catches in the pulley. Con-tributed by W. R. MILNER.

LOOSENING CORRODED BATTERY TERMINALS.

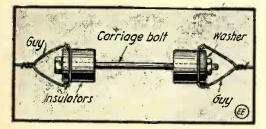
It is sometimes very hard to loosen the terminal nuts on storage batteries. This is often true when no great care has been taken to see that the terminals were free from the acid used in the battery before the terminal nut was screwed on. In cases where these nuts "stick" it should be re-membered that if too much force is used the terminal is likely to be torn off bodily.

The best method that I have found to remove them is to use a pair of pliers which have been made fairly hot and to hold the terminal nut with them until the terminal parts are heated through. The nut will then turn quite easily. It is well to cover the screw threads of the terminal with vaseline, after cleaning them thor-oughly from acid, before the nut is ap-plied. If this is done there should be little trouble from corroding. Contributed by

MILTON E. SAUL. [Soaking the terminals in strong am-monia for 30 minutes accomplishes the same purpose.-Editor.]

AN INSULATED TURNBUCKLE.

Here is an easy way of combining the insulator and turnbuckle on the guys of a wireless pole into one piece, thus strengthening the guys by not breaking them up into several parts to insert insulators and turnbuckles.



Insulated Turnbuckle.

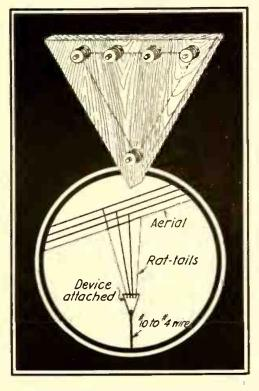
The insulated turnbuckle herewith described consists of three parts, namely, the turnbuckle, which in this case is an ordiof ¼ of an inch, and two standard porce-lain insulators. They should be arranged as shown in diagram. To tighten the guys it is only necessary to tighten the end nut of the bolt.

AN EFFICIENT AERIAL CON-NECTOR.

Many wireless troubles result from loose, weak or faulty connections, and the device described and depicted herewith practically eliminates all troubles arising therefrom.

It consists of a simple block of hard wood, shaped somewhat like a triangle, as shown in sketch 1. It should be boiled in Four holes are bored at the top of wax. the block to admit four binding posts from "dead" dry cells. Another hole is drilled at the bottom, where the two sides of the block meet, for the same purpose. Insert loosely all the posts and then take some No. 14 aerial wire and lead around all the posts, arranging as per dotted lines, from one to the other. Small grooves may be made on the back of the block and wire squeezed snugly into these. Tighten the nuts on the posts and fasten the rat-tails and lead-in to posts.

The illustration clearly shows the device attached, but it may be stated that all such "connectors" usually extend down from about 15 to 25 feet from aerial. Lead-in



Antenna Connector Made of Wood.

can be made of from No. 10 to No. 4 wire. Contributed by WILLIE WOTON.

SOME PRACTICAL HINTS.

A short permanent horseshoe magnet fastened to the end of a stick is a most handy article for locating and recovering small screws dropped to the floor from the work-bench. You do not have to get off your seat and get down on all fours to hunt for them. Slide the magnet slowly over parts of the floor and soon the screw will be found attached. (Provided it ain't will be found attached. (Provided it ain't a brass one!-Ed.)

Plain newspaper rolled into a small tube makes a cheap and handy brush for ap-plying lacquers, etc., and also saves the trouble encountered when you failed to clean the brush last time and wish to use it again.

Often it is desired to know if an arc lamp is being fed by A. C. or D. C. A sure and quick test can be made by taking a hexagonal pencil and holding it at one end, and slowly pass it horizontally from side to side before your eyes. If A. C., the pencil seems to rapidly revolve in the hand;

NEW BUZZER TEST RESONATOR COIL.

A new and effective buzzer test circuit intensifier, in the form of a specially wound inductance, has recently been per-fected and placed on the market. The illustration depicts the appearance of the resonator coil, and it is claimed that adjust-

ing radio detectors becomes a pleasure with this resonator, when connected in series with the buzzer test circuit wire.

Presumably the device acis to increase induction in the circuit, and as the buzzer test currents are a



series of rapidly oscillating or interrupted currents it is evident how this inductance in the circuit can "boost" these currents so as to give a magnified effect when they reach the detector and phones.

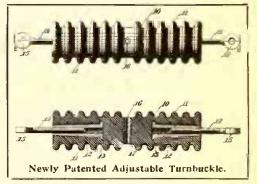
It is said to be particularly efficacious when utilized in conjunction with the wellknown Crystaloi detector. It is finished in hard rubber composition and is a neat addition to any radio receiving set.

NEW TURNBUCKLE INSULATOR.

A useful form of strain insulator has been patented, and description follows:

The device as completed forms a turnbuckle having a body or shank of insulat-ing material 10, and having threaded eye holts engaging threaded bolt-receiving members 12 imbedded in the ends thereof, and these bolt-receiving members are in turn firmly anchored in the insulating body so that the device will possess great mechanical strength. Its insulating value is also very high, since the terminals are sep-arated by the body of the insulating material in which they are imbedded.

The device can be adjusted to tighten or loosen the wire or cable in which it is inserted by rotating the body or shank 10. This can be done by inserting a tool such as a rod or screwdriver into the central bole 16 so that a great leverage may be obtained. This central hole is lined with a metallic sleeve so that abrasion of the brittle insulating material will be pre-vented, since the tool engages and transmits the force through the sleeve 16, which is imbedded in the insulating body. The sleeve 16 is positioned between the ends of the sleeves 12, and is therefore insulated from both of these sleeves and from the eve bolts and the wire in which the device



is inserted; the device may therefore be adjusted to tighten or loosen the wire without danger of shock even if one of the eye bolts is connected to a high-tension wire.

if D. C., it appears to be at rest in the hand. Contributed by GUY H. DALTON.

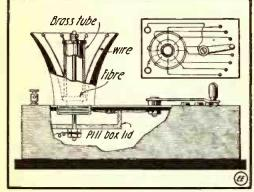
The subject of detectors has been well covered in the past by this magazine, but I believe the one herewith described deserves a place on the list. I have nick-named it the "Brodie" detector, as the element of chance is foremost in adjusting it.

The principal part consists of a microphone mouthpiece with 10 saw-slots oneeighth of an inch deep, spaced equidistantly around its edge. A small wooden box, 5x3x1 inches, forms a very good base for it. In addition you will need the following: 10 switch points, 1 switch lever; 2 binding posts; 1 threaded brass rod 2¹/₂ inches long, and 2 nuts for same; one ¹/₂-inch inside diameter brass tube, 1 inch long; 1 fiber washer, %-inch diameter; 1 lid of wooden pill box about 1½ inches diameter; 10 pieces soft brass wire about No. 24.

The mouthpiece (after the slots are cut) should have the perforations in the center knocked out, but the outer row of holes should be left intact.

Take the brass wire, tie a knot on one end, put each wire in a slot with the knotted end outside and run the wire down the inside of the mouthpiece and through one of the holes of the perforated shield at back.

After putting all the wires in place, lay it aside. Now take the box and cut a hole one inch from one end to allow the thread



Multiple Contact "Brodie" Detector.

on the mouthpiece to fit in without slipping through. At the other end lay out and drill holes for a ten-point switch, as shown in illustration. Drill holes for binding posts at back. After staining woodwork to suit taste of builder, we can assemble the various parts.

The drawing will be of great assistance in assembling, therefore it should be close-ly studied. Place the transmitter mouthpiece in place in the hole and carefully separate wires inside of the box. Take the pill box, which has a hole drilled through the center large enough to pass the threaded rod. Put rod through it with nut on end, pass up through center of mouthpiece, drop fiber washer over rod, then the brass tube, a washer and finally the other nut. Center the tube and screw up tight after drawing the brass wires taut. Connect each wire to a contact on the switch, threading a band of paper or thin fiber between them, so they don't touch.

After connecting one binding post to the center brass tube and the other to the switch lever, the detector is ready for use.

To use, break the galena up into pieces about as large as a pea and drop into mouthpiece around center tube. The switch is quickly moved from point to point until an adjustment is found.

Although there is no law of physics that states that a sensitive spot will be found, it is surprising to get at least two points to respond on the first trial, if the mineral is at all good. With the assistance of the drawing I be-

lieve the description sufficiently clear to allow of the amateur building this instrument, which will always be ready in a pinch. Contributed by THOMAS W. BENSON.

WINDOW SCREEN SERVES AS ANTENNA. While my regular antenna was down

Window screen 5.6 Con Gd. plate

Window Screen Radio Antenna.

temporarily I experimented with various substitutes.

Upon connecting my receiving set to an ordinary window screen I found that signals from a local spark-coil station about one-quarter mile away were received almost as loud as on my regular aerial. A small transmitting set consisting of an "Electro" ¹/₂-inch Bulldog spark-coil, gap and key was then hooked up with this novel antenna and, with the addition of an aerial switch, regular communication was carried on. Slightly better results were obtained by connecting two screens together. Neither station was grounded on water pipes, but to metal plates buried in the ground at each station, so that there was no metallic connection between the two stations. The screen used was of ordinary size and not more than 12 or 15 feet above ground.

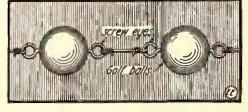
When using a sending set with an aerial of this kind it is absolutely necessary that all connections between coil, gap and screen be as short as possible and fairly heavy in order to secure good results.

Contributed by **ĎONALD** PALMETER.

GOLF-BALL AERIAL INSULATORS.

A very good aerial insulator may be made from a golf ball, the solid gut'a percha kind being the best.

First, it may be well to remove the paint, because it acts like a conductor, due to the lead in the paint: it may be done by applying a coat of paint remover. This accomplished, take a small drill and at opposite ends drill holes a short way in. Now take a few brass screw-eyes and



Golf Balls Prove Good for Insulators.

t'iread them in the holes made, being careful that they do not touch at the center. By following the drawing, all points will be made clear. These insulators will be found to be very strong and also will re-sist fairly high voltages. Several may be joined in series to increase the insulation value. Contributed by

F. PELTON.

www.americanradiohistorv.com


LONG ISLAND BOYS STUDY WIRELESS.

The establishment of the wireless plant in Sayville has given an impetus to the study of the wireless among Sayville, L. I., school boys, a large number of whom have receiving apparatus. A number of them are also members of the Sayville troop, Boy Scouts. They have organized a wire-less class under the direction of First Class Electrician Dunkie, who is a Government operator at the station.

ANENT DR. COHEN'S NEW NAVY TYPE RADIO SET.

In the July issue of the Electrical Experimenter I took particular note of Dr. Cohen's improved Navy set and hooked up my set in the identical manner, and must say that the selectivity is wonderful.

However, for the benefit of amateurs contemplating using Dr. Cohen's hook-up, I wish to contribute a diagram which was tried out on my set and tested by me. It is similar to the improved style, except that every turn of inductance on the primary and secondary may be obtained.



Modified Hook-up and Construction for Cohen's New Wireless Receiving Set. Dr.

The amateur will find this to his advantage and for sharp tuning it has no equal. Contributed by HARRY Y. HIGGS, R.E.

NEW CARNEGIE INSTITUTE OF TECHNOLOGY RADIO PLANT.

At a cost of \$1,500 the Carnegie Institute Technology, at Pittsburgh, Pa., is inof stalling in the tower of Machinery Hall a new radio plant which will be the most powerful in that part of the country. The outfit will have a wide range over which it may communicate, the western boundary being Honolulu and the eastern Germany. Communication will also be established with other technical schools throughout the country which have radio equipment.

The other station is being installed for the use of the student Radio Club, an or-ganization of electrical students. The equipment of the new set consists of a 10-kw, motor-generator of the latest design and an Audion detector.

If you are a "newsstands reader," look sharp next month. We are changing the heading of our cover to make it more readable. You will like it, too.

THE ELECTRICAL EXPERIMENTER

A GEISSLER TUBE EFFECT.

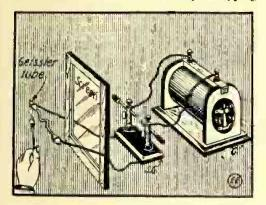
Connect a small Geissler tube to a gas engine or other small spark coil and shunt a spark gap around it, as indicated in sketch. Now adjust the gap so that when the coil is started the discharge will just full to pass through the tube.

just fail to pass through the tube. If the setting has been carefully made the coil may now be operated without producing a glow in the tube as long as the tube is kept in the dark. If a light from the spark gap or any ordinary light be allowed to fall on the tube a discharge will begin at once and will continue as long as the coil is operated. The current may be cut off at any time and the performance repeated indefinitely.

A rather interesting way of showing the effect is to "light" the tube with a match. For the success of the experiment the adjustment must be such that a very slight change in conditions will cause a discharge. The gap must be set apart as widely as possible and the vibrator of the coil should operate very steadily.

My explanation of the effect obtained is that the light thrown upon the tube ionizes the gas, making it more conducting and thus lowering the potential needed to produce a glow discharge to a value below that of the applied potential.

With most Geissler tubes the effect is very difficult to obtain if the regular sealedin electrodes are used. Temporary condenser electrodes are made by wrapping



Light of Match Starts Spark Through Tube.

tinfoil bands around the tube near each end and the coil leads are connected to these. Contributed by S. KRUSE.

OVER 4,000 MARCONI RADIO MEN IN EUROPEAN WAR.

Presiding at the annual meeting of the Marconi International Marine Communication Company, Godfrey Isaacs expressed the regret of William Marconi at his inability to be present.


ability to be present. Mr. Marconi, said Mr. Isaacs, had been called upon by his Government and had joined the engineering staff of the Italian Army in order to superintend the organization of its wireless communications. At no time had the value of Mr. Marconi's invention been more prominently emphasized than since the outbreak of the war, and when peace was obtained an interesting chapter might be written of the part played by the 2,000 Marconi stations fitted upon vesse's of the mercantile marine.

Over 4,000 Marconi operators, said Mr. Isaacs, were in the service of the British Army and Navy, and the Admiralty had, on more than one occasion, expressed appreciation of the resource and courage displayed by the men.

Now is the best time of the year to erect an aerial or to overhaul an old one. Better get busy.

SPIRAL INDOOR AERIALS.

Where aerials are desired for wireless experimental purposes, etc., in apartments and other places where it is not desirable



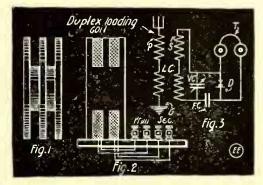
Spiral Antenna for Small Spaces.

to place long stretches of wire on the roof, the newly devised spiral aerial will be found very suitable for the purpose. This form of aerial, of course, possesses a large amount of inductance in proportion to its actual length when opened up. It can be used in an ordinary room, and as it may be made with a large number of turns in same, spaced even as close as ¼ to % inch, it can be seen that the inductance will reach a large value. Hence its receiving activities and also wave length capacity will be quite appreciable.

It has been stated that with this form of aerial it has been possible to pick up radio messages over distances of 1,500 miles and more. Strings may be used fastened to each turn in the helical aerial, so as to help support same in a straight line, or nearly so, between the end spreaders. These spreaders may be made of two crossbars of wood. Two heavy wireless insulators placed in either suspension rope supporting the aerial will insulate it nicely. It can be composed of 50 to 100 turns or more of No. 14 solid conductor or stranded cable with a turn diameter of 1 to 1¹/₂

A DUPLEX LOADING COIL.

The following is a description of an instrument which should be found in every radio station. It is known as a duplex loading coil, as it allows both the primary and secondary circuits of a loose coupler to be adjusted to long wave lengths. If inductance is added to the secondary circuit and that inductance inductively coupled to the primary circuit very good results will be



Making a Duplex Loading Coil.

obtained. Of course, increased capacity could be added to the closed circuit, but it has been found that for the loudest signals the inductance employed should be considerably greater than the capacity. The device which will now be described consists of two coils having coupling between them; one coil being connected in series with the pri-

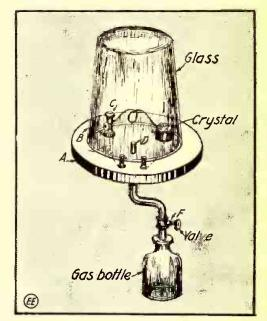
mary and the other in series with the secondary of the loose coupler.

Obtain three circles of 14-inch wood 5 inches in diameter and two discs 4 inches in diameter. Glue these together so that they will appear as in Fig. 1. Wind one of the grooves full of No. 26 S. S. C. wire and the other full of No. 30 S. S. C. wire. The wire should be wound on roughly, crossing the turns as much as possible. Enamel wire should not be used. The coils may then be mounted on a base as shown in Fig. 2, the ends of each coil being brought out to binding posts. Connect up as shown in Fig. 3.—Contributed by IRVING BYRNES.

GAS JACKET FOR DETECTORS.

Herewith you will find notes and drawing on constructing a new form of detector. All the material can be obtained around the experimenter's workshop.

In the drawing A is a circular base having a groove B about ¼ inch deep and the diameter of a good sized jelly glass. C is a detector of the cat whisker type,



Detector in Gas Chamber.

with connections to two bindings as usual. At D a short length of glass tubing is put through the base. Great care must be taken so that it will fit tight. The detector stand should be firmly


The detector stand should be firmly fastened down and the glass tubing allowed to go through the table to which the detector is fastened.

Then adjust the detector; put the glass over it and connect a piece of rubber tubing to D. This tubing is connected to a bottle of hydrogen gas which may be caught by a downward displacement of water, etc. A pinchcock should be fastened at F. One will be surprised at the increase in the strength of the signals. Contributed by RAD COOVER.

[This suggests a goad field for research by the radio experimenter. Tests of different temperatures would also be worth while.—ED.]

The correct time by wireless from Arlington, Va., will check the clocks and watches at Tobin & Canham's jewelry store in Springfield, Ill.

ELECTRICAL EXPERIMENTER THE



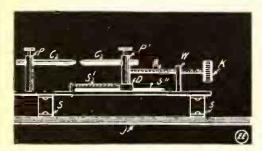
This department will award the following monthly prizes: FIRST PRIZE, \$3.00; SECOND PRIZE, \$2.00; THIRD PRIZE, \$1.00. The idea of this department is to accomplish new things with old apparatus or old material, and for the most useful, practical and original idea submitted to the Editors of this department, a monthly series of prizes will be awarded. For the best ideas submitted a prize of \$3.00 will be given: for the second best idea a \$2.00 prize, and for the third best a prize of \$1.00. The article need not be very elaborate, and rough sketches are sufficient. We will make the me-chanical drawings.

FIRST PRIZE \$3.00.

28:

SIMPLE ARC LAMP.

A simple hand-feed for arc lamps is given below. At C C are the carbons. P P' are standards. I have large ones so as to hold large carbons. S S are brass sup-ports, which I use to hold hase above




Efficient Hand-feed Arc Lamp.

table J. S' is a spring used to hold back P', which is soldered in detector cup D_r , which slides in a brass slide about $3\frac{1}{2}$ inches long. B is 4 inches of threaded brass rod which screws through support W, which has a threaded hole in it. K is a typewriter knob. The base is 11 by 3 inches and is of wood or slate. The wire to carry the current can be fastened in same place as the carbons are, or can be held by separate binding posts placed on the base. I hope that this contribut on will be of some use to the readers of *The Electrical Experimenter*. Contributed by EDWARD RHOADES.

AN ELECTRIC LURE FOR FISH.

Every good fisherman knows that a light will attract fish. A simple light can be made by taking a pint fruit jar, cutting a 14-in, hole in the top of the cover, insert-ing a piece of gas pipe in the hole and soldering it to the cover. Insulated wires are run through the pipe, and a small electric globe is attached to the ends in the



Luring Fish by Electric Lamp in Bottle.

The other ends of the wires are atiar. tached to a pocket battery. The jar is placed under water and the light turned on, which attracts the fish.

SECOND PRIZE \$2.00.

AN ELECTRIC "GOAT" FOR LODGES.

I give herewith a sketch of an electrically charged chair, and below, a brief outline of method of setting up same.

This chair will afford unlimited amuse-ment in your office and probably rid it of a few chair warmers, and for lodge "initia-tions" it is the boss stunt.

Drive four small wire brads (a) into the under side of chair seat, letting just the points appear on the upper side of seat. With a fine nail set drive them back so that they remain just below the surface.

Fasten a small induction coil (c), and a battery (b) under the seat, soldering the secondary wires (f) to the ends of the brads (a). The parts of the switch (d) brads (a). can be made from small strips of brass or



An Electric "Goat" Chair for Lodges.

copper, and screwed to the back of chair, as shown. The switch can be covered up by fake upholstery, etc.

Run the wires (e) down the back of chair to coil and battery, keeping them out of sight as much as possible. The switch (d) is concealed by a pad or drape of some kind thrown over the back of the chair, as aforementioned and the chair is ready for the first victim. When said victim leans back against the switch (d), closing the battery circuit with the coil (c), the fireworks begin. The coil may be a ¼ to ½-inch spark coil, and it is well to cover over the bottom and legs of the chair with cloth. etc. Contributed by

C. F. CONANT.

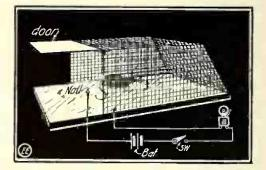
RECIPES FOR ERASING FLUID AND CLEANING FILES.

For obliterating ordinary script, prepare a solution of chlorine gas in water. Take a freshly written copy and wash repeatedly with this solution and then with some lime

THIRD PRIZE \$1.00.

AN ELECTRIC MOUSE TRAP ALARM.

The diagram herewith given depicts a novel little mouse trap alarm attachment. Near the "trap" door is driven a nail so that when the door of the trap shuts it



Mouse Trap Alarm.

will touch the nail firmly. Two wires are fastened, one on the nail and the other to the trap, and connected up, as shown in When Mr. Mouse enters and diagram. attacks the cheese, the door closes, which causes the current to flow and rings the bell.

Of course this alarm is not always necessary, but those wishing a mouse trap alarm for traps located at a distance will find this most useful.

Contributed by BERNARD COHEN.

water. This will neutralize any acid which may be left.

The following suggestion may be useful to those making use of steel files: Thoroughly clean the file from

anv grease, oil. alkali, soda or potash and dip it into a solution of 1 part nitric acid, 3 parts sulphuric acid. 7 parts water, by weight, for from five seconds to five min-Then wash in hot water; dip in lime ntes. water and oil to prevent rusting. Contributed by G. J. ENGLESTEAD.

A POCKET-SIZE BATTERY RHEO-STAT.

A pocket regulator for battery currents is made from a piece of small glass tubing,

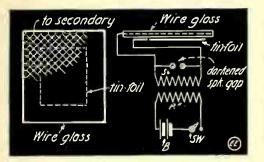


Simple Pocket Size Rheostat.

carbon grains, a match, tinfoil and a knob. The match is fastened into the knob and covered with tinfoil, so that it will slide loosely in the tube. Stop the other end with tinfoil and fill in the ¹/₈-inch space with carbon grains. To regulate this move the match in and out. Contributed by J. H. WILSON.

AN INTERESTING EXPERIMENT WITH "WIRED GLASS."

What might be termed "an interesting and peculiar spark effect" can be carried out by procuring a piece of window glass, with chicken wire made into it, commonly used in factory windows and doors. Now shellac one side of the glass and place a sheet of tinfoil on it having a smaller area than the glass. Before placing the tinfoil




'Wired Glass" Gives Spectacular Spark Effects.

on, paint it black, and this face shall be toward the glass. Break off all the wires around the edge of the glass except one, and this is used for one connection as shown. Now, by connecting a 1-inch or, still better, a 2-inch coil to this glass arrangement and darkening the spark gap of the coil in a paper or wooden box, and taking the whole in a dark room, a most wonderful phenomenon will be noticed. When the current is turned on the glass will all light up with a violet hue in the form of the wire and little bubbles in the glass will become fluorescent. each in a different color, probably due to gas formed when the wire was plunged into the molten glass. Contributed by

JOHN SEDGWICK.

SO YOU WON'T HAVE TO "GET OUT AND GET UNDER."

Have you ever leaned back among the cushioned comfortableness of your motor car on a scorching hot day, when your car went spinning along wafting delightful and fragrantly cool breezes to you, and blessed the wonderful invention of this means of refreshment? when bang! would come a loud report and the blissful trend of thoughts would be broken, your ease disturbed to the extent that you would vexatiously have to "get out and get under" to fix that "tiresome" tire. But at last has been found a remedy which will obliterate the thoughts which usually give vent to profane expression, significant of a punctured tire.



Magnets on Autos Pick up Tacks and Nails,

This aid has come in the form of a powerful electro-magnet, which may be attached in the front of the wheel or wheels of any tired vehicle. as illustrated herewith. Any steel or iron particles, such as nails, tacks, etc., lying along the road will be picked up by this magnet, and thus prevent a puncture. If a truck or automobile is to be used a magnet may also be adjusted to the rear wheel, so as to protect the rear tires from such mishaps as aforementioned, and this will be found very serviceable should it become necessary to back the vehicle up.

Sketch is herewith shown as to how the magnet is applied. This device is very practical, and at the end of a long ride or trip, if the rider or driver will examine his magnets, he will realize how many times his tires were endangered, but thanks to my invention, saved! Contributed by

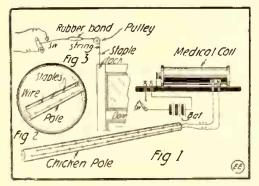
HARRY S. PAINE.

"SOME" CHICKEN THIEF ALARM.

I herewith give a suggestion which I am sure will remedy and comply with all demands of the suburban districts where the theft of poultry from the chicken houses is exercised without detection.

Procure a medical or spark coil, a few dry cells, a tack, some bare copper wire, insulated wire, a switch and a few staples.

We will first consider the pole on which the chickens rest at night. Cut two single pieces from the bare copper wire a few inches longer than the pole, and by means of small staples tack the wires about $\frac{1}{20}$ inch apart along the entire length of the pole as shown in Fig. 1. (Fig. 2 gives a top view of the pole showing how wires, etc., are arranged.) Then place the coil in a corner and, after removing both electrodes from the binding posts on the side of coil, connect one insulated wire and



Electric Chicken=Thief Alarm.

lead it to one of the bare wire ends, as shown protruding from the chicken pole. By means of tape, insulate the connections well. The other connections may be made by following the diagram, which is selfexplanatory.

The switching mechanism of the device is now constructed. Although very simple, it controls the entire operation of the instrument.

Drive a tack in at the top of your door. Procure a string about 6 feet long and in the center of it fasten a rubber band as shown. Fasten the string to the tack on the door, drive a small staple about 2 inches above and pass cord over a pulley to the switch handle as illustrated. Connect one point of the switch to one of the wires from the battery, and the handle of switch to one post on coil. The instrument is now completed and ready for operation.

As soon as the intruder opens the door the string pulls the switch handle over to the switch point, both of which are in circuit, and naturally the coil is actuated. This sends a high-tension current through the bare wires on the pole and the chickens clutching it receive a "shock" and leap or fly about, cackling, and otherwise venting their disapproval. This will arouse the owner, and the unwelcome visitor will be welcomed in a manner that he (the owner) sees fit. Contributed by


WILLIAM WARNECKE, JR-

www.americanradiohistorv.com

A HOME-MADE WIRE TESTER.

Many times there is a hurried demand for a reliable and sure wire tester to test some wire efficiently. The following is almost one of the simplest conceivable. Articles necessary are: A common clothes pin, a sharp-pointed nail or carpet tack, a binding post, some very small tacks and a sheet of brass or metal.

First cut out a thin brass strip the exact length of one of the jaws of the clothes pin and fasten it on by some very small



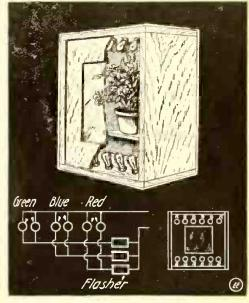
Test Clip Made From Clothes Pin.

tacks. (The heavy line in the drawing denotes the strip of brass.) Fasten it on either one of the jaws of your pin and also attach a binding post as shown. Now drive a sharp-pointed nail or tack about 11/2 inches above the binding post and your tester is complete. It works as follows: Presume that you wish to test some in-sulated wire. You push the tester into the wire so that it is firmly gripped by the jaws of the tester. It is just the same as if the wire to be tested was a clothes line and you were hanging up wash by the use of clothes pins. The sharp-pointed nail or tack pierces the insulation on the wire until it has the bare copper wire thoroughly in its grip. There's where the excellent connection comes in. and although the clothes pin, in fact, the whole device, looks so odd and simple, yet it cannot be overestimated in its various uses.

Contributed by HENRY BROWN.

COLORED LAMPS IN WINDOW DISPLAY.

One of the most attractive window displays can be made by using colored lamps connected to flashers, giving an illumination variable in color. The advantage of this effect is that it has an almost universal application. Any kind of goods can be shown to advantage.



Ever-Changing Colored Lamps Give Beautiful Window Display.

A box with an opening in front as indicated is painted a dead black inside and the back is lined with black velvet. Red, green and blue lamps are used as shown, the wiring being very simple. The lamps being shielded from the observer and the inside of the box being black, the goods exhibited appear to undergo mysterious changes in color.

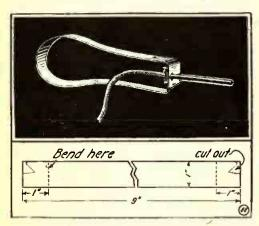
The number of lamps to be used depends upon the size of the box, and likewise upon the surroundings. Twice as many blue lamps should be used, for their intensity is lower than the green or red lamps. If the lamps are 60 watt Mazda, the number of lamps shown in the illustration will be sufficient to display in a box with an opening 20 inches square. The more lamps used, however, the more striking is the effect.

This sort of window display should be of service to the florist who is intending to advertise his flowers. The flashers can be of the thermostat tyne, which operate automatically and are very cheap to purchase. The best method of switching on the various colored lamps successively, however, would be by means of a small motor-driven flasher with rotating metal segments and brushes in the place of the thermostatic flashers mentioned. With a little ingenuity on the reader's part such a commutator flasher arrangement can be easily impro-vised. Contributed by

A. FLORIA.

A WIRE INSULATION REMOVER.

To scrape the insulation off wire with a knife blade or pliers is a very slow and tiresome job, as every experimenter knows. In order to make this work easier, the fol-



Effective Insulation Scraper.

lowing directions may be employed:


Procure a piece of spring steel about 9 inches long and 1 inch wide (a heavy clock or phonograph spring will serve the purpose). and with a file make a V-shaped notch in each end, as shown in the drawing. One side of the notch should be made a little shorter than the other, so that the wire can the more easily be inserted. Now bend over carefully the ends at the dot-ted lines as illustrated, because spring steel when cold is very apt to break. It is a good idea to heat the spring where it is to be bent, over a bunsen burner, so as to insure its flexibility. The notches should then be sharply ground and the scraper shaped as sketch shows. The scraper is used by inserting the wire in the notch. pressing the sides together with the hand and drawing the wire through.

Contributed by

FRANK J. L. HAVERLAND, JR.

AN ELECTRIC WINDOW TAPPER. This little device can also be termed a "show window attractor." and is commonly used in electrical and other stores. To construct, the following directions will be serviceable.

A box 8 inches long by 3¹/₂ by 4 inches, with a hinged cover, is necessary. Mount on the cover with screws, a common electric bell, minus the gong. A switch is fas-tened on side or top of box. A 3-volt "Radio" dry cell is preferable, as this elimi-nates the bulk of other batteries, giving outly 14 volts. A diagram of the giving only 11/2 volts. A diagram of the wiring is given herewith. The hell should be



Window Tapper Made From Ordinary Bell and Battery.

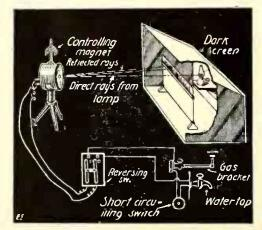
mounted about 1 inch over the cover from the edge, and the best effects are obtained by placing the box in a corner of the store window and bending the hammer of the hell to give the proper adjustment to the window pane.

The bell will work intermittently or constantly, as desired, and the hammer vibrating against the glass of the store window produces an ear-shattering noise, which naturally attracts the inquisitive passer-by. Contributed by W. R. WELLS.

DETECTING ELECTRIC CURRENT BETWEEN WATER AND GAS PIPES.

Those having a sensitive galvanometer at hand will find it interesting to conduct experiments to see if they can detect any electrical potential differences between the gas and water pipes in their house or laboratories. In some cases this amounts to a considerable voltage. The sketch herewith shows how a re-

flecting galvanometer is arranged with a scale and a lamp which throws a beam of light through the small hole in the scale proper. This beam of light strikes the small mirror in the reflecting galvanometer and reads across the scale by re-



Detecting Stray Earth Currents.

flection, according to the magnitude of the current passing through the galvanometer

windings or coils. An English experimenter recently stated that he had measured considerable electrical current potentials existing between

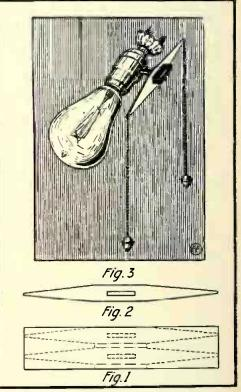
www.americanradiohistorv.com

water and gas pipes in his house and in some cases he detected 1/60 of a volt. He also very ingeniously arranged a method of telegraphic signaling with a friend re-siding about ¹/₄ mile away from his house. This signaling was carried out by having his galvanometer connected across the gas and water pipes and his friend simply ar-ranged a Morse key or push button across the gas and water pipes in his laboratory ¹/₄ mile away. This experiment is very interesting and

it hardly seems possible that such an ar-rangement would work over distances of 14 mile, but it is a matter of fact that it has worked, and further experimenting along this line would seem indeed worth while.

A CHAIN PULL FOR KEY SOCKETS.

Here is a valuable idea which your readers can use successfully on any socket key of their electric lighting system. Only a is necessary. Mark out (see Fig. 1) and then cut around the dotted lines made. Fold over and put on finishing touches as il-




Chain Pull Attachment for Key Sockets.

lustrated in Fig. 2. Then slip the novelty into your key of socket and it will work simply, easily and reliably. It has the "chain pull" effect, and you will find if you make one that you will make more and more until there is one on every socket key.

Contributed by FRED WARNER.

INLAND WEATHER FORECASTS BY WIRELESS.

The distribution of marine weather forecasts and warnings by radio-telegraphy is well known, but the use of this method of dwellers is about to be tried for the first time in this country. Arrangements have been made to send out a wireless forecast daily, between 12.45 and 1 p. m., from Illiopolis, Ill., to all receiving stations within a radius of 125 miles. The messages will be sent slowly (10 to 12 words a minute) for the accommodation of amateur operators who are not sufficiently expert to receive faster.



Under this heading we will publish every month useful information in Mechanics, Electricity and Chemistry. We shall he pleased, of course, to have our readers send us any recipes, formulas, wrinkles, new ideas, etc., useful to the experimenter, which will be duly paid for, upon publication, if acceptable.

EXPERIMENTERS APHORISMS.

In the following, we wish to give to the Experimenter some hints as to the use of the different ingredients and how to work them: (1) Always bear in mind that exact working of a formula requires ACCURACY, CLEANLI-NESS, PATIENCE, and SKILL. (2) Know what you are about, before you start to experiment

(2) Know what you are about, before you start to experiment.
(3) "THE HISTORY OF FAILURES IS THE HISTORY OF SUCCESS" goes an old adage, and it applies well to the experimenter.
(4) Many times impure, wrong or deteriorated raw materials, spell FAILURE instead of SUCCESS.

raw materials, spell FAILURE instead of SUC-CESS. (5) A great many of the chemicals and in-gredients required, cannot be obtained from drug stores; buy them at a reputable supply house. (a) BEFORE CONDEMNING A FORMULA, be sure the fault does not lie with the manner of handling it, or the purity of the ingredients. (b) Be sure to mix the materials comprising a certain formula in the proper sequence. (c) When starting to prepare a mixture, especially one containing liquids, ask yourself: "IS THE SPECIFIC GRAVITY CORRECT, AS INDICATED BY A HYDROMETER? IS THE TEMPERATURE RIGHT? IS THE QUANTITY OR WEIGHT RIGHT? (9) Acids and water, when mixed, should be manipulated in the proper manner, i. e., THE ACID SHOULD BE POURED INTO THE WATER, and not vice versa. as the solution is liable to be forcibly ejected from the containing vessel and into the mixer's face. (c) For any kind of SYSTEMATIC WORK, a floating THERMOMETER and HYDROM-ETER, as well as measuring glasses and scales, should always be provided, as GUESS-WORK is EXPENSIVE, and SOMETIMES FATAL. (1) Put labels on ALL bottles, boxes and packages with FULL INSCRIPTION as to their

(11) Put labels on ALL bottles, boxes and packages with FULL INSCRIPTION as to their contents, it will avoid troubles and mistakes. (12) Remember that a beginner cannot expect to make articles AT FIRST, which will com-pare with regular manufactured products.

FORMULA NO. 14. BLUINGS FOR METALS.

Blue Finish .-- Clean the article very carefully. Make a mixture of 1 part of Nitric Acid, 10 parts of Water. Apply the liquid with a sponge until a blue film is produced. Wash with warm water; dry with a flannel and wipe with Linseed Oil.

Bluing Brass Like Steel.—Take a leaden vessel, put in some Hydrochloric Acid and very little of Arsenic Acid. The brass article is laid in this vessel and soon as-sumes iridescent tints. Remove when the desired chala is obtained work with water desired shade is obtained; wash with water and dry.

Bluing Gun Barrels .- Dissolve 41/2 oz. of Hyposulphite of Soda in 1 qt. of Water. Also dissolve 1¼ oz. of Acetate of Lead in 1 gt. of Water. Mix the two solutions and bring to a boil in a stone pot. After having thoroughly cleaned the barrel, coat with the hot solution, using a piece of sponge t.ed to a stick of wood. When color develops, wash with water, dry with a piece of flannel and finish with Boiled Linseed Oil.

Oxidizing Silver.—Boil the article in a mixture of 5 oz. of Bromine, 120 grains of Bromide of Potasshum, 10 oz. of Water.

in an earthenware pot for three to five minutes. Remove, dry and polish. Bluing of Steel.—Heat the steel over a

flame of alcohol and varnish with a mixture of Prussian Blue and Alcoholic Shellac Varnish. Use a thin varnish. Of course this is only an imitation of bluing, and the article has to be lacquered to make it wear.

Keal Bluing of Steel.-This formula is used to blue revolver parts, vibrators, steel knives, etc. M.x carefully together 25 parts of Trichloride of Antimony, 25 parts of Fuming Nitric Acid, 50 parts of Hydrochloric Acid. Tie a rag to a stick and apply the mixture freely. After rubbing the article with a flannel it may be polished on a polishing head with a green oak wheel unt I an even, clear blue is obtained. Revolver Barrel Bluing.-Clean the bar-

rel with emery cloth; remove all grease with lime and polish the surfaces. Take fine and clean wood ashes in a muffle, put the barrel in the middle and heat the muffle to a temperature of cherry red. With a pair of tongs, remove the article from time to time to see if a dark blue can be obtained when cooled in the air. When the desired color is obtained take the barrel out and let it cool in THE AIR.

Finish with Boiled Oil and polish. Bluing Steel.—A very simple process is the following: Melt Saltpeter in an iron pot. Clean and polish the steel article and dip in the saltpeter until sufficiently blued. Remove and cool at once in Paraffine Oil. Wipe with a flannel rag and dry in sawdust

Bluing Silver.-The oxidizing of silver is produced by placing the articles in a solution of *Liver of Sulphur*, diluted with Spirits of Sal Ammoniac. Allow to re-Spirits of Sal Ammoniac. Allow to re-main until the desired dark blue-black tone is produced; then wash in water, dry and polish.

Durable Blue on Iron and Steel without Heat.-Take a stone pot and mix together 1 part of a 1/2-% solution of Red Prus-siate of Potash, 1 part of a 1/2-% solution of Ferric Chloride. Dip the articles until the desired effect is produced. When dry, the articles may be lacquered. S. G.

SYMPATHETIC INKS.

I give below the formulæ for making sympathetic inks:

Formula No. 1.

Take some pure lime juice, or lemon will do. and write with it on a paper. Then heat over an alcohol lamp and the writing will come out brown.

Formula No. 2.

Dissolve some sulphate of iron in water and write with it. Heat and the writing will come out dark brown or black.

Formula No. 3.

Dissolve some chlorate of potash in water. Write with it and heat. The writing will come out brown.

Formula No. 4.

For purple invisible ink. Take some salicylate of soda and dissolve in water; don't make the solution too strong, or it will turn brown where you write with it. Reagent. About 50 per cent. solution of tincture of iron applied with a brush. The writing will come out purple. Contributed by ELLISON FRAZER.

Aluminum Lacquer.-For aluminum dissolve 100 parts Gum Lac in 300 parts Ammonia, heating for one hour over a Hater bath, paint the thoroughly cleaned alumi-num with the varnish and heat it to about 570 degrees Fahrenheit.

Polish for Varnishing Il'ood.—Shake well together 1 pint *Vinegar*, 1 oz. Alco-hol, 1 pint Linsecd Oil, 1 oz. Butter of Antimony.

www.americanradiohistorv.com

INTERESTING EXPERIMENTS FOR THE AMATEUR CHEMIST.

The following experiments can be performed with household chemicals:

If you possess a battery giving from 4 to 20 volts you can perform the following experiment, which is particularly interesting on account of the variation of results, with apparently the same conditions:

Immerse two pieces of brass in a strong solution of common salt or sal-ammoniac and water. Connect one piece to the posi-tive wire and the other to the negative, taking care that the brass pieces do not touch each other.

After the current has passed for one or two minutes the solution will become colored, and if the process is continued a colored pigment will be precipitated. The color of the precipitant varies considerably and may be either red, purple, green, blue, orange and possibly others, depending on the strength of the current and the composition of the brass.

The Grand Rapids can be made as follows: Fill a tumbler or test tube with water, throw upon its surface a few fragments or thin shavings of camphor gum and they will instantly begin to move and acquire a motion both progressive and rotary, which will continue for a considerable period of time. If the water be touched by any greasy substance the floating particles will reverse their course and dart back and, as if by a stroke of magic, be instantly deprived of their motion and vivacity.

A Rival to Jack Frost is produced by dissolving camphor gum in warm spirits until the spirits will dissolve no more; pour some of the solution into a cold test tube or tumbler and the camphor will instantly crystallize in beautiful forms like trees and landscapes.

This next experiment sounds as if it were "bigger," but it is not. Dissolve 150 parts of hyposulphite of soda in 15 parts of water and pour the solution slowly into a test tube or tumbler which has been heated in boiling water; fill the same about one-half full. Dissolve in another glass 100 parts of acetate of soda in 15 parts of boiling water. Pour this solution slowly on the top of the first in such a way that it forms an upper layer, without mixing the solutions. The two solutions are then covered over with a thin layer of boiling water and allowed to cool. Lower into the test tube a wire, at the extremity of which is fixed a small crystal of hyposulphite of soda. The crystal traverses the solution of acetate without causing trouble, but crys-tallization will immediately set in as soon as it touches the lower hyposulphite of soda solution. When the hyposulphite of soda solution becomes crystallized, lower in the upper solution a crystal of acetate of soda suspended by another wire and this will crystallize the same as the other solution. Contributed by HAROLD B. FINKELSTEIN.

ANENT MAKING ELECTROTYPES. I notice in the August last number of the Electrical Experimenter, page 160, an article on "Making Small Electrotypes," which, although excellent in its way, is capable of much improvement.

Mr. Sutton says, "Three cells of battery should be connected in series to do the plating." This seems not only absurd, but wasteful. One gravity (Zn-Cu-Cu. SO₁) is all that is needed. The writer has made many electros (beginning in 1861) and never used more than an E.M.F. of one volt.

Contributed by an "Old Experimenter," A. GALPIN.

THE ELECTRICAL EXPERIMENTER

October, 1915



AMATEUR RADIO STATION CONTEST. Monthly Prize, \$3.00.

This month's prize winner.

AN EFFICIENT EXPERIMENTAL STATION.

I present a picture of my wireless sta-tion which I should like to have appear in your Radio Station contest. The instruments, which are of iny own make and design, have produced very satisfactory results. The receiving set comprises a loose coupler, two variable condensers, a fixed condenser, loading coil, galena and perikon detectors, high-pitch buzzer and 2,800 ohins head 'phones, mounted in a hard rubber box which measures 12x12x 4¹/₂ inches.

On the right of the picture can be clearly seen an audion detector set with two Hudson filament bulbs, which can be also used as an amplifier. The front of the box is made of hard rubber and measures lix10x 8 inches. In addition to this set, a variometer is employed which increases the sensitiveness of incoming signals. I hear

key, sending key and aerial switch. With this transmitting set I have been heard up to 200 miles; as far as Youngstown, O. My receiving set, which was devised ex-





C. E. Watkin's Station.

clusively by Prof. M. E. Packman, of Dodge's School of Wireless, consists of a loose coupler, loading coil, variable and fixed condenser, two galena detectors and phones. Opposite the receiving set can be

seen a large loose coupler, which is employed for long wave lengths and which can tune up to 10,000 meters. Mounted above the latter outfit is a wave meter built by Prof. Packman and my-self, composed of variable condenser, inductance, buzzer, lamp and detector.

My aerials, of which I have three, constitute, re-spectively, a flat top 81 feet high at one end, 60 feet at the other by 94 feet long, and umbrella composed of eight wires and a one-wire aerial.

After four years of ex-perimenting I can now obtain very satisfactory results with this station and can hear "N. A. A.," "W. S. L.," "N. A. R.," as well as other stations very well. My call is "9DI," and I would be

pleased to communicate with anyone within my range. C. E. WATKINS. Ashland, Ky.

GEORGE C. CALVERT'S WIRELESS SET.

I herewith submit a picture of my radio set for the Amateur Wireless Station con-My aerial is made of No. 14 copper test.



George Calvert and His Effective Wireless Set.

75 feet high, on 200 feet long, wire. spreaders 5 feet wide.

My transmitting set comprises the fol-

lowing: a ¹/₄-kw. transformer, glass plate condenser, rotary gap (10.000 R.P.M.), with helix, hot wire meter and anchor gap. For receiving I use a loading coil, loose coupler, two variable condensers, a fixed condenser, audion and mineral detectors. The necessary switches are mounted on a panel.

When 2,000 ohm head 'phones are used I am able to hear "N. A. A." and "N. A. R." However, my 'phones are only wound to 1,000 ohms. My call is "8 V R" and I would like to arrange tests with anyone within my range.

I have read the Electrical Experimenter since it started and enjoy it very much. GEORGE C. CALVERT.

Pittsburgh, Fa

RADIO STATION OF W. MORRISH. The photograph I submit herewith shows

my Canadian wireless experimental station which I used at Gravenhurst, Ont., Canada.

This station performed very good service all around in both transmitting and re-ceiving, and I hope shortly to send you photograph of my new radio station in England.

As may be seen from the photo, the transmitting set comprised the usual helix, a spark gap, "Auto" ignition coil, key and condenser. A specially arranged D. P.



William Morrish and His Canadian Station.


D. T. knife switch mounted on the center of the panel-board over the table switches the aerial and ground connections from transmitting to receiving, and vice-versa.

The receiving set included a home-made loading coil, which is seen mounted on the wall at the left, also a large size loose coupler with auxiliary tuning inductance, as well as variable condenser of the tubu-lar type. Crystal detectors were employed as well as others.

W. MORRISH. Mutley. Plymouth, England.

GREENFIELD, MASS., RADIO CLUB IS FORMED.

At a meeting held recently at the Postal Telegraph Cable Co.'s office, the manager of the company, Costas S. Theofan, brought about the organization of a wireless club in Greenfield, Mass., and it is named the Greenfield Radio Club. The club was formed with a membership of 15. The following officers were elected: President, Arthur Duchemin; vice-president, Howard S. Wing; secretary and treasurer, Costas S. Theofan. Communications from



Prize Station of Louis A. Kaplan.

NAR, Key West, NAX, Colon. and a

number of long distance stations. My aerial is 45 feet long, 40 feet high and consists of four No. 14 copper wires spread 2 feet apart. My transmitting set is composed of a ¼-kw. transformer, oscillation transformer, stationary and rotary spark gaps, glass plate condenser and a heavy sending key. Owing to a low aerial, my sending range does not extend very far. but I am heard clearly up to 20

and 30 miles. LOUIS ARNOLD KAPLAN. Bronx, N. Y.


AMATEUR WIRELESS STATION OF C. W. WATKINS. Herewith I present photo which depicts my radio station and which I hope will appear in the radio station contest columns of your valuable magazine.

For sending I use a 1¼ K. W. trans-former, oscillation transformer, aerial loading inductance, rotary and quenched gaps, condenser, hot wire ammeter, relay

amateurs within 20 miles from Grecufield

are solicited by the club. A few of the members are: Albert Karner, Rolland Stratton, Brenton E. Perry, Raymond Holden, Donald N. Dins-more. The members of this club are mostly wireless. boys who are experimenting with wireless telegraphy. Albert Duchemin, of 26 Pond street, was the first of the local fellows to begin this line.

Radio Station of Marcus G. Limb. Herewith is given photo of my wircless



Marcus G. Limb and His Radio Set.

outfit. My receiving set comprises a Mur-dock loose coupler, E. I. Co. variable and adjustable condensers, loading coil, universal and crystal detectors and transat-lantic type 'phones. The two detectors are back of the receiving transformer. The back of the receiving transformer. following constitutes my transmitting set: A humming transformer, oscillation transformer, oil-immersed condenser, spark gap and a condenser in series with the ground


I can send about 25 miles and on favor-able nights I can get N. A. R. My aerial is 85 feet long, 50 feet high and has six wires in it. MARCUS G. LIMB.

Wooster, O.

Doughty Radio Station.

The accompanying photograph depicts my radio station located at Fairhaven, N. J. My aerial is of the inverted "L" type and consists of four No. 12 copper jacketed wires, 150 feet in length, spaced 2½ feet apart. It is supported by an iron mast 75 feet high and the lower and is attached to feet high and the lower end is attached to a pole 45 feet high. The lead-in is 50 feet in length and is taken in at the back of the building through porcelain tubes. My ground wire is connected to a water pipe which is driven into moist ground at a depth of 12 feet.

For receiving I employ Brandes' 2,000-ohm receivers, Amco receiving transformer, silicon and galena detectors, fixed con-



Mr. Doughty's Wireless Outfit.

denser and two loading coils of my own construction,

My sending set consists of a 1-inch spark coil, condenser and zinc spark gap, which is mounted on top of my coil case. JOSEPH H. DOUGHTY.

Greenwich, Conn.

Radio Station of Famous Inventor

Herewith I submit photograph and description of my wireless experimental station.

The receiving station outfit consists of a large loose coupler by means of which I can get very accurate tuning, an Audion detector and variable condenser. The two sets of phones are usually connected in. The transmitting set consists of a 1 kw. specially made transformer, glass plate condenser, oscillation transformer, and a

1/4 horsepower General Electric Co. motor running a specially built, quenched - rotary spark - gap. Two aerials are arranged. one for sending on 200 meter wave length for distances less than 10 miles, and one for sending on 425 meter wave length for distances in excess of 10 miles. Five plates of the condenser are used for the 200 meter wave length and 10 plates added to these five for the 425 meter wave length. The outdoor equipment consists of a 60 foot mast at one end and a 50 feet mast at the other, 100 feet apart. The spread-ers are 10 feet long and have 11 wircs of stranded copper between them. The ground connection is carefully soldered and connected to ground at three places. This station can "work" points in Southern New Jersey, Northern Massachusetts and can receive Colon, Panama and ships at sea, when two or three days out of New York. The station holds a special license for the purpose of relay work in the Amer-ican Radio Relay League. The call letters are 1ZM. HIRAM


PERCY MAXIM. Hartford, Conn.

WIRELESS AT MASSACHUSETTS "TECH" CAMP. Far down in Maine, where the morning

newspapers of the great cities are not re-ceived till after nightfall, the students at the Massachusetts Institute of Technology surveying camp have the baseball scores and news items posted on the bulletin be-fore breakfast. In fact, it would be possible to post these items at night before the presses of the city papers have begun their work of printing, but for the fact that the receipt is after camp hours at night and there would be no one astir to read the bulletins if posted when received. This touch with the world is because the

www.americanradiohistorv.com

students have wireless receivers that catch the news. Technology camp has its own post-office, Technology, and is located on Gardner Lake, East Machias, about eight miles by road from the village. It is a summer school which transfers the work of practical surveying and hydraulic measurement from the limited city areas to the woods and ponds where actual work can be done on the commercial scale. There are about 100 students in the camp and a



Efficient Wireless Experimental Station and Aerial of Hiram Percy Maxim.

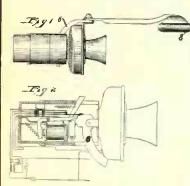
score of professors, and the students have in commission two wireless receiving sets.

RADIO CLUBS ATTENTION!

We are always pleased to hear from young Edisons and Radio Clubs. Send a write-up of your Club with photos of members and apparatus to-day to: Editor "Amateur Gossip" Section, The Electrical Experimenter, 233 Fulton St., New York City.

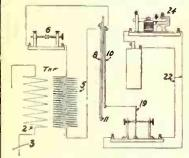
(No.

Automatic Telephone Switch. No. 1,145,632; issued to William C. Ude.) An automatic telephone switch, so designed that the pressure of the ear against, say a watch case re-ceiver 8, on a pivoted arm 6, will ceiver



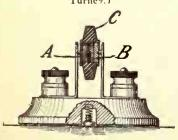
cause the switch springs, as per-ceived, to automatically control the cutting in and out of circuit of the telephone transmitter and receiver, instead of having to hang up the re-ceiver in the usual way. A very mod idea ceiver in good idea.

Wireless Receiver for Lighting Circuits. No. 1,143,799; issued to Ross B. Avery.) An ingenious wireless receptor, claimed to work on lighting lines by its inventor. The wires 3, connect with an ordinary alternating current



lighting or power circuit. The cur-rent then passes through primary 2 and secondary 5 of a step-up, high-potential transformer. The current from the secondary transverses the small spark gap 6 and charges an electro-static plate arrangement 8 and 10, separated by an insulating plate 11. Whenever a sufficient charge acts between the plates 8 and 10, the plate 10 is attracted and in its movement actuates a switch 19, which in turn closes a local sounder circuit 22. It is claimed by the in-ventor that this arrangement will work on A. C. circuits and in ad-justing the device the spark gap 6, is so regulated that the ordinary current from the secondary 5 will not jump the gap. Then when any wireless waves superimpose on the A. C. circuit and reach the appa-ratus, they will boost the current sufficiently to jump the gap and thus actuate the sounder 24, as evi-dent from the foregoing.

Improved Mineral Detector. (No. 1,144,399; issued to Eugene T. Turney.)

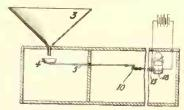


The well-known "Crystaloi" de-tector now for sale on the market for some time. It employs two elec-trodes A and B; the former having a piece of sensitive mineral, such as the best grade natural galena. The electrode B consists of a mass of finely divided conductive mate-rial, such as aluminum-bronze fil-ings or they may be carbon grains, etc. These mineral electrode mem-bers are carried in a rotatable casing C; so that the detector is quickly readjusted, by simply turning the container on its axis, between two supporting springs, as perceived. Thus, a number of sensitive contact points are practically always avail-able with this ingenious form of de-tector construction. The well-known "Crystaloi" detector construction.

ATEST

Electric Rain Signal. (No. 1,143,246; issued to Joseph J. Barrash.)

A useful device where a rain sig-nal is desirable. The rain is caught by the funnel 3 and passes through it into a catch pan 4, which over-balances the pivoted lever 5. When rain falls and actuates the lever, it releases a sliding catch 10, con-nected by a spring or otherwise to

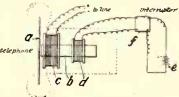


a spring switch 15, which closes the battery circuit for an electric alarm bell 18 or instead, this circuit may control an electric motor for closing windows or skylights.

Sound Enunciator.

(No. 1,145,554; issued to Francis W. H. Clay.)

W. H. Clay.) The inventor of this sound enun-ciator arranges to have the dia-phragm A kept in a constant state of high frequency vibration by using for instance, a superimposing mag-netising coil D, containing in its ex-citing circuit a source of electric current E, and a very high-speed in-terrupter F. It is claimed that if the diaphragm A is thus maintained



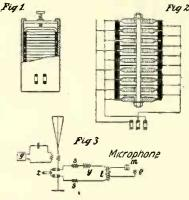
in a constant state of vibration, at a frequency above audibility, that the ordinary sound waves to be repro-duced by the diaphragm from the telephone line coil C, in the usual way, will be much clearer and freer from distortion or false tones than in the usual way, where the dia-phragm is allowed to vibrate by itself. phragm is itself.

Condenser Transmitter for Radio-telephony.

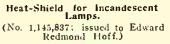
(No. 1,148,827; issued to Walther Burstyn.)

Burstyn.) A modification of the condenser transmitter, at one time used by Prof. Fessenden for radiotelephonic antenna current control. This pat-ent covers a multiple disc condenser transmitter, as drawing shows. The dielectric spaces between the various metallic discs are varied and com-jointly the electrical condenser ca-pacity, by creating various degrees of electric charge on the plates, through a circuit SYT, male up of COPIES OF ANY OF THE ABOVE PATENTS SUPPLIED AT 10c. EACH.

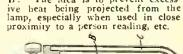
a battery, choke coils S S, and tele-phone induction coil T. The primary of this induction coil is hooked up with a microphone of the usual pat-tern M, and a battery E. The reg-ular high frequency radiophonic current charges the antenna through

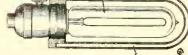


transformer oscillation and the high frequency generator G. The condenser transmitter is shown at Z.



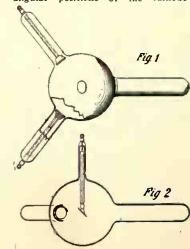
This invention relates to the pro-vision of a glass vacuum chamber C around the regular incandescent lamp B'. The idea is to prevent excess-ive heat being projected from the lamp, especially when used in close proximity to a person reading, etc.





High=Frequency X=Ray Bulb. (No. 1,147,125; issued to James E. Seeley).

Seeley). This invention relates to a double cathode X-ray tube for use with alternating currents, irrespective of their method of production and es-pecially with alternating high fre-quency currents. The present invention consists fundamentally in the combination of a pair of cathodes and a single target, in such arrangement that bombard the target at a single focus point. This invention is effected by an arrangement of both cathodes on the same side of the plane of the impact face of the target; and the arrangement necessitates relatively angular positions of the cathode



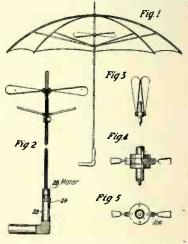
placement of the target at an angle with the plane determined by the cathode axes. These features and others of more minor importance, accomplish the fundamental object of the invention; that object being to provide a tube capable of oper-ating with alternating currents and having a single focus point on the target. target.

ATENTS

Electrical Umbrella Fan.

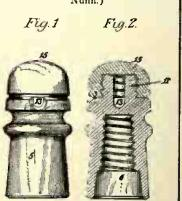
. 1,148,332; issued to Sylvester Onyskow, assignor one-half to Lubomir Dulikrovich.) (No.

This invention covers the use of a small, electrically driven fan, as perceived and to be utilized in um-brellas. The fan blades are driven by a small shaft, passing upward through the umbrella handle and



stem, as is evident. This shaft con-nects with a miniature electric motor 28, which receives current from a small flashlight type battery 29, in the handle of the umbrella. A push button 34 controls the battery cur-rent to the motor. The expense in making up this arrangement and also considering the gross efficiency, and especially the small "breeze producing power" in this case, does not seem to warrant at all the ex-pense in making up such an ar-rangement. angement.

Electrical Insulator. (No. 1,146,201: issued to Silvester Nunn.)



A new and simple form of in-sulator, intended to be made up of porcelain or glass. This insulator, so the inventor claims, is very effi-cacious for telegraph and telephone ines, especially; and the wire is not clamped in same, but is simply retained in the insulator in the slot 13. A threaded cap 15 screws down on a stud 11, forming part of the insulator base 5. Thus the wire once placed in the slot 13 cannot get out of same. The patentee claims that a long length of wire (even a mile or more) can be tightened up without touching any of the indi-vidual insulators along the line, due to this novel construction. A new

October, 1915

"No. V 69512."

THE ELECTRICAL EXPERIMENTER **Phoney Patents**

Under this heading we will publish hereafter electrical or mechanical ideas which our clever inventors, for reasons best known to themselves, have as yet not patented. We furthermore announce the grand opening of the

PHONEY PATENT OFFIZZ

Por the relief of all suffering daffy inventors in this country as well as the entire universe. We will revolutionize the Patent business immmediately and OFFER

YOU THREE DOLLARS ($\$_{3.00}$) FOR THE BEST PATENT. If you take your Phoney Patent to Washington, they charge you $\$_{20.00}$ for the initial fee and then you haven't a smeil of the Patent yet. After they have allowed the Patent, you must pay another $\$_{20.00}$ as a final fee. That's $\$_{40.00}$! WE PAY YOU $\$_{3.00}$ and grant you a Phoney Patent in the bargain, so you save $\$_{43.00}$! When sending in your Phoney Patent application, be sure that it is as daffy as a lovesick bat. The daffier, the better. Simple sketches and a short description will help our staff of examiners to issue a Phoney Patent on your invention in a ilffy. our sta a jiffy.

PHONEY PATENT **OFFIZZ** PHONEY PATENT ALMOST AFFIRMED BY I. M. A. NUT ELECTRO-MECHANICAL NURSE

Applied to Feb. 37, 1926.

Specifications Overlooked

O those unconcerned and who care not, let it be known that I, myself, unassisted and alone, have invented

a peculiar worthyful and valueish apparatus to alleviate and circumnavigate the multifarious troubles of the housewife.

This invention has the full sanc-tion of Mr. Roosevelt in his great crusade against race suicide, and I feel that I am to be heralded as the Saviour of the race. 'Tis true that the canine included in the design is subject to more or less torture for the time being. How-ever, I expect shortly to be able to improve on this detail.

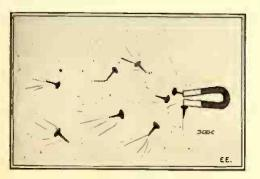
The operation of this contriv-ance is as follows: The baby (1) wakes up and, not seeing its mother, starts to cry. (The mother no doubt is operating the wireless telephone, back-fence type.) The voices actuate the microphone (2), which is connected by wires (3-4)to the 'phones (5) clamped on the ears of the dog (6). The dog, naturally, knowing something is wrong, runs from his kennel (7), outling out the cliding her (2) pulling out the sliding bar (8), to which he is fastened by means of which he is tastened by means of the chain (9). This closes the switch (10), thus completing the circuits containing batteries (11), motors (12-13) and the electric phonograph (14). The motor (12) rocks the cradle (15) by means of the arm (16) attached to an eccentric on the motor shaft

motor shaft.

Simultaneously motor (13) starts the double compound duplex air-cooled pump (18), to which it is connected by means of gearing (17). The pump forces air through pipe (20) into milk tank (19), which in turn forces the wilk through pipe (21) and flax

forces the milk through pipe (21) and flex-ible tubing (22), thus supplying the baby with a stream of milk.

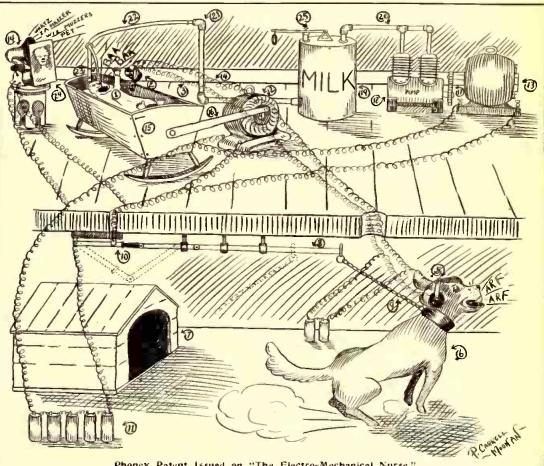
At (23) is shown the adjusting screw which regulates the delivery of the milk to the baby, and by this means it is possible to regulate the hose to give anything from a steady, forceful stream to a fine spray.



"In-Come Tacks."

The phonograph (14) contains a record made by the mother of the child. A photograph of the mother (24) is placed

goes back to the kennel and the switch opens again, thus saving milk and current. All rights to this invention are retained,



Phoney Patent Issued on "The Electro-Mechanical Nurse."

in front of the phonograph, so in case the baby should look in the direction of the voice it will see the photograph and, thinking same is its mother, will instantly fall asleep.

A safety valve (25) is used to adjust the pressure in the milk reservoir.

The dotted lines show the position of the switch before the dog leaves the kennel, and when the baby stops crying the dog

SOLUTION OF "PHONOGRAPH" CODE PUZZLE IN SEPTEMBER ISSUE.

This Way, Boys, to the Maze, Follow Me Around, Now Please Don't Get Dizzy, Soon We'll Be There. Ooh, Such a Headache!

BLAME GERMAN WIRELESS PLANT FOR RAIN OR DROUGHT.

No matter what happens, the German wireless station at Sayville, L. I., is to blame, Sayville folk think. Last year, when there was a memorable drought, they said the electrical effects absorbed all the

including foreign and domestic motion picture rights.

In testimony thereof I have riveted and soldered hereto my seal, this day, date unknown and unstated, in this slow old burg of Earthquakerdom, I. M. A. NUT.

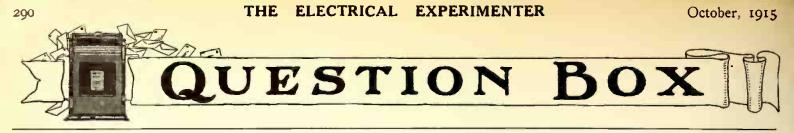
| By | his Attorney, |
|---------------|--------------------|
| Witnesses : | P. Carroll Moonan, |
| G. O. BEATIT, | Philadelphia, Pa. |
| DED ENBURIED, | 2d. |

moisture and made Sayville dry as a Saratoga chip.

Now that the skies have bathed Sayville about every second day all summer, the German wireless station is again to blame.

AN ELECTRIC SQUIRREL? A German who had not been in the country very long walked into a drug store one day. The first thing that caught his attention was an electric fan buzzing busily on the soda counter. He watched it with great interest for some time, then,

turning to the clerk, he said: "Py golly, dat's a lifely squirrel vot you got in dare, ain't it?"



This department is for the sole benefit of the electrical experimenter. Questions will be answered here for the benefit of all, but only matter of sufficient interest will be published. Rules under which questions will be answered: 1. Only three questions can be submitted to be answered. 2. Only one side of sheet to be written on; matter must be typewritten or else written in ink, no penciled matter considered. 3. Sketches, diagrams, etc., must be on separate sheets. Questions addressed to this department cannot be answered by mail.

EQUIVALENT H.P. ENGINE. OF 1/12 ENERGY

(328.) F. Efermeyer, Cleveland, O., asks about the equivalent power or energy in foot pounds of a 1-12-horsepower engine.

A. 1. A 1-12-horsepower engine capable of doing 2712.5 foot pounds of work per minute, thus it will lift that number of pounds one foot per minute, or another weight an equivalent height in that space of time.

ELECTRICALLY DRIVEN BICYCLE

(329.) Byron S. Human, Niagara Falls, N Y., inquires about the practicability of utilizing a ¹/₈-horsepower battery motor for

propelling a bicycle. A. 1. This is quite impracticable. In the first place, ½ horsepower is insufficient to drive a bicycle and, furthermore, it requires an excessive weight of lead storage cells for any appreciable length of run with the proper horsepower.

Experiments are being carried on with motorcycles driven by electrical power, but so far nothing really practical has come of it.

WIRELESS QUESTIONS.

(330.) Wynn Boydan, Medina, O., asks several questions on radio matters.

A. 1. We cannot understand why the mere adjustment of a detector should necessitate such a great change in the inductance used in tuning.

You must have made some change in the capacity of your aerial to cause this marked effect, as detectors have little or no effect on the wave length.

Your suggestion for a new loose coupler is not exactly new and possesses no advantage over modern types. In winding the two coils so close you practically destroy all selectivity, which is the secret of the operation of the loose coupler. The plan will work, we admit, and the coupler will produce louder signals under certain circumstances, but for all around work use your present loose coupler.

The adopted method of shortening the wave length of an aerial is to connect a variable condenser in series. This is done on shipboard when the "distress signals" are sent out and all stations with the long wave require a series condenser to pick up short waves. We know of no instruments which will eliminate excessive static without also weakening to a certain extent the wireless signals. The only way this static may be done away with to an appreciable extent is to shunt a variable condenser across the coupler secondary, which dissipates considerable of the static.

SELENIUM CELL CURRENT.

(331.) L. C. Yeaw, North Adams, Mass., wishes to know the current that will pass through selenium cells.

A. 1. The current that will pass through selenium cells varies, of course, with the resistance of same, and the cells regularly furnished all have different individual resistances in most cases.

At any rate ,the current in amperes is

readily deduced from Ohm's law, which states that the current in amperes equals the volts divided by the resistance in ohms. Some of these cells "drop" as low as 4,000 to 5,000 ohms in the light.

PERPETUAL MOTION?

(332.) Harold Jackson, Woodbine, Ia., proposes a scheme whereby (apparently) an electric motor is to be operated from a storage battery, while the motor in turn drives a dynamo that is supposed to recharge the battery. A. 1. We know of no arrangement,

Want to Swap?

If you have anything to buy, sell or exchange and want to make sure of doing it quickly and at an insignificant cost advertise in the

Scientific Exchange Columns

FTOEDFELDOFFLED GTG

Idili

OF The Electrical Experimenter

You will find advertised in these columns:

Photographic supplies, Phonographs, Wireless Apparatus, Electrical goods, Bicycles, Motorcycles, Rifles, Gasoline Engines, Microscopes, Books, Skates, Typewriters, Etc.

The owners of these things wish to "swap" them for something else, something which you may have.

The Rates

One cent per word (name and address to be counted) minimum space 3 lines. Average 7 words agate to the line. Remittance must accompany all orders.

The Classified Columns of the ELECTRICAL EXPERIMENTER **GET RESULTS**

More than 40,000 Electrical Experimenters will see your ad.

₩uuuuuuuuuuuuuuuuuuuuuuuuuu

such as we presume you have in mind, whereby an electric motor can be operated from a storage battery, and which motor will in turn drive a dynamo which recharges the battery. This is physically impossible. Remember that the electrical and mechanical losses encountered in overcoming the frictional and resistance effects reacting on such a system absolutely precludes any pos-sibility of "making" energy, resulting in what would really be "perpetual motion."

RE SMALL RADIO AERIALS.

(333.) Patrick J. Leary, Boston, Mass., inquires about indoor aerials.

A. 1. We understand that the special in-

www.americanradiohistorv.com

door aerial described in the March, 1914, Electrical Experimenter works very well, as used by the French engineer, Mr. P. Dosne.

As to your second query on small size aerial, which you propose to erect on top of a piazza roof, we are of the opinion that this will be all right for short range work undoubtedly, and you would not gain anything by placing the wires in this aerial any closer together than about 1½ feet.

TRANSFORMER QUERIES.

(334.) J. Glancy, Mars, Pa., asks sev-eral transformer queries.

A. 1. A closed core wireless transformer made up from two ½-K.W. (E. J. Co.), No. 8050 coils, as you suggest, would have a capacity of most probably in the neighborhood of $\frac{1}{2}$ K.W. A. 2. The No. 8050 coils give about 10_{*} -

000 volts apiece, and if two of these are used in making up the closed core trans-former the secondaries should be connected

A. 3. The difference in voltage ratio in the transformer as you mention would have no effect whatever on the primary fre-quency, or, rather, the frequency trans-formation through the transformer, the secondary frequency in any case being identical to that of the primary in cycles per second.

TRANSMITTING

Ξ

CONDENSER QUERIES. (335.) K. K. Knaell, Mars, Pa., asks several questions on radio transmitting condensers.

A. 1. Undoubtedly the E. I. Co. No. 530 condenser is correct as regards its electro-static capacity in M. Fs., which, of course, corresponds to the value as given in their catalog. The highest capacity is obtained when the metal rod is pushed through all of the switch posts. A. 2. The condenser you have should

give ample capacity for your wireless trapsmitting outfit with rotary spark gap, and the best capacity to use in the rotary spark gap oscillatory circuit should be found by varying the condenser switch until the maximum radiation current is obtained on hot wire ammeter in series with the aerial, etc

Regarding the formula as cited in the "Electro" wireless course for the proper capacity of a wireless transmitting condenser this is used in the regular way for a rotary gap, excepting that function "F," or the frequency value, is taken (for rotary gaps) as one-half the number of sparks per second given by the rotary gap. This, of course, you can readily deduce from the number of points on your spark wheel and the speed of the motor. If no rotary spark gap was used in your set then the function "F," or the frequency, in the capacity for-mula under discussion would be taken to mean the frequency of the alternating current in the primary and secondary circuits of your step-up transformer. This conof your step-up transformer. This con-siders that there will be two sparks per

cycle of current. The rotary spark gaps usually cause the

October, 1915

condenser capacity, used in the spark gap oscillatory circuit, to he much reduced, as the spark frequency is, of course, raised very appreciably. Four hundred to 500 sparks per second are quite common with such gaps. For best results with such gaps a synchronous A. C. motor should be used to drive same, of course, so that the sparks will take place at regular periods with relation to the rise and fall of the alternating current wave in the primary and secondary circuits of the transformer. However, nonsynchronous rotary spark gaps are widely used and very good results are obtained with them, all things considered.

5 K.W. TRANSFORMER ON 3 K.W. ALTERNATOR.

(336.) R. A. Bawles, Columbus, Ga., has a regular lighting type a.c. transformer and wants to use it for wireless transmit-

ting purposes. A. 1. If your 5 k.w. transformer of commercial pattern is of the high voltage type, giving 10,000 to 15,000 volts, it will be serviceable for radio transmission purposes.

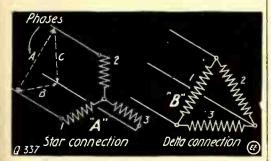
You could not, of course, operate same at full activity with a 3 k.w. alternator, but if the voltage of the a.c. dynamo and the transformer primary correspond, you will get your secondary voltage correctly; but the net output of the transformer will be controlled by the output of the a.c. generator naturally.

It is possible to use lower secondary voltages from the transformer than those above mentioned under certain conditions, and this matter, of course, is something we cannot speak definitely on, as you do not state what secondary voltage the transformer gives.

A. C. HOOK-UPS AND

AUDION ACTION. (337.) John B. Moore, Downsville, N. Y., asks about three-phase "star" and "delta" connections. Y

A. 1. By the term "star connection" in alternating current work is meant that connection used for three windings on a three-



Alternating Current Circuit Hook-ups, at the Star Connection; at "B," Delta. at "A"

phase alternator, motor or transformer, whereby the three windings, when hooked up, appear as in diagram A herewith, which resembles a star, as you will note. The other connection widely used for similar purposes in alternating current work is that known as the "delta," shown

in sketch at B. A. 2. Relative to the ratio of turns in the primary and secondary windings on the magnetic detector; there are several hundred turns on the secondary coil which would have the same resistance (approxi-mately) as the head 'phones used in connection with same, and the primary winding contains several dozen turns of heavier

wire. The secondary is usually about No. 32 or 34 silk insulated magnet wire and the


Multi-Audi-Fone The New Wonder in the Wireless World

This instrument increases the audibility ONE THOUSAND FIVE HUNDRED TIMES Remember that the Multi-Audi-Fone will work equally well with all detectors. including the Audion, and when used with any wireless set will double and even triple the distance. and renders audible hundreds of stations that you can get in no other way, bringing out all nearby stations. as well as those thousands of miles away.

Price, \$30.00

SIGNALS CLEARLY HEARD AND ACCU-RATELY READ WITHOUT HEAD-SETS

The amplification is so great that when two Multi-Audi-Fones are used in tandem and a Multi-Audi-Fones are used in tandem and a horn is attached to the receiver, the signals can be heard all over the five story building from our laboratories which are located on the third floor. If the windows are opened, the signals can be heard across the street, ven when the trolley is passing.



MULTI-AUDI-FONE The exact measurements of this instrument are 41/4x3x2-6 inches. Weight, 12 ounces

It increases the audibility one thousand five hundred times This instrument is indeed "much in little. **MULTUM IN PARVO**

(Much in Little)



It is a marvel of efficiency and campactness, for it combines the CRYSTALO1 DETECTOR, which is superior to any other. with a COM-PLETE AND PERFECT RECEIVER.

The Crystaloi Detector especially designed for us becomes far more sensitive when used in combination with our Multum in Parvo. compact little instrument has a wave length ranging from 50 to 3,600 meters, and will go into your vest pocket.

Price, \$20.00

These instruments in combination have a receiving range of 3,000 miles. They are beautifully finished in triple nickel plate and made of hard rubber composition.

The exact measurements of this instrument are 31/4x2x1/8 inches

One Hundred of These Outfits Sent On Free 112

Naturally we must follow the rule of first come, first served. Therefore, if you do not get your outfit at once you will understand that there are others ahead of you and that you will get yours when your turn comes.

Offer to Radio Clubs or Others

We will send, at our own expense, one of these complete outfits to any radio club or any two persons. If you want to try this newest and greatest wireless improvement, sign the follow-ing letter. Have it guaranteed by your father or some other responsible man, and we will send the outfit to you on trial.


MULTI-AUDI-FONE: Gentlemen:—Please send us, at your expense, one of your complete outfits upon these conditions: First—We agree in no way to mar or injure any of the instruments by taking them apart. Second—We rgree to repack carefully any of the instruments we do not buy in the same box in which we received them. The prices of these instruments are understood to be: Multi-Audi-Fone, \$30: Multum in Parvo, \$20. Head-Set, \$5; the outfit, \$55. Third—We agree to remit within ten days of receipt of the instru-ments for such of them as we decide to purchase and to repack the rest as above agreed, and return the same at your expense within ten days after they are received by us. Very truly yours, Two Signatures

| Two Signatures | |
|--|--|
| are required | (Name) |
| No apparatus | |
| will be sent | (Name) |
| unless respon- sible person signs this | I hereby guarantee that the above agreement will be faithfully kept and performed. |
| Guarantee | (Name) |

SIGN-TEAR OFF-MAIL TO-DAY

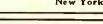
Send For Our Circular. Correspondence Solicited.

MULTI-AUDI-FONE 273' Morris Avenue, Elizabeth, N. J.



THE N. Y. ELECTRICAL SCHOOL is the pioneer and premier school of ths "Learn by Doing" method. When you have completed this Course you shall be fully qualified to handle ALL branches of Electrical industry. The equipment of this School is unequalled and up-to-the-minute. No preparation needed to hecome a "learner" in this school. You can start to learn on any day of any week throughout the whole year. Send for estalogue.

New York Electrical School 29 West 17th Street New York City





THE ELECTRICAL EXPERIMENTER

primary about No. 24 silk or cotton insulated magnet wire.

A. 3. The principle upon which the Audion detector operates is that of caus-ing a variation or change in the absolute value or strength of a stream of electrons. A variation in this stream of electrons (as produced in the Audion bulb by the in-candescent lamp filament in same) is created by a *trigger* action. This *trigger* action is carried out in practise by means of a wire grid and a metal plate placed in the proper position about the incandescent filament. The grid and the plate are connected up to the Hertzian wave circuits of the radio receptor or receiving set. The incoming wireless signals in the form of Hertzian or etheric waves thereby cause a change in the electron stream produced in the Audion bulb, and this variation in the quantity of electrons allowed to strike the plate in same is registered in a pair of sensitive telephone receivers connected to the plate in the Audion bulb.

RADIO OPERATOR'S SALARY.

(338) M. H. Chapman, Baldwinsville, N. Y., asks about the demand for radio

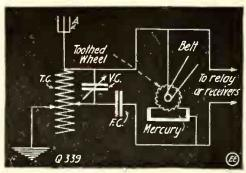
operators and the remuneration. A. 1. There is at present a good chance for wireless operators, especially in view of the great demand created owing to the European war, which has taken many operators from this side of the world, and thus there are numerous openings both here and abroad.

On the average, a ship radio operator's salary is approximately \$35 to \$40 a month in most cases, which includes board and

medical attendance as well as berth. Land operators get from \$75 to \$125 a month, depending upon the station they are appointed to, and in most cases a percentage or bonus is paid on the number of messages handled by the operator, which on shipboard of course depends a great deal on the personality and abilities of the operator himself.

LODGE-MUIRHEAD MERCURY COHERER.

(339.) L. Bosserman, Pleasanton, Kan.,



Mercury Coherer Hook=up.

is interested in the Lodge-Muirhead mercury coherer.

A. 1. Concerning the construction of a Lodge-Muirhead mercury coherer, the brass wheel used in same may be about 1 inch or more in diameter, or even less, and the number of teeth is immaterial. It is rotated by a belt or otherwise at fair speed and the teeth of the wheel should just barely touch the mercury.

This adjustment. of course, is very easily ascertained when trying out the detector in the regular wireless circuit. The rotating tooth wheel should be movable vertically on a slide or else the mercury cup should be adjustable as to height.

Diagram is shown herewith for the connection of this mercury coherer and regu-lar tuning coil, condensers, etc. It has a receiving range on par with other coherers.



You benefit by mentioning "The Electrical Experimenter" when writing to advertisers.

DETECTOR

SUPER-SENSITIVE

TYPE AA \$6.00.

CRYSTALOI

A. C. GENERATOR DESIGN.

(340) Fred V. Bechtold, North Man-chester, Ind., asks several questions on

alternating-current generator design. A. 1. In reference to your small al-ternating-current generator, the armature volts developed by same is dependent upon three main factors, viz.: upon the flux in lines per square inch of field-pole crosssectional area; upon the number of armature conductors per slot (and total con-ductors, of course), and the revolutions per minute at which the armature is rotated.

You will thus see how it is possible to increase the voltage on your alternator by varying any of these factors. If you desire to keep the speed of the machine the same, and also the number of the armature conductors, then you have only one alternative, which is to increase the field-flux density per square inch. This means that more powerful magnet coils must be used in the manner you suggest, and it is doubtful whether there is room on the field frame

to do this. We would refer you to any book on the subject of dynamo machine design for the data you desire, and several good hooks on this subject are handled by our book department. You may use a storage bat-tery for exciting the field as you mention.

In changing your field winding for low voltage, the cross-sectional area of the copper wire for the coils is increased propor-tionately as the direct ratio of the new voltage compared to the original voltage rating for which the coils were designed. Also for the low-voltage winding a proportionately less number of turns would also be used.

RESISTANCE AND DAMPING.

(341) J. L. Green, Rosser, Man., Can., asks several questions on damping, resistance, etc. A. 1.

A. 1. The matter of loose-coupler wave lengths was explained somewhat in the September, 1914, *Electrical Experi*menter. The primary and secondary wind. ings of the loose coupler when shunted by variable condensers are considered as distinct oscillatory circuits, and the regular wave-length formula is applied to them for general calculations.

We would suggest the %-inch thickness of hard rubber for the small switchboard you mention. The reason why, as you mention, some text-book writers and others often suggest loose couplers for wireless work having a comparatively small number of turns to be counter-balanced by con-denser capacity in tuning oscillatory cir-cuits, is due to the fact that if a great number of turns are used in the coils there

is also a high ohmic resistance encountered. This directly affects the "damping" of the circuit, of course, as the greater the ohmic resistance of any oscillatory circuit the higher the "damping," and vice versa. This relation between the resistance of

the circuit and the damping is observed from the following formula for this func-tion as cited in Commander S. S. Robin-son's "Manual of Wireless Telegraphy for Naval Electricians" (1913 Edition). The formula is:

- where d = damping of any circuit. R = total resistance (high fre-quency value in radio circuit, of course) in ohms. n = frequency of oscillations in cir
 - cuit. L = self-induction of circuit in
 - Henries.

2100 MILES FOR SIX DOLLARS **READ THIS**

Hilo, Hawaii, T. H., July 14, 1915. EUGENE T. TURNEY CO., New York City. Dear Sins-After baving tested your Crystalol type AA Wireless Detector for two months on both the Atlantic and Pache sides, under practically all conditions which wire-less is subject to (static, freaks, etc.), I feel it my duty to tell you of a few "stunts" that I have accomplished with it.

less is subject to istance, there, that I have accomplished
IYPE AA 90.00.
to tell you of a few "stunts" that I have accomplished
IYPE AA 90.00.
with it.
On May 29, while 915 miles south of Scotland Lightship,
Weight, Two Pounds.
copied all of WS Y (Miami, Florda) press through static which was heavy. The signals came in clear and strong. The stenner "Hobolulan" then about 160 miles to the south of us was unable to hear W S T on account of heavy static. I kave him a copy of the press.
On June 2 at 1 a. m. copied Minmi's press while on the Pacific side, about 370 miles west of Balhoa, Canni Zone; signals were clear and strong and did not fade as is usually the case with most all other Detectors. This was a distance of 1,400 miles, over part of Central America and the Giff of Mexico, and was accouplished through quite a heavy static which is breacher in the Tropies at night in the summer.
On the next night, June 3, I again copied Miami's press at a distance of 1,800 miles. The S.S. "Kansni" at that time was about 100 miles away and he could not heart W S T at all and said that the static knocked his point. But my Crystalol was not in the least affected by the heavy splashes of X.
July 9, while at anchor in Kahului harbor, Hawailan Islands, copied K P H San Francisco press at a distance of 2,100 miles, which is extremely good work for this time of the year.
I am more than pleased with your Detector and would recommend it to anyone who desires a Detector for extreme long distance combined with ease of operation and simplicity. It does not fall short one point in what you claim for it. Wishing you continued success, 1 am. Respectfully yours, A. H. RANDOW, Operator S.S. "Dakotan."

EUGENE T. TURNEY CO., Inc., 2595 Third Ave., NEW YORK CITY on request.

The "Midget" Gasoline Motor BORE 21/2"-STROKE 21/4"

11/2 H. P. Air Cooled, Light Weight. Two Cycle

Especially adapted for driving canoes and rowboats. Developes sufficient power to drive dynamos up to 800 Watts output, washing machines, cream separators, grinders, and all sorts of light power. Has vanadium steel crankshaft, bronze connecting rod, Lunkenheimer mixer valve. aluminum muffler, runs at a high rate of speed and is a perfect little whirlwind of power.


The new prices for this engine, com-pletely finished and ready to run, with exception of batteries, coil and gas tank are as follows:

Stationary Engine mounted on maple subbase and with 2¹/₂ in. by 1³/₄ in, face pulley.\$17.50

Marine type Engine with 7 in .- 2 blade aluminum propeller\$17.50 Send 25 cents in stamps or coin for full

size blue prints of this engine.

Remit by Postal or Express Money Order.









Your Hands Can't Earn the Money You Need

You'll have to work for low wages all your life if you depend upon your hands to make your living. To earn more money you've got to learn how to work with your *head*—you must have *special training* for some particular line of work.


And you can get this training without leaving your home or losing an hour from your work—the International Correspondence Schools can bring it to you right in your own home during your spare time. They can train you for the very job you want—where you can earn more than enough money to meet your needs.

If you want to advance in your present occupation, the I. C. S. can train you for promotion. If your present work is not pleasant, the I. C. S. can qualify you for a good position in the kind of work you like best.

Every month more than 400 I. C. S. students of all ages and occupations voluntarily report getting better jobs and bigger pay as a direct result of I. C. S. training. What these men did you can do.

Mark the Coupon-Now

What occupation attracts you most or what position do you want? Mark it and mail the coupon now, and learn how the I. C. S. can help YOU to earn more money.



USE OF TWO LOOSE COUPLERS. (342) George Meister, Newark, N. J., asks for hook-up for two loose couplers

in a radio receiving station. A. 1. Diagram is given herewith for connection of two loose couplers, with the other usual instruments. In this way the second loose coupler serves as a duplex loading coil in both primary and secondary

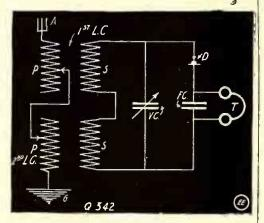


Diagram for Two Loose-Couplers.

of the second coupler with a wide range of coupling.

TESLA COILS FOR RADIO WORK. (343) Fred Kessler, Springfield, Ill., speaks of using a Tesla high-frequency coil

for radio-telegraphic sending circuits. A: 1. This is not practical and it is never employed when the usual form of Tesla coil is considered. Of course, every wireless transmitting set constitutes a special form of high-frequency Tesla or Oudin coil, but the ratios of the primary and secondary windings of these wireless high-frequency coils is many times lower than those existing in regular Tesla transformers used for demonstration and experimental work.

A. 2. The matter of aerial wave lengths was covered completely in an exhaustive article which appeared in the February, 1915, issue of *The Electrical Experimenter*. Copy of same may be procured from the publishers, prepaid, for 10 cents. Roughly, it is: The wave length is equal

Roughly, it is: The wave length is equal to four and a half times the length in meters of the aerial wire plus the length of lead-in and ground wires.

RAISING DYNAMO POTENTIALS.

(344) William L. Crawford, Lima, O., wishes to know if he can procure a transformer to raise the voltage of his type "SS" 6-volt, 4-ampere direct-current dynamo, and thereby the output also.

A. 1. We do not know of any transforming device of the nature you mention for increasing the voltage developed by a dynamo such as the Knapp type "SS" machine.

You would not gain anything by such a transformation or boosting of the voltage, as of course the net energy will be reduced by such a transformation, as no machine operates at perfect efficiency. If you rewind the dynamo to give a higher voltage then the amperage will be less than it originally was. The watts (volts \times amperes) will be roughly the same.

STORMS TIE UP WIRELESS.

Because of equinoctial storms, the Atlantic Communication Co., which maintains the wireless station at Sayville, L. I., has announced that until further notice it will be unable to accept any private messages to Nauen, near Berlin.



The Royal

is the typewriter with the rapid-fire action and adjustable *personal* touch the machine that fires letters as an automatic gun spits bullets!

Built for the Expert Typist—Betterforthe Ordinary Operator

The new Royal way of sending direct force from the fingertips to the type takes the "grind" out of typewriting and increases the daily output of any stenographer.

Get the Facts!

Send for the "Royal man" and ask for a DEMONSTRATION. Or write us direct for our new brochure, "Better Service," and a beautiful Color-Photograph of the New Royal Master-Model 10.

ROYAL TYPEWRITER CO. Inc. Royal Typewriter Building NEW YORK



THE ELECTRICAL EXPERIMENTER



Edited by H. GERNSBACK

In this Department we will publish such matter as is of interest to inventors and particularly to those who are in doubt as to certain Patent Phases. Questions addressed to "Patent Advice" cannot be answered by mail. Sketches and descriptions must be clear and explicit. Only one side of sheet should be written on.

DESIGN PATENTS.

October, 1915

(19) H. B. Meadowcraft, San Antonio, Tex., wants to know what a design patent is, and what it costs to obtain one.

(A.) Design patents may be granted for any new ornamental design or article of manufacture. For instance, you might design a fork or spoon which has a new ornamental design which might be a flower or any other pattern which has not been used before. In order to keep others from copying the design, one applies for a *design patent* by submitting the design to the patent office- Design patents may be for any new distinctive design or ornaments which may be adopted on silks, fancy fabrics, cut glass, metals. emblems, jewelry, pictures, shapes and almost every other article of manufacture. If a design patent is obtained, the patentee has the right to mark the article patented which gives notice to his competitors that the same design must not be used by others.

must not be used by others. Design patents are granted for three and one-half, seven and 14 years, at the option of the applicant, but it cannot be extended at the expiration of the period for which the original patent was granted.

The Government fee for three and onehalf years for a design patent is \$10, for seven years \$15 and 14 years \$30. Full fee must be paid at the time the application is filed. To this must be added the fee which the patent attorney will charge for his work in preparing the specifications and drawings. These fees vary from \$25 upwards, all depending on how much work is to be performed.

WIRELESS TELEPHONE TRANS-MITTER PATENTABLE?

(20) I. Rosin, Cincinnati, O., sends in a sketch and description of a new wireless telephone transmitter which our correspondent claims can carry very heavy currents. He wishes to know whether the invention is practical and patentable. (A.) The invention presents nothing

(A.) The invention presents nothing not known so far, and while a patent might be obtained on some technical points, we doubt whether the device is satisfactory at all, for it is nothing but a relaying scheme whereby the microphone operates a relay system which actuates another large capacity form of microphone. It does not present a good solution of a heavy current carrying microphone such as is desirable in wireless telephony.

EMPLOYER AND EMPLOYEE ON PATENTS.

(21) H. Cabot. Boston, Mass., wishes to know if an employer is not entitled to the invention of an employee if the invention has been made on the employer's premises.

(A.) An employer merely by employing an employee is not entitled to the invention of the employee unless there is an express contract to assign it to him. In other words, if no contract exists between the employee and the employer whereby the former is to assign his patent right to the latter, it will be the property of the original inventor.

COST OF PATENT IN UNITED STATES.

(22) Hamilton B. Lancaster, Lynn, Mass., wants to know what the Government fee is for a simple invention in the United States.

(A.) When you apply for a patent of your invention there are two fees, the first Government fee when applying for patent being \$15. When the Government has finally allowed the patent, a final payment of \$20 must be made to the Government before the patent can be issued. In other words, the total fee that the Government requires on any patent is \$35. Of course, this is only the Government fee and does not include the fee of the patent attorney who prepares the papers, drawings, etc. Usually such a fee to the patent attorney varies from \$25 upwards, all depending on how much work has to be performed, how many patents must be looked up, and authorities consulted, etc. An ordinary patent with one sheet of drawings and specifications that are not too complicated will usually amount from \$25 to \$40 with the average patent attorney.

CAN SWITCH BE PATENTED? (23) Newell M. Ferris, New York, has

(23) Newell M. Ferris, New York, has sent in a drawing and explanation of a new flush switch, and he wants to know whether we would advise him to patent it, also if there is a demand for such a switch, and whether he ought to submit it to some electrical manufacturing company in order to get financial aid for patent.

(A.) While the device submitted is unquestionably novel, and while we think that a patent might be obtained upon it on account of the constructional details, we do not think that it would be worth while to do so, as it appears to us that the device is entirely unpractical and has several features that make it particularly undesirable. The biggest objection is a sliding movement covering quite a little range and a necessarily large hole which thereby is necessitated in order to move the handle back and forward.

We do not think it would be passed by the Board of Fire Underwriters in its present shape and therefore would be valueless.

ABOUT TRADE-MARKS.

(24) A. B. McCann, Los Angeles, Cal., inquires about trade-marks, where used and how obtained.


(A.) A trade-mark may be registered by an individual, firm or corporation in the United States or in any country granting similar privileges to citizens of the United States when used in commerce with foreign nations, provided it is a proper



295

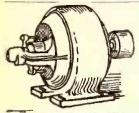
FREE COUPON! VICTOR J. EVANS & CO., Patent Attorneys NEW YORK OFFICES: 189-191 Broadway PHILADELPHIA OFFICES: 1429 Chestnut St. Main Offices: 779 9th Street, N. W., WASHINGTON, D. C. GENTLEMEN: Please send me FREE OF CHARGE your FIVE Books as described above.





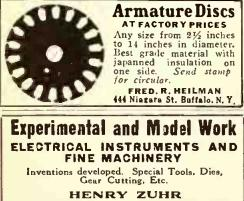
Note the feature contact switch. Highly finished nickel or black enamel. Carried by all first-class dealers or write direct.

INTERSTATE ELECTRIC NOVELTY CO. 29-31 PARK PLACE, NEW YORK Chicago. San Francisco. Toronto, Can.



Special Dynamos for Arc Lamp in Moving Picture Shows. Special Dy-namos for Charging Storage Batteries. Special Dynamos for Incandescent Light-ing. We sell upon payments of \$5 and \$10 per month. Hobart Bros. Co., Troy, O

Experimental Work at Reasonable Prices TOOLS AND DIES Light Machinery Designed and Built. Auto-matic Machines. Cams Cut Exactly to Templet GEO. SCHWARZ & CO. 123 Liberty Street NEW YORK Send sketch or blue print for estimate



New York City 32-34 Frankfort Street **READ** the Classified Advertisements in this issue. They are small but contain big bargains and opportunities.

subject for registration.

Briefly, a trade-mark is a particular or distinctive design by which the goods of the owner are distinguished from other goods of a similar class. No geographical names or insignia of the United States, municipality, foreign nations or marks which are descriptive of the goods upon which they are used can be trade-marked. No emblem of a fraternal society can be used. The meaning of "descriptive of the goods" is that, for instance, you could not obtain a trade-mark if you were a manu-facturer of electrical lamps, and you wanted to trade-mark a picture of the lamp. This would be held as a trade-mark descriptive of the goods. You might ob-tain a trade-mark of your own name if presented in a distinctive manner provid-ing it did not conflict with any already existing similar name.

In other words, a trade-mark is nothing but a seal which is used in order to brand or distinguish your goods from other goods. It is also necessary that once a trade-mark has been obtained, it cannot be changed in any way. This is an im-portant thing to consider and should be very carefully weighed before application is made, for no change can be made without effecting the validity of the mark.

IS RADIO SCHEME PATENTABLE?

(25) S. Beecher, Campbell, Tex., sends in a sketch of a device to control ma-chinery on a small boat by radio, and wants to know if it is patentable. (A.) Nothing new is contained in the idea; as a matter of fact, similar schemes

have been shown repeatedly in this magazine, and any text book containing some chapters on radio tele-mechanics will show a variety of such devices.

We do not think it is possible to obtain a patent that is worth while on this device.

AN INGENIOUS LAND TORPEDO. (26) William E. Egan, Troy, N. Y., submits an ingenious torpedo which is supposed to move under its own power from one trench to another. When arriving at the enemy's trench several hundred pounds of gun powder are supposed to be exploded at any desired time by means of a flexible electrical cable attached to the machine.

(A.) The idea is certainly novel and to our knowledge nothing like this has ever appeared in print so far. While there are several objections to a scheme of this kind, it might prove of real use to countries at war if all the details were worked out fully. One of the main objections of the invention in its present shape is that it is too vulnerable, in other words, even a small shell when shot at the machine would not only wreck it but blow it up, and if this happened near the trench from which it had been sent it would prove as deadly to the sender as to the enemy. We think the invention is patentable, but we would suggest to cover the machine with an in-verted "bath-tub" shape armor protector in order that a shell fired from the enemy will not wreck and destroy the machine before it reaches its destination. We would advise our correspondent to get in touch with one of the patent attorneys to see what has been done in this art before. HOW LONG DOES IT TAKE TO GET PATENT? (27) Hamilton Brown, Springfield, Ill.,

claims he has invented a new electrical bell on which he feels sure that a patent will be granted. He wants to know how long it will take him to obtain a patent once he has made application.

(A.) It is impossible to prophesy how

long it will take for a patent to issue once applied for. It depends entirely upon how much work is at hand in the particular department of the patent office, also how fast the applicant's attorney will do the work. It happens not infrequently that a patent takes from six to eight years to issue for the reason that changes of claims, amendments. etc., have been made after the application has been made. Some patents have issued as soon as two months, but such cases are extremely rare.

We would say that the average patent takes from eight months to a year to issue after the application.

SCIENTISTS WILL STUDY STRAY ELECTRIC CURRENT IN THE

ATMOSPHERE. Wireless experts are congratulating themselves on the increased facilities now afforded for studying the by-products of nature's laboratory, namely, "strays" or "x's." The completion of the new and powerful radio station at Yokohama, Japan, not only facilitates wireless com-munication across the Pacific but likewise opens a broader field for investigation of strayspheric electricity. atmospheric electricity.

Long-distance stations, due to their high power receiving apparatus, are best equipped to give data on etheric disturbances. Scientists located at San Francisco, Hawaii and Yokohama will collaborate to reach a definite understanding of these stray currents.

Dr. W. Eccles is at the head of the investigation, having been appointed by the British Association to carry on the work.

Very little is known about the origin of "strays" or "x's." They were given these names for brevity, about 1887 or 1888, and were more recently called "static." They are familiar to everyone who has worn wireless receivers in one or more of their various forms.

It is natural that we should jump at the conclusion that "strays" or static is due to lightning, but this theory ignores the fact that they may be due to forces ex-terior to the earth. There is nothing un-reasonable in supposing that the sun may send us occasional electric waves.

The formation of spots on the sun or the constant colossal changes of relative position of the various heavenly bodies may give rise to electric waves that reach the earth and cause these disturbances. is questions such as these that the British Association is to solve, if possible. Another subject under observation is the

part played by the atmosphere in the variations of signal strength, these variations in relation to weather conditions, the time of day and with the position of such freak disturbances on the face of the globe.

RECEIVING WIRELESS MESSAGES WITH ODD AERIALS. (Continued from page 274.)

oda aerials are used inside of a house no results can be had unless the house is constructed of stone or wood. A house containing steel beams or a mass of other iron work will make the use of such indoor

aerials out of the question. We publish these suggestions not as a mere curiosity, but it is thought that any one of these schemes might prove of invaluable benefit in case of emergency. Storms, a fire, sleet, etc., might put the regular aerial out of commission; in that case some of the above-suggested freak aerials could be used to possibly good advantage. Note that most of these odd acrials can be used for sending as well as receiving. For sending purposes should, of course, be well insulated. they

You benefit by mentioning "The Electrical Experimenter" when writing to advertisers.

THE ELECTRICAL EXPERIMENTER

BARON MUNCHHAUSEN'S NEW SCIENTIFIC ADVENTURES. (Continued from page 248.)

explored on this dead world. Besides, the meteors had become so alarmingly frequent that it would be only a matter of time when one of us would be killed.

"Flitternix wanted to return to earth at once, for he itched to present a lecture to the American Astronomical Society, whose honorary president he is. I, however, had more ambitious plans. I once had looked through the great telescope at the Lowell Observatory at Flagstaff, Ariz. If I live to be a thousand years old I will never forget the glorious sight which then presented itself to my eyes.

f"I saw a ball, lighted up dazzlingly at both extremities. I saw great patches of an ochre red scattered over the surface of the sphere and I had seen dark blue areas among the vast ochre patches. Over the latter runs a mass of fine lines, nearly all of them connecting with the white caps at each extremity. Moreover, these fine lines cause one to gasp involuntarily, for they are as straight and true as if laid out with a rule and pencil. More astonishing yet, some of these lines run absolutely parallel with other ones for the whole length of their extent. And more wonderful yet, whenever two or more lines meet in a junction there is invariably a round black point.

point. "The ball I had been looking at transfixed for a long time was Mars, the nearest planet to earth, then 37,000,000 miles distant from the latter. Prof. Percival Lowell, the greatest living authority on Martian research work. has convinced the scientific world that the dazzling white caps at the poles of this planet are the polar snow fields. The great ochre patches are desert land. while the dark blue areas represent large tracts of fertile land and its resulting vegetation.

"Now, according to well-known physical laws, proved beyond discussion, the smaller a body the quicker it will cool off. All planets and their moons once were whitehot like our sun. The smaller ones cooled off first and the larger ones are not cold as yet. Thus the earth, which measures 7,912 miles in diameter, is still red-hot in its interior, as is proved by its active volcanoes. The moon, which is but 2,164 miles across, cooled off ages ago. The oceans once filling its beds then filtered down in its bowels, there to freeze solid, for there was no heat to keep the water fluid. Its atmosphere, which was formerly as dense as that of our earth, was gradually thrown off into space, till to-day practically no atmosphere remains. Thus the moon to-day rolls on through space a dead world.

"The planet Mars, measuring 4,363 miles in diameter, as will be seen, is only twice as large as our moon and much smaller than the earth. Consequently it must be rapidly nearing its extinction, the same as the moon. Its oceans are already dry, while most of the land is desert. The atmosphere has nearly all gone too, proved by the fact that we practically never observe clouds on Mars through the telescope. But there must be water on the planet as yet, this being irrefutably proved by its polar snow caps: This view is further strengthened by the fact that these caps undergo seasonal changes. As the sun beats down upon them we see first the one, then the other, grow smaller in size, till at the end of the Martian mid-summer the northern one has disappeared almost entirely. During the next hot season the same happens to the southern one. Where has this water—the only remaining water on Mars—gone? It cannot have filtered into the interior, for if it had, we could not possibly witness the reappearance of the polar snow fields, every Martian year, as we actually do. Where, then, does the water go?

"Dr. Lowell solved the problem in a brilliant as well as ingenious manner.

"His view—and it is shared by most of our scientists to-day—is that Mars is inhabited by a thinking people, fighting a heroic battle for their existence. Without water, life, as we know it, cannot exist. Now ages ago the shortage of water had made itself felt on Mars. Long before the first cave man appeared on earth Mars had been an old world, where civilized peoples had reigned for centuries. While our ancestors were still jumping from limb to limb among the trees in primordial forests and jungles, the water problem on Mars had become acute. The fertile lands were fast turning into deserts for rains had become more and more infrequent, until they had stopped almost entirely. Furthermore, as Mars is flat without mountains or elevations of any sort, there could not be any natural rivers to convey the water to the plains and valleys as is the case on our world. The Martians, seeing utter extermination staring them in the face, proceeded to save their race. They did precisely the same thing as we are already doing in Western America and the Egyptians are doing in Egypt, namely, irrigation of deserts or semi-deserts on a large scale. Our recent Roosevelt dam in Arizona offers a good example of this. Our engineers on earth have to bring the water to the deserts, precisely as the





Boston Receiving Transformer, \$7.50 Variable Condenser, 25 Plates, 52.75 Boston Detectors, \$1.00, \$1.25, \$1.75, \$2.25, \$4.00 Agent for Elector, Jiso, Jizo, Martian engineers must have been doing it for centuries past.

"On earth, however, this is a compara-tively simple matter, for here we have rivers and lakes in abundance which can be tapped with ease. Not so on Mars. The only remaining water there is found around the poles; by sheer necessity, there-fore, the Martians had to go to the poles for their water supply, and this is exactly what our telescopes reveal that they did. For the long, unswerving straight lines which we see are part of the canals bringing the water down from the poles to the desert land there to irrigate it. So far the Lowell observatory has discovered almost 600 canals, but there are doubtless many more. They criss-cross the entire surface of the planet in every conceivable direction. most of them, however, running due north. and south in the direction of the poles. Not only do the canals cross the desert lands, but we see them carried bodily across the dark blue areas which we know to be irrigated vegetation tracts. The fact that the canals run across these areas is another proof that they are not oceans, as had been thought at one time.

"Now the lines which we see running Now the lines which we see fulfing over the planet are really not the canals themselves, but are simply wide strips of vegetation fertilized and kept alive by the water from the canals. The average width of the canals proper Dr. Lowell estimates to be about six miles. There are some of them, however, which are thought to be much wider than this. The length of these canals, however, is stupendous. There are some canals which actually measure 3,400 miles. A great many are over 2,000 miles, long. Dozens of them run for 1,000 miles, and nearly all of the canals run in absolutely straight lines.


"The circular black points, mentioned above, which we see almost invariably at the juncture of one or more canals, are termed oases. They also represent vast tracts of vegetation and probably contain large cities, farms and so forth.

"It must convince the strongest op-ponent of Dr. Lowell's theory, when viewing Mars and its canals through a firstclass telescope, that these wonderfully straight lines cannot by any possible chance be the work of Nature. Its counterpart is found nowhere on earth nor in the heavens. And if by any chance, for argu-ment's sake, these lines should be of a natural origin, so many of them could not for any conceivable cause join and meet as they do and form these exact circular areas. Their artificial origin is too apparent and cannot be otherwise considered to-day. Dr. Lowell's theory has so far withstood the onslaughts of all opponents, as a matter of fact, his explanation is to-

day accepted almost universally. "But how do the Martians move the tre-mendous masses of water through their canals? For, as explained already, Mars is entirely level, and water does not flow on a level surface without a "head." Moreover, during one season it must needs flow from the north towards the equator, when the northern polar snow cap melts under the influence of the sun's heat. During the next season, however, this flow must be re-versed for now the south polar snow cap melts, with a resulting flow of the water

from the south to the north. "But how do the Martians succeed in moving the water? We don't know. Even Professor Lowell is silent on this point. Terrestrial science simply has as yet not advanced enough to offer an explanation.;

"Well, to make a long story short. Flit ternix and I decided to voyage to Planet Mars. My little astronomical lecture was given solely for the purpose of refreshing



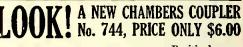
October, 1915


becomes simple when your instructor is the Ornigraph Automatic Transmitter. Combined with a standard key and sounder or Wireless Buzzer, it will send you telegraph mes-sages at a slow speed, which can be increased at will to match the sending of an expert operator as you become more pro-ficient. I Adopted by U.S. Gov't. Made in 4 styles, from \$2.50 up, all accurate. Circular free.

Omnigraph Mfg. Co., 39 L Cortlandt St., New York HIGH TONE ROTARY RUNS 8, 500



Send 4c. for Bulletin B, contains eurrent. many new pieces of a pharatus RADIO APPARATUS COMPANY OF AMERICA Parkway Building, Philadelphia, Pa.





Positively un-equaled for the money. Is 6" high, 6" wide, and 14" over all. Wound with E nameled wire, and has a very unique slider. Wood-work mahogany finished. Try one, you will not be disap-

pointed. 5c. in stamps brings our 64-page illustrated cata-logue, B-B-24. None otherwise.

F. B. Chambers & Co. ²⁰⁴⁶ Arch Street Philadelphia, Pa.







When

-

THE ELECTRICAL EXPERIMENTER

your mind as to Mars in order that future reports which I shall make to you from the planet will be better understood by you "If our 'Interstellar' was able to suc-

ceed in reaching the moon without mishap, I felt sure that the trip to Mars would not be an unduly difficult undertaking. Flitternix was of the same opinion. We calculated that the intervening 50 million miles separating the moon from Mars should be negotiated by our space flyer within 30 days, barring no accidents. While this may seem like a short time to cover such an immense distance, our speed of such an infinense distance, our speed of 1,600,000 miles a day, or 66,666 miles an hour, is only a triffe greater than †the speed of the earth (65,533 miles an hour) as it travels in its orbit around the sun.[†] "We immediately made our preparations

and within six hours after I had emerged from the crater, the 'Interstellar' had left


the moon. "And now for a little surprise! No doubt you noted that my voice does not sound the same as usual. You will have observed, furthermore, that I did not stop talking since I started. To break the news gently to you, I am not talking at all! While you are listening to my voice at this minute, I will be some 1,100,000 miles distant from the moon heading towards distant from the moon heading towards Mars!

"The explanation? Simplicity as usual! "Before leaving in our 'Interstellar' we stretched an immense aerial inside of the canyon, the one of which I spoke to you several days ago. As you will remember, I told you then that it was open but a few feet across its opening at the top. It thus formed a long, narrow slit at the top into which there was little likelihood of meteors dropping, which could destroy the aerial. We stretched four wires in all along the inside of the canyon, spacing the strands six feet apart. Each strand is 6,000 feet long in order to give the required long wave length in transmitting as well as re-ceiving impulses between Mars and the Moon, as well as between the latter and the Earth.

"To this aerial I connected my latest in-vention, by Interplanetarian Radiotomatic. It is nothing but an ingenious adaptation of modern tele-mechanics and works as follows:

"When the aerial receives a certain number of equally spaced dashes an ultra-sensitive detector is actuated upon which in turn operates a gas-valve relay. This relay then closes its contacts, which sets in motion the well-known telegraphone, invented by Poulsen. A second ultra-sensitive detector, also connected to the aerial, is in series with the registering electro-magnets of the telegraphone; in front of these magnets runs the moving steel wire, on which are then recorded the impulses coming in over the aerial. You will observe that no message can thus be recorded unless the original key dashes unlock the telegraphone mechanism. At the end of the message the same number of equally spaced dashes will lock the telegraphone mechanism. The recorded message is now ready for re-transmission at any time desired. This is accomplished in a simple manner too.

"I took our 300-day clock and fastened upon it a contact which would be closed at exactly 11 p.m. every night and would be opened again at 12 o'clock midnight. This contact closes a circuit in which is included the telegraphone mechanism. As soon as it starts the steel wire with its recorded message begins to reel off in front of the two reproducing electro magnets, which in turn are connected with a special telephone receiver. Thus the telephone re-ceiver will begin to talk its message (if



Big Money Electricity

The electrical industries offer wonderful opportunities for boys with a liking for electricity. The salaries paid to trained men are large -promotion comes rapidly, and, best of all, the profession is not overcrowded.

The opening of new lines, from time to time, (such as wireless telegraphy and telephony), promise attractive and paying fields to those who wish to specialize. The will to do and Special Training will bring success to you.

The International Correspondence Schools of Scranton can help to make you an expert in electrical work. Hundreds of boys have already won success through I. C. S. help. You can do the same. Everything is made so clear that you can learn in your spare time, regardless of where you live or what you do. No books to buy.

There's big money in electricity. Get after it by marking and mailing the attached coupon today. Finding out costs you nothing.

Mark the Coupon-NOW

INTERNATIONAL CORRESPONDENCE SCHOOLS

Box 1071 B, SCRANTON, PA.

Explain, without obligation to me, how I can qualify for the position before which I mark X.

| Automobile Running | Stenog. & Typewrit'g | |
|-----------------------|--------------------------|--|
| Motor Boat Running | Bookkeeping | |
| Electrical Engin'er'g | R. R. Accounting | |
| Electric Lighting | Good English for Ev'yone | |
| Electric Railways | Civil Service | |
| Dynamo Running | Architecture | |
| Telep. & Teleg. Eng. | Contracting & Build. | |
| Mechanical Eng'r'g | Structural Engin'g | |
| Mechanical Drafting | Plumb'g & Heat'g | |
| Shop Practice | Civil Engineering | |
| Steam Engineering | Salesmanship | |
| Mine Fore. & Supt. | Advertising | |
| Chemistry | Agriculture | |
| | | |
| Name | | |
| | | |
| Street and No. | | |
| | | |
| City | State | |
| ong biat | | |
| Present Occupation | | |
| | | |

You benefit by mentioning "The Electrical Experimenter" when writing to advertisers.

www.americanradiohistorv.com

299

THE ELECTRICAL EXPERIMENTER



you can get the results you want only with an ExtensionBit Holder. This tool is collapsible -- fits any kit. And that's only one pleasing feature of



MILLERS FALLS **EXTENSION BIT HOLDER Na.6**

Outer sleeve telescopes over inner spindle and engages at intervals of every $1\frac{1}{2}^{\prime\prime}$. Total length, extended, $24^{\prime\prime}$; collapsed, $16\frac{1}{2}^{\prime\prime}$. Chuck follows bits of $\frac{5}{6}^{\prime\prime}$ di-ameter and over into bore, is extremely strong-jawed and grips like a vise.

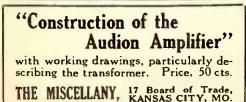
Will Help You Do Better Work Ask your dealer to show yon this tool and also Millers Falls Bit Brace 772, Hand Drill 1980 and Acne Mitre Box. Send for catalog showing complete line.

MILLERS FALLS CO., Millers Falls, Mass. New York Office: 28 Warren St.





Electrolytic Rectifiers Fire Alarm Switch **Boards Approved by** the Dept. of Labor



VEWARK.N.)

one was sent during that day) every evening at 11 o'clock.

"But connected to the telephone receiver are several amplifiers, arranged in cascade. The last amplifier is attached to the mouthpiece of the transmitter of my wireless telephone. Thus the weakest recorded talk on the telegraphone wire will cause the telephone of the last amplifier to talk into the wireless transmitter louder than myself.

"Now my 300-day clock every night at 11 o'clock also closes the contacts of a powerful relay, which in turn operates the generating plant of my wireless telephone, disconnecting it at midnight. Therefore when the amplifier with its telephone begins to talk into the transmitter of the wireless telephone, there will always be enough power to transmit it to you on

Earth. "As soon as we arrive on Mars we will in all probability find all the necessary materials to erect a giant Radio telephone plant, and if we succeed we will send daily messages to the Moon, while my radiotomatic relaying plant will transmit the messages to you every night. I might also mention that my ultra-sensitive detector contains two radio-active substances, making the detector such a marvelously sensitive instrument that it will work a set of amplifiers in cascade when an electric pocket buzzer is operated one hundred and fifty miles away from it, connected to the ground only and using no aerial! "You might say: "Why use the relaying plant on the Moon at all? Why not trans-

mit from Mars to the Earth directly?

"The reason is that when the weak impulses arrive from Mars, after having trav-eled from 50 to 60 million miles, they cannot be sufficiently strong to pass through the Earth's thick atmosphere, always charged with electricity and 'static.' It is far better that the weak impulses should operate the relaying plant first and send out from there very strong impulses which have but to travel some 238,000 miles to

"We tested the plant thoroughly and after we had satisfied ourselves that it would work for at least 300 days I opened the telegraphone circuit and began to register this message to you. It will be the last one which you will receive for 30 days or more. As it must needs take us from five to 10 days to build a transmitting plant on Mars, you need not expect to hear from us for from 35 to 40 days. You might, therefore, commence to 'listen in' beginning with the 35th day from to-night. No message can ever be repeated, for the 'wiping' electro-magnets of the telegraphone wipe out the magnetic impulses from the steel wire as quickly as they pass the transmitting magnets. Neither can you transmit a message to me, for no provisions were made to relay your messages to us when on Mars.

"I will now bid you adieu, my boy. Think of us during the next 30 days! Good-bye-good-bye.....!"

There was a silence for some seconds, and as I was still listening awestruck. I was suddenly startled by another voice breaking in:

"Hallo there Alier, this is Professor Flitternix. How's Yankton? Beastly old town! Was once forced to sleep on a billiard table in the Palace Hotel, as all the rooms were full. The robbers charged me \$2.50 for the "room" plus the regulation rate of 50 cents an hour for the use of the billiard table! Mean town, that Yankton1 Well, good-bye....

There was a snapping noise and the hythmic low sizzling sound stopped rhythmic low sizzling abruptly. All was quiet once more. (To be continued.)

THE AURORA BOREALIS OR THE NORTHERN LIGHTS. (Continued from page 245.)

It is possible to produce an artificial Auroral effect in the laboratory, as Fig. 3 shows. Between the poles of a powerful electro-magnet is placed an exhausted glass bulb. When a high-voltage electric current is connected with such an exhausted globe in the manner shown and also when the magnetic flux in the magnets is caused to pass through the bulb, a remarkable change takes place, which has considerable bearing on the apparent action occurring in the Aurora Borealis as seen in nature. The artificial Auroras produced in the exhausted bulb, as here described, take a spiral form, the spirals tending to point toward the magnetic poles. This seems to confirm the theory that the streamers of the Aurora Borealis in nature are composed of electrons, descending to the outer gaseous envelope of the earth sometimes from a height as great as 300 miles. These spiral down, following the lines of magnetic force, toward the poles; the spiral at the same time gradually closing up and decreasing in diameter as the field strength increases. The luminous globe becomes brighter, due to this concentration and the improved conductivity which results; a combined effect of the magnetic and electric fields which are strongest at the poles, also helping to increase the conductivity. In the proximity or neighborhood of the conducting layer the Auroral streamers or rays come to an end, as the electrons or electrically charged particles then return upon their paths and spiral up again.

Regarding the state of the electrical charge in the atmosphere surrounding the earth at the periods when the Aurora Borealis occurs it was found by Andree, who made careful measurements with a sensitive electrometer, that before the appearance of an Aurora, the positive elec-tric potential of the atmosphere diminished abruptly and in some cases it even became "negative." This also usually occurs when rt rains, but after a rain storm the positive charge in the atmosphere generally returns promptly. When the Aurora takes place, the atmospheric potential takes up as before and quite rapidly a high-positive elec-tro-static value. Thus we see that the Aurora Borealis does affect directly the electrical equilibrium of our globe, and therefore it is perceived how it can affect without any function the electrical tale without any question the electrical telegraph lines and wireless systems built by man, and which use, of course, in any case a power which is but an infinitesimal fraction of the vast amount of energy involved in such effects as the Aurora Borealis.

THE GRAVITATION NULLIFIER. (Continued from page 251.)

ing together, drifting as aimlessly as thistledown and all shrieking in terror. Guns and wagons were overturned or wafted away by maddened, frantic teams. The whole line as that gyroplane passed over it went into such confusion as only a terrific tornado could have caused.

Cawthorne swept ahead, his orders be-ing to block the railroad. As he passed over the yards at Caliente and put the nullifier into action switching engines lost their traction and either spun their driving wheels uselessly or wobbled off the tracks, piling great loaded cars against each other like bales of cotton-batten. G.N.2 was less than half a minute gliding back and forth over that yard, and it took the enemy four days to restore working conditions.

On again, down the line, stalling the first train but allowing the hundreds of tons



weight of the following train to crash into the first. On again, through the Vegas Canyon, where a half-gale of wind distributed feather-weight moguls and freight sides of the mountains. Another train of 17 coaches loaded with troops fluttered away—all coupled—across the St. Piedras divide, where it straddled the summit, lying on its side. But, except for some wrenches and sprains, not a man was hurt, for there was not an ounce of weight in the entire outfit, men or cars.

On again, across the wild, arid Tepe-guaras plains, where they sent 3,000 of Cabellero's Mexican warriors and horses fluttering in the air like dead leaves, and howling to every saint in the calendar and many who are not there—to save them. On again, over the Allies' headquarters, where the Jap general, Kioki, and his Chinese ally, Lu Kien, were wafted from a council of war, clinging tenaciously to their camp seats, the Jap settling with sadly ruffled dignity on the flat roof of a 'dobe ranch house, the Chinese drifting against the gyroplane, which had circled down to 400 feet, and where welcoming hands stowed him in the frame—a prisoner for General Illington.

In advance of the G.N.2 flew two aero-planes, from which were dropped the atplanes, from which were dropped the at-tractor pellets whenever they came in ad-vance of a train or passed an occupied siding. Then, as Cawthorne followed, his nullifier threw those trains into most ap-palling confusion. At Mirau Nuevas the operation of this influence, helped by a strong breeze, lifted and deposited an enormous ore bin and the terminal ma-chinery of a great aerial cableway along the main line tracks. In four hours the the main line tracks. In four hours the G.N.2 had blocked 300 miles of railroad at over 40 points.

They turned back, following a direct air line over the mountains to Illington's headquarters. Cawthorne reported amid deep and fervid congratulations, and then laid off for a rest. For nearly 60 hours his head had not touched a pillow.

Six hours later-it seemed but six minutes to him-Capt. Berger came to the tent and aroused him, with the news that the general had received an important dis-patch from Washington and wished to see him.

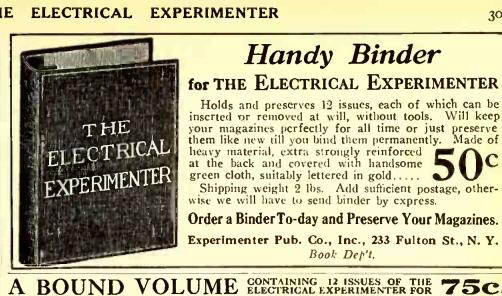
"Captain !" exclaimed the general as Cawthorne half staggered into the room, "I

felt it necessary to inform you of this at once." He held out a dispatch: "To Brig. Gen. N. C. Illington, in com-mand of the Fifth Division at Montova: "Your report on the work of the Caw-thorne nullifiers received. Hearty con-gratulations. It is advisable that immedi-ate action be taken against the anamy's gratulations. It is advisable that immedi-ate action be taken against the enemy's transports and battleships now in the Gulf of Mexico. You will detail Capt. Caw-thorne and his party, with ample escort, to proceed to the Gulf and report to Ad-miral Young for operation against those chins

ships. "By order of the President. "JOHN J. SMITH, Secretary of War." Cawthorne stared blankly and muttered: "Impossible, general! The nullifier can operate only on land. We have not dis-covered why, but we know that water is a perfect insulator against the electric zone which counteracts the gravitation. The attempt would be useless! The Navy will have to be depended on to clean out the Gulf—unless—" "Unless what, captain?"

"Unless What, Captain," "Unless I can at once go North to my experimental shops. Did you ever hear of the Poniatowski Arc, sir?" "Never!"

Cawthorne smiled grimly. "I think that





On your absolute guarantee that your 20 Lesson Wireless Course is just as described by you, you may send me same *FREE*. You are to send me this Course at once, all charges paid, and enter my name for a full year's subscription to the *Electrical Experimenter*, 12 numbers, for which I enclose \$1.00, the price of the Electrical Experimenter alone.

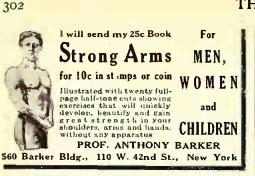
(If a 2-year subscription is desired, enclose \$2.00.)

My name is.....

*Canada and Foreign Countries, \$1.25-2 years, \$2.50.

You benefit by mentioning "The Electrical Experimenter" when writing to advertisers.

My address is.....



BUILD America Must Rely on Her BOYS



STT.CURTISS tise Flying Boat 25c. Cecil Peoli Racer 25c. FCURTISS tise flying Boat 25c. Cecil Peoli Racer 25c. FCURTISS tise flying Boat 25c. Cecil Peoli Racer 25c. FCURTISS tise flying Boat 25c. Cecil Peoli Racer 25c. FCURTISS tise flying Boat 25c. Cecil Peoli Racer 25c.

FLYING Complete Set of Six — \$1.25 postpaid. BOAT Complete 48 page Catalog of "Ideal" Mode Aeroplanes and Supplies, 5c. LEAL AEROPLANE & SUPPLY CO., 76-82 W. Broadway, N. Y.





Don't Throw Away Your Worn Tires

You can get 5,000 miles more service from them.

For over three years European Motorists have heen getting from 10,000 to 15,000 miles out of their tires by "half-soling" them with Steel Studded Treads, just as we half-sole our shoes when the first sole gets thin. In the past s months over 20,000 American Motorists have followed their example and are saving \$50,00 to \$200,00 a year in tire expense.

Guaranteed 5,000 Miles without Puncture

Absolute freedom from tire worry—blowouts, punctures, rimeats and rotwear climinated—no matter whether your tires are old or new you should put on Durable Treads at once—they cover your thres from rim to rim—nothing can work in hetween—that's why we guarantee them as we do.

We shall be used as a way be supported as we do. WE SHIP ON APPROVAL—prepay the express and allow you to be the judge. Durahle Treads are casily applied in your own garage in 30 minutes without extra tools. SPECIAL DISCOUNT to motorists in new terri-tory on first shipment direct form the factory. Mail the coupon today and we'll send you full information, sample, and copy of signed guar-antee without any obligation to you.

COLORADO TIRE & LEATHER CO. 109 Tread Bldg., Denver, Colo, Dept. 19, Box 228, Chicago, Ill. 910 Woolworth Bldg, New York.

--- Mail This Today --

| man may rouge ===== | | |
|--|--|--|
| Colorado Tire & Leather Co., 109 Tread Bldg., Denver, Colo. | | |
| Dept. 19. Box 228. Chicago, 111. 910 Woolworth Bldg., New York. | | |
| Gentlemen: | | |
| Please send me, without any obligation, full in- | | |
| formation, sample and copy of signed guarantee for 5.000 miles. | | |
| Name | | |
| Address | | |
| | | |
| My Tire Sizes are | | |

not one man in a thousand has, although it was discovered several years ago, but suspected only of capabilities for long-distance signaling. "But"—his voice sank into very low, earnest tones—"I know that with the apparatus we have completed in our shops you on land or an admiral at sea would have as full control over the firing of the enemy's guns as the enemy himself has!" The general dropped back in his chair.

"What! Another ghastly invention?" "Exactly! If I can have leave of ab-

sence for ten days-perhaps a little longer, and take Kilroth with me, I think that I can bring you the power to not only coun-termand every order of the enemy's commanders, but to issue the orders yourself with the certainty that they will be obeyed. The gyroplanes and nullifiers will be obeyed. The gyroplanes and nullifiers will be here to use if needed again, and Capt. Berger is fully capable of handling them." The general grunted hoarsely: "I've got to believe you, Cawthorne! I've got to! Your perspects shall be made out of the server."

Your passports shall be made out at once !" (The End.)

A POWERFUL ELECTRO MAGNET FOR BATTERIES. (Continued from page 272.)

N. and S. poles. When the current passes around the coil in a *clockwise* direction (i.e., right-hand), the magnetic pole produced is a South one in a direction toward the reader. Every magnet has two poles of opposite polarity, no matter how small it may be. Unlike magnetic poles attract each other and, conjointly, like poles repel each other, as indicated at Fig. 3 B, where the S. pole of a magnet is attracting the N. pole of the magnetized steel compass needle. The end of the compass needle that points toward the north magnetic pole of the earth is. strictly speaking, the "north seeking pole," or the actual "south" pole of the magnetic needle, as only unlike poles attract each other.

WITH THE "AD MAN,"

Along about the time when as a boy I first became a reader of magazines I can remember how people looked upon the ads. found in them. My dad used to tear the advertising pages out and occasionally use them for shaving paper, but most times the stove would get them. Those days when mother saw a department store "ad." she always remarked, "Well they say it's worth \$2.50 but I'll bet it isn't worth aven worth \$2.50, but I'll bet it isn't worth even as much as they ask, and Lord knows the price is low enough." Those were the views, and the result was that advertising didn't pay as well as to-day, for the confidence of people was lacking, due, of course, to the belief held by many advertisers that people wouldn't believe all they said on paper anyhow, so they had better exaggerate a bit. Well, they did exaggerate all right, but most of them forgot when to quit.

It's different to-day. When Ma sees an ad. now in a good magazine and it looks as though a real bargain is advertised, she sends right off for it, because she realizes that no good magazine would think of carrying the advertisement of a non-reliable concern. Therefore when you see an advertisement in *The Electrical Ex-perimenter* you need have no computction about sending an advertiser your money, for the publishers of *The Electrical Ex*perimenter absolutely and unquestionably guarantee the integrity of every advertiser in his dealings with their subscribers.

Read this last paragraph twice—it's worth while, and above all, it means that you, can absolutely rely on the advertise-ment of every advertiser in *The Electrical* MILTON HYMES. Experimenter.



You benefit by mentioning "The Electrical Experimenter" when writing to advertisers.

October, 1915

Scientific Exchange Columns

UNDOUBTEDLY you have at the present time some things for which you have no further use. Do you wish to sell these things or exchange them for something, for which you have immediate use? There is no surer and quicker way to do this than by advertising your articles in these columns. The Very people, the Only people, who could possibly have a use for your things read this journal. More than 30,000 interested people will see your ad. It is further-more the cheapest advertising medium for you in the country. Dealers' advertising accepted in Opportunity Exchange Columns only

The rates are: One cent per word (name and address to be counted) minimum space 3 lines. Count about 7 words to the line. **Bemittance must accompany all orders.** We reserve to ourselves the right to reluse any advertisement which we consider misleading or objectionable. Advertisements for the November issue should reach us not later than October 5th. The Classified Columns of "The Electrical Experimenter" Bring Positive Results.

TO SELL — One telescope, 3 fect long, special lens, good condition. Premo camera, pictures $2\frac{1}{2}x$ 3 in.; guaranteed; cost \$1.50. Both for \$1.55 pre-paid. Richard Guillard, 1719 Pendleton St., Colum-bia, S. C.

I WILL TRADE a complete whreless set, con-sisting of the following articles for an Indian or Harley Davison motorcycle of late model and in good condition: Londing coll, receiving transform-er, 3 detectors, potentiometer fixed condenser, 2 va-riable condensers, spark coll, gap key, magneto, Holtzer-Cahot receivers, telegraph key and sounder and a 32-cal. revolver. Address Herbert Ewing, Polnt Marion, Pa. Box No. 62.

HAVE complete wireless set, racing bicycle, mlscellaneous electrical goods, two revolvers. Want motorcycle, or make offer. Will also sell separate-iy. All correspondence answered. Maurice Gelh, 74 East 116th St., New York City.

FOR SALE-Wireless outfit. Has single slide tuner, electrolytic detector, peroxide detector, con-denser, two-point detector switch, potentiometer. Monnted and connected. Price, \$6, or will sell parts separately, Box \$4, Newburyport, Mass.

WILL EXCHANGE—\$5 Seneca plate camera for epark coil or dynamo. Write to Elmer Dries, 205 S. Market St., Shamokin, Pa.

OLD jump spark coil, telephone generator and re-ceiver, home-made tuning coil, Popular Mcchanics 1913, lithograph locomotive model. Will sell or exchange for wireless goods. Ralpb L. Kunau, Sabula, Iowa.

FOR SALE OR EXCHANGE-New \$7 electric mi-FOR SALE OR EXCHANGE—New \$7 electric mi-croscope, projector; guaranteed; ¾-inch coil, wire-less key, loading coil with switches; \$3 Murdock variable, spark gaps, powerful battery motor, ex-cellent portable receiving set, stamp collection 1,000 rare varieties. Want Brandes Transatlantic phones and wireless apparatus. Write D. Goodman, 118 Seventh Ave., McKeesport, Pa.

WILL EXCHANGE—A 1-K.W. closed-core, bigb voltage transformer and cash for a Type "D" re-celving transformer, De Luxe or Blitzen tuner. All correspondence or propositions answered immediate-ly. John B. Hawley, Jr., 912 College Ave., Fort Worth ly. John Worth, Tex.

WILL SELL-3,000-meter mahogany, factory-made loose coupler, new type S Dynamo-Motor cheap; Gravity cells, variable coudenser printing press motors; can use spark coll. Write auyway. Carl Barnckol, 2317 Milwaukee Ave., Chicago, Ill.

FOR SALE OR EXCHANGE—\$45 E. I. wireless goods, shotgun, 8-volt dynamo, 400 exposure kodak, Oliver typewriter, Electric vacuum cleaner, 8-incb fan, Moving picture camera and outfit. Verner Hicks Marian II Hicks, Marion, Ill.

FOR SALE-\$17 takes Blitzen receiving set in perfect condition, without phones. If interested write Chester Fuss, Little Valley, N. Y.

FOR SALE—Fleming valve detector, new, \$3, cost \$6: 1-inch Bulldog coil, with extra large platinum points, \$2.50; No. 9240 Sending condenser, \$1.50; Polarized relay, 50 ohms, \$2.50. Every-thing good as new. Max Kuhne, 94 River St., thing good as new. Hoboken, N. J.

FOR SALE-1/4-incb Spark Coil, \$1.35, postpaid; Spanlding single end punching hag cover, 50c,; both good condition. Paul S. Potter, Riceville, Iowa.

WILL EXCHANGE—New three slider Tuning Coll, 8 x 12 inches, tested for Arlington, for serv-lees any live boy can render. For Sale, slightly used ½-kilowatt "Blitzen" transformer. Lloyd Gress, Pitman, N. J.

WHAT have you to trade? Join my Bureau of Trades. Have over 500 members: trades arranged anywhere. Send for full particulars. 3820 Lee Ave., St. Louis, Mo.

TYPEWRITER—Cost \$100. Good as new. Will strange for \$18 Camera. Electrical goods, Books, Mall-order Goods, Musical Instruments, Athletic goods, Bicycle, Automobile Accessories; \$18 Cash, or Offer. What have you? Write. Particulars FREE. H. Victor King, Box 3461, Boston, Mass.

FOR SALE-Clapp Eastham Ferron Detector, \$5; Manhattan tubular condenser, \$3.50; Brownie No. 2 Camera, \$2; or what am I offered? Wm. Mat-thews, care Walbridge & Co. Buffalo, N. Y.

FOR SALE — \$15.00 Murdock loose coupler, pri-mary rewould with 140 turns and tapped to two teu-point switches on hard rubber plate. Worth \$20; will sell for \$10. Murdock tuning coil rewound as 2,000 meter loader with nine-point switch, sild-ers removed; \$2.50; \$18 tense of Dietzgen drafting instruments; good as new; \$7.50. Edwin L. Powell, 1206 E. Capitol, Washington, D. C.

EXCHANGE-One complete wireless receiving outfit. Want came or gasoline engine; prefer cycle engine, or what have you? All lette swered. Randall O'Brien, Louisiana, Mo. letters an-

FOR SALE — Brand new wheeless ontift instra-ments; never used. For particulars, write L. J. Becker, P. O. Box 339, Galveston, Tex.

WANTED-E. I. Co.'s 1/2 K.W. transformer coll No. 8060. Must be in good condition. Write. Lloyd Copp, Center, Ind.

HAVE \$9 worth of American model builder. Would like good loose coupler, or what have you? Collins, Gran Ville, Mich. William

FOR SALE—X-Ray tube in good condition; dia., 4 inches; will sell for \$2.75 prepaid; also step-down transformer, \$3 prepaid. Write C. A. Barley, 708 Dolphin St., Baltimore, Md.

FOR SALE—Name plates, battery, shunt, phones, actial, ground, on, off; 2c. a piece. Henry G. Asch-brenner, 7617 Carpenter St., Chicago, Ill.

WOULD like to purchase, second-hand, a Ritchie induction coil; 4 in. or 5 in. spark; good condition. Apt. 9, 2103 N St., N. W., Washington, D. C.

FOR SALE-1,200 meter, loose coupler, \$2.25; $\frac{1}{2^{-1}}$ inch coil, \$1.50; fixed condenser, 25c.; plate condenser, 35c.; upright detector, 60c.; Simplex tyrewriter, 60c. C. Stanley, 405 Jersey St., Buffalo, N. Y.

FIRST REMITTANCE of \$1 gets a coherer and decoherer complete; never used; postpaid. Instru-ment worth \$2 when new. Wm. D. Wagner, 123 W. 4th St., Duluth, Minn.

WILL EXCHANGE—A 6-volt, 80-ampere Williard storage battery for polarized relay or phonograph, or what have you? Samuel Cohen, 1936 Pitkin Ave., Brooklyn, N. Y.

FOR SALE-A Baker electric coupe in first-class condition with new lattcries; three passenger. On account of illness of owner, will sell at hargain price of \$500; cost new, \$3,200. S. Gernshack, 817 West End Ave., New York City.

WANTED-One Buildog 1 inch or 1½-incb Spark bil. I. Wiley, 1214 E. Madison St., Portland, Ore, Coil.

Conl. 1. Wiley, 1214 E. Madison St., Portland, Ore, FOR SALE-Resonator, 75c.; Potentiometer, 75c.; Helix, 75c.; Variable Fixed Condenser, 75c.; Fixed Condenser, 25c.; Galena Detector, 50c. Leighton Gilbert, Bristol, N. Y. FOR SALE-A complete wireless sending and receiving-outfit. Cost me \$40. Will send for \$20. For complete list of instruments send to following address: Horace Hinz, 327 Old Bergen Road, Jer-sev City, N. J.

FOR TRADE OR SALE-Good D. C. Fan, fourth

sev City, N. J. FOR TRADE OR SALE—Good D. C. Fan, fourth K. W. Transformer, fine Alto Saxophone, Revolver, etc. Will trade some of these for a good Micro-scope. Also want Camera, Storage Battery Motor, N-Ray Outfit, etc. Seud your list and make offers. L. Smith. Oak St., Ashland, Ore. BARGAIN—Daily Life of a Railway Mail Clerk, Modern Business Penuanship, New. Commercial Arithmetic, Civil Service Manuals 1, 2 and 3. \$3 takes entire lot. Mark Kistler, Centreport, Pa. FOR SALE—1 De Forest Audion Detector (with new hulb and hatteries), \$15: an E. I. Co. 5,000-meter londing coil, \$1.50: Fixed variable condenser, \$1: oscillation transformer, \$5; Variable condenser, \$2: a Bunnell Mascot Rotary variable condenser, \$2: a Bunnel Mascot Rotary variable condenser, \$2: a 5.000-meter navy type loose Compler, \$5; These instruments are in first-class condition. Other apparatus on abbleation. If interested write George D. Todd, Jr., New Albany, Ind. II.0-volt, 125-cycle "Emerson" Fan Motor, one A. C. 100-volt, 125-cycle "Emerson" Fan Motor, one Vol-ume of "Practical Electrical Review and Western Electrician" and some cash.- Will exchange for any first-class wireless apparatus; want phones and Audion Detvetor. What have you? John Klid, 421 Leslie Ave., Niles, Ohio.

READERS — 1 want the following magazines: Popular Electrics, 1908, from heginning to Septem-ber, 1909; January Bubiers Nat. Electrician, 1906; June Elec. & Mechs, 1908; January, 1909; April, 1911; October, 1912; August Elec. Experimenter; 1913, January to April: 1914, January and April. For these will give 40 Elec. Mag., 2,000-ohn head-set, or cash. Harold E. Hickey, 1435 Howard St., Philadelphia, Pa. set, or cash. Ha Philadelphia, Pa.

NAVY Type Loose Coupler; new; \$8. Also com-plete partable set. What have you to exchange? Hathaway, 856 Fulton St., Brooklyn, N. Y.

FOR SALE OR EXCHANGE—Westinghouse step-down transformer, type A, 10-volt amperes, 60 to 133 cycles; in A1 condition. Will exchange for Type O Crystaloi, or 2-inch coll. W. Beattle, 5171/2 Chestnut St., Lehanon, Pa.

FOR SALE—Two good electric motors in first-elass condition; 1-12 horsepower, \$5; 1-6 horsepower, \$8, 800 feet of good comedy moving picture film, \$4. 11. David, 711 S. Kelzic Ave., Chicago, 111.

I WILL EXCHANGE a high-grade cornet for half or quarter K.W. wireless transformer. Have a lot of copper ribbon for sending transformers. Will sell it out at 3 cents per foot. Henry Graves, Jr., Geneva, N. Y. Няуе

SALE OR EXCHANGE—One Weeden toy motor; 1-20 ohm sounder; 2-50 ohm relays; 1 small Leyden jar; 1 D.P.S.T. switch; 1 voltmeter; 1 telephone transmitter. Alexander V. Bollerer, 77 Linwood St., New Britain, Conn.

WILL SWAP electrical chemistry and hooks on physics for anything useful. Henry Priebe, Kent, Ohio.

WANTED — One-inch spark coil and gap; good condition. Have electric engine and car, 80 feet track; one railway switch: same as new: value, \$9. L. D. Smith, 28 Poinier St., Newark, N. J.

EXCHANGE — A Gem adding machine in good working condition; cost \$10. Want a pair Brandes Transatlantic phones or a good 110-volt Universal motor speed range from 3,000 to 3,000 r.p.m. with load. O. W. Nelson, 4333 Elm St., Calumet, Micb.

FOR SALE—Two one-inch coils, \$2.50 each; two small motors. 50c. each; quarter-inch coil, 75c. Moershfelder, 34 Ketchum Pl., Buffalo, N. Y.

FOR SALE—Four H.P. Excelsior motor cycle en-gine with carb., \$15; 4 H.P., 2 cycle, 3 port en-gine; use as stationary, marine or portable, with carh. coil-less oil cups; used very little; \$25; one set cycle car wheels, axles, tires and tubes, set of steel castings for four cantilever Krupp springs, \$60. For further description, E. W. Jenny, 3821 W. 34th St., Cleveland, Obio.

FOR SALE—Complete Wireless Ontfit. Consists of double stide tuner, condenser, potentiometer, detector, buzzer, 1,000-obm receiver, 1½-inch coil, fluted zinc gans, belix, condenser and key. All mounted on suitable base. No home-made instru-ments. \$6. Portable receiving set, consists of lonse coupler, galena detector, condenser; all in good ease, \$2.50. Motors, telephones, cameras, aerial and magnet wire. Write for particulars or send noney. Everything guaranteed. Paul Wood-ward, Rodney, Iowa. ward, Rodney, Iowa.

WANTED-2.000-obm headset, or one good loose coupler. Have relay marked 200 ohms and sounder marked 20 ohms. Will trade for any of the above, or will sell cheap. Wilher E. Dittemore, Redmond, Ore.

SALE OR EXCHANGE—Complete wireless set, consisting of 1-inch coil, helix, gap, condenser, key, actial switch, donhle slide tuner, galena de-tector, receiving condenser, single headset, Brandes 1,000-0hm receivers, bindling posts. Will either sell or exchange for Audion or Variable condensers. Jeter, Pinkston, Valdosta, Ga.

EXCHANGE—Murdock Tuner, variable, cash for ½ K. W. condenser; also other apparatus to ex-change for good transformer. Give description to Arthur Sacka, 2670 E. 40th St., Cleveland, Ohfo.

FOR SALE-Large Electro tuner, \$1.75; variom-cler, 50c.; 11-plate variable condenser, 75c.; 9-volt rotary gap (8 electrodes), \$2.50. All instruments In excellent condition. Stuart W. Pierson, Car-rollton. III rollton, Ill.

A COMBINATION 4 x 5 or 5 x 8 Plate Camera (Tripod, one French and one Morrison Wide Angle Lens (each cost \$25), Plate Holders, carrying cases, etc.; a bargain. W. E. Day, Pittsfield, Mass.

I HAVE 3 transmitters, 2 ringing Exes, 2 tele-phone receivers, 1 desk telephone, 1 Edison Pri-mary battery, 1 telephone generator worth \$25. Will swap for wireless set or apparatus. R. C. Bayley, 16 Main St., Plymouth, N. H.

FOR SALE—Set Ives Electric Train, 3 pieces; 8 Curve, 10 Straight, Third Rail Track, practi-cally new, worth \$6, will sell for \$3.50. H. Ananiantz, 700 West Washington, Los Angeles, Cal

WANTED-A 2,000-ohm double headset, each re-ceiver 2,000 ohms. R. B. Watt, Box 1, Staple-ton, N. Y.

ton, N. Y. FOR SALE OR EXCHANGE—Rotary Spark gap to work on dry batterles, Geissler tube, Harper's Aircraft Book, Sburk gab, set of Meccano No. 3. Carl Scternfeld, 305 Lexington Ave., New York. FOR SALE—Omigraph Dunduplex transmitter, sounders, relays, keys, aerial insulators, small motor, tape transmitter and wireless goods. Write for list. John L. Bowman, Reinholds, Pa.

for list. John L. Bowman, Reinholds, Pa. FOR SALE---\$14 electric railway, \$5; \$2 omnl-graph, \$1; \$6 worth Magic, \$3.50; two \$2 stamp albums, \$1 each. For particulars write Franklyn Stratford, Bentley Ave., Jersey City, N. J. FOR SALE--2 Electrolytic Detectors (new), \$1 each; 1 Three Slide Tuner, \$2; 1 Toy Motor, 50c. All in perfect condition. Miles F. Ham, 21 Crosby St., Augusta, Me. FOR SALE OR EXCHANGE--160 Watt set, value \$15; 400 watt impregnated condenser, \$8; Davis battery motor, \$4; Stevens single-shot rifle, \$7. Write for list. Money or transmitting appa-ratus wanted. Make offer. II. Smeltzer, Norwood, Mass.

ELECTRICAL—35 K.W. Westinghouse Alternator, right for a small town plant, \$300 in payments of \$20 per montb. 18 K.W. 220 volt direct current generator will carry 900 regular 16 candle Tungsten lamps, \$200 in payments of \$15 per montb. 16 cells atorage battery in good condition \$35. Elec-tric Bath Cabinet \$25. Box M, Troy, Ohio.

Advertisements for November issue should reach us not later than Oct. 5.

BOOKS

YOU

Never will be able to understand yourself, much less GOD'S PERPLEXING WAYS, nor a great many other problems of LIFE and AFTER-LIFE, unless you read the results of thirty years' inves-tigation by Erardus Sagra, entitled "THE MIGHT OF TRUTH"; a production in as concise a form as possible: not based on imagination or possibility (called hypothesis) but on plain self-evidence; writ-ten in popular language; and, so far, not refuted by the most eminent men of sclence or religion, for the simple reason that they learned the Truth, which in itself is Divine. A progressive reader says: "You do not know how much help and satis-faction the results of your investigations gave me." Another reader said: "Your production "THE MIGHT OF TRUTH.' is the most heautiful book I ever read." Index and first 4 pages Mailed Free on application; and if you save this copy of THE ELECTRICAL EXPERIMENTER you can save 50c. (the retail price is \$1).

(the retail price is \$1). In case you order "THE MIGHT OF TRUTH," enclose this announcement with your order, which will take a few days to fill. Money refunded if anyone can prove an untruth in this announcement. Address M. T. Dept., Box 2034, Middle City Sta., Philadelphia, Pa. Philadelphia, Pa.

HAVE YOU SEEN A COPY -- Amateur Photo-grapher's Weekly, \$1 per year; weekly prize com-petitions; criticisms; print exchange; illustrated; many features. Three months' subscription 25c. Amateur Photographer's Weekly, 915 Schofield Bldg., Cleveland, Ohio.

360 POPULAR TOASTS-Selections suitable for all occasions; just what you need at an evening supper; 10c. Wedge Manufacturing Co., "KM.," Binghamton, N. Y.

FORMULAS

ANY FORMULA you want; 20 cents. Powell, 1206 E. Capitol, Washington, D. C. Edwin

BOYS-Make a small electric stove; easy to make; uses ordinary house current; dime.for complete di-rections. Richard Galllard, 1719 Pendleton St., Co-lumbia, S. C.

FOR SALE OR EXCHANGE-Stevens' "Favour-ite" 22 cal. rifle, value \$3; will trade for Crystaloi or Radioson Detectors. Gartz Windenburgh, Lamont, Iowa.

EXCHANGE—Brass upright Microscope, \$1.75; Kodak, Premo Jr. No. 1, 2½ x 3½, \$1.80. Want Loose Coubler, not home-made. Porter Bennett, Mesquite, Tex.

FOR SALE-12-H. P., 110-volt A. C. motor, \$27.50. Will buy or trade 2-inch coil. C. P. Kel-ley, Irving, Ill.

FOR SALE--4 x 5 print washer, used once; two 8 x 10 trays, dark room lamp, Drake's Multiple Picture attachment, size 4 x 5; acetylene bicycle lamp; Year 1913 Scientific American, Spaulding's Note, Speller. Write for description and prices. Donald L. Zook, Denver, Ind.

FOR SALE—First-class wireless set at mod-erate price. Write for particulars. Gogerty, 210 Reid Ave., Brooklyn, N. Y.

FIRST MONEY ORDER for \$10 takes either my 16-V. dynamo or 1/4-11. P., 110-V. D. C. Motor or 1-H. P. Gas Engine. Maurice Lane, Geneseo, 111.

FOR SALE—One Electro Loading Coil, \$1.75; one Electro Loose Coupler, \$2.25; one No. 2 Brownie Camera, \$1.60; all for \$5. Merwin Finkel-stein, 308 Eddy St., Ithaca, N. Y.

FOR EXCHANGE—Eastman folding kodak, Med-ical Coil, Stepdown Type "N" transformer, cost \$4; Electro and Delta electric bicycle lamps, Book "Practical Electricity," cost \$2; two electro mag-nets; all goods new; value \$23. Exchange for good wireless receiving set. Write and tell what you bave. Ray M. Casper, 621 E. Innis St., Salisbury, N. C.

EXCHANGE—Variable Condenser for Telegraph Instrument, Switch Block, Sillcon Detector and Fixed Condenser for Telegraph Instrument; Mur-dock Spark Gap and Buzzer for samc. Harold Bonney, 103 Spruce St., Pana, 111.

EXCHANGE—Solar bleycle lamp, cost \$2.50, for water motor, standard thread faucet. B. Bergman, 120 N. 109th St., Chicago, III.

FOR SALE OR EXCHANGE-Loose Coupler, tuners and other wireless apparatus; have a num-her of pieces. Make offer. William Lesky, 2800 Suyder Ave., Philadelphia, Pa.

FOR SALE—Entirely new pumping outfit, 11/2 H. P. engine, 10-foot belt pumpiack, \$26; good coaster brake bicycle, \$9. Frank Fish, Geary, Okla. R 1.

FOR SALE OR EXCHANGE—One Spark Gap mounted on marble base, 50c.; one Cat Whisker Detector mounted on slate base, 60c. R. A. Clapp, Groton, N. Y.

FOR SALE OR EXCHANGE-One motor and bicycle. Write for particulars. Lloyd W. Cam-eron, West Collingswood, N. J.

FOR SALE OR EXCHANGE—Sending and Re-ceiving set. All in good condition. Write for information. Anythony G. Jurincic, 9550 Commer-cial Ave., Chicago, 111.

FOR SALE—3A Brownie Camera (post card size). It is brand new; has never been used. Price \$9, if taken at once. E. Haugerud, Scap-poose, Ore.

FOR SALE OR EXCHANGE—Chemical labora-tory outfit. nearly 300 pieces; will sell whole or in part. 8 Vol. Cyclopedia, 1. C. S. Text-books of Chemistry and Electrical Engineering. Also other books and articles. Sell cheap for cash. Will exchange for suitable articles of equal value. Complete lists exchanged. M. Wand, 118 Crane St., Schenectady, N. Y.

WANTED-Receiving and sending instruments. Transformers from 1-6 K .W. to 1 K. W., Vari-able condensers, etc. Have one set of six books of the Practical Reference Library (fine), Auto-mobile course, rifle, relay, omnigraph, story books, camera, revolver, home-made voltmeter, ammeter, galvanometer, Wheatstone Bridge and old maga-zines. Walter Franseen, Woodhull, 111.

WANTEI)—Crystoli detector and variable con-denser by September 20 for portable set (2-switch navy type tuner, detector and condenser), moving picture machine (electric), value \$4.50; ½/incb spark coil, in excellent condition. Thomas Steringer, 260 Hudson St., New York.

FOR SALE—Duck's new 1915 Detector with sill-con, 1 New Rotary Spark Gap; never been nsed, All for \$5 cash. M. H. Chapman, Baldwinsville, N. Y.

MAVE 1/2-inch Coil, zinc Gap, strap key, 4-plate condenser. Trade for loose coupler or Brandes receiver and Double headband. Garwood, 84 King East. Toronto, Canada.

WANTED-To buy a few Geissler or vacuum tubes, also an X-Ray tube. Albin Lundquist, Cable, Wis.

EXCHANGE—One Companion Lathe and Scroll saw in good shape, price, new, \$8.50, for 2-inch Spark coll or other electrical apparatus. Leland Jones, Warrensburg, Mo.

dress to be counted.

Opportunity Exchange

FORMULAS

INKS-8c., 4-25c. 1'. Waldie, 21 Woodbury, Beverly, Mass.

FREE—Six valuable formulas. Easy to make-metal polish, "Resisto" cement, transparent soap, washing compound, eczema treatment, complexion heautifier. Send 2c. stamp. Daley & Meyer, 688 President St., Brooklyn, N. X.

HOW to nickel plate. Formula, \$0.50. E. F. Ball & Co., Buckland, Conn.

FOR INVENTORS

DRAWINGS made for inventors. Cons Engineer, EE-3240 Seminary Ave., Chicago. Consulting

HELP WANTED

EARN MONEY at the fairs; instructions, 50c. E. F. Ball & Co., Buckland, Conn.

MISCELLANEOUS

THERE is but one Telegraph School that places all graduates direct in the Railway Telegraph serv-ice. It is Pelnars, Madison, Wis.

A POWERFUL oxy-hyd. dissolving view stereop-A FOWERTED DAY-DYG. GISSOLVING VIEW STEPEOD-ticon outfit capable of making a 40-foot picture; complete with lecture sets and large assortment of colored dissolving views; a rare chance to get a large outfit at small price. W. E. Day, Pittsfield, Masa Mass.

FREE DEVELOPING—Postcards, prints, 2c.; 8x10 mlargements, 20c.; coin. Emil Sprauer, Hamilton, Ohio.

25 POST CARDS-No two alike; 10c. Chas. Phil-dius, 510 East 120th St., New York.

MODELS

"MODELS, dies and manufacturing for inventors, by builders of "Tools That Work." La Croix Tool Co., 214 N. 21st St., St. Louis, Mo.

MODELS

Rate is 4c. per word, name and ad-

GASOLINE and Steam Engines, 1-10 to 10 H.P. engine castings. Dynamos and motors, 1-30 H.P. up. Complete electric light plants, \$35. Send stamp for Bulletin 105. Dynamic Manufacturing Co., First National Bank Bldg., Chicago.

PATENT ATTORNEYS

PATENTS without advance attorney's fees. Not be nutil patent allowed. Send sketch for free port. Books free. Frank Fuller, Washington, due nntil report. 1 D. C.

PATENTS SECURED OR FEE RETURNED. Send sketch or model for free search and report. Latest complete patent book free. George P. Kimmel, 254 Barrister Bidg., Washington, D. C.

DON'T LOSE YOUR RIGHTS to patent protec-tion. Before proceeding further, send for eur blank form Evidence of Conception to be signed and wit-nessed. Book, instructions and advice free. Lan-caster & Allwine, 242 Ouray Bldg., Washington, D. C.

STAMPS AND COINS

STAMPS, 100, ALL DIFFERENT, FREE-Postage 2c. Mention paper. Quaker Stamp Co., Toledo, Ohio.

WIRELESS

\$10.00 Commercial Keys for \$4. Money refunded If not satisfied. Massle Wireless Telegraph Co., 77 Washington St., Providence, R. 1.

LOOSE-COUPLED receiving set; uses switch-points; wave length, 5,000 meters; will receive Ar-lington 1,000 miles; price, \$5. E. F. Ball & Co., Buckland, Conn.

RADIO queries answered fu^{11,*} and promptly; 8 for 10c.; 8 for 25. J. L. Greet Radio Information Bureau, Rosser, Man.

GALENA DETECT(-- Marvelously sensitive; no adjusting; cannot burn out: lasts indefinitely; only 35c. H. Gerrodette, 1043 East 17th St., Brooklyn, N. Y.

YOU MAY PAY MORE

AND GET LESS. BUT-IF YOU ARE WISE-YOU WILL AT LEAST TRY THESE REMARKABLE NO. 55 MURDOCK RECEIVERS. OUR LIBERAL TRIAL OFFER AND OUR MONEY BACK GUARANTEE ASSURES YOUR SATISFACTION



Complete Double 2000 Ohm Set only **\$4.00**

Complete Double 3000 Ohm Set only **\$5.00**

Either Set With Coronet Band, \$.50 Additional



With Coronet Band.

FOURTEEN DAYS TRIAL ALLOWED

Guaranteed equal in every essential to sets selling at many times the prices. Supersensitive, well-balanced, comfortable, tested sets, which will work anywhere to the fullest efficiency. Order a set to-day.

OUR CATALOG OF WORTH-WHILE APPARATUS WILL BE MAILED FREE ON REQUEST

680 HOWARD ST., SAN FRANCISCO, CAL. WM. J. MURDOCK CO., 55 Carter St., Chelsea, Mass.

Our New Big 216 PP. Electrical and Wireless CATALOG IS THE EXPERIMENTER'S REFERENCE BOOK

The Best Bargain in This Magazine is

The Amco Navy Type Receiving Transformer

No. 7729.

Represents the latest advances made towards the ideal tuner and embodies the greatest degree of perfection yet obtained. No greater value can be secured where accurate selectivity, sensitiveness and finish are desirable. The illustration shown herewith cannot possibly do justice to the instrument itself. The primary winding is enclosed in a cabinet, the sides and top of which are polished hard rubber. Two 15-point switches are mounted on the front. One switch controls the primary in groups of several turns and the other controls one turn at a time. The entire variation of the primary is thus secured by the rotary motion of two knurled knobs rather than the movement of a slider, and may be varied from 1 to 225 turns in steps of one turn at a time. The windings are especially adapted to long wave lengths. The secondary is wound with green silk covered wire. The ends are HARD RUBBER, turned and polished. Secondary variation is secured by a 12-point switch which makes it possible to secure a very fine adjustment. PRICE, ONLY \$15.00.

SEND 6 CENTS FOR OUR CATALOG-DO IT TODAY-YOU NEED IT

ARE YOU BUILDING SOMETHING?

Our No. 6 CATALOG shows several hundred parts and sets of materials for building your own apparatus at home which have never before been listed. We do all the difficult work in our factory and then you put them together.

WE HAVE JUST WHAT YOU HAVE BEEN LOOKING FOR

Complete description and prices of the Latest Electrical and Experimental Apparatus—Storage Batteries, Rectifiers, Transformers, Induction Coils, Wireless Apparatus, Lamps, Flashlights, Meters, X-Rays, Books, Tools, Electric Railways, Steam Engines, Water Motors, Dynamos, Motors, Telegraphs, Telephones, Electrical Supplies, Model Aeroplanes and Parts for building your own apparatus. A Treatise on Wireless Telegraphy telling how the paratus apparatus, connect apparatus, together with a Call List and Wiring Diagram, FREE with every catalog. 6c. in stamps will bring you his wonderful book. The best catalog of wireless apparatus, etc. published.

ADAMS-FIORGAN CO., 13 Alvin Place, UPPER MONTCLAIR, N. J.

Made in U. S. A.

The only **Transparent** condenser that can be filled with oil.



ROTARY VARIABLE CONDENSER

ROTARY VARIABLE CONCENSER The only rotary variable coodeness on the market that really markes an advance over those previously offered. The advantages of the Electro rotary variable are as follows: Connections at bottom handy and convenient. The only glass cylinder condenser which will hold oil without leakage. The use of oil doubles the car'ity. Calibrated scale with stops that cas be omitted if desired. The only condenser that can be served down to a table. Made in 2 sizes both a wonderful value. No. 3240. Electro Rotary Variable Condenser. 17 plates. Size 41-8 x 37-8 in. \$2.25 Capacity .0004 microfarads. Shipping weight 2 lbs. No. 3241. Electro Rotary Variable Condenser. 4 plates. Sizes 41-8 x 37-8 in. Capacity .001 microfarads. Shipping weight 3 lbs.

You have no copy of our Cyclo-pedia Catalog No. 15 you have not seen the "Livest Catalog in Amer-ica," and the Greatest Money Saver printed. It is really a cyclopedia of information, for it contains a world of experiments. complete Morse, Continental and complete Morse, Continental and Navy Code Charts, Complete list of all U. S. Wireless Stations and their call letters, a Treatise on Wireless Telegraphy, besides many tables and pages of rules, form-ula, wire tables, etc., etc. Consists of 275 pages, 658 illustrations and diagrams and is 5 \times 7 inches in size and 12 inch thick. Contains coupons for Free 20 lesson Wireless Course. Send 4c. for it to-day, using the coupon below:

** ** **

Electro

Crate

Importing

Company

236 Fulton Street,

NEW YORK CITY.

enclose herewith

I enclose herewith 4 cents in stamps or coin for which please send me your latest Cyclopedia Cutalog No. 15 containing 275 pages, 658 illustrations and diagrams including Treatise on Wireless Telegraphy, complete list of all U. S. Wireless Call Letters, and 20 coupons for your 160 page Free Wireless Course in 20 lessons. E. E. 10.

Name....

Address.....



INTER OCEAN RECEIVING OUTFIT

INTER OCLAN RECEIVING OUTFIT A completely wired loose coupled receiving outfit that bas an envisible reputation for quality and efficiency. Consists of a polished hardwood base and a No. 12002 Loose Coupler sinvle slide primary, switch on secondary, our No. 8487 Loading Coil. a No. 9700 Galena Detector and a Junior Fixed Coodenser. Size 10 x 12 x 6 1-2 inches. No. 1550. Inter Ocean Wireless Receiving Outfit (no bhones). Shipping weight 10 lbs. 58.00 No. 1551. Inter Ocean Wireless Receiving Outfit with No. 8090 "Junior" Phones. Shipping weight 12 lbs. S11.25

Highest Quality

AT THE

Lowest Prices

IS THE

E. I. Co. Motto

REMEMBER

We were established in 1904 and are the oldest and best known

Electrical Experimental

supply house in the world. The E. I. Co. sold the first Amateur Wireless outfit in this country in 1904. You buy established successes from us, not experiments.

Try Us

THE ELECTRO IMPORTING CO.

236 FULTON STREET, NEW YORK CITY.

-

In Cyclopedia Catalog No. 15 you will find listed, illustrated and described a wonderfully complete line of Wireless and Electrical Experimental Apparatus, flashlights, hand lanterns, motors. meters, X-Ray and High Frequency Apparatus. Medical coils, portable lamps, electric heating devices, vibrators, hair dryers, sporting goods, microscopes, telescopes, printing presses, knives, tools, etc. Over 2,000 articles actually shown and described.

> When ordering any goods on this page include postage, otherwise goods will be shipped have express called

Made in U. S. A. BULL DOG SPARK COILS The spark coils that are widely copied in shape but not in quality. Frames a polished oak, vibrator is extra rabid French style, mounted on fibre block. Bindin Posts bard rubber. Current consumption low, but spark values are very high. Th best spark coil on the market today barriag none.

No. 4360-1-4 inch Spark Coil-Shipping weight 4 lbs... No. 1087-1-2 inch Spark Coil-Shipping weight 5 lbs... No. 1088-1 inch Spark Coil-Shipping weight 5 lbs... No. 4365-1 1-2 inch Spark Coil-Shipping weight 7 lbs