41 New Products for Christmas Giftgiving-1978

A Heathkit gift is a truly satisfying way to celebrate the holiday season. In addition to giving a fine piece of electronic equipment that will perform beautifully for years to come, you also give the pride, satisfaction and sense of accomplishment that come with building it yourself.

> SUPER HOLIDAY SPECIAL. FREE Remote of any Heather 90.94.

HEATHKIT MAIL ORDER CATALOG 842

"Heath" and "Heathkit" are registered trademarks of Heath Company £ 1978 Heath Company



Heathkit/Dana CS-2048 Electronic Speed Control Makes Long Distance Driving More Comfortable


\$7495

- Reduces driver fatigue
- Fits most domestic cars, vans and light trucks
- For both manual and automatic transmissions

Long distance drivers will really appreciate the CS-2048. It makes the most of famous Dana Corp. technology and a crystal clear Heath instruction manual for easy installation. Just accelerate to your desired speed, press the set button and the CS-2048 will electronically maintain the speed uphill or downhill. Holding the set button decreases speed (RETARD) and sets new cruise speed, holding the resume button lets you accelerate for passing and then resumes previous cruise speed when released. A touch on the brake pedal disengages the unit or the manual override may be used. A "memory" remembers the cruise speed and returns the vehicle to that speed, at the push of a button, after the brake has been applied to slow down. Unlike most speed controls, the CS-2048 may be used on vehicles having manual as well as automatic transmissions. The only prerequisite for installation is that the vehicle have an open driveshaft as most American and many foreign cars do. (Not for front wheel drive or transaxle ve-

hicles). You can remove it from one vehicle and reinstall it on another even if the two makes are different. It comes completely assembled so that only installation on the vehicle is necessary. Installation is comprised basically of four operations; mounting the control unit on the turn signal arm, installing the electronic control module under the dash, connecting the vacuum servo to the throttle and mounting the speed transducer unit adjacent to the driveshaft. The CS-2048 operates on 12 VDC (negative ground only), and weighs less than 5 pounds total and the control unit is designed to mount inconspicuously on the turn signal arm within easy reach of the driver.

NOTE: While the CS-2048 comes fully assembled and tested, installation on the vehicle is necessary. Installation requires a certain amount of mechanical knowledge and proficiency. Modifications must be made to the throttle linkage and work must be performed under the vehicle to install the speed transducer unit. If you are uncertain of your abilities, you may wish to employ the services of a qualified auto mechanic.



Casablanca* Ceiling Fan

\$9995

- Adjustable speed
- Money saving kit-form

Bring back the nostalgia of the good-old-days with our GD-1238 Casablanca Fan. This delightful fan offers the perfect "decorator's" touch to the family room, porch, or patio and at the same time brings whisper-quiet cooling to your home, for just pennies a day. Can also be used to bring heat down from high ceiling areas during heating season. With its fan motor done in a warm baked bronze enamel, the GD-1238 features chain pull switch operation, variable speed adjustment from 145 to 180 rpm, and 52 inch blades (tip to tip). Each blade is dynamically balanced for vibration free cooling, and all are finished in a convincing simulated wood grain. For an even more charming effect add the optional Lamp or Swag-Chain kits. Fan and optional lamp can be operated independently.

2 Light Kit. Adds old world charm and dual purpose to your fan. Includes glassware, glassware holder and required mounting accessories. GDA-1238-2, 3 lbs., 15.95



Deluxe FM Wireless Intercom

\$4495

Operates through your present house wiring

Here's a two-way intercom you can use anywhere indoors — as long as the units are on the same AC power transformer. Simply plug each unit into an AC outlet and you're ready to communicate. Order as many as you like for complete communications — solid-state circuitry consumes so little power you can even leave them on all the time at very low cost. Phase locked loop circuitry provides quiet, clear operation. Automatic squelch assures noise-free operation; a pleasant call tone alerts other units. A dictate switch locks the intercom in the "talk" mode for hands-free operation. A transmit indicator lights when the unit is in the talk mode. A large 3" speaker and up to 34 watts audio output assures clean, clear voice transmission. Handsome high-impact plastic cabinet, 8%" W x 3" H x 534" D, may be wall mounted.

6D-1114 SPECIFICATIONS: Power Requirements: 120 VAC, 15 volts, 60 Hz. Power Consumption: (standby), less than 2 watts; (talking), less than 5 watts. Switches: Talk, Call, Dictate. Controls: Volume and Squelch. Audio Output Power: 700 mW with less than 10% total harmonic distortion.



we want you to become a Heathkit Builder this Christmas... and here's our

10% OFFER TO PROVE IT!

Dear Friend:

We've kept our eyes on our computer ever since you first requested a Heathkit catalog - waiting patiently for it to tell us that one of our incentive offers brought you into the ranks of satisfied Heathkit builders.

So far, we've been disappointed - but in the spirit of the season we've decided to try once more with a big 10% Christmas Catalog Discount.

We know a discount isn't going to persuade you to order if you don't want to, but we're banking on the fact that our past catalogs must have attracted you to the idea of kitbuilding and maybe you've just put it off for one reason or another.

So please -- take just a few minutes now to look through this catalog and find the kit you'd most like to build...whether it's something in Automotive Accessories, Amateur Radio Equipment, Marine Electronics, Stereo Components, TV, Home Improvement or whatever. When you order, we'd be happy to save you \$10.00, \$20.00, \$30.00 - up to \$100.00 - as a sort of "welcome" gift!

As a matter of fact, even our trusty computer has been known to make mistakes and it could be that you have already ordered a kit from a previous catalog and our busy computer missed it! If so, we want you to have our big discount offer anyway! After all, it's Christmas. Be sure to either order from this catalog or tell us about our mistake so we won't have to compound it by taking you off our mailing list. And, we wish you a very Merry Kitbuilding Christmas!

Sincerely,

Manager, Marketing Services


Matt Culter

P.S. Remember, though - this offer is good for just 30 days, so order now!

Be sure to include the certificate below and attach it to the special order form on the back page.

6 easy steps to building your first kit from HEATH.

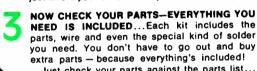
Choose the Heathkit Product you want to build, and get ready for a thoroughly enjoyable experience Your order will be on its way to you within a day or two after we receive it. Then . . .



AS SOON AS YOUR KIT ARRIVES...open the carton and take out your manual — it will answer all your questions! After you've read the first pages, you'll know right away you can build your new Heath unit easily...even if you've never worked with any electronic equipment before! It shows you step by step how to unpack your kit...identify all the parts...mount them on the chassis or circuit board...the few simple tools you need...how easy it is to solder...everything you need to know with full illustrations so you can't make a mistake!

YOUR HEATHKIT ASSEMBLY MANUAL will probably be the easiest-to-follow set of instructions you've ever seen!

When you follow your manual step-to-step, you can't miss! It actually draws you a picture of every part in your kit. Then it tells you — again, with pictures — just what parts to mount on your circuit board, and the best way to do it. It tells you when to solder, and when not to solder. Just check each step off as you complete it, and you'll always know just where you were in case you set it aside for awhile...you can pick it up just where you left off when you were interrupted.



Just check your parts against the parts list... circuit board, cabinet, hook-up wire, solder... even a handy nut-starter is included for your convenience. All you need is a few common tools you probably already own.

YOU'RE READY TO START BUILDING YOUR KIT. You've read the Assembly Notes at the beginning of the manual if you're a "first timer"... by now, you know the resistors from the capacitors, and you've got all your tools laid out in a well-lighted place. With your Manual open, select the first parts you'll be using, and follow the step by step words and pictures.


The instructions tell you whether to solder, or just fasten the wire with your pliers. And when you do solder, you just follow the simple instructions in your Manual — you'll be an "expert" after your first two or three connections!

KEEP GOING - YOU'RE DOING GREAT! One step at a time does it, and before you know it, EUREKA! You're finished! The manual tells you how to double-check everything...then turn your kit on.

congratulate yourself! You've built your first kit from Heath and IT WORKS! Now ask yourself...could buying a ready-made, mass-produced item in the store give you the same feeling of pride and satisfaction? You've got a hand-crafted beautifully designed piece of equipment that you know inside and out!







World Radio History



"We won't let you fail! That's more than a company policyit's my personal promise to you!"

"If you have any hesitation at all about attempting your first Heathkit project, take my word ... you can do it! We won't

It may be revolutionary, but...in these days of massproduced mediocrity. Heath re-introduces Quality. And Craftsmanship. And above all, Pride.

I'm not one of those people who always wants to turn back the clock and go back to the "good old days," but I do feel strongly that we Americans have lost a great deal of the pride of craftsmanship that was one of the things that made our nation strong!

That's what Heath is all about! And that's our design approach for every new Heath project we offer.

Every week, when our designers and engineers meet, we look at their ideas together. We don't think of our products as a "full line," where we have to have an expensive model, a medium-priced model and a budget model. We look at what's available in the market place and decide if we can create a product that's either completely unique, or simply a better value.

Only when we agree that a product makes sense for our customers as well as for ourselves, do we put a design team on it. And we check their progress regularly, to make sure they're on target. So by the time they've finished, we know we've got a good thing going. But the job's still far from finished!

The next step is to create the Assembly Manual that goes with it. And as anyone who's ever built a Heathkit product can tell you, our Manuals are the finest, clearest. easiest-to-follow set of instructions ever!

And they're pre-tested too. Each kit is assembled again and again by our own people. Not just engineers, but writers...sales people...our top executives. And we're not satisfied until we're 100% sure the kit is 100% foolproof. That's why we can say...

We won't let you fail!

We know what we've built into a kit and the Assembly Manual. So we know that if you follow one-step-at-atime, you can do it and do it right! And once you do. you'll know what we mean when we talk about Quality. And Craftsmanship. And Pride.

Because you'll feel a very real pride in the quality product you have hand-crafted yourself. And that's what the Heath Company is all about!

D. W. Nurse, President

YOUR HEATHKIT 90-DAY LIMITED WARRANTY

If you are not satisfied with our service - warranty or otherwise - or with our products, write directly to our Director of Customer Services.

Heath Company, Benton Harbor, Michigan 49022. He will make certain your problems receive immediate, personal attention.

Our attorney, who happens to be quite a kilbuilder himself, insists

that we describe our warranty using all the necessary legal phrases in order to comply with the new warranty regulations. Fine. Here

For a period of ninety (90) days after purchase, Heath Company will replace or repair free of charge any parts that are defective either in materials or workmanship. You can obtain parts directly from Heath Company by writing us at the address below or by telephoning us at (616) 982-3571. And we'll pay shipping charges to get those parts to you - anywhere in the world.

We warrant that during the first ninety (90) days after purchase, our products, when correctly assembled, calibrated, adjusted and used in accordance with our printed instructions, will meet published

specifications.

If a defective part or error in design has caused your Heathkit product to malfunction during the warranty period through no fault of yours, we will service it free upon proof of purchase and delivery

at your expense to the Heath factory, any Heathkit Electronic Center (units of Schlumberger Products Corporation), or any of our authorized overseas distributors.

You will receive free consultation on any problem you might en-counter in the assembly or use of your Heathkit product, Just drop us a line or give us a call. Sorry, we cannot accept collect calls. Our warranty does not cover and we are not responsible for dam-age caused by the use of corrosive solder, defective tools, incorrect assembly, misuse, fire, or by unauthorized modifications to or uses of our products for purposes other than as advertised. Our warranty does not include reimbursement for customer assembly or set-up time.

This warranty covers only Heathkit products and is not extended to allied equipment or components used in conjunction with our prod-ucts. We are not responsible for incidental or consequential damages. Some states do not allow the exclusion or limitation of incidental or consequential damages, so the above limitation or exclusion may not apply to you. This warranty gives you specific legal rights, and you may also have other rights which vary from state to state.

> HEATH COMPANY Benton Harbor, Michigan 49022



DIS-COUNT

offen!

Use this special order form, and enclose your 10% Discount Certificate from the front cover to enjoy a full 10% off on your first Heath order.

This Discount is valid for 30 days only, on orders up to \$1,000.00 (Maximum discount, \$100.00).

Don't pass up this important extra savings. Choose a favorite Heathkit product today and join the ranks of satisfied builders and owners of better Heathkit electronics.

offer valid for 30 days daly—

MAIL YOUR ORDER TODAY AND TAKE YOUR 10% DISCOUNT!

ORDER TODAY and save 10%

To obtain your "Welcome to Heath" discount, you must use this SPECIAL ORDER FORM... See Ordering Instructions

Name		
Street Address		

PLEASE DO NOT WRITE IN THIS SPACE

ORDERING INSTRUCTIONS

- Do not include money for Shipping Charges and insurance if any item on this order is marked "Motor Freight" in the catalog. In this case, all items will be sent freight collect.
- To open a charge account, fill out the application on page 50 and enclose it with this order form.

Sileot Address				and enclose it with this order form.				
City								
Zi	p				842-8	00		
QUAN. MODEL NUMBER		KIT DESCRIP	TION	WT.	PRICE EACH	TOTAL PRICE	Shpg. Charges	
			MERCHA	MDICE	TOTAL			
Check Payment Check one CASH. Please send c	heck	10% DISCOUNT	T (UP TO \$10	0) ON	PERM			
or money order only. COD Includes 20% deposit plus 85c COD fee (minimum order \$10) Heath Revolving Charge (se		MICHIGAN RESIDENTS: ADD 4% SALES TAX on merchandise total						
		se = 2 above) SHIPPING CHARGES See ordering information at center of catalog. Write Zone Here						
Signaturenecessary to s	end me	rchandise	TOTAL	AMOUN.	г			

*Figure Shipping Charges for each item individually. Enter in column provided.

Schlumberger

HEATH COMPANY BENTON HARBOR, MICHIGAN 49022

POSTMASTER: If undeliverable, please do not return

BULK RATE U.S. Postage PAID Heath Company

842-800

Amount included

with this order \$.

H WITTLINGER
RAC
SOMERVILLE NJ 08876

Unique, Money-Saving Electronic Kits!

Digital Readout Electronic Scale offers "space age" convenience

• Shows your weight far more precisely than dial scales

· Electronic Reliability - no springs, weights or pins to go wrong

· Rugged, moisture-proof die-cast aluminum housing

The Heathkit Digi-Scale is a digital readout "weighing machine" that shows your weight in big, bright, computer-like LED's. Even with a 300-lb. capacity, it reads out to 1/10th of a pound (or it can be wired to read out in kilograms). It's far more precise and easier to read than conventional dial scales, and you can order it at a low kit-form price or factory assembled and tested.

The "weighing machine" uses solid-state circuitry and a strain-gauge transducer element like those used in expensive electronic laboratory scales. There are no mechanical weights or springs to go out of adjustment and affect readings. A zeroing feature allows fine adjustments for accurate weighing of small items (weigh the baby, but not the blanket). Has handsome burled walnut-finish platform with durable, moisture-proof cast aluminum housing. Battery-operated, so it's safe to use even after a shower. The kit includes extra cable so you can place the readout at eye level, on a wall, anywhere it's convenient. Operates on six inexpensive "C" cells, not included. Platform size, 11½" x 11½" x 1½". Readout/control, 6" x 3½" x 1½".

Factory assembled and adjusted GD-1186. Readout non-detachable, Reads in

pounds only in increments of 310 of a pound.

GD-1186 SPECIFICATIONS. Display: 4-digit, 1/2" high LED. Low-Battery LED. Display Update Rate, approx. 1 second. Full Scale: 300 pounds (136 kilograms). Resolution: 1 part in 3000. Accuracy: 1% or 1 count, whichever is greater. Repeatability: 0.5% of reading or 1 count. Overload Capacity: 50% of full capacity. (Not damaged by weight up to 450 lbs.) Power Requirement: 6 "C" type dry cell or alkaline batteries (not supplied).



The world-famous Accutrac® 4000 Turntable in kit form by Heath — build it yourself and SAVE!

Similar to Those Used in Expensive

Laboratory Scales

- The world's ONLY "totally" programmable turntable
- Play individual cuts in the order you choose
- · Repeat-play or skip individual cuts
- No soldering plug-in circuit boards and wires with all connectors for easy 2-3 hour assembly

The world-famous Accutrac 4000 turntable has established a new standard in state-of-the-art performance and convenience, and now Heath brings it to you in money-saving kit form. The Accutrac gives you total "computerized" control over how you play your records, and you can operate it from

its own front panel controls, or from your easy chair with the wireless remote control included! The remote control transmitter has a range of up to 30 ft. so you can operate the Accutrac from anywhere in your room.

Has superior turntable features too: precision direct-drive; die-cast, dynamically-balanced platter; tubular "S" shaped tonearm with electronically controlled cue, pause and muzing, anti-skate and individual 5% variable pitch control for each speed. The built-in cartridge tracks at 3/4 to 11/2 grams, and provides a frequency response of 10 Hz to 24,000 Hz. Overall size, 181/2" W x 171/8" D x 6" H. Includes base, dust cover, wireless remote transmitter and receiver, built-in high performance cartridge. Kit assembly of the AL-1700 is really easy, with a comprehensive step-by-step assembly manual, plug-in circuit boards and wires with all connectors


attached. Typical assembly time is just 2-3 hours, and there's absolutely NO soldering! The remote transmitter and receiver are fully assembled too.


AL-1700 SPECIFICATIONS: Turntable Speeds: 331/3 and 45-rpm, electronic speed change. Variable Pitch Controls: 5% Range, individual control for each speed. Build-up Time: within 2 seconds to full speed. Wow and Flutter: less than 0.03 WMS (DIN 45507). Rumble: Better than -70 dB (DIN 45539B), better than -50 dB (BIN 45539A). Cartridge Type: low-mass induced magnet. Output: 3.5 mV/5.5 cm/sec. Charmel Separation: 28 dB. Stylus Tip: 0.0003x0.0007# elliptical diamond. Power Requirements: 120 VAC, 50/60 Hz.




The famous Discwasher DiscKit™

KEEP YOUR RECORDS AND CARTRIDGE CLEAN for better sound and longer life! The performance-proven Discwasher items included in this kit are: Discwasher record brush with fluid; Zero-stat antistatic pistol and test light and a precision stylus Cleaner. All in a handsome fitted tray with dust







Get in on Kitbuilding Fun and

Our budget-priced super-accurate Digital Clock is an ideal choice for your first kit!

- "Snooze" feature lets you catnap up to an hour
- Power failure indicator tells you to reset clock

Now a pleasant electronic "beep" can start your day out right — and at a very low price! The clock features a pleasant blue-green display that automatically adjusts to ambient light conditions and is easily wired to give you the time in either a 12- or 24-hour format. Also, in addition to hours and minutes, the GC-1107 indicates AM and PM, tells you when the alarm is set, and alerts you if the clock has been shut off during power interruptions. The alarm on/off switch is easily accessible at the rear of the 1107's cabinet. And if you're the type who hates to face the sunrise, the "snooze" feature, also accessible on the rear panel, will allow you to take 9-minute catnaps for up to an hour if you choose! A Slow switch and Fast switch let you advance the time for easy, accurate setting. And to avoid accidental bumping, or the curiosity of children's little fingers, both switches plus the Time-Alarm switch have been recessed into the base of the GC-1107's mounting cabinet.

The GC-1107 has a built in speaker so you'll easily hear its alarm, is styled in a handsome simulated wood-grain finish that fits any decor, and at this low price, is really a bargain. 21/4" H x 7" W x 43/4" D.

Unique Programmable Doorbell lets you welcome guests with your favorite tune

- An exciting, FUN way to greet your friends
- Program your favorite tune up to 16 notes

A FUN to build and use kit that will brighten your home all year 'round! A one-octave C through C "keyboard" lets you program any tune up to 16 notes — celebrate the season, a birthday, an anniversary, a special party - whatever you like. Change notes by simply rearranging the leads. And installation is easy too just wire between existing bell transformer and TD-1089. The TD-1089 is loud enough to be heard throughout most homes, but you can add extra speakers to spread the sound throughout the house. Handsome brown plastic cabinet with gold color trim and tan fabric panels.

TD-1089 SPECIFICATIONS: Power Requirement: 16 volts AC, 50/60 Hz, from standard doorbell transformer (not supplied) with 10 VA Rating. Tone Characteristics: Decaying, mellow. Speaker Size: 3" x 5" oval - 16 Ohm. Extra speakers can be added for a total of not less than 16 Ohms. Programming Matrix: 13 notes x 16 beats - same note up to 9 beats. Dimensions: 534" H x 856" W x 256" D. Net Weight: Approx. 11/2 lbs. Power Drain: Idle, 6 watts, Maximum 12 watts.

AM Pocket Portable Radio. A pocket portable and a practical first kit that will give you first rate performance. Take it camping, to the beach, use it around the house. The GR-1008 will give you musical enjoyment wherever you are. And it's fast and easy to build—an ideal way to introduce someone else (or yourself) to kitbuilding! The GR-1008 features a rugged black and white case with the look of today and with its built-in 31/2" speaker you'll get fine sound even at high volume. 4" H x 71/8" W x 2" D. Operates on 9-volt battery (not supplied).

2 Deluxe Electronic Metronome. A necessary accessory for student and teacher alike. A front panel control turns the unit on and adjusts tempo from 40 to 210 beats per minute. Adjustable volume. A handy chart on cabinet bottom relates tempos in various time signatures to beats per minute. Cherry-finish birch cabinet. Easy 1 evening assembly. Requires two 9-V batteries (not supplied).

3 Freezer Alarm could save you money. It signals if the freezer door is left open; and it signals if freezer temperature reaches 20°F even though the door is closed. The dual-alarm system uses both an audible "beep" and a flashing light. Battery operated so it keeps working even if AC power fails. Operates on two standard "C" cells (not supplied). The alarm shuts off automatically when freezer temperature returns to about 10°F. Sensors install easily in any freezer; alarm box mounts anywhere with 20-ft. cable supplied. Other applications are described in the manual.

Gift giving with one of These Practical Projects

Touch Control Switches give you remote on-off control of lights or small appliances

- Sensor Plate mounts anywhere for instant on-off control
- Touch-Control light switch features half-brightness position
- Multiple touch plates can be attached to the same wire

These touch-control switches are among the most convenient and practical kits we've ever offered — they give you on-off switch control wherever you need it, without the bother and expense of extra outlets, wall boxes, or rewiring. They consist of a control unit and a touch plate. Simply plug the lamp or appliance into the control unit, and plug the control unit into an AC outlet. The remote-touch plate mounts anywhere and connects to the control unit by an easily concealed wire. We supply 20-ft. of wire, or you can use your own for longer runs. You can use more than one touch-plate too — or use any other metal — door knob, rail, etc. as a touch plate. Control unit, $11\frac{1}{14} \times 23\frac{1}{8} \times 31\frac{1}{23}$. For 105-135 VAC, 60 Hz. Both feature single board construction for fast and easy assembly.

Touch-Control Light Switch. For incandescent lamps up to 150 watts. Features half-brightness position to save energy and increase bulb life. Simply touch the plate for half-on, longer for full-on, touch again for off. Static protected.

Touch-Control Appliance Switch. For televisions to 225 watts, fans and blowers to 180 watts, incandescent lamps and heaters to 300 watts maximum. Circuit is static protected and unit can be plugged into any standard outlet. Not for use with AM radios.

Low-cost photoelectric Lamp Switch

Great low-cost "insurance". Turns lights on in the evening, off in the morning — automatically. Helps discourage burglars while you're away from home by giving your home a "lived-in" appearance. Just plug it into any wall outlet, adjust the sensitivity and the GD-600 does the rest. For incandescent lamps up to 150 watts. A great 1-evening kit.

Tabletop Lamp Dimmer provides precision lighting

Set the mood for any activity with just the right amount of light — smoothly adjusts the brightness of table or floor lamps up to 300 watts. Eliminates annoying burned-out elements in 3-way bulbs, even helps bulbs last longer. Build several and create the decorator's touch, in lighting, in every room of your home. For 120 VAC. Makes a great heat-control, too, for pencil-type soldering irons used in circuit board work, installing ICs, etc. Measures $3\frac{1}{4}$ " H x $3\frac{1}{4}$ " W x $3\frac{1}{4}$ " D.

[3] Heathkit Code Practice Oscillator. Fun to build and use! Most components mount on a single circuit board for easy assembly. The unit operates from a single inexpensive 9-volt transistor battery (not supplied) and comes complete with telegraph key and phone jack. Has built-in speaker, volume and adjustable internal tone control. Once you get your license, the HD-1416 can serve as a side tone oscillator for any transmitter using grid block keying. Plastic cabinet matches Heathkit "SB" series.

[4] Informer® self-contained Ultrasonic Alarm. The Heathkit GD-39 Ultrasonic Intrusion Alarm sits quietly on bookshelf or table until something or someone invades its field of surveillance. Then "The Informer" can activate indoor buzzer alarms, outdoor bells, table or floor lamps... to alert you to the possible presence of an intruder as far as 25 ft. from the unit. Any movement that affects that transmitted signal in the room is perceived by the receiver, and the lamp outlet is triggered, turning on table or floor lamps. Approximately 30 seconds later, the alarm outlet is triggered, activating indoor or outdoor alarms. Built-in time delay between light and alarm allows you to enter room and deactivate the "Informer" without triggering the audible alarm. You can set the lamp and alarm for automatic reset after 25 seconds or have audible alarm continue to sound until manual reset. 23%" W x 101%" H x 7½" D. For 120/240 VAC.


 Kit GD-39, Shpg. wt. 5 lbs.
 49.95

 GDA-39-1, indoor buzzer alarm, Shpg. wt. 1 lb.
 9.95

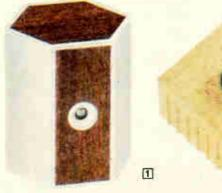
 GDA-39-2, outdoor bell, Shpg. wt. 5 lbs.
 26.95


NOTE: Since the GD-39 operates in the same frequency range as some Ultrasonic TV Remote Controls, interference between the two is possible. \$1295 Light Switch

1 EVENING KIT Fast, Easy Assembly



Single Circuit Board Assembly Cuts Construction Time









Stay "on top" of conditions with this easy-to-read five-function weather station

\$9495

The Heathkit ID-1290 Weather Station monitors indoor and outdoor temperatures, barometric pressure, wind speed and direction—all with electronic accuracy and reli-

ability. It's ideal for home or office, airport pilot lounges, anywhere accurate and instant weather information is needed.

The barometer lets you observe changes as small as 0.02 inches of mercury to indicate changing weather conditions. The thermometer is calibrated in two degree increments from -40 to $+120\,^{\circ}\mathrm{F}$ and a switch selects indoor or outdoor readings. The windspeed indicator has two ranges -0.30 mph or 0.90 mph, and 8 wind direction lights offer true 16-point resolution for precision readings.

The ID-1290's walnut-grained plastic cabinet can be hung vertically or horizontally; or used as a handsome and distinctive desk set with the stands included. The remote transmitter assembly (windcups, weather vane and outdoor temperature sensor) clamps onto any 1'' to 11/2'' diameter TV antenna mast and is connected to the plaque with optional 8-wire cable (right). Easy and enjoyable kit assembly makes the ID-1290 a great project for first-time builders too. Includes remote transmitter assembly.



ID-1290 SPECIFICATIONS: Wind Speed: 0-30 mph, ± 2 mph; 0-90 mph, ± 5 mph. Direction: 8-point readout over 360°. Temperature: 0° to $+120^\circ$ F, $\pm 2^\circ$ F (typ. INDOOR). Barometric Pressure: 29-31 inches of mercury within 0.02 inches, accurate up to altitudes of 10,000 ft. Operating Temperature: Receiver, -32° to 100° F; Transmitter, -40° to $+120^\circ$ F. Power requirement: 110-130 VAC, 50/60 Hz, 3.5 watts. Dimensions: Wall mount, 201/2'' W x 7" H x 2" D; Desk, 201/2'' W x 7" H x 634" D. Net Weight: 7 lbs.

8-Wire cable for remote transmitters

Use to connect remote-transmitter assemblies to ID-1290 or ID-1590 below. Cable is well-insulated for excellent weather resistance.

IDA-1290-1, 50 ft. cable, 2 lbs	7.95
IDA-1290-2, 100 ft. cable, 4 lbs	13.95
IDA-1290-3, 150 ft, cable, 6 lbs.	18 95

■ Digital Wind Speed and Direction Indicator

Outstanding accuracy and easy-to-read digital display make this kit a "must" for pilots, boaters — anyone whose activities are affected by the wind. Pick the two readout modes you want from the three available: miles or kilometers per hour, or knots. Switches select mode and front-panel lights show which is in use. Incardescent bulbs mark the 8 principal compass points, providing 16-point resolution. Includes transmitter assembly as above. Use cable above.

ID-1590 SPECIFICATIONS: Wind Speed: 0-99 in miles per hour, knots or kilometers per hour (choice of two). Response Threshold: 3 mph. Accuracy: ± 1 digit or $\pm 10\%$, whichever is greater. Direction Response Threshold: approx. 2 mph. Operating Temperature: Remote transmitter, -40 to $+120^{\circ}$ F; Receiver, 0 to 150° F. Power Requirement: 120 VAC, 50/60 Hz, 6.5 watts. Dimensions: Receiver, $2\frac{1}{2}$ " H x 7" W x 5" D; Remote transmitter, 30" boom.

2 Digital Indoor/Outdoor Thermometer

Monitor indoor/outdoor (or any two temperatures) with a big, bright, ½" high digital readout. The readout includes plus and minus signs as well as indoor and outdoor indicator lights. Select Fahrenheit or Celsius and continuous readings of one temperature or alternate readings of both. The 10' indoor and 75' outdoor cables included let you place the temperature sensors just about anywhere for a variety of custom applications — home freezer, hot house, basement, swimming pool, almost any temperature. Black Cycolac® plastic case with teak-grain vinyl inserts.

ID-1390A SPECIFICATIONS: Temperature Range: Fahrenheit -40 to $+120^\circ$; Celsius, -40 to $+50^\circ$. Accuracy: Celsius, $\pm 1^\circ$ C from -15° to $+50^\circ$ C, $\pm 2^\circ$ C from -30° to -15° C. Fahrenheit, $\pm 1^\circ$ F from $+20^\circ$ to $+120^\circ$ F, $\pm 2^\circ$ from -30° to $+20^\circ$ F. Display: $2\frac{1}{2}$ -digit planar gas discharge with + and - sign. Power Requirement: 110-130 VAC, 60 Hz, 4 to 6 watts approx. Dimensions: $2\frac{1}{2}$ -M H X 7^\prime W X 5^\prime D.




\$369⁹⁵

- Indicates, Stores and Retrieves Indoor and Outdoor Temperature
- Monitors Wind Speed and Direction
- Shows Important Changes in Barometric Pressure

The ID-4001 Computerized Weather Station is the only device of its kind available today. In a single, compact unit this microprocessor-based instrument indicates time, indoor and outdoor temperatures, wind speed and direction, and barometric pressure. It displays average wind speed and calculates wind chill factor. It recalls the date and time of maximum and minimum temperatures, date and time of wind gusts, date and time of maximum or minimum barometric pressure. It even tells you whether pressure is rising or falling and the rate of change per hour. If you need weather information for any purpose — the ID-4001 is for you!

The ID-4001 uses a remote transmitter with windcups and weathervane that have been tested in a space-age wind tunnel and an outdoor temperature sensor using new infra-red sensor technology. The transmitter clamps to any $1^{\prime\prime}$ to $1\frac{1}{2}^{\prime\prime}$ diameter TV antenna mast and is connected to the unit with optional 8-wire cable (order at right). Terminal strips on the bottom of the unit let you connect a chart recorder to make permanent records of temperature and barometric pressure. You can also connect an external battery to hold the memory contents during brown-outs or power interruptions. There's even a computer output so you can connect the ID-4001 to Heath computers (or others) for computer-assisted weather research. Handsome solid oiled walnut cabinet makes the ID-4001 an attractive addition to any decor.



Easy Kit Assembly with PC boards and wiring harness

The IC-4001 is an easy and enjoyable kitbuilding experience too, with uncrowded circuit boards for easy parts placement and wiring harnesses to minimize point-to-point wiring.

There's NEVER BEEN a Weather Instrument That Does All This!

TIME/DATE DISPLAY. 6-digit display shows time in hours, minutes, and seconds; and shows date in month and day. You can alternate time-date displays or display either continuously. Has AM-PM indicator for 12-hour time format.

WIND VECTOR. 2-digit display shows wind speed in mph, kmph or knots. Wind direction is shown by one of 16 indicators identified by compass points and radial degrees. Stores highest and lowest wind speeds for memory recall.

THERMOMETER. Displays indoor or outdoor temperature with + or - signs, $^{\circ}$ F or $^{\circ}$ C indicators. Stores highest and lowest temperatures for memory recall.

BAROMETER. 4-digits show barometric pressure in inches of mercury or millibars. Separate indicators show rising or falling pressure. Stores maximum or minimum readings for memory recall. Also shows rate of change per hour.

ID-4001 SPECIFICATIONS: DIGITAL CLOCK/4-YEAR CALENDAR, Display: 6- digit, 12 or 24-hour format time display, 4-digit date display. AM-PM indicator in 12-hour format. Time Accuracy: Determined by accuracy of AC line. No accumulative error. Rear Panel Controls: Clock start-stop, month-hour advance, day-minutes advance, 10 minutes advance, time-date hold, 12-24 hour time format. WIND VECTOR: Display: 2 significant digits, separate indicators for miles per hour, kilometers per hour or knots. Memory: Date, time and magnitude of maximum gust. Accuracy: ±5% or better. Front Panel Controls: Peak average gust select and clear. Rear Panel Controls: Mi/h, knots, km/h select. Direction Display: One of 16 indicators arranged in circular compass configuration. Identified by compass points and radial degrees. Accuracy: ±11.25 degrees. THERMOMETER: Display: 24/2-digit readout with + and - signs, indoor-outdoor and Fahrenheit-Celsius indicators, Temperature Range: -40° to 70° C; -40° to 158° F. Accuracy: ±1° on Celsius readings; ±2° on Fahrenheit readings. Memory: Date, time and magnitude of maximum and minimum temperatures. Front Panel Controls: Wind chill select, min. temp. select and clear, max. temp. select and clear. Rear Panel Controls: Indoor-outdoor display hold, °C or °F select. BAROMETER: Display: 4-digit readout. Separate indicators for rising or falling and inches of mercury or millibars. Pressure Range: 28.00 to 32.00 in Hg (inches of mercury). 981.9 to 1050 millibars. Accuracy: ±.02 inches of mercury. Memery: Date, time and magnitude of maximum and minimum pressure. Zero Balance: ±2.6% from 29.00 to 31.00 inches of mercury. Compensated Temperature Range: 0° C to +50° C (32° F to +122° F). Front Panel Controls: Min. pressure select and hold; max. pressure select and hold; rate of change/hour select. Rear Panel Controls: Millibars or inches of mercury select. Operating Temperatures: Outdoor assemblies, -40° C to +70° C (-40° F to 158° F). Unit, 0° to 50° C (32° F to 122° F). Power Requirement: 120/240 VAC. Provision for external battery connection. Dimensions: 16" W x 71/4" H x 6" D.

8-Wire cable for remote transmitters

IDA-1290-1,	50 ft.	cable, 2	lbs.	 		7.95
IOA-1290-2,	100 ft.	cable,	4 lbs.	 • • • • • • • •	• • • • • • • • • • • • • • •	13.95
IDA-1290-3,	150 ft	cable,	6 lbs.	 <mark></mark>		18.95

Electronic Accents For Your Christmas List From Heath

These easy and fun-to-build kits add a colorful and practical touch to just about any home decor!



Heathkit Digital Electronic "Super-Clock" in a full 5' high modern etagere cabinet

- Automatic dimming circuit adjusts to room light for a charming pleasant glow
- Hour and minute readout can be seen from anywhere

The 31/4" high clock digits glow brightly enough to be read even in daylight, and an automatic dimming feature adjusts them to diminishing room light for a charming, subtle display in dim or darkened rooms. The clock displays hours and minutes, with the center colon pulsing each second. A special power failure indicator circuit pulses the display brightness to show that power has been interrupted and clock must be reset. Easy time setting is accomplished by readily accessible, easy-to-use fast and slow time advance switches located on the bottom of the clock

The GC-1195 is an excellent and truly useful selection for the first time kit builder. The manual is clearly written and guides you step-by-step through construction in a manner which is both easy to understand and easy to follow. Even if you've never soldered before you'll find no need for concern.

> **Electronically Synthesized Westminster Chimes Accessory** Adds a distinctive touch!

> > Builds into the GC-1195 or GC-1197

to provide rich, electronically synthesized "Big Ben" chimes: 4 notes on the ¼-hour, 8 notes on the ½-hour; 12 notes on the ¾ hour and the full 16-note passage and hour annunciation on the hour. And you can even turn on a reassuring electronic "tick-tock". Has volume and pitch adjustment, sound-decay control, "tick-tock" volume control, built-in speaker.

Kit GCA-1195-1, Shpg. wt. 3 lbs. 69.95

That's because the manual also includes an informative discussion and diagrams, demonstrating proper soldering technique and the way to correctly place and mount electronic components.

4 EVENING KIT

Fast, Easy Assembly

The GC-1195 is a handsome addition to most any decor, and a great conversation piece. For even more charm and "Old World" distinction, add our electronic clock chimes accessory (described below).

Kit GC-1195, Shpg. wt. 72 lbs. 169.95

GC-1195 SPECIFICATIONS: Display: 31/4" diffused incandescent readout. Format: 31/2-digit (12-hour) time readout. Power requirement: 108-132 VAC, 50/60 Hz, 30 watts. 216-264 VAC, 50/60 Hz, 30 watts. Dimensions: 14" W x 91/2" D x 601/2" H. Net Weight: 481/2 lbs.



Digital Electronic "Super-Clock" in a handsome shelf case

Complements any decor!

Uses the same electronics and display as the GC-1195 floor clock, but is housed in a good-looking walnut-veneer cabinet suitable for shelf, table or desk-top use. Accepts optional GCA-1195-1 electronic chimes. Specifications same as GC-1195 above, except dimensions are $6\frac{1}{2}$ " H x $12\frac{1}{2}$ " W x $6\frac{1}{4}$ " D.



Turn your music into a dazzling light show

The TD-1006 Color Organ adds exciting sights to your sound system. Just connect the TD-1006 to the speaker leads of any sound source (except AM radio). Without affecting the sound, active filters separate the audio signal into four frequency bands, each with 35 brilliantly colored lights - red for bass, blue for low-midrange, green for upper-mid-range and amber for treble (140 lights total). The lights pulsate in time to the music creating spokes of color that seem to swirl. Input is 1

volt RMS min. to 22 volts RMS max. Line isolation provides source protection. 23% W x 23% H x 4% D, can even be wall mounted. For 120/240 VAC.

Deluxe Heathkit AM/FM **Table Radio** LAST CALL!

Full range speaker
 Sensitive AM/FM tuner

An outstanding value, this compact and handsome table radio

puts great sound anywhere you want it! Features quality solidstate circuitry, a sensitive AM/ FM tuner and a full-range acoustic-suspension

speaker. Its low-distortion amplifier (Power Output: 5 watts, minimum RMS, into 8 ohms with less than 1.0% total harmonic distortion from 60 Hz to 15 kHz) gives you a roomful of full-bodied sound. Separate bass and treble controls let you tailor the sound the way you like best. Handsome teakgrained vinyl-covered cabinet with molded front grille. Easy kit assembly, too, even for first-time builders. For 120/240 VAC, 50/60~Hz. 7''~H~x~13''~W~x~7'4''~D.





What'll be your first find - Indian head pennies? Old Silver Dollars? Or maybe Spanish Doubloons? Build your Heathkit Metal Locator and see!

☐ The Exciting Heath "Cointrack" Our Finest Metal Locator!

- Search coil optimized for "coin-shooting"
- Adjustable discrimination
 Pushbutton tuning

The GD-1190 is the finest Metal Locator Heath has ever produced! Designed exclusively for "coinshooting" it features a search coil optimized for coin locating, and adjustable discrimination so incredibly good you'll be finding "treasure" in areas where high "junk" content makes operation with other locators all but impossible! Pushbutton tuning maintains maximum sensitivity — effortlessly. And for shallow water searching, the 1190's waterproof head won't leave you out of the action. Weight is minimal and to cut fatigue even more, an adjustable shaft is provided for maximum comfort. The 1190 collapses for easy storage and transportation. And with its optional GDA-1190-1 Nickel-Cadmium battery pack installed, you can recharge the 1190 at home, or in the field from the cigarette lighter of your car! Or it operates on six ordinary AA cells (not included). An outstanding value.

Kit GD-1190, Shpg. wt. 5 lbs	9.95
GDA-1190-1, Nickel-Cadmium Battery Pack, Shpg. wt. 2 lbs	6.95
GDA-1190-2, Headphones, Shpg. wt. 2 lbs	9.95
GDA-1190-3, Carrying Case, Shpg. wt. 1 lb.	9.95

NOTE: Discriminating-type metal locators are vastly superior to other types in locating coins in "junky" areas. However, this capability can be greatly diminished in highly mineralized or very wet soil.

CO-1190 SPECIFICATIONS: Sensitivity: Typically 4" to 6", may be less depending on coin size, amount of discrimination and soil material. Method Of Oetection: Off resonance type. Output: Meter, Speaker, Phone Jack. Dimensions: Search-Coil: 6" diameter. Overall length: Shaft extended 451/2", collapsed 221/2". Power Requirement: Six-AA Dry Cells or Alkaline. or rechargeable Nickel-Cadmium battery pack (GDA-1190-1). Weight: 3.4 lbs.

Heathkit GD-348 finds buried metal objects of any type

- Contoured pistol-grip and up-front controls for real operating convenience
- Lightweight and economical


The GD-348 uses a sophisticated "induction-balance" system so you don't hear anything until a piece of metal enters the search field. Then the tone grows louder as you get closer to your quarry. You may listen through its built-in speaker, optional headphones or use the front-panel meter to pinpoint your find. The GD-348 has null and ten-turn sensitivity controls conveniently located near the pistol grip handle. The shaft telescopes and the search coil folds flat for easy storage. The GD-348 is a fast, enjoyable kitbuilding project, too.

Kit GO-348, Shpg. wt. 5 lbs	95
GOA-48-1, 9-voit battery, Shpg. wt. 1 lb	25
GD-396, 600-ohm Superex headphones, Shpg. wt. 2 lbs	
GOA-348-1, Carrying case, Shpg. wt. 2 lbs	95

Versatile AM/FM Digital Electronic Alarm Clock-Radio

- Stay "on time", even if AC power fails thanks to the built-in "fail safe" circuit
- "Catnap" with the 7-minute snooze button

Here's everything you need in a quality clock-radio! 24 hour set'n forget alarm, built in $3'' \times 5''$ oval speaker for truly fine sound, and style that fits anywhere. The GR-1075 displays time in the conventional 12-hour format. Shows AM and PM too. A lighted decimal pulsates to indicate seconds and also shows that the alarm is properly set. The 24-hour alarm cycle can wake you with a gentle pulsating, electronic "beep" or with soft music from the FM or AM radio station of your choice. High quality electronics and 5 μ V FM and 300 μ V/M AM sensitivities make sure you'll "pull-in" a large selection of stations day-or-night. And for the sleepyhead, the clock's 7-minute snooze cycle will give you up to an hour of relaxing catnaps. Two 9-volt batteries (not supplied) take over during power interruptions and keep the clock counting. When power is restored the GR-1075 will be right on time!



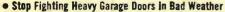
The front panel features finger-flip switches for on/off; AM/FM selection; radio or electronic alarm; "wake-up" alarm set; "Snooze" cycle; plus volume and AM/ FM tuning controls. Black plastic cabinet with brushed aluminum trim strip, and simulated walnut-grain end panels. For 120/240 VAC, 50/60 Hz operation. 41/2" H x 135/8" W x 81/8" D.



Give your HOME a gift from Heath!

Build This Heathkit Garage Door Opener for Year-Round Safety and Convenience





• Door instantly reverses and returns to full open if obstructed

The GD-3309 garage door is an investment that really pays off in time and labor saved, convenience and extra security. Simply touch the button on the wireless transmitter in your car — your garage door opens automatically and the garage light turns on. Touch the button again, and the garage door closes behind you. Has a powerful $\frac{1}{12}$ hp motor that opens even the heaviest residential garage doors (up to $7\frac{1}{12}$ maximum height). The adjustable slip clutch provides opening safety, stopping the door automatically if obstructed. When the door is closing, the important safety reverse feature takes over. If the door encounters ANY obstruction it stops and reverses instantly, and returns to full open position. Assembly is really easy, there's absolutely no soldering! Connecting leads are precut and push-on connectors are already installed. A separate doorbell-type switch and 20' cable let you operate the unit from anywhere you may choose.



Advanced Electronics For Added Reliability

The fully assembled transmitter and receiver in the GD-3309 system incorporate the latest in solid-state electronics for improved security and reliability. The units are digitally coded with 256 code combinations, so you can set and change your own code anytime. The improved electronics provides greater immunity to external signals too — helps prevent false operation from other garage door openers, CB and Amateur transmitters, television, radios, etc. They are FCC-approved and usable with standard NEC 3-wire systems.

GD-3309 SPECIFICATIONS: Overall Size: 120" L x 12" H x 9" W. Motor: 117 VAC 1/3 HP. Open and Close Time: Approx. 12 seconds. Mounting Clearance: 3" above highest point of door travel. Safety Lamp: Delay circuit keeps lamp on 1 to 3 minutes. UHF TRANSMITTER: Powered by standard 9-voit battery. RF Frequency: 310 MHz. Useful Temperature Range: -50°F. to +140°F. UHF Receiver: Powered by 24 VAC from opener mechanism. Usable on any 3-wire mechanism or 2-wire with addition of GDA-3309-3.



Clean Air Means a Happy, Healthy New Year!

Portable Electronic Air Cleaner

An important and healthful addition to any household — EVERYONE feels better when air is clean and odor free! The GD-1247 Electronic Air Cleaner removes dust, dirt and pollutants from any room in your house, and it cleans and refreshes the air while doing so. All for just pennies a day! It's especially important for tightly insulated and sealed homes where air can get "stale" after parties, smoking, etc. Features 3-way clean-

ing action: coarse filters at the air intake remove larger particles; a charcoal filter removes most household odors; and an electrostatic collector removes smaller particles such as pollen and dust. A variable speed control adjusts from approx. 100 cfm (cubic feet per minute) to 250 cfm — lets you "quick-clean" a room, then turn back the speed to maintain a fresh air level. The removable charcoal filter needs periodic replacement (order below) the other filters are removable and easy to clean. Kit construction is fast and easy, pre-cut wires and plug-in connectors. The highly efficient power supply and variable speed fan control are fully assembled. There's absolutely NO SOLDERING! The fully assembled particle-board cabinet has a Southern-Pecan vinyl finish to blend with any decor. For rooms up to 20'x30'. 26½" H x 17¼" W x 13" D. For 120 VAC, 60 Hz.

 Kit GD-1247, Shpg. wt. 56 lbs.
 179.95

 GDA-1247-1, Set of 4 Casters for easy portability. 1 lb.
 8.95

 GDA-1247-2, Replacement Charcoal Filter. 2 lbs.
 5.95



House-wide Furnace Electronic Air Cleaner

Removes most dust, dirt, pollen and other allergenic contaminants so your whole family can breathe fresh, clean air. Helps remove smoke and reduce odors too. NOTE: Kits below differ in size of filter panel. Check your furnace's filter size/capacity before ordering. For two-zone homes, two filters may be used with a single power supply. CFM, cubic ft. per min. Power Supply, 12" W x 8" H x 4" D. For 110-130 VAC, 25 watts max.

Kit CD.1196.1 20" x 25" x 2" 1000 CFM. Shop wt 24 lbc.

THE GO TTOO 1, 20 A 20 A 2 , 1000 OF M. OHPE. WE 24 103
Kit GD-1196-2, 20" x 20" x 2", 800 CFM. Shpg. wt. 24 lbs
Kit GD-1196-3, 16" x 25" x 2", 800 CFM. Shpg. wt. 24 lbs
Kit GD-1196-4, 16" x 20" x 2", 640 CFM. Shpg. wt. 24 lbs
Extra Filters. Use order nos. above, with GDA prefix i.e., GDA-1196-1, 20" x 25"
x 2" Filter only. Av. Shpg. wt. 10 lbs each 99.95
Accessory Air Flow Switch. For 120 VAC outlet, required with 240 VAC systems.
Kit COA 1100 E Char wit 2 lbs



Our Complete Wireless Security System gives your home the professional protection it needs

REALLY SAVE! Purchase the Central Processor and any two or more additional units and deduct 5% from the total price!

1 Central Processor Module. Responds to signals from any of the other modules (2) thru 5 described below) to sound the alarm. Has tamper-proof circuit that sounds

2 Ultrasonic Detector Module. Senses motion in an area up to 300 sq. ft. Plugs

Auxiliary Transmitter Module. (Not Shown). Lets you add door/window switches, mat pressure switches and other sensors to the system. Switches must be either all Nermally Open or Normally Closed. Transmits signals to Central Processor. 314" H x 714" W x 314" D. Kit GDA-1158-6, Shpg. wt. 2 lbs. 39.95

4 Early Warning Smoke/Fire Detector. Use with GD-1158 Central Processor or by itself with its built-in speaker. Solid-state sensor detects gases generated before flames or intense heat begins. A built-in thermal switch also activates the alarm when the temperature exceeds 135° F (57° C). 71/4 W x 31/4" H x 31/4" D. Kit GDA-1158-5, Shpg. wt. 3 lbs.

On/Off Transmitter Module (Not Shown). Turns off Central Processor with a push of the button. Plugs into any AC outlet. To turn Processor on again, simply release the button. 134" H x 5" W x 334" D. Kit GDA-1158-3, Shpg. wt. 2 lbs. 29.95

Outdoor Speaker (Not Shown). Weatherproof speaker connects to Central Processor, sounds alarm outdoors so it can be heard through the neighborhood. All-weather design. Includes mounting hardware. GDA-1158-7, Assembled. 3 lbs. 19.95

Automatic Telephone Dialer. Automatically dials a number you preselect — relatives, neighbors, etc., when alarm is triggered. Can be used with intrusion alarms, pressure switches, panic buttons, the GD-1158 security system, etc. Has automatic redial if line is busy, 3-digit location code, separate microphone. Battery-powered to operate if AC power fails. $4\frac{3}{4}$ " H x 11" W x 6" D. With batteries. Check with phone company for installation requirements, if any. Kit GD-1156, Shpg. wt. 7 lbs.

Programmable Home Heating Control with Adjustable Setback



Hold down the cost of winter heating bills!

Timer/setback control unit installs easily on any single-stage gas, oil or electric furnace

The GD-1776 helps you conserve energy and save up to 20% on fuel bills by automatically

reducing room temperature during one or two preprogrammed periods. Has adjustable temperature setback to more than 10° for periods of ½ hour minimum to 23½ hours maximum. Heat is returned to its normal level automatically. An ECON-NORMAL switch overrides the timer and returns your furnace to normal operation. The GD-1776 installs quickly and easily on any type of single-stage furnace. The replacement thermostat utilizes your existing 2-conductor wire. No extra thermostat wiring is needed. Certain combination heating/cooling systems may require the aid of a professional heating/air conditioning service if the installation presents unusual circumstances. Some local codes may require "hard-wiring" of the primary (120 VAC) power source by a licensed electrician. Not intended for use with 2-stage systems.

Ultra-convenient Ultra-sonic Cleaner



Cleans jewelry, dentures, any delicate items that could be harmed by scrubbing or abrasives. Simply fill the stainless steel tank with any safe detergent or solvent, place the object or objects in the tank, set the timer and that's it! Tank measures 6" L x 4" W x 2%" D. Overall, 11" L x 5%4" W x 3%6" H. For 120 VAC.

Kit GD-1150, Shpg. wt. 4 lbs. 69.95

Fully-Assembled First-Alert™ Smoke Detector

Warns you before smoke or flames, by sounding its self-contained built-in alarm horn. This 85 decibel horn is powerful enough to awaken people sleeping soundly behind closed doors. Operates on its own internal battery (included) that will last at least a year. 100% solid-state circuit. Temperature range: 0° 112°F. Humidity Range: 20%-95% RH. The First Alert provides excellent area coverage. In most cases, two units will provide effective coverage for an average size home. First Alert may qualify you for an insurance discount — check with your agent, U.L. listed.

Easy-to-build Heathkit Intercoms are Step-Savers



The GD-140 Master station accommodates up to two Remotes. The GD-110 indoor-outdoor intercom accommodates up to four. Both can call either or all stations and Remotes can be rendered private to prevent monitoring. GD-140 Master measures 3%4" H x 6" W x 534" D. GD-120 measures 3%4" H x 6" W x 534" D. GD-110 Master is 4½" H x 8% W x 634" D. GD-130 has weatherproof finish and measures 5%8" H x 3%6" W x 2%6" D. All are AC operated. Kit 60-140, Master and Remote, 4 lbs. 39.95
Kit 60-110, Master Station, 5 lbs. 47.95
Kit 60-120, Indoor Remote. For 140, 110. 2 lbs. 14.95
Kit 60-130, Outdoor Remote. For 140, 110. 2 lbs. 9.95

Fully-Assembled Automatic Telephone Answerer



Records on a standard-size cassette tape. Voice Records on a standard-size cassette tape. Voice actuation permits a caller to speak as long as desired without time limits on the recorder. Other features include silent monitor (only the caller voice is heard), announce only (gives message to caller and hangs up), dictation capability, fast forward, rapid rewind, rapid erase, and more. 120 VAC powered. 9" x 11%" x 3%". Fully assembled. 6DP-1227, Shpg. wt. 12 lbs. 159.95 Our easiest-to-build Organ kit EVER!

The Computerized Heathkit/Thomas Troubadour Organ

\$174995

- Save up to 1/3 when you build it yourself
- Microprocessor based for real versatility
- Easy to play even for a beginner

The T0-1860 is Heath's easy to build version of the fabulous microprocessor-based Thomas Troubadour. Quick-learn features like Color-Glo keys, color-coordinated music, one finger chords and chord memory make it easy to play even for the beginner. Preassembled and tested modular circuit boards, wiring harnesses with built-in connectors, and no complex tuning procedures let you complete assembly in 30 hours or less. The T0-1860 utilizes the latest "computerized" microprocessor technology to produce some of the best music you've ever heard. The cabinet has a glass music rack and comes fully-assembled of furniture-grade hardwoods. A matching padded bench with storage is included.

T0-1860 SPECIFICATIONS: YOICES & EFFECTS: (Solo) — Flute 16', Flute 8', Flute 4', Trombone 16' (O), Trumpet 16', Bassoon 16', Diapason 8' (O), Clarinet 8', Oboe 8', Violin 8' (O), Mandolin (Preset), Banjo (Preset), Solo Sustain, Main Bright. (Accomp.) — Tuba Horn 8' (O), English Horn 8', Cello 8' (O), Flute 8', Flute 4'. (Pedal) Bass Flute 8'—16', Pedal Sustain. SPEAKEASY FEATURES: (Rhythm) — Waltz, Fox Trot, Swing, Rhythm & Blues, Rock, Polka, Samba, Bossa Nova, Rhumba. (Accomp. Presets) — Plano, Guitar, Banjo, Harpsichord, Presets Cancel. Additional Features: Fancy Fingers, Strum, Arpeggio, Fancy Foot, Walking Bass. SOUNO SYSTEM: (2) Solid State Amplifier (Stereo System). (2) 12" Heavy Duty Speakers. DIMENSIONS: 37" High, 23" Deep, 43½" Long. NET WEIGHT: 185 lbs.





The Heathkit/Thomas Keyboard Kombo lets you play like a "pro" with simple one-finger chords!

\$549°


- Headphone jack for private practice
- Built-in 12" heavy-duty speaker
- Handsome Rosewood finish cabinet
- 12 solo instrument voices
- 5 accompaniment instruments
- Minor and expression pedals
- Rhythm and drum accompaniment



At the touch of a finger the TO-1102 accurately reproduces the sounds of 12 solo instruments (see specifications). As you play the solos, the TO-1102 automatically accompanies you with piano, guitar, banjo, harpsichord or flute rhythms and alternating bass notes. Variable slide controls for drum tempo and volume let you preset rhythms of Waltz, Fox Trot, Swing, Rock and Latin. Has 12 major and 12 minor chords. Fun to build and even more fun to play. Contemporary design cabinet is fully-assembled. Bench included.

Kit T0-1102, Shpg. wt. 189 lbs. Motor Freight549.95

TO-1102 SPECIFICATIONS: Solo Instruments: Flute, Clarinet, Trumpet, Violin, Accordion, Guitar, Piano, Banjo, Mandolin, Harpsichord, Vibes, Hawaiian Guitar. Accompaniment Instruments (Rhythm): Piano, Guitar, Banjo, Harpsichord and Flute: Tempos — Waltz, Fox Trot, Swing, Rock, Latin. Drum Controls: Tempo — Variable Slide: Volume — Variable Slide. Chords: 24 one-finger Chords, Memory Chord. Controls: Vibrato Cancel; Reverberation, variable slide; Keyboard Balance, variable slide. On-off switch with pilot indicator. Expression control. Headphone jack. Cabinet: Contemporary Design with Rosewood Finish: Sound System: solid-state amplifier with 12" heavy-duty Speaker. Dimensions: 341/4" H x 36" W x 21/4" D. Net Weight: 150 lbs.



Quality Music and PA Amplifiers at really low kit prices

25-Watt Guitar Amplifier. Features a full-control amplifier and speaker system with two heavy-duty 12" woofers; double-spring variable reverb and tremolo, dual foot switches — 34" black vinyl-covered wood cabinet measures 28" W x 1934" H x 9" D. For 120/240 VAC, 60/50 Hz.

[2] PA Control Amplifier. Delivers 100 watts to two column speakers. Has six low-impedance inputs, each with bass, treble, reverb on-off and attenuation controls. 21½" W x 11¼" H x 7" D. For 120/240 VAC, 60/50 Hz.

Kit TA-1620, Shpg. wt. 54 lbs. 399.95

Booster Amplifier for TA-1620. (Not shown). 100 watts. Stackable with TA-1620. Kit TA-1625, Shpg. wt. 22 lbs. 159.95

TA-1620 Control Amplifier and Two TS-1603 Column Speakers. If purchased separately, \$739.85.





Boating!



Dual-Range Depth Sounder with Depth Alarm

Shows depth, type of bottom, schools and individual fish, submerged objects. A high-pitched "beep" alerts you to shoals or objects projecting above any preselected depth from 5 to 240 ft. Has switch-selected 0-60 and 0-240 ft. ranges; electronically controlled motor; fixed noise rejection; polarity protection; superbright neon indicator. Cycolac case with glare-free bezel and sun shield. Gimbal mount, quick-disconnect power and transducer leads, Shog, wt. 8 lbs.

transom-mount transducer.

Kit MI-1031-1,	with	thru·hall	transducer, 15	coax.	
Kit MI-1031-2,	with	transom	transducer, 25	coax.	

Heathkit Single-Range Depth Sounder •

As above, single 0-240 ft. range, no alarm. Shpg. wt. 8 lbs.	
Kit MI-1030-1, with thru-hull transducer and 15' coax6	9.95
Kit MI-1030-2, sounder with transom transducer and 25' coax6	9.95

MI-1030 and MI-1031 SPECIFICATIONS: Frequency: approx, 200 kHz. Accuracy: Within 2% of actual depth. Transducer: Barium titanate ceramic element encased in waterproof housing. Power requirement: 0-60' range, 225 mA @ 11-15 VDC (MI-1031 only), 0-240' range, 125 mA 11-15 VDC with one return pulse. Dimensions: 61/2" H x 53/4" W x 71/4" D.

Heathkit Dual-Range Fish Spotter® Sounder with Alarm

The Heathkit MI-2901 Fish Spotter® Sounder has adjustable audible alarm you set to sound off at any depth to 240 ft. Fish swimming between surface and preset depth will trigger alarm. Includes two switch-selected ranges (0-60' and 0-240') for sharper definition; bright neon-flasher for precise depth reading; noise rejection circuitry to eliminate engine ignition interference. Rugged aluminum cabinet. The transducer features a barium titinate ceramic element encased in a durable waterproof housing. Portable suction-cup transducer bracket. Powered by two 6-volt lantern batteries (not included).

Kit MI-2901, Shpg. wt. 8	ibs	9.95
Kit MIA-2900-1, Scanning	Transducer Bracket, Shop, wt. 4 lbs	9.95

MI-2901 SPECIFICATIONS: Accuracy: ±2% with motor speed of 2400 rpm in the 0-60' range and with motor speed of 600 rpm in the 0-240' range. Sounding: Rate: 40 times per second on the 0-60' range. 10 times per second on the 0-240' range. Frequency: 200 kHz, ±5%. Noise Rejection: Fixed at approximately 500 microseconds integration time. Power Requirement: 12 VDC, Dimensions: (Less Handle): 7" H x 6" W x 11" D.

Heathkit Economy Fish Spotter® Sounder

Similar to MI-2901 above, but with single range to 120-ft. Reads 240' max. Has bright neon indicator. No audible alarm.

Heathkit Scanning Transducer Bracket

Designed for use with Heathkit MI-2901 and MI-2900 Fish Spotter® sounders. "C" clamp mounting. For 13/8" cylindrical transducer, (Not shown)

Here's Why Heathkit Marine Equipment Belongs on Your Boat!

Heathkit Marine Equipment is designed for outstanding reliability. low cost and top performance. The depth sounders above provide easy-to-read and accurate indications of water bottom and fish or objects in between. Our digital depth sounder below provides a bright digital readout and the Thermo-Spotter is ideal for finding water temperatures at different levels. Our chart recording depth sounder (next page) lets you maintain a record of the bottom on easy-to-read chart paper: the Radio Direction Finder, Marine Scanner and Foghorn Alarm are all necessary accessories that further enhance your boating safety and pleasure.

Heathkit Digital Depth Sounder with "Shallow-Water" Indicator

Lets you know depth of water below you from 2.5 to 199 ft.

Accurate depth readings at a glance. Dual-range digital display automatically reads depth in 0.1 foot increments from 2.5 to 19.9 feet and in 1 foot increments from 20 to 199 feet. A red light signals clearance of 10 feet or less. Single knob controls

power on/off and brightness control. Rugged Cycolac® case; gimbal mounting bracket; 15 feet cable for through-hull installation, 25 feet for transom mount.

Kit MI-101-1, With through-hull transducer, Shpg. wt. 7 lbs. 149.95

MI-101 SPECIFICATIONS: Accuracy: ±2%, ±1 digit. Current drain: 300-500 mA. Power requirement: 10-17 VDC @ 500 mA. Dimensions: 21/4" H x 65/8" W x 81/2" D (less gimbal hardware).



Shows you the water temperature at any depth up to 100-ft, and the fish temperature charts indicate the kinds of fish likely to be there. Completely self-contained with submersible sensing element on a 100-ft, cable. Kit includes operations manual with fish temperature preference charts. Uses 1.5-volt penlight battery (not included). Kit MI-104, Shpg. wt. 3 lbs. ... 34.95





The Heathkit Straight Line/White Line Depth Recorder

Fish near surface

"White Line" Depth Indication

Actual MI-2910 recording made at Lake Mead, Nevada

Fish at 40 ft.



Bottom Depth Second Echo of bottom Fish near bottom

Normal Depth

The Heathkit MI-2910 is one of the most useful boating and fishing accessories you can own. It helps you find the fish, and it provides a permanent record of the best spots and depths so you can find your favorite spots again and again easily. An on-off sensitivity control adjusts the MI-2910 to indicate the bottom and fish or other objects above it. It will clearly indicate schools of bait and small fish as well as individual large fish. Holes and dropoffs are clearly shown for lake mapping purposes too. The extra-wide-beam transducer covers a larger area of water than most conventional units, so you get a better and wider "picture" of what's below you. Its three ranges (5' to 200', 200-400', and 400-600') make it useful for virtually any lake or coastal area.

Available with through-the-hull or transom-mounted trans-

Uses a straight line recording system for easier and more accurate chart reading and interpretation. A white line control lets you adjust the bottom indication to a fine line so objects or fish close to the bottom can be distinguished easily. A switch controlled marker puts a vertical line on the chart for easy reference marking. A roll of paper lasts approx. 13 hours for continuous charting. The MI-2910 has two lamps to light the chart for

easy operation at night. The weather-resistant case with gasket seals helps prevent water from

getting in the recorder. A universal gimbal mount lets you install the MI-2910 just about anywhere. With one roll chart pape . Kit MB-2910-1, recorder with through-the-hull transducer

Factory assembled and calibrated version of above. 399.95 Factory assembled and calibrated version of above.

SPECIAL OFFER — SAVE \$9.75! 12 Rolls Chart Paper. If pur. sep., \$59.70.

MI-2910 SPECIFICATIONS: Power Requirement: 11-16 VDC at 1.6 amperes maximum. Depth Range: 5' to approx. 600'. Display: straight (vertical) line plotting on high contrast paper. Accuracy: better than 97% of indicated depth with belt motor speed at 320 rpm. Controls: Sensitivity control with power on-off switch. White line control with on-off switch. 0-200', 200-400' and 400' to 600' range switches. Marker pushbutton. Transducer: frequency, 50 kHz, ±4 kHz. Beam Width: 35° at 3 dB. Cable length: 30 ft. Meanting: through-hull gr transom. Chart Paper: Size, 31%," x 50' with pre-marked depth scales. Take-up speed. approx. 34" per minute. Dimensions: less gimbal bracket, 11" W x 8" H x 7" D. Net Weight: less transducer 642 lbs.



This Heathkit Digital Radio Direction Finder makes navigation easier

"It has the best antenna rose of all the units tested, being of greater precision and set at an angle to facilitate easy reading.

SEA Magazine, Aug. 1977

Bring your boat into the digital age with the unique Heathkit MR-1010. Big, bright digits show you the frequency to which it's tuned. That means you can identify most AM stations without waiting for an ID — even where the band is crowded. On the beacon band, you can dial to the exact frequency you want, even if the transmitter is in its "off" cycle. And the highly sensitive receiver even zeroes in on weak stations — if it's in range, you'll hear it loud and clear.

The MR-1010 is easier to use than conventional RDFs. The displays are easy to read even in direct sunlight. And for maximum safety and convenience, they dim automatically at night. Finding your bearings is easy, too, thanks to the big azimuth ring marked in 2° increments and a generous 7-inch rod antenna. A lighted meter provides accurate null indications and a control adjusts meter sensitivity for weak or strong stations. The telescoping sense antenna eliminates 180° ambiguity. Overall, bearing accuracy is an impressive ±3°.

Versatile 2-way power options. The MR-1010 is designed to be used with your boar's 12 VDC electrical system — or it becomes completely portable with its own built-in power source consisting of 6 "D" cell flashlight batteries (not included). To prolong battery life, the digital readout display automatically shuts off after approximately 20 seconds — but can be recalled instantly at the touch of a front-panel switch.

MR-1010 SPECIFICATIONS - Bands: 190-410 kHz (LW); 535-1605 kHz (AM). Sensitivity: Typically 30 µV/m (AM); 60 µV/m (LW) for 10 dB S+N/N. IF Frequency: 453 kHz, Selectivity (6 dB points): 3 kHz (LW); 5 kHz (AM). Readout Accuracy: ±2 kHz. Audio Output: 1 watt. Speaker: built-in 3x5". Current Drain: 450 mA (with display & meter) 110 mA (meter on yl; 30 mA (radio at typical listening level). Dimensions: 744" H x 1142" W x 12" D.



THREE built-in microprocessors and a real-time clock give you TRUE onboard computer power in a hand-held package.

February C

MR-1134 Marine-Band VHF Automatic Scanning Monitor

Priority channel selection

· Large, lighted channel indicators

Lets you automatically monitor up to 8 marine frequencies on the 156-163 MHz VHF marine band. Listen to weather frequencies, marine emergency channels, harbor instructions, fishing reports, ship-to-shore and ship-to-ship communications, more. Includes channel lockout, priority scanning and more. Manual scanning too. A 4-pole crystal filter provides good selectivity (for crowded signal areas, use the optional 8-pole filter on page 16). A built-in telescoping antenna brings in plenty of signals. AC or 12 VDC operation. No-instrument alignment. Order crystal certificates from page 16.

MR-1134 SPECIFICATIONS: Scanning Range: any 8 MHz segment of the 146-174 MHz frequency range. Sensitivity: 0.5 μV or less for 12 dB SINAD. Adjacent Chanmel Rejection: -40 dB typ. (-55 dB typ. with optional 8-pole filter). Scan Rate: approx. 16 channels per second. Scan Delay: approx. ½ second. Priority Channel Check: approx. 4 seconds. Dimensions: 3¾4" H x 8½" D x 11¾6" W. Net Wt. 5 lbs.

Aircraft Navigation Computer

Built-in clock and timer for time-related computations

Countdown fuel indication
 Scientific calculator functions

ETA to checkpoint and destination
 Flight leg countdown
 Accepts preflight data and vectors for up to nine flight legs

Automatically computes in-flight wind, then updates flight data incl. ETA's

Heath's engineering and design excellence combine to produce an instrument that pushes ahead the state-of-the-art—a true hand-held COMPUTER that's invaluable for anyone who flies (or is learning to) and is ideal for anyone who simply appreciates real precision and quality!

The Heath OC-1401 Navigation Computer accepts preflight data and vectors for up to NINE flight legs. By single keystroke callups, it computes magnetic heading, true air speed, ground speed, time to next checkpoint, time to destination, clock time to next checkpoint, and clock time to destination. It's easier and faster to use, updates information in-flight for more current readings, and it's value-priced. You'd need an onboard computer to have more power.

The OC-1401 has a 36-key keyboard, 14-digit display, built-in clock and elapsed timer, special fuel warning indicator, "Quasi" RNAV function for heading to intermediate or non-VOR destination, and built-in diagnostic that checks to assure proper operation. It computes reciprocal headings for 180° turns and traffic pattern entry; converts statute miles to nautical miles, °F to °C, hours/minutes/seconds to decimal hours, miles to kilometers and gallons to liters and their reciprocals. It also operates as a versatile scientific calculator with additional 5 level stack and 9 addressable storage locations.

Built-in rechargeable batteries allow at-home programming and memory keepalive to airport. During flight, unit is powered by aircraft's lighter socket (14 V cord and converter included) or by optional rechargeable battery pack/carrying case with built-in charger. With comprehensive operating manual.

case with built-in charger, with comprehensive operating manual.
Kit OC-1401, Shpg. wt. 3 lbs
OCW-1401, Assembled and Tested. Shpg. wt. 4 lbs
Battery Pack/Carry Case, Includes four Heavy-Duty Rechargeable
Nickel Cadmium "C" Cells. Kit OCA-1401-1, Shpg. wt. 5 lbs
OCW-1401-1, Assembled and Tested. Shpg. wt. 5 lbs

The OC-1401 complies with FAA Advisory Circular No. 60-11 which describes guidelines for using Navigation Computers during airmen written tests.

COMPARISON CHART	Heathkit OC-1401	Commodore Navigator M60*	Navtronics 16*	Texas Instruments TI-58*
Flight Leg Entries	Up to 9	1	1	1
Continuous Data Update	YES	МО	NO	NO
Built-in Clock/Timer	YES	NO	NO	NO
Fuel Warning	YES	NO.	NO	NO
Built-in Diagnostic	YES	NO	NO	NO
Scientific Functions	YES	YES	NO	YES
External Program Required	NO	NO	NO	YES
Price	\$169.95 (KIT)	\$99.00	\$197.50	\$149.95

*Source of competitive Information is published literature and specifications as distributed and/or advertised by manufacturers as of May, 1978.





Kit MDA-19-1, Optional remote speaker for intercom use. Shpg. wt. 2 lbs. 12.95

World Radio History 15

Unique and Useful Electronics from Heath





Rugged Case Fits Standard 31/8" Aircraft Panel Mount

Function selector with LEO "moving dot" indicator.

Easy-access pencil-tip push-button clock controls.



4-digit red LED displays with automatic dimming.

Strobe Light for Aircraft/Emergency Vehicles

\$7995

Meets Federal Air Regulation No. 23.1401 requirements for Anti-Collision Lighting

The Heathkit OL-1155 Aircraft Strobe Light signals a truly unusual kit-form value. The OL-1155 is designed primarily as an aircraft strobe light for use as an anticollision or supplemental beacon — and can be used as a direct replacement for standard 3¾" rotating beacons. It operates from a 12 VDC negative ground supply drawing a nominal current of 1.5 Amperes, and includes a built-in line filter. An internal adjustable trimmer lets you vary the flashing frequency from 40 to 60 flashes per minute. The OL-1155's construction manual is simple to follow. Oozens of uses. Besides its obvious uses as an aircraft strobe light, the OL-1155 can be used in any number of other emergency applications. Mount it on your boat cabin-top or masthead for marine foul-weather anti-collision protection. Put it atop antennas, tall buildings, etc., for use as a highly visible marker light. Or, order your OL-1155 with the optional amber or red lens, below, for use in emergency vehicle applications.

Kit OL-1155, (with clear lens). Shpg. wt. 3 lbs.	79.95
OLA-1155-2, Red lens. Shpg. wt. 1 lb	
OLA-1155-3 , Amber lens. Shpg. wt. 1 lb	. 8.95

NOTE: For the FAA PMA certification necessary for aircraft installation, return your completed DL-1155 to your local Heathkit Electronic Center or the Heath factory.

OL-1155 SPECIFICATIONS — FAA Design Approval: Under STC \$A2719WE for all Cessna 182 aircraft prior to \$/N 53599 & STC \$A2720WE for all Cessna 210 aircraft prior to \$/N 57481. Power requirements: 12 VDC negative ground only, 1.5A. Dimensions: 6" H x 31\%4" diameter (mounting plate — 5\%2" diameter).

High-accuracy, low-priced Aircraft Clock/Timer

\$12995

- FAA/PMA Approved, Meets DO-160 requirements
- Has GMT, local time, timer and alarm functions

An important instrument for any pilot — gives you the accuracy and reliability you NEED for any flight timing function at about HALF-THE-COST of competitive models. All timing functions are quartz-crystal controlled for exceptional accuracy. The upper display shows 24-hour GMT/ZULU time; the lower shows local time, acts as a 24-min. timer (with minutes and seconds display), 24-hr. trlp timer, and has alarm function for fuel management and check-point notification.

Both clocks run continuously but trip timer runs only when plane's master power switch is on. Displays dim automatically for night flying. Fits standard 31/6" panel mount for easy mounting in most any aircraft.

Note: FAA approved for Cessna 172N, STC No. STC SA16BGL (requires FAA Form 337). Field approval on FAA Form 337 required for other aircraft. Completed kit must be returned to a Heathkit Electronic Center or factory for DMIR inspection (at no additional charge), before installation by an A & P mechanic (or supervised pilot installation). Heath will also set adjustment for maximum accuracy. Meets B0-160 environmental requirements.

01-1154 SPECIFICATIONS: Display Functions: (Top), 24 hour Zulu or GMT; (Bottom), 24 hour local, 24 minute timer (in minutes and seconds); 24 hour total trip time; 24 hour trip time alarm. Input Voltage: 14 VDC or 28 VDC. Input Current: 0.5 A max. (bright display). Standby Current: 0.025 A. Crystal Oscillator Accuracy: Typical, less than ±1 minute per month. Initial, 0.004% at 25°C. Drift ±0.003% —20°C to +65°C. Aging, 0.002% per year. Dimensions: 3.3" x 3.3" x 6" deep.



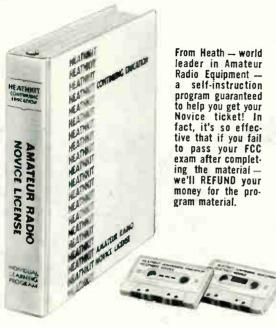
Transistorized Model Railroad Power Supply/Throttle for added realism

The Heathkit RP-1065 makes an HO or N-gauge layout dramatically more realistic! Just operate the slide throttle control to make your engines gradually build up speed just like a real train, at slow speeds, maintain realistic acceleration and braking.

Prevents stalling out when climbing grades, even lets you precisely simulate a real train, slowing as it climbs, then accelerating as it goes down. Helps overcome side rod and gear train binding, tight spots in wheel bearings, even tight sections of track. Easily powers two HO or N-gauge engines—has built-in short protection with an indicator

light and a time delay to prevent false triggering. The RP-1065 goes together in just a couple of evenings, even if it's your first kit. There's just one circuit board to wire, and a plug-in IC simplifies assembly. Operates on 120 VAC. 434" x 9½" x 814"

Amateur Radio Novice License Program





There's no better way to get your license. We guarantee it!

Now — for CB'ers, electronic hobbyists, anyone interested in operating world-wide two-way Amateur Radio Equipment — Heath makes it easier than ever! This deluxe program prepares you for the Amateur Radio Novice FCC exam, and provides you with helpful guidelines for setting up and operating your own station once you pass the exam. Covers rules and regulations, radio phenomena, operating procedures, emission characteristics, electrical principles, circuit components, practical circuits, antennas and transmission lines and radio communications practices.

Helpful station operating aids include a wall-size frequency spectrum chart and a call area map of the United States, a glossary of common abbreviations, twelve most common Q signals, instructions for making your own antenna, lots more! The program includes a programmed text and two audio cassettes to personalize and reinforce the text material.

 Program ER-3701, Shpg. wt. 7 lbs.
 29.95

 ECP-3801, Cassette Recorder, Shpg. wt. 4 lbs.
 60.00



Heathkit HD-1416 Code Practice Oscillator

\$**Q**95

The low-cost, FUN way to learn Code!

Recommended for ER-3701 Amateur radio course above! The unit operates from a single inexpensive 9-volt transistor battery (not supplied) and comes complete with telegraph key and phone jack. Has built-in speaker, volume and adjustable internal tone control. Once you get your license, the HD-1416 can serve as a sidetone oscillator for any transmitter using grid block keying. Kit HD-1416, Shpg. wt. 2 lbs.9.95

HD-1416 SPECIFICATIONS: Mode of Operation: Speaker or headphones. Tone Frequency: 200-800 Hz adjustable. Battery Required: 9-volt transistor battery equivalent Neda ± 1604 (not supplied). Headphones: 8-2000 ohms. Dimensions: 256'' H x 436'' W x 436'' D.

Amateur Radio is a Truly Exciting Hobby — and Heath is the way to start and stay with it!

Amateur Radio is a hobby everyone can enjoy. It provides you with world-wide two-way radio communications right from your home, car or boat. Every time you "work" your equipment, transmitting and receiving, it's a new, exciting adventure. You make friends from different countries and cultures, enjoy working and experimenting with electronic equipment, develop your technical and mechanical skills. It's also a practical and convenient means of local two-way communications — keep in touch with other Amateurs right in your area for community news and information.

It's easy to become an Amateur too. An elementary knowledge of radio theory, operating procedures, and code is all that's required. Passing a simple exam administered by the FCC gets you your license. And a low-cost transceiver (like our HW 8, page 20) gets you operating. In fact, the FCC has recently taken steps to make Amateur radio licenses even easier to get. The code test has been simplified for the novice ticket, there is no longer any fee, and tests are administered by mail.

Naturally, we think starting and pursuing your hobby with Heathkit equipment is the best way to do it. That's because our complete line of Amateur Radio equipment can provide everything you need, from a basic Code Practice Oscillator all the way to a sophisticated station. It's easy and fun-to-build, you learn about circuitry and operation as you put your equipment together, and you'll probably save money over comparable assembled units.

SAVE \$495 When You Order the Program and Code Oscillator Together

Here's an ideal combination to help you get your ticket. Our Code Practice Oscillator described at left and our program described above will get you operating fast and easy. And we even include a Bonus Gift Certificate

good for 10% off (up to \$10) on any Heathkit Amateur Radio Equipment. Simply enclose a copy of your license and proof of ERS-3701 purchase within 90 days of licensing. \$39.90 if purchased separately.



HR-1680 High-performance SSB/CW Receiver

- Excellent sensitivity
- No-instrument alignment
- Operates from 12 VDC or built in AC supply

Heath's HR-1680 is an excellent choice for your first receiver. It covers 80, 40, 20, 15, and the lower 1 MHz of the 10 meter band and features a preselector tuned dual-conversion front end. Less than 0.5 μ V gives you a 10 dB signal plus noise over noise ratio and a 4-pole crystal filter and MOSFET amplifier gives the IF section excellent selectivity and gain. Both RF and IF stages are AGC controlled to prevent fading and blasting. In addition, the HR-1680 features individual crystal betaradum confiltators for available at the section of the sec vidual crystal heterodyne oscillators for excellent stability, solid-state diode bandswitching, built-in 100 kHz calibrator for precise calibration and alignment, and switchable wide/narrow active audio circuitry for SSB or CW operation.

Assembly is simplified with only four circuit boards to construct and a rugged chassis minimizes heating and insures long lasting precision and stability. Operates from 12 VDC or internal AC supply. Can be aligned without external instruments.

7 EVENING KIT Fast, Easy Assembly

Novice kithuilders will really appreciate the HR-1680's open chassis layout and easy-to-follow step by-step assembly.

HR-1680 SPECIFICATIONS: Frequency Coverage (MHz): 3.5-4.0, 7.0-7.5, 14.0-14.5, 21.0-HR-1680 SPECIFICATIONS: Frequency Exercise (MHZ): 3.54.0, 7.54.0, 7.53.1, 14.0-7.3lation Distortion: -60 dB. Image Rejection: 50 dB or better. If Rejection: 60 dB or better. Internally Generated Spurious Signals: Below 1 µV equivalent antenna Input except at 3.74, 21.2, 28.6 and 28.9 MHz. Frequency Stability: Less than 100 Hz per hour drift after 30 minutes warmup. Less than 100 Hz drift for 10% change in line voltage. Tuning Rate: Approx. 15 kHz per turn. Dial Accuracy: Within 2 kHz after calibration at nearest 100 kHz marker. Dial Backlash: 50 Hz or less. Antenna Input Impedance: 50 ohms unbalanced. Temperature Range: -10°C to +50°C. Meter Calibration: 0 to S-9 + 60 dB. Power Requirement: 120 or 240 volts AC (60/50 Hz) 27 watts maximum or 11.5 VDC to 15 VDC at 0.75 amperes maximum. Dimensions: 12¾" W x 6¾" H x 12" D. Net Weight: 9¾ lbs.

Unique and Useful Accessories for your Amateur Radio Station

Heathkit MICODER™ II Mike/Auto Patch

An excellent way to avoid the inconvenience and clutter of an "outboard" tone encoder is to install the new Heath HD-1984. On one side of this neat hand held package you'll find an electret condenser microphone of superior quality. Flip it over and the HD-1984's built-in keyboard is ready to give you instant auto-patch access.

The microphone section features excellent audio characteristics and its 300-3000 Hz response is tailored for clean voice transmission. Encoder circuitry features single chip, crystal referenced, tone generation, Zener diode voltage regulation and excellent overall accuracy and stability.

The Micoder is completely self-contained and operates from its own 9-volt battery (not supplied). Comes complete with 6 foot coiled microphone cable and hanger clip. Easy single-step NO-INSTRUMENT alignment! Can be used with any highimpedance mike input. 3¾" H x 2%" W x 1¾" D.



1 Hustler's 4-BTV vertical uses a single 50Ω feedline, covers 10-40 meters, and is rated at full legal power on SSB & CW.

[2] This 80 meter trap for the 4-BTV installs directly on top of the antenna. Adjustable between 3750-4000 kHz. Full legal power.

Same as above except only covers 3500 to 3750 kHz. Takes full legal power. Height 42½". Not shown. HDP-3850-2, Shpg. wt. 2 lbs., 29.95

3 Heath's HD-1234 coax switch switches up to 4 different antennas. Handles up to 2 kW PEP, grounds all outputs not in use, and has an operating range to

250 MHz. 50 ohms impedance.

 Solve TVI problems with this rugged low-pass filter. Provides a minimum of 70 dB attenuation and cutoff frequency is 34 MHz. For 10-160 meters. 50 ohms. Full legal power.

Reliable, Money-Saving Accessories from Heath


Add more versatility to transceivers and separates with these handy, low-cost accessories

Heathkit solid-state Dip Meter delivers more performance at big savings

Another Heath value triumph — a better dip meter at lower cost. The Colpitts oscillator covers 1.6 to 250 MHz in fundamentals with a MOSFET paraphase amplifier and hot-carrier diodes for more sensitivity and a better dip. It uses a Q-multiplier for greater detector sensitivity and a responsive 150 μA meter movement for positive resonance indications. It includes a phone jack for modulation monitoring. It's smaller and lighter than others, too. Completely portable.

Whether you're checking resonant frequencies, adjusting traps, looking for parasitics, or using it as a signal generator, the HD-1250 is designed to go anywhere. It fits your hand and thanks to its solid-state design and 9-volt battery operation, it's ready to use instantly wherever you are. The custom molded gray carrying case protects the meter and the 7 color-coded, pre-adjusted, plug-in coils in transit, and makes a handy storage place.





[2] HDP-1228 Portable Twin Speaker. The HDP-1228 plugs directly into the external speaker jack of most transceivers, tape players, etc. It's ideal for visor mounting to overcome road and traffic noise, and it can be quickly unplugged and removed from the vehicle for theft protection. Constructed of tough, lightweight plastic. 5¾" W x 3¾" H x 1¾" D. Fully assembled.

3 Fully assembled Heathkit Mobile PTT Mike. For QSOs on the road you can't beat the GH-12A hand-held from Heath! The mike features a high impedance piezo-ceramic element, with 100 to 5000 Hz response, that's tailored for single sideband operation. Can be wired for PTT or both PTT and VOX operation. Comes complete with cable and mounting clip. Connector not included.

4 Heath's Original "Cantenna". Use the "Cantenna" to avoid unnecessary interference during tune ups or install it on your bench. It's the ideal load for transmitter maintenance and alignment, and it's light enough for easy field portability. Handles up to 1 kW of RF with VSWRs of less than 1.5:1 to 300 MHz and less than 2:1 to 400 MHz. 50 ohm impedance. Oil filled (oil not included).


5 Field Strength Meter for fast adjustments. Makes transmitter adjustments quicker and more precise. Operates anywhere in the 1.8 to 250 MHz spectrum and is an ideal companion for your HW-8. 25%" H x 41%" W x 43%" D.

[6] Fully assembled Heathkit Desk Mike. This Hi-Z dynamic microphone features 70-10,000 Hz response, VOX and grip-to-talk operation, and its rugged die-cast case, finished in grey and satin chrome, makes the HDP-121A the centerpiece at any operating position. The PTT switch can be mounted on the base or handle of the microphone. Includes cables.

[7] Heath HM-102 HF Wattmeter/SWR Bridge. This rugged in-line Wattmeter/SWR Bridge features dual power/SWR scales, easy calibration, and extra long interconnect cable to allow you to position the meter up to six feet from the detector/bridge. Operates over the 1.8 to 30 MHz range with minimal insertion loss and a nominal impedance of 50 ohms.

HM-102 SPECIFICATIONS: Frequency Range: 1.8 to 30 MHz. Wattmeter Accuracy: $\pm 10\%$ of full-scale reading. Power Capability: 10 to 2000 watts. SWR Sensitivity: Less than 10 watts. impedance: 50 ohm nominal. Connectors: UHF type S0-239, Dimensions: 5% H x 244'' W x 642'' D.

3**7.95** 19



HW-8 -- It works the world on a couple of watts!

- 0.2 µV gives you readable signals
- 4 Band CW Operation
- Front panel Relative Power Meter

When was the last time you worked the coast, snagged YV or exchanged reports with a DJ6...all with just three watts in? If you've never tried it, you're in for some real excitement and challenge. It takes a good rig though, one with excellent performance and specifications, and probably the best QRP rig going

Look at the receiver. As little as 0.2 microvolts in at the antenna terminal gives you a readable signal. Hum and microphonics are minimal. Couple that with a tunable preselector, direct conversion with RF amplification, a balanced product detector followed by active audio processing, and you've got a hot little receiver that's going to dig in and dig out the stations you're chasing!

The transmit section's the same story...performance! You'll get a minimum of watts in 80 through 20 and 2.5 in on 15. Each band is individually selected and crystal controlled hetrodyne circuitry insures accurate frequency mixing. The HW-8's VFO features an MPF-105 FET in a temperature compensated Hartley configuration. This design approach provides overall stability and covers the unit's 3.5-3.75; 7.0-7.25; 14.0-14.25; and 21.0-21.25 MHz operating ranges with excellent accuracy.

Operating convenience wasn't forgotten either. The HW-8 features an RF and AF gain control, solid state band switching and semi break-in CW operation including adjustable T/R delay. Operate your HW-8 from its optional AC supply or take it to the mountain top and run on batteries.

The HW-8 is an easy and enjoyable kit to build, too, most parts mount on a single printed circuit board, and there's minimum point to point wiring. Now's the time to get into the fun and excitement of low-power CW operation, Order your HW-8 today!

Kit HWA-7-1, AC Power Supply. Operates your HW-8 from standard 117 VAC house

HW-8 SPECIFICATIONS: TRANSMITTER - DC Power Input: 3.5 watts (80 M); 3.0 watts (40 M); 3.0 watts (20 M); 2.5 watts (15 M). Frequency Control: built-in VFO. Frequency Stability: Less than 150 Hz/hour drift after 60 minute warm-up. Output Impedance: 500, unbalanced. Spurious & Harmonic Levels: -35 dB or better. Offset Frequency: approx. -750 Hz, fixed on all bands. RECEIVER — Sensitivity: 0.2 $\mu\rm V$ for readable signal; 1 $\mu\rm V$ or less for 10 dB S+N/N. Selectivity: wide, -750 Hz @ -6 dB narrow, -375 Hz @ -6 dB. Audio Output Impedance: 1000Ω, nominal, GENERAL - Frequency Coverage: 3.5-3.75 (80 M); 7-7.25 (40 M); 14-14.25 (20 M); 21-21.25 MHz (15 M). Frequency Stability: less than 100 Hz/hour drift after 30 min. warmup. Power Requirement: 12-16 VDC, 90 mA, receive; 430 mA, transmit. Dimensions: 91/4" x 81/2" x 41/4". Net Weight: 4 lbs.



Improve your CW sending with this solid-state Electronic Code Keyer

- Selectable 10-35 or 10-60 wpm
- Operates 120 VAC or 12 VDC
- Adjustable paddle travel and tension
 - · Weighted cabinet for stability want - 10 to 35 words per minute or 10 to 60 words per minute. Operates on 120 VAC or 12 VDC. Adjust-

Sending code's easy with the HD-1410 whether you're operating base or portable. The dot and dash paddles travel and tension are easily adjustable. When the two paddles are treated as one, the HD-1410 operates like a single-paddle keyer with dot and dash memories, lambic operation forms most characters with reduced wrist movement. Dots and dashes are self-completing and always in proper proportion. During construction, you select the speed range you

able sidetone frequency, built-in speaker, headphone jack. Styled to match our famous "SB" line. A special weighted cabinet helps keep the HD-1410 stable to prevent sliding or fumbling. Its low-profile

styling and compact size let you use it with most any rig without blocking other knobs and controls.



HW-101...Lets You Explore the World on a Budget

The unbeatable price/performance leader in SSB Transceivers

The Heath HW-101 gives you full coverage 10 through 80 meter operation at a price that's unbeatable! It's an excellent first rig for the Novice, yet you'll find it packed with the features and performance that every Ham will appreciate.

Look over its clean front panel styling...power up, flip the mode switch. Instantly you've got your choice of USB, LSB, or CW operation. Key the transmitter. VOX or PTT, and you command a high performance pair of 6146s that'll pump a clean 180 watts PEP in on phone or 170 watts in on CW. Spin the massive main tuning knob and a solid 36:1 Jackson drive opens the bands and lets you explore with ease. Up on 15 make the HW-101's fantastic 0.35 µV sensitivity work for you. While on 80 and 40 you'll rapidly come to appreciate the 101's crystal IF filtering as it cuts away the QRM and lets you enjoy your QSOs. And if you've got a "sked" to make, with a net or your pal, switch in the 100 kHz calibrator and let it put your HW-101's FET VFO exactly where you want to be.

Kit assembly is easy and fast with an open chassis layout, uncrowded circuit boards and a color-coded wiring harness. Special "switch boards" with built-in wafer switches help eliminate intricate wiring to greatly simplify assembly. The HW-101, it's an unbeatable deal at an unbeatable price.

HW-101 SPECIFICATIONS: RECEIVER: Sensitivity: <0.35 μV for 10 dB S+N/N for SSB operation. SSB selectivity: 2.1 kHz min. @ 6 dB down; 7 kHz max. @ 60 dB down; (3.395 MHz filter). CW selectivity: (optional SBA-301-2 CW crystal filter); 400 Hz min. @ 6 dB down; 2.0 kHz max. @ 60 dB down. Output impedance: 8 ohm speaker, and high impedance headphone. Power output: 2 watts with <10% distortion. Spurious response: Image and IF rejection >50 dB. TRANSMITTER: DC power input: SSB 180 watt PEP (normal voice, continuous duty cycle). CW 170 watts (50% duty cycle). RF power output: 100 watts on 80 through 15 meters; 80 watts on 10 meters (50 ohm non-reactive load). Output impedance: 50 ohm to 75 ohm with <2:1 SWR. Oscillator feed-through or mixer products: 45 dB below rated output: Harmonic radiation: 40 dB below rated output. Transmit-receive operation: SSB: PTT or VOX. CW: Provided by operating VOX from a keyed tone, using grid-block keying. CW sidetone: Internally switched to speaker or headphone in CW mode. Approx. 1000 Hz tone. Microphone input: High impedance with a rating of -45 to -55 dB. Carrier suppression: 45 dB down from single-tone output. Unwanted sideband suppression: 45 dB down from single-tone output at 1000 Hz reference. Third order distortion: 30 dB from two-tone output. RF compression (TALC*): >10 dB at 0.1 mA final grid current. GENERAL: Frequency coverage: 80-10 M amateur bands. Frequency stability: <100 hertz per hour drift after 45 minutes warmup from normal ambient conditions. <100 Hz for ±10% line voltage variations. Modes of operation: Selectable upper or lower sideband (suppressed carrier) and CW. Olal calibration: 5 kHz. Calibration: 100 kHz crystal. Audio frequency response: 350 to 2460 Hz. Power requirements: 700 to 850 volts at 250 mA with 1% maximum ripple; 300 volts at 150 mA with 0.05% maximum ripple; -115 volts at 10 mA with 0.5% maximum ripple; 12 volts AC/ DC at 4.76 amps. (see fixed & mobile power supplies below). Cabinet dimensions: 6%." H x 14%," W x 1336" D.

*Triple Action Level Control.



Heathkit HP-13B Mobile Power Supply to put your HW-101 on the road

This Power Supply gives you all the necessary operating voltages for mobile use of SSB transceivers. It has high, low and fixed bias voltages, also switches filament voltage for equipment with which

it is used, features relay control of all primary power and has individual circuit breaker protection. Built to stand up to many years of rugged mobile use.

HP-13B SPECIFICATIONS: Input voltage: 12 to 16 VDC (neg. ground only). Input current: 25 amp. max. full load. High voltage output: 800 VDC, no load: 750 volts DC @ 250 mA. AC ripple: less than 1% @ 250 mA. Low voltage output: (high tap) 310 VDC, no load; 200 VDC @ 150 mA. (low tap) 265 VDC, no load; 250 VDC @ 150 mA. AC ripple: Less than .05% @ 150 mA. Fixed bias: -130 VDC @ 20 mA. Dimensions: 734" W x 71/4" L x 236" D. All voltages referenced at 13 VDC.



Fixed-Station AC Power Supply

Provides the operating voltages for the HW-101 as well as those necessary for the operation of many older Heath transceivers. Has high voltage and two internally selectable low B+ taps. Also provides fixed bias and 12.6 filament voltage. The HP-23C features excellent bias supply filtering and extremely low ripple content on both high and low voltage outputs.

HP-23C SPECIFICATIONS: Power requirements: 120/240 VAC, 60/50 Hz, 350 watts maximum. High voltage autput: 820 VDC no load; 700 VDC @ 250 mA ±10%. AC ripple. Less than 1% @ 250 mA. Duty cycle: 150 mA continuous to 300 mA @ 50%. Low voltage output: (High tap) 350 VDC, no load; 300 VDC @ 150 mA ±10%, (Low tap) 275 VDC, no load, 250 VDC @ 100 mA; ±10%. Less than 0.05% AC ripple @ 150 mA, continuous duty to 175 mA. Fixed bias: -130 VDC ±10%, no load; -100 VDC @ 20 mA. Filament voltage: 12.6 VAC @ 5.5 amps. Dimensions: 9" L x 4¾" W x 6¾" H.



Gives you a minimum of 2 watts out for reliable two-way and repeater communications

- 8 Channels with single crystal for each channel
- Simplex operation plus ± 600 kHz offsets
- 1-watt audio output for clean, clear reception

Two meters is the exciting place to be in Amateur Radio today, and our new VF-2031 8-channel 2-meter FM transceiver is one of the BEST ways to work it! This compact, hand-held unit gives you the features, value and versatility you simply won't find on other units in this price range!

A minimum of 2 watts out gives you plenty of power for local two-way communications or repeater access. Frequency stability is 0.005% or better for accurate signals. Spurs are down a full 60 dB, so you never have to worry about causing interference with other units or accidentally accessing repeaters. A separate built-in microphone and speaker plus well-designed FM circuitry contribute to better audio on both transmit and receive.

A single crystal controls both receive and transmit on each channel for extra versatility. The simplex/offset switch has three positions -0, +600 kHz and -600 kHz - so you have a choice of three transmit frequencies for each channel. To operate with the full capabilities of the VF-2031, simply buy eight crystals in any 2 MHz segment of the VF-2031's 143.5 to 148.5 frequency coverage (both offset crystals are supplied) and you'll have 8 receive and 24 transmit channels! That's true money-saving versatility. And with the optional auto-patch encoder (VFA-2031-3 below) you can even access telephone lines through repeaters with auto-patch input to add telephone versatility at remarkably low cost. The VF-2031 includes a nickel-cadmium battery pack and 120/240 VAC battery charger. Under normal operation, the batteries will last 7 to 10 hours on a full charge. The charger will fully recharge the batteries in approx. 14-24 hours. The VF-2031 drops right into the charger compartment for easy and convenient charging. Other accessories supplied with the VF-2031 include a "rubber duckie" antenna and earphone for private listening.

The VF-2031 has volume and squelch controls, universal BNC-type output connector and 3-position simplex/offset switch. It's compact and lightweight and has a rugged, high-impact case. Compare features and specs and you'll find the VF-2031 to be one of the most versatile and value-packed 2-meter rigs around! Order yours today. Requires VTVM for alignment. Not recommended for beginning kitbuilders. Ávailable Jan. 1979.

Fitted Holster-Style Carrying Case for VF-2031. See left for description.

Auto-Patch Encoder. Lets you access telephone lines from repeaters with touchtone inputs to make telephone calls. Available early December, 1978.

Crystal Certificates for VF-2031. Fill out certificate, specify crystal frequency and send to manufacturer. You receive crystal postpaid by return mail. Order one certificate for each crystal you need.

VFA-2031-4, Postpaid6.95

Continuous Tone Encoder. Accesses most repeaters. Builds right in to VF-2031. Available early Jan. 1979.

COMING SOON! External Microphone. PTT MIC with coiled cord will plug right into VF-2031 to let you transmit without removing unit from holster. Will be available in January — watch for it in our Winter '79 Catalog.

VF-2031 SPECIFICATIONS: Receiver - Sensitivity: 0.5 μV or less for 20 dB quieting; 0.35 μV for 12 dB SINAD. Squeich Threshold: 0.25 μV or less. Audio Output: 1 watt at less than 10% THD. Operating Frequency Stability: 0.005% or better. Adjacent Channel Selectivity: 40 dB or greater. Image Rejection: -45 dB or greater. IF Frequency: 10.7 MHz. Usable Bandwidth: 7 kHz. TRANSMITTER: Power Output: 2.0 watts or more at 12.5 VDC (nominal). Deviation: 5 kHz (adjustable). Spurious Output: -60 dB or greater referenced to carrier. Stability: 0.005% or better. Oscillator Frequency: approx. 15 MHz. Multiplication Factor: x9. Type of Modulation: Frequency. Transmitter Offsets: 0 (simplex), -600 kHz, +600 kHz with crystals supplied. GENERAL: Frequency Coverage: 143.5 to 148.5 MHz (unit will meet specs ±1 MHz from the alignment frequency within this range). Operating Voltage: 12.5 VDC nominal. Antenna Impedance: 50 ohms. Speaker Impedance: 8 ohms. Size (Overall): 91/8" H x 35/6" W x 17/8" D. Transceiver Weight: Including batteries: 2 lbs.

you're not operating, both your hands

are free.



HW-2036A-The Standard for Mobile 2-Meter Transceivers

\$26995 with standard microphone

- True digital frequency synthesis
- 0.5 μV receiver sensitivity
- 8-pole crystal IF filter

Two meters gets more exciting every day. With more and more mobile activity, autopatching, hidden transmitter hunts, fantastic band openings, and newer more sophisticated repeater operations, you'll be missing out on a whole lot of fun and some really great conversations if you're stuck with a transceiver that just can't take another crystal pair.


With Heath's HW-2036A in your car or station you haven't got a problem. You're ready for all the action because the 2036A's phase locked synthesizer/VCO loop lets you operate on any 4 MHz segment of the transceiver's 143.5 to 148.5 MHz operating range...with just the flip of a switch. That's right! When you want to QSY all you do is flip the convenient front panel lever switches and in less than the blink of an eye the synthesizer does the rest. With the HW-2036A you have your choice of simplex or standard \pm 600 kHz split operation. Or pick your own offset (1 MHz maximum) in the unit's auxiliary position.

The synthesizer is locked to a precision 10 MHz time base for outstanding accuracy, has crystal controlled offsets, IC divide chain, and a unique NAND gate logic system which displays locked/unlocked status and inhibits out of band transmissions by preventing transmitter key up.

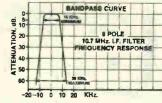
The receiver features a double tuned front end with MOSFET RF amplification, dual-conversion, 8-pole crystal IF filtering for perfect bandpass shaping and outstanding adjacent channel selectivity, IC limiting, Quad detection, and excellent audio quality. Schmitt-trigger circuitry insures squelch action that's quick and sure, a front panel LED display alerts you instantly to channel activity, and just 0.5 microvolts in gives your HW-2036A up to 15 dB of quieting!

The HW-2036A's transmitter gives you a minimum of ten watts out. Signals are clean and harmonic and spurious components are 60 dB down within 20 MHz of carrier reference. Transmit audio quality is outstanding and deviation is continuously adjustable to 7.5 kHz maximum.

The HW-2036A also features sub-audible tone encoding (variable from 70 to 200 Hz), built in 5 and 11 VDC regulators, hash filter/regulator to eliminate ignition noise and alternator whine, and diode protection to prevent damage from connection to incorrect voltage polarity. Comes with gimbal-mount for mobile operation and may be ordered with the standard mike or you can add \$20 and get it with our Reg. \$34.95 Micoder II for auto-patch operation.



Front Panel Lever Switches Select Any Frequency in Any 4 MHz Segment of the HW-2036A's 143.5 to 148.5 Operating Range.



An 8-pole IF Crystal Filter greatly reduces Adjacent Channel Interference for Clear, Static-Free Transmission and Reception.

HW-2036A SPECIFICATIONS: Receiver: Sensitivity: 0.5 µV for 12 dB SINAD (or 15 dB of Quieting). Squelch Threshold: 0.3 µV or less. Audio Output: 1.5 watts at 10% T.H.D. typically 2 watts. (5 kHz deviation). Image Rejection: -45 dB or greater, Spurious Rejection: -50 dB or greater. IF Rejection: -80 dB or greater. Internally Generated Spurious: Below 1 µV equivalent, Bandwidth: 6 dB at 15 kHz min, and 60 dB at 30 kHz max. Modulation Acceptance: 7.5 kHz, min. Transmitter: Power Output: 10 watts min. at 25°C and 13.8 VDC, Into a 50 € load. Harmonic & Spurious Output: -60 dB. Modulation: FM, 0 to 7.5 kHz, adjustable. Duty Cycle: 100% with infinite VSWR. Tone Encoder: 3 tones, 70 to 200 Hz, approx. ±700 Hz deviation. Transmitter Offset: 0 (simplex), -600 kHz, +600 kHz with crystals supplied. Provision for one additional offset crystal. Maximum offset 1 MHz. General: Frequency Coverage: Any 4 MHz segment from 143.5 to 148.5 MHz. (Both receiver and transmitter must be aligned for the same 4 MHz segment.) Frequency Increments: 5 kHz. Frequency Stability: ±0.0015%. Operating Temperature Range: 15° to 125° F. (-10° to 50° C). Operating Voltage Range: 12.6 to 16 VDC (13.8 VDC nominal). Current Consumption: RX: 700 mA max. squelched. TX: 2.6 A max. at 13.8 volts. Dimensions: 234" high x 81/4" wide x 91/8" deep. Weight: 6.25 lbs.

4 MHz of Synthesized Performance

The HW-2036A 2-meter transceiver has the same exciting features and specifications as the industry leading HW-2036... with one very important difference. Our new 2036A offers a full 4 MHz of synthesized operation over any portion of its 143.5 to 148.5 MHz range. And because of this significant improvement, you'll be enjoying additional performance and flexibility without the time consuming necessity of VCO retuning. Best of all, we've done it all at the same low price that made the HW-2036 such a value leader.



Heathkit 40 Watt 2M Amplifier

Delivers solid 40W minimum for 10 watts in. Draw just 7A max. from your car battery. Has antenna changeover relay and sensing circuitry for completely automatic T/R switching, tuned input/output circuits provide low spurious radiation. Special emitter ballasted configuration - withstands VSWR's of up to 3:1. Covers any 1.5 MHz portion of the 143-149 MHz band. Final alignment requires VTVM, wattmeter or SWR bridge. Mounts just about anywhere. Now with SO-239 connectors for easy hookup!

HA-202A SPECIFICATIONS: Power Output: 20W @ 5W in, 30W @ 7.5W in, 40W @ 10W in. 50W @ 15W in. Impedance: 50 ohms nom. Power Requirement: 12-16 VDC, 7 A max. Dimensions: 3" H x 41/4" W x 51/2" D.



AC Power Supply for HW-2036A

Supplies the necessary voltage and current to power your HW-2036A 2-meter transceiver from a standard AC outlet for base station operation. Has 120/240 VAC wiring options, fused overload protection. With all cables for easy hookup and 3-wire line cord. Compact metal case.

Kit HWA-2036-3, 7 lbs. 37,95

HWA-2036-3 SPECIFICATIONS: Output Voltage: 13.8 VDC regulated (Adjustable internally from approx. 10 to 15 VDC). Output Current: 2.7 amps, intermittent, 20 minutes max. (1.8 amps continuous). Dimensions: 3" H x 744" W x 10" D (including switch and feet).

2M Amplifier for Handhelds

For anyone who wants extra output at low cost, the HA-201A delivers up to 10 watts for a 11/2 watt input, 8 watts for a 1 watt input - ideal for use with any low-power 2-meter transceiver, Features fully automatic operation, solid-state transmit/receive switching, tuned input and output for maximum efficiency and reduced spurious emissions. Withstands Infinite VSWR load without failure. Includes dummy load and RF detector. Easy 1 to 2 hour assembly. VTVM needed for tuneup, 12-16 VDC. Now with SO-239 connectors for easy hookup!

Kit HA-201A, Shpg. wt. 2 lbs.34.95

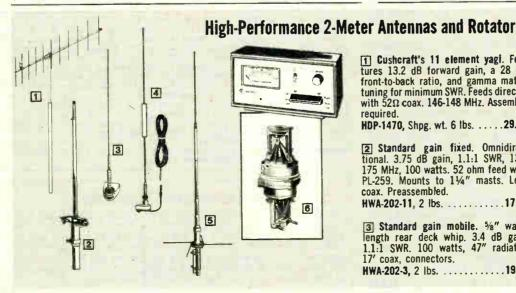
HA-201A SPECIFICATIONS: Power Output: (at 13.6 VDC Input): 8 W @ 1 W in; 10 W @ 1.5 W in. Power Input (rf drive): 1-3 W. Input/Output Impedance: 50 ohms. Power Requirement: 12-16 VDC, 2.2 A maximum, Dimensions: 51/8" L x 35/8" W x 23/4" H.



Accessory Power Supply for HW-2036A and HA-202A

The HP-1175 supplies the necessary voltage and current to power the HW-2036A and HA-202A 2-meter amplifiers from standard 120 VAC or 240 VAC outlets for base station operation. Has 120/240 VAC wiring options, fused overload protection. With cables and 3-wire line cord. Kit HP-1175, Shpg. wt. 15 lbs. 59.95

HP-1175 SPECIFICATIONS: Output Voltage: 13.8 VDC regulated (internally adjustable from approx. 12 to 14.5 VDC). Output Current: 10 amperes intermittent, 10 minutes max. (5 amperes continuous). Dimensions: 511/4" H x 61/4" W x 11" D (incl. switch and feet).



[1] Cushcraft's 11 element yagi. Features 13.2 dB forward gain, a 28 dB front-to-back ratio, and gamma match tuning for minimum SWR. Feeds directly with 52Ω coax, 146-148 MHz, Assembly

HDP-1470, Shpg. wt. 6 lbs. 29.95

2 Standard gain fixed. Omnidirectional. 3.75 dB gain, 1.1:1 SWR, 135-175 MHz, 100 watts. 52 ohm feed with PL-259. Mounts to 11/4" masts. Less coax. Preassembled. HWA-202-11, 2 lbs. 17.95

3 Standard gain mobile. 5/8" wavelength rear deck whip. 3.4 dB gain, 1.1:1 SWR. 100 watts, 47" radiator. 17' coax, connectors. HWA-202-3, 2 lbs. 19.95 Super gain mobile. Phased ¼ and wave radiators. 5.2 dB gain. 200 watts; 6 MHz bandwidth; 1.1:1 SWR. Height 85". 17' RG-58U coax, connectors. HWA-202-9, 3 lbs. 37.95

5 Super gain fixed. 6 dB gain. 140-150 MHz. 6 MHz bandwidth. 1.2:1 SWR. 1000 watts. S0-239 connector, 117" long. 4 radials; 21" alum. rod. For 134" mast. Less coax. HWA-202-10, 7 lbs. 69.95

6 Alliance MD73 Heavy-Duty Rotator with Dual Speed Control. For antennas with up to 10.7 sq. ft. of wind load area. Has positive no-slip drive, automatic brake action. For masts 13/8" to 21/2" O.D. For 117 VAC, 60 Hz. Require 6-cond. cable (use 8-cond. cable, page 7), HDP-1295, Shpg. wt. 17 lbs., 119.95



Heathkit Linears-Packed with Power and Features

New Heathkit SB-201 1 kW Linear Amplifier

\$42995

- Complete 15 through 80 meter band coverage
- · Fully shielded, fan-cooled amplifier compartment
- Circuit-breaker power supply protection

Delivers a full 1200 watts PEP input on phone and 1 kW in on CW. The amplifier requires only 100 watts drive, so it's ideal for use with most any of the popular transmitters or transceivers. And to insure top performance, the SB-201 is loaded with the kinds of features you need!

The SB-201's heavy-duty final amplifier tubes are fan-cooled for maximum tube life and completely shielded to insure excellent TVI protection. A pretuned cathode-input circuit provides maximum drive efficiency and easier alignment. And to prevent distortion producing overdrive, the amplifier provides an ALC output for automatic exciter control.

The SB-201 has a built-in solid-state power supply which features full circuit breaker protection. A switchable multi-function panel meter shows SWR, grid current, plate current, relative power and plate voltage. For extra operating convenience, an antenna relay automatically switches the antenna to the exciter input when the SB-201 is off.

The sturdy yet lightweight construction of the SB-201 is achieved by using a heavy-gauge one-piece aluminum chassis that is partitioned for extra strength and component isolation. The amplifier's clean open chassis layout assures easy assembly and provides maximum efficiency for year-after-year dependability. A fine addition to any station.

SB-201 SPECIFICATIONS: Band coverage: 80, 40, 20 & 15 meters. Maximum power input: 1200 watts P.E.P. SSB, 1000 watts CW. Driving power required. 100 watts. Duty cycle: SSB, continuous voice modulation; CW, 50% (key down time not to exceed 5 min.). Third order distortion: -30 db or better at 1000 watts P.E.P. Output impedance: 50 to 75 ohm unbalanced; variable pi-output circuit. SWR not to exceed 2:1. Input impedance: 52 ohm unbalanced; broad-band pretuned input circuit requires no tuning. Meter functions: 0-100 ma grid current, 0-1000 ma plate current, 0-1000 relative power, 1:1 to 3:1 SWR, 1500 to 3000 volts high voltage. Front panel controls: Load; Tune; Band; Relative Power Sensitivity; Meter Switch, Grid-Plate-Rel. Power-SWR-HV; and Power Switch, on/off. Tube complement: Two 572B/T-160-L (in parallel). Power requirement: 120 volts AC @ 16 amperes (max.), 240 volts AC @ 8 amperes (max.). Cabinet size: 1476" W x 656" H x 133%" D. Net weight: 35 lbs.

New Heathkit SB-221 2 kW Linear Amplifier

\$579⁹⁵

- High-efficiency pre-tuned broadband pi-input
- Zener-diode regulated power supply
- Front-panel current and voltage meters

The Heath SB-221 is the one that's destined to make Amateur Radio history because it offers more features and performance than all the rest. It features a pair of conservatively rated Eimac 3-500Z's which deliver up to a full 2000 watts PEP input on phone and can be loaded to L kW in on both CW and RTTY. A broadband pre-tuned pi-input delivers maximum efficiency with extremely low distortion over the entire 15-80 meter bands. Just 100 watts of exciter drive is all that is required to drive the amplifier to full output.

With an SB-221, tune-up couldn't be easier! Just select the band you wish to operate, set the CW-tune/SSB rocker switch to the CW-tune position, adjust both tune and load controls for maximum relative power out—and you're ready to go. Ready with the kind of signal that always catches the new DX, gets your traffic through, and provides reliable year-after-year communications performance.

The SB-221's power supply can be easily wired for either 120 or 240 VAC operation. Zener diode regulated operating bias reduces idling current for cooler running and extended tube life. The amplifier incorporates built-in circuit breaker protection and a large, quiet-running fan provides maximum tube cooling. Other features include ALC to prevent distortion producing overdrive; front-panel switch-selected monitoring of grid current, relative power, and high voltage. There's also a separate meter for measuring final amplifier plate current. Kit assembly is easy and enjoyable too.

SB-221 SPECIFICATIONS: Band coverage: 80, 40, 20 & 15 meters. Driving power: 100 W. Max. power input: SSB, 2000 W. PEP; CW, 1000 W.; RTTY, 1000 W. Duty cycle: SSB, Continuous voice modulation. CW, Continuous (maximum key-down 10 minutes). RTTY, 50% (maximum transmit time 10 minutes). Third order distortien: -30 dB or better. Input impedance: 52 ohm unbalanced. Output impedance: 50 ohm unbalanced; SWR 2:1 or less. Front panel controls: Tune, Load, Band, Sensitivity Meter Switch, Power, CW/Tune — SSB, Plate meter, Multi-meter (Grid mA, Relative Power and High Voltage) Rear panel: Line cord, circuit breakers (two 10 A). Antenna Relay (phono). ALC (phono). RF Input (S0-239). Ground post. RF Output (S0-239). Tubes: Two Eimac 3-500Z. Pawer requirement: 120 VAC, 50/60 Hz at 20 amp. max. 240 VAC, 50/60 Hz at 10 amp. max. Cabinet size: 81¼" H x 147%" W x 14½" D.

Use the SB-104A and its Station Accessories for a truly state-of-the-art Amateur Radio Station

The Heathkit SB-104A-Sophisticated Technology at a

HEATHKIT

- Broadband technology eliminates the need for pre-tuning
- S6995 Readout accuracy within +200 Hz
 - 100 watts out on all bands

From the moment you power up you'll begin to experience the excitement and convenience of SB-104A operation. Apply power and almost instantly six red digits are ready to display your operating frequency to within ±200 Hz accuracy. Pushbutton select CW upper, or lower sideband transmission, plug in your key, or opt for PTT or VOX operation and you're ready to experience broadband solid-state excitement.

Spin the main tuning knob and appreciate its feel as you smoothly move the 104A's temperature-compensated FET Hartley VFO up or down the band. And as you QSY, you'll quickly discover that the SB-104A's completely re-engineered front end receiver board really means business! Its circuitry is factory pre-assembled and tested, incorporates individual preselector filters for each band, features balanced first and second mixers, and plays a large part in the 104A's less than 0.5 microvolt sensitivity figure. The SB-104A's receiver features razor sharp filtering, excellent IF selectivity, individual crystal-con-trolled BFOs for USB, LSB and CW, and balanced mixer product detection. Received audio quality is outstanding, precisely tailored for SSB and CW reproduction. And to make your QSOs more enjoyable, by reducing the nuisance of QSB, you can switch select either fast or slow AGC action.

When it comes to innovation, the SB-104A's transmitter section is second to none. You have a choice of 100 watts out for "barefoot" operation or, with the touch of a button, select one watt out and turn your 104A into Ham radio's most sophisticated QRP rig. Transmitter circuitry features quad op-amp audio processing on both phone-patch and microphone inputs, filter sideband generation, crystal-controlled heterodyne oscillators for maximum frequency

stability, and a unique ALC system to eliminate distortion-producing overdrive. Most importantly, the SB-104A utilizes driver and PAs in a broadband no tune push-pull configuration, diode biasing to prevent PA thermal runaway, and power regulating control circuitry to prevent damage under high SWR operating conditions. You spend your time operating instead of tuning!

For extra operating performance, add 400 Hz CW selectivity with the optional SBA-104-3 crystal filter or cut ignition noise by installing the SBA-104-1 noise blanker.

Add the matching SB-614 Station Monitor, SB-634 Five-Function Console, SB-604 Speaker and SB-644A Remote VFO and your SB-104A becomes the center of your ultimate station — ready to give you years of great QSOs, exciting DX and all around performance! Operates from a charging 12 VDC auto electrical system or the HP-1144 Power Supply.

Kit SB-104A, Shpg. wt. 32 lbs. 699.95

Rugged Chassis Features Solid-State PA Gives You Slot Insertion of Boards for Easy 100 Watts Dut on All Bands Removal and Replacement **Broadbanded Circuits Eliminate Pretuning** Quick Selection of All **Bands Plus WWV** Preassembled and Choose USB, LSB, or CW. **Tested Front-End** There's Even a Low Power Circuit Boards Position for 1-Watt QRP Operation! Lighted ALC/Relative **Bright 6-Digit Display** Smooth Action Drive for Virtually Backlash Free Power/S Meter Reads Frequency

to ±200 Hz

Tuning

METER



Sensational Price!

Noise Blanker for SB-104A.	
Kit SBA-104-1, Shpg. wt. 1 lb	26.95
400 Hz CW Crystal Filter for SB-104A.	
400 Hz CW Crystal Filter for SB-104A. KR SBA-104-3, Shpg. wt. 1 lb	39.95
Mobile Mounting Bracket for SB-104A.	
Kit SRA-104-2 Shop wt 6 lhs	29 95

Look At These Super SB-104A Specifications!

Frequency Coverage: 3.5 MHz through 29.7 MHz amateur bands, 15 MHz WWV receive only. Frequency Stability: Less than 100 Hz/30 min drift after 30-min. warmup; less than 100 Hz drift for ±10% change in primary voltage. Readout Accuracy: Within #200 Hz #1 count. TRANSMIT-TER - RF Power Output: High Power (50-ohm non-reactive load). SSB: 100 watts PEP ±1 dB; CW: 100 watts ±1 dB. Low Power SSB: 1 watt PEP (minimum); CW: 1 watt (min.). Output Impedance: 50 ohms, less than 2:1 SWR. Carrier Suppression and Unwanted Sideband Suppression: -50 dB down from 100 watt single-tone output at 1000 Hz reference. RECEIVER - Sensitivity: 0.5 for 10 dB S+N/N for SSB. Selectivity: 2.1 kHz minimum at -6 dB, 5 kHz max. at -60 dB. (2:1 nominal shape factor). CW Selectivity: (with accessory CW filter) Selectable 2.1 kHz/400 Hz. IM Distortion: -65 dB min.; -57 dB typ. with noise blanker. Image Rejection: -60 dB min. Dimensions: 5%" H x 141%2" W x 13%" D.

Now the SB-104A Takes You Less Time To Assemble

The SB-104A now comes with both the front-end and transmitter IF boards factory preassembled and tested. This insures excellent sensitivity, saves you construction time, and gives you an even cleaner output signal!

For Fastest Service
Use The Heathkit "Hot Line"
(616) 982-3411

Anytime day or night

Matching Speaker and Power Supply



Designed to match the SB-104A Transceiver. Cabinet is large enough to house the HP-1144A Power Supply, too. 5" x 7" oval speaker is response-tailored for SSB. Frequency response: 300-3000 Hz. Connector plug and cable are included. Dimensions: 7\%" H x 10\%" W x 14" D.

HP-1144A Fixed Station Power Supply

120 or 240 VAC operated supply provides 13.8 VDC required by SB-104A Transceiver. Full-wave bridge circuit has triple Darlington regulation with an IC which samples at the transceiver, compares and automatically maintains a fixed voltage — almost no change in voltage from no load to full load. Has complete overvoltage protection too! Mounts inside SB-604 speaker cabinet.

Kit HP-1144A, Shpg. wt. 27 lbs. 89.95

SB-614 Station Monitor checks your signal



Monitors transmitted SSB, CW, & AM signals up to 1 kW from 80-6 meters. Shows nonlinearity, insufficient or excessive drive, poor carrier or sideband suppression, regeneration, parasitics and key clicks. Manual includes 40 CRT displays including: 21-transmit envelope patterns, 7-trapezoid patterns, 6-RTTY cross patterns (for proper shift, mark and space adjustment), and 6-CW patterns. Solid-state.

Kit SB-614, Shpg. wt. 17 lbs. 169.95

SB-614 SPECIFICATIONS: RF SAMPLING SECTION: Power Limits: Exciter input (50-75 ohm) 10 to 300 watts; Antenna input (50-75 ohm) 10 to 1000 watts. Insertion Loss: Negligible. VERTICAL AMPLIFIER: Input impedance: 1 Megohm shunted by 75 pf. Sensitivity: 60 mV rms/4/" vertical deflection. Attenuator: 2-position; x1, 2 volts rms max input; x10, 20 volts rms max input. HORIZONTAL AMPLIFIER: Input impedance: 1 Megohm shunted by 50 pf. Sensitivity: 50 mV rms/4/" horizontal deflection. Power Requirement: 110-130 or 220-260 VAC, 60/50 Hz. DIMENSIONS: 74/4" H x 101/4" W x 151/4" D. Net Weight: 12 lbs.

SB-644A Remote VFO adds real versatility



Designed for use with the SB-104A. Provides split transmit/receive capability so necessary for "DX" and net operations. Multi-mode capability allows transceive operation with either the "644A" or the SB-104A. Use either of two crystal positions for fixed-frequency control. Use "644A" tuning scale for reference, exact frequency readout takes place in the SB-104A. Construction is a simple matter with just three printed circuit boards to assemble.


SB-844A SPECIFICATIONS: Frequency Coverage: 5.0-5.5 MHz allowing 80, 40, 20, 15, 10 meter operation in the SB-104A. Frequency Stability: Less than 100 Hz drift per 30 min. after thirty minute warmup. Modes of Operation: Remote VFO Main VFO; Receive Remote/Transmit Main; Receive Main/Transmit Remote; Crystal frequencies (2) (crystals not supplied). Power Requirement: 11V and 13.6V at 500 mA supplied by SB-104A. Dimensions: 7½" H x 10½" W x 15¼" D. Net Weight: 6½ ibs.

SB-634 Five-function Station Console



Features 24-hour digital clock; ten-minute ID timer; RF wattmeter with 200 or 2000 watt full scale ranges; SWR bridge with sensitivity control; phone patch that can be used manually or with VOX control. Wattmeter impedance is a nominal 50 ohms. The phone patch provides at least 30 dB isolation. Input impedance is 600 Ω . Matches 3-16 Ω receiver outputs, and 600 Ω or hi-Z transmitter input.

SB-634 SPECIFICATIONS: CLOCK—Display: Six digits. Time Base: 24 hours. TIMER—Display: Three full digits. Time Interval: 10 minutes with automatic reset. Manual reset at any portion of 10-minute period. Signal: Visual only or both visual and aural. RF POWER/SWR METER—Frequency Range: 1.8 to 30 MHz. Wattmeter Accuracy: ±10% of full-scale reading. Power Handling Capability: 2000 watts (cnaximum). SWR Sensitivity: Less than 10 watts. Impedance: 50 ohm nominal. Connectors: UHF type S0-239. Power Requirement: 120/240 VAC, 60/50 Hz. DIMENSIONS: 71/4" H x 101/4" W x 151/4" D. Net Weight: 10 lbs.



Heathkit AA-1600 High-Performance Rack-Mount Stereo Amplifier

125 WATTS, MINIMUM RMS, PER CHANNEL INTO 8 OHMS WITH LESS THAN 0.05% TOTAL HARMONIC DISTORTION FROM 20-20,000 Hz

The AA-1600 is the first amplifier in our new series of professional-style rack-mount stereo components. Other products in the series include the AD-1701 Graphic Indicator (below), the AJ-1600 AM/FM Digital Tuner and the AP-1800 Deluxe Stereo Preamplifier (all coming soon). In performance, specifications and sound reproduction, these products are designed to rank with the finest stereo components available anywhere!

The AA-1600 reproduces the entire musical spectrum with clarity and definition that make it an excellent choice for use with the most demanding speaker systems. The safety features built into the AA-1600 provide excellent protection for your speakers too. An 8-second turn-on delay allows transients to decay before the speakers are connected. This same circuit disconnects the speakers instantly at turn-off to protect against turn-off transients. The speakers are automatically disconnected whenever a DC voltage appears at the output terminals. Should the amplifier overheat, a thermal circuit breaker disconnects the speakers and a front panel high-temperature LED lights up. Finally, a fused supply voltage for each channel provides added protection without electronic current limiters that deteriorate performance. To assure accurate and successful kitbuilding, the amplifier and power supply circuit boards are supplied factory assembled and tested. Minimal point-to-point wiring and a clean, open layout

also contribute to easy building. The AA-I600 is designed for mounting in a standard EIA equipment rack, or for installation in the AEA-1800-1 accessory cabinet.

AA-1600 SPECIFICATIONS: Frequency Response: ±1 dB, 7 Hz to 50 kHz. -3 dB, 5 Hz to 100 kHz (at 1 watt). Intermodulation Distortion: Less than 0.05% from 250 mW to 125 watts. Damping Factor: Greater than 50. Hum and Noise: 100 dB below 125 watts. Channel Separation: 70 dB minimum, Input Impedance: 20K ohms. Input Sensitivity: 1.5 Volts. Net Weight: 38¼ lbs. Dimensions: 19" W x 7½" H x 13" D. Power Requirement: 120 VAC, 60 Hz.

The new 1600 Series equipment will fit any standard ElA equipment rack or look great in their handsome oak finished accessory cabinets.



Heathkit AD-1701 Graphic Output Indicater accurately monitors your stereo system's performance

The AD-1701 provides a far more accurate and precise indication of your stereo system's output than conventional meters or displays. Its extremely fast response time and special peak-hold circuit provide display of even the shortest musical transients. It alerts you to the possibility of distortion producing over-

loads on these peaks. It is essential for balancing your stereo system for equal output from each channel and it even indicates the dynamic range of the program material. It is also a useful aid in making professional quality tape recordings.

Two rows of 15 LED's provide a graphic indication of system output. The input level is displayed in dB and a range switch lets you reference 0 dB to preselected voltage or power levels. Separate rear panel inputs for high level (power amp) or low level (pre-

amp) inputs are provided. A peak/average switch lets you display the peak (maximum) level of the program material (to monitor overload or dynamic range) or average level to display the average output level of your preamp or amplifier.

The AD-1701 has a handsome black anodized front panel and front handles for rack mounting. It is styled to match the AA-1600 amplifiers and other Heathkit rack-mount equipment. Includes oak finish side panels.

AD-1701 SPECIFICATIONS: PEAK MODE. Frequency Response @ 0 dB, 20 Hz to 20 kHz \pm 0.5 dB. LED's per channel: 15. Display Range: +3 dB to -50 dB. Display Accuracy at 1 kHz: \pm 0.5 dB from +3 dB to -30 dB; \pm 1 dB from 35 dB to 50 dB. Channel Tracking: \pm 0.5 dB from +3 to -30 dB; \pm 1 dB from -35 to -50 dB. Peak Detector Rise Time: 13 µsec (50 dB rise). Hold Time: 50 msec. Decay Time: 3 msec. Display Modes: Peak/Average. Input Impedance: 100 K ohms. Range/Sensitivity: Low-level, 0.1 volt; 0.32 volt; 1.0 volt. High level (8 ohms). 60 watts, 125 watts, 250 watts. Dimensions: 19" W x 134" H x 13" D. 1914" W x 2" H w/side panels. Power Requirement: 120 VAC, 60 Hz.



Avoid the distortion, reduced dynamic range and speaker damage caused by clipping (lower trace)!



OHMS WITH LESS THAN 0.08% TOTAL HARMONIC **OISTORTION FROM 20-20,000 HZ**

From its half-inch tall LED frequency readouts to its extraordinarily low distortion, the Heathkit AR-1515 is the finest receiver Heath has ever designed.

The AR-1515's digital readout is far more accurate than dial-type tuning. Simply tune to the exact frequency you want. Signal-strength and center-channel meters then help you "zero in" on the strongest signal and lowest FM distortion. There's even an oscilloscope output to monitor multipath distortion.

But digital readout is only the beginning. With 1.8 μ V sensitivity, the FM section is one of the world's finest. The optional AD-1504 Dolby Module allows you to enjoy the reduced noise and increased dynamic range of Dolbyized FM broadcasts. The AM section is probably the finest in any receiver — dual-gate MOSFET's in the front end and a computer-designed 9-pole filter for outstanding selectivity.

The amplifier section meets the same high standards. Harmonic distortion is an infinitesimal 0.08%! Frequency response is +0, -1 dB from 8 Hz to 45,000 Hz and +0, -3 dB from 4 Hz to 80,000 Hz! That extra margin of performance assures clean, wide-range sound without audible strain or struggle on even the most complex musical passages. And you'll hear the music over a background of silence — hum and noise are 65 dB below full output in phono and 80 dB below full output on high-level sources.

The amplifier section is also unmatched in convenience. All the frequently-used controls - volume, input selector, stereo/mono switch, tuning - are on the front panel. The secondary controls are concealed behind a hinged door. Convenient indicator lights on the front panel show the input you've selected. The digits light only when listening to AM or FM and only the necessary tuning meters are illuminated — signal-strength only for AM, signal-strength and center-tune for FM.

pensate for room acoustics and program deficiencies while maintaining smooth midrange response. And the AR-1515's preamp out/amp in jacks allow it to be used with any audio equalizer, such as the Heathkit AD-1305.

The bass and treble controls act primarily at the frequency extremes to com-

speaker bass, treble. switches loudness blend switch lo & hi filter tone flat squeich controls monitor

The AR-1515 is even easy to build! Obviously the AR-1515 is a complex and sophisticated receiver, but its well thought out, modular design and color-coded wiring harnesses simplify assembly. There's even a separate test meter to double-check your work each step of the way. Finally, the illustrated, step-by-step assembly manual makes it easy for even a novice to assemble the AR-1515.

Dolby FM Module. (See page 31 for description.)

AR-1515 SPECIFICATIONS: AMPLIFIER - Frequency Response: +0, -1 dB, 8 Hz to 45 kHz; +0. -3 dB. 4 Hz to 80 kHz. Intermodulation Distortion: less than 0.08% from 0.25 to 70 watts (full output). Damping Factor: Greater than 60. Input Sensitivity: Phono 1 & 2, 2 mV. Aux., Tape & Dub., 200 mV. Input Overload: Phono, greater than 100 mV, Aux., Tape & Dub., greater than 10 V. Hum and Noise: Phono (2 mV reference), -65 dB. Aux., Tape & Dub., (200 mV reference) - 80 dB. FM (Monophonic): Frequency Response: ±1 dB, 20-15.000 Hz. Antenna: 75 or 300 ohm. Sensitivity: 1.8 µV*. Salectivity: 100 dB*. Image Rejection: 90 dB*. Capture Ratio: 1.5 dB*. AM Suppression: 65 dB*. Harmonic Distortion: 0.3%. Intermodulation Distortion: 0.1%. Signal to Noise Ratio: 70 dB*. Spurious Rejection: 90 dB*. Mute Threshold: 0-5 µV variable. FM (Stereophonic): Channel Separation: 40 dB or greater at mid-frequencies; 35 dB at 100 Hz; 20 dB at 10 kHz. 20 dB (nominal) at 15 kHz, Harmonic Distortion: 0.35% with 100% modulation, 19 and 38 kHz Suppression: 60 dB. SCA Suppression: 60 dB. AM: Sensitivity: 5 μV with 50-ohm direct input. Selectivity: 20 dB at 10 kHz, AM Antenna: external static-shielded loop. Image Rejection: 70 dB at 600 kHz. 50 dB at 1400 kHz. GENERAL: Accessory AC Outlets: One switched and one unswitched. Power Requirement: 120/240 VAC, 50/60 Hz. Dimensions: 211/2" W x 6%6" H x 15" D. Net Weight: 35.8 lbs.

*Rated IHF (Institute of High Fidelity Standards). Dolby is a trademark of Dolby Laboratories.



AA-1515 Stereo **Power Amplifier**

70 WATTS MINIMUM RMS, PER CHANNEL, INTO 8 OHMS WITH LESS THAN 0.08% TOTAL HARMONIC DISTORTION FROM 20-20,000 HZ

The AA-1515 is the amplifier section of the AR-1515 receiver. It gives you the low-distortion power you need to drive most any speakers to "live performance" volume levels. Harmonic distortion is an amazing 0.08% over the 20-20,000 Hz range for exceptionally accurate music reproduction. Background noise is a full 65 dB down on phono input, 80 dB down on all other inputs. Has dual output meters calibrated in both watts and decibels over a 40 dB range for an accurate visual indication of amplifier output. The meters respond to peaks as short as a record click, making them useful as overload indicators. High and low filters help you get the best sound from old or worn records. Handsome cabinet with brushed aluminum front panel, solid walnut side panels. Easy kit assembly.

AA-1515 SPECIFICATIONS: Frequency Response: -1 dB, 8 Hz to 45 kHz; -3 dB, 4 Hz to 80 kHz, IM Distortion: less than 0.08% from 0.25 to 70 watts. Damping Factor: greater than 60. Input Sensitivity: Phono, 2 mV. Aux., Tuner, Tape Mon., Tape Dub., 150 mV. Input Overload: Phono, greater than 100 mV. All other inputs: greater than 10 volts. Hum and Noise (Unweighted): Phono, 65 dB. Tape, Tuner and Aux., 80 dB. Power Requirement: 120 or 240 volts; 60/50 Hz. Dimensions: 1742" W x 646" H x 1414" D. Net Weight: 27 lbs.



\$59995

Combines a deluxe stereo FM-AM tuner with a superb 2/4-channel preamplifier for unlimited versatility

The AN-2016 Digital Tuner/Preamplifier puts you in command of your musical environment. With its matching amplifier and optional plug-in modules you can "custom design" a music system to satisfy your every listening need!

The tuner section of the AN-2016 is one of the most technically advanced on the market. Four ½" tall LED's display the broadcast frequency far more accurately than a conventional tuning dial. TWO tuning meters; signal-strength for AM and FM, and center channel for FM give you outstanding tuning precision. A phase-locked loop stereo multiplex circuit assures wide FM stereo separation of 40 dB at 1000 Hz. Even the AM section features dual-gate MOSFET's, a nine-pole LC filter and static-shielded loop antenna for AM reception that's real hi-fi quality.

The preamplifier section of the AN-2016 has overload characteristics and freedom from distortion that allow superb sound reproduction from any program source. On high-level inputs, the AN-2016 reaches full output with a signal of 170 mV, yet it doesn't overload until 5 volts. The phono amplifier can be driven to full output with as little as 2 mV, but does not overload until the input reaches 60 mV.

Has beak-responding output meters for each chan-

nel, full bass, treble and balance controls, lighted function pushbuttons, more. Make the Modulus the "heart" of your custom music system.

CD-4 Demodulator Module. Lets you play CD-4 discrete 4-channel records through the AN-2016.

Dolby FM Module. Provides reduced noise and increased dynamic range of Dolby FM. Assembles, installs in one evening.

SQ Decoder Module. For 4-channel SQ material. Includes full-logic with variable blend enhancement for outstanding separation from tapes, records and FM. Kit AM-1503, Shpg. wt. 2 lbs. 49.95

AN-2016 SPECIFICATIONS: PREAMPLIFIER — Frequency Response: -0.5 dB at 10 Hz and 30 kHz. Total Harmonic Distortion: less than 0.05% at 1.5 V into 20K ohms. IM Distortion: less than 0.05%. Hum & Noise (unweighted): phono, -75 dB ref. to 10 mV; high-level, -80 dB ref. to 0.25 V. Input Sensitivity (for 1.5 V output): phono, 2/6 mV (switch selected). TUNER — (Monophonic — Sensitivity: 1.7 μ V (IHF); 3.5 μ V for 50 dB S/N. Signal-to-Noise Ratio: 68 dB at 1000 μ V. Selectivity: greater than 100 dB. Capture Ratio: 1.3-dB. Spurious Rejection: greater than 90 dB. Total Harmonic Distortion: 0.3%. IM Distortion: less than 0.1%. AM Suppression: 68 dB. Antenna Intone Instantant (1.5 december 2018).

Matching power amplifier

60 WATTS MINIMUM RMS, PER CHANNEL INTO 8 OHMS AT LESS THAN 0.1% TOTAL HARMONIC DISTORTION FROM 20-20.000 Hz.

A perfect match for the AN-2016 in styling and performance — and you should also consider using it with other quality preamps. Just compare the specs — intermodulation distertion is less than 0.1% at full power and drops to a mere 0.05% at 0.1 watt. Frequency response is exceptionally wide and flat — down just 0.5 dB at 8 Hz and 45,000 Hz. Features pushbutton main and remote speaker switching, lighted power button. Unique plug-in speaker connectors help eliminate phasing problems.

Kit AA-1506, Shpg. wt. 25 lbs. 179.95

puts: 300Ω balanced; 75Ω unbalanced. FM (Stereophonic) — Stereo Sensitivity: $35~\mu\text{V}$ for 50 dB S/N. Total Harmonic Distortion: 1 kHz, 0.35%. Stereo Separation: 40 dB at 1 kHz; 20 dB at 15 kHz. AM TUNER — Sensitivity: 6 μV for 20 dB S+N/N. Selectivity: more than 60 dB at 20 kHz. Signal-to-Noise Ratio: more than 48 dB. Harmonic Distortion: less than 1.0% at 400 Hz. Antenna: external static-shielded loop. GENERAL — Power Requirement: 120/240 VAC, 60/50 Hz. Dimensions: approx. 642'' H x 19" W x 1442'' D. SQ is a trademark of CBS, Inc.; "Dolby" is a trademark of Dolby Labs and "CD-4" is a trademark of the Japan Victor Company.



\$399⁹⁵

AR-1500A SPECIFICATIONS: AMPLIFIER — Frequency Response (1 watt level): -1 dB, 9 Hz to 80 kHz; -3 dB, from less than 5 Hz to 120 kHz. Intermodulation Distortion: Less than 0.1% at full power; less than 0.1% at 1 watt. Input Sensitivity: Phono, 1.8 millivolts; Tape, Aux., Monitors: 140 millivolts. Hum & Noise: Phono (10 millivolt reference), -63 dB. Tape and Aux (0.25 volt reference), 75 dB. FM (Stereophonic) — Channel Separation: 40 dB or greater at midfrequencies. Harmonic Distortion: 0.5% at 1000 Hz with 100% modulation. AM — Sensitivity: 50 $_{\rm E}$ V with external Input. Image Rejection: 70 dB at 600 kHz; 50 dB at 1400 kHz. IF Rejection: 70 dB at 1000 kHz. Power Requirement: 120 or 240 volts, 60/50 Hz AC. Dimensions: Overall —18½" W x 5½" H x 13%" D.

The deluxe AR-1500A Stereo FM-AM Receiver — A Super Hi-Fi Value 60 watts, minimum RMS, per channel into 8 ohms with less than 0.25% total harmonic distortion from 20-20.000 Hz

The AR-1500A delivers the kind of clean, low-distortion power and excellent AM and FM performance the others only talk about: it's easily one of the best performers in its price range! A factory-assembled FET front end provides high sensitivity and excellent overload characteristics. Fixed LC filters help keep stations separate. A phase-locked loop multiplex demodulator provides over 40 dB of mid-band stereo separation. Signal-strength and center-channel tuning meters make tuning easy and accurate. Has pushbutton function selectors, TWO stereo headphone jacks, full controls and more. You can custom mount the receiver or order the handsome optional walnut veneer case.

Here's Great Sound at a Great Low Price! TUNING TARE AND PROOF THE BLE BALANCE STRATHEIT AR-1429 THE BLE BALANCE STRATHEIT AR-1429

AR-1429 AM/FM Stereo Receiver offers top performance at a low kit form price

\$329⁹⁵

Superb performance in an intermediate receiver: $1.8\,\mu\text{V}$ sensitivity; 40 dB stereo separation; 65 dB hum & noise.

35 WATTS, MINIMUM RMS, PER CHANNEL INTO 8 OHMS WITH LESS THAN 0.1% TOTAL HARMONIC DISTORTION FROM 20-20,000 Hz.

Here's a medium-power stereo receiver with specs that you'll find only on units costing a great deal more. It provides enough low-distortion power for most any listening area. And specifications that mean TRUE professional performance!

Take the incredibly low distortion figure of 0.1% for example: Sound so pure and clean you won't believe it costs so little. Consider these specs too: Phono hum and noise is -79 dB for 10 mV input, FM sensitivity is a low 1.8 μV and stereo separation is 40 dB. The circuit designs reflect the outstanding performance too. A true complementary-symmetry power amplifier provides minimum distortion even at high power levels. Two 4-pole ceramic filters are used in the AM section for superb, distinct station selection. Two 8-pole ceramic filters in the FM section ensure excellent FM selectivity. An improved

FM-PLL stereo demodulator provides excellent stereo reception with minimum distortion.

The AR-1429 also has the features of a high-priced unit. There are two high-level inputs, a magnetic phono input and pre-amp out/power-amp in jacks for audio accessories. A tape monitor lets you make professional style recordings. All controls are placed on the front panel for convenience and the planetary-drive tuner smoothly moves a lighted pointer to the station you desire. The attractive log tuning scale has large, easy to read numbers and "blacks-out" when the power is off. Signal and tuning meters make tuning easy and accurate. For private listening, a head-

AR-1429 SPECIFICATIONS: AMPLIFIER — Frequency Response: -1 dB, 5 Hz to 45 kHz. Damping Factor: 60; Input Sensitivity: Phono, 2 mV; Aux. Tape and Tape Mon., 200 mV. Hum and Noise: Phono, -65 dB (-79 dB for 10 mV input); Aux., Tape and Tape Mon., -75 dB. Input Overload: Phono, 90 millivolts; Aux., Greater than 10V; Tape, Greater than 10V; Tape Mon., Greater than 10V. Phono RIAA* Equalization: ± 1 dB (30 Hz to 20 kHz). Input Impedance: Phono, 47 k ± 5 percent and 100 pF; Aux., 50 k ± 20 percent and 100 pF; Tape Mon., 50 k ± 20 percent and 100 pF. FM SECTION—

phone jack is provided on the front panel. You can also build and install the optional AD-1504 Dolby!* FM Module for the reduced noise and increased dynamic range of the Dolbyized FM broadcasts now offered by many stations.

The AR-1429 with its solid walnut end panels is a beautiful addition to any decor. Kit assembly is easy with modular circuit board construction and color-coded wiring harnesses. You'll find it hard to beat the AR-1429 without spending a lot more money.

Sensitivity: 1.8 μ V* (10.3 dBf) usable, 4.0 μ V (17 dBf @ 50 dB signal to noise). Selectivity: 65 dB. Capture Raffa*: 1.8 dB; AM Suppression*: 48 dB; Image Rejection: 90 dB*. Stereo Separation: 40 dB, typ. at 1000 Hz. Frequency Response: ± 1 dB from 20 to 15,000 Hz. AM SECTION—Sensitivity: 10 μ V. Selectivity: 20 dB. Power Requirement: 120/240 VAC, 50/60 Hz. Dimensions: 434" H x 20" W x 1314" D.

*Rated IHF (Institute of High Fidelity) Standards.

Dolby is a trademark of Dolby Labs.

AA-18 Mono Amplifier

3.25 WATTS, MINIMUM RMS,

INTO 8 OHMS WITH LESS THAN 1.5% TOTAL HARMONIC DISTORTION FROM 40-20,000 Hz.

A low-cost way to monaural sources. Use the AA-18 with a record player having a ceramic cartridge, a tape player, a monophonic AM or FM tuner or any signal input of at least 250 millivolts. If you have an efficient 8-ohm speaker, you'll be surprised at the volume the AA-18 will deliver. And it will be "clean sound" too.

Synthesized Digital FM Stereo Tuner SAVE \$12695 \$3995

Includes Pecan-Veneer Case at no extra charge!

The AJ-1510A offers fantastic 0.005% tuning accuracy with digital frequency synthesis and digital readout. Three-way tuning; use the front panel keyboard to enter frequency, auto-sweep from the top of the band downward stopping at each listenable station (or only stereo stations) or program it to stop at any of three preselected stations. AJ-1510A was \$499.95. Pecan Veneer Case was \$26.95!

Kit AJS-1510A, Tuner with Case. 33 lbs. 399.95



AJ-1510A SPECIFICATIONS: Antenna: 75 or 300 ohm. Sensitivity: Less than 1.8 μ V. Selectivity (alternate channel): Greater than 95 dB. Capture ratio: Less than 1.5 dB. Harmonic distortion: Less than 0.3%. IF rejection: Greater than 95 dB. Spurious rejection: Greater than 90 dB. Stereo channel separation: 1,000 Hz, 40 dB; 80 Hz, 25 dB; 10 kHz, 25 dB; 15 kHz, 20 dB. Audio output level: (fixed): 1.2 V rms nominal (with 100% mod.). Power Requirement: 120/240 VAC, 60/50 Hz, 50 W.



The AR-1219-"Expensive" Performance-Low Kit Price

\$189⁹⁵

A low cost receiver with expensive looks and features — the right choice for your first system

15 WATTS, MINIMUM RMS, PER CHANNEL INTO 8 OHMS WITH LESS THAN 0.5% TOTAL HARMONIC DISTORTION FROM 20-20,000 Hz.

Low price — expensive performance

Hard to believe — yes. But when it comes to giving you performance at an economical price the AR-1219 is hard to beat! That's because we've taken years of audio engineering experience and packed them into designing a simple, low-cost receiver that really performs!

Just 15 watts per channel, but careful engineering of the AR-1219's amplifier section has made sure that the annoying colorations and imperfections, evident in most low cost systems, just aren't there! Intermodulation distortion is less than 0.5% at full power and less than 0.2% at 1 watt. Hum and noise? — imperceptible. —60 dB for phono, and 65 dB down for tape. And with its channel separation of 55 dB, you'll be assured of a spacious stereo performance no matter which program source you may select.

Impressive Features Too!

But impressive specifications aren't all the AR-1219

has to offer. There are also plenty of operating features which really add up!

Bass, treble, balance and volume controls aid selectively in the precise control of your musical environment. Each is large enough to be adjusted easily and all exhibit a solid, expensive feel. For private listening there's a headphone jack and speaker disconnect switch. And, for extra convenience, a tape-monitor switch.

The AR-1219's uncluttered rear panel offers open and easy access to all inputs and outputs. Speaker connections are clearly labeled to avoid confusion. And it is here too, that you find a swivel-mounted antenna for AM listening and connections for an external 75- or 300-ohm FM antenna. For extra convenience and control, the rear panel also offers the user two accessory AC sockets (one switched) one unswitched)

High performance tuners

Rounding out the AR-1219 are two tuner sections which exhibit performance and specifications almost unheard of in receivers in this price class. AM sensitivity is 100 μV per meter and FM $-2\mu V$. Channel separation is typically 40 dB and quality ceramic filters in the IF section improve FM selectivity. An extra-wide slide rule dial assures easy and accurate tuning for both AM and FM. And a stereo pilot lamp

alerts you to stereo FM reception.

The AR-1219 is easy to build even for a first-time builder—and alignment can be performed without the aid of instruments. Metal case with brushed aluminum front panel and stained walnut-veneer end panels.

Kit AR-1219, Shpg. wt. 18 lbs. 189.95

These specifications prove — when it comes to economical performance the AR-1219 comes out on top every time!

AR-1219 SPECIFICATIONS: AMPLIFIER — Frequency Response: ±1 dB, 7 Hz to 100 kHz. IM Distortion: less than 0.5%, full power; less than 0.2% at 1 watt. Damping Factor: Greater than 30. Input Sensitivity: Phono: 2 millivolts; Tape: 190 millivolts; Tape Monitor: 190 millivolts. (NOTE: Input sensitivity is the rms input voltage needed to obtain 15 watts of output power per channel into 8Ω loads.) Input Overload: Phono: Greater than 75 millivolts; Tape: Greater than 2.5 volts; Tape Monitor: Greater than 2.5 volts. Hum and Noise: Phono, —60 dB; Tape, —65 dB. FM SECTION — Sensitivity: 2 μV*. Selectivity: 60 dB*. Image Rejection: 50 dB*. Stereo Separation: 40 dB typ., 35 dB minimum. Signal to Noise*: 65 dB (65 dB). AM SECTION — Sensitivity: 100 μV per meter*. Selectivity: 40 dB. Power Requirement: 120/240 VAC, 60/50 Hz. Dimensions: 3%" H x 17" W x 13" D.

*Rated IHF (Institute of High Fidelity) Standards.

15 WATTS, MINIMUM RMS, PER CHANNEL INTO 8 OHMS WITH LESS THAN 0.5% TO-TAL HARMONIC DIS-TORTION FROM 20-20.000 Hz



Budget-priced AA-1219 Stereo Amplifier

An economical basis for your stereo system, the AA-1219 features the same excellent specifications found in the amplifier section of the AR-1219 Receiver. Intermodulation distortion is less than 0.5% at full power and less than 0.2% at 1 watt. Phono hum and noise are -60 dB, channel separation 55 dB — specifications truly deserving the term "high fidelity". The amplifier matches the styling of the

AJ-1219 tuner (right) and its rear panel features two AC outlets (switched and unswitched), phono and tuner inputs, tape, tape monitor, and tape out jacks for outstanding recordings with both cassette and reel-to-reel decks!

AA-1219 SPECIFICATIONS: Frequency Response: ± 1 dB, 7 Hz to 100 kHz. IM Distortion: less than 0.5% at full power; less than 0.2% at 1 watt. Hum and Noise: -65 dB. Power: 120/240 VAC, 60/50 Hz. Dimensions: 3%" H x 12%" W x 12% D

AJ-1219 AM/FM Stereo Tuner

The AJ-1219 has everything you'd expect to find in a tuner costing far more. The pre-assembled and aligned FM front end provides 2 μV sensitivity with extremely low cross modulation and virtually no overload, even on strong signals. A phase-lock-loop multiplex circuit provides excellent stereo separation with minimum distortion. Handsome metal case with stained walnut-veneer end panels. If your budget is limited, but you still want outstanding performance, the AJ-1219 is the stereo tuner for you.

AJ-1219 SPECIFICATIONS: FM Sensitivity: 2 μ V. Selectivity: 60 dB, Capture Ratio: 2 dB, AM Suppression: 50 dB. Stereo Channel Separation: 40 dB typ., 35 dB min. Power Requirement: 120/240 VAC, 60/50 Hz. Dimensions: 356" H x 13" W x 11" D.

Why you need a "Superamp"

Many audio systems need a "super-amp" like the AA-1640 for good scientific and musical reasons. As sounds become louder, the ear becomes less sensitive. For one sound to seem twice as loud as another (20 dB louder), requires 10 times as much power. A 3 dB change is just noticeable, yet it requires twice as much power!

In an average-sized room, acoustic suspension speakers may require 20 watts per channel to produce a reasonable listening





unclipped

clipped

level — about 90 dB. But when a momentary musical peak of 10 dB comes along, your amplifier must try to produce 200 watts per channel. Tone controls, loudness circuits, and equalizers make the same demands. And if your amplifier is unable to deliver that much power, it clips off the peaks of the signals.

Clipping causes distortion and reduces the dynamic range — the contrast between loud and soft passages. Music sounds constricted, harsh and unreal. Clipping also produces harmonics which can actually damage the tweeters of your speaker system.

A high power amplifier can make a big difference. Its wider dynamic range lets more of the live-performance realism come through loud and clear. Perhaps the most striking difference you'll hear is the improved definition of your music...solid bass free of "boom" and distinct note for note...accurate treble clearly defined and open.

If you have top-quality, low-efficiency acoustic-suspension speakers, a superamp" like the Heathkit AA-1640 can help them deliver their finest sound.

For the true Audiophile — The Heath AA-1640 Stereo Amplifier

\$429⁹⁵

Less Meters

200 WATTS, MINIMUM RMS, PER CHANNEL INTO 8 OHMS WITH LESS THAN 0.1% TOTAL HARMONIC DISTOR-TION FROM 20-20,000 HZ

The AA-1640 is an amplifier for the audiophile who constantly strives for musical reproduction free from imperfection and coloration. It features distinctive styling, excellent specifications, and a unique combination of power and features which offer the ultimate in musical reproduction and the maximum in system protection.

The AA-1640 utilizes a unique speaker protection system which does not connect your speaker at turn-on until transients have decayed, and immediately disconnects them at turn-off. It also disconnects speakers when dangerous DC voltages and very low frequencies are present and prevents them from reaching and damaging your expensive speaker systems. The electronics found in the AA-1640 have but one purpose - clean, flawless reproduction of musical information. The amplifier inputs provide optimum matching and maximum preamplifier-to-power amplifier signal transfer. 8 output devices per channel and massive side mounted heat sinks develop maximum power and efficient cooling without need of noisy fans. Both channels are fused and current - limited for protection, should an external short occur.

The result of these painstaking efforts is an amplifier capable of reproducing both quiet passages and thundering fortissimos—all with equal ease and definition. Frequency response is flat within—1 dB from 7-50,000 Hz, total harmonic distortion infinitesimal, and hum and noise inaudible.

A A - 16 4 0

For more precise control add the optional peak-responding panel meters to your 1640. Sensitive enough to respond to peaks as short as a record click, the meters feature backlighted scales, and calibration from $-30\ \text{to}\ +3\ \text{dB}$ and 0.2 to 200 watts (into an 8 ohm load). Install the meters after assembly or save \$39.95 by purchasing them with your amplifier.

OTHER AA-1640 SPECIFICATIONS: Frequency Response: -1 dB, 7 Hz to 50 kHz; -3 dB, 5 Hz to 100 kHz. Intermodulation Distortion: less than 0.1% from 0.25 to 200 watts. Damping Factor: greater than 50. Hums and Noise: Less than 400 μV or 100 dB below full output. Channel Separation: 50 dB, min. Input Impedance: 50k ohms. Input Sensitivity: 1.5 V. Net Weight: 58 lbs. Dimensions: 19" W x 744" H x 18" D. Power Requirement: 120 VAC, 60 Hz only.

AP-1615 Stereo Preamplifier

The Heathkit AP-1615 offers the kind of specifications and features normally found on preamps costing much more. Harmonic and IM distortion are insignificant, less than 0.05%. And extremely wide dynamic range, 100 dB for all inputs, means that even the loudest and most complex musical passages come through with minimum distortion. For tonal balance, the optional AD-1305 offers far more versatility and precise tone adjustment than ordinary bass and treble controls. A relay instantly mutes the output when power is turned on or off to prevent "thumps." A sub-sonic filter eliminates the noise from turntable rumble or record warp. Has high-frequency filter, two phono inputs, aux. and tuner inputs, tape monitor, mono switch, headphone jack and front panel dubbing inputs and outputs. Handsome



The perfect Stereo Preamplifier for your AA-1640

\$129⁹⁵



styling too, with brushed aluminum front panel, black metal top and solid walnut end panels. The AP-1615 is an easy kit to build. Parts mount on a single printed circuit board, and point-to-point wiring is kept to a minimum. Even if you're a first-time kit builder, you can build a better preamp than you probably thought you could afford.

AP-1615 SPECIFICATIONS: Input Sensitivity: Phono, 2 mV. Hi-Level 180 mV. Input Overload: Phono, over 100 mV, HI-Level, over 10 V. Hum and Nolse: Phono, —65 dB (2 mV input); Hi-Level —85 dB (180 mV input). Frequency Response: Phono, ±0.5 dB, 30 Hz to 15 kHz. Hi-Level, ±.2 dB, 20 to 20 kHz. Rated Output: 1.5 V at rated sensitivity. Tape Output: 180 mV. Channel Separation: 50 dB at 1 kHz. Power Requirement: 120/240 VAC, 60/50 Hz, 25 watts. Dimensions: 44/2" H x 174/2" W x 81/6" D.



Active Audio Processor reduces noise, expands range

7 EVENING KIT Fast, Easy Assembly

Improves the sound of any hi-fi system - reduces background noise and extends dynamic range of most source material - without introducing distortion er coloration to the signal source

Much of the background noise heard in recorded music has its origin in the recording and manufacture of the record (or tape) or during the broadcast process. Even the finest high fidelity systems are not immune to this noise and it is virtually impossible to eliminate completely. The Heathkit AD-1304 can, however, eliminate much of the noise. Specifically, it is designed to both eliminate high frequency noise and add 7 dB of dynamic range expansion to any program source.

A separate expander section accounts for 7 dB of dynamic range expansion. Of the expander circuit, the January 1978 issue of High Fidelity said: "...the expander circuit in the Heath rates high marks in comparison with other singleband expanders. It gives a subtly enhanced dynamic range that sounds quite natural while remaining unobtrusive in operation." Three high-frequency dynamic filters work in conjunction with a threshold control to discriminate between noise and music for up to 10 dB of noise reduction. For inherently noisy material such as 78-rpm recordings, AM radio or 8-track tapes, a high-filter switch on the front panel activates a 7 kHz, linear phase, 12 dB per octave filter.

LED's on the front panel indicate the amount of noise reduction and dynamic range expansion taking place and front panel controls allow for visually adjusting the thresholds of both the expander and the noise reducer. This method of adjusting the thresholds is quicker and easier than other units which rely on "by-the-ear" adjustments. The AD-1304 connects between the tape output and tape monitor jacks on most types of receivers, preamplifiers and integrated amplifiers. Tape monitor facilities are provided on the back panel of the AD-1304 so that the tape monitor function is not lost. Make the AD-1304 a part of your system today.

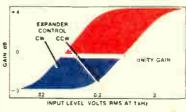
Expander Circuit Board 5 kHz Control Circuit Board 9 kHz Control Circuit Board 13 kHz Control Circuit Board

Each Noise Reduction Circuit board operates in its own separate portion of the audio spectrum and is individually triggered to permit filtering in only those frequency bands needed to provide the best sound while maintaining overall frequency response. The dynamic range is boosted and enhanced by the expander circuit board.

The front-panel LED's provide an easyto-read indication of the AD-1304's operation. - 3 dB and + 4 dB LED's indicate the expander's gain. When both are equal intensity, gain is unity. Noise Reduction Level LED's indicate the relative amount of noise reduction. All a four "on" indicates maximum reduction, while the green LED (lower left) 5 indicates no noise reduction.

Graph shows typical expander gain vs. input level. Shaded area indicates -3 dB and +4 dB limits. Gain varies with position of the Expander Control,






AD-1304 SPECIFICATIONS: Rated Input: 200 mV. Input Impedance: 100K ohms. Gain: Expander off, 0 cB (unity) ± 0.5 dB. Expander on, -3 dB to +4 dB. Frequency Response: +0, -0.2 dB from 20 Hz to 20 kHz. High Filter: 7 kHz, 12 dB octave rolloff. Noise Reduction: 10 dB typical between 4 kHz and 15 kHz. Hum and Noise: —70 dB, 20 Hz to 20 kHz. Channel Separation: 50 dB at 1 kHz. Output Impedance: 500 ohms. Input Overload: 5 volts. Total Harmonic Distortion: 0.1% from 20 Hz to 20 kHz. Power Requirements: 120/240 VAC, 50/60 Hz, 15 watts. Dimensions: 1742" W x 442" H x 846" D. Net Weight:



Versatile Stereo Mike Mixer Console

Wide frequency response and low distortion give you clean, life-like mixing capability. Each of the TM-1626's two outputs has its own master level control and meter for use in stereo or mono. The six inputs include two high-level auxiliary inputs for disc or tape sources, and four mike inputs which are switchable to high impedance or balanced or unbalanced low impedance. 60 dB gain permits use with most any type of microphone. The fourth microphone input has a "pan" control to adjust its apparent location from left to right or anywhere in between. All six inputs can be individually switched to left, off, or right channel. Access to "Mix-Bus" permits paralleling added mixers for extra inputs and outputs. A pair of backlighted meters with two switch-selected ranges plus a pair of LED's with adjustable threshold show instantaneous peaks faster than any meter. Case with walnut-veneer end panels.



Deluxe Audio Control Center provides output monitoring and speaker control for high-powered amplifiers

\$119⁹⁵

and that's your system savings.

- Peak responding meters monitor power
- Lets you connect two different speaker systems
- Extra headphone jacks

Many stereo hi-fi systems, especially those with medium to high power capabilities, need what the AD-1307 provides; accurate power cutput monitoring for exact speaker balancing and one-button control of major AC-powered auxiliary components. Peak-responding meters calibrated in both decibels and watts react instantly to outputs as brief as a record click. Because of their quick response and extreme accuracy, these meters are uniquely useful as overload indicators. Their expanded scales let you read from just a few tenths of a watt — up to 200 watts. The output meters provided with most types of receivers and amplifiers fall short of these abilities and are therefore limited in usefulness. A switch on the front panel allows you to monitor the outputs of either of two amplifiers.

Barrier-type terminal strips on the rear panel allow you to hook up one stereo amplifier to two sets of speakers, two stereo amplifiers (or one 4-channel amp) to four speakers, a monophonic amplifier to one or more speakers, and even a pair of electrostatic headphones. Conventional stereo headphones plug into two jacks on the front panel. Four switched and four unswitched AC outlets (with a total of 1500 watts) provide flexible power control of the individual components in your system.

AD-1307 SPECIFICATIONS: Meter Scale Calibration: -30 dB to +3 dB, 0.2 to 200 watts. (0 dB=200 watts into 8 ohms.) Meter Circuit Type: Peak Responding. Meter Circuit Response Time: Less than 50 $\mu sec.$ Meter Circuit Fall Time: Greater than 0.5 sec. Power Requirement: 120 VAC, 50/60 Hz, 10 watts, 240 VAC, 50/66 Hz, 10 watts. Dimensions: 442'' H x 1742'' W x 842'' D. Weight: 8 lbs. (3.6 kg.)

5-band, 2-channel Audio Equalizer lets you control the entire frequency spectrum for exacting system response

\$119⁹⁵

- Gives you precise tone control
- Compensates for poor room acoustics
- Use as a scratch filter for old recordings

The AD-1305 Audio Equalizer offers complete tone control versatility with five slide controls for each stereo channel. It is designed for use with the AP-1615 preamp, or any receiver or amplifier having a preamp output and power amp input, or tape monitor. Provides precise corrections in each portion of the frequency spectrum, without overlapping. A center detent allows exact "0" dB setting bypassing each band; a tone flat switch bypasses the equalizer entirely.

Compensates for room acoustics, differences in cartridges and speakers, even deficiencies in program sources. Can also be used with tape recorders to filter old or scratchy records or broadcasts before recording. Active bandpass filters with large, fully-shielded coils, ensure extremely low distortion. The AD-1305's own tape monitor lets it be used in a receiver's tape monitor circuit without losing monitor capability.

The AD-1305 is a fun-to-build kit too, even for first-time builders. Parts mount on three circuit boards, and there's minimal point-to-point wiring, so assembly is fast and easy. Case with solid walnut end panels.

AD-1305 SPECIFICATIONS: Input Impedance: 100k ohms. Output Impedance: 100 ohms. Rated Output: 1.5 V rms. Overload: 5 V rms. Signal-to-Noise Ratio: 90 dB below 1.5 V. Total Harmonic Distortion: 0.05% from 20 Hz to 20 kHz at 1.5 V output. IM Distortion: 0.05% at 1.5 volts. Frequency Control Range: (separate controls for each channel), 30-125 Hz, 125-500 Hz, 500-2000 Hz, 2000 Hz to 8 kHz, 8 kHz-32 kHz. Overall Gain (flat): Zero dB (unity gain). Slope of Filters: 12 dB per octave. AC outlets: One switched, one unswitched. Power Requirement: 120/240 VAC, 60/50 Hz, 10 watts. Dimensions: 4%" H x 17½" W x 8" D.

Buy a complete Heathkit Audio System and Save a big 5% Buying a complete Heathkit hi-fi system ensures well-balanced, complementary performance and saves you money too. Simply select (1) a receiver and a pair of speakers; or (2) an amplifier, pair of speakers and a program source (tape deck, tuner or turntable). Add the costs of the individual components, then deduct 5%. The same 5% applies to any audio accessories you order with your system—extra speakers, cabinets, headphones, etc.— NO LIMIT! It's just another way Heath gives you great sound for your money! Figure the savings You've chosen your ideal system, now add up the cost of the individual units (excluding shipping and handling charges). From this total, deduct 5%

World Radio Histo







There's a Heathkit Speaker System for Every

A New State-of-the-art LINEAR PHASE 3-way Speaker System

AVAILABLE JANUARY, 1979

 Designed for minimum transient distortion — an improvement in sound reproduction you can really HEAR

The ASX-1383 uses the same revolutionary design principle found in speakers costing up to \$1000 and more. This linear phase design aligns each driver's radiating surface in the same plane so that the entire sound output — bass, treble and midrange frequencies — reaches your ears at the same time. The result is a clarity and richness of sound and reproduction of transients (which is what music is) that you simply have to hear to believe.

Another contribution to the ASX-1383's great sound is its unique compound curved baffle. This curved baffle eliminates edges and corners which can produce defraction, which causes transient distortion and ragged frequency response. The result is a spaciousness and open sound combined with outstanding stereo dispersion and stereo imaging. You'll get great sound and excellent stereo definition no matter where you sit in your listening room.

The drivers used in the ASX-1383 provide full frequency response with excellent dynamic range. The ASX-1383 uses a 10" high-compliance long-throw woofer, a 5" high compliance long-throw midrange and a soft-dome high-compliance 1" tweeter. The soft-dome tweeter provides the smoothest high frequency response of any tweeter we've seen. A linear phase, constant-voltage crossover network distri-

butes frequencies smoothly and evenly without altering the system's phase response. The speaker elements are arranged for minimum line height (the entire distance from woofer voice coil to tweeter voice coil) to approximate a single-point sound source for increased dispersion and sound realism at all frequencies. This ensures good sound and stereo imaging regardless of listening position. Each speaker is individually fused for protection.

The ASX-1383 has been designed to look as great as it sounds too. The cabinet is select Brazilian rose-wood veneer with a center-book-matched front panel for an elegant look in any decor. A charcoal black "acoustically transparent" grille cloth complements the cabinet. Sold in matched pairs only. We believe they're the finest speakers you can buy at any price! Kit ASX-1383, 114 lbs. Motor Freight . . . pair 569.95

ASX-1383 SPECIFICATIONS: Frequency Range (-10 dB): 30 Hz to 30 kHz. Frequency Response: ±3 dB, 40 Hz to 25 kHz. Impedance: 8 ohms. Recommended Amplifier Power: 10 watts minimum to 200 watts (fused for larger amplifiers). Crossover Frequencies: 750 Hz, 4000 Hz. Fuses: Woofer, 1 amp slow-blow; midrange, ½-amp slow-blow; tweeter, ½-amp regular. Dimensions: 36" H x 13½" W x 13¼" D. Weight: 50 lbs.

2-way Sound Column Speaker System with omnidirectional sound pattern

\$13995 each

\$239⁹⁵

Here's a speaker that will sound just as outstanding no matter where you sit in the room. Two 1" dome tweeters and two 6½" full-range drivers are mounted in separate woofer-tweeter arrays on adjacent sides of the cabinet to maintain well-balanced sound. The woofers are located well above the floor, so bass response is solid and well-defined. There is no midbass boom or resonance, so mid-frequencies come through loud and clear. The tweeters deliver a full 10 to 20 dB more off-axis response than conventional tweeters for bright, clean highs — and their amazing 270° dispersion pattern maintains a well-balanced stereo image regardless of speaker place-

ment. Has a nominal 4 ohms impedance, so most amplifiers will deliver up to TWICE their rated 8 ohm power. Separately fused woofers and tweeters, flat/-3 dB level control. Light walnut-vinyl finish on all four sides, simulated black slate top and acoustically transparent foam grille.

Kit AS-1344, 57 ibs. UPSeach 139.95 Kit AS-1344-2, 122 lbs. UPSpair 239.95

AS-1344 SPECIFICATIONS: Frequency Range (-10 dB): 35 Hz to 22 kHz. Frequency Response: ±3 dB, 55 Hz to 20 kHz. Impedance: 4 ohms minimum. Recommended Amplifier Power: 6 watts min. to 100 watts (fused for larger amplifiers). Crossovers: 4000 Hz mechanical (on woofer) and 12 dB/octave electrical on tweeter. Fuses: 1½-amp Slow-Blow for woofers, 1 amp regular for tweeter. Control: 2 position tweeter level, flat and -3 dB. Dimensions: 40" H x 11" W x 11" D. Weight: 45 lbs.

High-Efficiency 2-way Speaker System ideal for smaller music systems

\$6995 each

\$129⁹⁵

The AS-1342 doesn't need much amplifier power to provide great sound so if you have a small system, this is the speaker for you. Uses an 8" woofer and a 2x6" horn-type tweeter that can be mounted for best high-frequency dispersion whether you place the system horizontally or vertically — a Heath exclusive! A 12 dB per octave crossover minimizes

distortion and insures smooth response. Has a continuous tweeter level control. Factory-assembled walnut-finish vinyl-covered enclosure with 3-dimensional grille cloth.

Kit AS-1342, Shpg. wt. 32 lbs. UPS.....each 69.95 Kit AS-1342-2, Shpg. wt. 78 lbs. UPS......129.95

AS-1342 SPECIFICATIONS: Frequency Range (-10 dB): 40 Hz to 16 kHz. Frequency Response: ±3 dB, 60 Hz to 14 kHz. Impedance: 8 ohms nominal. Recommended Amplifier Power: 4 watts min. to 50 watts (fused for larger amplifiers). Crossover Frequency: 2500 Hz (12 dB/octave). Dimensions: 22¼" H x 12" W x 10½" D. Welght: 20 lbs.

World Radio History

Listening Need and Budget!

Our best-selling 3-way Speaker System for shelf or floor use

\$159⁹⁵

\$299⁹⁵

A truly outstanding floor/shelf speaker system, for use with even the finest components. The 10" woofer provides solid, well-defined bass. The 4½" midrange is isolated in its own polyester-damped subenclosure to prevent distortion caused by woofer vibrations and reflections. The 1" dome tweeter provides excellent power handling and definition, and features horizontal dispersion of a full 120° even at 12,000 Hz. All three drivers are flush mounted, and there are no "rails" around the cabinet to limit treble dispersion. For best stereo imaging, you can position the tweeter directly above the midrange whether you position the system vertically or horizontally—a Heath exclusive! Has individual fusing for each driv-

er, two high-frequency controls to match response to your listening area. Fully assembled walnut-finish veneer cabinet with deluxe, acoustically transparent foam grille. 26'' H x $14\frac{1}{2}''$ W x $11\frac{7}{6}''$ D. 8 ohms impedance.

AS-1373 SPECIFICATIONS: Frequency Range (-10 dB): 30 Hz to 22 kHz. Frequency Response: ±3 dB, 40 Hz to 20 kHz. Impedance: 8 ohms. Recommended amplifier power: 11 watts min. to 200 watts. (fused for larger amplifiers). Crossover frequencies: 500 Hz (12 dB/octave) and 3000 Hz (12 dB/octave). Fuses: Woofer, 1¼ amp Slow-Blow; midrange, ¾-amp Slow-Blow; tweeter, ½-amp regular. Controls: 3 kHz shelf/flat; 10 kHz rolloff/flat. Dimensions: 26" Hx 14½" W x 11½" D, without 1¼" grille. Weight: 47 lbs.



Our "High-Power" 3-way Speaker System with massive 15" slot-loaded woofer


\$28995 \$53995 pair


Designed for use with the finest stereo components, the AS-1348 offers the bass power and extra wide dynamic range you want to reproduce any kind of music realistically. Combines a massive 15" slot-loaded woofer, two 4½" midrange speakers and three 1" tweeters in a precision-designed cabinet. Has dynamic range from below 30 Hz to above 20 kHz. The woofer is mounted in the rear of the cabinet to improve low-frequency response. The two midrange drivers radiate directly forward for excellent presence and realism. The three tweeters face forward, angle right and angle left for high-frequency response with outstanding dispersion. While most conventional speaker systems produce maximum sound levels only at upper bass and midrange frequencies, the AS-1348 produces very high sound levels without distortion at ALL audible frequencies. Has individual fuses for woofer, midranges and

tweeters, 14 position attenuation controls for adjusting response characteristics to any listening area. Fully assembled, acoustic-suspension enclosure with walnut and oak veneer finish. Acoustically transparent grille cloth is removable. The AS-1348 does justice to the finest stereo systems in both sound and appearance. That's why they're our finest speakers. 38" H x 24" W x 15" D, 8 ohms impedance.


Kit AS-1348, 110 lbs. Motor Freight 289,95 Kit AS-1348-2, 220 lbs. Motor Freight 539,95

AS-1348 SPECIFICATIONS: Frequency Range (-10 dB): 22 Hz to 22 kHz. Frequency Response: ±3 dB, 28 Hz to 20 kHz. Impedance: 8 ohms nominal. Recommended amplifier power: 8 watts min. to 250 watts (fused for larger amplifiers). Crossover frequencies: 500 Hz (12 dB/octave) woofer-to-midrange and 3000 Hz (6 and 12 dB/octave) midrange-to-tweeter. Fuses: Woofer, 1½-amp Slow-Blow; midrange, 36-amp Slow-Blow; tweeter, 1-amp regular Blow. Dimensions: 38" H x 24" W x 15" D. Weight: 100 lbs.









High-Efficiency Bookshelf Speakers

Quality speakers ideal as extensions or for use in smaller compact-style stereo systems. 4½" full-range foam-suspension speaker has a full-bodied 70-16,000 Hz response and good, clean sound. Good-looking walnut-grain vinyl-clad enclosures make a nice addition to most any room decor. Only 12" H x 7" W x 6" D, ideal for smaller rooms, college dorms, or as extension speakers, 8 ohms impedance. Sold in pairs only.

Kit AS-1140, Shpg. wt. 16 lbs. per pair 37.95

Full-range 3-way Speaker System

The AS-1363 is a full-range 3-way speaker system that uses a 10" woofer, a 4½" midrange speaker and a 1" dome tweeter. Two-position midrange and tweeter switches let you adjust the AS-1363's sound to suit any listening room. Impedance is 8 ohms. The factory-assembled cabinet features a handsome pecan-veneered Mediterranean finish and hardwood trim. 24¾" H x 14¼" W x 11½" D:

Kit AS-1363, 55 lbs. UPSeach 119.95 Kit AS-1363-2, 128 lbs. UPSpair 219.95

Low-priced 2-way Speaker System

An excellent choice for low to medium priced music systems or use them as extension speakers. Has an 8" woofer with a hefty 1 lb. ceramic magnet and a 134" phenolic ring tweeter. Can be driven by as little as 9 watts, but handles up to 50 watts. Has individual driver fuses and tweeter level control for high frequency adjustments. Factory-assembled walnutgrain vinyl-covered enclosure.

Fully-assembled Turntables and Cassette Recorders

The world-famous Accutrac® 4000 is now in money-saving kit form from Heath The Accutrac 4000 lets you "pro-

gram" individual cuts on your records in the order you want to hear them. See page 3 for details.





NEW! Dual Automatic Turntable

CS1246. Fully automatic single/multiple-play turntable has 4-point gimbalmounted 834" tonearm, anti-resonance filters, high-torque synchronous motor and precision-machined die-cast platter. Ground-belt and Vario-pulley drive

specify Empire 2000E/III or Shure M91ED cartridge. Add \$45 for Shure V15 Type III or Audio-Technica AT-14Sa. Add \$75 for Shure V15 Type IV.



Dual 721 Automatic Turntable

One of the finest turntables available. Features fully automatic single-play, electronic direct-drive motor, twin gimbal tonearm mounting, adjustable tonearm height, calibrated anti-skate, dynamically-balanced die-cast turntable

platter. Other features include: illuminated strobe, adjustable vertical tracking angle, rotating single-play spindle, two-way damped cue control. With base and dust cover, Shure V15 Type III cartridge.







NEW! B-I-C VIA Series Automatic Turntables

Introducing the new B.I.C series of turntables! An advanced design series in-corporating the special B*I*C triple-tier Variable Isolation Adjustment which virtually eliminates rumble and lets you adjust the turntable to your particular needs to eliminate feedback! The VIA turntables have variable speed control and readout which lets you adjust the system to control feedback. A heavy rigid base supports the motor and includes the exclusive suspension system with a control that lets you "tune out" acoustic feedback. All feature precision straight-line tonearms with minimum mass and maximum length for excellent tracking accuracy and lowest distortion. All feature heavy counterbalanced turntable platter, hinged dust cover and 9" jeweled bearing tonearms. All include base, specify Empire 2000E/111 or Shure M91ED cartridges, Add \$45 for Shure

V15 Type III or Audio-Technica AT-14Sa; add \$75 for Shure V-15 Type IV.

22 B-I-C 914C. As above, with true dynamically balanced tonearm and plug-in tonearm head shell for easy cartridge change. With base and dust cover, specify cartridge.

ACP-1283, Shop. wt. 20 lbs.

3 B-I-C 918C. As above with advanced MICROPROCESSOR-BASED digital drive system, deluxe speed readout, two motor drive system and carbon-fiber tonearm. With base, dust



Deluxe Scotch® Master™ Series Cassettes

Whether you're looking for expanded dynamic range with normal bias; extra-high and low-frequency response with chrome (CrO₂) bias; or increased low- and high frequency sensitivity with ferri-chrome (FeCr) bias — there's a Master Series cassette for you!

Stock No.	Master Series	Type of Bias	Playing Time	Shpg. Wt.	Pkg. of
ADP-1904	MI-C90	Normal	90 min.	1 lb.	15.95
ADP-2604	MII-C60	CrD,	60 min.	1 lb.	13.95
A0P-2904	M11-C90	CrO,	90 min.	1 lb.	17.95
ADP-3604	MIII-C60	FeCr	60 min.	1 lb.	13.95
ADP-3904	MIII-C90	FeCr	90 min.	1 ib.	17.95

Famous-Brand Stereo Cartridges from Heath

These quality cartridges are recommended by Heath to help you get the best sound from your records. Choose the cartridge that best meets your needs from the table below. Order one with a Turntable and SAVE!

Model	Response (Hz)	Output	Sepa- ration	Stylus	Track- ing	Price Alone	With Turntable
ADP-1062, Wt. 1 lb. Shure M91ED	20-20,000	5.0 mV	25 dB	Ellipt. 0.2 x 0.7	3⁄4 to 11⁄2 gr.	59.95	FREE
ADP-1147, Wt. 1 lb. Empire 2000E/111	20-20,000	4.5 mV	28 dB	Ellipt. 0.2 x 0.7	1/2 to 11/2 gr.	69.95	FREE
AD-1059, Wt. 1 lb. Shure V-15 Type III	10-25,000	3.5 mV	28 dB	Ellipt. 0.2 x 0.7	3/4 to 13/4 gr.	85.00	45.00
ADP-1139, Wt. 1 lb. Audio-Tech. AT-14Sa	5-45,000	2.7 mV	25 dB	Shibata	3/4 to 13/4 gr.	85.00	45.00
ADP-1259, Wt. 1 lb. Shure V-15 Type IV	10-25,000	4.0 mV	25 dB	Ellipt. 0.2 x 0.7	3/4 to 11/4 gr.	150.00	75.00


Aiwa AD-1250 cassette deck with Dolby^e

Ultra-modern design and the features you need for top-quality recordings including an oil-damped cassette ejection system for smooth, noiseless ejection, large VU meters and LED peak indicator for precision recording levels on all types of material and, of course, Dolby noise reduction for greatly reduced-tape hiss and background noise. Piano-type keys give a light but positive action. A mechanical pause key is separate from other keys for quick identification and operation. Separate 3-position bias and equalizer switches allow for optimum recording with conventional, CrO2 or FeCr tapes.

Aiwa 6550 deluxe cassette deck with Dolby®

If you're looking for professional features in a cassette deck, then the Aiwa 6550 is for you. Features continuous readout of time remaining on tape, separately selectable 3-position switches for proper bias and equalization from all types of tapes. Shocks and vibration in the tape unit are kept to a minimum by the oil damped gears. A high efficiency drive system keeps wow and flutter to a low 0.05% (WRMS). Two-step peak indicator lamps supplement the VU meters to display over-level input during the recording process. Other features include memory rewind mechanism, quick review/cue, Ferrite Guard Head, 3.4 mW headphone jack output and removable cassette cover.

Dolby is a registered trademark of Dolby Labs.



There's a world of excitement waiting for you locally...or around the world

SAVE \$10! GR-1132 3-Band VHF/UHF Scanner

Monitor fire calls, police, ambulances, Amateur 2-meter FM, marine emergency vehicles, gov't weather stations, more. It automatically scans each channel. stopping on any signal, then resumes scan after broadcast. Priority feature checks priority channel every 4 seconds. 4-pole crystal filter (for even better selectivity in crowded signal areas, order the optional 8-pole filter, below); channel lockout buttons; extra-large lighted channel indicators. Telescoping antermas for each band, provision for external antenna. Built-in speaker, volume and squelch controls. AC and 12 VDC power supplies. Order crystal certificates below. Kit GR-1131, Same as above except VHF (146-174 MHz) only, Shpg. wt. 9 lbs. 79.95 Scanner Antenna, VHF & UHF, For masts 11/2" dia, SO-239 receptacle. Crystal Certificate. You send to crystal mfr. with specific frequency. Crystal is returned postpaid. Order one for each frequency. GRA-1100-1each 4.95

GR-1132 SPECIFICATIONS: Scanning Range: LD-VHF, any 10 MHz segment of 30-50 MHz frequency range. HI-VHF, any 8 MHz segment of 146-174 MHz frequency range. LHF, any 8 MHz segment of 450-500 MHz frequency range. Sensitivity: Lo and Hi VHF: 0.5 μV or less for 12 dB SINAD. UHF: 0.7 μV or less for 12 dB SINAD. Adjacent Channel Rejection: (30 kHz channel spacing) −40 dB typ. (−55 dB typ. with optional 8-pole filter). Scan Rate: approx. 16 channels per second. Scan Oelay: approx. ½ second. Priority Channel Check: approx. 4 seconds. Antenna Impedance: 50 ohms. Audio Output: AC operation, 1 watt; DC operation, 2 watts; less than 10% distortion. Power Requirement: 120 VAC, 60 Hz. 12 watts or 13.8 VDC, 300 mA squelched; 500 mA at full output. Oimensions: 3¾6" H x 8½" D.x 11¼" W. Net Weight: 5 lbs.

Personalize your kits with this Engraved Name Plate

S160 each for —
2 or more

JOHN JONES

self-add

Personalize each Heathkit project you complete with one of these handsome, engraved name plates. Each is done in solid brass with brushed jeweler's finish and is

self-adhesive backed for easy application.

To order, simply complete form below and include with any regular kit order from this catalog.

PLEASE PRINT YOUR NAME PLAINLY IN CAPITAL LETTERS USING THE MAXIMUM 14 CHARACTER (INCLUDING SPACES) BOXES PROVIDED BELOW.

	Name Plates as snown below at \$2.00 for one.
1.60 each for two or more	e (including postage and handling). Name Plates
are shipped 1st class mail	under separate cover. My total remittance of
is included with	the regular Heathkit order form (p. 49) attached.

CUT OUT ENTIRE FORM ON DOTTED LINE AND ATTACH TO YOUR KIT ORDER

4-Band Shortwave — just right for the beginner

Tunes foreign broadcasts from all over the globe — amateur and CB radio bands — local and marine weather reports — ships at sea — plus standard AM. Features wide slide-rule tuning dial with logging scale; signal-strength tuning meter; built-in AM rod antenna plus connection for SWL antenna. Also has variable BFO for code reception, built-in speaker, front panel jack for external speaker or headphone, switched automatic noise limiting. Most parts mount on a single circuit board for easy step-by-step assembly.

Amateur Radio Code Courses on Records or Cassettes


Heathkit Programmable Digital Stopwatch

Features start/stop elapsed time, sequential timing, total activity time, and much more!

For features, versatility and accuracy, we don't think you can find a better stopwatch than our GB-1201! Two exclusive Heath PMOS IC counters and quartz crystal accuracy make it ideal for almost any timing job. Reads hours, minutes, tens and hundredths of seconds in a bright red digital readout that's easy to see in most any light. We even include a

sunscreen so you can read it in direct daylight! Seven functions time any event; Start/stop elapsed time, sequential timing, total activity time, split time, start/stop activity time, upcount to a preset time, downcount from time.

Includes pre-wired AC adapter/charger, rechargeable batteries, sunscreen, lanyard for wearing the GB-1201 around wrist or neck. Special modification instruction lets you convert the GB-1201 to read hundredths of minutes — perfect for car rallies and time studies. $5\frac{1}{3}$ " H x $2\frac{1}{6}$ " W x 2" D.



Heathkit Pack-17™ R/C — Uncompromised Performance, Value and Quality!

Every Heathkit R/C product is the result of quality design and engineering by people who care about R/C. We were the first to use ceramic filters to help eliminate drift; the first to put 8-channels in a single, versatile and reliable unit; the first to give you the convenience of instant plug-in frequency change. Compare Heathkit R/C with topof-the-line assembled models — you'll see why Heathkit R/C is your smartest buy! HEATHKIT PACK-17™ R/C gives you the performance and reliability every RC'er wants — PLUS build-it-yourself kit value! The transmitters, receivers and servos have the quality and reliability you NEED for serious R/C competition; the positive-action control sticks are smooth and responsive; and the easy-to-handle transmitters are compact and comfortable. Heathkit R/C is easy and fun to build too — with a thorough and complete instruction manual that even shows you how to solder. Buy and build Heathkit R/C gear — it's the winning way to fly!

NOTE: Amateur Radio License required for operation on 53 MHz band. Class C License required for operation on 27 and 72 MHz bands.

 GDA-1205 AND GDA-1919-1 SERIES SPECIFICATIONS: TRANS. — RF Frequency: crystal controlled, all bands. Frequency stability: within \pm .005% on 27 MHz; within \pm .002% on 33 MHz; 72 MHz. Temp. Range: 0 to 160°P. RF Output Circuit: pl network. RF laput Power: at least 500 mW. Modulation: on-off carrier keying. Approx. Current Drain: 100 mA on all bands. Controls: GDA-1205, 8 channels (4 with trim), on/off, trainer button. GDA-505, 5 channels (4 with trim), on/off switch, trainer button. Power Supply: Internal 9.6V 500 mAH Ni-Cad. battery. Rechargeable simultaneously with receiver battery at 35 to 40 mA from 120 velt power line. Dimeasions: 7" H x 7" W x 2" D. Net Weight: 2½ lbs., with battery. GDA-1205-2 SPECIFICATIONS: RECEIVER — Local Oscillator Operating Frequency: crystal-controlled, all bands. Temperature Range: 0 to \pm 160°F. Sensitivity: 5 μV or better. Selectivity: 6 dB down at \pm 4 kHz; 30 dB down at \pm 9 kHz. Current Drain: 10 mA. Intermediate Frequency: 453 kHz. Power Supply: 4.48 V battery pack (GDA-1205-3). Controls: On/off switch. Dimensions: %" H x 1¾" W x 1¾" D. Net Weight: 2 ozs.

[4] 3-Channel Pack-17.**. Has the convenience and versatility of plug-in frequency change and it's the ONLY 3-channel system we know of that INCLUDES rechargeable batteries and an external charger so you fly with full power and uncompromised performance. Has 2-axis stick assembly, easy to handle transmitter with convenient strap for one-hand operation. An optional conversion pack lets you go 4-channel by adding another channel to the stick. All three stick channels have trim control, the 4th channel is controlled by a thumb tab. Compatible with all Heathkit servos; ideal for use as trainer transmitter with GDA-1205 and GDA-505 systems. Specify frequency when ordering (see specs below).

GDA-1405-1 SPECIFICATIONS: TRANSMITTER — RF Carrier Frequency: One frequency, crystal-controlled on 27 MHz, 53 MHz or 72 MHz bands. Operating Temperature: 0°-160°F. Controls: 3 channels (two with trim); ON-OFF switch. Optional fourth channel. Power Supply: Internal 9.6V, 500 mA hours, nickel-cadmium battery. Rechargeable simultaneously with receiver battery at 35-40 mA from external charger. Frequencies Available: 27 MHz (11 meters) — 26.995, 26.045, 27.095, 27.145 & 27.195. 53 MHz (6 meters) — 53.100, 53.200, 53.300, 53.400, 53.500. 72 MHz (4 meters) for R/C planes only — 72.080, 72.240, 72.400, 75.640. (All Models — 72.160, 72.320, 72.960.) Dimensions: \$\frac{9}{2}'' H x 31\frac{1}{2}'' W x 24\frac{1}{2}'' D.

Additional Transmitter & Receiver Frequency Modules

SPECIAL 5-MODULE DFFER - SAVE \$39.55!



Complete 3-Channel Systems: Ideal for beginners, or as second systems for experienced flyers. Systems include 3-channel transmitter and one frequency module, receiver and one frequency module, receiver battery pack and batteries, and your choice of two servos. If purchased separately, \$212.75.

 GDS-1405-1, with miniature servos. 26 lbs.
 179.95

 GDS-1405-2, with sub-miniature servos. 26 lbs.
 179.95

5-channel open-gimbal stick system: includes new open-gimbal stick transmitter and one plug-in frequency module, receiver and one plug-in frequency module, receiver battery pack, and four servos (choose miniature, subminiature or both). If purchased separately, up to \$299.65.

8-Channel single stick: Includes transmitter and two frequency modules, receiver and two frequency modules, receiver battery pack, and four servos (choose miniature, subminiature or both). If purchased separately, up to 373.55.

R/C Systems Including Cessna 172 Skyhawk Plane

The Cessna 172 Skyhawk is an ideal trainer plane for the beginning R/C'er or as an excellent fun-fly ship for those with experience. Build it in 5 to 10 hours and it includes all needed accessories, all you need is fuel.

RP-1172, Cessna 172 Skyhawk Flight Pack only, Shpg. wt. 8 lbs..........74.95
SAYE \$15.00! Five-Channel Open-Gimbal Stick System. Same as system GDS-1919

When ordering, specify module frequencies and type(s) of servos. All systems include batteries.

High-quality Heathkit Servos, Receivers and Batteries

SERVO COMPARISON	Min.	Sub-Min.	Hi-Torque
CHART	1205-4	1205-5	1205-8
Idle Current (max.) No Load Current Stall Current (nom.) Thrust Travel Time Rotary Travel Dimensions (HxWxL*) Net Weight	15 mA	15 mA	20 mA
	80 mA	80 mA	150 mA
	450 mA	450 mA	1000 mA
	4 lb.	4 lb.	6 lb.
	0.5 sec	0.5 sec	0.4 sec
	90°	90°	90° or 180°
	15/x11/4x22/4"	111/4x3/4x25/2"	15xx15x25x"
	1.75 oz.	1.25 oz.	1.75 oz.

All serves: Pewer Requirement: 4.8 VDC. Position Accuracy: 1%. Mechanical Output: 1 rotary arm, 1 rotary wheel, input Signal: Pulse, 1-2 msec, 4V P-P. Temperature Range: 0° to 160° F. Backlash: <0.002". *H includes outputs, L includes mounting ears.

0° to 160° F. Backlash: < 0.002". "H includes outputs, L includes mounting ears.
Kit GDA-1205-5, Sub-Min. Servo. Shpg. wt. 1 lb
Kit GDA-1205-4, Miniature Servo. Shpg. wt. 1 lb
Kit GDA-1205-8, Hi-Torque Servo. Shpg. wt. 1 ib
Kit GDA-1205-2, Receiver with 1 Frequency Module. 1 lb
Kit GDA-1205-3, Receiver Battery Pack. 1 lb
Trainer Link Accessory. Lets you hookup two 1205 transmitters for flight instruction.
GDA-1205-8, Shpg. wt. 1 lb

Heathkit Accessories make your hobby more fun!

Receiver Flight Pack Special! Ideal for outfitting second aircraft or updating your present plane. Includes receiver, battery pack, and your choice of four miniature or sub-miniature servos. Specify module frequency and type of servo. SAVE \$24.75 over reg. sep. items prices.

R/C Battery Monitor. Expanded scale voltmeter checks capacity (under load) of batteries. Has meter, connector for all Heathkit battery packs, alligator clips for NiCads. Pocket case. Kit 60-1188, Shpg. wt. 1 lb. 14.95

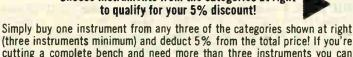


Heathkit Test Equipment... More Performance — More Reliability for your Instrument Dollar!


Ask any service professional and he'll tell you ... good test gear costs money. And the cost to equip today's up-to-date service operation? It can be astronomical! That's why we think it makes more and more sense to turn to Heath. Heath makes the high performance instrumentation you need at prices you can really afford! Our prices are low and we've kept them that way - and with our special 5% discount offer, they're an even better buy! Yet at the same time we've maintained the high standards of quality you've come to depend on. Each kit you assemble represents thoughtful, proven design applications that are precision engineered to give you a test instrument that's both practical and precisely tailored to the critical needs of your electronics environment. That's why when it comes to reliability ... and price... you won't find better!

Save Even More With This Great 5% Discount Offer!

Choose instruments from the categories at right to qualify for your 5% discount!



cutting a complete bench and need more than three instruments you can buy as many as you like - as long as three of your instruments are from three different categories - and you can still deduct 5% from the total price! This discount even applies to any accessories — probes, connectors, cables, etc. — you want to buy. Sorry, this additional discount does not apply to the 5280 series instruments on page 53.



New Taut-Band VOM with 10-megohm input and complete portability

· Measures AC, DC volts, and current, ohms, dB

The new IM-1104 is a taut-band VOM that combines accuracy, versatility and convenience at a low kit price. Features low-drift 1% precision metal film and wirewound resistors for exceptional stability. The 41/2" taut-band meter is diode protected for outstanding ruggedness and reliability. Has 9 AC and DC voltage ranges from 0.01 V to 1000 V, 6 current ranges from 0.001 mA to 1000 mA, seven resistance ranges from 1 ohm to 1000 megohms, 9 dB ranges from -40 to +62. A built-in battery test shows condition of batteries with a flip of the range selector.

Kit IM-1104, Shpg. wt. 4 lbs. 99.95 Assembled SM-666. Has 1 µA current range, less 100 mA and 1000 mA ranges. Shpg. wt. 3 lbs. 195.00

IM-1104 SPECIFICATIONS: DC VOLTAGE RANGES: 0.1, 0.3, 1, 3, 10, 30, 100, 300, 1000 V. Accuracy: ±2% of full scale. AC VOLTAGE RANGES: 0-0.1, 0.3, 1, 3, 10, 30, 100, 300, 1000 V. Accuracy: ±3% full scale. DC MILLIAMETER: 0-0.01, 0.1, 1, 10, 100, 1000 mA. Accuracy: ±2% to 100 mA, ±3% to 1000 mA. AC MILLIAMETER: Same as DC mA: accuracy, ±3% to 100 mA; ±4% to 1060 mA. OHMMETER: Rx10, Rx100, Rx1000, Rx10K. RX100K (10 ohm center scale). dB: (0 dB = 1 mW into 600 ohms) -40 to -18, -30 to -8, -20 to +2, -10 to +12, 0 to +22, +10 to +22, +20 to +42, +30 to +52 +40 to +62. Deparating Temperature: 0 to 50° C. Batteries (not supplied): one 1.5 V D-cell (NEDA #13); four 1.5 V AA cells (NEDA #15). Dimensions: 6.95" H x 4.95" W x

Component Testers	Generators	Meters	Oscitloscopes	Power Supplies
IT-3117 IT-3118 IT-3120 IT-3121 IT-5230	IG-5242 IG-1271 IG-1272 IG-1273 IG-1275 IG-4101 IG-5218 IG-5228 IG-5237 IG-5240 IG-5257	IM-102 IM-2202 IM-5218 IM-5225 IM-5228 IM-5238 IM-5248 IM-5258	10-4510 10-4541 10-4550 10-4555	IP-2710 IP-2711 IP-2715 IP-2717 IP-2718 IP-5220



easy it is to get more instrument value per dollar!

HEATH Heath/Schlumberger Instruments, Dept. 524-460 Schlumberger Benton Harbor, Mich. 49022 Please send me my free Heath/Schlumberger Assembled Instrument Catalog Name Company/Institution_____ Address. _____State____

Digital Multimeters for accuracy and convenience



Our low cost, high performance IM-1210 Digital Multimeter

\$6795

- Solid-state design uses IC circultry for a clear non blanking 2½-digit display
- Full-function capability includes AC voltage measurement up to 700 volts

Here's a low-cost, high performance DMM for hams, hobbyists and service techs. Its full-function capability includes AC woltage measurements up to 700 volts. Has four overlapping AC & DC voltage & current ranges and five resistance ranges. The IM-1210 is a very low-cost way to get all the accuracy and convenience of a true digital multimeter.

IM-1210 SPECIFICATIONS: Functions: DC volts, DC current, AC volts, AC current, Ohms. Ranges: (Full-Scale): DC volts: 0-2, 20, 200, 1,000 V: DC current: 0-2, 20, 200, 2,000 mA; AC volts: 0-2, 20, 200, 700 V rms (50 Hz to 10 kHz). AC current: 0-2, 20, 200, 2,000 mA rms (60 Hz to 10 kHz). Ohms: 0-200, 2K, 20K, 200K, 2M ohms. Overrange: 25% on all functions, within maximum input limits. Maximum Input: 3 amperes into AC or DC mA, and Ohms (fuse protected). 700 VAC rms into Volts (except 2V range: 250 VAC rms). 1000 VDC into Volts (except 2V range: 350 VDC). -" input may be floated 1000 VDC (700 VAC) above earth ground. Resolution (Low Range): Volts: 10 mV. Current: 10 μA. Ohms: 1 ohm. Accuracy (Full Scale, ±1 Digit): DC volts: ±1%. DC current: ±1.5%. AC volts: ±1.5%. AC current: ±2%. Ohms: ±1.5%. Input Impedance: 1 megohm on all voltage ranges. 2.1-volt drop maximum on current ranges (except 2.5-volt drop on 2,000 mA range). Power Requirement: 100-135 VAC, 200-270 VAC 50/60 Hz. 8 watts. Dimensions (overall): 3.00" H x 8.69" W x 10.54" O. Weight: 3.3 pounds (1.5 kg). NOTE: Specifications are based on 30-minute warmup.

2 Our Portable Digital Multimeter

\$18995

- Automatic polarity Indication
- Has 31/2 digit display

Features 26 ranges — measures AC and DC volts, DC current and resistance. Has 100% overrange capability, separate voltage and current inputs for circuit protection. Battery or portable operation.

Kit IM-2202, Shpg. wt. 8 lbs. 189.95

IM-2202 SPECIFICATIONS: DC VOLTAGE - Overload Capability: 300 V on 100 mV & 1V ranges; 1000 V on 10 V & 1000 ranges. Accuracy: Built-in references, ±0.5%, ±1 digit. Laboratory standards, ±0.2%, ±1 digit. AC VOLT-AGE - Overload Capability: 250 V on 100 mV & 1 V ranges: 750 V on 10 V, 100 V & 750 V ranges. Accuracy: Built-In references... ±1.0%, ±3 digits; 40 Hz to 1 kHz (except 40 Hz to 10 kHz on 100 m and ranges). Laboratory standards... ±0.5%, ±3 digits; 40 Hz to 2 kHz on 750 range). DC CURRENT - Range/Voltage Drop: 100.0 µA/100 mV. 1.000 mA/100 mV, 10.00 mA/100 mA/150 mV, 1000 mA/ 300 mV. Accuracy: Built-in references ... ±0.5%, ±1 digit (except ±1%, ±1 digit on 1000 mA range). Laboratory standards... ±0.2% ±1 digit (except ±0.5%, ±1 digit on 1000 mA range). Overload Protection: Input coupled through 3.0 Ampere fuse to shunt diodes for overloads above approximate 1.2 Volts. AC CURRENT - Range/Voltage Drop: 100 μ A/100 mV, 1.000 mA/100 mV, 10.00 mA/ 100 mV, 100.0 mA/150 mV, 1000 mA/300 mV. Accuracy: Built-in references ... ±1.0%, ±3 digits (except ±1.5%, ± 3 digits on 1000 mA range); 40 Hz to 10 kHz. Laboratory references... $\pm 0.5\%$, ± 3 digits (except $\pm 1.0\%$, ±3 digits on 1000 mA range); 40 Hz to 10 kHz. Overload Protection: Input coupled through 3.0 Ampere fuse to shunt diodes for overloads above approximate 1.2 Volts. RESISTANCE - Range/Test Current: 100.0 Ω/1.0 mA, 1.000 $k\Omega/1.0$ mA, 10.00 $k\Omega/0.1$ mA, 100.0 $k\Omega/1.0$ μ A, 1000 kΩ/10. μA. Accuracy: Built-in references... ±2%. ±1 digit. GENERAL - Overrange Capability: 100% on all ranges except 1000 VDC & 750 VAC. Normal Mode Rejection: 35 dB (line operation); extended on battery operation. Common Mode Rejection: 80 dB (line operation); extended on battery operation. Power Line Isolation: May be operated 1500 V above power line ground (during line operation). Operating Temperature Range: 10°C to 40°C. Power Requirement: 110 to 130 VAC, or 220 to 260 VAC (Internal selectable); 60/50 Hz; 5 watts typical during charge. Size (overall including handle folded to rear): 3" Hx 8½" W x 8" D).

3 Our Finest 3½ Digit Multimeter

\$25995

- Automatic + or polarity Indication
- Rugged enough for professional use

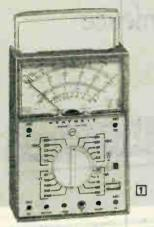
Our best digital multimeter. Displays voltage, current and resistance on a large, bright display.

Kit IM-102, Shpg. wt. 9 lbs.259.95

18-102 SPECIFICATIONS: DC VOLTMETER - 5 Ranges: 200 my, 2V, 20V, 200V, 1000V. Input Impedance: Approx. 100 megohm on 200 mV, approx. 1000 megohm on 2 V, 10 megohm on all other ranges. Accuracy: ±2% ±1 digit with furnished DC calibrator, ±0.1% ±1 digit with lab calibration. OHMMETER - 6 Ranges: 200 ohms with 1 mA test current, 2k with 100µA, 20k with 10µA, 200k with 10μA, 2M with 1μ, 20M with 100 nA. Accuracy: With DC calibrator, ±0.5% ±1 digit on 200, 2k, 20k, 200k ranges; ±1.5% ±1 digit on 2M and 20M ranges. With lab callbration, $\pm 0.5\%$ ± 1 digit on 200 ohm range; $\pm 0.25\%$ ± 1 digit on 2k, 20k, 200k; $\pm 1\%$ ± 1 digit on 2M and 20M. AC VOLTMETER (Average responding, rms calibrated) -5 Ranges: 20 mV, 2V, 20V, 200V, 1000V, Input Impedance: 1 megohm @ 150 pF. Accuracy: With DC calibrator, $\pm 0.75\%$ ± 1 digit for 40Hz-10kHz, $\pm 1\%$ ± 1 digit for 10kHz-20kHz on 200 mV and 2V ranges: ±0.75% ±1 digit for 40Hz-5kHz, ±1.5% ±1 digit for 5kHz-10kHz on 20V and 200V ranges: $\pm 1.5\%$ ± 1 digit for 40Hz-1.5kHz on 1900V range. DC AMMETER -5 Ranges: $200\mu\text{A}$, 2mA, 20mA, 200mA, 2A. Voltage Drop: 0.2V (nominal). Accuracy: With DC calibrator, ±0.5% ±1 digit for 2A, ±3% ±1 digit on all other ranges. With lab calibration, ±0.25% ±1 digit for 2mA and 20mA; ±0.3% ±1 digit for 200 mA; ±0.5% ±1 digit for 2A. AC AMMETER (40Hz-10kHz) - 5 Ranges: 200 μA, 2mA, 20mA, 200mA, 2A. Voltage Drop: 0.2 V (nominal). Accuracy: With DC calibrator, $\pm 1.5\%$ ± 1 digit on 2A, $\pm 1\%$ on all other ranges. With lab calibration, ±0.75% ±1 digit on 200μA, ±0.7% ±1 digit on 2mA and 20mA; ±0.8% %1 digit on 200mA; ±1 digit on 2A. Power Requirement: 120 or 240 VAC, 60/50 Hz. 8 W nominal. Power Line Isolation: May be operated 500 volts above power line ground (during line operation). Operating Temperature: 10°C-40°C. Size: 3" H x 7" W x

Heathkit Instrument Test Probes

IMA-100-11 Probe provides X100 measurement for meters with 11-megohm input impedance. (Incl. probe resistance). Phone plug, ground clip.





High-performance Heathkit VOM's



■ General-purpose VOM for easy service

The IM-105 is a high-accuracy VOM that's really designed to take it — rugged enough for bench and field work — and accurate enough for engineering, design and R&D work. It's the one to have if you're a hobbyist experimenter or service tech! Just build up two modular circuit boards and you have it. This highly versatile IM-105 gives you a low-friction, tautband meter with diode & fuse protected movement. Fuse in-line with the input connector is removable from front for extra convenience. Less batteries.

Kit	IM-10	5 , S	Shpg.	wt.	3	lbs.	 	 ٠.		 7	9.95

IM-105 SPECIFICATIONS: DC VOLTAGE RANGES: -0.25, 2.5, 10, 50, 250, 500, 1000 & 5000 V full scale. Accuracy: $\pm 3\%$ of full scale. Input resistance: 20,000 ohms/V full scale. Ac VOLTAGE RANGES: -2.5, 10, 50, 250, 500 V, 1 kV & 5 kV full scale. Accuracy: $\pm 4\%$ of full scale. Input resistance: 5000 ohms/V. Input capacity: Less than 20 pF. Frequency response: 2.5, 10, and 50 V ranges: $\pm 5\%$, 10 Hz to 100 kHz; 250, 500 V ranges: $\pm 5\%$, 10 Hz. DC CURRENT RANGES: -0.05, 1.0, 10, 100, 500 mA & 10 A full scale. Accuracy: $\pm 3\%$ of full scale. Voltage drop: Approximately 0.25 V at full scale. RESISTANCE RANGES: -x1 (20 center scale), x10, x100, x1k, x10k. Accuracy: $\pm 3\%$ degrees of arc. Source voltage: X1 through x1k ranges: 1.5 V x 10k range. 15 V. OECIBEL RANGES: (0 dB = 1 mW in 600 ohms). -10 to +56 dB, Dimensions: 7" H x 5" W x 244" D.



2 Popular, low cost VTVM

IM/SM-5218 SPECIFICATIONS: Meter Scales: DC & AC (rms): 0-1.5, 15, 50, 150, 500, 1500 V full scale. AC peak-to-peak: 0.4, 14, 40, 140, 1400, 4000 V full scale. Resistance: 10 ohm center scale x1, x10, x100, x1000, x100k, x100k, x1 meg. Measures 1 ohm to 100 megohms. Meter: 4½", 200 μ A movement. Input resistance: 11 megohms (1 megohm in probe) on all DC ranges; 1 megohm shunted by 35 pF on all AC ranges. Circuit: Balanced bridge (push-pull) using twin triode. Accuracy: DC $\pm3\%$, AC $\pm5\%$ of full scale. Frequency response: ±1 dB, 25 Hz to 1 MHz (600 ohm source). Battery requirements: 1.5 V, size "C" cell (not supplied). Power Requirement: 120/240 VAC, 50/60 Hz. Dimensions: 73%" H x 41%" W x 41%" W x 44%" D.

Pro-feature bench VTVM

The big 6" meter is really easy to read, separate 1.5 and 5 VAC scales make low voltage readings easy and accurate too. All calibration controls are conveniently adjustable from the front panel. Has the same outstanding features and performance specifications of the IM-5218. 120 or 240 VAC.

IM/SM-5228 SPECIFICATIONS: DC VOLTMETER — Ranges: 0-1.5, 5, 15, 50, 150, 500, 1500 V full scale; up to 30,000 V with accessory probe. Input Resistance: 11 megohm (1 megohm in probe) on all ranges: 1100 megohms with accessory probe. Circuit: Balanced bridge (push-pull) using twin triode. Accuracy: ±3% of full scale. AC VOLTMETER — Ranges: 0-1.5, 5, 15, 50, 150, 500, 1500 rms scales. Frequency Response (5 V range): ±1 dB 25 Hz to 1 MHz (800 ohm source, referred to 60 Hz). Accuracy: 5% of full scale. Input Resistance & Capacitance: 1 megohm shunted by 40 pF measured at input terminals (200 pF at probe tip). OHMMETER — Ranges: Scale with 10 ohm center, X1, X10, X100, X1000, X10k, X1 meg. Measures 0.1 ohm to 1000 megohms with internal battery. Meter: 6", 200 µA movement, polystyrene case. Battery: 1½V, "C" cell (not supplied). Power requirement: 120/240 VAC, 60/50 Hz, 10 W. Dimensions: 5" H x 12½%" W x 4¾" D.

Deluxe AC Voltmeter

Has excellent frequency response and sensitivity high-accuracy measurements. And it's one of the only instruments around to feature linear scales for both volts and decibels!


IM/SM-5238 SPECIFICATIONS: Voltage Range (full scale): 1 millivoit to 300 volts AC, 12 ranges. Decibel Range: -70 dB to +40 dB, 12 ranges in 10 dB steps with variable offset. Input: 10 megohms, 30 pF, negative input grounded to chassis. Frequency Response: Voltage Range, 10 Hz to 1 MHz, ±2 dB. 10 Hz to 500 kHz ±1 dB, darge, 10 Hz to 250 kHz ±1 dB. 0 utputs: DC (proportional to input volts), 1 volt full scale. DC (proportional to log of input volts), 3 volts full scale. AC (amplified output), 1 volt peak, full scale. Scales: 0-10 volts: 0-3.16 volts; -20 to +10 dB. Accuracy: Voltage Ranges, 4% of full scale at 1 kHz plus accuracy of calibration standard. Branges, ±0.5 dB at 1 kHz plus accuracy of calibration standard. Power Requirements: 100-135 VAC, 200-270 VAC, 50/60 Hz, 20 watts.

Quality FET Multimeter

The IM-5225 is an FET multimeter capable of AC and DC voltage and current measurements in ranges from 0.1 to 1000 volts and 0.01 to 1000 mA. Seven ranges allow resistance measurements from 10 ohm to 10 megohm mid-scale. Features auto-polarity for added convenience, high and low voltage/ohms functions for in and out of circuit checks of semiconductor devices and resistance measurements.

IM/SM-5225 SPECIFICATIONS: DC Volts: nine ranges 0-0.1, 0.3, 1, 3, 10, 30, 100, 300, and 1000 full-scale. AC Volts: nine ranges 0-0.1, 0.3, 1, 3, 10, 30, 100, 300, and 1000 volts full-scale. DC Current: six ranges 0-0.1, 0.1, 1, 10, 100, 1000 milliamperes full-scale. AC Current: six ranges 0-0.1, 0.1, 1, 10, 100, 1000 milliamperes full-scale. Ohms: seven ranges X1, X10, X100, X100, X100, X1M. Power Requirements: 120/240 VAC, 50/60 Hz, 5 watts. Dimensions: 5¾" W x 6¾" H x 11¼" D. Weight: 5¾ lbs.

Top-Value Heathkit Test Instruments



[2] IG-1273 Function Generator. Same features and specifications of the IG-1275 above, but does not offer swept-function capability.

IG/SG-1275 SPECIFICATIONS: Output: 50-ohm source short circuit protected. ±10 volts open circuit. ±5 volts into 50-ohm load. Output Flatness: ±0.1 dB to 300 kHz. ±0.5 dB to 3 MHz. Frequency: 0.003 Hz through 3 MHz in 6 range steps on primary decade. Sine Distortion: Less than 1%, ×101. Less than 0.5%, ×102, 103, 104. Less than 0.75%, ×105. Harmonics 30 dB down ×106. Triangle Linearity: No deviation greater than 1% to 300 kHz. Square-Wave Rise and Fall: Less than 60 nS. Sweep Generator: 6 ranges, 10 µs through 100 sec. Sweep Output: Supplies 0 to 4.5-volt linear ramp at sweep generator rate from a 1000-ohm source. Sweep Gate Output Connector: Supplies high TTL level for duration of sweep or burst. Analog Output Connector: Supplies 0 to 6 volts DC for 3 decade span. Less than 100-ohm source. Sync Output Connector: Supplies 1.5-volt (minimum) peak-to-peak signal from a 50-ohm source. Voltage Control Input Connector (VCO): 0 to ± 5 volts signal for a 3-decade span. 8 k Ω input impedance. External Trigger Input Connector: \pm (250 mV to 4 volts) with 10 k Ω . Triggers on positive slope. Power Requirements: 100 to 135 volts, 50-60 Hz, 20 watts maximum. (200 to 270 volts, 50-60 Hz, switch selectable.) Oimensions: 15" wide, 11%" deep, 5%" high. *Applicable only on top decade of each frequency range. The IG-1275 and IG-1273 require a triggered sweep oscil-

3 Sine-square wave Audio Generator. Ideal for gain and frequency response measurements in audio amplifiers, as a signal source for harmonic distortion measurements or as an external modulator for RF signal generators. A meter, calibrated in both volts and dB, monitors the sine wave output.

loscope for calibration.


 IG/SG-5218 SPECIFICATIONS: Sine Wave Output: Output voltage: 8 ranges, 0.003 to 10 V rms (full-scale) with 10 k ohm or higher external load. 6 ranges, 0.003 to 1 V (full-scale) with 600 ohm internal or external load. dB ranges: -62 dB to +22 dB, -12 dB to +20 dB on amplitude switch in 10 dB steps. +2 dB max. into 600 ohm load. (0 dB = 1 mW in 600 ohm). Output variation: +1 dB 10 Hz to 100 Hz. Output impedance: 10 V range: 0-1000 ohm, 3 V range: 800-1000 ohm; 1 V range and lower; 600 ohm. Meter accuracy: ±10% of full scale. Square Wave Output: Output voltage (peak-to-peak). 0.1; 1, 10 V into 2000 ohm load or higher. Output Impedance: 0.1 and 1 V ranges: 52 ohm; 10 range: up to 220 ohm. Power requirement: 105-126 or 210-250 VAC, 60/50 Hz, 6 watts.

[4] NEW! FM Deviation Meter. Measures peak deviation (frequency modulation) of transmitters and signal generators with carrier frequencies between 25 and 1000 MHz. Has easy-to-read meter, switches for range selection, audio de-emphasis, internal battery condition; IF and audio level controls; fine-tune control. Battery-operated (batteries not included). You can also connect it to a transmission line.


IM/SM-4180 SPECIFICATIONS: Deviation Ranges: 0-2, 0-7.5, 0-20 and 0-75 kHz peak. Accuracy: ±3% of full scale. Input Impedance: 50 ohms. Maximum Safe Input: 5 volts. Scope Output: 13 mV/kHz peak. Power Supply: Ten AA cells (not supplied). NEDA Type 15, zinc-carbon, alkaline or nickel-cadmium. Dimensions: 10%, W x 5" H x 7%, "D.

[6] Harmonic Distortion Analyzer. The Heathkit IM-5258 is a professional-grade total harmonic distortion (THD) analyzer. Its outstanding sensitivity and bandwidth permit measurement of THD levels as low as 0.03%, over a frequency range of 5 Hz to 100 kHz. (Not for use in strong RF fields.)

IM/SM-5258 SPECIFICATIONS: Frequency Range: 5 Hz to 100 kHz in 5 ranges. Distortion Range: reads from 0.3% to 100% full scale in 6 ranges. Residual Distortion: 0.03% or less. Input impedance: 1 megohm/70 pF maximum. Required Input Level: 316 mV for distortion measurements. Voltmeter: 1 mV to 300 V In 12 ranges. Accuracy: 5% of full scale. Output: 100 mV for full scale meter deflection. Power Requirement: 100-135 VAC or 200-270 VAC, 60/50 Hz. 12 watts. Olimensions: 5%" H x 15" W x 11½" D,



New FM Deviation Meter



IM/SM-5248 SPECIFICATIONS: IM METER: Ranges: D.1 to 100%, readable to 0.01% plus residual. Residual: Less than 0.01% with internal generators. Accuracy: 5% full scale, Imput Impedance: 1 megohm. HF Sensitivity: 100 mV minimum. Oscillator Frequencies: 60 Hz (line syncable), and 7000 Hz. Connectors: 5-way binding posts. AC VOLT-METER: 10 mV to 300 volts. Input Impedance: 1 megohm. Accuracy: 5% full-scale. Frequency Response: 5 Hz to 1 MHz, 3 dB. Power Requirement: 100-135 VAC or 200-270 VAC switch selected, 60/50 Hz. 15 watts. Dimensions: 5%" H x 15" W x 111/2" D.

IG/SG-1272 SPECIFICATIONS: Output Voltage: 0.003 to 10 volts RMS. Output Load: 600 ohms. Hum and Noise: 0.01% or less. Frequency Range: 5 Hz to 100 kHz. Output Flatness (referenced to meter) Pushbutton Mode: Within ±1.1 dB from 5 to 20 Hz; within ±0.2 dB from 20 Hz to 100 kHz. Output Flatness (referenced to meter) Variable Mode: Within ±2.5 dB from 10 Hz to 100 kHz. Frequency Accuracy: Pushbuttons; ±4%, ±1 Hz, typical ±1.5%. Variable; Depends on accuracy of counter being used. Attenuation: 10 to 70 dB. Power Requirement: 120 VAC or 240 VAC, 50 or 60 Hz. 10 watts maximum. Oimensions: 5½" H x 11" W x 12½" D. Weight: 9.5 ibs.


Versatile Test Equipment for faster, easier servicing



■ FM Stereo Generator

Provides audio or composite stereo signal for multiplex adapter adjustments...RF carrier modulated by these signals for tuner & receiver adjustments... phase test function for subcarrier transformer adjustment...a variable level crystal-controlled 19 kHz pilot signal for checking receiver lock-in ranges ... plus built-in sweep and marker signals for RF & IF alignment. Also has switch selection of 400 Hz, 18 kHz, 5 kHz, 19 kHz, 38 kHz and one of two SCA frequencies. With test leads.

1G-5237 SPECIFICATIONS: RF Signal frequency: 100 MHz adjustable by approx. ±2 MHz. Pilot modulating frequency: 10 kHz ±2 Hz. FM modulation: Left channel (stereo), right channel (stereo), Phase Test (left plus right channel in phase). Monophonic FM. Deviation: Adjustable to 75 kHz. Sweep rate: (used for RF and IF alignment) 60 Hz. Power requirement: 120/240 VAC, 50/60 Hz, 35 W. Dimensions: 5½" H x 13½" W x 9" D.



Function Generator

Generates highly accurate sine, square or triangle waveforms. A calibrated step attenuator adjusts from 0 to 50 dB (10P p-p to 30 mV p-p) in 10 dB steps. An attenuator control provides up to 20 dB additional attenuation for each step for a total of 70 dB. A triggered oscilloscope is needed for calibration.

IG-1271 SPECIFICATIONS: Frequency accuracy: ±3% of full scale on dial. Functions: Triangle waveform: Nonlinearity, 5% maximum. Symmetry within 10% of 50% duty cycle. Square waveform: 100 nanosecond maximum rise or fall time. Sine waveform: Harmonic distortion: 3% max., 5 Hz to 100 kHz. Power requirement: 105-130 volts or 210-260 volts. rms, 60/50 Hz. 15 watts max. Dimensions: 3" H x 71/4" W x 8%" D (with handle removed). Net weight: 4.2 lbs.

IB-3128 SPECIFICATIONS: DC Measurements: Built-in power supply. Binding posts for external supply. Meter: 100-0-100 microampere meter. AC Measurements: Built-in 1000 Hz generator. Terminals for external generator. Detector: Vacuum tube detector and amplifier, using built-in meter. Terminals for external detector. Resistance: 0.1 ohm to 10 megohm. Capacitance: 100 pF to 100 µF. Inductance: 0.1 mH to 100 H. Dissipation Factor: (D) 0.002 to 1. Storage Factor: (Q) 0.1 to 1000. Accuracy: ½% decade resistors used. Power Supply: Transformer and silicon rectifier. Power Requirements: 105-125 V. or 210-250 V., 60/50 Hz, 10 watts. Dimensions: 8" H x 17" W x 6" D.

[6] Lab-type Decade Resistance Box. The IN-3117 is an accurate laboratory-type instrument for use whenever precision resistors are required for an electrical measurement or circuit design. The extensive range of available resistance values makes the IN-3117 invaluable as a variable multiplier or shunt, a variable substitution resistor, or as a leg for AC and DC bridges. Use in conjunction with the IN-3147 below for solving complex resistance and capacitance networks where large ranges of values are necessary. Covers 1 ohm to 999,999 ohms in 1-ohm steps. Resistors are 1-watt, 0.5% tolerance. Features rugged case and binding posts for easy test set up.

Precision RF Generator

Audio Load

ID-5252 SPECIFICATIONS: Available loads (all resistors 1% tolerance): four 8-ohm, 60 W; two 16-ohm, 120 W; one 32-ohm, 240 W; one 2-ohm, 240 W; one 8-ohm, 240 W. Reactance: Less than 10% at 100 kHz. Leads: four 3-ft. #12 gauge leads, spade lugs, four jumper links.

IN-3117 SPECIFICATIONS: Range: 1 ohm to 999,999 ohms in 1-ohm steps. Resistors: precision, 0.5% accuracy, rating 1 watt. Minimum DC resistance: 0.025 ohm at terminals with all switches set at zero. Maximum current for each range: X1, 1000 ma. X10, 300 ma. X100, 100 ma. X1K, 30 ma. X10K, 10 ma. X100K, 3 ma. Dimensions: 5" H x 7½" W x 65%" D.

[7] Capacitor Substitution Box. Helps you determine proper capacitance values without time-consuming calculations. Provides switch selection of any 18 EIA standard capacitors from 100 pF to 0.22 µF. All are rated at 600 V except 3 lowest and, 2 highest values are 500 & 400 V respectively. 53%" H x 33%" W x 3"D. Kit IN-3147, Shpg. wt. 2 lbs. 13.95

B Resistor Substitution Box. Provides a rapid and flexible means of determining resistance values in electronic circuits. Provides switch selection of any one of 36 EIA standard 10% 1-watt resistors from 15 ohms to 10 meg. Hi/lo switch. 5%" H x 3½" W x 3"D. Kit IN-3137, Shpg. wt. 2 lbs. 13.95

Dev-cost Strip Chart Recorder. Has 1 mV or 10 mV full-scale input (selected during assembly; twelve chart speeds from 5 sec./in. to 200 min./in. Power, servo and chart switches, coarse and fine zero controls, high impedance, floating input. Zener regulated reference voltage supply. Less than 1% error, full scale. For 120/240 VAC, 60/50 Hz. 6" H x 15" W x 91/6" D.

New High-Performance Logic Probe

The IT-7410 is a low-priced logic probe equal to units costing twice as much and more!

\$39⁹⁵

- TWO indicator lights for clear readings
- Shows TRUE Logic Levels Even at High Frequencies

The Heathkit IT-7410 detects and indicates both high and low logic levels in TTL or CMOS digital circuitry. It also indicates the polarity and presence of signal pulses as short as 10 nsec duration, and shows intermediate or "bad" logic levels.

Simply touch the probe tip to an IC pin to observe the following conditions. Both indicators off shows open circuit or abnormal level (between thresholds). The low (white) indicator on shows constant logic ZERO. The high (red) indicator on shows constant logic ONE. Both indicators flash at a 5 Hz or lower rate to show signal pulses. One indicator flashing shows normal to abnormal logic levels. A separate manually reset memory indicator is lit whenever any transition in logic levels occurs.

The probe is equipped with 34" power leads with strain relief and color-coded mini-clips; detachable high-frequency ground clip. The unit is powered by

the circuit under test, or a separate regulated DC power supply.

IT-7410 SPECIFICATIONS: OC Threshold Levels (switchselected); TTL Logic ZERO (V), .8 ±.15 @ 5 VDC. TTL Logic ONE (V); 2.1 ±.25 @ 5 VDC. CMOS Logic ZERO (%), 30% ±10% of supply voltage. CMOS Logic ONE, 70% ±10% of supply voltage. Input Impedance: 400k ohms parallel with 10 pF. Response Limits: TTL or CMOS at 5 VDC: Single pulse or pulse train, 10 nS minimum. Squarewave, 100 MHz maximum. CMOS at 15 VDC; Single pulse or pulse train, 10 nS minimum; squarewave, 80 MHz maximum. Memory Indicator (LEO), turns on with any change of either logic level indicator. Manually reset after turn-on. Probe Input Protection: ±50 VDC, continuous, ±175 VDC (124 VAC) 5 seconds. Power Leads Protection: -25 VDC, continuous. +25 VDC (17 VAC) 1 minute. Power Requirements: 4.75 to 5.5 VDC at 75 mA maximum (TTL), 4.75 to 15 VDC at 115 mA maximum (CMOS). Operating Temperature Range: 10° to 40°C (50° to 104°F). Net Weight: 8 oz. Oimensions: 34" H x 1" W x 91/4" L.



The IM-4190 is a professional quality bi-directional wattmeter designed to inexpensively meet the needs of the RF Communications Technician. Covering the 100 MHz to 1 GHz spectrum, without costly "slugs" or elements, it's ideal for use in Two-way service/repair or for operation and maintenance of VHF and UHF communications equipment. It may be used in applications to 300 watts. Power is measured on three forward scales (30, 75, and 300 watts) and three reflected scales (3, 7.5, and 30 watts). The 4190 is capable of withstanding full power overloads on both of its lower scales without causing damage to the meter movement!

The wattmeter is equipped with N-type coax connectors to insure low high-frequency insertion loss, features extremely rugged construction, and because

of its size and metal D-ring for belt attachment, is ideal for tower antenna tuning and alignment procedures. Comes with N to PL-259 adaptors. Requires 9-volt battery (not supplied).

Kit	IM-4190,	Shpg.	wt.	3	lbs.	 	 	 109.95
Fac SM-	tory asse 4190 , Sh	mbled pg. wi	and	Te:	sted	 	 	 185.DO

IM/SM-4190 SPECIFICATIONS: Power Ranges: Forward: 30, 75, and 300 watts, full scale. Reflected: 3, 7.5, and 30 watts, full scale Prequency Range: 100 MHz to 1 GHz. Impedance: 50 ohms. Accuracy: ±5% of full scale (30, 75 and 300 watt ranges), ±7.5% of full scale (3, 7.5, and 30 watt ranges). Size: 4.5" H x 4.25" W x 4.625" D. Power Requirement: 9-voit battery, NEDA 1604.

[1] Deluxe Digital IC Tester. Lets you determine functions of IC's, check operation against your own data sheets. Features a special high-quality "zero-force" insertion socket — the same as used in expensive production-line testers — lets you make thousands of insertions and extractions without worrying about bent pins. Exclusive "bounce-free," mercury stepping switch allows safe and easy "exercising" of multi-function IC's such as flip-flops. Has reptionally easy to operate — 14- or 16-pin IC's can be installed in any position. Ideal for use with the Digital Techniques Program (page 86).

IT-7400 SPECIFICATIONS: Pull-up Resisters: externally connected, with patch terminals. Patch Terminals: one at each pin. Selector Switches: two at each terminal, one for +5V, step, or off; the other for gas discharge or ground. Gas Oischarge: allows direct driving of neon indicator lamp for high voltage decoder driver. Power Supply: 5 VDC regulated, ±5%, 300 mA and 3.6 VDC, switch selected. Power Requirement: 100-135/200-270 VAC, 60/50 Hz. Dimensions: 43% H x 1136 W W 394 W D.

[2] FET/Transistor Tester. For quick, accurate tests of transistors, diodes, FETs, SCRs, triacs and unijunction transistors. Tests in-circuit using color-

coded test leads supplied or out-of-circuit using built-in sockets. Shows gain (DC Beta), trans-conductance (Gm) and leakage directly.

IT-3120 SPECIFICATIONS: Out-of-Circuit Accuracy: ±5% for DC beta and leakage. In-Circuit Accuracy: Indicates good or bad transistor, FET, diode, SCR or triac. Biode Test: Tests for forward conduction and blocking. Unijunction Transistor Test: Measures leb₂8, lb₂b₃s and emitter current. Power Requirements: Two 1½ V cells (not supplied). Oimensions: 5" H x 9½" W x 8½" D.

3 Deluxe Transistor Tester. For reliable in- or outof-circuit tests. Reads DC Beta (gain) on two ranges, 2-100 and 20-1000. Measures out-of-circuit leakage, identifies NPN or PNP's. Low power — will not damage transistor or diode incorrectly connected. Not for high power or switching transistors.

[4] Transistor/Diode Checker. Check high and low power transistors (NPN & PNP) for shorts, leakage, opens and current gain, diodes for forward and reverse current, continuity. Uses two 1.5 V "C" cells, not supplied. 31/8" H x 31/8" W x 33/4" D.







Here's how to place your order

- HOW TO ORDER KIT MANUALS

See how easy kitbuilding really is — choose the product you want, then order the manual first. Be sure to send manual orders on a separate sheet of paper. Manuals are \$3 each except for the following: color TV's, organs, H9, H10, SB-104A, HW-101, AN-2016A, AR-1515, AA-1640, AJ-1510A, AR-1500A, and ET series, which are \$7 each. Individual H8 and H11 manual sets, which include books for assembly, operation software, all memory boards and interfaces, are \$15 each set. Add 50¢ postage and handling for each manual ordered. Simply write Heath Company, Manual Dept., Benton Harbor, MI 49022.

MONEY-BACK MANUAL OFFER. We'll deduct the price of the manual when you buy the kit. Simply include manual invoice with your order.

—TERMS –

- Heath Revolving Charge Plan. No money down. Up to two years to pay.
 Two convenient monthy payment plans available. Down payments are encouraged to reduce your monthly payments and finance charges. Follow instructions on the reverse side of order blank. Be sure to sign charge agreement.
- Commercial Accounts. Net 30-day terms available to well-rated companies.
- Educational Accounts: Net 30-day terms available to Patterson listed educational institutions. Authorized purchase order is required.
- Note: All credit orders subject to Heath Credit approval.

BY PHONE: Use the Heathkit "Hotline" — (616) 982-3411 anytime, day or night, 7 days a week. It's fast, convenient and your order will be shipped to you promptly.

BY MAIL: Use the order form on the facing page. Fill out your order completely with model no., description and price exactly as shown in the catalog. Give your address with full details including Zip and phone number. Enter shipping charges for each item individually in the column provided.

ZONE CHART: Your zone is indicated by the first three numbers of your Zip Code.



Zip Code Prefixes Zone			Zip Code Prelixes Zone	Zip Code Prefixes Zone	Zip Code Pretixes Zone
006-009 8		363-369 5	476-477 4	598-599 7	820-822 5
010-069 5	262-278 4	370-386 4	478 3		823-826 6
070-089 4	279 5	387 5	479-489 2	600-609 2	827 5
090-099 5	280-283 4	388 4	490-491 1	610-619 3	828-832 6
	284-285 5	389-397 5	492 2	620-623 4	833 7
100-108 5	286-293 4		493-495 1	624-628 3	834 6
109 4	294-295 5	400-406 3	496-499 3	629-668 4	835-838 7
110-119 5	296-297 4	407-409 4	1	669-679 5	840-847 6
120-123 4	298-299 5	410-412 3	500-516 4	680-687 4	850-864 7
124-126 5		413-422 4	520-524 3	688-693 5	865-884 6
127-128 4	300-303 4	423 3	525 4	700-722 5	890-898 7
129 5	304 5	424-426 4	526-528 3		
130-152 4	305-307 4	427-432 3	530-534 2	723-727 4	900-921 8
153 3	308-329 5	433-436 2	535-539 3	728-768 5	922-928 7
154-160 4	330-334 6	437-457 3	540 4	769 6	930-934 8
161 3	335-338 5	458 2	541-546 3	770-778 5	935
162-163 4	339 6	460-462 3	547-548 4		936-960 8
164-165 3	340 6	463-464 2	549 3	790-792 5	961
166-199 4	350-352 4	465-466 1	550-566 4	793-799 6	962-976 8
100-133 4	354 5	467-469 2	567 5	800-803 5	977-979 7
200-232 4	355-359 4	470-472 3	570-572 4	804-805 6	980-987 8
		473 2	573.588 5	806-807 5	
	360-361 5	474-475 3		808-816 6	000 000
238-259 4	302 4	9/9-4/5 3	590-597 6	000-010 D	995-999 8

RATE CHART

Heath Shipping and Handling Charges (Mailable Items only)

Your shipping and handling charges are indicated in the zone column across from the shipping weight.

Note: Blue Label Service Area Zone A covers: CT, ME, MA, NH, NJ, RI and VT. Zone B covers: AZ, CA, FL, ID, MT, NV, NM, OR, WA, WY, UT.

SPECIAL SHIPPING INFORMATION-

• NON-MAILABLE ITEMS — Items indicated Motor Freight exceed weight or size limitations. Examples are TV's, organs, some speaker systems, garage door mechanisms, etc. These are shipped with freight charges collect. Check with your local carrier for charges before ordering.

 APO/FPO SHIPMENTS — Use the following Zones to estimate costs — West Coast, Zone 8; East Coast, Zone 5; Miami, Zone 6. PAL (Airlift Military) carries packages by air transport for a fee of \$1 per package plus postage.
 Parcel must weigh less than 30 lbs. and not exceed 60" in length and girth.

SAM: Parcel must weigh less than 15 lbs. and not exceed 60 in. length and girth. Be sure to check with your local postmaster for exceptions to certain APO or FPO numbers.

SPECIAL INFORMATION ON QUANTITY ORDERS

- Commercial, Educational, and Industrial Sales: For quotations on 10 or more of any Heath product, kit or wired, write or phone Marketing Services Department, 616-982-3454.
- Contract Sales: For orders of 250 or more of any Heath product, kit or wired, write or phone Contract Sales Department, 616-982-3519. Private labeling, custom packaging, or design modifications can be made to meet your specific needs.
- Special Educational Product Discount: A 15% discount is provided on any order for 10 or more of Heath EE model series (10% on ET model series) educational products. For quantities of 100 or more, including special versions of these educational products to fit a particular teaching situation, contact Contract Sales Department.

Note: Quantity discounts apply to single models only — not combination orders, special offers, or systems.

-HEATH PHONE DIRECTORY FOR ASSISTANCE AND INFORMATION:

Replacement Parts Orders: Please have Heath part no. available when you call	TECHNICAL ASSISTANCE • R/C, Audio, Electronic Organs . 616-982-3310 • Amateur Radio
Computer Sales and Information	Marine, Scanners' Security, General Products
8:00 A.M. to 12:00 P.M. and 1:00 P.M.	1. to 4:30 P.M., EST, Weekdays only

Shpg. Wt.	Zone 1 & 2	Zone 3	Zone 4	Zone 5	Zene 6	Zone 7	Zone II	BLUE AIR SE CHA Zone A	RVICE
1	\$1.20	\$1.27	\$1.39	\$1.58	\$1.64	\$1.72	\$1.81	\$1.24	\$1.28
2	1.35	1.39	1.56	1.72	1.84	1.98	2.22	1.72	1.81
3	1.45	1.53	1.73	1.86	2.04	2.24	2.61	2.21	2.34
4	1.56	1.65	1.82	2.00	2.23	2.50	3.00	2.69	2.87
5	1.66	1.77	1.92	2.14	2.43	2.77	3.39	3.18	3.39
6 7 8 9	1.71 1.76 1.80 1.85 1.89	1.84 1.90 1.97 2.03 2.10	2.01 2.11 2.20 2.29 2.39	2.28 2.41 2.55 2.69 2.83	2.62 2.82 3.02 3.21 3.41	3.03 3.29 3.56 3.82 4.08	3.78 4.17 4.56 4.95 5.34	3.66 4.15 4.63 5.12 5.60	3.92 4.45 4.98 5.51 6.03
11	1.94	2.17	2.50	3.00	3.65	4.42	5.73	6.09	6.56
12	1.98	2.22	2.56	3.09	3.77	4.57	6.12	6.57	7.09
13	2.02	2.27	2.63	3.17	3.89	4.72	6.41	7.06	7.62
14	2.05	2.32	2.69	3.25	3.99	4.86	6.62	7.54	8.15
15	2.09	2.36	2.74	3.33	4.09	4.99	6.80	8.03	8.67
16	2.13	2.41	2.80	3.40	4.19	5.11	6.98	8.51	9.20
17	2.16	2.45	2.85	3.47	4.28	5.23	7.15	9.00	9.73
18	2.20	2.49	2.92	3.54	4.37	5.34	7.31	9.48	10.26
19	2.23	2.53	3.04	3.63	4.49	5.45	7.47	9.97	10.79
20	2.27	2.58	3.16	3.78	4.68	5.60	7.62	10.45	11.31
21	2.30	2.68	3.29	3.94	4.88	5.85	7.76	10.94	11.84
22	2.37	2.77	3.41	4.09	5.08	6.09	7.90	11.42	12.37
23	2.45	2.86	3.53	4.24	5.28	6.33	8.03	11.91	12.90
24	2.52	2.95	3.65	4.39	5.47	6.58	8.16	12.39	13.43
25	2.59	3.04	3.77	4.54	5.67	6.82	8.28	12.88	13.95
26	2.67	3.14	3.89	4.70	5.87	7.06	8.49	13.36	14.48
27	2.74	3.23	4.01	4.85	6.06	7.31	8.79	13.85	15.01
28	2.82	3.32	4.13	5.00	6.26	7.55	9.09	14.33	15.54
29	2.89	3.41	4.25	5.15	6.46	7.79	9.39	14.82	16.07
30	2.96	3.50	4.37	5.30	6.65	8.03	9.68	15.30	16.59
31	3.04	3.60	4.50	5.46	6.85	8.28	9.98	15.79	17.12
32	3.11	3.69	4.62	5.61	7.05	8.52	10.28	16.27	17.65
33	3.19	3.78	4.74	5.76	7.25	8.76	10.58	16.76	18.18
34	3.26	3.87	4.86	5.91	7.44	9.01	10.88	17.24	18.71
35	3.33	3.96	4.98	6.06	7.64	9.25	11.17	17.73	19.23
36	3.41	4.06	5.10	6.22	7.84	9.49	11.47	18.21	19.76
37	3.48	4.15	5.22	6.37	8.03	9.74	11.77	18.70	20.29
38	3.56	4.24	5.34	6.52	8.23	9.98	12.07	19.18	20.82
39	3.63	4.33	5.46	6.67	8.43	10.22	12.37	19.67	21.35
40	3.70	4.42	5.58	6.82	8.62	10.46	12.66	20.15	21.87
41	3.78	4.52	5.71	6.98	8.82	10.71	12.96	20.64	22.40
42	3.85	4.61	5.83	7.13	9.02	10.95	13.26	21.12	22.93
43	3.93	4.70	5.95	7.28	9.22	11.19	13.56	21.61	23.46
44	4.00	4.79	6.07	7.43	9.41	11.44	13.86	22.09	23.99
45	4.07	4.88	6.19	7.58	9.61	11.68	14.15	22.58	24.51
46	4.15	4.98	6.31	7.74	9.81	11.92	14.45	23.06	25.04
47	4.22	5.07	6.43	7.89	10.00	12.17	14.75	23.55	25.57
48	4.30	5.16	6.55	8.04	10.20	12.41	15.05	24.03	26.10
49	4.37	5.25	6.67	8.19	10.40	12.65	15.35	24.52	26.63
50	4.44	5.34	6.79	8.34	10.59	12.89	15.64	25.00	27.15
Add'I	.07	.09	.12	.15	.19	.24	.29	.48	.52
lbs.	lb.	lb.	lb.	lb.	lb.	ib.	lb.	fb.	lb.

IMPORTANT: 1. Shipping weights listed for model numbers shipped in more than one carton have been adjusted to provide correct postage.



WHEN ORDERING, PLEASE REMOVE ENTIRE ORDER FORM PAGE

(necessary to send merchandise)

HEATH COMPANY A Schlumberger Company Benton Harbor MI 49022

ORDER FORM/Agreement

				842 -	800				
BILLII	NG ADDRESS (Print or wri	ite plainly — s	ilways use same name)						
Street Add	ressPING ADDRESS (if differen	_State	Zip	manu 2. All pr U.S.,, 3. Price SPECIA for a bo	e use separa als or for an ices are net APO and FPI s and specit L BOOK OR lok-only pur- calculate pos	ate sheet to y correspon : FOB Bento O areas only fications are DERING IN chase. No lostage on bo	dence. In Harbor, Michiga Subject to chang FORMATION —Th inimum if books oks, simply add 50	an and apply ge without if ere is a \$10	notice. MINIMUM d with kits
NameApt./Lot/B	idg.			Mailable Indicate Blue Labe	other Prefer	SHIPPING Ship UPS for Include Zo ence	fastest delivery.	abel Air Servi	
ADDF Pleas Name Apt./Lot/B	RESS CHANGED SINCE Le indicate old address.	AST ORDER?		firm is N	merchandise m another c ndicate no it cover)	is ordered catalog,	O Please give (Area)	daytime pho	ne number.
3 QUAN.	MODEL NO.	KIT DESCRIPTION	ON		UNIT	UNIT TOTAL PRICE	SHPG. WT.	SHPG. CHARGES*	
Cash — If the ch tation is we will r C.O.D.— 20% dej accomp at delive to your c	OD OF PAYMENT (check Check or money order only large for merchandise and less than the amount you efund the difference. For orders of \$10 or more only check or money order, Balance will be border and collected on delevolving Charge Acc't. (Please fill out on re-	y. transporsend, e only. er) must collected e added livery).	C.O.D. ORDERS TOTAL AMOUNT OF ORDER Less 20% Deposit - Net Amount C.O.D. REVOLVING CHARGE TOTAL AMOUNT OF ORDER	E ORDERS	less allow if any Merchand TOTAL Add 4% s for all Middeliveries Shpg. Chafrom abov	ales tax chigan +		TOTAL SHPG. CHARGES	
	to my existing Account		LESS: Down Payment - TOTAL AMOUNT less Down Payment			ious order: + MOUNT	٨	are for ma only. Figu for each i	. See Rate

World Radio History

TO: HEATH COMPANY, BENTON HARBOR, MICHIGAN 49022: REVOLVING CHARGE SECURITY AGREEMENT

I hereby purchase the total amount of merchandise listed on the reverse side plus shipping charges and tax, if any, less down payment, if any, plus the **FINANCE**

CHARGE which, in lieu of being added to this contract in total as of the date hereof will be added monthly on the previous month's ending balance of my account before deducting payments and credits or adding purchases made during the current bill-

ing period. FINANCE CHARGE will be assessed on the balance according to the following schedule or in accordance with the laws of the State of my residence which ever is the lesser.

Account Balance Amount: ALL BALANCES. Periodic Percentage Rate: 11/2%

ANNUAL PERCENTAGE RATE: 18%

35 40 45

\$30

The minimum FINANCE CHARGE assessed will be 50¢ on any small balances. If within 30 days from my billing date pay the full outstanding balance

shown on my statement, no FINANCE CHARGE on such balance, will be charged on any subsequent statement. The highest level of my balance reflected by the payment chart will govern my monthly payment, beginning 30 days from the cycle closing date shown on the statement, until such time as the total unpaid balance of each purchase is fully paid (minimum \$10). Regular or Extended Terms are the two plans available for my use. To use the extended plan, the balance of my account must be at least \$500.00. The amount of my monthly installment is determined from charts below.

REGULAR REVOLVING CHARGE

Pay Monthly.

cuarge up to:	\$120	200	230	300	334	400	430	300	
Pay Monthly:	\$10	15	20	25	30	35	40	45	
EXTENDEO REVO	LVING CH	ARGE							
Charge up to:	\$600	700 800	900	1000	1100	1200 13	00 140	1500	

50

55

60

65

70

75

until the purchase price and FINANCE CHARGE have been paid in full. I will not sell, transfer possession of, remove or encumber the property without your written consent. The account may be declared in default and the matters regarding default, right to cure (if any) and acceleration of account balances will be governed by the consumer protection laws of the state of my residence. My installments shall be applied as follows. In case of items purchased on different dates, the first purchase shall be deemed first paid for. In case of items purchased on the same date, the lowest price shall be deemed first paid for. We intend to obtain a consumer report in connection

I hereby grant to the above named creditor a security interest in all goods purchased

applied as follows. In case of items purchased on different dates, the first purchase shall be deemed first paid for. In case of items purchased on the same date, the lowest price shall be deemed first paid for. We intend to obtain a consumer report in connection with the processing of your credit application. Upon request you will be informed of the name and address of the consumer reporting agency that furnished the report. You may inspect your report by contacting the reporting agency that made it. Subsequently consumer reports may be obtained from time to time in connection with the maintenance of your account.

NOTICE TO BUYER: 1. Do not sign this agreement before you read it or if it contains blank spaces. You are entitled to a copy of the agreement you sign. 2. The other side of this page is part of this contract. Notice: See accompanying statement for important information regarding your rights to dispute billing errors.

3. NOTICE: ANY HOLDER OF THIS CONSUMER CREDIT CONTRACT IS SUBJECT TO ALL CLAIMS AND DEFENSES WHICH THE DEBTOR COULD ASSERT AGAINST THE SELLER OF GOODS OR SERVICES OBTAINED PURSUANT HERETO OR WITH THE PROCEEDS HEREOF. RECOVERY HEREUNDER BY THE DEBTOR SHALL NOT EXCEED AMOUNTS PAID BY THE DEBTOR HEREUNDER.

Add \$5 per month for 6	every \$100 or fraction thereof ove	r \$1500.					
TYPE OF ACCOUNT INDIVIDUAL JOINT	Sign here(Spou	(Customer's Signatur	Date_			Check Revolvi	ng Charge Plan Desired
FILL IN I	F YOU ARE A NEW ACCO	UNT, OR IF YOUR	PREVIOUS ACCOUN	T HAS BEEN F	PAID UP FOR	12 MONTHS O	R MORE.
	CATION TO: HEATH C		ON HARBOR, MIC		2 Former	Account No	
ACCOUNT To Be In		Ollila	Stolla dild eliola Cause	uelays			OLVING AGREEMENT of Dependent Children
First	Initial	Last					
Present Residence:	Address - Street		*			Area Code +	Phone Number
City			State	Zip			How Long YRS MO
OWN RENT	tgage Payments \$	MARRIED UNMARRIED	SEPARATED	TYPE OF	FACCOUNT AL JOINT		ocial Security Number
Former Address If Le Street	ess Than 3 Yrs, At Present Addre	City		State	Zip		How LongMO
		COMPLETE FOR	PERSON REQUES	STING ACCO	UNT:		
Employer's Name (G	ive Firm's Full Name)		How LongYRSMC	Position	n Sa \$	alary (Monthly)	Business Phone
Employer's Address			(Child support, alim separate maintenance Other Income — So	optional.)		0	Amount (Monthly) \$
Former Employer —	Name-Address			Position		w Long RSMO	Salary (Monthly)
Bank - Branch Addr	ess	City	State		Žip	Check	Loan Savings
	CREDIT REFERENCE: (Gi	ve Merchants, Firm	s, or Finance Compa	nies with who	m you do or h	ave done busi:	ness)
Firm Name		A	ddress — Street, City, Staf	e		Account No.	Balance
Name Nearest Relati	ive Not At Your Present Address	Relation	onship	Relative	's Address		
14 7 4 19	CON	PLETE FOR SPO	USE IF JOINT AC	COUNT REQ	UESTED:		
Spouse's Full Name	(First, Initial, Last)				Age	Social S	Security Number
Employer's Name (G	ive Firm's Name)		Employer's Address			Bus	iness Phone
How Long	YRS MO Positi	on	Salary (Monthly) \$	Bank	- Branch	∏ Che	eck Savings Loan

WHEN ORDERING, BE SURE TO REMOVE ENTIRE

PRESIDENT'S CORNER

Dear Friends.

Heath was founded 60 years ago as a supplier of aircraft components. Some of you may recall the Parasol airplane. Thirty years ago Heath

introduced radio equipment which led to the DX-100 ham transmitter. Our Amateur Radio product line has remained the mainstay of our business ever since. Our ten-year business plan demonstrates that this situation will still be true in 1988.

There are well over 100 amateur radio operators among our employees in the U.S., Canada and Europe. All of our facilities offer Ham gear and provide on-site service. And that includes 53 Heathkit Electronic Centers* located from coast-to-coast in the U.S. plus independent distributors in 60 other countries around the world.

Amateur radio operators have long been known to be a group with a keen appreciation for value received for their dollar spent on equip-

Visit our Factory Store in Michigan. There's a Heath Customer Center right alongside our production facility on Hilltop Road in Saint Joseph, Michigan. Next time you're in the area, stop in and take advantage of our MAIL ORDER PRICES, IMMEDIATE DELIVERY and expert SERVICE! Store hours are 9 AM to 5 PM Monday through Friday and 9 AM to 4 PM on Saturdays. Special group tours of the plant may be arranged upon written request. From Interstate 94, take Exit 27, Niles Ave. north to Hilltop Road. Take Hilltop Road west to Heath Company (2 blocks west of Cleveland Ave.).

Copies of the Heathkit warranty or warranties for any other consumer product in this catalog costing more than \$15 may be obtained free of charge by writing the Manager of Marketing Services, Heath Company, Benton Harbor, Michigan 49022.

ment. Hams in our own design, manufacturing, quality assurance and marketing departments share in that appreciation. This is one reason we have been NUMBER ONE in the amateur radio business in the past, and why we will still be number one in 1988.

Amateur radio has enjoyed significant growth in membership in the past several years and we have shared in that growth. We hope more people will join in the fun of this hobby. For those who do, there is no better way to become completely involved than building your own gear. You will get the most for your dollar with the added advantage of increasing your technical skills and knowledge of the equipment. There IS more for the ham at Heath, whether novice or old-timer.

> D. W. France David W. Nurse, W8GCD

*Units of Schlumberger Products Corporation.

P.S. Please don't let a possible interruption of mail deliveries keep you from enjoying the kit you want. Remember you can phone your order anytime, day or night, 7-days a week, using our Hotline number, (616) 982-3411. Your order will be shipped immediately by U.P.S. or motor freight.

ATTENTION: COMMUNICATIONS TECHNICIANS

Heath Company has entry level positions open for electronic technicians to trouble-shoot and repair factory assembled radio gear and customer-wired kits. Knowledge and experience with communications electronics is essential in these positions. All positions are in St. Joseph, Michigan and require relocation. Send applications or resumes to:

> **Heath Company** Benton Harbor, MI 49022 ATTN. H.T. Carson, Director of Personnel

We are an Equal Opportunity Employer M/F.

ATTENTION — CS-1048 OWNERS WITH FORD CARS. In addition to the recent modification, we have an important safety modification for Ford owners only. Contact the Heath Parts Department.

The following notice is required by the Fair Credit Billing Act:

IN CASE OF ERRORS OR INQUIRIES ABOUT YOUR BILL


The Federal Truth in Lending Act requires prompt correction of billing mistakes.

- If you want to preserve your rights under the Act, here's what to do if you think your bill is wrong or if you need more information about an item on your bill:
 - a. Do not write on the bill. On a separate sheet of paper write (you may telephone your inquiry but doing so will not preserve your rights under this law) the following:
 - i. Your name and account number (if any).
 - ii. A description of the error and an explanation (to the extent you can explain) why you believe it is an error.
 - If you only need more information, explain the item you are not sure about and, if you wish, ask for evidence of the charge such as a copy of the charge slip. Do not send in your copy of a sales slip or other document unless you have a duplicate copy for your records.
 - iii. The dollar amount of the suspected error.
 - iv. Any other information (such as your address) which you think will help the creditor to identify you or the reason for your complaint or inquiry.
 - b. Send your billing error notice to the address on your bill which is listed after the words: "Send Inquiries to:,
 - Mail it as soon as you can, but in any case, early enough to reach the creditor within 60 days after the bill was mailed to you. If you have authorized your bank to automatically pay from your checking or savings account any credit card bills from that bank, you can stop or reverse payment on any amount you think is wrong by mailing your notice so the creditor receives it within 16 days after the bill was sent to you. However, you do not have to meet this 16-day deadline to get the creditor to investigate your billing error claim.
- 2. The creditor must acknowledge all letters pointing out possible errors within 30 days of receipt, unless the creditor is able to correct your bill during that 30 days. Within 90 days after receiving your letter, the creditor must either correct the error or explain why the creditor believes the bill was correct. Once the creditor has explained the bill, the creditor has no further obligation to you even though you still believe there is an error, except as provided in paragraph 5 below.
- 3. After the creditor has been notified, neither the creditor nor an attorney nor a collection agency may send you collection letters or take other collection action with respect

- to the amount in dispute; but periodic statements may be sent to you, and the disputed amount can be applied against your credit limit. You cannot be threatened with damage to your credit rating or sued for the amount in question, nor can the disputed amount be reported to a credit bureau or to other creditors as delinquent until the creditor has answered your inquiry. However, you remain obligated to pay the parts of your bill not in dispute.
- not in dispute.

 4. If it is determined that the creditor has made a mistake on your bill, you will not have to pay any FINANCE CHARGES on any disputed amount. If it turns out that the creditor has not made an error, you may have to pay FINANCE CHARGES on the amount in dispute, and you will have to make up any missed minimum or required payments on the disputed amount. Unless you have agreed that your bill was correct, the creditor must send you a written notification of what you owe; and if it is determined that the creditor did make a mistake in billing the disputed amount, you must be given the time to pay which you normally are given to pay undisputed amounts before any more FINANCE CHARGES or late payment charges on the disputed amount can be charged to you. vou.
- 5. If the creditor's explanation does not satisfy you and you notify the creditor in writing within 10 days after you receive his explanation that you still refuse to pay the disputed amount, the creditor may report you to credit bureaus and other creditors and may pursue regular collection procedures, but the creditor must also report that you think you do not owe the money, and the creditor must let you know to whom such reports were made. Once the matter has been settled between you and the creditor, the creditor must notify those to whom the creditor reported you as delinquent of the subsequent resolution.
- 6. If the creditor does not follow these rules, the creditor is not allowed to collect the first \$50 of the disputed amount and FINANCE CHARGES, even if the bill turns out to be correct.
- 7. If you have a problem with property or services purchased with a credit card, you may have the right not to pay the remaining amount due on them, if you first try in good faith to return them or give the merchant a chance to correct the problem. There are two limitations on this right:
 - a. You must have bought them in your home state or if not within your home state within 100 miles of your current mailing address; and
 - b. The purchase price must have been more than \$50.

However, these limitations do not apply if the merchant is owned or operated by the creditor, or if the creditor mailed you the advertisement for the property or services.



Heath-approved tools to make your kitbuilding faster and easier

ricati approved took
[1] Kitbuilders' Tool Set. Includes wire stripper; diagonal side cutter; small long-nose pliers; three screwdrivers (1/2", 1/4", 1/4"); Weller WP-25 soldering iron; nutdriver; nut starter; soldering aid; and solder.
Model GHP-1270, Shpg. wt. 3 lbs
Heath-approved Weller 25-Watt Pencil Soldering Iron. ½" chisel tip develops 860° heat. Model GDP-207, Shpg. wt. 1 lb
3 3-Heat Solder/de-Solder Set. Weller 25-watt pencil iron develops 860°. Includes de-solder, bulb. GDP-1009, Shpg. wt. 1 lb
[4] Soldering Iron For Close Work. Wall 25-watt pencil soldering iron for work on high-density boards. 3-wire cord. For 120 VAC. GDP-1231, Shpg. wt. 1 lb
5 Heath Approved Soldering Iron for use on high- density circuit boards. 25 watts. Pencil tip. GDP-1105, Shpg. wt. 1 lb
6 Motor Speed Control. Ideal for use with any universal motor with rating of 15 amps or less. (Not for use with Dremel tools). **EXEMPTATA** Short with 2 library with 2 l
Kit GD-973A, Shpg. wt. 2 lbs

8 Circuit Board Holder. Holds most any shape or

size circuit board. Spring loaded for quick change,

Tilts 220 degrees.

Vertical Jaw Vise Head — For most hobby cations. Nylon jaws open to 21/4". GDP-1253, Shpg. wt. 2 lbs	
non-porous surface. Powerful rubber suction holds without marring tabletop. Overall height Base dimensions 5 x 41/4". GDP-1252, Shpg. wt. 2 lbs.	n pad [3%。".
m Vertical Vise Head — Holds bulkier items — parts, chassis, etc. Jaws open to 6½". Neo pads are reversible and replaceable. GDP-1255, Shpg. wt. 2 lbs.	prene
T2 Standard Height Base — Designed for perm installation. Three mounting lugs let you attach curely to the work surface. Choose desired vise from three styles listed. GDP-1251, Shpg. wt. 2 lbs.	it se- head
Reat Controlled Solder Station. Weller W soldering station is transformer powered and tures "closed loop" control of tip temperature heat shield, indicator lamp, and sponge. With tip. GDP-1108, Shpg. wt. 5 lbs.	i fea- e. Has 700°F
Set of Replacement Tips for above (all 700°F includes: ¼" Screwdriver, ¼" Screwdriver, ¾" Sdrewdriver, ¼" Long Conical, ¾" Long Screwdriver. GDP-1109, Shpg. wt. 1 lb.). Set crew-

7	line Fluorescent tube (not included). Easy mechanical assembly only.
	Kit GDP-200, Shpg. wt. 7 lbs
	Extension Lamp Kit. Extension arm comes assembled. You attach socket, shade and cord. 34" reach, 360° sweep; vented shade, and moveable base clamp. Less bulb.
	Kit GDP-202, Shpg. wt. 4 lbs

Electronic Darkroom Timer



Control your enlarger in two switch-selected ranges — up to 99 seconds in 1 second steps or up to 9.9 seconds in 0.1 second steps. Automatically turns the safe light off when printing and a time/focus switch turns the safe-

when printing and a time/ focus switch turns the safelight off when focusing. 2% repeatability. 3¼" H x 6%" W x 6½" D.

Eye Spy" Photobeam Relay



Consists of light source, mirror assembly and a photocell controlled relay which is activated whenever the reflected light beam is broken. Warning devices or lamps plugged into the photocell are then activated. Works up to 25 ft from reflecting mirror.

to 25 ft. from reflecting mirror. Electronics, 5%" H x 4%" W x 51/4" D. Mirror Assembly, 5" H x 4" W x 23/4" D.


World Padio Histor

恒 Heathkit Nut Driver Set. %", ¼", ‰", ‰", ‰", ‰", ‰", ‰", ‰",

Illuminated Magnifier. Fluorescent lighting and

diameter 3 diopter lens take the strain out of

Here's Our Top-Value "Starter" Test Bench



Heath's 5280 Series of test instruments is designed for the beginning serviceman, hobbyist or student. It's an excellent low-cost way to assemble a truly versatile test bench that will let you work on all types of electrical and electronic equipment. Whether you're doing hi-fi servicing, working on television equipment, or just experimenting, each 5280 Series instrument represents real value.

SPECIAL 5% DISCOUNT OFFER! Order the IPA-5280-1 Power Supply and any three 5280 Series Instruments and you can deduct 5% from the total price (excluding shipping and handling charges).

■ Versatile Sine and Square Wave Audio Oscillator

The IG-5282 Audio Oscillator is an instrument that you'll find useful in many audio test applications. Frequency output is in four ranges, from 10 Hz to 100 kHz, in either sine or square wave modes. Use the IG-5282 as an audio signal source during signal tracing or, with the appropriate associated equipment, use the sine wave output for audio stage gain and distortion analysis. If you're interested in determining frequency response, you'll find the IG-5282's square wave output ideal for your purposes (with appropriate associated equipment). Construction is rugged and assembly time is greatly reduced by single circuit board assembly. A great value and an important addition to your bench.

IG-5282 SPECIFICATIONS: Frequency Output: 10 Hz to 100 kHz in four ranges. Sine Wave Output Voltage: 0-3 volts rms. Square Wave Output Voltage: 0-3 volts peak. Power Requirements: Two 9-volt batteries or the optional IPA-5280-1 Power Supply. Dimensions: 11" H x 534" W x 734" D. Net Weight: 314 lbs.

Quality RF Oscillator for radio/TV alignment work

If you're doing radio alignment work the ideal addition to your bench is the Heath IG-5280 RF Oscillator. This unit, which includes probes, is suitable for use in alignment of tuned stages in AM, FM, and television receivers. Output is divided into five bands, from 310 kHz to 110 MHz, and features an extra 100 to 220 MHz band of calibrated harmonics. An added feature of the IG-5280 is its 1000 Hz audio output. This signal, available at a front panel jack, is ideal for tracing and isolation of circuit defects in receiver audio stages and also serves as a source of internal AM modulation. Construction is simple and the IG-5280 makes a versatile addition to your bench.

IG-5280 SPECIFICATIONS: RF Output: Frequency Range: 310 kHz to 110 MHz in five bands, 100 MHz to 220 MHz on harmonics. Output voltage: 100 mV approx. Internal Medulation: 1000 Hz. AF Output: Frequency: 1000 Hz. Output Voltage: 2.0 volts rms (open circuit). Power Requirements: Two 9-volt batteries of IPA-5280-1 power supply. Dimensions: 11" W x 534" H x 734" D. Weight: 314 ibs.

Low-cost Multimeter measures volts/ohms/DC current

The IM-5284 represents one of the best price/performance values ever offered by Heath. This high performance solid state multimeter gives you 4 different functions and a large easy-to-read panel meter that insures your measurements are on the dot. Features include AC and DC voltage measurement to 1000 volts and DC current measurement to 1000 mA full scale. The ohmmeter function is divided into four ranges, X1, X100, X10k, and X1M Ω . Power requirements are met by internal batteries or by the optional IPA-5280-1 power supply and 1 "C" cell, includes test probes.

IM-5284 SPECIFICATIONS: OC Voltmeter: Ranges: 0-1, 0-10, 0-100, 0-1000 volts full scale. Accuracy: ±3% of full scale. AC Voltmeter: Ranges: 0-1, 0-10, 0-100, 0-1000 volts full scale. Accuracy: ±5% of full scale. DC Milliammeter: Ranges: 0-1, 0-10, 0-100, 0-1000 mA full scale. OC Input Resistance: 10 megohms. AC Input Resistance: 1 megohm. Ohmmeter: Ranges: X1, X100, X1k, X1MΩ. Power requirements: Two 9-volt batteries and 1 "C" cell or IPA-5280-1 Power Supply and 1 "C" cell. Oimensions: 11" W x 53%" H x 73%" D. Weight: 33% lbs.

RCL Bridge for experimentation and design work


If you've been waiting to add an RCL bridge to your bench because the price was just too high...look again. The Heath IB-5281 RCL Bridge is priced right for your pocket book and has the features that you can appreciate. A tough 5280 series cabinet houses the solid-state circuitry that lets you easily determine unknown values of resistance, inductance and capacitance. Resistance is indicated in three ranges from 10Ω to $10M\Omega$, inductance in three ranges from $10~\mu H$ to 10H and capacitance, also in three ranges, from 10~pF to $10~\mu F$. Easy single circuit board construction speeds assembly. With component clips.

IB-5281 SPECIFICATIONS: Resistance Ranges: 10Ω to $10M\Omega$ in three ranges. Inductance Ranges: $10\,\mu\text{H}$ to $10\,\text{H}$ in three ranges. Capacitance Ranges: $10\,\text{pF}$ to $10\,\mu\text{F}$ in three ranges. Oscillator Frequencies: 1 kHz, $10\,\text{kHz}$, $100\,\text{kHz}$. External Standard Range: 1:1 to 10:1. Power Requirements: two 9-volt batteries, or IPA-5280-1 power supply. Oimensions: 11'' W x 534'' H x 734'' D. Weight: 332 lbs.

Signal Tracer for radio and TV audio circuits

A great addition to your trouble shooting arsenal is the IT-5283 Signal Tracer. A diode equipped RF probe (furnished with the kit) lets you quickly trace receiver and transmitter circuits to reveal component and stage failures. Flip the probe to its straight through (DC) position and you can easily locate defective circuitry in all types of audio components and systems. In the audible ohmmeter position, the IT-5283 changes tone depending on the test point voltage or resistance and allows you to easily trace signal flow through logic circuits. Turn the IT-5283 off and its speaker is connected to two panel jacks which allow you to use it as a handy bench test speaker.

IT-5283 SPECIFICATIONS: Functions: Substitute speaker, AF signal tracing, RF signal tracing, Audible volt/ohmmeter. Speaker: 3" permanent magnet. Power Requirements: Two 9-volt batteries and/or IPA-6280 power supply. Cabinet Dimensions: 11" W x 5 34" H x 7 34" D. Weight: 314 lbs.



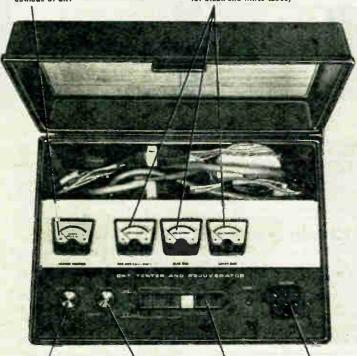
Power Supply for all 5280 Instruments

Provides all voltages required by 5280 series equipment. Features full wave rectification, capacitor filtering and dual integrated circuit regulators to insure correct voltage output. Powers all five instruments simultaneously and has handy switch which

allows operation from either 110 or 220 VAC outlets without rewiring.

IPA-5280-1 SPECIFICATIONS: Output Voltage: +9 and -9 VDC \pm 9%. Maximum Dutput Current: 100 milliamps. Integrated Circuit and Diode Complement: UA78, UA79 regulator IC. IN4002 silicon diode. Power Requirements: 100 to 135 VAC or 200 to 270 VAC, 50/60 Hz, 7 watts maximum. Dimensions: 6'' H x 334'' W x 3'' D. Fuse: $\frac{1}{16}$ -amp, 3AG, slow-blow.

Heater Voltage Meter. Accurately Indicates heater voltage supplied to cathode of CRT Gun Meters. Individual meters for each color gun (use red gun meter for black-and-white tubes)



Heater Adjust Coutrel. Sets voltage at CRT cathode for precise testing. Cutoff/Power Control. Turns unit on or off, sets control grid voltage Pushbutton Operation. Positive action pushbuttons control all tests and processes. Restore Indicator.
Monitors current
level — Rises to
brilliant glow as
CRT is rejuvenated



Heathkit TV Service

Heathkit IT-5230 CRT Tester/Rejuvenator brings old and worn TV Picture Tubes back to LIFE!

\$8995 Kit

- Test, clean and rejuvenate even IN-LINE GUN Color CRT's
- Individual meters monitor grid current for each color gun
- Clean and rejuvenate modes for each gun
- Heater/Cathode short indicator

The IT-5230 is a deluxe CRT rejuvenator/tester that is priced well within reach of any service shop. With it you can test, clean and rejuvenate almost all current CRT's including in-line-gun types.

Positive action pushbuttons control all tests and processes for easy operation. Individual guns can be cleaned, tested and rejuvenated by using the front panel pushbuttons. And separate meters for each gun allow easy tracking of the individual grid currents. The main power control also sets control grid voltage level. A separate heater voltage meter allows monitoring of the heater voltage supplied to the cathode of the CRT.

An indicator lamp gives visual confirmation of CRT short-circuits and the visual display restore indicator glows brighter as the rejuvenating current is increased. To insure correct CRT restoration, a separate cleaning process is applied after rejuvenation to assure proper tube operation.

The IT-5230 is designed for portability and a transformer power supply assures reliable operation even at the low line voltages likely to be encountered in the field. A self-contained storage tray offers plenty of room for test cables and small tools.

 Kit IT-5230, Shpg. wt. 9 lbs.
 89.95

 Factory assembled version of above.
 87.5230, Shpg. wt. 9 lbs.
 185.00

IT-5230 SPECIFICATIONS: Sockets Supplied: 14-pin for 90° color tubes; 13-pin for inline color tubes; 8-pin for black-and-white tubes; 7-pin for black-and-white tubes. Neater Supply Voltage: Variable from 2 volts to 12 volts at 1 ampere. Test Cables Supplied: 4' heavy duty. Power Requirement: 105-135 VAC, 60/50 Hz (50 watts maximum at 60 Hz). Oimensions: 5.12" high x 10" deep x 13.5" wide.

■ Solid state color bar and dot pattern Generator for fast, easy TV servicing

\$9995

- Logic circuitry insures sharp stable alignment patterns
- Solid state crystal controlled time base

Provides 12 patterns plus a clear raster for purity adjustments, and patterns are available in the exclusive Heath 3x3 display or the familiar 9x9. Has RF output for channels 2 through 6, variable up to $50,000~\mu\text{V}$, variable plus and minus going video, front panel gun shorting switches and lead piercing grid jacks, front panel sync output, 4.5 MHz sound carrier oscillator, two 500W AC receptacles. Kit IG-5228, Shpg. wt. 8 lbs. 99.95

IG-5228 SPECIFICATIONS: Output signals: Video — Greater than ± 1 V peak-to-peak composite signal. RF — Variable to 50,000 μ V output, channels 2 through 6. Sync. — Greater than 3.5 V peak-to-peak signal. Control Grids (3) — Individual red, blue, and green control grid signals for viewing chroma signal demodulator phase adjustments. Power supply: full wave zener diode regulated. Input — 120/240 VAC, 60/50 Hz. Output — 3.6 VDC, 500 mA, zener diode regulated. Oimensions: $5\frac{1}{2}$ " H x $13\frac{1}{2}$ " W x 8" D.

Combination Vectorscope/Color Generator adds real versatility to your service bench

A really versatile instrument for color TV servicing! The vectorscope accurately shows the chroma signal being fed to the CRT to indicate missing or weak colors, proper adjustment of the burst phase transformer, 3.58 MHz oscillator, reactance coil, bandpass transformer, color demodulation angle. The color generator provides 12 patterns plus a raster for purity adjustments in the standard 9x9 display or the exclusive Heath 3x3 format. Has tuning for channels 2-6, RF output variable to $50,000~\mu\text{V}$, plus or minus going video signals, front panel sync output, lead-piercing grid jacks, and front panel gun shorting switches.

Instruments-Outstanding Value!

Here's shirt pocket television servicing that's affordable! Versatile, Portable Color Alignment Generator

- 16 different displays at the flip of a switch
- · Push-button on with built-in battery saver
- Solid-state reliability

From Heath, a truly portable color alignment generator with the versatility you NEED for complete color TV alignment and convergence. The IG-5240 offers outstanding performance, with crystal-controlled carrier and color oscillator for real precision, accuracy and stability. Its convenient "shirt-pocket" size makes it the one to take along for in-the-field service calls every time, and you'll find yourself using it every day in the shop! It's a versatile, low-cost service tool for

The IG-5240 is really easy to operate. Simply connect its output cable to the VHF terminals of any color TV. The RF carrier frequency is calibrated for channel 4. An "on" pushbutton turns the IG-5240 on, four program slide switches select any of the 16 displays available. A color level control adjusts the color intensity of the three color patterns.


A special "battery saver" timing circuit turns the display "off" automatically after a minimum of five minutes "on". This conserves battery power and lets you get the most efficient operation from your batteries. The unit uses two inexpensive 9-volt transistor batteries (NEDA #1604 or equivalent), which provide a minimum of 8 hours continuous operation.

For features, convenience and versatility, we don't think you can find a better color alignment generator than the IG-5240. Put it in your service shop today!

Factory assembled version of above.

IG/SG-5240 SPECIFICATIONS: Chroma Carrier: 3563.795 kHz ±0.005% crystal-controlled. Master Timer: 377.616 kHz ±0.005% crystal-controlled. RF Carrier: Channel 4, 67.250 MHz ±0.01% crystal-controlled. RF Output Level: 5000 μV min. into 300 ohms. Video Modulation: 50% (approx.) On-Time Interval: 5 minutes min, OFF pushbutton can override time out. Power Requirement: Two 9-volt transistor batteries; with 180 mAH capacity (NEDA #1604). Dimensions: 5.4" L x 2.75" W x 1.15" D.

Heath's Post-Marker/ **Sweep Generator** for faster easier TV alignment



The IG-5257 makes receiver alignment fast and easy. It features 15 selectable markers, video and audio carrier markers for channels 4 and 10, and a diode modulator for Video Sweep Modulation. Other features include a 400 Hz tone for FM receiver alignment, and a multi-step attenuator pad to assure proper impedance matching and to avoid stage overloading.

IG-5257 SPECIFICATIONS: Marker frequency: 100 kHz. Marker frequencies, crystal-controlled: 3.08, 3.68, 4.08, and 4.50 MHz ±0.01%. 10.7, 39.75, 41.25, 42.17, 42.50, 42.75, 45.00, 45.75, 47.25, ±0.005%; 67.25 and 193.25 MHz ±0.01%. Modulation frequency: 400 Hz. Input impedance: External Marker/Sweep, and Attenuator-75 ohms. Trace in-220 k ohms. Output impedance: Marker Output, Sweep Output, and Attenuator-75 ohms. Scope Vert.-1 k ohms. Bias voltage: Two individually adjustable supplies: Positive or negative polarity. Sweep frequency ranges: LO Band -2.5 to 5.5 MHz ± 1 dB. IF Band - 39 to 49 MHz ± 1 dB. RF band -64 to 72 MHz ± 1 dB. Attenuator: Total of 70 dB in seven steps. Power requirement: 120 V, 60 Hz AC at 4.5 watts.

Heathkit 40 kV High-Voltage Probe Meter

Makes TV tube voltage measurements fast and convenient. Measures DC voltages up to 40 kV with $\pm 3\%$ accuracy. The on-off switch on the handle protects the meter during hookup and when the probe is not in use. Easy operation, easy assembly. $1\frac{1}{2}$ " H x $1\frac{1}{8}$ " W x 15" D.



This low-cost Heathkit **Tube Checker is** the right addition to your service bench

Essential for radio-TV servicing! Tests tubes on the basis of total emission, for shorts, leakage, open elements, and filament

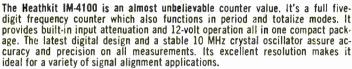
continuity. Has good-?-bad indicator to show relative quality, neon bulb indicator for filament continuity and leakage or shorts between elements. Easy-to-operate thumbwheel roll chart makes locating tube types fast and easy. Positive-action toggle switches for easy test setups.

IT-3117 SPECIFICATIONS: Sockets: 4-pin, 5-pin, 6-pin combination and pilot light. 7-pin miniature, octal, loctal, 10-pin miniature, 9-pin novar, 9-pin miniature, 12-pin compactron, 5-pin nuvistor, 7-pin nuvistor. Meter: 1 mA BAD-?-GOOD scale, illuminated. Line Voltage Adjustment: Step type. Roll Chart Mechanism: Constant tension, free-rolling, thumbwheel operation, illuminated. Filament Voltage: 0.63, 1.4, 2, 2.35, 2.5, 3.15, 4.2, 4.7, 5, 6.3, 7.5, 9.45, 12.6, 19.6, 25, 32, 50. 70, 110 VAC. Element Test Voltages: 30, 100, 250 VAC. Power Requirement: 120 VAC, 50/60 Hz. Dimensions: 8½" Hx13" Wx5½" D.



Our lowest-priced Frequency Counter

- Bright, easy-to-read 5-digit display
- High-accuracy 10 MHz crystal timebase
- Can be operated with external timebase
- Operates from 120/240 VAC or 12 VDC
- Push-button reset for fast, easy operation




As a frequency counter, the IM-4100 is guaranteed to 30 MHz with 1 Hz resolution. Sensitivity is 20 mV from 50 Hz to 30 MHz, 50 mV below 50 Hz.

In the period mode, it measures intervals up to 99.999 seconds. Using the millisecond time base, it resolves to 1 µsec! This mode can be used for low frequency measurements with high accuracy. Just position the TIME BASE switch to mS and the MODE switch to PER. Then solve the equation f=1/period, using the displayed value.

The totalize mode will add up (totalize) event pulses up to a count of 99,999. Pushing the RESET button starts the count at zero. An inhibit signal can stop the totalize mode at any time, without loss of the displayed count.

The front panel attenuator switch allows the amplitude of input signals to be divided by 1, 10 or 100. The pushbutton RESET switch quickly resets the display to zero in any mode. Display includes overrange indicator and a gate lamp.

A rear panel switch easily selects internal or external time base. The rear panel connector can be used as an input for an external time base signal, frequency



ratio measurements, or as an output to check the internal 10 MHz time base, or to provide a convenient frequency standard of 1 MHz for bench use. The IM-4100 operates on 120/240 VAC, or 12-volt DC. DC power is applied through a rear panel connector (mating connector supplied).

The IM-4100 is an easy kit to build, with an open chassis layout and circuit board construction. Or you can order it factory assembled and tested.

Kit IM-4100, Shpg.	vt. 6 lbs	129.95
SM-4100, Assemble	and tested version of above. 6 lbs	218.00

IM-4100 SPECIFICATIONS: FUNCTIONS - Frequency: 5 Hz to 30 MHz minimum, Period: 1 usec resolution to 99,999 sec. Totalize: 1-99,999 events. Sensitivity: 20 mV rms (50 mV. 5 Hz to 50 Hz). Period Pulse Width: 25 nsec minimum. Low Frequency Signal Risetime: 1 msec for signals less than 10 Hz. Input Impedance: 1 megohm shunted by less than 35 pf. Protection: 240 volts rms at 60 Hz. Attenuator: X1, X10, X100 fixed compensation. TIME BASE — Frequency: 10 MHz. Setability: ±10 ppm, maximum 0° to 40°C ambient. Aging rate, 10 ppm per year. OSCILLATOR CONNECTION — External Input Frequency: OC to 20 MHz. External Input Sensitivity: TTL or 2.5 V rms from 50-ohm source. Internal Output: TTL signal at 1 MHz. GENERAL -- Gate Interval: kHz-1 sec, MHz-1 msec. Manual Gate: DC control in events mode using external OSC input connector. Display Time: 200 msec plus gate interval. Power Requirement: 105-130 or 210-260 VAC (switch-selected). 60/50 Hz, (at 25 watts); or 9-14 VOC at 1.25 amperes. Dimensions: 23/4" H x 71/4" W x 101/2" 0 (less handle).




1 50-0hm Termination for frequency counters and scopes. DC to 1 GHz; power rating, 1 watt. VSWR; 250 MHz, 1.2:1, 600 MHz, 2:1. Assembled SU-511-50, Shpg. wt. 1 lb
[2] RF-Fuse in UHF BNC-to-BNC connector. Prevents burnout. DC to 500 MHz range; 50 ohms; 1.2:1 VSWR (max.); insertion loss 1.80 dB max. at 500 MHz. With spare fuses. Assembled SU-512-50, Shpg. wt. 1 lb
3 Low capacitance scope probe provides direct or X10 attenuated operation; options for 3.3 or 1 megohm input resistance. Kit PK-1, Shpg. wt. 1 lb
4 RF probe for RF measurements from 1000 Hz to over 100 MHz; 11 meg input; 1000 VDC max. at tip; 90 V rms max. Kit PK-3, Shpg. wt. 1 lb. 6.95 Assembled PKW-3, Shpg. wt. 1 lb. 8.95
56

Scope demodulator probe for distortion checks, RF & IF display. 30 V rms max., 500 VDC max. Banana plug/BNC wiring option. Kit 337-C, Shpg. wt. 1 lb
[6] Combination X1, X10 Scope Probe. Has 2-position multiplier for X1 and X10 probe tip. DC to 15 MHz (X1) and DC to 80 MHz (X10) bandwidths. X10 risetime, 4.0 nS. Compensation range of 15-50 pF.
Assembled PKW-105, Shpg. wt. 1 lb
PKA-101-1 Accessory Pack. Includes three assembled tips, two 6-inch ground leads and one 12-inch ground lead. For use with the PKW-101 and PKW-104 only.

, , , ,	
Accessory cablesfor inter-connecting scopes, counters, etc. All cable is Ri	3-
58/U; 50 ohm impedance. Shpg. wt. (each), 1 lb.	
Assembled SU-501-3, 3 ft., BNC/BNC	0
Assembled SU-501-6, 6 ft., BNC/BNC	Q
Assembled SU-503-3, 3 ft., BNC/Banana	8

PKA-101-1, Shog, wt. 1 lb.





IM-4130-110 MHz, 250 MHz and 1 GHz inputs

Heathkit High-Performance Frequency Counters

As low as \$1995 Kit

- Frequency, Events, Period and Period Averaging
- Bright Red LED 8-Digit Readout
- Optional 12-Volt and Battery Operation
- Overrange and Gate Lamp Indicators

These Heathkit counters give you the accuracy and reliability you NEED for frequency measurement on radio transmitters, hi-fi components, test instruments, any counting job! They offer excellent flexibility, accuracy and resolution, PLUS features you simply won't find on others in this price range.

A switchable attenuator on the 110 MHz input divides the input signal x1, x10 or x100 to facilitate accurate measurements of large amplitude signals. The time base switch selects the gate time and the resolution of the display. The 4120 and 4130 time bases are controlled by a high quality TCX0 (temperature-compensated crystal oscillator) with a temperature stability of \pm 1 ppm and an aging rate of <5 ppm/yr for excellent stability. (The 4110's crystal oscillator has stability of \pm 10 ppm and an aging rate of <10 ppm/yr.)

Separate 50-ohm inputs are used for frequency ranges above 110 MHz to maintain low VSWR, while

Add mobile or portable operation with this 12-volt Converter for 4110, 4120 and 4130 Frequency Counters

Mounts inside counter cabinet, permits 12-volt mobile operation of 4110, 4120 and 4130. Can also be fitted with 12 rechargeable NiCao batteries (not included, order below) to allow portable operation for in-the-field counting.

Kit IMA-4130-1, Shpg. wt. 3	lbs	. 29.95
Assembled version of above. SMA-4130-1 , Shpg. wt. 3 lbs.		.50.00
Set of 12 NiCad batteries. SMA-4130-2, Shpg. wt. 4 lbs.		. 89.95

OTHER IM-4110, 4120 AND 4130 SPECIFICATIONS: FUNCTIONS: Events: 1 to 99,999,999. Period Resolution, 0.1 µS. Period Average, 1000 periods. Period Pulse Width, 100 nsec min. Low Frequency Signal Risetime, 1 msec to signals less than 10 Hz. Attenuation, (110 MHz input) x1, x10, x100 fixed compensation. TIME BASE: Setability:

inputs below 110 MHz are 1 mg shunted by less than 25 pF. There's a rear panel oscillator input/output jack for an external time base, frequency ratio measurements, or it can be used as a signal source for breadboarding, calibrating or marker applications.

These counters include additional functions—events, period and period averaging. In events OP, the counting circuit increments for each input pulse with the resulting counts displayed. Events CL stops the events count and displays the accumulated total.

In the period mode, the readout displays a single period of the signal.

In the period averaging mode, the counter displays the time of a single period based on a 1000-period average. This results in a more accurate and higher resolution measurement.

The counters feature rugged metal cases with nonmarring front panels and a 12-position handle which rotates a full 360° for easy storage and mounting. The counter circuitry operates completely free of the case for easy service too. Easy kit assembly and NO-INSTRUMENT calibration. Counters operate on 120/240 VAC (switch-selected), 12 VDC with IMA-4130-1 accessory at left, or portable battery operation with IMA-4130-1 and SMA-4130-2 batteries.

IM-4110 5 Hz to 110 MHz Counter

IM-4120 5 Hz to 250 MHz Counter

For above applications, plus marine and aircraft radios, 2-meter and 220 FM, general lab and research work, more. Has 5 Hz to 110 MHz and 5 MHz to 250 MHz inputs.

IM-4130 5 Hz to 1 GHz Counter

For virtually every counting application including 450 FM, Military uses and land mobile. Has three separate inputs — 5 Hz to 110 MHz, 5 MHz to 250 MHz and 100 MHz to 1 GHz.

	IM-4110	IM-4120	IM-4130
Frequency Range	5 Hz to 110 MHz	5 Hz to 250 MHz	, 5 Hz to 1 GHz
Inputs -	5 Hz to 110 MHz	5 Hz to 110 MHz, 5 MHz to 250 MHz	5 Hz to 110 MHz, 5 MHz to 250 MHz, 100 MHz to 1 GHz
Input Sensitivity	25 mV RMS	25 mV RMS	25 mV RMS
Imput Impedance	1 meg shunted by <25 pF	50 ohms, VSWR less than 1.5:1 110 MHz, same as 4110	50 ohms, VSWR, less than 2:1 110 MHz, same as 4110 250 MHz, same as 4120
Pratection	250 V (DC + peak AC) to 100 kHz	5 Vrms	5 Vrms
Time Base Freq.	10 MHz	4 MHz TCXO	4 MHz TCXO
Aging Rate	<10 ppm/yr	<5 ppm/yr	<5 ppm/yr
Temp. Stability (0 to 40°C ambient)	±10 ppm	±1 ppm	±1 ppm


±0.1 ppm. OSCILLATOR CONNECTION: External Input Frequency, 1 MHz. External Input Sensitivity, TTL or 2.5 Vrms for 50-ohm source. External Input Protection, -5 V peak to +10 V peak. Internal Output, >1.5 V p-p into 50 ohms at 1 MHz. TCXO Warmup, 10 minutes. GATE INTERVAL: Frequency, 1 mS to 10 S. Period, determined by

period of input frequency. Period Average, 1000 periods of input frequency. Display Time, 200 mS to 20 S including a count hold position. Power Requirements: 105-130 VAC or 210-260 VAC (switch-selected), 50-60 Hz at 35 watts; or 9-14 VDC at 2.5 A max. with IMA-4130-1 accessory. Dimensions: 1014" W x 1314" D x 4" H (less handle).

Power your bench with these quality AC and




IP-2718 SPECIFICATIONS: Regulation: Load: less than 0.1% variation from no load to full load on 20-volt supplies; less than 2% variation from no load to full load on 5-volt supply. Line: less than 0.2% variation for line voltage change of 10 volts on 20 volt supplies; less than 0.15% variation for line voltage change of 10 volts on 5-volt supply. Power Requirement: 100-135 or 200-270 VAC, 60/50 Hz, 100 watts full load. Dimensions: 4½" H x 104" W x 9" D.



IF-2715 SPECIFICATIONS: Output Veltage: variable from 9-15 VDC. Output Current: 12 amps continuous, 20 amps intermittent (per derating curve in manual). Ripple: less than 1% at full load. Regulation: less than 2% variation from no load to full load. Fuses: 7A, 3 AG slow-blow primary; 20A, 3 AG output. Power Requirement: 110-130 VAC, 7A or 220-260 VAC, 3.5 A, 60/50 Hz. Oimensiens: 5¼" H x 11" W x 11" D.

Heathkit IP-5220 Variable Isolated AC Supply



\$119⁹⁵

Provides 0-140 VAC Variable Output

Provides complete isolation between the AC power line and any electrical equipment that is plugged into its front panel variable output socket. The 0-140 VAC is useful anywhere a slow run-up of line voltage is needed — locating circuit faults caused by high or low voltage or testing equipment with unknown power requirements. A full 360 volt-amperes of AC power is available at the front panel variable output socket. Switch-selected 1A and 3A ranges are fused individually on the front panel, Also has fused variable output socket.

IP-5220 SPECIFICATIONS: Input Voltage: 120 V @ 60 Hz for specified output. Output Voltage: D-140 V @ 60 Hz. Voltmeter Range: 0-150 VAC. Ammeter Ranges: 0-1 & 0-3 A, AC. Output Current: 3 A max. 10 A (direct line connection). Output Power: 360 Volt-Amperes maximum. Dimensions: 5.5" H x 15" W x 10.5" D.

Tri-Output Experimenter's Power Supply

\$**89**⁹⁵ kit

Three Floating outputs can be connected in any combination for a wide variety of output voltage and current capability

Now you can combine a fixed 5 VDC output with two continuously adjustable 0-20 VDC outputs for circuit designs requiring more than one voltage supply. It's one of the lowest cost, most versatile power supplies you'll find anywhere.

The outputs of the two 20 VDC variable supplies and the fixed 5 VDC output can be interconnected in any combination to provide both positive and negative voltages with a fixed reference, or they can be allowed to "float" at no reference level. A clutch-coupled control allows the two 20 VDC supplies to "track" each other at any specified voltage difference — ideal for analog circuits requiring both a positive and negative voltage. The fixed 5 VDC at 1.5 A is useful for digital circuits.

All outputs are short-circuit proof, with automatic current limiting. They can be operated independently, in series or in parallel. A switchable front panel meter monitors all outputs.

Heavy-Duty Power Supply/Battery Eliminator

\$139⁹⁵

Provides variable 9-15 volt output capable of 12 amps continuous, 20 amps intermittent

The Heathkit IP-2715 heavy duty power supply provides you with a clean, accurate voltage source necessary for the reliable service of Ham, Marine, and CB communications gear. In fact, the IP-2715 is ideal for any DC voltage application where high-current capability is necessary.

Features include two easy to read front panel meters which permit the user to continuously monitor both current and voltage. Front panel adjustment allows continuously variable voltage selection from 9 to 15 VDC for precision selection of power for the unit under test and a two position norm/standby switch removes voltage from the output binding posts. Excellent output accuracy is assured by a zener reference diode which automatically regulates to maintain fixed output even under varying load conditions.

Large double heat sinks provide good heat dissipation for long use without damage to transistors, 4 output transistors and an extra-large transformer insure accurate low ripple operation. Kit assembly is easy and fast with printed circuit boards and a wiring harness to minimize point-to-point wiring. Use the IP-2715 on your bench for all your communications servicing. You'll find it to be one of the most useful service instruments you can own.

Heathkit 0-400 VDC General-Purpose Power Supply



\$119⁹⁵

This versatile supply provides 0-400 VDC at 0-100 mA continuous (125 intermittent) with excellent line and load regulation. Has front panel volt-


age and current meters and built-in circuit protection. Binding posts are insulated from chassis to allow positive or negative high voltage and bias operation. The IP-17 is versatile enough for the service technician or experimenter and makes a great general purpose supply for the laboratory too.

 Kit iP-2717, Shpg. wt. 19 lbs.
 119.95

 Assembled SP-2717, Shpg. wt. 19 lbs.
 210.00

IP-2717 SPECIFICATIONS: Additional Outputs: 0 to -100 VDC at 1 mA variable bias voltage, 6.3 VAC at 4 amps., 12.6 VAC at 2 amps. (25 VA max. AC load), filament voltage. Regulation: Output variation less than 1% from no load to full load. Ripple: Less than 10 millivolts rms. Output impedance: Less than 10 ohms, DC to 1 MHz. Meters: Voltmeter 0-400 V or 0-150 V; Milliammeter 0-150 mA. Pewer Requirement: 120/240 VAC, 60/50 Hz, 150 W max. Dimensions: 5½" H x 13½" W x 11" D.

DC Supplies



2700 Series Power Supplies

These power supplies offer you a choice of digital or analog readout. Digital models have 31/2 digit display two-decade auto-ranging to provide high resolution. The analog supplies use a highly legible meter with ±3% accuracy at rated output. Each supply can be operated in either a constant voltage or current mode. Both function independently of each other and voltage may be controlled from the front panel or through rear panel programming terminals. Each has remote programming and voltage sensing capa-bilities also. A full dissipative regulator in these supplies allows indefinite short circuit operation with no damage. Output is protected against accidentally applied voltages and is isolated from the chassis for floating, negative ground or positive ground operation. IP-2710, 30V @ 3A analog, 34 lbs.169.95 Assembled SP-2710, 30V analog, 34 lbs. 300.00 Kit IP-2711, 30V @ 3A digital, 36 lbs. 229.95

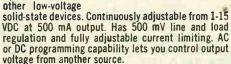
Assembled SP-2711, 30V digital, 35 lbs. 370.00

IP/SP-2700 SERIES SPECIFICATIONS: Max. Rated Output: IP/SP-2710 & 2711: 30V, 3A. Load Regulation: Voltage: ±0.05% +1 mV, Current: ±0.10% +3.5 mA. Line Regulation: Voltage: ±0.05% +1 mV. Current: =0.10% +1 mA. Ripple & Noise: Voltage: 1 mV RMS; 0.03% of rated output, peak-to-peak. Voltage/Current Readout (Switchable): Analog: 31/2", 100°, meter. Digital: 31/2-digit (1999), two-decade, auto-ranging, digital meter. Readout Accuracy: Voltage: Analog ±3% of rated output; Digital ±0.5% of reading ±1 count using lab standards, ±1.0% of reading ±1 count using built-in calibrator, Current: Analog - $\pm 3\%$ of rated output; Digital $-\pm 1.0\%$ of reading ± 4 count using lab standards, $\pm 1.5\%$ of reading ± 4 count using built-in calibrator. Readout Response Time: (Oigital): 2 seconds to within 5 counts. Operating Modes: Constant Notitage, constant current, auto-series, auto parallel. Power Requirement: 120/240 ± 10/20 VAC; 60/50 Hz, 2.0/1.0 Amps max. Overall Dimensions: 5.5" H x 15" W x 13.5" D. (NOTE: Specs measured in accordance with NEMA standards (PYI-1972) after 30-minute warmup period.)

1-15 VDC Regulated Supply

\$26⁹⁵





Kit IP-2728, Shpg. wt. 5 lbs.26.95



IT-3121 SPECIFICATIONS: Sweep Voltage Ranges: 0-40 volts at 1 ampere max. 0-200 volts at 200 mA max. Step Currents: .002, .005, .01, .02, .1, .2, .2, .5, and 10 mA/step. ±3%, ±250 nA offset current max. Step Voltages: .05, .1, .2, .5, and 1 volt/step, +3%, ±5% mA maximum offset voltage. Calibration Source: 9 volts ±2% in 1 volt steps. Polarity: PNP and NPN (P Channel-N Channel). Oscilloscope Requirements: Bandwidth to 20 kHz or greater. (DC-coupled oscilloscope is recommended). Power Requirement: 110 to 130 or 220 to 260 VAC. Dimensions: 4½" H x 11¼" W x 10" D.

The fast, easy way to check semiconductor parameters is with your oscilloscope and the IT-3121 Curve Tracer

- Tests bipolar transistors, diodes, SCR's, FET's, etc.
- Lets your oscilloscope display gain, leakage, breakdown voltage, saturation and more
- Easy kit assembly, easy operation

Take the guesswork out of semiconductor testing with the Heathkit IT-3121 Curve Tracer. An invaluable tool for the designer, technician or the serious electronic hobbyist. Just connect the IT-3121 to any oscilloscope with horizontal sensitivity of 0.5 V/div. and vertical sensitivity of 1 V/div. and adjustable horizontal gain, and get an accurate display of operating parameters for virtually any discrete semiconductor. Devices such as bipolar transistors, diodes, SCRs, triacs, FETs, etc. can be inspected or tested for specific applications.

Plug-in cables are supplied for fast, easy scope hookup. A calibration switch permits fast and accurate scope calibration. You can display fundamental parameters such as gain (beta), leakage, breakdown voltage, saturation, forward conduction voltage, output admittance, linearity, capacitance effects, temperature effects and others (see insets for typical displays). The extensive manual included in each kit tells how to interpret each display.

Low profile styling and the sloped front panel permit the Curve Tracer to sit in front of most oscilloscopes without blocking the CRT. A convenient handle provides portability. Extra leads (included) allow you to test large devices or make in-circuit tests. The versatility, accuracy, and reliability of this test instrument will make it a valuable addition to your work bench for years to come.

Kit IT-3121, Shpg. wt. 10 lbs.99.95



These accessories help you get more value from your scope!

Heathkit Scope Switch

Add dual trace function to your oscilloscope. Gives any single beam scope with external trigger input dual-trace versatility. Provides simultaneous display of two separate input signals for comparisons, observing phase relationships, etc. Also can be used as impedance coupler, preamp or square wave generator in experimental circuits.

10-4101 SPECIFICATIONS: Signal Gain: >10 times. Maximum input signal: 600 VDC or 600 VAC p-p. Input impedance: 1 megohm/50 pF. Maximum signal output: loading 1000 ohm minimum. Power requirement: 120/240 V, 60/50 Hz, 6 W. Dimensions: 4½" H x 1036" W x 5½" D.

Low-priced Scope Calibrator

Crystal controlled time base for scope calibration generates a square wave output in ranges from 1 kHz to 1 MHz. Output is at TTL levels and the 1 kHz


output is adjustable from 0 to 4.7 V/pk. Requires 6 volt power supply.

Deluxe Scope Calibrator

The IG-4505 is a practical oscilloscope calibrator at a sensible price. It provides all the waveforms necessary to adjust sweep speeds, vertical calibration, delay line terminations, high frequency compensation and attenuator compensation. Good for scopes with up to 35 MHz bandwidths.

IG-4505 SPECIFICATIONS: TIME CALIBRATION: Range: 0.5 sec. to $1\mu s$ square wave accurate to within 0.01%. Amplitude. $\approx\!200$ mV peak. Output: 50 ohms terminated cable. VOLTAGE CALIBRATION: Ranges: 1 mV to 100 V peak square wave. Accuracy: To within 2% with IM Ω load referenced to 1 V position. Rise Time: $\leqslant\!2$ μs . Frequency: DC, 2 Hz to 10 kHz. Power Requirement: 120-240 Volts AC, 60/50 Hz, 12 watts.

Economical Multi-Purpose Oscilloscopes



An economical scope for pro and hobbyist

What are his requirements? What kind of features does the professional and the serious hobbyist need in an oscilloscope? When we were satisfied with the answers, we designed a scope perfect for service and repair — the Heathkit 10-4541.

The IO-4541 is an economical triggered scope which gives you features and performance not found in others in this price range. A stable triggering circuit is used to "lock up" solid waveform displays (not the recurrent sweep generator type found in many other scopes). The 4541's full set of triggering controls include: normal or automatic modes; switch-controlled AC or DC coupling; and front panel input of external triggering sources. There's even a special TV position, which, when selected, allows low frequencies to pass while rejecting the high — making it very easy for the IO-4541 to trigger on the vertical component of a complex video signal. All front panel trigger controls are clearly labeled for "no mistake" operation.

The 10-4541's horizontal amplifier accepts external inputs from DC to 100 kHz and you may switch select any one of seven calibrated time bases, 200 milliseconds per centimeter to 0.2 microseconds per centimeter, from the scope's front panel. In addition a variable control provides uncalibrated time base settings between steps.

A vertical input sensitivity of 20 millivolts per centimeter and nine calibrated vertical attenuator positions, up to 10 volts per centimeter, will accommodate a broad range of input signals, and a variable gain control gives precise control between settings.

DC to 5 MHz oscilloscope featuring complete control functions — great for TV and audio servicing and repair

\$189⁹⁵



7-position variable time base locks up waveforms fast

Versatile, selectable triggering — including a special TV position, easily matches the 10-4541 to most service situations


To make measurements easier, a precisely ruled 8 x 10 centimeter graticule serves as a faceplate to cover the 10-4541's CRT. A bright, blue-green, medium persistance phosphor insures an easy to read display and to minimize the possibility of display error the cathode ray tube features partial mu-metal shielding.

To improve stability under varying line conditions, the 10-4541 incorporates 3 different power supplies and two power transformers. One supply acts as a voltage doubler and provides the necessary voltage for the CRT. The other two are full wave bridge configured and supply both regulated and unregulated voltages to the scope's circuit boards and amplifiers.

The 10-4541's flush mounted handle allows you to stack the instrument and avoid the crowding so common on many service benches. In addition, the scope's durable, lightweight cabinet gives the unit a sleek modern appearance and easy-to-carry portability.

Easy to build and offering excellent sensitivity, the 10-4541 proves to be the ideal choice for TV and audio servicing and repair, hobby and experimenter work. When you've checked the features, considered the performance, and compared it with the others, its easy to see why the rest just don't measure up!

10-4541 SPECIFICATIONS: VERTICAL: Bandwidth: DC to 5 MHz ± 3 dB. Attenuator: 1, 2, 5 sequence, calibrated and variable. Rise Time: 70 ns. Overshoot: 5% at 1 kHz. Impedance: 1 MQ/38 pF. Sensitivity: 20 mV/cm. SWEEP: Type: Trigger ed. Range: 200 ms - 2 μ s, 7 steps plus variable. Trigger Source: Int/Ext/Line. Trigger Modes: AC/DC/Ty; +/- Slope; Auto/Norm. HORIZONTAL: Sensitivity: .25 V/cm. Bandwidth: DC to 100 kHz. Impedance: 1 MG/50 pF. Ext. Horiz. Input: X1 and X10 attenuator. GENERAL: CRT: 5DEP31F, 8 x 10 cm, green, medium-persistance phosphor, 5" round, flat-face tube. Accelerating Petential: Approx. 1.5 kV. Graticule: Painted, 8 x 10 cm. Power Requirements: 110-130 VAC or 220-260 VAC, 50/60 Hz, 35 watts. 0imensions: 8" H x 13" W x 17" D.



The Heathkit 10-4560 — it's the lowest priced auto-triggering oscilloscope anywhere!

\$129⁹⁵

- . Full 5 MHz bandwidth
- · Auto triggering
- Excellent for the hobbyist
- Extremely economical

10-4560 SPECIFICATIONS: VERTICAL CHANNEL: Input Impedance: 1 megohm. Sensitivity: 100 mV/cm. Maximum Input Voltage: 400 volts DC. Frequency Response: DC to 5 MHz ± 3 dB. Attenuator: X1, X10, X100, AC or DC. HORIZONTAL CHANNEL: Input Impedance: 100 kΩ. Sensitivity: 0.25 volt/cm (uncalibrated). Frequency Response: DC to 100 kHz. TIME BASE: Sweep: 20 ms to 0.2 μs /cm (uncalibrated). Trigger Mode: Automatic. GENERAL: CRT: 5DEP31F, 8 x 10 cm viewing area. Blue-green, medium persistance phosphor, 5" round, flat-face tube. Graticule: 8 x 10 cm. Power Requirements: 110-130 or 220-260 VAC. 60/50 Hz 35 watts. Dimensions: $8^{\prime\prime\prime}$ H x 13 $^{\prime\prime\prime}$ W x 17 $^{\prime\prime\prime}$ D.

Now you can have the most universal of all test instruments on your bench — the oscilloscope. The 4560's ability to display many types of voltage waveforms permits study of complex signals, such as those found in audio devices, television receivers, transmitters and other electronic equipment. It's ideal for service techs and hobbyists. Operation couldn't be easier. In addition to the power switch, there are only nine switches and controls, for correct operation — even the first time. The large 8 x 10 cm screen makes for easy waveform measurements. Auto-triggering provides automatic, positive locking of the displayed waveform. A stable display is assured for any frequency up to the full 5 MHz bandwidth. The uncalibrated sweep speed control provides continuous adjustment from 20 ms/cm to 0.2 $\mu s/cm$.

The DC to 5 MHz vertical bandwidth is more than adequate for general design and service work. Maximum vertical sensitivity is 100 mV. Vertical input impedance is 1 megohm for low circuit loading. For phase and frequency measurements, an external horizontal input can be applied directly through the front panel input jack. It has 0.25 V/cm sensitivity with DC to 100 kHz bandwidth. Display stability is excellent because the low voltage supplies for the amplifiers and sweep circuit are zener regulated. And the primary circuit of the power transformer is fused for protection from overload.

New DC to 5 MHz DUAL-TRACE Oscilloscope



\$259⁹⁵

charg-a-kit

The 10-4205 is the only

Dual-Trace Versatility at a price within reach of the hobbyist, tech-

nician and experimenter!

DC to 5 MHz Scope we know of to give you

- 10 mV Vertical Sensitivity
- Oual-Trace Versatility makes it ideal for digital design, X-Y phase measurements, much more
- Triggered Horizontal Sweep Circuit
- Calibrated Time Base with Seven Ranges
- Regulated power supply

Partial mu-metal shield

Wide-open chassis layout for easy access to circuit boards for maintenance and service

DC to 5 MHz Oscilloscope Dual-Trace Versatility at a Single-Trace price!

The new Heathkit 10-4205 brings you controls and features not usually found in other scopes in this price range, plus dual-trace versatility! The dual-trace feature is essential for the sophisticated servicing required by many of today's modern electronic devices. It lets you compare two signals simultaneously for input-output comparisons, checking phase relationships and other timing functions. This dual-trace feature combined with the 10-4205's DC to 5 MHz bandwidth and excellent vertical input sensitivity of 10 mV/cm let you use it for nearly all waveform applications.

A stable triggering circuit is used for solid waveform displays (not the recurrent type sweep usually found on other scopes in this price range). Trigger controls include selection of normal or automatic modes, switch controlled AC or DC coupling and front panel input of external triggering signals. A special TV position on the trigger selector control allows low frequencies to pass while rejecting the high frequencies, so the 10-4205 will easily trigger on the vertical component of a complex TV signal.

Any one of seven calibrated time bases, from 200~mS/cm to $0.2~\mu\text{S/cm}$ can be selected by the time/cm switch. A variable control provides for precise settings between steps. The horizontal amplifier accepts external inputs from DC to 100~kHz.

The vertical input sensitivity is 10 mV/cm and eleven calibrated attenuator positions, up to 20 V/cm, will accommodate a wide range of input signals. A variable gain control provides accurate control between settings.

Both vertical amplifier and horizontal sweep circuit power supplies are regulated to provide stable fine voltages to all circuits even under varying line voltage conditions. Partial mu-metal shielding helps eliminate display errors caused by stray magnetic fields.

Accurate measurements can be easily made on the bright, easy-to-read 8 x 10 cm CRT screen. The lightweight and durable cabinet combines professional appearance with easy-to-carry portability. The flush-mounted-handle allows stacking to avoid an instrument-crowded bench.

The fully regulated power supply supplies accurate voltage and current even under varying line and load conditions for stable operation. The 10-4205 operates from 110-130 VAC, or 220-260 VAC, 50/60 Hz. Power consumption is a low 50 watts. The Dual-Trace Capability of the 10-4205 makes it ideal for any comparison or

timing functions on solid-state digital equipment. Its easy-to-operate controls and front panel inputs make it one of the most versatile oscilloscopes you'll find anywhere. Shop and compare. We don't think you'll find an oscilloscope with the value, features and performance capabilities of the dual-trace 10-4205

10-4205 SPECIFICATIONS: VERTICAL: Bandwidth: DC to 5 MHz, -3 dB. Sensitivity: 10 mV/cm. Attenuator: 1-2-5 sequence, calibrated and variable. Rise Time: 70 nS. Overshoot: 5% at 1 kHz. Impedance: 1 megohm/38 pF. SWEEP: Type: Triggered. Range: 200 mS to 0.2 μ S in 7 steps, plus variable. Trigger Source: Y_1/Y_2 External/Line. Trigger Modes: AC/DC/TV/+/— Slope/Auto/Normal. HORIZONTAL: Sensitivity: 0.1 V/cm. Bandwidth: DC to 1 MHz. Impedance: 1 megohm/50 pF. External Horizontal Input: X1 and X10 attenuator and variable. GENERAL: CRT: 5DEP31F, 8x10 cm viewing area, blue-green medium persistance phosphor, 5" round flat-face tube. Accelerating Potential: approximately 1.6 kV. Graticule: screened, 8x10 centimeters. Power Requirement: 110-130 VAC, or 220-260 VAC, 50/60 Hz, 50 watts. Dimensions: 13" W x 8" H x 17" D.

FOR FASTEST SERVICE — USE THE HEATHKIT HOTLINE!
(616) 982-3411 day or night

at anywhere near this price!



Put a Heathkit Oscilloscope on your bench today!

Professional quality 10 MHz single trace scope offers outstanding features at a low price

\$329⁹⁵

- Brighter trace for easier-to-see displays
- TV trigger position
- Fully regulated power supplies

Heath puts together engineering and solid state technology to come up with an unparalleled price/performance value, the 10-4555. This scope offers the features and performance that both the professional and hobbyist can appreciate and its 10 MHz bandwidth makes the 10-4555 ideal for applications in audio, digital and television servicing.

Features include X-Y capability with matched X-Y attenuation, extra-bright trace, 11 step vertical and 19 position horizontal attenuators. Vertical sensitivity may be varied in calibrated, 1-2-5 sequence from 10 mV to 20 V/cm or continuously varied, between steps, to approximately 60 volts per centimeter.

Horizontal time bases may be selected in calibrated 1-2-5 sequence from 0.2 sec/cm to 0.2 μ s/cm and the X5 magnifier makes it a simple matter to observe enlarged portions of displayed waveforms. AC, DC, and TV trigger modes make application of the 10-4555 to any test configuration a simple matter.

Kit construction is straightforward, with circuit boards and wiring harnesses to simplify assembly, and Heath's performance engineered solid state circuitry insures years of trouble free performance. Put the IO-4555 on your bench today. Calibration requires a precise source of square waves such as IOA-4510-1 (with additional 6 volt power source) or IG-4505 on page 59.

10-4555 SPECIFICATIONS: VERTICAL Sensitivity: 10 mV/cm to 20 V/cm. Attenuator: 11 steps in 1-2-5 sequence. Variable attenuator: Continuous between steps to approximately 60 V/cm. Accuracy: Within 3% (10°C to 40°C). Vertical Response: DC Coupling: DC to 10 MHz (-3 dB) at 6 cm. AC Coupling: 2 Hz to 10 MHz (-3 dB) at 6 cm. Rise Time: 35 ns. Overshoot: less than 5%. Vertical Imput: Impedance: IM Ω shunted by 38 pf. Maximum Input: 400 volts peak combined AC and DC. Connector: BNC. HORIZONTAL: Ramp: 0.2 sec/cm to 0.2 µs/cm. Positions: 19 steps in 1-2-5 sequence. Variable time base: Continuous between ranges to approximately 0.6 sec/cm. Accuracy: Within 3% (20°C to 30°C), 5% (10°C to 40°C). Magnifier: X5 (adds additional 2% to sweep accuracy). Trigger: Automatic: Adjustable over 10 divisions. Normal: Adjustable over 10 divisions. Mode: AC, DC, TV. Y Channel: same as vertical, except response is limited to 1 MHz. Phase Shift: less than 8° at 1 MHz. Pawer Requirement: 105 to 130 VAC/210 to 260 VAC switch selected, 70 watts at 120 VAC (240 VAC). 6.9" H x 12.8" W x 19.3" L (without handle). Calibration requires a precise source of square waves such as 10A-4510-1 or 1G-4505 on page 66.

Lab-quality deluxe dual-trace oscilloscope features brighter trace and faster writing speed

\$399⁹⁵

- Mu-metal shield eliminates error caused by electromagnetic interference
- Fully-regulated high voltage supply

The 10-4550 is an excellent choice for TV service, electronics experimentation and design. Its extra-bright trace allows easy reading even in high ambient light; its two vertical input channels have a maximum sensitivity of 10 mV/cm for accurate measurements.

Input channels are displayed, chopped or alternate, as selected by the time base switch. A trigger select switch and level control allow the time base to be precisely triggered at any point along the positive or negative slope of the signal. The digitally controlled time base provides automatic triggering, so no stability control is necessary and fewer adjustments are required.

The fully regulated high voltage power supply assures operation to specifications on standard line voltages from 100 to 270 volts. Complete mu-metal shielding helps prevent interference from stray magnetic fields.

Improved circuitry and just 4 printed circuit boards make the 10-4550 an easy kit to assemble. Calibration requires a precise source of square waves such as 10A-4510-1 (with additional 6 volt power source) or IG-4505 on page 59.

Factory assembled and calibrated version of above. \$0.4550. Shop wt 25 lbs

10/SO-4550 SPECIFICATIONS: VERTICAL: Deflection Factor: Sensitivity: 10 mV/cm to 20 V/cm. Attenuator: 11 steps in 1-2-5 sequence. Variable: Continuous between steps to approximately 60 V/cm. Accuracy: Within 3%. Vertical Response: DC Coupling: DC to 10 MHz. AC Coupling: 2 Hz to 10 MHz. Rise Time: 35 ns. Overshoot: Less than 5%. VERTI-CAL: Deflection Factor: Sensitivity: 10 mV/cm to 20 V/cm. Attenuator: Vertical Input: Impedance: 1 MΩ shunted by 38 pF. Maximum Input: 400 V. HORIZONTAL: Time Base: Ramp: 0.2 s/cm to 200 ns/cm. Positions: 19 steps in 1-2-5 sequence. Variable: Continuous between ranges to approximately 0.6 s/cm. Accuracy: Within 3%. Magnifier: X5 (adds additional 2% to sweep accuracy). External: Sensitivity: 0.1 V/cm (approx.). Impedance: 100 kΩ (approx.). Frequency Response: DC to 1 MHz. Connector: BNC. TRIGGER: Internal: Automatic: Adjustable over 10 divisions. Normal: Adjustable over 10 divisions. Slope Selection: + or -. External: Automatic: Adjustable over 0.8 V. Normal: Adjustable over 0.8 V. Slope Selection: + or -. Impedance: 1MQ shunted by 40 pF. Connector: BNC. X-Y: Y Channel: Same as vertical. X Channel: Same as vertical except response is limited to 1 MHz. Phase Shift: Less than 8° @ 100 kHz. Power: Voltage Range: 100-135 VAC/ 200-275 VAC switch selected, 70 watts at 120 VAC (240 VAC), 6.9" H x 12.9" W x 19.3" L (without handle).

Our Finest Dual-Trace Oscilloscope does it ALL!

QUAL TRACE DECILLOSCOPE

 DC-15 MHz bandwidth with post-deflection accelerated CRT for high brightness

Vertical delay lines let you view leading edge of pulses

Excellent 1 mV/cm input sensitivity

45 MHz typical triggering bandwidth

Time base sweep to 0.1 μs/cm; x5 sweep magnifier

Y₁ and Y₂ trigger selection
 X-Y capability

Clean, open chassis layout for easy assembly Alignment controls are accessible for quick adjustments

The 10-4510 is the one you need for professional service, circuit design, and engineering work. Buy it fully assembled or in money saving kit form.

Heathkit 10-4510 Dual Trace Oscilloscope

Vertical input sensitivity of 1 mV/cm is provided over the entire bandwidth. With a x10 probe waveforms to 10 mV can be read - not the 50 or 100 mV found on other scopes.


The 10-4510 will typically trigger on signals up to 45 MHz and is guaranteed to 30 MHz with only 1 cm deflection. And, there is no stability control needed with the digitally controlled triggering circuits. In the automatic mode, a reference baseline is generated even when the trigger signal is absent. Complete triggering controls are provided with choice of AC, ACF or DC coupling. The ACF (coupling) mode is provided to reject low-frequency components of the trigger waveform for accurate scope triggering. A trigger select allows triggering at any point on the vertical signal. For added convenience the 4510 offers you the ability to select a trigger signal from either channel Y₁ or Y₂ via a front panel switch.

You have a choice of normal or automatic sweep, and can use any one of 20 time bases from 0.2 sec/cm to 0.1 µsec/cm. Any sweep speed can be magnified five times. With the 10-4510 you can also select an externally generated horizontal signal.

Internal delay lines insure the start of a horizontal sweep prior to the beginning of the vertical signal. The 10-4510 guarantees display of at least 20 nanoseconds of the pre-triggered waveform, insuring complete waveform display - mandatory for logic analysis.

Fully regulated power supplies provide stable voltages regardless of the varying line voltage conditions. An adjustable AC line switch is easily accessible and is used to match the regulated power supply to any common line voltage from 100 to 280 VAC. The 4 kV regulated post-acceleration potential of the CRT insures display brightness.

All major circuitry is located on five circuit boards for easy assembly and troubleshooting. Push on connectors permit tast removal of any board. Even the CRT can be removed and replaced in a matter of minutes. 10-4510 calibration requires a precise source of square waves such as 10A-4510-1 or IG-4505 on page 59.



Completely solid-state, the 10-4510's Time Base circuit board incorporates a unique mix of amplifiers and logic devices to guarantee you rock-solid operation.

10/SO-4510 SPECIFICATIONS - VERTICAL: Deflection Factor: Sensitivity: 1 mV/cm to 5 V/cm in 12 steps. Variable: Continuous between steps to approx. 15 V/cm. Accuracy: Within 3% (20°C to 30°C), 5% (10°C to 40°C) referenced to 0.2 V/cm @ 25°C. Vertical Response: DC Coupling: DC to 15 MHz (-3 dB). AC Coupling: 2 Hz to 15 MHz (-3 dB). Rise Time: 24 namoseconds. Overshoot: Less than 3%. Delay Line: Allows display of at least 20 ns of pretriggered waveform. Vertical Input: Impedance: 1 megohm shunted by approx. 40 pF. Maximum Input: 400 volts peak combined AC & DC. Vertical Modes: Single: Y1 or Y2 selected by vertical position controls. Dual: Chopped (200 kHz) or alternate automatically selected by Time Base switch. HORIZONTAL: Time Base: Ramp: 0.2 sec/cm to 0.1 µsec/cm in 20 steps. Variable: Continuous between ranges to approx. 0.6 sec/cm. Accuracy: Within 3% (20°C to 30°C), 5% (10°C to 40°C) referenced to 1 ms/cm @ 25°C. Magnifier: X5 (adds additional 2% to sweep accuracy). External: Sensitivity: 0.2 V/cm (approx.) Impedance: 200 kilohms (approx.). Frequency Response: DC to 1 MHz (-3 dB). TRIGGER: Internal: Automatic: Zero crossing ±0.5 volts. Normal: Adjustable over 8 divisions. Slope Selection: + or -. External: Automatic: Zero crossing ±0.2 volts. Normal: Adjustable over ±5 volts. Slope Selection: + or -. Impedance: 1 megohm shunted by approx. 30 pF. X-Y: Y Channel: Same as Vertical. X Channel: Same as Vertical, except response limited to 1 MHz and no delay line. X-Y Phase Shift: Less than 3° @ 100 kHz. GENERAL: CRT: Type: 6 x 10 cm spiral PDA. Graticule: 6 x 10 cm illuminated, variable by front panel control. Power: Voltage Range: 100 to 140 VAC/200 to 280 VAC, switch selected, 75 watts. Operating Temperature Range: 10°C to 40°C. Dimensions: 6.4" H x 12.9" W x 19.3" D (handle extended). Weight: 24 lbs.



on Heathkit Computers and Peripherals

Simply choose the H8 or H11A and one major peripheral plus any I/O devices and accessories you need for a complete custom computer system. Then you can deduct 5% from the total price (excluding shipping and handling charges). Note: because the WH17 and WH27 Floppy Disk Systems already carry discounts, they cannot be included in this 5% discount offer.



Heathkit "Total System"

The value standard in personal computing systems featuring two powerful computers with better software, full documentation and service support from the Heath Company.


Heathkit computers and peripherals are designed to give the computer user, whether beginner or advanced, the most value and versatility for the money. Each unit, computer or peripheral, is an advanced product offering substantial benefits over competitive products. And now, with floppy disk storage available for the H8 and H11/H11A, these Heathkit computer systems rank with the finest computer products available anywhere at any price!

Personal computing is the exciting new hobby that's sweeping the country. Using a computer for games, educational and practical applications has proven itself to be stimulating, creative, educational and satisfying. Programming a computer to do things for you is not only interesting and challenging, it's FUN!

What's more, your personal computer doesn't have to be just a gameplayer. There are literally hundreds of applications you can program it for - checkbook balancing, keeping track of savings, charting stocks, budget planning, taxes, etc. — use it in your home for awhile and you'll be amazed at what it can do. Any data storage and retrieval application can be done faster, more accurately and more efficiently when it's done by a computer.

The business applications of computers are obvious too — payroll accounts, sales records, inventory control, accounting and bookkeeping operations, etc. Computers help you increase efficiency, streamline your operation, and save you time AND money by doing many timeconsuming routine procedures with lightning speed.

Owning and using a computer can also be an exciting learning experience. You learn how to solve problems, how to program, and simply how computers work. Knowledge of this kind can really pay off because computers are being used everywhere and their application is



Personal Computers-the ones you can start with and stay with!

becoming even more widespread as low-cost mini- and microcomputers are incorporated into new devices.

Using Heath computer equipment to start and pursue your computer hobby is the really smart thing to do. We have everything you need to go from learning programming (our Microprocessor program and computer trainer, pages 88-89) to a full 16-bit machine with complete peripherals. The computer products are offered either fully assembled and tested or in money-saving, easy-to-build kit form. And every Heathkit computer product is backed by the resources of Heath Company — full service facilities, comprehensive step-by-step instruction manuals and complete technical consultation.

We're confident you'll find the Heathkit computer line one of the most intelligent, sensibly developed and complete product lines available today. It offers you total versatility and expansion capability to go wherever your imagination and computing prowess take you. And, in the Heathkit tradition, it offers the best price/performance and reliability combination you'll find anywhere.



HUG®—The Heath User's Group Keeps You in Touch and Up to Date

The Heath User's Group puts you in contact with other Heath computer owners and keeps you up to date on Heath products. There's an informative newsletter, a complete program library and exchange, new product information and hardware/software ideas. Membership in HUG is a useful way to get the maximum benefit from your Heathkit Computer System. Here's what you get:

- 1 year subscription to the quarterly newsletter
- Software library allowing you to submit programs and obtain programs submitted by others. There is a small fee for program duplication.
- An attractive 3-ring binder to hold newsletters, software documentation and other materials.
- Program submission forms
 Software library catalog


Dues are \$14.00 per year, and must be paid in full (no bank cards or Heath revolving charge). Full details are included with every Heathkit computer product. H11 owners are also eligible for membership in DECUS, see page 71 for details, or phone (616) 982-3463.



Texas Instruments TI Programmer — A Great Gift CALCULATOR for Computerists!

- Provides conversions between octal, decimal and hexadecimal number systems.
- Special logic operations for mini and microcomputer applications.
- Versatile 3-key independent memory and 15 levels of parentheses for complex problems.
- Performs standard calculator functions too.

The TI Programmer is a hand-held calculator designed for people who work with computers. It provides fast and accurate conversions between octal, decimal and hexadecimal number systems to eliminate bulky conversion tables or longhand methods. It performs arithmetic operations in any of the three number systems, and it features logic operations (AND, OR, EXCLUSIVE OR, SHIFT) for flexibility in programming. Has "two's complement" arithmetic in octal and hexadecimal modes; three-key memory that lets you store, sum to memory or recall numbers; constant mode to simplify repetitive calculations. The easy-to-read 8-digit LED display has indicators for octal and hex modes. With rechargeable battery and AC adapter/charger. 3" W x 5½" H x 144" D. The TI Programmer is a useful programming and debugging aid for any computer application. It's lightweight and completely portable so you can take it with you anywhere. Fully assembled and factory tested.



THE HEATHKIT H8 PERSONAL COMPUTER

\$379 Kit

Requires at least one H8-1 Memory Board to operate The powerful, easy-to-use personal computer with the "intelligent" front panel featuring octal entry keyboard and digital readout — plus a fully wired and tested 8080A CPU — one of the most popular microprocessors available today!



- Built-in extended ROM monitor controls front panel program
- Heavy-duty power supply handles to 65K memory
- Exclusive Heath 50-line fully-buffered bus has positions for up to 9 plug-in circuit boards
- Built-in speaker provides audible feedback for keyboard entry
- Convection cooled power supply no fan needed

The Heathkit H8 computer is the ideal choice for personal or hobby computing. Its combination of unique features and low cost make it an outstanding value among general-purpose computers, and, thanks to Heath's exclusive design, it is one of the most versatile. It is easy-to-build, and simple to operate. And while it is an ideal entry level machine, it provides the expansion capability that allows you to build it into a powerful general-purpose computer system. The H8 lets you start small and increase its power and versatility as you increase your programming prowess.

The H8, with the addition of 4K of memory, makes an ideal computer trainer. Its 16-key front panel keyboard provides octal data entry and gives you direct access to registers and memory, one-button program load and dump, and input/output keys for direct communication

and input/output keys for direct communication with any port. Its 9-digit octal readout provides far more information than conventional computers — memory, registers and I/O port displays are updated even while programs are running for direct monitoring of program activity.

With the addition of more memory peripherals and interfaces, the H8 can become even more powerful and versatile, allowing you to write highly sophisticated and practical programs. And because the H8 is based on the world-famous 8080A CPU, the amount of existing software (programs) from both Heath and other sources makes it one of the most immediately practical computers you can own.



The H8 is complete with superior Heathkit documentation to get you up and running fast and easy.

See the following pages for complete descriptions of H8 peripherals and accessories, and our exciting new Floppy Disk System.

The H8's optional software is supplied in 1200 baud audio cassette form to get you up and running fast. Benton Harbor BASIC, HASL-8 2-pass absolute assembler, TED-8 line-oriented text editor, and BUG-8 terminal console debug program let you begin communicating with the H8 right away. See next page for a rundown of this powerful software.

Other features of the H8 include: exclusive Heath-designed 50-pin fully buffered bus; mother board with positions for up to 9 plug-in circuit boards that accept the CPU, front panel memory, I/O and other accessory cards; built-in convection cooled power supply; built-in speaker for audible feedback and special effects; front panel status lights and more. The CPU board is fully wired and tested for easy system setup and kit assembly. It features the 8080A chip, clock, systems controller, ROM monitor and full bus buffering. Seven vectored interrupts are available for quick response to I/O requests.


The H8 is housed in a heavy-duty metal cabinet with modern, high-impact structural foam side panels. $16\frac{1}{4}$ " W x $6\frac{1}{2}$ " H x 17" D. Switch- selected 120/ 240 VAC, 50/60 Hz. Requires at least one H8-1 memory board to operate.

Software is available in audio cassette form and is also available on diskettes and paper tape.



Order the H8, software and accessories from page 68.

FOR FASTEST SERVICE — USE THE HEATHKIT HOTLINE! (616) 982-3411 day or night



Here's the "inside" story on the H8 Computer—just look at these unique features!

The unique Heath-designed 50-pin bus is implemented on a heavy-duty printed circuit board with copper-foil bus lines. The 9-position mother board is complete with all connectors. The bus lines are fully buffered to eliminate noise and crosstalk, and "giltch-free" to prevent timing problems.

Modular circuit boards slide into the H8 mainframe for easy memory and 1/0 expansion and easy access for servicing. The boards are in a semi-vertical position with unconfined heat sinks to enhance convection cooling and improve heat dissipation.

Heavy-duty power supply, rugged steel chassis and securely mounted and braced circuit boards make the H8 a truly reliable and long-life machine.



040 100 07b

Memory Display



Register Display



1/0 Port Display

The H8 Computer "tells" you about operations

The H8's "intelligent" front panel provides the most informative display of any personal computer we've seen. All displays are continuously updated even while your program is executing, giving you instant access to registers and memory for direct monitoring of program activity. The memory display shows memory location and contents using 6 digits for address and 3 digits for data. The register display shows CPU-register contents using 6 digits for data and 2 digits for register identification. The I/O port display shows I/O port data and location using 3 digits for data and 3 digits for port address.

One of the most useful front panels available anywhere!

The unique front panel keyboard makes the H8 one of the most powerful and sophisticated low-cost general-purpose computers available. It provides direct access to registers and memory even while programs are running: one-button load and dump for fast, easy system startup; a single instruction key for "stepping" through programs for easy debugging, program evaluation and learning; and input/output keys for communicating directly with any port.

This Optional Software for the H8 makes it "ready" for your programming!

The software for the H8 computer has a number of features that make it easier to use and more practical than other systems. Automatic "command completion" simplifies typing; dynamic syntax checking instantly alerts you to errors and a special user configuration lets you personalize your system. H8 software is memory efficient to give you more computing power for your memory dollar, has modular design for easy expansion, and is thoroughly documented for easy programming and maximum effectiveness.

The System Software for the H8 includes: BENTON HARBOR BASIC. This conversational programming language uses simple English statements and familiar algebraic equations to perform operations and solve problems. It is compact enough to run in the Heathkit H8 with limited memory, yet powerful enough to satisfy most problem-solving requirements. Requires a minimum of 8K memory. Extended Benton Harbor BASIC is also available, order from page 68.

ASSEMBLY LANGUAGE (HASL-8). This two-pass absolute assembler lets you create source programs using letters, numbers and symbols to generate efficient ma-

chine language code. It assembles the source program into a listing and an object program in binary format executable by the H8. A minimum of 8K memory is required.

TEXT EDITOR (TED-8). Converts the H8 computer and terminal into a powerful typewriter for generating text and editing. It prepares the source code for H8 assembly language and can be used to prepare reports, write letters and edit manuscripts. Requires a minimum of 8K memory.

CONSOLE DEBUGGER (BUG-8). This enhanced and extended version of the front panel monitor allows entry and debugging of user machine language programs via an external terminal. It features single or multiple stepping through programs, breakpointing, load and dump from tape storage. It requires a minimum of 4K memory plus user program.

The software is supplied in 1200 baud audio cassette form.

H8 Accessories, Software and Manual Set

Order your H8 Computer and Accessories from the listings below. See previous pages for a complete description of the H8. Kit H8, Shpg. wt. 30 lbs. 379.00 Special Combo Offers, SAVE \$20.00. Kit H8 plus H8-18 Audio Cassette Software.

Wired H8 plus H8-18 Audio Cassette Software.

NEW! WH8-16 16K Wired Memory Board for H8. Lets you expand the H8 to the full capacity of the 8080A CPU (65K), WH8-16, Fully assembled & tested, 2 lbs. 395.00

H8-1 8K Memory Board. 8Kx8 memory card supplied with 4K memory, plugs directly into H8 bus. Features maximum storage capacity of 8192 8-bit words. Uses modern 4Kx1 static memory IC chips for easy assembly and service. Access time, less than 450 nS. With on-board regulators,

heat sinks and full buffering. Expandable to 8K memory with H8-3 chip set below.

H8-3 Chip Set. Kit of eight 4K static memory IC's. Expands H8-1 to full 8K storage. With sockets.

NEW! WH8-8 Assembled and Tested 8K Memory

H8-2 Parallel Interface. Connects H8 to any parallel device such as a paper tape reader/punch. Has three independent parallel ports, each with 8 bits input and 8 bits output and universal handshaking capability. Compatible with all Heath software.

NEW! WH8-4, Assembled and Tested Serial Interface Board. Provides additional serial I/O capability for the H8. Connect other serial devices such as the WH14 line printer (page 74), 2 lbs,250.00

H8-5 Serial I/O and Cassette Interface. Connects the H8 to serial devices such as the H9 video terminal

(page 74) or the H36 DEC Writer II (page 75). Features jumper selectable data rate from 110 to 9600 baud, plus common input/output interfaces including 20 mA current loop and EIA RS-232C compatible levels. The cassette recorder interface permits use with the Heathkit ECP-3801, page 75. Uses the popular Byte/ Manchester recording format but runs at 1200 baud. Has control lines for remote start and stop of two cassette units to allow separate record and playback capability. LED test circuit for easy setup servicing.

NOTE: Proper operation of the H8-5 is assured only if you use the Heath ECP-3801 cassette player/recorder and Heath-recommended recording tape (ECP-3802, page 73). Heath is not responsible for improper operation associated with other cassette units.

NEW! H8-7 Breadboard Card. Lets you custom design your own circuits for additional interfacing, creating your own memory boards, etc. Make the H8 even



Extended Benton Harbor BASIC. An enhanced version of BASIC with strings and files. Minimum of 12K memory is required to run this BASIC, 16K is preferred if full use is to be made of its capabilities. Supports WH-14 line printer. Available after Dec. 15,

HC8-14, 1200 baud audio cassette, 11 lbs. 20.00 HM-800 Manual Set. Here's your chance to LOOK before you buy, and with no risk! Includes complete assembly and operations manuals for the H8, H8-1. H8-2, H8-3, H8-5, H9 and H10. The complete H8 software documentation is also included! All in a handsome 3-ring binder. You can deduct the price of the manual set when you buy your H8.

NOTE: Individual product manuals are included with each kit

Applications Software for the H8

810RHYTHM. This popular applications program computes standard biorhythm information and plots sinusoidal curves of your physical, emotional, and intellectual characteristics over a given time period. The biorhythm program will show you your ups and downs and will tell you your good and bad days. It will help you plan your activities. While this program is not a game, it is an entertaining activity that you and your friends and family will enjoy. The program runs under extended BASIC and

SPACE WAR. This is perhaps the most popular computer game available. It allows you to guide, control and command the Starship Enterprise in its travels through the galaxy, fighting Klingons and solving a variety of problems. A truly challenging sophisticated and entertaining computer game. Requires 24K RAM.

NOTE: Above applications software is in 1200 baud audio cassette form.

How to Configure your H8 System to fill your needs now...and in the future!



Because of the great flexibility of the H8 and its ease of expansion, there are many ways to configure it. You can start with the H8 and a single memory card (H8-1). This will give you the minimum workable system and can be an ideal computer trainer. Or you can purchase the H8 with full expansion capability (the WH8-16 or four 8K cards, H8-1 with H-3 chip sets), and a variety of 1/O interfaces. For data and program storage you can select our floppy disk system (next page); cassette recorder/player (page 75) or our paper tape reader/punch (page 73). Terminals available include our H9 video terminal (page 74) and the H36 DEC Writer II (page 75).

Buy a complete computer system and SAVE!

You can choose a complete computer system consisting of the H8 computer. one major peripheral, plus memory and accessories, and deduct 5% from the purchase price (excluding shipping and handling charges).

The WH17 Floppy Disk System Makes Your H8 a Real "Pro"!





Rugged and Reliable Fully Assembled WANGCO model 82 Disk Orive Unit offers Totally Reliable and Dependable Mechanical and Electrical Operation for Years of Trouble-Free Service.



The WH17 INCLUDES the Interface/Oisk Controller Circuit Board — An Extra Cost Option with Most Other Units.

NOTE: The H8 Computer Requires at Least 16K of RAM to Use the WH17 Floppy Disk and Its Operating System. The WH17 Floppy Oisk System is the peripheral that will make your H8 a true professional system! You'll be able to, load programs in seconds instead of minutes, update files and data virtually instantly, and have storage and program access that's far faster and more efficient than paper tape or cassette storage!

The new WH17 floppy disk system is the one you've been waiting for. It makes the H8 a thoroughly sophisticated, completely versatile computer that gives you the storage and programming capacity you NEED for virtually any application! With this floppy disk system, you can load programs instantly so you're up and running fast; you can store literally hundreds of programs on a single disk so you have lots of storage space and immediate access to all your programs; and you can update files instantly and efficiently to save time. Floppy disk storage is far more versatile and reliable than paper tape or cassette storage systems; it truly makes the H8 a "total versatility" computer system.

Designed exclusively for use with the H8, the WH17 has been "systems" engineered to deliver a fully assembled package including: a disk drive, and interface disk/controller circuit board, and built in power supply. The WH17 is one of the few disk drive systems on the market to INCLUDE the interface/disk controller circuit board at no extra charge! The controller circuit board plugs directly into the H8's mainframe and with the addition of the optional second drive you'll have optimum dual-drive versatility.

The storage media for the WH17 is the standard, hard-sectored 40-track diskette. Measuring just 5.25" in diameter, each disk offers access to better than 102K bytes of available program and data storage area.

The drive system used in the WH17 is the famous WANGCO Model 82, a performance-proven drive providing accurate high-speed data access. Specifications of this drive include a conservative 30 mS maximum track-step time and typical random sector access times of less than 250 mS. These figures are considerably better than most equivalent competitive drives.

The WANGCO 82 drive system is supplied fully assembled and tested. It's backed by extremely reliable mechanical and electrical operation. The complete floppy disk drive unit is also fully assembled and tested. With single blank diskette.

DUAL-DRIVE COMBO OFFER — SAVE \$95.00! WH17 Floppy Disk, H17-1 Second Drive, and H8-17 Operating System. If purchased separately, \$1070.00.

SINGLE-ORIVE COMBO OFFER — SAVE \$80.00! WH17 Floppy Disk plus H8-17 Operating System. If purchased separately, \$775.00.

WH17 SPECIFICATIONS: Storage Media: 5.25" hard-sectored 40-track diskette. Drive Type: WANGCO Model 82. Track Seek Time: 30 ms maximum. Random Sector Access Time: Less than 250 milliseconds. Power Requirement: 120/240 VAC, 50/60 Hz. 75 watts. Dimensions: 13.5" W x 6.25" H x 13.5" D.



The unique diagnostic supplied with the WH17 includes: a drive speed test to check floppy rpm; a general test to verify total system operation including R/W; a media test to examine disk for defects; and a seek time test to vary the seek time to determine the most reliable speed and efficient operation.

Complete Operating Instructions Are Included in a Handsome and Rugged Three-Ring Binder

> Expanded, Hard-Sectored 40-Track Diskette Contains All Software Programs

Here's the complete Operating Systems Software for the WH17 Floppy Disk System

The Operating Systems Software for the WH17 Floppy Disk System includes a diskette containing the standard H8 software plus a unique diagnostic for optimum system setup and evaluation. This software includes extended Benton Harbor BASIC with strings and files; a 2-pass absolute assembler that generates efficient machine language codes; a text editor to prepare source code for BASIC and other languages; a console debugger for easy debugging of user machine language programs via an external terminal; and a full set of disk utility programs for convenient file manipulation. Special features of this operating software include Dynamic File Allocation which automatically keeps free space available to permit unlimited file size and prevent squeezing of disks. It also prevents estimating or predeclaring file size before writing to provide more efficient use of file space. Special facilities support running and backup of single-drive configurations to permit copying and transferring between disks even with a single-drive system. Device independence permits direct communication between any program and any device for added flexibility. A file utility program allows two kinds of wild cards for fast, easy bulk manipulation of files. The software is supplied on a standard diskette. With comprehensive operations and instruction manual.



New Heathkit/DEC H11A 16-Bit Computer

\$109500

The new H11A uses the new LSI-11/2 family of microcomputer products to bring you a 16-bit machine of almost incredible power and versatility. New "half-size" CPU board gives you more space for memory and 1/0 to increase power and performance!

The New Heath/DEC H11A combines the advanced, performance proven hardware and software of the state-of-the-art LSI-11/2 with Heath's expertise in kit design and documentation to bring you a personal computer of almost incredible power and versatility.

What is The H11A?

The H11A is Heath's top-of-the-line computer.

It is designed for the serious computer hobbyist. It is the world's most powerful hobby computer. It offers the advance hobbyist the power and potential to implement more sophisticated applications. Most hobbyists discover that their problem solving and programming capabilities grow quickly as they learn more about the computer. Before long, many advanced hobbyists simply run out of computing

power. Their small low cost system may be inadequate to produce the performance required by some advance applications. The H11A is the computer that meets the demand for superior performance in hobby applications. When you buy the H11A you buy virtually unlimited potential.

The H11A is also useful in education, industry and small business. Its computing power and expansion capability make it ideal for such applications. The H11A is for those who want commercial performance at hobby prices.

The Heathkit H11A is virtually identical to DEC's famous PDP-11/03



The H11A is complete with superior Heathkit documentation.

microcomputer. It features the advanced new "half-size" LSI-11/2 (KD11-HA) microcomputer. The performance of the H11A is identical to DEC's PDP-11/03 but at a fraction of the cost. This new half-size configuration allows you to put more computing power and versatility into the H11A cabinet by providing an extra plug-in slot for additional memory or I/O interface. See next page for a

complete description of the KD11-HA board.

The 16 Bit vs. 8 Bit Issue

To the first time computer buyer and to many advanced users, the question of the value of a 16 bit computer over an 8 bit computer frequently arises. Should you purchase an H11A or an H8? Your choice of a 16 bit or 8 bit computer depends upon your needs. If you are a beginner with simple applications, the H8 is your best choice. If you are an advanced hobbyist or professional with demanding applications, the H11A is clearly your best choice. The H11A has adequate computer power not only for simple applications but for the more complex and sophisticated jobs that you will be tackling later. It is also the best choice for commercial and industrial applications. In buying the H11A, you are purchasing ultimate immediate performance and future potential.

The H11A Mainframe


A basic H11A computer is supplied with an attractively styled cabinet, a heavy duty power supply, a backplane incorporating DEC's state-of-the-art LSI-11/2 bus and the powerful new KD11-HA CPU board fully assembled and tested. This board contains the LSI-11/2 computer. To this mainframe you will need to add the various memory and I/O accessories that will configure the H11A to your particular specifications. The H11A backplane with the KD11-HA board in place contains 7 additional plug-in slots for memory and I/O cards. Complete systems software is optionally available in paper tape and floppy disk form. Rugged metal cabinet with high-impact plastic sides measures 19" W x 6½" H x 17" D. For 110/220 VAC, 50/60 Hz.

Order software, memory expansion modules and interface accessories from page 72.

See page 72 for Software License Agreement

NOTE: H11 and H11A owners are eligible for membership in the Digital Equipment Computer User's Society (DECUS). This organization provides useful symposia, newsletters, program library and other useful information to help you get the most from your LSI-11 computer.

Here's the "Inside Story" on the H11A!



Card cage with backplane accommodates up to eleven accessory cards in addition to LSI-11/2. The card cage swings up for easy access and service even while the H11A is operating. Accessory boards slide directly into card guides with all connectors supplied.

Rugged steel chassis and extra-thick backplane with heavy, solid connectors for added strength and years of superior performance.

Built-in quiet-running fan provides efficient cooling and prevents heat buildup.

Compact, efficient switching power supply uses less power to operate and generates less heat than conventional supplies. Overvoltage and overcurrent/short circuit protection, along with automatic power-up and power-down sequencing, provide high reliability and long life operation.

16K Memory Board 32K Memory Board Microcomputer Board



Fully Assembled and Tested KD11-HA Circuit Board

The "heart" of the new H11A is the 16-bit microcomputer module, the KD11-HA. It's only half the size of the LSI-11 (KD-11F), but gives you better features and performance, and provides even more flexibility when you configure your system. There is no on-board memory so you can match your RAM/ROM requirements to your particular needs. And full compatibility with the LSI-11 family means you can "mix or match" by combining components from both LSI-11 and LSI-11/2 families.

Features of the KD11-HA include: PDP-11/34 instruction set, raw computer speed of 380 nS microcycle time, resident firmware debugging (ODT) and ASCII console routines, integer amd floating point arithmetic instructions, and single and double operand instructions. The LSI-11/2 gives you the power and flexibility you need for virtually ANY system configuration you want!

Optional H11A Paper Tape Software includes:

ED-11. Assists you in the creation and modification of ASCII source tapes, also used to write assembly language programs and for general text editing or word processing functions.

PAL-11S. Relocatable assembler converts ASCII source tapes into relocatable binary modules. This lets you create programs in small, modular segments for easier coding and debugging.

LINK-11S. Link editor which links the modules created by the PAL-11S into a load module ready for execution on the H11A. The module is loaded into the H11A via the Absolute Loader.

Absolute Loader. Loads tapes into the H11A memory for execution.

ODT-11X. Lets you debug the programs which you have created. Permits modifying and controlling program execution "on the fly".

10X. I/O executive program permits I/O programming without developing devicedriving programs. Links to your programs using the LINK-11S. For use with high speed paper tape reader/punch and line printer.

DUMP-AB and DUMP-R. Lets you dump binary contents of memory to the paper tape punch.

BASIC. DEC's powerful version of standard Dartmouth BASIC interpreter uses English-type statements and mathematical symbols to perform operations. Immediately translates, stores and executes the program. Includes string capability.

FOCAL™. DEC's own interpretive computer language which combines simplicity with computing power. Ideal for most scientific, engineering and math applications. FOCAL™ programs can be written and executed easily. Both 4K and 8K versions are included.

H11-18, Shpg. wt. 14 lbs.30.00

H11A Accessories, Software and Manual Set

Order your H11A from page 70, order the accessories and interfaces you need for a custom-designed computer system below.

H11-1 4K Memory Expansion Module. Plugs into H11A or H11 backplane, adds 4K x 16-bit word capacity to memory. Uses high-reliability 1K x 4 static MOS RAM chips. Access time is less than 500 nS. Has decode circuitry for operation on 4K address boundaries. Handle for easy removal and insertion.

H11-2 Parallel Interface. General-purpose parallel interface featuring 16 diodeclamped latched data input lines, 16 latched output lines, 16-bit word or 8-bit byte data transfers. Has LSI-11 bus interface and control logic for interrupt processing and vectored addressing; control status registers compatible with PDP-11 software routines. Four control lines for output data ready, output data accepted, input data ready and input data accepted logic operations. Maximum data transfer rate, 90K words per second under program control. Maximum drive capability, 25-ft. cable.

HEATH/DEC Software License Agreement

This form MUST accompany your H11A computer order or your HT-11 Addon order.

CUSTOMER SUBLICENSE GRANT

HEATH COMPANY (hereinafter referred to as Heath) pursuant to a license agreement with Digital Equipment Corporation (hereinafter referred to as Digital) does hereby grant to CUSTOMER a non-transferable and non-exclusive sublicense to use the following binary software programs (herein singularly and/or collectively referred to as SOFTWARE) under the terms and conditions stated in this sublicense grant:

☐ PTSP-11 Paper Tape System

☐ FOCAL/PTS Language Processor

☐ BASIC/PTS Language Processor

* HT-11 Operating System with BASIC

* 🖂 HT-11-1 FORTRAN

Check those applicable to this order only. A separate customer sublicense grant form must be executed for any unlicensed software products purchased at a later date.

*H11A or H11 HEATH CPU SERIAL NUMBER REQUIRED PRIOR TO SHIPMENT OF THESE SOFTWARE PRODUCTS. HT-11 SOFTWARE WILL NOT BE SHIPPED UNLESS HEATH CPU SERIAL NUMBER IS PROVIDED. WHEN HT-11 IS ORDERED WITH AN H11A OR H11 COMPUTER, HEATH WILL ENTER THE CPU SERIAL NUMBER ON THE SIGNED SUBLICENSE GRANT FORM SUBMITTED WITH YOUR ORDER.

HEATH CPU SERIAL NUMBER: H-

72

Software is furnished to CUSTOMER for use on a single Heath CPU only and may be modified, or copied (with the inclusion of DIGITAL's copyright notice) only for use on such CPU. The CUSTOMER shall not provide or otherwise make available the Software or any portion thereof in any form to any third party without the prior approval of DIGITAL. Title to the ownership of the Software shall at all times remain with DIGITAL.

DIGITAL AND HEATH JOINTLY AND SEVERALLY DISCLAIM ALL IMPLIED WARRANTIES WITH REGARD TO THE SOFTWARE LICENSED HEREUNDER, INCLUDING ALL WARRANTIES OF MERCHANTABILITY AND FITNESS; and any stated express warranties are in lieu of all obligations or liability on the part of either DIGITAL or HEATH for damages, including but not limited to special, indirect or consequential damages arising out of or in connection with the use or performance of the Software licensed hereunder. This Sublicense Grant, the licenses granted hereunder and the Software may not be assigned by the CUSTOMER without prior written consent from DIGITAL. No right to reprint or copy the Software, in whole or in part, is granted hereby except as otherwise provided herein.

HEATH COMPANY (Like on)

The H11-2 is required for interfacing Reader/Punch.	the I	H11A or	H11 to	the	H10 Paper	Tape
---	-------	---------	--------	-----	-----------	------

 Kit H11-2, Shpg. wt. 2 lbs.
 95.00

 WH11-2, Assembled version of above, 1 lb.
 150.00

H11-5 Serial Interface: Universal asynchronous receiver/transmitter serial interface module for use between LSI-11 bus and serial devices such as the Heathkit H9 video terminal (page 74) or H36 DEC Writer II (page 75). Has optically isolated 20 mA current loop and EIA interfaces; selectable baud rates of 50 to 9600. With all mating connectors.

 Kit H11-5, Shpg. wt. 2 lbs.
 105.00

 WH-11-5, Assembled version of above, 1 lb.
 150.00

NEW! WH11-16 16K DEC Memory Module. Provides 16K dynamic MOS random access memory on a 5x8½" board. Has on-board refresh, 570 nS cycle time and 250 nS access time. Fully assembled and tested. DEC (MSV11-DC). Max. memory capacity of H11A is 30K.

NEW! WH11-32. Identical to 16K DEC memory above, but with 16 additional IC's containing an additional 16K of memory. Fully assembled and tested. DEC (MSV11-DD). Max. memory capacity of H11A is 30K.

H11-6 Extended Arithmetic Chip: Adds powerful arithmetic instructions to the LSI-11, including fixed point multiply, divide and extended shifts plus full floating point add, subtract, multiply and divide. Helps minimize arithmetic subroutines, speeds up program execution and development. Saves memory space too. 40-pin dual-inline package IC plugs into socket on H11A or H11 board.

Manual Set for H11A Computer: Includes complete assembly and operation manuals for the H11A Digital Computer, H11-1 4K memory board, H11-2 parallel interface, H11-5 serial interface, H9 CRT terminal, and H10 paper tape reader/punch. Also includes complete software documentation — monitor, editor, assembler, linker, BASIC, FOCAL and related software. In handsome 3-ring binder.

NOTE: The price of the manual set can be deducted when you order an H11A. Manuals are included with each kit.




Configure your H11A System to fit your needs

To use H11A, additional memory and I/O interfaces must be added. The minimum configuration consists of 4K memory and the H11-5 serial interface to an external video or hard copy terminal. The H11-2 parallel interface is required to connect the H11A to the H10 paper tape reader/punch. These two inteface cards occupy two of the available 6 slots in the backplane. This leaves four additional slots for memory expansion. With the new modules available, you can easily expand to the full 32K word capability of the H11A. With 4K of memory you can write simple programs in machine language. The FOCAL interpreter also runs in 4K. To run the other computer software, including BASIC, assembler, editor and others, at least 8K of memory is required. 12K to 16K of memory is recommended depending upon your applications.

H11A System Discount Available

You can choose a complete computer system consisting of the H11A computer, one major peripheral, plus memory and accessories, and deduct 5% from the total price!

New WH27 Dual-Drive Floppy Disk System for H11 and H11A




Complete Operating Systems Software for the WH27

The HT-11 Operating System is a single-user, single-task system for interactive program development and on-line applications for the H11 or H11A computers. H7-11 programs include: Text Editor, Linker, Librarian, Peripheral Interchange, On-Line Debugging; and BASIC with variable length strings, "virtual" memory arrays, chaining and overlay capabilities, and a "desk calculator" mode for single calculations or debugging. Useful utilities provide macro expansion, assembly language processing and cross-reference listings. There is also a DUMP program that prints the contents of files, a program that compares files and prints their differences and a program that gives you the capability to install permanent modifications to existing programs.

Other features of HT-11 include: easy operation with NO system generation procedure; contiguous file structure for easy manipulations; device-independent 1/O programming; Real-time interrupt capabilities to handle synchronous, asynchronous and event-driven I/O; low-overhead monitor with memory swapping functions for most efficient use of memory space. A super powerful and sophisticated system easily worth 8 to 10 times its price.

*HT-11-1, FORTRAN for HT-11 System, Complete ANSI standard 1966

*NOTE: The HT-11 Disk Operating System and HT-11-1 FORTRAN are available only to H11 or H11A owners. These software products are compatible only with the H27 or WH27 Floppy Disk Systems. To obtain this software, the Heath/DEC Software License Agreement must be signed and you must include the Serial Number of your H11 or H11A in the blank provided.



\$249500 - ZOU WICTOPROCESSOR-based Controller Full Compatibility with DEC RX01® (PDP-11 /03)
Head Sten Time of 6 mc

Dual-drive total capacity of 512K bytes

The WH27 fully assembled floppy disk system is the one H11 owners have been waiting for — it brings enormous power and versatility to the H11 (or H11A) computer system — at a price that's a lot less than comparable floppy disk systems on the market. Here's what you get:

Full compatibility with DEC® RXV11® (PDP-11/03 hardware and software) to give you the capability of using the hundreds of applications programs written by users of the DEC PDP-11/03, the world's most popular microcomputer. This performance-proven hardware and broad software base provides virtually unlimited versatility and outstanding computing power. Dual-drive versatility with a total of 512K bytes of program and data storage space gives you enough room for most all general-purpose application needs. And the Z80 micro-controller in the WH27 gets average access time down to 6 mS. You'll have virtually immediate access to all your files and programs.

The WH27, while maintaining full compatibility with the RX01 system, also gives you some unique features you won't find on other RX01 systems:

- 1. A built-in self-test diagnostic on power-up that protects existing programs on your disks.
- 2. A mechanical interlock that prevents accidental media damage. (If floppy is not seated properly, the door will not close and the WH27 will not operate.)
- 3. A write-protect function that protects important files and programs from being written over inadvertently.
- 4. A reformatting procedure that gives you the capability of writing in IBM 3740 standard format.

The WH27 includes a single board interlace/bootstrap that uses just one backplane slot. This leaves you with more space for memory and 1/0 devices.

The precision dual-drive system (Memorex drives) is housed in a rugged metal cabinet to provide years of reliable performance. Overall dimensions: 8" H x 18" W x 20" D. For 100-135 or 200-270 V, 60 Hz AC.

The Operating System Software for the WH27 (HT-11) described at left requires at least 12K words of memory with 16K recommended to use its full capabilities. WH27 Dual-Drive Floopy Disk, Fully assembled and tested.

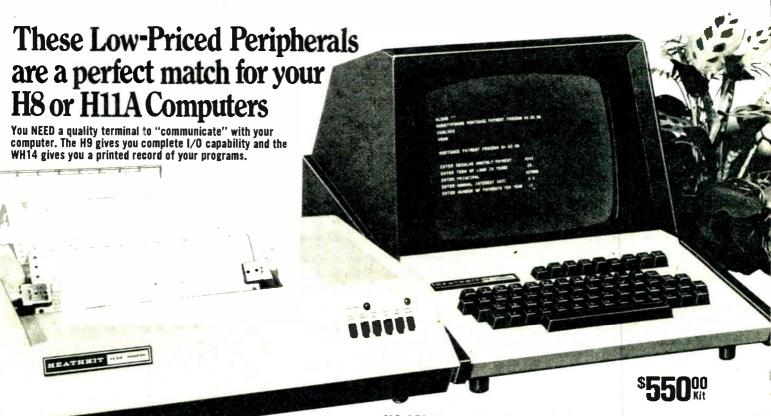
SPECIAL COMBO OFFER FOR H11A and H11 Computer Owners! SAVE \$150.00!

WH27 and HT-11 Together. (If purchased separately, \$2745.00.) HT-11 Operating System sold only to H11A or H11 Computer Owners. Signed customer Sublicense Grant and Heath CPU number required prior to shipment.

H10 Paper Tape/Reader Punch for H11A/H11 Computers

The H10 paper-tape reader/punch is a general-purpose mass storage peripheral using reliable low-cost paper tape. It's fully compatible and styled to match the H8 and H11 computers, and it works reliably with any other computer through a parallel interface. The reader reads tape up to a maximum rate of 50 characters per second. A full sensitivity adjustment on each channel permits any color, thickness, quality (oiled or unoiled) paper tape to be used. Sensitive Darlington photo transistors and an incandescent lamp reader head provide reliable reading. The punch operates up to maximum speed of 10 characters per second. Ratchet/ solenoid drive and solenoid control of punches provide high-accuracy and consistent punching. Controls include power on-off, read and punch start. A feed control feeds blank tape through the punch for leader tape, a copy control provides fast, easy tape duplication. Interfacing is provided by separate 8-bit parallel input and output buses with standard ITL logic levels and handshaking lines for both reader and punch. A rear panel 24-pin interface connector and mating cable are supplied. Accessories include holder for roll paper tape, chad collector tray and collector box for fan-fold tape, 8" roll (900 ft.) blank paper tape. Cabinet with metal top and rugged steel chassis. 12%" H x 93%" W x 195%" D. For 110-130 VAC, 60 Hz or 220-240 VAC, 50 Hz.

Three Boxes Fan-Fold Tape. Approx. 1000 ft. each.



WH14 Line Printer gives you "hard copy" output of your programs as you execute them

One of the lowest-cost line printers available — designed for use with the H8 and H11A computers — can also be used with most any other computer through a standard serial interface

The H14 is a versatile, low-cost microprocessor-controlled line printer designed to give you a "hard-copy" permanent record printout of your computer programming. These copies provide added convenience in reading, editing, debugging and modifying your programs. The WH14 eliminates "losing" and recalling program lines (after they have scrolled off a CRT screen) when working with a CRT terminal. It also provides handy printed copies of address lines, lists, or other programming data you need for your hobby or business applications.

The WH14 prints the standard 96-character ASCII set (upper AND lower case) on a 5x7 dot matrix print head. The impact printer uses readily available 0.5" wide nylon inked ribbon on 2" diameter spools. Maximum instantaneous print speed is 135 characters per second with a selectable line length of 80, 96 or 132 characters. Line spacing is 6 lines per inch with 8 lines per inch software selectable. Baud rates are selectable from 110-9600. The adjustable width sprocket feed allows the use of edge-punched fan-fold paper forms from 2.5" to 9.5" wide with a maximum thickness of 0.006".

The WH14 connects to the H8 or H11 computer by the use of a standard (RS-232C) serial interface or 20 mA current loop. Handshaking is provided by reverse data channel or busy control signal. A 25-pin male EIA connector is provided for easy and convenient hookup. A convenient paper rack to keep printer output handy and organized is included at no extra cost.

The H14 is designed for years of reliable trouble-free service. It is supplied fully assembled and factory tested. $18\frac{1}{3}$ " W x $4\frac{1}{3}$ " H x $14\frac{1}{3}$ " D. For 100-135, 200-270 VAC, 50-60 Hz. Available after Dec. 22, 1978. Requires H8-17, H8-18 or HC8-14 software for H8; HT-11 or H11-18 software for H11 or H11A.

H9 CRT Video Terminal and Keyboard gives you full I/O capability for your H8 or H11

One of the lowest-cost ASCII terminals available anywhere — features a bright 12" CRT display with twelve 80-character lines, 67-key keyboard, all standard serial interfaces, plus a fully wired and tested control board and a wiring harness for simplified assembly.

The H9 video terminal is a general-purpose peripheral designed for use with the Heathkit H8 or H11 computers, or any digital computer. It provides keyboard input and a CRT for the convenient entry and display of computer programs and data. It can be used with any computer in dedicated stand-alone applications or in time-sharing systems.

Character format is standard upper case 5x7 dot matrix. The long form display is twelve 80-character lines. The short form display is forty-eight 20-character lines in four 12-line columns. An automatic line carry over feature executes line feed and return when line exceeds character count on both long and short-form displays. A built-in speaker provides audible end-of-line warning.

Auto-Scrolling is featured in both long and short-form. In the long form, as the line enters at bottom, the top line scrolls off-screen; in the short form, as the column enters from the right, the left column scrolls off-screen. Auto-scrolling can be defeated with a front panel switch. The cursor mark indicates the next character to be typed for accurate positioning. Cursor controls include up, down, left, right and home. Serial data baud rates are selectable from 110-9600. Baud rate clock output and reader control are available on the rear panel connector.

The erase mode permits automatic full page erase or erase to end of line starting at cursor position. A transmit page function allows a full page to be formatted, edited and modified, then transmitted as a block of continuous data.

The plot mode permits graphs, curves and simple figures to be displayed. Plotting can be accomplished via the front panel keyboard or from external inputs.

The H9 serial interface provides EIA RS-232C levels, a 20 mA current loop and standard TTL levels. Parallel interfacing includes standard TTL levels, 8 bits input and 8 bits output and 4 handshaking lines for connection to H10.

The PC control board is fully assembled and tested for added reliability and simplified kit assembly. A wiring harness complete with connectors helps reduce time-consuming point-to-point wiring. Ultra-compact size, only $12\frac{1}{2}$ " H x $15\frac{1}{2}$ " W x $20\frac{1}{4}$ " D. For 110 VAC, 60 Hz or 230 VAC, 50 Hz.

The World-Famous LA36 **DEC Writer II Provides "Hard Copy"** Printout for Your H8 or H11



Has 7x7 dot matrix print head for crisp, clear character formation; switch selectable 10, 15 and 30 cps printing speeds; variable width forms handling from 3" to 14%" wide; adjustable left and right hand tractors half or full duplex operation; ANSI-standard multikey rollover and a typewriter-like keyboard. It prints 10 characters per inch horizontal spacing and 6 lines per inch vertical spacing. The integral 20 mA current loop interface makes the LA36 compatible with both the H8 and H11 computers, as well as most others. With connecting cable and integral stand. Overall size, 27½" W x 33½" H x 24" D. The M36 (LA36 DEC WRITER II) is shipped Motor Freight, prepald to your nearest terminal within the Continental U.S. include your phone number on order for notification of arrival. Arrangements for home delivery may be made at no extra charge in most cases. NO C.O.D. ORDERS.

H36-1 Fan-fold Paper for H36. Standard 1474" x 11" white and green, single-part, lined paper. 3450 sheets per carton. H-38-1, Shpg. wt. 47 lbs. 30.00 H36-2 EIA Interface. Provides EIA RS232-C Interface for LA36, 9-ft. cable with 25-pin data-set type connector is also supplied. (DEC designation, LAXX-KG). M36-2, Shpg. wt. 1 lb.65.00 H36-3 Acoustic Coupler. Provides housup to phone lines for time-sharing. Mounts in LA-36 with hardware provided.

Kit H36-3, Shpg. wt. 10 lbs	 250.00
H36-4, Ribbon Accessory, Shpg. wt. 7 lbs	 15.00



Cassette Recorder/Player Peripheral

Required for use with H8 computer and H8-5 interface. Heath does not assume responsibility for improper software operation resulting from the use of

ECP-3801, Assembled. 4 lbs. 60.00 ECP-3802, 30-Min. Cassettes. Pkg. of 3. 1 lb. . . . 6.00

Here's Heath Complete Reference Library of Latest Publications

nere 2 neath combiere vererenc	e Library of Latest Publications
COMPUTERS AND MICROPROCESSORS	TEST EQUIPMENT
Microcomputer Dictionary and Guide (Matrix). Definitions on computers and related topics. EDP-21817.95	Handbook of Practical Electronic Teests and Measurements. EDP-137
Introduction to Microcomputers Vol. 1. (Osborne).	101 Ways to Use Your VOM/VTVM. EDP-1504.50
EDP-224	Understanding and Using the Oscilloscope. EDP-139, 5.95
Introduction to Microcomputers Vol. II. (Osborne).	101 Ways to Use Your Oscilloscope. EDP-1494.95
How to Buy and Use Minicomputers (Sams) EDP-227 .9.95	How to use Vactorscope/Oscilloscopes and Sweep-Marker Generators. EDP-142
TV Typewriter Cookbook (Sams). Good text explaining 1/0 terminals, interfacing, etc. EDP-2269.95	How to Use Color TV Test Instruments. EDP-1385.95
Bugbook III (E&L). Superior reference source on 8080 in-	SHORTWAVE LISTENING
terfacing and programming. EDP-23115.00	99 Ways to Improve your Shortwave Listening. Antennas, receivers, accessories, troubleshooting, etc. EDP-155, 4.50
8080 Programming for Logic Design (Osborne). EDP-2298.50	Shortwave Listener's Handbook, Covers basic equipment,
8080 Software Gourmet Guide and Cookbook (Scelbi). EDP-228	modifications, receiver characteristics, antennas, sched- ules and reception reports. Lists major shortwave stations by country and frequency. EDP-1964.90
Practical Microcomputer Programming: 8080 (Northern	SECURITY
Technology). EDP-235	Building and Installing Electronic Intrusion Alarms.
6800 Programming for Logic Design (Osborne). EDP-2308.50	EDP-1354.50
6800 Microprocessor Applications Manual (Motorola). EDP-244	The Electronic Invasion. Electronic snooping explained. EDP-203
M6800 Program Reference Manual (Motorola). EDP-245 3.00	ELECTRONIC DEVICES
Minicomputer Systems: Organization and Programming (Prentice-Hall), Emphasis on the PDP-11, EDP-238 17.95	and CIRCUITS The TTL Data Book. Specifications, pin outs, test data,
PDP-11 Programming (Algonquin). EDP-23910.00	applications. EDP-2204.95
The Minicomputer in the Lab. (Wiley). EDP-24619.50	TTL Cookbook. What TTL is, how it works and how to use
Assembly Level Programming (Lexington). EDP-236 .14.95	it. EDP-183
101 BASIC Computer Games (DEC). EDP-2377.50	EDP-184
BASIC Software Library, Vol. I. BASIC applications, book- keeping games, pictures (graphics). EDP-24024.95	for all types of tubes. EDP-1742.95
BASIC Software Library, Vol. 11. Math, engineering, plotting and statistical programs in BASIC. EDP-241 24.95	Transistor Substitution Handbook. Substitutions for 100,000 bipolar transistors. EDP-175
BASIC Software Library, Vol. III. Advanced business applications programs in BASIC. EDP-24239.95	The 555 Timer Applications Source Book with experiments. EDP-249
BASIC Software Library, Vol. IV. Games and business ap-	MODELS/RADIO CONTROL
plications programs in BASIC, EDP-243	Advanced Radio Control. Planes, cars, boats, rockets, etc. EDP-1584.95
BASIC Software Library, Vol. V. Games, graphics, and useful math programs in BASIC. EDP-2519.95	Radio Control Handbook. Covers most control systems. EDP-1596.95
Minicomputers: Structure and Programming (Hayden). EDP-260	AMATEUR RADIO
BASIC Workbook (Hayden), EDP-2615.50	Amateur Radio License Study Guides — make getting any radio license easy. NOVICE, EDP-122
Your Home Computer (Dymax). EDP-2526.00	GENERAL, EDP-1237.95
Home Computers. 210 Questions and Answers. Vol. I. Hardware (Dilithium). EDP-253	ADVANCED, EDP-1245.95
Vol. II. Software (Dillthium). EDP-254	EXTRA, EDP-125
Some Common BASIC Programs (Osborne). EDP-255 8.50	ARRL Amateur's Handbook. Up to date electronics theory and application. Tube data, construction projects, antenna theory, SSB etc. HDP-293
How to Program Microcomputers (Sams). EDP-256 8.95	Radio Handbook, Comprehensive radio theory and practice
8080A/8085 Assembly Language Programming (Dsborne). EDP-262	for hams, EDP-11719.50
Step-by-Step Introduction to 8080 Microprocessor Systems	Amateur Tests and Measurements. EDP-1195.50
(Dilithium), EDP-263	US Callbook. Complete listing of Amateurs In all US call areas and territories. More. EDP-12614.95
BASIC Software Library Vol. VI (Sci. Res.) EDP-265 .49.95	DX Callbook. Complete listing of foreign Amateurs, addresses, postal rate charts, call zone maps.
BASIC Software Library Vol. VII (Sci. Res.). EDP-266 39.95	EDP-12713.95
The 8080A Bugbook (Sams). EDP-2679.95	73 Dipole Antennas. EDP-180
BASIC Software Library Vol. VIII (Sci. Res.). EDP-269 19.95 Microprocessor Interfacing Technology (Sybex).	ARRL Antenna Handbook. EDP-182
EDP-270	REFERENCE/GENERAL
(Northern Tech.). EDP-27121.95	How to Build and Use Electronic Devices. Guide to using op-amps and other electronic devices. EDP-202 9.85
8080 Machine Language Programming for Beginners (Dilithium). EDP-272	ABC's of Soldering. EDP-1783.95
BASIC for Everyone (Prentice-Hall), EDP-2738.95	Reference Data for Radio Engineers. EDP-17630.00 Radio Operator's License Question and Answer Manual.
Introduction to Computer Programming with BASIC Lang-	EDP-1937.95
uage. (Prentice-Hall). EDP-274	Metal Detector Handbook. Basics of metal detection, techniques, etc. EDP-222
and the state of t	How to Build Metal/Treasure Locators. EDP-2573.95
TELEVISION	BOOK ORDERING INFORMATION
Home TV-FM Antennas, How to professionally design and	There is a \$10 minimum order for a BOOK ONLY pur-
The Complete Handbook of Video-cassette Recorders.	chase. No minimum on books purchased with kits. Do not calculate postage on book orders, just add 50¢

DRDERING INFORMATION

There is a \$10 minimum order for a BOOK ONLY purchase. No minimum on books purchased with kits. Do not calculate postage on book orders, just add 50¢ for each book to the postage column on the order blank. Do not use zone chart for book orders.

The Complete Handbook of Video-cassette Recorders.



Reliable and Practical Heathkit Auto Accessories

New Universal Small Engine Tune-up Meter

Ideal for garden tractor, lawn mower, motorcycle, snowmobile, outboard motors, small cars, etc. Can be used with all small engines including Briggs and Stratton. Tests volts, ohms, dwell & continuity on 1 to 4 cylinder, 2 & 4 cycle engines. Built-in tach, snap-on pickup. Less batteries. Has large easy-to-read meter, self-contained carrying case for easy portability.

CM-2045 SPECIFICATIONS: Voltmeter: 0-20 V DC. Ohmmeter: 0 to 100 k Ω (10 k Ω center scale). Tachometer: Two ranges: 0-3000 rpm, 0-15000 rpm. Dwell Meter: Four scales: 1 cylinder, 90°-360°; 2 cylinder, 40°-180°; 3 cylinder, 30°-120°; 4 cylinder, 20°-90°. Power: three 1.5 V "C" batteries. Dimensions: 94° H x 93° W x 54° D.

Three-In-One Tune-up Meter

It really pays to keep your car running at its best and the CM-1073 can help you do just that. The CM-1073 combines a distributor cam dwell meter, an electronic tachometer and a direct-current voltmeter in a single, compact unit. Measures dwell angle on most 4-cycle, 3, 4, 6 and 8-cylinder engines. Shows engine RPM on two scales — 0-1500 RPM and 0-4500 RPM. Checks voltage from 0-20 volts. Can be used with both 6 and 12-volt electrical systems with positive or negative ground, and with all new factory-installed solid-state and high-energy ignition systems. It has just two leads to connect to the engine and draws its power from car battery. Complete with leads, instructions and high-impact case. Easy kit assembly too.

CM-1073 SPECIFICATIONS: Dwellmeter: Three dwell scales: 8 cyl., 10-45 degrees; 4 cyl., 20-90 degrees; 6 cyl. & 3 cyl. x 2, 25-60 degrees. Tachometer: Two RPM ranges; Low range — 0-1500 RPM; High range — 0-2500 RPM. Voltmeter: Direct reading scale, 0-20 VOC. Power Requirement: 10 mA approximate average current. Meter: 4½", 1 mA (000 degree movement). Accuracy: ±3% of full scale. Dimensions: 4¼" H x 8½" W x 7¼" D.

Automobile Exhaust Gas Analyzer

Perhaps the best way to make sure your automobile's engine is really running at its maximum potential and emitting as few pollutants as possible. The Cl-1080 monitors your car's exhaust for minimum air pollution and maximum efficiency by measuring thermal conductivity of the exhaust gases. Shows the air-fuel ratio, combustion efficiency and the percentage of carbon monoxide in the exhaust. The Cl-1080 is essential when you're checking a car which must meet specific requirements for exhaust emissions, or when you simply want peak operating efficiency. Comes with all cables and tubing for easy connection. The Cl-1080 is contained in a rugged carrying case with a foldaway handle that lets you carry it anywhere it's needed. The large meter face is easy to read and is accurate to within one air to fuel ratio depending upon the type of fuel used.

CI-1080 SPECIFICATIONS: Meter Scales (3): 11.5-15.0 Air-Fuel Ratio. 70%-90% Combustion Efficiency. 0-8% Carbon Monoxide. Exhaust Type: From 4-cycle gasoline engines. Not for use with catalytic converters. Accuracy: Within 1 Air-Fuel Ratio depending on fuel used. Meter: 44/2'', 100-0-100 μ A. Connectors: Battery cord, 7 feet. Sensor cord, 21 feet. Exhaust flexible tube, 30 inches. Power Requirement: 6-volt or 12-volt car battery, lass than 150 mA. Weight: 4 lbs., 12 oz.

Get quick, sure starts in the coldest weather with these Automatic Battery Chargers



15-Amp Automatic Battery Charger with Quickstart Booster

Quick starts even when your battery is dead!

battery at 15-amp rate, boosts at 50-amp rate for quick start when battery is dead. Use on negative or positive ground. Meter monitors battery to indicate charge rate, current, and full charge. Circuit breaker protection.

GP-1044 SPECIFICATIONS: Charge Rate at 120 VAC (primary): Boost, 50 amperes (max. 1 minute). Normal, 15 amps. Shuts off automatically after battery is fully charged. Output Voltage: Shuts off when voltage at terminal reaches 14.5 V. Power Requirement: 110-130 VAC, 60 Hz. Size: 61/8" H x 111/2" W x 734" D.



10-Amp Automatic Battery Charger

Solid-state, automatic circuitry can't overcharge your car's battery

Keeps your car battery at full charge for easier starts in any weather and better overall performance. Won't operate unless correctly connected, can't over-charge the battery. Protection circuit shuts off unit when batcables to 12-yolf battery.

tery fully charged. Easy to use — just connect the cables to 12-volt battery terminals and plug into AC outlet.

. 39.9

GP-21 SPECIFICATIONS: Charge Rate: 10 amperes maximum at 120 VAC line. Output Voltage: Between 13.2 VDC and 13.6 VDC. Power Requirement: 105-130 VAC, 60 Hz. Dimensions: 5½" H x 9" W x 6¾" D.

Auto Accessories For Your Pleasure and Convenience









Heathkit FM Car Stereo Tuner — the finest sound around!



Offers the kind of performance you'd expect from a home system. Requires power amplifier (below) for operation.

 Kit CR-1000A, Shpg. wt. 7 lbs.
 69.95

 Kit CRA-1000-1, Power Amp (fits back of tuner) 3 lbs.
 29.95

 CRA-1000-2, 4½" Boor Speakers (not shown).
 7 lbs.
 (pair) 14.95

 Combo Offer! FM Stereo Tuner and Power Amp together — you save \$29.95. If pur



Heathkit Deluxe Mobile Siren/PA Systems

It's a 55 watt siren with automatic or manual "wail," a 20 watt PA to amplify your voice, or a radio call alert when you're away from your vehicle. Has push-to-talk mike. NOTE: Please check standards for mobile sirens in your area.

to-talk lilike. NOTE: Flease clieck standards for illoutie strens in your area.
Kit GD-18, Shpg. wt. 6 lbs
Assembled WO-5130, siren/PA amp, Shpg. wt. 6 lbs
Assembled GDA-18-1, exterior horn, Shpg. wt. 10 lbs
Kit GDA-18-2, concealed horn (requires $4\frac{1}{2}$ " x $4\frac{1}{2}$ " x 13 " behind grille),
Shpg. wt. 10 lbs
Assembled WOA-5130-2, concealed horn, Shpg. wt. 10 lbs
SAVE \$10.95 on systems! If purchased separately, 132.90
GD-18A (Kit GD-18 and Exterior Horn) Shpg. wt. 21 lbs
GD-18B (Kit GD-18 and Concealed Horn) Shpg. wt. 21 lbs



Windshield Wiper Delay Kit

Eliminates constant wiper arm movement when an occasional sweep is sufficient. Lets you vary the time between sweeps. Molded plastic case mounts on or under dash. Great for

driving in mist or fog.

Kit CH-1068, Shpg. wt. 2 lbs. 15.95

CH-1068 SPECIFICATIONS — Delay interval: 5 to 30 seconds minimum. Sweeps Interval: 5 to 10 seconds minimum. Input voltage: 13.8 volts DC, ±20%. Positive or negative ground. Wiper System Cempatibility: (Electric Only) 6M: All single and two speed systems. Ford: Most small and intermediate models. Not compatible with full size models or '72-'76 Torino, or Montego, '74-'76 Cougar. Chrysler: Single and two speed systems on small and intermediate models which do not use a motor reversing parking system. Ask dealer about your car's system. AMC: Single and two speed systems. Other models: Electric wipers which do not use a motor reversing parking system. NOTE: Heath does not supply automotive wiring diagrams for this unit.

Fully Assembled Clarion Car Stereo Components

[1] Clarion In-Dash 8-track Stereo

With its combination 8-track tape player and AM/FM stereo receiver, the PE-623A features an FET front end for improved FM performance, digital track selector and FM stereo indicator display, and a handy local/distance switch for optimum FM reception. A small chassis and universal installation kit lets you easily mount the PE-623A in the dash in most cars. 7%" W x 2" H x 4¾" D. Mfr's suggested list price, \$161.95.

2 Clarion In-Dash Cassette Stereo

3 Clarion Graphic Equalizer/Power Booster

Clarion Three-Way Car Stereo Speakers

For the finest sound in car stereo add Clarion's "Six Pack" to the rear deck of your car! The speaker features a 5" woofer, $2\frac{1}{2}$ " mid-range, and 1" tweeter for beautifully transparent 3-way sound. Includes open mesh grill covers. Mfr's suggested list price, \$126.95.

5 Clarion Two-Way Car Stereo Speakers

Convenient and Practical Auto Accessories



■ New Digital Readout Quartz Clock

The GC-1406 is a fine automobile timepiece that's attractively styled to blend with the interior of your car. The time is displayed in soft blue glowing numerals that dim for nighttime driving. It's comparable to clocks now being offered as factory options in many of today's finer makes of automobiles but at a much lower price. An automatic dimming circuit conveniently dims the display for night driving while the quartz crystal-controlled circuitry ensures accuracy. The 12-hour display turns off with the car ignition to conserve the battery, but the clock continues to keep accurate time.

Once set with pushbuttons behind the snap-on front panel, the GC-1406 will remain accurate under the wide range of temperatures that are typical of your auto's interior. No other adjustments are necessary and there are no external controls that can be misadjusted. May be mounted on or under the dash of your car, camper, boat or motorcycle or anywhere a source of 12 VDC, negative ground is available (not approved for aircraft use).

New Deluxe Digital Readout Clock with Trip Timer

Similar to the GC-1406 above, the GC-1415 Digital Quartz Clock/Timer also includes these additional features. Switch-selectable timing ranges of 0 to 24 hours for timing trips in hours and minutes, and 0 to 10 minutes for timing minutes and seconds, as a stopwatch. The clock and timer can be switched back and forth without disturbing the setting or accuracy of either function. Versatile timer accumulates to 24 hours, and can be stopped without being reset with the "HOLD"



Ultrasonic Automobile Intrusion Alarm

- It's on duty when you're not there
- Alarm delay lets you enter
 & reset with special key

Protect your automobile and its contents with this reliable alarm. When unauthorized entry occurs, the GD-1558 waits 10 seconds and then begins sounding the horn. The kit is very easy to assemble. Installation requires just three connections. Optional horn relay kit adapts to cars without relay. Only 4¾" W x 3¾" D x 1¾" H, operates from your car's 12-volt battery.

 Kit GD-1558, Shpg. wt. 2 lbs.
 44.95

 Kit GOA-1558-1, Horn Relay Kit, Shpg. wt. 1 lb.
 2.95



Highway Emergency Strobe Light

Makes you visible so emergency help gets there quick! Just insert the adaptor plug provided into your car's cigarette lighter. A 12 ft. cord lets you place the flashing light in any spot on the car. Has non-marring magnetic base plate, highly visible flashing strobe with a flash rate of better than 1 per second, amber dome lens. High-impact plastic case is moisture and corrosion resistant, has storage for cable. For 12 VDC.

GC-1406/GC-1415 SPECIFICATIONS — Display: Four digits and colon; vacuum fluorescent readout tube. Format: 12-hour. Temperature Range: -25° C to 60°C (-17° F to 140°F). Power Requirements: Voltage: 10 to 17 volts DC. Current at 13.2 volts DC: Display off: 140 mA. Display on: 15 mA. Dimensions: 3.2" H x 4.7" W x 3.2" D. Weight: 12 ounces.

3 Easy-to-build Digital Readout Tachometer

Reads your engine's RPM, even in direct sunlight, on the ½"-tall numeric display. The readout shows 1st 2 digits, multiply by 100 for actual rpm. A dimmer control adjusts the brightness for safe nighttime driving. The Cl-1079 operates with conventional ignition systems, capacitive discharge systems (like the Heathkit Model CP-1060), and factory electronic ignitions. For 4, 6, 8 cylinder 4-cycle engines; 2, 3, 4 cylinder 2-cycle engines; 2, 3, 4 rotor Wankels. Easy installation — simply connect the Cl-1079 directly to the primary side of the ignition coil. For engines with magnetos or without access to the primary, order the optional inductive pickup below. An excellent accessory for your car and with just two circuit boards to assemble, an ideal first kit for you!

 Kit CI-1079, Shpg. wt. 3 lbs.
 49.95

 Kit CIA-1079-1, inductive pickup, Shpg. wt. 1 lb.
 5.95

CI-1079 SPECIFICATIONS: Power Requirement: 12 V, neg. gnd. only. Readout Accuracy: $\pm 4\%$ of reading, ± 1 count. Update Time: 0.3, 0.2 or 0.15 seconds, depending on calibration point. Size: 1%" H x 4%" W x 4%" D.



Protect your Car with this Mobile Security System

- Essential tool against theft
- 5-15 second adjustable delay

Protects your car and the valuables in it! An optional horn relay adapts the GD-1157 to cars whose horns do not use a relay or use a plug-in relay. Optional siren accessory provides attention-getting "yelp" sound instead of car horn. With ail switches and hardware. Alarm unit, 21/8" H x 43%" W x 5" D. For 12 VDC negative ground only.

 Kit GD-1157, Shpg. wt. 3 lbs.
 19.95

 Kit GDA-1157-1, Optional Siren Accessory, 2 lbs.
 19.95


 GDS-1157, GD-1157 and Siren Together, 12 lbs. If pur. sep. \$39.90
 34.95

 Kit GDA-1157-2, Optional Horn Relay, 1 lb.
 2.95



Cab-to-Camper Intercom

Provides reliable two-way communications from cab to camper. 3-position switch on Master selects "Standby", "Monitor" or "Talk" modes. Remote can initiate calls and has "Radio" position to bring music into camper from cab radio. Requires 12 volt, 250 mA power source. Shpg. wt. 5 lbs.



Learn Electronics the EFFECTIVE Heathkit way!

There's never been a better, faster, lower cost way to learn electronics than these Heathkit Programs! Learning electronics could very well be the most important step you'll ever take, so, naturally, there are many factors to consider in choosing your method of learning. If you're like most people, you don't have the time for conventional learning institutions. Needless to say, they are also very costly. The Heathkit Continuing Education Series was conceived with these factors in mind to make learning electronics more convenient and affordable for everyone. Thousands of people just like you are finding out what makes Heathkit learning programs so tremendously successful. Simple, easy-to-use and EFFECTIVE!

Among the many reasons for the wide acceptance of these programs is their simplicity. Each learning program is simply and logically arranged for easy, step-by-step "programmed" learning. No facet of the material is omitted and nothing is assumed. Each program includes everything you need for a high degree of understanding. Audio records (or optional cassettes) reinforce the text material and an optional final exam lets you test your overall comprehension.

The Continuing Education Programs are economical too. The first four use the same trainer so you can get a complete education in fundamental electronics for less than \$230, a substantial savings over courses offered at night schools, community colleges, etc. (See our package price on page 85). The advanced programs, Digital Techniques and Microprocessors, require separate trainers, but they still cost less than competitive courses.

Recommended Order

The Heathkit Self-Instruction Programs are Designed to let you Progress from DC Electronics to AC Electronics to Semiconductor Devices to Electronic Circuits. These are the Four Basic Programs. For Optional Advanced Study, The Digital Techniques Program Provides the Background for the Microprocessor Program.





Get "Hands-on" experience for a better understanding of electronics. Learning electronics and being able to apply what you've learned are, of course, the goals you seek to achieve with the Heathkit Continuing Education Series. For that reason, we have spared no effort in assuring your complete comprehension. Our optional Electronic Trainers perfectly illustrate the Heath approach to learning. Specifically designed for use with each program, these trainers give you actual "hands-on" experience with electronic components and circuitry. It's an acknowledged fact that you learn best by doing and the trainers let you do exactly that. You get a better grasp of circuit concepts and perform the program projects quicker and easier as well. Solderless connectors on the trainer panel make hookup of the components supplied with the program quick and neat. Built-in power supplies and signal sources provide convenient operation. The trainers are available in both kit and assembled form. If you choose the kit version of the trainer, you gain valuable experience during its assembly. The trainer kit is easy to assemble and its light weight and small size let you move and place it just about anywhere.

When you've finished the program, the trainer still serves as the ideal device for breadboarding circuits of your own design. We highly recommend these trainers as supplements to the Heathkit Individual Learning Programs. A record for casette) player is needed to play the audio portion of the material. A VOM for measuring voltages is also needed, and an oscilloscope is required for some of the experiments in the Electronic Circuits and Digital Techniques Programs.

CEUs and the Heath Guarantee: If you elect to take the optional final exam and score 70% or better, you will receive a Certificate of Achievement and be awarded Continuing Education Units (CEUs). CEUs are a nationally-recognized way of acknowledging participation in non-credit adult education. CEU's and Certificates of Achievement awarded with each program are issued only on completion of the

optional final examination. Therefore, only one set of CEU's and Certificate are issued with each program sold. Your hard work and achievements are thus protected from unauthorized duplication and the integrity of your completed program is maintained. We're so confident you'll be happy with any program you order, we even give you a full moneyback guarantee. If for any reason you are dissatisfied with these programs, Heath Company will refund the full purchase price of the text material (less trainer).



Certificate of Achievement is suitable for framing

IMPORTANT NOTE: All the Continuing Education Programs and trainers may qualify for a Federal Tax Deduction. Treasury Regulation 162-5 permits an income tax deduction for educational expenses undertaken to: (1) maintain or improve skills required in one's employment or other trade or business, or (2) meet express requirements of an employer or a law imposed as a condition to retention of employment, job status or rate of compensation.

New Heathkit Continuing Education-Automotive!



In a major expansion of our highly successful Continuing Education Series, we have now designed a new series of programs to help you learn about your automobile. Using the same PROVEN and EFFECTIVE techniques of the Electronics Education Series, you can learn how to maintain, service and UNDERSTAND the working of your automobile. By doing your own service and maintenance, you can SAVE MONEY over the life of your car, and you can keep your car running longer. With today's high car prices, that's practically putting money in your pocket!

The major portion of the format of these programs is the audio-visual material. Full 4-color printed visuals are combined with explanatory audio cassettes to SHOW and TELL you exactly what to do in each step of the program. This audio/visual material is supplemented by a programmed text which lets you review and reinforce what you have learned. As a final step, practical projects and experiments you can perform ON YOUR OWN CAR let you apply the knowledge you have gained from the material.

The programs in the Automotive Education Series are offered in modular form with each module leading to the next. Module 1, Electrical Principles and Module 2, Starting Systems are offered below. Module 3, Charging Systems and Module 4, Accessories and Body Electrical, will be available soon. Module 5 is an optional final exam kit to test your knowledge of the entire program. Upon passing this final exam (passing grade 70%), you will receive 4.0 CEU's and a Certificate of Achievement.

The only materials you need for these programs are a cassette recorder, common automotive tools, and a meter such as the CM-1050 (page 76) or equivalent. We're so confident you'll enjoy and appreciate these programs that if, for any reason, you are dissatisfied, we will REFUND the money for the program material.



Module 1 — Electrical Principles of the Automobile

The first module in this program covers basic electrical principles, battery operation and the theory of your electrical system. Upon completion of this program, you will be able to:

- Clean, test and maintain your car battery for better performance in any kind of weather.
- Diagnose and troubleshoot basic circuit problems in your car's electrical system.
- Locate and repair defects such as circuit opens or shorts and defective components.
- 4. Locate and replace defective bulbs and fuses.
- Make practical current, voltage and resistance measurements to help you understand the operation of your automobile.

You will also learn how to identify and troubleshoot series and parallel electrical circuits; make electrical measurements of voltage, resistance and current; locate open circuits; measure headlamp current and battery leakage. The shop project will allow you to measure specific gravity of your battery, check and correct electrolyte level, clean terminals and connectors, and maintain battery and battery housing. The program is supplied with an attractive binder, cassette holder, clip leads, electrical parts for experiments and a professional hydrometer.

Module 2 — Starting System Fundamentals


The second module of this educational series covers the automobile starting system. Upon completion of this module, you will be able to:

- 1. Diagnose and repair starting system problems.
- 2. Make practical electrical measurements on the starting system.
- 3. Troubleshoot starter motor, solenoid and ignition switch defects.
- 4. Replace and adjust starting system components.
- Describe the relationship between starter motor current draw and battery voltage.
- 6. Explain why cold weather starts are difficult.
- List the safety precautions that should be observed when jump-starting an engine.
- 8. Trace current flow in a representative starter circuit.
- 9. Measure the IR drop of the battery to starter circuit and explain.
- Connect a tachometer to the engine and check engine RPM, when turned by the starter.

You will also learn how to service the starter system, diagnose problems, measure voltage, detect an open circuit, measure starter system current draw and more. The shop project includes starting system cranking checks, headlight cranking test, measuring starter current draw and a control circuit bypass test. The program is supplied with an attractive binder and all electrical parts.

Begin your education with DC Electronics

The basis for a complete understanding of electronics



The first of the incredibly effective Heathkit Continuing Education Series and the foundation on which all the following programs are built.

DC Electronics is the first step you'll take toward understanding the fascinating world of electronics. As you would expect, the DC Electronics Program is simply and logically arranged and assumes no prior electronic knowledge. It begins at basic electron theory and goes on in detail with nothing omitted. Everything you need for successful completion and a high degree of understanding is included. The only other materials needed are a record or cassette player, a few basic hand tools and a VOM (such as the Heathkit IM-5284, p. 53). Progressing at your own established pace, you learn in an unhurried environment free from pressure. And learning is easy too with simple, step-by-step "programmed" instructions. Audio aids help emphasize the text material and an optional final exam lets you test your overall comprehension.

Essentially, DC Electronics covers current, voltage, resistance, magnetism, Ohm's Law, electrical measurements, DC circuits, inductance and capacitance. In short, a complete foundation in basic electronics. Included are texts, records, and electronic components for 20 different experiments. Cassette tapes that duplicate the material on the records are optionally available. The average completion time for DC Electronics is 30 hours. A knowledge of high school math is assumed and an appropriate review of such material is included.

The measure of any learning endeavor is of course, the new knowledge and abilities you gain as a result of your studies. When you have successfully completed DC Electronics, you will be able to accomplish the following:

- Solve basic electronic problems involving current, voltage, resistance, and power.
- 2. Explain the relationship between current, voltage, resistance, and power.
- 3. Discuss the relationship between electricity and magnetism.
- Using a schematic diagram as a guide, construct DC circuits with components such as resistors, relays, switches, lamps, batteries, and capacitors.
- Given a wiring diagram of a circuit containing components such as resistors, relays, switches, lamps, batteries, and capacitors, draw an equivalent schematic diagram.
- 6. Use a multimeter to measure current, voltage and resistance.
- 7. Convert from one metric prefix to another and to work with powers of ten.
- 8. Explain the construction, operation, and purpose of resistors, potentiometers, switches, fuses, relays, capacitors, inductors, and batteries.
- Demonstrate basic safety procedures designed to protect you and your test equipment.
- .10. Build and experiment with basic DC circuits of your own design.

Course EE-3101, Shpg. wt. 7 lbs
EEA-3101, Optional Cassettes*, Shpg. wt. 1 lb6.95
SAVE \$9.95! EES-3101, Program with Kit Trainer. Shpg. wt. 18 lbs 99.95
ECP-3801, Cassette Record/Player, (not shown, see p. 75) Shog, wt. 4 lbs., 60.00

Basic Experimenter/Trainer provides hands-on learning experience

For the DC, AC, Semiconductor and Electronic Circuits programs — helps you perform each experiment quickly and easily. And after you finish the program, it's ideal for "breadboarding" your own design projects. Has solderless breadboarding sockets, 2-range variable sine and square wave (200-20,000 Hz) signal source, dual-variable power supplies for positive and negative voltages (both variable over 1.2 to 16 volts, 120 mA, both regulated and short-circuit protected), 1k and 100k linear potentiometers. Center tapped transformer provides 30 V rms, 60 Hz for line experiments. For 120 VAC, 60 Hz or 240 VAC, 50 Hz. Available as an easy-to-build kit or in factory-assembled and tested form

 ET-3100/ETW-3100 SPECIFICATIONS: POWER SUPPLIES: Positive Supply Output: 1.2 to 15 volt DC, continuously variable. Load Regulation: Better than 1%, no load to full load. Current Output: 100 mA with short circuit protection. Negative Supply Output: -1.2 to -15 volts DC, continuously variable. Load Regulation: Better than 1%, no load to full load. Current Output: 100 mA with short circuit protection. GENERAL: Power Requirements: 105-130 volts or 210-260 volts RMS, 50-60 Hz, 7 watts maximum. Dimensions: 12½" wide x 11¾" deep x 3½" high. Net Weight: 4 ibs.

For Fastest Service
Use The Heathkit "Hot Line"

(616) 982-3411 Anytime day or night



Your Second Step; AC Electronics

Continue learning the fundamentals of electronics



Once you've mastered DC Electronics, you'll move on to the next phase of what comprises the nucleus of electronics technology; AC Electronics.

With basic DC theory and operation behind you, you'll eagerly progress to this, the second of the Heathkit Continuing Education Series. AC Electronics covers the fundamentals and basic theory of alternating current in a simple, straightforward manner that can be easily understood. Included is everything you need for thorough, no-compromise learning. The only other materials you need are a record or cassette player, a few basic hand tools, a VOM (such as the Heathkit IM-5284, page 53) and the ET-3100 Trainer (listed on page 83).

Included are texts, records and 16 electronic components for 8 different experiments. If you choose to take the optional final exam and score 70% or better, you will receive a Certificate of Achievement and 1.5 Continuing Education Units.

When you have successfully completed AC Electronics, you will be able to accomplish the following:

- 1. Explain the difference between ac and dc.
- 2. Describe the operation of a simple ac generator.
- Determine the average or effective value of an ac sine wave when its peak or peak-to peak value is known.
- Determine the frequency of an ac waveform if its period is known or viceversa.
- 5. Explain how ac meters can be used to measure current, voltage, and power.
- 6. Analyze simple ac circuits which contain resistance.
- Describe the electrical property of capacitance and explain how capacitors are formed.
- Analyze ac circuits which contain capacitance or a combination of capacitance and resistance.
- Describe the electrical property of inductance and explain how inductors are formed.
- Analyze ac circuits which contain inductance or a combination of inductance and resistance.
- 11. Explain the basic transformer action.
- Determine the current, voltage, and power relationships at the inputs and outputs of both ideal and practical transformer circuits.
- 13. Analyze ac circuits which contain resistance, capacitance, and inductance.
- 14. Explain the operation of series and parallel resonant circuits.

AC Electronics, EE-3102, Shpg. wt. 6 lbs	44.95
EEA-3102, Optional Cassettes*, Shpg. wt. 2 lbs	6.95
ECP-3801, Cassette Recorder/Player, (not shown, see p. 75) Sh	
SAVE \$9.95! EES-3102, Program with Kit Trainer, Shpg. wt. 18	



Step Four; Electronic Circuits

Learn the Operation of Most Common Electronic Circuits

Brings the knowledge you've gained in the first three programs to bear on the latest circuits used in solid-state electronics

This program covers the operation of common solid-state electronic circuits: basic amplifiers, typical amplifiers, operational amplifiers, power supplies, regulators, oscillators, pulse circuits, modulators and demodulators. It shows you how to analyze and design simple inverting and non-inverting amplifiers; the basics of oscillation and the operation of commonly used LC, RC and crystal oscillators. You learn about pulse circuits and multivibrators and study amplitude and frequency modulation including SSB. Learn how to use a voltmeter and oscilloscope to analyze the operation of electronic circuits. This program brings all the theory of your first programs together and shows you how it applies in actual circuit operation. Prerequisites are AC and DC Electronics and Semiconductor Devices (or equivalent knowledge). Included are texts, records, and 110 electronic components for 18 different experiments.

If you choose to take the optional final exam and score 70% or better, you will receive a Certificate of Achievement and 4.0 Continuing Education Units.

When you have completed this course, you will have the following skills and knowledge. You will be able to:

1. Identify basic transistor amplifier circuits, describe their operation, and list the characteristics of each.

- Discuss direct current amplifiers, audio amplifiers, video amplifiers, intermediate frequency amplifiers, and radio frequency amplifiers, including their application in practical electronic systems.
- Explain the operation of differential amplifiers, comparators, summing and difference amplifiers, and active filter circuits.
- -4. Analyze and design simple inverting and non-inverting amplifiers that use operational amplifiers.
- Identify and explain the operation of power supply rectifiers, filters, and regulation circuits.
- Discuss the basic principles of oscillation, identify and describe the operation of commonly used LC, RC, and crystal oscillators.
- Demonstrate a knowledge of pulse shapers, multivibrators, the Schmitt trigger, and ramp generators.
- Explain amplitude and frequency modulation, the heterodyne principle, and modulation and detection circuits.
- Construct transistor and integrated circuit amplifiers, oscillators, active filters, and pulse-shaping circuits; power supplies and power supply regulation circuits; and a basic amplitude modulation and demodulation system.
- 10. Use voltmeter and oscilloscope to analyze electronic circuit operation.

Electronic Circuits, EE-3104, Shpg. wt. 8 lbs
EEA-3104, Optional Cassettes*. Shpg. wt. 1 lb
ECP-3801, Cassette Recorder/Player, (not shown, see p. 75) Shpg. wt. 4 lbs., 60.00
SAVE \$9.95! EES-3104, Program with Kit Trainer. Shpg. wt. 19 lbs 109.95

Semiconductor Devices Learning Program

The discovery that revolutionized the world of electronics



A fascinating subject necessary for anyone going on in their study of electronics—the devices that reshaped every aspect of the industry

No education in electronics would be complete without including solid-state technology. Semiconductor Devices teaches you all about this comparatively-recent development that is prevalent in nearly everything electronic. Audio aids help emphasize the text material and you get hands-on experience with the interesting experiments. An optional final exam lets you test your overall comprehension.

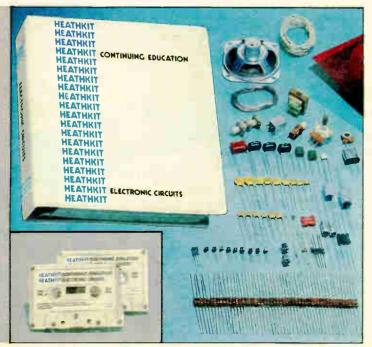
Semiconductor Devices covers semiconductor fundamentals, diodes, zeners, bipolar transistor operation and characteristics, FET's, thyristors, IC's and optoelectronics. Included are texts, records and 27 electronic components for 11 different experiments.

Prerequisites for the Semiconductor program are the first two Heathkit Continuing Education Programs (DC and AC Electronics) or equivalent knowledge. If you choose to take the optional final exam and score a passing grade of 70% or better, you will receive a Certificate of Achievement and 3.0 Continuing Education Units.

When you have successfully completed the Semiconductor Program, you will be able to accomplish the following:

- 1. Describe the electrical characteristics of semiconductors.
- Name the primary advantages that semiconductor devices have over vacuum tubes.
- 3. Explain how the most important semiconductor devices operate.
- 4. Describe how semiconductor devices are constructed.
- Use semiconductor components properly without exceeding their maximum ratings or damaging them with improper handling procedures.
- Recognize the most commonly used semiconductor packages and their schematic symbols.
- 7. Design your own circuits using semiconductor devices.
- Test various semiconductor devices to determine if they are functioning properly.

Semiconductors, EE-3103, Shpg. wt. 6 lbs
EEA-3103. Optional Cassettes*, Shpg. wt. 1 lb6.95
ECP-3801, Cassette Recorder/Player, (not shown, see p. 75) Shpg. wt. 4 lbs., 60.00
SAVE \$9.95! EES-3103, Program with Kit Trainer, Shpg. wt. 18 lbs



SAVE \$29.80 When You Order All Four Programs and Trainer Kit Together for a Complete Basic Electronics Education

Our complete Basic education program will give you a thorough overview of modern electronics. Here's What you get:

- 1. DC Electronics Program. With records, texts and 56 electronic components for 20 different experiments.
- 2. AC Electronics Program. With records, texts and 16 electronic components for 8 different experiments.
- 3. Semiconductor Devices Program. With records, texts and 27 electronic components for 11 different experiments.
- 4. Electronic Circuits Program. With records, texts and over 110 electronic components for 18 different experiments.
- 5. Heathkit basic Experimenter/Trainer Kit for "hands-on" learning.

 Lets you do all the experiments in the four programs.

 If purchased separately, \$254.75.

ETS-3114, All four programs and trainer kit, Shpg. wt. 54 lbs. 224.95

Advanced Digital Techniques Learning Program

Teaches fundamentals, logic circuits, design applications, microprocessors, more



Learn the operation of digital logic circuits and the major applications of digital techniques in electronics. Covers everything from TTL and CMOS to ROM's, PLA, microprocessors and computers.

The Digital Techniques program covers fundamentals and theory, digital logic circuits, digital integrated circuits, Boolean algebra, flip-flops and registers, sequential logic circuits, combinational logic circuitry and digital design. It shows you how to design digital circuitry for virtually any modern electronic application. The program assumes a prior knowledge of electronics, (either the four basic Heathkit programs or equivalent) however it can be completed by technically oriented people with a math or science background. Includes text, records and 44 electronic components for 24 experiments. The ET-3200 Digital Trainer is required to perform the experiments. Heath also recommends the IM-5284 multimeter (page 53) and an oscilloscope such as the 10-4541 (page 60) is necessary for some experiments.

If you choose to take the final exam, a passing grade of 70% or better earns you 4.0 Continuing Education Units and a Certificate of Achievement.

When you have successfully completed the Digital Techniques Program, you will be able to accomplish the following:

- Discuss the advantages and benefits of using digital techniques in electronic equipment.
- 2. Name the major applications of digital techniques in electronics.
- Convert between the binary and decimal number systems and recognize the most commonly used binary codes.
- Name the major components used in implementing digital circuits and explain how they operate.
- Explain the operation of digital logic gates.
- 6. Identify the more commonly used integrated circuit families used in digital equipment and discuss their operation, characteristics, and features.
- Use Boolean Algebra to express logic operations and minimize logic circuits in design.
- 8. Explain the operation of flip-flops.
- Discuss the operation and application of binary and BCD counters, shift registers and other sequential logic circuits.
- Name the most frequently used combinational logic circuits and explain their operation.
- Design both combinational and sequential logic circuits for a given application from definition and concept to the selection of the integrated circuits.
- Discuss the operation and application of digital counters in time and frequency measurements.
- 13. Explain how a digital computer is organized and how it operates.
- Discuss microprocessors, explain their operation and give examples of their applications.

Digital Techniques, EE-3201, Shpg. wt. 10 lbs	.95
EEA-3201, Cassettes*, Shpg. wt. 1 lb.	.95
ECP-3801, Cassette Recorder/Player, (not shown, see p. 75) Shpg. wt. 4 lbs., 60	00.0
SAVE \$9.95. EES-3201, Program with Kit Trainer. Shpg. wt. 21 lbs 129	.95

Solid-state Electronic Trainer for the Digital Techniques Program

A must addition to your EE-3201 Digital Techniques course. The ET-3200 Trainer rounds out your education and provides the "hands-on" experience necessary for your proper understanding of digital devices and operations. Use the ET-3200 to perform all the experiments in the Digital Techniques Course develop projects, build and test prototypes, verify circuit operation and check digital IC's.

Has solderless breadboard sockets for experimentation and design, four binary data switches, 2 "no-bounce" switches to pulse logic circuits, 3-frequency pulse clock generator and 4 LED's for visual indication of logic states. The ET-3200 also contains three regulated power supplies with outputs of $+12\ \text{VDC} \ @\ 100\ \text{mA}, -12\ \text{VDC} \ @\ 100\ \text{mA}$. Each output features current limiting and is overload protected for safe operation. Breadboard sockets accommodate up to eight 14 or 16-pin dual-in-line

ET-3200 SPECIFICATIONS: DATA SWITCHES: States: +5 volts or 0 volts. Maximum Current: 10 mA, each switch. Outputs: 4 terminals, one for each switch. LOGIC SWITCHES: Type: Momentary contact, spring loaded. Circuit: Two flip-flop latches for contact bounce buffering. Output States: Complementary, +5 volts and +0.2 volts. CLOCK: Output Frequency: 1 Hz, 1 kHz, 100 kHz; ±20%. Duty Cycle: 45%. Output Voltage: 5 volts peak-to-peak. POWER REQUIREMENT: 105-130 volts or 210-260 volts rms, 50-60 Hz, 15 watts maximum. Fuse: \(\frac{1}{16} \)_*ampere, slow-blow. DIMENSIONS: 12\(\frac{1}{16} \) wide x 113\(\frac{1}{16} \) deep x 3\(\frac{1}{2} \) high. NET WEIGHT: 4 lbs.



Classroom Versions of our Electronics Learning Programs-Ideal For College or High School Courses and Industry Training Programs



Heathkit Learning Publications

Student Text Contains Comprehensive Coverage of Course Materials, Self-Test Questions and Programmed Instruction Reviews

Student Workbook Contains
Detailed Chapter Examinations
Keyed to Text and Laboratory
Experiments


Instructor's Guide Contains Complete Course Outlines, Objectives, and Guide to Final Exam Preparation The famous Heathkit electronics learning programs have been completely reformatted for classroom use. Using the instructor's guide, the teacher can add to the information in the program material his own experience and guidance to give the student a fully rounded learning experience. The programs are ideal for classroom use in schools, industry seminars or adult education classes. They provide a very economical method of developing professional materials for classroom use.

The programs are broken down into three separate publications for student and teacher convenience. The student text is the core of the learning material. The student workbook with its exams and laboratory experiments, is keyed to the text. The instructor's guide provides outlines to help present the material in an orderly fashion.

Along with the publications, separate parts packages contain the electronic components needed to implement the workbook experiments. These parts are required for the experiments in the learning programs. To complete the experiments in DC and AC Electronics, Semiconductor Devices and Electronic Programs, the ET-3100 Trainer is required (see page 83). For the Digital Techniques Program, the ET-3200 Trainer is required (see preceding page).

Quantity discounts are available on the programs below. Free brochures are also available detailing the course objectives and outlines. Contact Heath Company for discount schedule.

Program	Text Shpg. wt. 2 lbs.	Price	Workbook Shpg. wt. 2 lbs.	Price	Instructors' Guide Shpg. wt. 1 lb.	Price	Parts Shpg. wt. 1 lb.	Price
DC Electronics	EB-6101	17.95	EB-6101-40	7.95	EB-6101-50	8.95	EB-6101-30	15.95
AC Electronics	EB-6102	17.95	EB-6102-40	7.95	EB-6102-50	8.95	EB-6102-30	9.95
Semiconductor Devices	EB-6103	17.95	EB-6103-40	7.95	EB-6103-50	8.95	EB-6103-30	9.95
Electronic Circuits	EB-6104	19.95	EB-6104-40	8.95	EB-6104-50	8.95	EB-6104-30	21.95
Digital Techniques	EB-6201 (3 lbs.)	24.95	EB-6201-40	10.95	EB-6201-50	8.95	EB-6201-30	19.95





Effective soldering manual and kit

Instructor's Guide

Invaluable for Novice Kithuilders

S995

Convenient Laboratory Breadboard Experimenter Kit


Makes basic circuit design a breeze. Solderless sockets and a built-in power supply make hook-up and teardown quick and easy. It can even be used to test electronic components.

ET-3300 SPECIFICATIONS: OUTPUTS: +5 VDC @ 1.5 amps; +12 VDC @ 100 mA; -12 VDC @ 100 mA. REGULATION: Load: Less than 2% variation from no load to full load on all supplies. CURRENT LIMITING: Fixed current limiting of each supply at rated current provides short-circuit protection. POWER REQUIREMENT: 120/240 VAC 60/50 Hz 30 watts at full load. SIZE: 3½" H x 12" W x 12" D.

Microprocessor Self-Instruction Program

Learn Microprocessor Programming and Application Techniques





This program covers microprocessor basics, computer arithmetic, programming, interfacing and much more. It assumes a knowledge of electronics equivalent to Heath's Digital Techniques Program.

If you're involved in scientific or electronic pursuits, microprocessors are becoming a way of life and a dominant factor in your success or failure. The EE-3401/ET-3400 self-learning program and accompanying computer trainer is the easy, effective way to learn about these powerful devices. The program uses Heath's proven self-instructional techniques including programmed instructions and audio-visual aids to teach computer programming, microprocessor operation, interfacing and related topics.

The microprocessor program is organized into 10 learning units as follows:

UNIT 1: NUMBER SYSTEMS AND CODES. Covers decimal, binary, octal, hexadecimal number systems; conversions and binary codes, positional notation.

UNIT 2: MICROCOMPUTER BASICS. Covers terms and conventions, computer words, executing a program, addressing.

UNIT 3: COMPUTER ARITHMETIC: Covers Binary addition, subtraction, multiplication and division; two's complement arithmetic; Boolean operations — AND, OR, Exclusive-OR, INVERT.

UNIT 4: INTRODUCTION TO PROGRAMMING: Covers branching, conditional branching, algorithms, additional instructions.

UNIT 5: THE 6800 MICROPROCESSOR — PART 1. Covers architecture, instruction set and addressing modes.

UNIT 6: THE 6800 MICROPROCESSOR — PART 2. Covers stack operations, subroutines, input-output (I/O) operations and interrupts.

UNIT 7: INTERFACING — PART 1. Covers interfacing fundamentals; interfacing with random access memory (RAM); interfacing with displays.

UNIT 8: INTERFACING — PART 2. Covers interfacing with switches; the Peripheral Interface Adapter (PIA); Using the PIA.

UNIT 9: PROGRAMMING EXPERIMENTS. Covers experiments with binary/decimal, hexadecimal/decimal, and straight line programs; arithmetic and logic instructions, branches, additional instructions, new addressing modes, arithmetic operations, stack operations and subroutines.

UNIT 10: INTERFACING EXPERIMENTS. Provides experiments with memory circuits, clock, address decoding, data output, data input, peripheral interface adapter, audio output, key matrix and parallel-to-serial conversion, digital-to-analog and analog-to-digital conversion.

Each unit is complete with introduction, unit objectives, activity guide, experiment, examination and examination answers.

The EE-3401 is complete with 62 electronic components required to complete the experiments. These components include two 2112 256x4-bit RAM's, 6820 PIA interface chip, 1406 digital to analog converter, 741 and 301 op amps and a variety of other microprocessor-oriented devices. The ET-3400 Computer Trainer, next page, is required for the experiments in the Microprocessor Course.

Upon completion of the program, if you choose to take the optional final exam, a passing grade of 70% or better earns you 8.0 Continuing Education Units and a Certificate of Achievement.

Save \$9.95 \$269⁹⁵

SAVE when you order the Microprocessor Course with the Trainer. If purchased separately, \$279.90.

ETS.3400 Course and Trainer Together.

ETS-3400, Course and Trainer Together, Shpg. wt. 25 lbs.



Dukane 35 mm Filmstrip/Slide Projector

 Ideal for use with Program Slides Above
 3" lens and 300-watt lamp for sharp pictures

Highly efficient silent silde/filmstrip projector ideal for classroom or individual use. Has color-coded focus, advance and framing levers, easily accessible lamp and lenses for easy cleaning.

Microprocessor Trainer and BASIC Self-Instruction Program

Microprocessor Trainer for EE-3401 Program lets you get "hands-on" computer experience


\$189⁹⁵


- Use with the EE-3401 program to learn the fundamentals of microprocessors, programming and interfacing
- Uses the popular 6800 microprocessor
- Built-in 1K ROM Monitor Program
- Breadboarding Socket for Prototyping

Functioning as a miniature digital computer, the ET-3400 Microprocessor trainer is essential for the experiments in the EE-3401 self-instruction program. After completing the program, the ET-3400 is ideal for breadboarding, prototyping and system design.

The ET-3400 features a built-in 1K ROM monitor program for controlling unit operation; 6-digit hexadecimal 7-segment LED display for address and data readout; 17-key hexadecimal keyboard for entering programs and data. Has 256 bytes of random access memory (RAM) built-in, expandable to 512 bytes with the RAM's supplied in the EE-3401 program. Also has 8 buffered binary LED's for display of breadboard logic states, 8 SPST DIP switches for binary input to breadboard circuits, a breadboarding socket for prototyping, interfacing and memory circuits.

All microprocessor address, control and data busses are buffered and terminated on the front panel for ease of connection to prototyped circuits. There's also provision for a 40-pin external connector to extend memory and 1/0 capacity, Built-in +5, +12 and -12 volt power supplies.





benefit from your H8 or H11 computer system. It's easy and fun

to learn, and gives you a thorough background so you can really

accomplish creative programming!

Self-Instruction for Programming in BASIC — The Essential Computer Language

This Heathkit self-instructional program is designed to help you get the most from your computer investment, whether you buy your computer hardware from Heath or anyone else. While many predeveloped software programs are available, the only way to realize the full value of your personal computer is to learn programming yourself. The EC-1100 uses the PROVEN Heathkit individual learning techniques to give you-a thorough understanding of programming, even if you have no prior knowledge or experience. It will show you exactly how to make your personal computer system really personal!


This program teaches you how to program your computer using the popular BASIC language. BASIC (Beginner's All-Purpose Symbolic Instruction Code) is essential for hobby and personal computing, it is also widely used in education and business. The course covers all formats, commands, statements and procedures plus the creative aspects of computer programming so you can make practical use of it in solving problems and creating your cwn unique programs.

The program is divided into 14 segments, each with its own review test, introduction and objectives. Subjects covered are: BASIC words, decision making, numbers, statements, functions, loops, lists and arrays, strings, programming techniques, programming tools, defining the program, step-by-step plans for writing a program, formating the program and improving the program.

Three appendices provide descriptions and playing rules for computer blackjack, a rundown of microprocessor number systems and codes, and an explanation of Benton Harbor BASIC and extended Benton Harbor BASIC.

Also included are handy reference cards for Benton Harbor BASIC statements, ASCII number codes, BASIC direct command statements, a reference chart for math and Boolean algebra operations. A workbook provides programming instructions and experiments for use with your computer. While the BASIC program is keyed to Heathkit computers, it is equally applicable to any computer system using BASIC.

An optional final exam (passing grade 70%) brings you a Certificate of Achievement and 3.0 Continuing Education Units.



There's Performance — Heathkit TV's are designed to offer the best performance in each price category — they use first class components like rugged fiberglass circuit boards for long life, sockets for IC's and transistors, precision resistors and capacitors, latest design picture tubes. They're engineered for reliability and quality throughout, and since you build them yourself, you have direct control over how well they're put together!

There's Savings — Because you build Heathkit TV yourself, you become familiar with each circuit and each component in the set. And the troubleshooting sections included in each manual are extensive enough to cover virtually every problem that may arise. Our color TV's even have built-in servicing instruments so you can do convergence, alignment, vertical and horizontal centering and make many other adjustments yourself. You can keep your set in peak condition year after year. And because you built it yourself, you can service it yourself. With the high price of repairs, that can be a really big savings.

There's Satisfaction — The kind of satisfaction that's built into every Heathkit black-and-white or color TV is a unique feature you simply won't find in an assembled TV. The knowledge that you have built one of the most advanced pieces of electronic equipment available will give you a feeling of pride and accomplishment words can hardly describe.

Holiday Special! FREE Remote Control (Reg. \$89.95) with every GR-2001, GR-2000 or GR-2050 Color TV! Simply specify model no. on order blank.

SPECIAL WARRANTY SERVICE PLAN FOR SOLID-STATE TV MODULES!

If a component proves defective during the 90-day warranty period, the modules will be serviced with no charge for parts or labor. If the problem is due to a construction error, the modules will be inspected and serviced at a charge of \$5.00 per module. After the 90-day warranty has expired, the module service fee is \$5.00 per module plus parts. All picture tubes warranted for two full years.

Simulated TV Picture

The Heathkit GR-2001-Color TV lets you


The GR-2001 is one of the most sophisticated and versatile color TV's available anywhere, but it's also much more. It's the "heart" of a completely automatic total home viewing system — a fully computerized programmable color TV.

This computer TV system allows you to program your set for an entire eyening's viewing, then just sit back and relax. The GD-1185 programmer then automatically changes to the right channel at the right time. You can even program the set to return to manual operation at a preselected time, then resume automatic operation at another time. And programming is easy too — the top bank of 8 keys accesses the memory and turns the on-screen clock display into a readout which lets you "see" your program as you enter it. The selected time appears in the first four digits of the clock display, the channel number in the last two. Simply enter the time at which you want the set to change channels, then enter the channel number you want. You can program up to 32 channel changes within two 12/24 hour periods!

The fully automatic antenna rotor system adds even more automated convenience — you can program the set to turn your antenna to the correct heading each time the GR-2001 changes channels!

To further automate the GR-2001 system, the GD-1184 antenna rotator control lets you rotate your antenna for the best reception on each channel—it's perfect for areas where stations are in widely separate locations. You can select up to 8 separate antenna headings with up to three stations per heading. It's the most convenient antenna-rotor system ever!





Comprehensive, fully illustrated assembly manuals take you step-by-step from unpacking your kit to plug-in. Check-off blanks by each step let you keep your place and follow the instructions for easy, organized kit assembly.

The on-screen digital clock displays the programming sequence in bright, easy-to-see 1" high digits. After programming, it functions as a clock displaying hours, minutes and seconds in 12 or 24-hour format.



Famous Heath built-in self-service features let you keep the GR-2001 in perfect shape for years to come. A dot generator, centering and convergence circuits and a test meter help you really save money on service during the life of the set.

The world's First Fully Computerized program an entire evening's viewing!

With all this programming convenience, you also get a color TV that features our best color picture ever!

While the programmer and antenna-rotor make the GR-2001 system unique, the color TV itself really makes the GR-2001 system worthwhile! The GR-2001 is simply one of the best-performing color TV's you'll find anywhere. Dozens of circuit refinements and improvements combine for a picture that's vivid, accurate, bright and ultra-sharp. The 25" (diagonal) rectangular picture tube uses a black matrix screen for one of the best pictures ever. It's fully shielded to maintain outstanding color purity by eliminating stray magnetic fields. The phase-locked loop horizontal and vertical oscillators provide a picture so rock steady and adjustment-free we've eliminated conventional horizontal and vertical hold controls!

Even the audio circuitry has been improved to provide excellent sound.

The GR-2001 gives you outstanding audio reception to go along with its outstanding picture. The sound signal has its own IF stage to provide a difference you can really hear — through the GR-2001's wide-range speaker or even more dramatically when you use the audio output jack to connect the GR-2001 to your stereo system. It's one of the first sets ever to give you real "hi-fi" sound from a TV! So shop and compare — we think you'll find the GR-2001 color TV one of the finest television values around! Order from next page.

GR-2001 SPECIFICATIONS: Deflection: Magnetic, 90°. Focus: Electrostatic. Convergence: Magnetic. Antenna Input Impedance: VHF: 300 Ω balanced or 75 Ω unbalanced. UHF: 300 Ω balanced. Picture IF Carrier: 45.74 MHz. Sound IF Carrier: 41.25 MHz. Color IF Subcarrier: 42.17 MHz. Sound IF Frequency: 4.5 MHz. Video IF Bandwidth: 4.08 MHz, at 6 dB down. HI-FI Output: Frequency response: ± 1 dB, 50 Hz to 15 kHz. Output voltage: Greater than 1.0 V RMS. Audio Output: 4 Ω or 8 Ω . 2 watts. Power Requirements: 110 to 130 voits AC, 60 Hz, 200 watts. Net weight: 112 lbs.



Eight programming pushbuttons let you sequence the GR-2001 to change channels and rotate your antenna at times you preselect! Above the pushbuttons, backlit nomenclature shows the current operating mode of the programmer.

Random Access tuning keyboard lets you instantly choose any of up to 16 preselected stations. You can switch from VHF to UHF, up or down, in any sequence and be tuned in instantly, without switching between channels. An optional accessory (GRA-2001-9) lets you add up to 8 additional channels for a total of 24.

The "instant" on-off switch is defeatable to save energy when the GR-2001 is off for longer periods of time. All primary controls are hidden behind a front panel door for easy access. Most of the control circuitry is located on the slide-out chassis drawer for easy service and adjustment should the need arise.



"The programmer puts you into the real avant garde of TV fanciers. Add this option and you will never again miss a desired program because you forget to turn the channel on in time. The computer memory does all your remembering and automatically chooses the right channel at the right time."

Budget Electronics, Jan. 1978

"The programmable automatic channel selection feature really caught our eye. This one feature sets this set aside from all the others on the market."

Radio Electronics, May 1977



Heathkit GR-2001 25" (diagonal) Color TV Kit

Even if you order it without the options below, it's still one of the finest sets you can buy anywhere! Less cabinet, order your choice of fine-furniture cabinets at right. Includes chassis, picture tube, one speaker. Order FREE GRA-2001-6 Remote Control! See page 90 for details.

8-Channel Accessory for your GR-2001

Adds 8 more channels to the GR-2001's random-access tuning system (a total of 24 channels) for even greater versatility. Kit GRA-2001-9, Shpg. wt. 1 lb. . . . 9.95

GD-1185 TV Programmer

Automatically changes channels at any time you select — up to 16 changes in either of two switch-selected 12/24-hour periods. Front-panel keyboard and onscreen readout make it easy to enter any time or channel you want. It's the

Automatic Antenna Rotor Control

Automatically rotates your antenna to preselected directions for the best reception on each channel. Accepts up to 3 channels for each of 8 directions. Operates with or without GD-1185 above. For use only with existing Cornell Dubilier AR-40 rotor system (Heath GDP-1176 or GDP-258) or optional motor below.

GDA-1184-1, Rotor Motor. Requires 5-wire cable (not supplied). 11 lbs. ... 34.95

Easy-to-build On-Screen Digital Clock

Displays the time in hours, minutes and, if desired, seconds in 12/24 hour format below the channel number. Easy-to-read white digits can be adjusted with the channel numbers to remain on the screen for up to 11/2 minutes each time the



Convenient Hand-held Remote Control for the GR-2001. Lets you adjust volume, turn the set on or off, adjust tint, scan up or down, even turn the optional programmer on or off - all from the comfort of your easy chair. Operates to 20-ft. away from set. Kit GRA-2001-6, 4 lbs. Reg. \$89.95. FREE with GR-2001.



SAVE \$54.90 on GR-2001 System with Pregrammer and Clock

Consists of GR-2001 Color TV, GD-1185 Programmer and GRA-601 On-Screen Digital Clock. If purchased separately, \$889.85. Order optional cabinet below.

SAVE \$64.85 on GR-2001 with Programmer, Clock, Rotor Control

Consists of GR-2001 Color TV, GD-1185 Programmer, GRA-601 On-Screen Digital Clock, and GD-1184 Automatic Rotor Control (less motor). If purchased separately, \$949.80. Order optional cabinet below.

Simulated TV Pictures

Fine-Furniture Cabinets for your GR-2001 or GR-2000 Color TV











1 Contemporary cabinet. Dual speaker capability. Comes completely assembled and finished. Constructed of solids and veneers; oiled walnut finish. 28%" H x 46%" W x 20%" D (23%" D including cup).

2 Compact contemporary cabinet. Solidly constructed of wood solids and veneers, beautifully finished in luxurious oiled walnut finish. Comes fully assembled with cut-out for one speaker. Measures 34%" H x 33%" W x 20%" D (241%" D including cup.) Shpg. wt. 65 lbs.

Mediterranean cabinet with doors. Accepts 2 speakers. Constructed of solids & veneers; simulated wood-grain base & trim. Dark oak finish. Hardware finished in Windsor Antique Gold tone. Fully assembled, finished. 29%" H x 481%" W x 23" D.

(26%" D including cup). Shpg. wt. 108 lbs. Available after Jan. 1, 1979.

4 Early American cabinet. Twin speaker capability. Distressed maple finished wood solids & veneers; simulated wood-grain trim. Hardware has Windsor Antique Gold finish. Fully assembled & finished. 31%" H x 471%" W x 2042" D. (23%" D including cup). Shpg. wt. 83 lbs.


E) Mediterranean cabinet. Accepts 2 speakers. Crafted of solids & veneers; simulated wood-grain trim. Dark oak finish. Hardware features Antique Gold finish. Fully assembled and finished. 30%" H x 49%" W x 20%" D. (23%" D including cup.) Shpg. wt. 82 lbs.

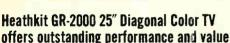
"The picture obtained on the GR-2000 can only be described as superb. The Black (Negative) Matrix CRT, the tuner and i-f strip, and the video amplifier provide a picture equal to that of many studio color monitors."

Popular Electronics, April 1974

"Constructing the GR-2000 is made up of simple tasks...anybody who can follow instructions, solder and use wire cutters is capable of building himself a great television set."

Mechanix Illustrated, December 1974





Total electronic tuning convenience! Simply touch a button on the front panel (or the optional remote control) and the sophisticated programmable digital counter sweeps up or down through any 16 pre-selected stations. And because the tuning is electronic, you eliminate noisy, unreliable turret tuners. Even the channel numbers are displayed electronically, right on the screen. The large, white digits can be positioned anywhere on the screen. They can be adjusted to remain on the screen for up to 1½ minutes, or permanently if you choose. And you can recall them by changing the channel or by tapping the Volume on the remote control.

A 25" (diagonal) color picture second to none! Critics and owners have praised the GR-2000 for a bright, accurate color picture that seems to make programs "come alive". The picture tube provides outstanding brightness and sharpness thanks to its negative matrix and fully-illuminated phosphor dots.

Revolutionary electronics! The GR-2000's circuitry is some of the most sophisticated in the industry. It was the first TV to utilize a fixed IF filter which virtually eliminates adjacent-channel interference—especially important in urban areas crowded with stations. This advanced filter provides ideally-shaped bandpass and—unlike the "traps" used in most sets—it never requires alignment. And the GR-2000 uses other advanced circuitry to assure superior performance—improved signal circuits for greater clarity and definition, DC-controlled contrast for reduced interference, an integrated circuit color amplifier for more precise,



The "heart" of the GR-2000 is the channel selector circuit board. It provides the direct electronic tuning, the dot generator for color alignment, and positions and controls the channel display.



\$599⁹⁵

realistic tints, and an IC automatic gain control for excellent sensitivity, selectivity and noise rejection. You get a consistently excellent picture year after year. And the audio portion of the GR-2000 gives you great sound too, especially if you use the hi-fi output jack to connect it to your stereo system.

Easy and fun to build! The completely illustrated assembly manual makes it easy to feel the pride of "building it yourself." Almost all the circuitry mounts on plug-in printed circuit boards and factory-fabricated wiring harnesses minimize point-to-point wiring. There's even a test meter (included) so you can check your progress each step of the way.

Save money on service! Because you build the set, you can service it. All the circuitry you need is built in — a digital-design dot generator, circuits for purity and convergence adjustments, vertical and horizontal centering circuits and a test meter. Much of the circuitry is accessible by pulling out the service drawer. You can keep your set in peak-performing condition with less expense.

Optional accessories make your set even more enjoyable! The optional Clock Module adds the time to the on-screen channel readout. The time appears in 1" digits beneath the channel and the clock can be set for 4 or 6-digit readout in 12 or 24-hour formats.

The FREE remote control included with your purchase provides wireless selection of the channel, volume, tint, color intensity — it even turns the set on and off!

You can custom-mount your GR-2000 in a wall or your own installation, or you can order one of our fine-furniture cabinets from page 92.

And, if you want the incomparable performance of the GR-2000 in a more compact cabinet, look at the GR-2050 on the next page. It uses exactly the same chassis but with a smaller 21" (diagonal) screen. Shpg. wt. 147 lbs.

GR-2000 SPECIFICATIONS: Picture Tube: 25'' (diagonal), Viewing Area: 315 sq. in. Deflection: Magnetic, 90 degrees. Antenna Input Impedance: VHF: 300 Ω balanced or 75 Ω unbalanced. UHF: 300 Ω balanced. Tuning Range: TV channels 2 through 83. (Preset any 16), Hi-Fi Output: Output Impedance: 2000 Ω . Frequency Response: ± 1 dB, 50 to 15 kHz. Harmonic Distortion: Less than 1% at 1 kHz. Output Voltage: greater than 1.0V rms. Audio Output: Output Impedance: 4 Ω or 8Ω . Output Power: 2 watts. Mounting Dimensions: 201%'' H x 291%'' W x 213%'' D. Power Requirement: 110 to 130 volts AC, 60 Hz, 200 watts. Net Weight: 112 lbs.

Popular-size TV's Recorder and Accessories





GR-2050 21" Diagonal Measure Color TV Kit with FREE GRA-2000-6 Remote Control

Offers the same fine features and specifications as the GR-2000, but in the popular 21" Screen Size See GR-2000 description on

page 93. Dimensions, 19" H x 271/2" W x 19" D. Order FREE Remote Control. See page 90 for details.



Small Screen TV with Outstanding Features and Performance!

Both the GR-500 and GR-400 feature precision in-line gun color tubes with negative matrix screen for outstanding contrast and brightness. Have on screen channel display, auto-matic fine tune, four tuner circuits, instant-on, hi-fi output jack, and speaker defeat switch. Kit GR-500, less cabinet, 19" Diag-

GRA-403-18, roll-around cart. 22" H x 27" W x 15%" D, Shpg. wt. 17 lbs., UPS ...21.95 LAST CALL on our compact GR-400 Color TV. 17" Diagonal measure color TV set has the same fine features as the GR-500 above.

Carry Anywhere B&W 12" Diagonal Portable TV CALL

The GR-104C is a really versatile performer. At home, it plugs into a wall outlet. In your car, camper or boat, it works directly from your 12-volt battery system. Outdoors, you can use it anywhere with its optional self-contained battery pack. Any way you use it, you'll get a crisp, clear black-andwhite picture of excellent quality.

Has a regulated power supply for drift-free operation, all-channel detent tuning, lighted channel indicator, telescoping antenna for VHF and a loop antenna for UHF. The VHF and UHF tuners are factory assembled and aligned. The optional battery pack features an automatic recharging circuit. Rugged high-impact case with carrying handle for easy portability. $11\frac{1}{2}$ " H x $15\frac{3}{4}$ " W x $9\frac{3}{4}$ " D.



Here's the newest Sony Betamax videorecorder you've heard so much about, and now with its built-in timer, it's even more versatile! You can record shows as you watch them, record from a different channel than the one you're watching, or with the timer, even record a show while you're away! Just set the timer to turn on and start the machine when you're not there. It will record and shut itself off automatically, and when you return, you can watch your program! It even includes a remote pause/start control so you can hold recording during commercials or pauses and restart it right from your easy-chair. Uses the new 3-hour as well as standard 2-hour video cassettes which can be erased and used over and over again. The Betamax hooks up easily to any color or black-and-white TV.

GDP-8600, Shpg. wt. 45 lbs. Motor Freight960.00 GDA-1230-2, 2-Hour Videocassettes. Shpg. wt. 1 lb. each 16.95 GDP-8601, 3-Hour Videocassettes. Shpg. wt. 1 lb.each 20.95


2 NEW! Sanyo VC-1600X High-Sensitivity Video Camera. High-resolution black-andwhite TV picture ideal for security and surveillance uses. Can also make tapes when used with a VCR with video input. Excellent for use in businesses, stores, anywhere remote monitoring is effective. With 50-ft. cable and connectors. For 117 VAC, 60 Hz. Fully Assembled.

3 NEW! Sanyo VM-4209 High-Performance Video Monitor. Use with camera above for an outstanding monitoring and security system. Has 9" diagonal viewing area, high-resolution black-and-white picture. Rugged steel cabinet, 8%" W x 9%" H x 9%" D. For 117 VAC, 60 Hz.

COMBO OFFER - SAVE \$49.95! Camera and Monitor Together. With all cables and connectors. If purchased separately, \$429.90.

Antennas and Accessories for better reception





"Super Antenna." 60-element VHF-UHF-FM has 171" boom and 109" turning radius. Includes removable FM blocking elements. Less mast and cable, Motor Freight. GDS-1461, 75 ohms, Shpg. wt. 34 lbs.84.95

"Deluxe Fringe Antenna." Not shown. Has 131" boom, 80" turning radius. Less mast and cable.

GD-1441, 300 ohms, Shpg. wt. 9 lbs. UPS39.95 GDS-1441, 75 ohms, Shpg. wt. 42 lbs. UPS44.95

Cornelf-Dubilier Antenna-Rotor System. Consists of control box and rugged outdoor rotor. Has heavy-duty 1-rpm rotor with automatic stop and instant reverse; solid-state control box with 360° rotor control. For antennas to 150 lbs. For 120 VAC, 60 Hz. Requires 5-wire cable (not supplied).

CB Trap Filter. Cuts out CB interference for improved reception. Connects to TV antenna terminals. 300 ohms.

CD-1239, Fully Assembled. 1 lb.6.95 75/300 Ohm Transformer/Splitter. With pre-attached leads. &B-298, 1 lb. 4.95

300/75 Ohm Matching Transformer. For use with coax cable. GD-1054, Shpg. wt. 1 lb.3.95 Coax Cable. 100-ft. 75-ohm with antenna boot, connectors installed. GD-328, Shpg. wt. 4 lbs.10.95

World Radio History

Great gift ideas from Heath!



■ Deluxe 10-Level Chess Challenger

This advanced new Chess Challenger REALLY gives you a game! Play it on any level from beginner to expert, do chess puzzles (mate in two move problems), even play chess by mail and the computer will "think" for 24 hours before making a response! Each playing level varies the computer's response time, i.e., expert — 11 minutes; advanced — 6 minutes, etc. The computer analyzes as many as 3,024,000 chess positions to make the best response. Random selection varies moves from game to game for continually fascinating and challenging play! You can even change levels of play at any time during the game! Has moves for pawn promotion, en passant capture, castling — and the computer will not make or permit illegal moves. Also has audible beep to indicate computer is ready to move,



Learn about electronics, computers and more. These experimenter kits are safe - no soldering; the parts snap in. Choose from three fun-to-learn versions. Less batteries.

memory recall, position verification, LED display and keyboard. In handsome solid-walnut case, includes carved wood, magnetized French chess pieces. For 120 VAC, 60 Hz. Fully assembled.

Checker Challenger with four levels

An ultimate partner for any checker player from beginner to expert. Checker Challenger features 4 levels of play from basic to expert, random computer responses that vary every game, selection of offense or defense, verification of checker positions. For even more fun and excitement, you can change levels of play during the game! You can also set up problem situations for the computer to solve. Has keyboard entry of moves, digital display. Includes computerized board and checker pieces. For 120 VAC, 60 Hz. Fully assembled.

Famous Logix Experimenter Kits

Computer Kit includes all the parts needed to build a basic computer and do 50 programs including weather predicting, math calculations, chess and electronic music.

5 Basic Electric Lab Kit. Build and experiment with telephone systems, electromagnets, motors, burglar alarm, compass, microphone, lots more, includes 135 experimenter parts.

[6] Super Electronics Kit. Solid-state lab experimenter kit with fully illustrated manual for over 100 experiments including AM and Shortwave radios, burglar alarms, pollution detector and more.

JKP-1224, Shpg. wt. 3 lbs. 16.95



Klima-The perfect environment for opt Light and heat are controlled automa Has built-in moisture sensor and watering meter. 24-hour light timer. The electronic control panel is fully assembled — only mechanical assembly is required. 51" W x 26" D x 28" H.

Kit GD-2225, 98 lbs. (see note below) 279.95 GDA-2225-1, Optional Base. 55 lbs. 69.95

Note: If you purchase the Klima-Gra and optional base at the same time, shipping and handling for both items is only \$20.00. If you order them separately, shipping and handling is \$20 for each item. So you can SAVE \$20 by ordering the Klima-Gro and base together. Shipping is via motor freight from Charlotte, Michigan, Include your phone number on order for notification of arrival. Arrangements for home delivery may be made at no extra charge in most cases. No COD orders. Continental U.S. only.



All-Purpose **Digital Readout** Thermometer

Provides temperature readout over a range from 32°F to 212°F (or switch to read 0-100°C) in 1/10th degree increments. Power is supplied by a standard 9V battery. A flashing decimal point provides a

low battery warning. Fully assembled. Less battery.

Visit your Heathkit Electronic Center (Units of Schlumberger Products Corporation) and see our Complete Product Line.

Parts and service available, (Retail prices on some products may be slightly higher.) ARIZONA — Phoenix, 65017 2727 W. Indian School Rd. 602-279-6247

CALIFORNIA - Anaheim, 92805 330 E. Ball Rd, 714-776-9420 El Cerrito, 94530 6000 Potrero Ave. 415-236-8870 Los Angeles, 90007 2309 S. Flower St. 213-749-0261 Pomona, 81767 1555 N. Orange Grove Ave. 714-623-3543 Redwood City, 94063 2001 Middlefield Rd. 415-365-8155 Sacramento, 95825 1860 Fulton Ave. 916-486-1575

San Diego (La Mesa, 92041) 8363 Center Dr. 714-461-0110 Rockville, 20852 5542 Nicholson Lane 301-881-5420 San Jese (Campbell, 95008) 2350 S. Bascom Ave. 408-377-8920 Woodland Nills, 91364 22504 Ventura Blvd. 213-883-0531 COLORADO - Oenver, 80212 5940 W. 38th Ave. 303-422-3408

CONNECTICUT - Hartford (Avon, 06001) 395 W. Main St. (Rte. 44) 203-678-0323 FLORIOA - Miami (Hialeah, 33012) 4705 W. 16th Ave. 305-823-2280 Tamps, 33614 4019 West Hillsborough Ave. 813-886-2541 GEORGIA - Atlanta, 30342 5285 Roswell Rd. 404-252-4341 ILLINOIS — Chicago, 60645 3462-66 W. Devon Ave. 312-583-3920 Chicago (Downers Grove, 60515) 224 Ogden Ave. 312-852-1304 INOTANA -- Indianapolis, 46220 2112 E. 62nd St. 317-257-4321

KANSAS — Kansas City (Mission, 66202) 5960 Lamar Ave. 913-362-4486 KENTUCKY - Louisville, 40243 12401 Shelbyville Rd. 502-245-7811

LOUISIANA — New Orleans (Kenner, 70062) 1900 Veterans Memorial Hwy. 504-722-6321 MARYLANO — Battimore, 21234 13 E. Joppa Rd, 301-661-4446

MASSACHUSETTS — Boston (Peabody, 01960) 242 Andover St. 617-531-9330 Boston (Wellesley, 02181) 165 Worcester Ave. (Rt. 9 just west of Rt. 128) 617-237-1510

MICHIGAN - Detroit, 48219 18645 W. Eight Mile Rd. 313-535-6480 E. Oetroit, 48021 18149 E. Eight Mile Rd. 313-772-0416 MINNESOTA - Minneapolis (Hopkins, 55343) 101 Shady Oak Rd. 612-938-6371

St. Paul, 55106 1645 White Bear Ave. 612-778-1211

MISSOURI - St. Louis (Bridgeton) 63044 3794 McKelvey Rd. 314-291-1850 MEBRASKA — Omaha, 68134 9207 Mapie St. 402-391-2071

NEW JERSEY — Fair Lawn, 07410 35-07 Broadway (Rte. 4) 201-791-6935 Ocean, 07712 1013 State Hwy. 35, 201-775-1231

NEW YORK — Burfalo (Amherst, 14226) 3476 Sheridan Dr. 716-835-3090 Jericho, Long Island, 11753 15 Jericho Turnpike 516-334-8181 Rochester, 14623 937 Jefferson Rd. 716-244-5470 White Plains (North White Plains, 10603) 7 Reservoir Rd. 914-761-7690

OHIO — Cincinnati (Woodlawn, 48218) 10133 Springfield Pike 513-771-8850 Cleveland, 44129 5444 Pearl Rd, 216-886-2590

Columbus, 43229 2500 Morse Rd. 514-475-7200 Teledo, 43618 48 S. Byrne Rd. 419-537-1887 OKLAHOMA — Oxlahoma City, 73112 2727 Northwest Expressway, 405-848-7593 PENNSYLVANIA - Philadelphia, 19149 6318 Roosevelt Blvd, 215-288-0180 Frazer (Chester Ce.) 19355 630 Lancaster Pike (Rt. 30) 215-647-5555 630 Lancaster Pike (Rt. 30) 215-647-5555
Pittsbergh, 18235
3482 Wm. Penn Hwy. 412-824-3564
RH00E ISLANO — Previdence (Warwick, 02886)
558 Greenwich Ave. 401-738-5150
TEXAS — Oallas, 75201
2715 Ross Age. 214-826-4053
Houston, 77027
3705 Westhelmer 713-623-2090 San Antonio, 78216 7111 Bianco Road 512-341-8876 UTAH - Salt Lake City (Midvale, 84047) 58 East 7200 South. Opening Mid-November VIRGINIA - Alexandria, 22303 6201 Richmond Hwy. 703-765-5515 Norfelk (Virginia Beach, 23455) 1055 Independence Blvd. 804-460-0997 WASHINGTON - Seattle 98109 505 8th Ave., N. 206-682-2172 WISCONSIN — Witwaukee, 53215 5215 W. Fond du Lac 414-873-8250



Commercial-Size 22" x 42" Playfield

Bright-Red 6-Digit **LED Scoring Display**



Only

Features a "skill" control for beginners or advanced players

Bally® Electronic Home Pinball Computer Kit

Here's the world-famous, computer-controlled Bally pinball machine in easy-tobuild, money-saving kit form from Heath. Build it for years of delightful family entertainment. Features automatic scoring and a computer synthesizer that plays seven different tunes when extra scores or bonuses are won. The computer memory keeps track of up to four players and displays scores automatically. Ball return and bonus balls are also automatic. "Thumper Bumpers," "Sling-Shots" and player-controlled flippers give you plenty of ball action. A "skill" control lets you program the machine for beginner or advanced playing levels. Uses components of commercial machine quality For 120 VAC, 60 Hz.

Channel F — Video games

Always a challenge, the exciting Fairchild Channel F is the one video game that doesn't grow obsolete. New challenges await by simply changing one Videocart™ cartridge (order at right) for another. FCC Type Approved. Fully Assembled.

Model GD-1240, Unit only.

Shpg. wt. 10 lbs. 129.95

Videocart™ Channel F Game Cartridges GDA-1240-1, Tic-Tac-Toe, Shooting-Gallery, GDA-1240-7, Math Quiz (Mult. & Div.)
Doodle, Quadra-Doodle, (1 player)

GDA-1240-8, Masic numbers logic GDA-1240-2, Desert Fox Tank Battle (2 players), Shooting Gallery (1 player) GOA-1240-3, Blackjack and Double-Black-jack (1 or 2 players) GDA-1240-4, Spitfire (1 or 2 players) GDA-1240-5, Spacewar (2 players)

GDA-1240-6, Math Quiz (Add & Subtract) GDA-1240-8, Magic numbers logic games GDA-1240-9, Dragstrip (1 or 2 players) GDA-1240-10, Maze Games (1/2 players) GDA-1240-11, Backgammon (2 players) GDA-1240-12, Baseball (2 players) Each Cartridge, Shpg. wt. 1 lb.19.95

handy index

Ordering Information pages 48-51 AIRCRAFT: strobe, clock/timer, navigation computer

AMATEUR RADIO: digital ssb, cw,
2-meter FM, novice gear, antennas
and accessories wiper delay, emergency strobe

COMPUTERS: kit and assembled peripherals, hardware and software, CRT
terminal, floppy disk systems

64-75

EDUCATIONAL: books, self-instruction
programs, trainers

81-89

HEATHKIT ELECTRONIC CENTERS

95 HOME PRODUCTS: air cleaners, light switches, greenhouse, clocks, weather

instruments, security, radios, intercoms, instruments, security, radios, intercoms, metal locators 2-11
INSTRUMENTS: oscilloscopes, frequency counters, generators, VOM's, VTVM's, power supplies, testers, probes, accessories 42-47, 52-63
MARINE: depth finders, chart recording depth sounder, radio direction finder 39, 40
R/C MODELING: single and dual stick systems, accessories, plane 14, 15
STEPEO HI-Fit: receivers, amolifiers. TOOLS .. WARRANTIES



New Rechargeable **Portable Fluorescent Light**

\$9795 Ideal for outdoor uses. especially handy for R-V's, trailers, motor homes, tents, etc.

Compact, ruggedly built portable light provides bright fluorescent illumination anywhere you need it! The built-in rechargeable battery and separate preassembled battery charger let you use it for hours, then simply plug it into an AC outlet (or your car's lighter socket with optional adapter below) to restore full power. Has bright non-glare fluorescent tube; lightweight, portable case with carrying handle. 31/8" W x 93%" H x



Heathkit Two-Way **Telephone Amplifier**

To answer the phone, just press the Power Button; to hang up. press it again. Voice-activated circuitry instantly switches from talk to listen. The built-in microphone lets you talk from up to 10-ft. away. The GD-1112 requires an external phone for operation and includes a 1/4" diameter phone plug and a 13/4" square four-pin phone

plug for easy installation. Operates on one 9-volt battery (not supplied) and comes with 6' of 4-conductor cable. $2\frac{1}{2}$ " H x $8\frac{1}{2}$ " W x $5\frac{3}{4}$ " D. Good-looking plastic cabinet may be used on desk or wall-mounted.

Customer-owned equipment connected to telephone lines may be subject to local tariff.

All prices quoted are Mail Order, Net F.O.B. Benton Harbor, Michigan and apply to the United States and Possessions only. Prices and Special Offers herein effective Oct. 23, 1978 thru Dec. 31, 1978. Prices and specifications subject to change without notice. Printed in U.S.A. The Heath Company cannot be responsible for typographical or pictorial errors. The Heath Company cannot be responsible for typographical or pictorial errors.

HEATH

Schlumberger

HEATH COMPANY BENTON HARBOR, MICHIGAN 49022

POSTMASTER: If undeliverable, please do not return.