


# POWER GRID TUBES QUICK REFERENCE CATALOG EIMAC division of varian



Contents				Pa	ge
Eimac Facilities		<i>.</i>			1
Eimac Tube Nu	mberi	ing System			6
Eimac Replacer	nent <sup>-</sup>	Гubes			7
Diodes	 7		 7		7
Triodes		<i></i>			8
UHF 2C39A	8	7289/3CX100A5	9	8533	10
2C39WA 7211	8	8250/3CX100F5 7815R/3CPX100A5	9 9	8745 8755	10 11
7815/3CPN10A5	8	7855	10	8756	11
7698 INTERNAL ANODE	9	8403	10	8757	17
254W 5867A	11 12	6580 8163/3-400Z	12 12	3-500Z 8164/3-1000Z	13 13
6569 EXTERNAL ANODE	12 5. FOR	CED AIR COOLED			
8283/3CX1000A7	13	8162/3CX3000F7	15 15	8160/3CX10,000A7	
8161/3CX2500A3 8251/3CX2500F3	13 14	3CX5000A3 3CX5000H3	15 15	3CX15,000A3 3CX15,000H3	17 17
3CX2500H3 8238/3CX3000A1	14 14	8158/3CX10,000A1 8159/3CX10,000A3		3CX20,000A3 3CX20,000H3	17 17
8239/3CX3000F1	14	3CX10,000H3	16	6697A	18
3CX3000A7 EXTERNAL ANODE	15 WATI	ER COOLED			
8240/3CW5000A1	18	3CW10,000A3	19	3CW20,000H3	20
8241/3CW5000F1 8242/3CW5000A3	18 18	3CW10,000H3 3CW20,000A1	19 20	3CW25,000A3 3CW30,000H3	21 21
8243/3CW5000F3	19	3CW20,000A3	20	3CW40,000H3	21
3CW5000H3 EXTERNAL ANODE	19 E, VAP(	3CW20,000A7 DR COOLED	20	6696A	21
3CV30,000A1 3CV30,000A3	22 22	3CV30,000H3	22	7480	22
Tetrodes					23
INTERNAL ANODE				_	
8165/4-65A 4D21/4-125A	23 23	5D22/4-250A 6156	23 24	7527 6775	24 24
6155	23	8438/4-400A	24	8166/4-1000A	25
EXTERNAL ANODE	=, CONI 25	8560A	25	4CS250HA	26
7843	25 = EOB	4CS250H	26		
EXTERNAL ANODE 4CX125C	26	7609	28	8168/4CX1000A	31
4CX125F 6816	26 26	8245/4CX250K 8246/4CX250M	28 28	8352/4CX1000K 4CX1500A	31 31
6884	26	4CPX250K	29	8660/4CX1500B	31
7034/4X150A 7035/4X150D	27 27	8167/4CX300A 4CX300Y	29 29	8169/4CX3000A 8170/4CX5000A	32 32
8172/4X150G	27	8072	29	4CX5000J	32
8296/4X150R 8297/4X150S	27 27	8121 8122	30 30	8170W/4CX5000R 8171/4CX10,000D	32 33
7203/4CX250B	27	8321/4CX350A	30 30	8281/4CX15,000A 4CX15,000J	33 33
7204/4CX250F 8621/4CX250FG	27 28	8322/4CX350F 4CX600B/F	30	8349/4CX35,000C	33
7580W/4CX250R EXTERNAL ANODI	28 F WAT	4CX600J FR COOL FD	30	4X500A	34
4CW800B	34	4CW25,000A	35	4CW250,000A	36
4CW800F 8244/4CW2000A	34 34	4CW50,000E 4CW100,000D	35 35	4CW250,000V 8249/4W300B	36 36
4CW10,000A	34	4CW100,000E	35	8173/4W20,000A	36
EXTERNAL ANODI 4CV1500B	36	4CV50,000E	37	4CV100,000E	38
4CV8000A 4CV20,000A	37 37	4CV75,000A 8351/4CV100,000C	38 38	4CV250,000A 4CV250,000V	38 38
4CV35,000A	37	0001,401100,0000	-	400 200,0000	-
Pentodes					39
4E27A/5-125B 175A	39 39	8295/172 8295A	40 40	5CX3000A 8576/264	41 41
177WA	39	8432	40	290	41
5-500A	39	5CX1500A	40		
Pulse Modulato					42
6C21 8252/4PR60B	42 42	8247/4PR125A 8248/4PR250C	42 43	8189/4PR1000A 8189/4PR1000B	43 43
8252W/4PR60C 8187/4PR65A	42 42	8188/4PR400A	43	284	43
Sockets and Ac		rior			44
					-
Vapor Phase Co			• • •		47 42
Heat Dissipatin	_				48
Preformed Con	tact F	inger Stock			48
Vacuum Switch	ies				48
Data Request C	ards				49
Sales Office Lis	ting				50



# EIMAC division of Varian POWER GRID TUBES

EIMAC Division of Varian manufactures a complete line of vacuum tubes and accessories, including rectifiers, triodes, tetrodes, pentodes, pulse modulators, and associated equipment.

When Eitel-McCullough, Inc., merged with Varian Associates in 1965, the brand significance of the widely-known EIMAC symbol was retained, and EIMAC now operates as a division of Varian's Electron Tube and Device Group. EIMAC employs over 800 persons at the division's main plant in San Carlos, California, and another 350 at a recently-expanded factory in Salt Lake City, Utah.

Major production activity at the San Carlos plant covers the manufacture of ceramic / metal triodes, tetrodes and pentodes; glass and ceramic envelope tubes and a wide line of planar triodes are major production items at the Salt Lake City plant.


These two factories, among the most modern electronic tube production facilities in the country, have


all manufacturing areas designed on a "flow" system for maximum efficiency. Clean rooms for critical assembly work are ventilated with filtered and pressurized air, for maximum tube yield and reliability. Giant EIMAC-developed rotary vacuum pumps are in operation to produce high vacuums in thousands of tubes per day. Facilities for fabricating and processing ceramic materials include some of the most modern equipment available. Extensive environmental test equipment is also available for checking tube performance under unusual conditions of shock, vibration, humidity, and high altitude.

Quality assurance procedures are very rigid, and include both operator surveillance, batch sampling, and statistical controls.


The division's tube development and circuit techniques laboratories are especially designed for production of experimental tube types and for modification of existing designs to meet special customer requirements.

Applications and marketing services are available from division headquarters in San Carlos, or from any of the 16 Varian Electron Tube and Device Group field offices throughout the country.





- 1. Hand-winding grid for 4CX250B—San Carlos
- 2. Sealing tube structure on glass lathe—Salt Lake City
- 3. Metallizing ceramic blanks in hydrogen furnace—San Carlos
- 4. Nitrogen atmosphere welder—San Carlos








- 5. Carburizing 4-400A filaments—Salt Lake City6. Aging racks—San Carlos

- 7. Measuring tube linearity—San Carlos
  8. Rotary exhaust furnaces—San Carlos
  9. Curve plotter in development laboratory—San Carlos









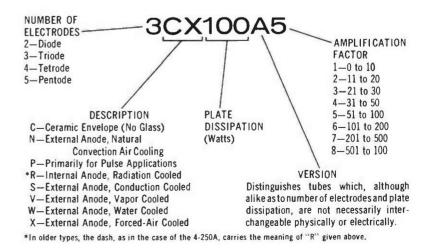
 Aerial view of development and manufacturing plant in San Carlos, California: over 150,000 square feet. The EIMAC Salt Lake City facility occupies another 100,000 square feet.

## **Eimac Power Grid Tube Numbering System**

Since 1945 all new tube types developed by Eimac have been given a type number chosen according to a coded number system. This system is designed to convey descriptive information about the tube.

In general, the type numbers consist of: a numeral indicating the number of electrodes, one or more letters denoting special characteristics, a numeral representing the plate dissipation, and a final letter to distinguish the tube from others bearing similar preceding letters and numerals. Triode types carry an additional number to indicate their approximate amplification factor.

To illustrate the method of coding and the information the type number conveys, a 100-watt, ceramic, external-anode, forced-air cooled Eimac triode, type number 3CX100A5, is broken down as follows:



This group of Eimac Power Grid Tubes are recommended for direct replacement only, and not for new equipment design.

## **DIODES AND RECTIFIERS**

INTERNAL ANODE 2-25A 253 2-50A 2-240A 8020/100R 250R 2-150D

2-2000A

EXTERNAL ANODE

2X1000A 2X3000F

MERCURY VAPOR

RX21A KY21A

#### **TRIODES**

INTERNAL ANODE 25T 3-200A3 35T 250TH 35TG 250TL 826 304TH 75TH 304TL 75TL 450TH 100TH 450TL 100TL 750TL 152TH 1000T 152TL 1500T 592 2000T

The following Eimac Power Grid Tubes are current for new equipment design.

# **DIODES**



## 2-01C

A general-purpose UHF instrument diode capable of maintaining an accuracy of  $\pm 1$  db to 700 megacycles. This diode is well suited to probe mounting and is useful as an indicator at frequencies as high as 3000 megacycles. The 2-01C is cooled by convection and radiation.

#### **MAXIMUM RATINGS**

PEAK INVERSE 0.001 ampere PLATE DISSIPATION 0.1 watt

#### **CHARACTERISTICS**

Cathode: Oxide-coated, unipotential Heater: Voltage

5.0 volts Current 0.31 to 0.39 ampere Max. Seal Temp. 175 °C 1.813 inches Length Diameter Net Weight 0.563 inches 0.2 ounce



## 322

The 322 is a ceramic and metal diode. This tube is widely used in T-R networks and as a demodulator in VHF omni range equipment.

## **MAXIMUM RATINGS**

PEAK INVERSE 800 volts PLATE CURRENT 0.125 amperes PLATE DISSIPATION 100 watts

#### **CHARACTERISTICS**

Cathode: Oxide-coated, unipotential Heater:
Voltage 6.3
Current 0.9 to 1.0 6.3 volts 0.9 to 1.0 amperes Capacitance (Cpk)
Base
Socket
Max. Seal Temp.
Max. Anode-Core Temp. 3.1 to 3.8 pf Coaxial Special 250 °C 250 °C 2.75 inches Length Diameter Net Weight 2.5 ounces

UHF



## 2C39A

The 2C39A is a ceramic-metal high-mu planar triode with a plate dissipation rating of 100 watts, designed for use as a power amplifier, oscillator, or frequency multiplier at frequencies to above 2500

PLATE DISSIPATION 100 watts FREQUENCY FOR MAXIMUM RATINGS 2500 MHz COOLING Forced Air

#### **CHARACTERISTICS**

Cathode: Oxide-coated, unipotential Coaxial Base Socket Maximum Seal Temp. Maximum Anode Core Temp. Maximum Height Maximum Diameter Net Weight Heater: Voltage Current Special 250 °C 250 °C 6.3 volts 0.95 to 1.10 amperes Capacitances: Grid-Cathode Grid-Plate Plate-Cathode 2.75 inches 1.27 inches 5.60 to 7.60 pf 1.86 to 2.16 pf 0.035 pf 2.5 ounces

				Maximun	Rating	5	Typical Operation				
	ss of eration	Type of Service	Plate Voltage (volts)	Cathode Current (amps)	Plate Diss. (watts)	Grid Diss. (watts)	Plate Voltage (volts)	Plate Current (amps)	Drive Power (watts)	Output Power (watts)	
С	Radio-F	requency Power Ampli	fier 1000	0.125	100	2.0	800	0.08	6.0	27	
С		odulated Radio-Freque aplifier or Oscillator	ncy 600	0.10	70	2.0	600	0.065	5.0	16	
C	Radi	o-Frequency Oscillator	800	0.125	100	2.0	900	0.09	_	12	



## 2C39WA

The 2C39WA is essentially the same as the 2C39A planar triode. It is recommended for replacement in equipment calling for this type.

PLATE DISSIPATION 100 watts FREQUENCY FOR MAXIMUM RATINGS 2500 MHz Forced Air

#### **CHARACTERISTICS**

Base Socket Maximum Seal Temp. Maximum Anode Core Temp. Maximum Height Maximum Oiameter Cathode: Oxide-coated, unipotential Heater: Voltage Special 250 °C 250 °C 2.75 inches 1.27 inches 6.3 volts 0.95 to 1.10 amperes Current Capacitances: Grid-Cathode Grid-Plate 5.60 to 7.60 pf 1.86 to 2.16 pf 0.035 pf Net Weight

	Plate-Cathode 0.03	5 pf	Maximun	n Rating			Typical (		o ounce
	ss of Type of Service eration	Plate Voltage (volts)	Cathode Current (amps)	Plate Diss. (watts)	Grid Diss. (watts)		Plate Current (amps)	Drive Power (watts)	Output Power (watts)
С	Radio-Frequency Power Amplifier	1000	0.125	100	2.0	800	0.08	6.0	27
С	Plate-Modulated Radio-Frequency Amplifier or Oscillator	600	0.10	70	2.0	600	0.065	5.0	16
С	Radio-Frequency Oscillator 2500 MHz	800	0.125	100	2.0	900	0.09		12



## 7211

A planar triode featuring one third more cathode current than the 3CX100A5. The 7211 is of all ceramic-metal construction. The plate-grid ceramic is longer than the 3CX100A5 making the tube more useful in pulse service or high altitude environments. Power output of 30 watts is available at 2500 MHz.

PLATE DISSIPATION 100 watts FREQUENCY FOR MAXIMUM RATINGS 2500 MHz COOLING Forced Air

#### **CHARACTERISTICS**

Cathode: Oxide-coated, unipotential Heater:
Voltage
Current
Capacitances:
Grid-Cathode
Grid-Plate
Plate-Cathode Coaxial Maximum Seal Temp.
Maximum Anode-Core Temp.
Maximum Height
Maximum Diameter 250°C 250°C 6.3 volts 1.3 amperes 2.75 inches 1.27 inches 8.0 pf 2.25 pf 0.06 pf Net Weight 2.5 ounches

			Maximu	m Ratings	6		Typical	Operation	1
	Class of Type of Service Operation	Plate Voltage (volts)	Plate Current (amps)	Plate Diss. (watts)	Grid Diss. (watts)	Plate Voltage (volts)	Plate Current (amps)	Drive Power (watts)	Output Power (watts)
С	Radio-Frequency Power Amplifie 500 MHz	r 2500	0.19	100	2	900	0.14	9	65
С	Radio-Frequency Power Amplifie 2500 MHz	2500	0.19	100	2	900	0.14	_	30



## 7815/3CPN10A5

This ceramic and metal, UHF, planar triode is designed primarily for use in low-duty pulse applications. It is capable of delivering 1600 watts pulse output power at 3000 MHz at a duty of 0.0025.

The electrical characteristics of the 3CPN10A5 are similar to those of the 3CX100A5. The nominal plate dissipation rating of 10 watts may be exceeded if sufficient additional cooling is provided to maintain the anode and seal temperatures below the specified limits.

PLATE DISSIPATION 10 watts FREQUENCY FOR MAXIMUM RATINGS 3000 MHz COOLING Conduction or Forced Air

#### CHARACTER

Cathode: Oxide-coated, unipotential Heater: Voltage Current

6.0 volts 0.90 to 1.05 amperes Capacitances: Grid-Cathode Grid-Plate 5.60 to 7.00 pf 1.86 to 2.15 pf Plate-Cathode

0.035 pf

RISTICS	
Base	Coaxial
Maximum Seal Temp.	250 °C
Maximum Anode Temp.	250 °C
Maximum Height	2.70 inches
Maximum Diameter	1.195 inches
Net Weight	1.6 ounces

		Max	cimum Pu	lse Ratir	igs	Ту	Typical Pulse Operation			
	class of Type of Service Operation	Plate Voltage (volts)	Plate Current (amps.)	Plate Diss. (watts)	Grid. Diss. (watts)	Plate Voltage (volts)	Plate Current (amps)	Duty	Output Power (watts)	
С	Plate-Pulsed Power Oscillator— 3000 MHz	3,500	3.0	10	2	3,500	3.0	0.0025	1,600	
С	Grid Pulsed Amplifier— 1100 MHz	2500	3.0	10	2	2200	1.9	0.001	2000	

#### UHF



## 7698

A ceramic-metal pulse planar triode usable to 3000 MHz. As a grid-pulsed amplifier at 1100 MHz or a plate pulsed amplifier at 3000 MHz, 2500 watts of power output is attainable. Cooling is by convection and conduction to a suitable heat sink.

PLATE DISSIPATION FREQUENCY FOR MAXIMUM RATINGS 3000 MHz COOLING Conduction and Convection

#### **CHARACTERISTICS**

Cathode: Oxide-coated, unipotential

Voltage Current
Capacitances:
Grid-Cathode
Grid-Plate
Plate-Cathode

6.3 volts 1.3 amperes 8.0 pf 2.25 pf 0.06 pf

Base Maximum Seal Temp. Maximum Anode Temp. Maximum Height Maximum Diameter Net Weight

Coaxial 250°C 250°C 2.276 inches 1.195 inches 1.6 ounces

	Ma	Aximum F	Typical Pulse Operation			ation		
Class of Type of Service Operation	Plate Voltage (volts)	Plate Current (amps)	Plate Diss. (watts)	Grid Diss. (watts)	Plate Voltage (volts)	Plate Current (amps)	Duty	Output Power (watts)
C Plate-Pulsed Power Oscillator— 3000 MHz	3500	5.0	10	2	3500	4.8	0.0025	2500
C Grid-Pulsed Amplifier— 1100 MHz	2000	5.0	10	2	2000	3.0	0.001	2500



## 7289/3CX100A5

The 3CX100A5 ceramic and metal planar UHF triode is intended to supersede all tubes in the 2C39A family. Narrow mechanical tolerances plus exacting electrical testing assure tube-to-tube uniformity.

The tube unilaterally replaces 2C39A's and other associated tube types in most equipments without requiring electrical or mechanical modification.

PLATE DISSIPATION FREQUENCY FOR MAXIMUM RATINGS

100 watts 2500 MHz Forced Air

#### **CHARACTERISTICS**

Cathode: Oxide-coated, unipotential Heater:

6.0 volts 0.90 to 1.05 amperes Current Capacitances : Grid-Cathode Grid-Plate 5.6 to 7.0 pf 1.95 to 2.15 pf 0.035 pf Plate-Cathode

Base Maximum Seal Temp. Maximum Anode-Core Temp. Maximum Height Maximum Diameter Net Weight

Coaxial 250 °C 250 °C 2.701 inches 1.264 inches 2.5 ounces

		Maximum Ratings						Typical Operation			
	ss of eration	ion	Plate Voltage (volts)	Cathode Current (amps)	Plate Diss. (watts)	Grid Diss. (watts)	Plate Voltage (volts)	Plate Current (amps)	Drive Power (watts)	Output Power (watts)	
С	Radio-Fi and Osc	requency Power Amplifier allator — 500 MHz	1000	0.125	100	2	900	0.090	6	40	
С	Radio-Fr or Oscil	equency Power Amplifier lator — 2500 MHz	1000	0.125	100	2	900	0.090		17	
С	Plate-Mo Power	odulated Radio-Frequency Amplifier or Oscillator — 500 MHz	600	0.100	70	2	600	0.065	5	16	



## 8250/3CX1G0F5

The 3CX100F5 ceramic and metal planar UHF triode features narrow mechanical tolerances plus exacting electrical testing assures tube-to-tube uniformity.

PLATE DISSIPATION FREQUENCY FOR MAXIMUM RATINGS 2500 MHz COOLING Forced Air

#### CHARACTERISTICS

Cathode: Oxide-coated, unipotential

Plate-Cathode

Cathode: Oxide-co Heater: Voltage Current Capacitances: Grid-Cathode Grid-Plate 26.5 volts 0.2 to 0.24 amperes 5.6 to 7.0 pf 1.95 to 2.15 pf 0.035 pf

Maximum Seal Temp.
Maximum Anode-Core Temp.
Maximum Height
Maximum Diameter
Nat Waight Net Weight

Coaxial 250 °C 250 °C 2.701 inches 1.264 inches 2.5 ounces

			Maximur	n Rating	5		Typical (	Operation	
	ss of Type of Service eration	Plate Voltage (volts)	Cathode Current (amps)	Plate Diss. (watts)	Grid Diss. (watts)	Plate Voltage (volts)	Plate Current (amps)	Drive Power (watts)	Output Power (watts)
С	Radio-Frequency Power Amplifier and Oscillator — 500 MHz	1000	0.125	100	2	900	0.090	6	40
С	Radio-Frequency Power Amplifier or Oscillator — 2500 MHz	1000	0.125	100	2	900	0.090		17
C	Plate-Modulated Radio-Frequency Power Amplifier or Oscillator — 500 MHz	600	0.100	70	2	600	0.065	5	16



## 7815R / 3CPX100A5

A ceramic-metal UHF planar triode intended for pulse and high altitude applications. It is similar to the popular 3CX100A5 but features a longer grid-anode ceramic insulator with a higher voltage breakdown rating. The pulse ratings are applicable to 70,000 feet altitude making the 3CPX100A5 especially suitable for airborne applications.

PLATE DISSIPATION 100 watts FREQUENCY FOR MAXIMUM RATINGS 3000 MHz COOLING Forced Air

#### **CHARACTERISTICS**

Cathode: Oxide-coated, unipotential

Cathode: Oxide-coa Heater: Voltage Current Capacitances: Grid-Cathode Grid-Plate Plate-Cathode

6.0 volts 0.90 to 1.05 amperes 5.6 to 7.0 pf 1.86 to 2.15 pf 0.035 pf

Base
Maximum Seal Temp.
Maximum Anode-Core Temp.
Maximum Height
Maximum Diameter
Not Weight Net Weight

250 ℃ Coaxial 2.701 inches 1.264 inches 2.5 ounces

		Max	Maximum Pulse Ratings				Typical Pulse Operation				
	lass of Type of Service  Peration		Plate Current (amps.)		Grid. Diss. (watts)	Plate Voltage (volts)	Plate Current (amps)	Duty	Output Power (watts)		
С	Plate-Pulsed Power Oscillator— 3000 MHz	3,500	3.0	100	2	3,500	3.0	0.0025	1.600		
С	Grid Pulsed Amplifier — 1100 MHz	2,000	3.0	100	2	1,700	1.9	0.01	1.500		

UHF



## 7855

The 7855 is a ruggedized, high-mu planar triode of ceramic-metal construction, designed for use as a grid-pulsed, plate-pulsed, or CW oscillator, frequency multiplier, or amplifier in radio transmitting service from low frequency to 3 GHz. In addition to low interelectrode capacitance, high transconductance and high mu, this tube incorporates design features which help to assure frequencystable operation.

PLATE DISSIPATION FREQUENCY FOR MAXIMUM RATINGS 2500 MHz COOLING Forced Air

#### CHARACTERISTICS

	OHAHAO	LINGINGS	
Cathode: Oxide-coated, unipotential Heater: Voltage Current Capacitances:	6.0 volts 1.0 amperes	Base Socket Maximum Seal Temp. Maximum Anode Core Temp. Maximum Height	Coaxial Special 250 °C 250 °C 2.386 inches
Grid-Cathode Grid-Plate Plate-Cathode	6.3 pf 2.5 pf 0.06 pf	Maximum Diameter Net Weight	1.264 inches 2.5 ounces

				Maximur	n Ratings	s		Typical (	Operation	1
C Plate		Type of Service	Plate Voltage (volts)	Plate Current (amps)	Plate Diss. (watts)	Grid Diss. (watts)	Plate Voltage (volts)	Plate Current (amps)	Drive Power (watts)	Output Power (watts)
С		raphy RF Power Amplifier nd500 MHz Oscillator	2500	0.100	100	2.0	900	0.09	6.0	40
С	Plate-	Pulsed RF Amplifier and 500 MHz Oscillator	3500	3.0	35	1.5	3500	3.0	_	2000
С		Pulsed RF Oscillator and 100 MHz Amplifier	2500	3.0	20	1.5	1700	1.9	400*	1500

\*During Pulse



## 8403

The 8403 is a ruggedized, high-mu planar triode of ceramic-metal construction, designed for use as a grid-pulsed, plate-pulsed or CW oscillator, frequency multiplier or amplifier from low-frequency to 3 GHz. A distinguishing characteristic of this tube is its high cathode-current capability. In addition to low interelectrode capacitance, high transconductance and high mu, this tube incorporates design features which help to assure frequency-stable operation.

PLATE DISSIPATION 100 watts FREQUENCY FOR MAXIMUM RATINGS 3 GHz COOLING Forced Air

#### **CHARACTERISTICS**

Cathode: Oxide-coated, unipote Heater: Voltage Current Capacitances: Grid-Cathode Grid-Plate Plate-Cathode	6.3 volts 1.3 amperes 8.0 pf 3.1 pf .065 pf	Base Socket Maximum Anode Temp. Maximum Height Maximum Diameter Net Weight	Coaxial Special 250 °C 2.386 inches 1.195 inches 2.5 ounces
---	---	---	--

		Maximum Ratings				Typical Operation			
Class of Operation		Plate Voltage (volts)	Plate Current (amps)	Plate Diss. (watts)	Grid Diss. (watts)		Plate Current (amps)	Drive Power (watts)	Output Power (watts)
С	RF Power Amplifier and Oscillator	2500	0.150	100	2.0	900	0.140	9.0	65
С	Grid-Pulsed RF Oscillator and Amplifier	2500	5.0 pk	33	2.0	2000	4.0		1000pl



## 8533

The 8533 is a high-mu planar triode designed for use as a grid-pulsed or plate-pulsed oscillator, frequency multiplier, power amplifier or as a switch tube at high plate voltages. Noteworthy differences in this tube as compared to similar types are an extended grid-cathode insulator and a special cathode design, permitting operation with up to 8000 Vdc plate voltage.

PLATE DISSIPATION 100 watts average FREQUENCY FOR MAXIMUM RATINGS 3 GHz Forced Air

#### **CHARACTERISTICS**

Cathode: Oxide-coated, unipotentia Heater: Voltage Current Capacitances: Grid-Cathode Grid-Plate Plate-Cathode	6.3 volts 1.3 amperes 8.0 pf 1.65 pf .06 pf	Base Socket Maximum Envelope Temp. Maximum Height Maximum Diameter Net Weight	Coaxial Special 250 °C 2.701 inches 1.195 inches 2.5 ounces
---	---	--	--

		Maximum Ratings				Typical Operation			
Class Oper	s of Type of Service ration	Plate Voltage (volts)	Plate Current (amps)	Plate Diss. (watts)	Grid Diss. (watts)		Plate Current (amps)	Drive Power (watts)	Output Power (watts)
-	Pulse Modulator or Pulse Amplifier	8000	5.0 pk	100	1.5	_	_	_	_
С	Grid-Pulsed or Plate-Pulsed RF Oscillator and Amplifier	8000	5.0 pk	100	1.5		_	_	



## 8745

A ceramic-metal UHF planar triode intended for pulse and high altitude applications. It is similar to the popular 3CX100A5 but features a longer grid-anode ceramic insulator with a higher voltage breakdown rating.

The pulse ratings are applicable to 70,000 feet altitude making the 8745 especially suitable for airborne applications.

PLATE DISSIPATION 100 watts FREQUENCY FOR MAXIMUM RATINGS 2500 MHz COOLING Forced Air

#### **CHARACTERISTICS**

Cathode: Oxide-coated, unipotential

Cathode: Oxide-co Heater: Voltage Current Capacitances: Grid-Cathode Grid-Plate 6.0 volts 0.90 to 1.05 amperes 5.6 to 7.0 pf 1.86 to 2.15 pf 0.035 pf Plate-Cathode

Base Maximum Seal Temp. Maximum Anode-Core Temp. Maximum Height Maximum Diameter Coaxial 250 C 250 C 2.701 inches 1.264 inches Net Weight

		Mai	cimum Pu	Ise Ratir	igs	Typical Pulse Operation				
	class of Type of Service	Plate Voltage (volts)	Plate Current (amps.)	Plate Diss. (watts)	Grid. Diss. (watts)	Plate Voltage (volts)	Plate Current (amps)	Duty	Output Power (watts)	
С	Plate-Pulsed Power Oscillator— 3000 MHz	3,500	3.0 pk	100	2	3,500	3.0	0.0025	1,600 pk	
С	Grid Pulsed Amplifier — 1100 MHz	2,000	3.0 pk	100	2	1,700	1.9	0.01	1,500 pk	

UHF



## 8755

The 8755 is a miniature, frequency-stable planar triode for advanced airborne and space applications up to 3000 MHz at full ratings. The rugged ceramic-metal pulse tube is designed for high-voltage, high-pulse current operation and features large contact areas for improved electrical paths. The tube may be used as an amplifier or an oscillator and employs an arc-resistant cathode.

PLATE DISSIPATION 150 watts\*
FREQUENCY FOR MAXIMUM RATINGS 3000 MHz
COOLING Forced Air or Conduction

## **CHARACTERISTICS**

Cathode: Arc-Resistant Oxide-coated, unipotential Heater:

Voltage 6.3 volts Socket Socket Special Current 1.3 amperes Maximum Anode Core Temp. 250 °C Maximum Height 1.47 inches Grid-Plate 1.25 pf Maximum Diameter 0.33 inches Plate-Cathode 0.06 pf

٥.			Maximum	Rating:	s	Typical Operation			
Class Opera	ation	Plate Voltage (volts)	Plate Current (amps)	Plate Diss. (watts)	Grid Diss. (watts)	Plate Voltage (volts)	Plate Current (amps)	Drive Power (watts)	Output Power (watts)
С	Grid-Pulsed Oscillator or Amplifier	8000	5.0**	150*	1.5	5000	5.0	1850	7000*
С	Pulse Plate Oscillator or Amplifier	10,000	5.0**	150*	1.5	_			7000
_	Pulse Modulator or Amplifier	8000	5.0 **	150*	1.5		_		

\*\* peak

\*With suitable cooler



## 8756

The 8756 is a miniature frequency-stable planar triode for pulse applications up to 2500 MHz at full ratings. The tube is designed for high pulse current operation.

PLATE OISSIPATION 100 watts (average)
FREQUENCY FOR MAXIMUM RATINGS 2500 MHz
COOLING Conduction or Forced Air

#### **CHARACTERISTICS**

Cathode: Oxide-coated, unipotential Heater:

Voltage 6.0 volts Maximum Seal Temp. 250 °C Capacitances: Maximum Anode Core Temp. 250 °C Maximum Height 1.54 inches Grid-Plate 1.6 pf Maximum Diameter 0.83 inches Plate-Cathode 0.04 pf

	Maximum Ratings				Typical Operation			
Class of Type of Service Operation	Plate Voitage (voits)	Cathode Current (amps)	Plate Diss. (watts)	Grid Diss. (watts)	Plate Voltage (volts)	Plate Current (amps)	Drive Power (watts)	Output Power (watts)
C RF Power Amplifier or Oscillator	2500	0.125	150*	1.5	1250	0.50	3.0	60
C Grid-Pulsed Oscillator or Amplifier	2500	3.0**	150*	1.5	2500	2.0	350	2000p

\*With suitable cooler \*\*Pulse Plate Current



## 8757

The 8757 is a miniature, ceramic and metal planar triode designed primarily for CW amplifier and oscillator application. This tube will also perform well as a grid or a plate-pulsed amplifier or oscillator at frequencies up to at least 3000 MHz.

PLATE DISSIPATION 150 watts
FREQUENCY FOR MAXIMUM RATINGS 2500 MHz
COOLING Conduction or Forced Air

## CHARACTERISTICS

Cathode: Oxide-coated, unipotential Heater:

Voltage 6.3 volts Socket Special Current 1.3 amperes Maximum Anode Core Temp. 250 °C Maximum Height 1.35 inches Grid-Cathode 9.5 pf Maximum Diameter 0.83 inches Plate-Cathode 0.06 pf

01		Maximun	Typical Operation					
Class of Type of Service Operation	Plate Voltage (volts)	Cathode Current (amps)	Plate Diss. (watts)	Grid Diss. (watts)	Plate Voltage (volts)	Plate Current (amps)	Drive Power (watts)	Output Power (watts)
C RF Power Amplifier or Oscillator (2500 MHz)	2500	0.225	150*	1.5	1400	0.215	4.0	100
C Grid Pulse RF Amplifier or Oscillator	2500	5.0**	150*	1.5	2500	3.0	450	1960

\*With suitable cooler \*\*Pulse Plate Current



## 254W

The 254W is a radiation-cooled tube suitable for use as an RF power amplifier, frequency multiplier or oscillator, and as an AF power amplifier and modulator. The tube is widely used in base-station communications equipment and is exceptionally efficient in VHF operation.

INTERNAL ANODE I

PLATE DISSIPATION COOLING

100 watts Radiation

## CHARACTERISTICS

Filament: Thoriated tungsten
Voltage
Current
Capacitances:
Grid-Filament
Grid-Filate
Plate-Filament
C.4-29
Socket
Maximum Height
Maximum Diameter
Net Weight

<u>.</u>			Maximum Ratings					Typical Operation			
Class of Operation	Type of Service	Plate Voltage (volts)	Plate Current (amps)	Plate Diss. (watts)	Grid Current (amps)	Plate Voltage (volts)	Plate Current (amps)	Drive Power (watts)	Output Power (watts)		
C	RF Power Amplifier				(/	(1010)	(ampa)	(watts)	(watts)		
•		4000	0.225	100	0.06	3000	0.165	18	400		
С	Telephony	3000	0.180	85	0.06	2500	0.168	23	335		

#### INTERNAL ANODE



## 5867A

A new medium-mu triode, the 5867A is capable of over one kilowatt input to 100 Mc. It is useful as a Class AB amplifier, Class C amplifier or industrial oscillator, The plate dissipation rating is 375 watts.

PLATE DISSIPATION GRID DISSIPATION COOLING Radiation and Forced Air Filament: Thoriated tungsten Voltage

Current Capacitances: Grid-Filament Grid-Plate

**CHARACTERISTICS** 

5.0 volts 14.1 amperes

7.2 pf 5.6 pf 0.5 pf

Base Socket Maximum Base Seal Temp. Maximum Anode Seal Temp. Maximum Height 5-pin Eimac SK-410 180 °C 220 °C 5.875 inches Maximum Diameter 3.438 inches Net Weight

			Maximum Ratings				Typical Operation				
	rss of Type of Service eration	Plate Voltage (volts)	Plate Current (amps)	Plate Diss. (watts)	Grid Diss. (watts)		Plate Current (amps)	Drive Power (watts)	Output Power (watts)		
С	Radio-Frequency Power Amplifier or Oscillator	4000	0.400	350	30	3000	0.365	27	840		
С	Oscillator, Industrial Application Single Phase, Full Wave Rectifier, Unfiltered	3800	0.360	350	30	2750	0.340	_	685		
С	Oscillator, Industrial Application, Self-Rectified	4500	0.210	350	30	3000	0.180	_	415		



## 6569

The 6569 is a high-mu power triode designed especially for grounded-grid RF amplifier service, but is also capable of good performance in other applications. Because of its high amplification factor and high perveance, the 6569 will give power gains as high as ten in grounded-grid amplifier applications. Because of internal shielding, neutralization is not required

PLATE DISSIPATION FREQUENCY FOR MAXIMUM RATINGS COOLING

250 watts 60 MHz Forced Air

20 watts

#### **CHARACTERISTICS**

Base Socket Maximum Plate Cap Temp. Maximum Height Maximum Diameter Filament: Thoriated tungsten Voltage Current 5.0 volts 14.5 amperes Capacitances: Grid-Filament Grid-Plate Plate-Filament 7.6 pf 3.7 pf 0.10 pf Net Weight

			Maximun	Rating	s	Typical Operation			
	ss of Type of Service eration	Plate Voltage (volts)	Plate Current (amps)	Plate Diss. (watts)	Grid Current (amps)		Plate Current (amps)	Drive Power (watts)	Output Power (watts)
С	RF Power Amplifier Grounded Grid	4000	0.300	250	0.12	3500	0.285	85	805
В	Linear RF Amplifier, SSB, Sup- pressed Carrier, Grounded Grid	4000	0.300	250	0.12	3500	0.270	75	760



## 6580

The 6580 is a 400-watt high-mu power triode designed especially for grounded-grid RF amplifier service, but is also capable of good performance in other applications. Because of its high amplification factor and high perveance, the 6580 will provide power gains as high as ten in grounded-grid amplifier applications. Because of internal shielding, neutralization is not required.

PLATE DISSIPATION 400 watts FREQUENCY FOR MAXIMUM RATINGS 60 MHz COOLING Forced Air

#### **CHARACTERISTICS**

Filament: Thoriated tungsten Socket Maximum Plate Cap Temp. Maximum Height Voltage Current 5.0 volts 14.5 amperes Capacitances 7.6 pf 3.9 pf 0.10 pf Grid-Filament Grid-Plate Plate-Filament Maximum Diameter Net Weight

		Maximum Ratings				Typical Operation			
Class of Type of Service Operation	Plate Voltage (volts)	Plate Current (amps)	Plate Diss. (watts)	Grid Current (amps)	Plate Voltage (volts)	Plate Current (amps)	Drive Power (watts)	Output Power (watts)	
C	RF Power Amplifier Grounded Grid	4000	0.350	400	0.12	3000	0.350	87	745
В	Linear RF Amplifier, SSB, Sup- pressed Carrier, Grounded Grid	4000	0.350	400	0.12	3500	0.300	68	765



## 8163/3-400Z

The Eimac 3-400Z is a new zero-bias triode intended for linear amplifier applications. This tube may be used as a Class B R-F amplifier in either the grid-driven or cathode-driven connection, or two 3-400Z's may be used in push-pull as a grid-driven Class B audio amplifier or modulator. At a plate voltage of 3000 volts 1KW PEP input can be run with a single 3-400Z, providing a power gain of over 20 in the cathode-driven connection.

400 watts MAXIMUM PLATE DISSIPATION FREQUENCY FOR MAXIMUM RATINGS 110 MHz Radiation and Forced Air

#### CHARACTERISTICS

Base Socket Maximum Base Temp. Maximum Plate Seal Temp. Maximum Height Maximum Diameter Net Weight 5-pin, Special Eimac SK-410 200 C 225 C Filament: Thoriated tungsten Voltage Current 5.0 volts 13.5 to 14.7 amperes Capacitances (Grounded Filament): Grid-Filament Grid-Plate Plate-Filament 6.0 to 9.0 pf 4.0 to 5.3 pf 0.11 pf 5.25 inches 3.57 inches 7 ounces

				Maximun	n Ratings		Typical Dperation				
	ss of eration	Type of Service	Plate Voltage (volts)	Plate Current (amps)	Plate Diss. (watts)	Grid Diss. (watts)	Plate Voltage (volts)	Plate Current (amps)	Drive Power (watts)	Dutput Power (watts)	
В	Audio-	Frequency Power Amplifier and Modulator	3000	0.400	400	20	3000	0.666*	26	1310*	
В		Frequency Linear Power fier — SSB Grounded-Grid	3000	0.400	400	20	3000	0.333	32	655	
C	Radio-I	Frequency Power Amplifier and Oscillator	4000	0.350	400	20	3000	0.333	25	730	
С	ı	Plate-Modulated R-F Power Amplifier	3000	0.275	270	20	3000	0.245	18	550	

\*Two tubes

5-pin Metal Shell

Johnson 122-275 170 °C 6.38 inches 3.56 inches 8 ounces

5-pin Metal Shell

Johnson 122-275 170 °C 6.38 inches 3.56 inches

### INTERNAL ANODE



## 3-500Z

The 3-500Z is a compact power triode intended for use as a zero-bias Class B amplifier in audio or radio-frequency applications. Operation with zero grid bias simplifies associated circuitry by eliminating the bias supply. In addition, grounded-grid operation is attractive because a power gain as high as twenty times can be obtained with the 3-500Z in a cathode-driven circuit.

PLATE DISSIPATION 500 watts FREQUENCY FOR MAXIMUM RATINGS 110 MHz COOLING Radiation and Forced Air

#### **CHARACTERISTICS**

Filament: Thoriated tungsten Base Socket Maximum Sea! Temp. 5-pin Special Special Plate 225 °C Base 200 °C 5.875 inches Voltage
Voltage
Current
Capacitances:
Grid-Filament
Grid-Plate
Plate-Filament 5.0 volts 14.5 amperes 7.4 pf 4.1 pf 0.07 pf Maximum Height Maximum Diameter Net Weight 3.438 inches 7 ounces

CI-	SS Of Type of Service		Maximur	n Rating	5	Typical Operation				
Ор	eration	Plate Voltage (volts)	Plate Current (amps)	Plate Diss. (watts)	Grid Diss. (watts)	Plate Voltage (volts)	Plate Current (amps)	Drive Power (watts)	Output Power (watts)	
В	RF Linear Amplifier, Grounded Grid	4000	0.400	500	20	3000	0.370			
В	AF Amplifier or Modulator	4000	0.400					30	750	
C	RF Power Amplifier or Oscillator			500	20	3000*	0.770	25	1420*	
C	RF Power Amplifier Plate	4000	0.350	500	20	3500	0.300	22	850	
	Modulated	3000	0.275	320	20	3000	0.275	25	640	

\*Two tubes



## 8164/3-1000Z

The Eimac 3-1000Z is a zero-bias triode intended for linear amplifier applications. This tube may be used as a class-B R-F amplifier in either the griddriven or cathode-driven connection, or two 3-1000Z's may be used in push-pull as a grid-driven class-B audio amplifier or modulator. At a plate voltage of 3000 volts, 2KW PEP input can be run with a single 3-1000Z, providing a power gain of over 20 in the cathode-driven connection.

MAXIMUM PLATE DISSIPATION FREQUENCY FOR MAXIMUM RATINGS 110 MHz COOLING Radiation and Forced Air

#### CHARACTERISTICS

Filament: Thoriated tungsten 5-pin, Special Eimac SK-510 200 °C 225 °C 7.88 inches 5.25 inches 1.2 pounds Voltage Current 7.5 volts 21.3 amperes Socket Maximum Base Temp. Maximum Plate Seal Temp. Maximum Height Capacitances (Grounded Filament): Grid-Filament Grid-Plate 17.0 pf 6.9 pf 0.12 pf Maximum Diameter Plate-Filament **Net Weight** 

el-	ss of Twos of Service		Maximu	n Ratings	3	Typical Operation				
Ope	eration	Plate Voltage (volts)	Plate Current (amps)	Plate Diss. (watts)	Grid Diss. (watts)	Plate Voltage (volts)	Plate Current (amps)	Drive Power (watts)	Outpu Power (watts	
В	Audio-Frequency Power Amplifier and Modulator	3000	0.800	1000	50	3000	1.340*	42	2570*	
В	Radio-Frequency Linear Power Amplifier—SSB Grounded-Grid	3000	0.800	1000	50	3000	0.670	65		
С	Radio-Frequency Power Amplifier and Oscillator	6000	0.700	1000	50	6000	0.700	57	1360	
c	Plate-Modulated R-F Power Amplifier	4500	0.550	670	50	4500	0.500	35	3300 1765	

\*Two tubes

## EXTERNAL ANODE # FORCED-AIR COOLED

## 8283/3CX1000A7



The 3CX1000A7 zero-bias triode features ceramicmetal construction and a mesh thoriated-tungsten filament. Positive socketing is provided by three breechblock terminal surfaces. This tube is intended for class-B linear amplifier service in either the grid-driven or cathode-driven connection. It is equally attractive for use at audio frequencies or at radio frequencies through the TV broadcast bands. It is recommended for use in new equipment.

PLATE DISSIPATION 1000 watts FREQUENCY FOR MAXIMUM RATINGS 220 MHz

#### **CHARACTERISTICS**

Filament: Thoriated Tungsten Mesh Special, breechblock Eimac SK-860 or SK-870 250 °C 250 °C 4.68 inches 3.36 inches Voltage Current 5.0 volts Socket 34 amperes Maximum Seal Temp.
Maximum Anode Core Temp.
Maximum Height
Maximum Diameter Capacitances (In Shielded Fixture): Grid-Filament Grid-Plate Plate-Filament 35 pf 14 pf 0.08 pf Net Weight

	Manual was a second		Maximu	n Ratings	1				
0	lass of Type of Service peration	Plate Voltage (volts)	Plate Current (amps)	Plate Diss. (watts)	Grid Diss. (watts)	Plate Voltage (volts)	Plate Current (amps)	Drive Power (watts)	Output Power (watts)
В	Radio-Frequency Linear Power Amplifier, Grounded-Grid—SSB	2500	1.0	1000	45	2500	0.800	65	1250



## 8161/3CX2500A3

This popular high-power triode is widely employed in AM, FM, and TV service. Its coaxial filament and grid terminals insure low-inductance connection to these electrodes and allow operation at maximum ratings through 75 MHz. The use of an external forced-air-cooled anode results in a compact structure with high power-handling capability

PLATE DISSIPATION 2500 watts FREQUENCY FOR MAXIMUM RATINGS 75 MHz COOLING Forced Air

#### CHARACTERISTICS

Filament: Thoriated tungsten Base Maximum Seal Temp. Maximum Anode-Core Temp. Maximum Height Maximum Diameter Voltage Current 7.5 volts 49 to 54 amperes Coaxial 175 °C 175 °C 175 °C 8.594 inches 4.156 inches 6.25 pounds Capacitances Grid-Filament Grid-Plate Plate-Filament 29.2 to 40.2 pf 16.8 to 23.2 pf 0.6 to 1.2 pf Net Weight

01			Maximu	n Rating		Typical Operation				
Op	ess of Type of Service eration	Plate Voltage (volts)	Plate Current (amps)	Plate Diss. (watts)	Grid Diss. (watts)	Plate Voltage (volts)	Plate Current (amps)	Drive Power	Output	
В	Audio-Frequency Power Amplifier and Modulator	5000		Partie Service			(amps)	(watts)	(watts)	
C		6000	2.5	2500	150	6000	3.0*	113*	13.000*	
	Radio-Frequency Power Amplifier, and Oscillator	6000	2.5	2500	150	6000	2.00	120		
C	Radio-Frequency Power Amplifier	-	2.0	2300	130	0000	2.08	136	10,000	
	Grounded-Grid 85 to 110 mc.	4000	2.0	2500	150	4000	1.85	1900	7500	
C	Plate-Modulated Radio-Frequency				.00	4000	1.00	1300	7500	
	Power Amplifier	5000	2.0	1670	150	5000	1.25	115	5300	

#### EXTERNAL ANODE # FORCED-AIR COOLED



# 8251/3CX2500F3

This compact, high-power triode has electrical characteristics identical to those of the 3CX2500A3. Coaxial basing is not used, however, and special socketing is not required; conventional grid and filament leads are attached. This tube is frequently employed in industrial-heating or other radio-frequency equipments operating below 30 MHz.

PLATE DISSIPATION 2500 watts FREQUENCY FOR MAXIMUM RATINGS 30 MHz COOLING Forced Air

## CHARACTERISTICS 7.5 volts 49 to 54 amperes

Filament: Thoriated tungsten Voltage Current Capacitances: Grid-Filament Grid-Plate

29.2 to 40.2 pf 16.8 to 23.2 pf 0.6 to 1.2 pf Plate-Filament

Maximum Seal Temp Maximum Anode-Core Temp.
Maximum Height
Maximum Diameter Net Weight

175 °C 175 °C 18.0 inches 3.625 inches 7.5 pounds

			Maximur	n Ratings		Typical Operation				
	ss of Type of Service eration	Plate Voltage volts	Plate Current (amps)	Plate Diss. (watts)	Grid Diss. (watts)	Plate Voltage (volts)	Plate Current (amps)	Drive Power (watts)	Output Power (watts)	
В	Audio Frequency Power Amplifier and Modulator	6000	2.5	2500	150	6000	3.0*	113*	13,000*	
С	Radio-Frequency Power Amplifier and Oscillator	6000	2.5	2500	150	6000	2.08	136	10,000	
С	Plate-Modulated Radio-Frequency Power Amplifier	5000	2.0	1670	150	5000	1.25	115	5300	
_								*Twe	tubes	

Special



## 3CX2500H3

The 3CX2500H3 is an air-cooled ceramic-metal power triode designed primarily for use in industrial radio-frequency heating services. Its air-cooled anode is conservatively rated at 2500 watts of plate dissipation with low air flow and pressure drop. The tube's grid structure is rated at 150 watts making it an excellent choice for severe applications.

PLATE DISSIPATION FREQUENCY FOR MAXIMUM RATINGS 75 MHz COOLING Forced Air

#### **CHARACTERISTICS**

Filament: Thoriated tungsten Voltage Current Capacitances: Grid-Filament Grid-Plate Plate-Filament

7.5 volts 53 amperes (max) 40.2 pf (max) 23.2 pf (max) 1.2 pf (max)

Base Socket Maximum Seal Temp. Maximum Height Maximum Diameter Special 250 °C 18.437 inches 4.156 inches Net Weight 6.5 pounds

		Maximur	n Rating	\$	Typical Operation			
Class of Type of Service Operation	Plate Voltage (volts)	Plate Current (amps)	Plate Diss. (watts)	Grid Diss. (watts)		Plate Current (amps)		Output Power (watts)
C RF Industrial Oscillator	600 <b>0</b>	2.5	2500	150	6000	2.08	136	10,000



## 8238/3CX3000A1

This high-power compact triode was specifically designed to be used in class-AB1 audio-amplifier service. Two tubes will typically deliver 10,000 watts output in such service. The 3CX3000A1 uses coaxial electrode terminals and may be installed or removed with a minimum of delay.

PLATE DISSIPATION GRID DISSIPATION COOLING

3000 watts 50 watts Forced Air

#### **CHARACTERISTICS**

Filament: Thoriated tungsten Voltage Current Capacitances Grid-Filament Grid-Plate Plate-Filament

7.5 volts 49 to 54 amperes 29 pf 17 pf 2.5 pf

Maximum Seal Temp.
Maximum Anode-Core Temp.
Maximum Height
Maximum Diameter Net Weight

175 °C 175 °C 8.594 inches 4.156 inches 6.25 pounds

Coaxial

- 1			Maximui	n Ratingi	3	I ypical Operation				
	Class of Type of Service Operation	Plate Voltage (volts)	Plate Current (amps)	Plate Diss. (watts)	Grid Diss. (watts)	Plate Voltage (volts)	Plate Current (amps)	Drive Power (watts)	Output Power (watts)	
	AB <sub>1</sub> Audio-Frequency Power Amplif and Modulator	1er 6000	2.5	3000	_	6000	2.65*	0	10,000*	
								*Two	s tubor	



# 8239/3CX3000F1 This low-mu high-power triode is electrically iden-

tical to the 3CX3000A1. Physically, however, coaxial terminals have been replaced by heavy leads and a special socket is not needed. Typically, 10,000 watts audio may be obtained from two tubes in a class-AB<sub>1</sub> amplifier.

PLATE DISSIPATION GRID DISSIPATION COOLING

3000 watts 50 watts Forced Air

#### **CHARACTERISTICS**

Filament: Thoriated tungsten Voltage Current

Capacitances: Grid-Filament Grid-Plate Plate-Filament

7.5 volts 49 to 54 amperes

29 pf 17 pf 2.5 pf

Maximum Seal Temp. Maximum Anode-Core Temp. Maximum Diameter Net Weight 175 °C 175 °C 4.156 inches 7.5 pounds

		Maximur	n Ratings		Typical Operation				
Class of Type of Service Operation	Plate Voltage (volts)	Plate Current (amps)	Plate Diss. (watts)	Grid Diss. (watts)	Plate Voltage (volts)	Plate Current (amps)	Drive Power (watts)	Output Power (watts)	
AB: Audio-Frequency Power Amplifier and Modulator	6000	2.5	3000	_	6000	2.65*	0	10,000*	

## EXTERNAL ANODE & FORCED-AIR COOLED



## 3CX3000A7

The Eimac 3CX3000A7 is a zero-bias triode intended for class-B linear amplifier applications. Operation with zero grid bias offers circuit simplicity by eliminating the bias supply. In addition, groundedgrid operation is attractive since a power gain of over twenty times can be obtained with the 3CX3000A7 in the cathode-driven connection. Because of its very high mu (200), this tube is also attractive for certain pulse modulator and voltage regulator applications.

PLATE DISSIPATION 3000 watte FREQUENCY FOR MAXIMUM RATINGS 75 MHz Forced Air

#### **CHARACTERISTICS**

Filament: Thoriated tungsten Voltage Current Capacitances: Grid-Filament Grid-Plate Plate-Filament

7.5 volts 51 amperes 38 pf 24 pf 0.6 pf

Maximum Seal Temp.
Maximum Anode Core Temp.
Maximum Height
Maximum Diameter Net Weight

175 C 175 °C 8.594 inches 4.156 inches

			Maximur	n Ratings	3	Typical Operation			
Ope	ss of Type of Service tration	Plate Voltage (volts)	Plate Current (amps)	Plate Diss. (watts)	Grid Diss. (watts)	Plate Voltage (volts)	Plate Current (amps)	Drive Power (watts)	Output Power (watts)
В	Audio-Frequency Power Amplifier or Modulator	5000	2.5	3000	225	4000	4.0*	120	11.000*
8	Radio-Frequency Linear Power Amplifier, Grounded-Grid SSB	5000	2.5	3000	225	5000	1.56	215	5500
В	Radio-Frequency Linear Power Amplifier, Carrier Conditions	5000	2.5	3000	225	4000	0.815	15	1100
								*T.u.e	Andrea

\*Two tubes.



# 8162/3CX3000F7 This tube is identical to the 3CX3000A7 except for

the addition of heavy grid and filament leads to simplify socketing problems. A pair of these tubes as audio amplifiers will deliver over 10 kilowatts output power.

3000 watts

Forced Air

30 MHz

PLATE DISSIPATION FREQUENCY FOR MAXIMUM RATINGS COOLING

Filament: Thoriated tungsten Voltage Current Capacitances: Grid-Filament

Radio-Frequency Linear Power Amplifier, Grounded-Grid—SSB

Radio-Frequency Linear Power Amplifier, Carrier Conditions

Grid-Plate Plate-Filament

В

B

R

CHARACTERISTICS

Maximum Seal Temp. Maximum Anode Core Temp. Maximum Height Maximum Diameter Net Weight

225

225

5000

4000

1.56

0.815

175 °C 175 °C 8.594 inches 4.156 inches 7.5 pounds

Output

Power (watts)

11,000\*

5500

Drive

(watts)

120

215

38 pf 24 pf 0.6 pf Maximum Ratings **Typical Operation** Class of Type of Service Plate Plate Plate Grid Diss. (watts) Plate Plate Voltage Current Diss Current (volts) (volts) (amps) Audio-Frequency Power Amplifier or Modulator 5000 225 4000 4.0\*

5000

5000

2.5

2.5

3000

3000

7.5 volts

51 amperes

15 1100 \*Two tubes.



## 3CX5000A3

The 3CX5000A3 is a medium-mu triode designed primarily for use in industrial radio-frequency heating service. A socket is not required because a grid contact flange is provided for bolting the tube directly to the grid deck.

PLATE DISSIPATION 5000 watts FREQUENCY FOR MAXIMUM RATINGS 90 MHz COOLING Forced Air

## **CHARACTERISTICS**

Filament: Thoriated tungsten Voltage Current Capacitances: Grid-Filament Grid-Plate Plate-Filament

7.5 volts 78 amperes 53 pf 2.5 pf 1.5 pf

Base Socket Maximum Seal Temp.
Maximum Height
Maximum Diameter

Special Special 250 °C 8.750 inches 6.4 inches 10 pounds

_	Class of Operation Type of Service			Maximur	n Rating	s		Typical	Operatio	n
			Plate Voltage (volts)	Plate Current (amps)		Grid Current (amps)	Plate Voltage (volts)	Plate Current (amps)	Drive Power (watts)	Output Power (watts)
C	RF	Industrial Oscillator								
			10,000	3.0	5000	0.5	9000	2.53	208	18,600



## 3CX5000H3

The 3CX5000H3 is an air-cooled ceramic-metal power triode designed primarily for use in industrial radio-frequency heating service. Its air-cooled anode is conservatively rated at 5000 watts maximum plate dissipation with low pressure drop. The grid structure is rated at 150 watts making this tube an excellent choice for severe applications.

PLATE DISSIPATION FREQUENCY FOR MAXIMUM RATINGS COOLING

5000 watts 90 MHz Forced Air

#### **CHARACTERISTICS**

Filament: Thoriated tungsten Voltage Current Capacitances: Grid-Filament Grid-Plate Plate-Filament

7.5 volts 78 amperes (max) 53 pf 25 pf 1.5 pf

Base Socket Maximum Seal Temp. Special 250 °C 17.750 inches 6.400 inches Maximum Height Maximum Diameter Net Weight

10 pounds

Special

			Maximur	n Rating	s	Typical Operation				
Class of T Operation	ype of Service	Plate Voltage (volts)			Grid Diss. (watts)	Plate Voltage (volts)	Plate Current (amps)	Drive Power (watts)	Output Power (watts)	
C RF In	dustrial Oscillator								,,	
		10,000	3.0	5000	150	9000	2.52	208	18,600	

#### EXTERNAL ANODE # FORCED-AIR COOLED

## 8158/3CX10,000A1

The Eimac 3CX10,000A1 is a ceramic-metal low-mu power triode intended for use as a linear amplifier in audio or RF applications requiring high output power with zero driving power. It features a large thoriated - tungsten filament with ample reserve emission and an integral anode cooler with the inherent ability to withstand large overloads. This tube is particularly well suited for use in audio modulators and vibration testing equipment amplifiers supplying up to 25 KW of output power (two tubes, push-pull).

PLATE DISSIPATION 12,000 watts **GRID DISSIPATION** 100 watts FREQUENCY FOR MAXIMUM RATINGS 140 MHz COOLING Forced Air

#### **CHARACTERISTICS**

Filament: Thoriated tungsten Voltage Current 9 Capacitances (Grounded Filament) 7.5 volts 94.0 to 104.0 amperes

45.0 to 57.0 pf 25.0 to 32.0 pf 3.4 to 4.2 pf Grid-Filament Grid-Plate Plate-Filament

Socket Maximum Seal Temp. Maximum Anode-Core Temp. Maximum Height Maximum Diameter Net Weight

250 °C 250 °C 8.50 inches 7.00 inches 12 pounds

Coaxial Eimac SK-1300

			Maximur	n Ratings		Typical Operation				
	ss of Type of Service eration	Plate Voltage (volts)	Plate Current (amps)	Plate Diss. (watts)	Grid Diss. (watts)	Plate Voltage (volts)	Plate Current (amps)	Drive Power (watts)	Output Power (watts)	
AΒι	Audio-Frequency Power Amplifier or Modulator	7000	5.0	12,000	100	7000	7.40*	0	29,100	
С	Radio-Frequency Industrial Oscillator	5000	4.0	10,000	100	5000	2.75	-	11,000	
Α	Voltage Regulator Service	7000	**	12,000	100	0-5000	**	0	-	

\*Two tubes

\*\*Itp to 5 amperes depending on voltage drop across tube.



## 8159/3CX10,000A3

Here is a ceramic-metal medium-mu triode designed for industrial-heating oscillator service. It features a large thoriated-tungsten filament with ample reserve emission and an integral anode cooler with the inherent ability to withstand large overloads. It is intended for use through 140 MHz, also as a grounded-grid FM amplifier developing 20 kilowatts useful output power.

PLATE DISSIPATION 12,000 watts GRID DISSIPATION 250 watts FREQUENCY FOR MAXIMUM RATINGS 140 MHz Forced Air

#### **CHARACTERISTICS**

Filament Thoriated tungsten 7.5 volts Voltage Current 94 to 104 amperes

Capacitances (Grounded Filament) Grid-Filament Grid-Plate 48.0 to 58.0 pf 30.0 to 38.0 pf Plate-Filament 1.20 to 1.50 pf

Coaxial Eimac SK-1300 250 °C 250 °C Maximum Seal Temp. Maximum Anode-Core Temp Maximum Height Maximum Diameter 8.50 inches 7.00 inches Net Weight 12 pounds

Maximum Ratings Typical Operation Plate Plate Grid Plate Drive Output Class of Type of Service Plate Operation Current Diss Diss Voltage Current (watts) (watts) Radio-Frequency Industrial Oscillator 7000 4.0 10,000 250 7000 22,400 AB: Radio-Frequency Linear Power Amplifier SSB, Grounded-Grid 7000 5.0 12,000 250 7000 4.0 2050 20,000 Radio-Frequency Power Amplifier Grounded-Grid C 7000 4.0 24.500 10 000 250 4100 7000 40 Plate-Modulated R-F C 250 12.400 5000 3.0 515 Power Amplifier 5500 3.0 6500



## 3CX10,000H3

The 3CX10,000H3 is an air-cooled ceramic-metal power triode designed primarily for use in industrial radio-frequency heating service. Its air-cooled anode is conservatively rated at 10,000 watts of plate dissipation. Input of 40,000 watts is permissible up to 90 MHz. Plentiful reserve emission is available from its 750 watt filament. The grid structure is rated at 250 watts.

PLATE DISSIPATION 10,000 watts FREQUENCY FOR MAXIMUM RATINGS 90 MHz Forced Air

#### **CHARACTERISTICS**

Filament: Thoriated tungsten 7.5 volts 104 amperes (max) Voltage Current Capacitances: Grid-Filament Grid-Plate 38 pf 1.5 pf Plate-Filament

15.8 inches 7.050 inches 12 pounds Maximum Height Maximum Diameter Net Weight

Base Socket Maximum Seal Temp.

			Maximur	n Rating	s	Typical Operation				
Class of Operation	Type of Service	Plate Voltage (volts)	Plate Current (amps)	Plate Diss. (watts)		Plate Voltage (volts)			Output Power (watts)	
C R	F Industrial Oscillator	10,000	4.0	10,000	250	9000	4.0	570	29,000	





The Eimac 3CX10,000A7 is a ceramic-metal zerobias triode intended for use in grounded-grid linear amplifiers delivering 20 kilowatts of useful output power. Because of its low intermodulation distortion characteristics the 3CX10,000A7 is particularly well suited for single-sideband amplifiers. Two tubes operating in a push-pull audio amplifier under class B zero-bias conditions will deliver up to 45 kilowatts of useful output power.

PLATE DISSIPATION 12,000 watts GRID DISSIPATION 500 watts FREQUENCY FOR MAXIMUM RATINGS 140 MHz COOLING Forced Air

#### **CHARACTERISTICS**

Base Socket Maximum Seal Temp. Maximum Anode Core Temp. Maximum Height Maximum Diameter Net Weight Filament: Thoriated tungsten Coaxial Eimac SK-1300 250 °C 250 °C 8.5 inches 7.0 inches 7.5 volts 94.0 to 104.0 amperes Voltage Current Capacitances (Grounded Filament):
Grid-Filament
Grid-Plate

			Maximun	n Ratings		Typical Operation				
	ss of Type of Service eration	Plate Voltage (volts)	Plate Current (amps)	Plate Diss. (watts)	Grid Diss. (watts)	Plate Voltage (volts)	Plate Current (amps)	Drive Power (watts)	Output Power (watts)	
В	Audio-Frequency Power Amplifier or Modulator	7000	5.0	12,000	500	<b>700</b> 0	10.0*	560*	47,700	
В	Radio-Frequency Linear Power Amplifier, Grounded-Grid—SSB	7000	5.0	12,000	500	7000	5.0	1540	24,200	
C	Radio-Frequency Power Amplifier or Oscillator	7000	4.0	10,000	<b>50</b> 0	7000	4.0	430	21,300	
С	Plate-Modulated R-F Power Amplifier	5500	3.0	6500	500	5000	3.0	380	11,900	

\*Two tubes

Special Special 250 °C

## EXTERNAL ANODE & FORCED-AIR COOLED



## 3CX15,000A3

The 3CX15,000A3 is a medium-mu triode designed especially for rf heating service. Six amperes of dc plate current is available from a one kilowatt filament and the grid structure is rated at 500 watts. Adequate forced-air cooling permits 15 kilowatts of plate dissipation. The 3CX15,000A3 is also useful as a linear or plate-modulated rf amplifier.

PLATE DISSIPATION 15,000 watts GRID DISSIPATION 500 watts FREQUENCY FOR MAXIMUM RATINGS 100 MHz COOLING Forced Air

## CHARACTERISTICS

Filament: Thoriated tungsten Voltage Current 152 to 108 am Current 40.0 to 58.0 pf Grid-Filament 30.0 to 38.0 pf Grid-Plate 30.0 to 38.0 pf Plate-Filament 1.2 to 1.5 pf 6.3 volts 152 to 168 amperes

Base Coaxial Eimac SK-1300 250°C 250°C 8.5 inches 7.0 inches 12 pounds Base Socket Maximum Seal Temp. Maximum Anode-Core Temp. Maximum Height Maximum Diameter Net Weight

CIA				Maximur	n Rating	s	Typical Operation					
Ор	eration	Type of Service	Plate Voltage (volts)	Plate Current (amps.)		Grid. Diss. (watts)	Plate Voltage (volts)	Plate Current (amps)	Drive Power (watts)	Output Power (watts)		
С	Radio Oscillato	Frequency r or Amplifier	10,000	6.0	15.000	500	10,000					
AB <sub>2</sub>	Radio-Freque	ncy Linear Power			10,000	300	10,000	4.3	75	33,000		
	An	nplifier	10,000	6.0	15,000	<b>50</b> 0	10,000	4.8	2050	33,000		
C	Plate-M	odulated RF								45,000		
_	Power	Amplifier	7000	5.0	10,000	500	7000	5.0	750	27,500		



## 3CX15,000H3

The 3CX15,000H3 is an air-cooled ceramic-metal power triode designed primarily for use in industrial radio-frequency heating service. Its air-cooled anode is rated at 15,000 watts of plate dissipation. Plentiful reserve emission is available from its 1000 watt filament. The grid structure is rated at 500 watts making this tube an excellent choice for severe applications.

PLATE DISSIPATION 15,000 watts FREQUENCY FOR MAXIMUM RATINGS 90 MHz Forced Air

## **CHARACTERISTICS**

Filament: Thoriated tungsten Voltage Current 6.3 volts 172 amperes (max) Capacitances: Grid-Filament Grid-Plate Plate-Filament 58 pf 38 pf 1.5 pf

Socket Maximum Seal Temp. Maximum Height Maximum Diameter 250 °C 17.750 inches 7.050 inches 13 pounds Net Weight

			Maximu	m Rating	Typical Operation				
Class of Operation		Plate Voltage (volts)			Grid Diss. (watts)	Plate Voltage	Plate Current	Drive Power	Output
C	RF Industrial Oscillator	12,000	6.0	15,000	500	10,000	5.0	650	41,200



## 3CX20,000A3

The 3CX20,000A3 is a ceramic and metal air-cooled power triode intended for use in radio frequency heating, plate-modulated AM transmitters and grounded grid FM transmitter service.

PLATE DISSIPATION 20,000 watts FREQUENCY FOR MAXIMUM RATINGS 110 MHz COOLING Forced Air

#### CHARACTERISTICS

Filament: Thoriated tungsten Voltage Current Coaxial Eimac SK-1300 250 °C 250 °C 10 inches 8 inches 19.5 pounds 10 volts 160 amperes Socket Maximum Seal Temp. Maximum Anode Temp. Maximum Height Current ToU an Capacitances (Grounded Cathode):
Grid-Filament 65 to 75 pf Grid-Plate 38.0 to 48.0 pf Plate-Filament 2.0 to 2.6 pf Maximum Diameter

Classification		Maximu	m Rating	s	Typical Operation				
Class of Type of Service Operation	Plate Voltage (volts)	Plate Current (amps)	Plate Diss. (watts)	Grid Diss. (watts)	Plate Voltage (volts)	Plate Current (amps)	Drive Power (watts)	Output Power (watts)	
C Radio-Frequency Power Amplifier or Oscillator	12,000	9.0	20.000	750	11,000	6.8			
C Plate-Modulated Radio-Frequency Power Amplifier (Carrier Conditions)	6500	5.5	13,000	750	6500		1620	60,000	
AB Radio Frequency Linear Amplifier			10,000	750	0300	5.0	1500	25,000	
The state of the s	12,000	9.0	20,000	750	10,000	6.0	215	40,000	



## 3CX20,000H3

The 3CX20,000H3 is a ceramic and metal air-cooled power triode intended for use in radio frequency heating and plate-modulated AM transmitters.

PLATE DISSIPATION 20,000 watts FREQUENCY FOR MAXIMUM RATINGS 110 MHz Forced Air

## **CHARACTERISTICS**

10 volts 160 amperes

Filament: Thoriated tungsten Voltage

Current
Capacitances (Grounded Cathode):
Grid-Filament
Grid-Plate 38.0
Plate-Filament 2.1 65 to 75 pf 38.0 to 48.0 pf 2.0 to 2.6 pf Maximum Seal Temp. Maximum Anode Temp. Maximum Height Maximum Diameter Net Weight

Special 250 °C 250 °C 10 inches 8 inches 21 pounds

01		Maximu	m Rating	s	Typical Operation					
Class of Type of Service Operation	Plate Voltage (volts)	Plate Current (amps)	Plate Diss. (watts)	Grid Diss. (watts)	Plate Voltage (volts)	Plate	Drive	Output Power (watts)		
C Radio-Frequency Power Amplifier or Oscillator	12,000	9.0	20,000	750	11.000	6.8				
C Plate-Modulated Radio-Frequency Power Amplifier (Carrier Conditions)	6500	5.5	13.000	750	6500	5.0	1620	60,000		
AB Radio Frequency Linear Amplifier					0300	3.0	1500	25,000		
	12,000	9.0	20,000	750	10,000	6.0	215	40.000		

#### EXTERNAL ANODE . FORCED-AIR COOLED



## 6697A

This popular triode finds wide use in industrial and broadcast equipment. The 6697A is all ceramicmetal construction for increased tube reliability. The anode is constructed of copper disk fins; forcedair cooling is required for rated plate dissipation of 35 kilowatts.

PLATE DISSIPATION 35,000 watts GRID DISSIPATION 750 watts FREQUENCY FOR MAXIMUM RATINGS 30 MHz COOLING Forced Air

#### **CHARACTERISTICS**

Filament: Thoriated tungsten Voltage
Current
Capacitances (Grounded Filament):
Grid-Filament
Grid-Plate

Plate-Filament

13 volts 76 pf 55 pf 2.7 pf

**Terminals** Maximum Seal Temp.
Maximum Anode-Core Temp.
Maximum Height
Maximum Diameter Net Weight

Coaxial 250°€ 250°€ 19.75 inches 5.3 inches 45 pounds

				Maximun	n Ratings		Typical Operation				
Class of Operation		Type of Service	Plate Voltage (volts)	Plate Current (amps)	Plate Diss. (watts)	Grid Diss. (watts)	Plate Voltage (volts)	Plate Current (amps)	Drive Power (watts)	Output Power (watts)	
В	Audio Fr	requency Power Amplifier or Modulator	16,000	11.0	35,000	750	10,000	17.4 *	550*	110,000	
С	Radio-Fr	equency Power Amplifier or Oscillator	16,000	11.0	35,000	750	10,000	10.0	1400	70,000	
С		late-Modulated RF Power Amplifier	10,000	8.5	23,000	750	10,000	8.2	2080	60,000	

\*Two tubes.

#### EXTERNAL ANODE I WATER COOLED



## 8240/3CW5000A1

The 3CW5000A1 is a water-cooled version of the 3CX3000A1 and is useful in audio service when reserve anode dissipation is needed or when water is easily employed as a coolant. It has coaxial terminals which allow rapid tube installation or removal.

PLATE DISSIPATION **GRID DISSIPATION** COOLING

50 watts Water and Forced Air

#### **CHARACTERISTICS**

Filament: Thoriated tungsten Voltage Current Capacitances: Grid-Filament Grid-Plate Plate-Filament

7.5 volts 49 to 54 amperes 29 pf 17 pf 2.5 pf

Maximum Seal Temp. Maximum Height Maximum Diameter Net Weight

250 °C 12.562 inches 3.625 inches 3.5 pounds

			Maximur	n Rating:	Typical Operation				
Class of Operatio	Type of Service	Plate Voltage (volts)	Plate Current (amps)	Plate Diss. (watts)	Grid Diss. (watts)	Plate Voltage (volts)	Plate Current (amps)	Drive Power (watts)	Output Power (watts
AB <sub>1</sub> Au	dio-Frequency Power Amplifier and Modulator	6000	2.5	5000	-	6000	2.65*	0	10,00

\*Two tubes.



# 8241/3CW5000F1 The 3CW5000F1 is a water-cooled version of the

3CX3000F1. Conventional grid and filament leads allow installation without special socketing. It is designed for use in audio-amplifier applications where plate dissipation may be as high as 5000 watts or for similar service when water cooling is preferred.

PLATE DISSIPATION GRID DISSIPATION COOLING

5000 watts 50 watts Water and Forced Air

#### CHARACTERISTICS

filament: Thoriated tungsten Voltage Current Capacitances: Grid-Filament Grid-Plate Plate-Filament 7.5 volts 49 to 54 amperes 29 pf 17 pf 2.5 pf

Maximum Seal Temp. Maximum Diameter Net Weight

250 °C 3.625 inches 4.8 pounds

				Maximur	n Ratings		Typical Operation				
	ss of eration	Type of Service	Plate Voltage (volts)	Plate Current (amps)	Plate Diss. (watts)	Grid Diss. (watts)	Plate Voltage (volts)	Plate Current (amps)	Drive Power (watts)	Output Power (watts)	
AΒι	Audio-	Frequency Power Amplifier and Modulator	6000	2.5	5000		6000	2.65*	0	10,000	

\*Two tubes.

# 8242/3CW5000A3 This water-cooled version of the 3CX2500A3 is for

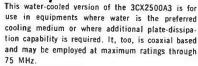


PLATE DISSIPATION 5000 watts FREQUENCY FOR MAXIMUM RATINGS 75 MHz COOLING Water and Forced Air

#### **CHARACTERISTICS**

Filament: Thoriated tungsten Voltage Current Capacitances: Grid-Filament Grid-Plate Plate-Filament

7.5 volts 49 to 54 amperes 36 pf 20 pf

Base Maximum Seal Temp. Maximum Height Maximum Diameter Net Weight

Coaxi 250 °C 12.562 inches 3.625 inches 3.5 pounds

			Maximun	n Ratings		Typical Operation				
Clas Ope	s of Type of Service tration	Plate Voltage (volts)	Plate Current (amps)	Plate Diss. (watts)	Grid Diss. (watts)	Plate Voltage (volts)	Plate Current (amps)	Drive Power (watts)	Output Power (watts)	
AB <sub>2</sub>	Audio-Frequency Power Amplifier and Modulator	6000	2.5	5000	150	5000	2.26*	59*	8000*	
В	Audio-Frequency Power Amphifier and Modulator	6000	2.5	5000	150	6000	3.0*	113*	13,000*	
С	Radio-Frequency Power Amplifier and Oscillator	6000	2.5	5000	150	6000	2.08	136	10,000	
С	Plate-Modulated Radio-Frequency Power Amplifier	5000	2.0	3350	150	5000	1.45	76	5580	

Filament: Thoriated tungsten Voltage Current

## EXTERNAL ANODE WATER COOLED



# 8243/3CW5000F3 The 3CW5000F3 is electrically identical to the

The 3CW5000F3 is electrically identical to the 3CX2500F3 except for plate-dissipation rating. Its water-cooled anode with 5000-watt capability makes it an ideal choice for equipments where high power must be dissipated or where it is more convenient to cool with water than forced air. Conventional grid and filament leads allow installation without special socketing.

PLATE DISSIPATION
FREQUENCY FOR MAXIMUM RATINGS 75 MHz
COOLING RATINGS 75 MHz
Water and Forced Air

#### **CHARACTERISTICS**

7.5 volts 49 to 54 amperes Maximum Seal Temp, Maximum Height Maximum Diameter Net Weight 250 °C 22.0 inches 3.625 inches 4.8 pounds

Capac G G	capacitances: Grid-Filament Grid-Plate Plate-Filament		9 to 54 ar 36 pr 21 pr 1.2 pr	f f	es	Maximum Net Weigl	Diamet ht	er		3.62	5 inches 8 pounds
Cin	ss of				Maximu	n Ratings					
Ope	eration	Type of Service	Volt		Plate Current (amps)	Plate Diss. (watts)	Grid Diss. (watts)	Plate Voltage (volts)	Plate Current (amps)	Drive Power (watts)	Output Power
AB <sub>2</sub>	Audio-	Frequency Power Amplifi and Modulator	er 600	00	2.5	5000	150	5000	2.26*	59*	(watts) 8000*
B		Frequency Power Amplifi and Modulator	600	00	2.5	5000	150	6000	3.0*	113*	13,000*
С		Frequency Power Amplifi and Oscillator	600	—— 00	2.5	5000	150	6000	2.08	136	10,000
	Plate-M	lodulated Radio-Frequent Power Amplifier	500	00	2.0	3350	150	5000	1.45	76	5580



## 3CW5000H3

The 3CW5000H3 is a water-cooled ceramic-metal power triode designed primarily for use in industrial radio-frequency heating services. Its water-cooled anode is conservatively rated at 5000 watts of plate dissipation with low water flow and pressure drop. A power input of 12,500 watts is permissible up to 75 MHz. Plentiful reserve emission is available from its 375 watt filament.

PLATE DISSIPATION
FREQUENCY FOR MAXIMUM RATINGS 75 MHz
COOLING Water and Forced Air

## **CHARACTERISTICS**

Filament: Thoriated tungsten Voltage Current Capacitances: Grid-Filament Grid-Plate Plate-Filament

53 amperes (max) 40.2 pf 24.2 pf 1.20 pf

7.5 volts

Base Maximum Seal Temp. Maximum Height Maximum Diameter Net Weight Flexible Leads 250 °C 9.93 inches 5.42 inches 7.5 pounds

\*Two tubes.

1		Tunn of Occ.		Maximur	n Rating	s	Typical Operation			
	Class of Operation Type of Service  C RF Industrial Oscillator		Plate Voltage (volts)			Grid Diss. (watts)	Plate Voltage (volts)	Plate Current (amps)	Drive Power (watts)	Output Power (watts)
1	C RF	Industrial Oscillator						,	(	(,,,,,,,,,,,,,,,,,,,,,,,,,,,,,,,,,,,,,,
L			6000	2.5	5000	150	6000	2.08	136	10,000



## 3CW10,000A3

The 3CW10,000A3 is a medium-mu water-cooled triode designed primarily for use in industrial radio-frequency heating service.

PLATE DISSIPATION 10,000 watts
FREQUENCY FOR MAXIMUM RATINGS 90 MHz
COOLING Water and Forced Air

## **CHARACTERISTICS**

Filament: Thoriated tungsten Voltage Current Capacitances: Grid-Filament Grid-Plate Plate-Filament

7.5 volts 78 amperes (max) 53 pf 25 pf Base Coaxial
Socket SK-1300
Maximum Seal Temp. 250 °C
Maximum Height 10 inches
Maximum Diameter 6.05 inches
Net Weight 10 pounds

			Maximu	m Rating	s	Typical Operation				
Class Opera		Plate Voltage (volts)		Plate Diss. (watts)	Grid Current (amps)	Plate Voltage (volts)	Plate Current (amos)	Drive Power (watts)	Output Power (watts)	
В	RF Industrial Oscillator					· · · ·	( <b>p</b> -7	(114440)	(Watto)	
		10,000	3.0	10,000	0.5	9000	2.9	215	20,000	



## 3CW10,000H3

The 3CW10,000H3 is a water-cooled ceramic-metal power triode designed primarily for use in industrial radio-frequency heating service. Its water-cooled anode is conservatively rated at 10,000 watts plate dissipation with low water flow and pressure drop. Input of 30,000 watts is permissible up to 90 MHz. Plentiful reserve emission is available from its 560 watt filament. A grid contact flange is provided for bolting the tube directly to a strap or grid deck, eliminating the need for a socket.

PLATE DISSIPATION 10,000 watts
FREQUENCY FOR MAXIMUM RATINGS 90 MHz
COOLING Water and Forced Air

#### **CHARACTERISTICS**

Filament: Thoriated tungsten Voltage Current Capacitances: Grid-Filament Grid-Plate-Filament

7.5 volts 78 amperes (max) 53 pf 25 pf 1.5 pf Base Maximum Seal Temp. Maximum Height Maximum Diameter Net Weight Flexible Leads 250 °C 17.9 inches 5.090 inches 10 pounds

Classification		Maximur	n Ratings	\$	Typical Operation				
Class of Type of Service Operation		Plate Current (amps)		Grid Diss. (watts)	Plate Voltage (volts)	Plate Current (amps)	Drive Power	Output Power (watts)	
B RF Industrial Oscillator					(10110)	(umps)	(watts)	(watts)	
	10,000	3.0	10,000	150	9000	2.9	215	20 600	

## EXTERNAL ANODE . WATER COOLED



## 3CW20,000A1

The Eimac 3CW20,000A1 is a ceramic-metal low-mu power triode intended for use as a linear amplifier in audio or rf applications requiring high output power with zero driving power. It features a large thoriatedtungsten filament with ample reserve emission and an integral anode cooler with the inherent ability to withstand large overloads. This tube is particularly well suited for use in audio modulators and vibration testing equipment amplifiers supplying up to 25 kw of output power (two tubes, push-pull).

PLATE DISSIPATION GRID DISSIPATION COOLING

20,000 watts 100 watts Water and Forced Air

#### CHARACTERISTICS

Filament: I notice:
Voltage 94.0 to 2...
Capacitances (Grounded Filament):
Grid-Filament 45.0 to 57.0 pf
4 olate 25.0 to 32.0 pf
3.4 to 4.2 pf Base Socket Filament: Thoriated tungsten 7.5 volts 94.0 to 104.0 amperes

Eimac SK-130( 250 °( 250 °( Socket Maximum Seal Temp. Maximum Anode-Core Temp. Maximum Height Maximum Diameter 8.50 inche: 7.00 inche: 12 pound: Net Weight

			Maximur	n Ratings		Typical Operation				
	ss of Type of Service eration	Plate Voltage (volts)	Plate Current (amps)	Plate Diss. (watts)	Grid Diss. (watts)	Plate Voltage (volts)	Plate Current (amps)	Drive Power (watts)	Output Power (watts)	
AB <sub>1</sub>	Audio-Frequency Power Amplifier or Modulator	7000	5.0	20,000	100	7000	7.40*	0	29,100	
A	Voltage Regulator Service	10,000	**	12,000	100	0-5000	**	0		

\*\*Up to 5 amperes depending on voltage drop across tube \*Two tubes



## 3CW20,000A3

Here is a ceramic-metal medium-mu triode designed for industrial-heating oscillator service. It features a large thoriated tungsten filament with ample reserve emission and an integral anode cooler with the inherent ability to withstand large overloads. It is intended for use through 140 MHz, also as a grounded-grid FM amplifier developing 20 kilowatts useful output power.

20,000 watts PLATE DISSIPATION 250 watts GRID DISSIPATION FREQUENCY FOR MAXIMUM RATINGS 140 MHz Water and Forced Air COOLING

#### CHARACTERISTICS

Coaxi Eimac SK-130 250 250 Base Socket Maximum Seal Temp. Maximum Anode-Core Temp. Maximum Height Filament: Thoriated tungsten 7.5 volts 94 to 104 amperes Voltage
Current
Capacitances (Grounded Filament):
Grid-Filament 4
Grid-Plate 3
Plate-Filament 1 8.50 inche 7.00 inche 48.0 to 58.0 pf 30.0 to 38.0 pf 1.20 to 1.50 pf Maximum Diameter Net Weight

	late-f flament	T	Maximur	n Ratings			Typical (	Operation	1
	ss of Type of Service tration	Plate Voltage (volts)	Plate Current (amps)	Plate Diss. (watts)	Grid Diss. (watts)	Plate Voltage (volts)	Plate Current (amps)	Drive Power (watts)	Outpu Powe (watts
С	Radio-Frequency Industrial Oscillator	7000	4.0	20,000	250	7000	4.0		22,40
AB <sub>2</sub>	Radio-Frequency Linear Power Amplifier—SSB, Grounded-Grid	7000	5.0	20,000	250	7000	4.0	2050	20,00
С	Radio-Frequency Power Amplifier, Grounded-Grid	7000	4.0	20,000	250	7000	4.0	4100	24,50
С	Plate-Modulated RF Power Amplifier	5500	3.0	13,500	250	5000	3.0	515	12,40



## 3CW20,000A7

The Eimac 3CW20,000A7 is a ceramic-metal zero-bias triode intended for use in grounded-grid linear amplifiers delivering 20 kilowatts of useful output power. Because of its low intermodulation distortion characteristics the 3CW20,000A7 is particularly well suited for single-sideband amplifiers. Two tubes operating in a push-pull audio amplifier under class-B zero-bias conditions will deliver up to 45 kilowatts of useful output

MAXIMUM PLATE DISSIPATION 20,000 watts GRID DISSIPATION 500 watts FREQUENCY FOR MAXIMUM RATINGS 140 MHz Water and Forced Air COOLING

\*Two tubes.

#### CHARACTERISTICS

Coax Eimac SK-13 250 °C 250 °C 8.5 incht 7.0 incht Base Socket Maximum Seal Temp. Filament: Thoriated tungsten Voltage 7.5 volts

Vurent 94.0 to 104.0 amperes

Capacitances (Grounded Filament): 63 pf

Grid-Filament 41 pf Maximum Anode Core Temp. Maximum Height Maximum Diameter 63 pf 41 pf 0.05 pf Net Weight Plate-Filament

_			Maximun	Ratings		Typical Operation				
	ss of Type of Service eration	Plate Voltage (voits)	Plate Current (amps)	Plate Diss. (watts)	Grid Diss. (watts)	Plate Voltage (volts)	Plate Current (amps)	Drive Power (watts)	Powe (watt	
В	Audio-Frequency Power Amplifier or Modulator	7000	5.0	20,000	500	7000	10.0*	560*	47,700	
В	Radio-Frequency Linear Power Amplifier, Grounded-Grid—SSB	7000	5.0	20,000	500	7000	5.0	1540	24,20	
В	Radio-Frequency Linear Power Amplifier, Carrier Conditions, Grounded-Grid	7000	5.0	20,000	500	7000	2.4	330	565	
С	Radio-Frequency Power Amplifier or Oscillator	7000	4.0	20,000	500	7000	4.0	430	21,30	
С	Plate-Modulated RF Power Amplifier	5500	3.0	13,500	500	5000	3.0	380	11,90	



## 3CW20,000H3

The 3CW20.000H3 is a water-cooled, ceramic-metal power triode designed primarily for use in industrial radio-frequency heating service. Its water-cooled anode is conservatively rated at 20,000 watts plate dissipation with low water flow and pressure drop. The grid structure is rated at 250 watts making this tube an excellent choice for severe applications.

PLATE DISSIPATION 20,000 watts FREQUENCY FOR MAXIMUM RATINGS 90 MHz Water and Forced Air

#### **CHARACTERISTICS**

Flexible Ler 250 °C 17.750 inch 5.090 inch 12 pou

Filament: Thoriated tungsten Maximum Seal Temp. Maximum Heignt Maximum Diameter 7.5 volts 104 amperes (max) Voltage Current Capacitances Net Weight 58 pf 38 pf 1.5 pf Grid-Filament Grid-Plate Plate-Filament

		T	Maximur	n Ratings		Typical Operation				
Class of Operation	Type of Service	Plate Voltage (volts)	Plate Current (amps)	Plate Diss. (watts)	Grid Diss. (watts)	Plate Voltage (volts)	Plate Current (amps)		Outp Pow (wat	
C RI	F Industrial Oscillator	12,000	4.0	20,000	250	10,000	4.0	340	28,0	

## EXTERNAL ANODE . WATER COOLED



## 3CW25,000A3

An integral water jacket allows an anode dissipation rating of 25 kilowatts with this new medium-mu, ceramic-metal triode. A 500 watt grid structure makes this tube attractive for industrial heating service. The tube is rated at 60 kilowatts of input power to 100 Mc with operation at slightly reduced ratings to 140 Mc.

PLATE DISSIPATION 25,000 watts
GRID DISSIPATION 500 watts
FREQUENCY FOR MAXIMUM RATINGS 100 MHz
COOLING Water and Forced Air

## CHARACTERISTICS

Filament: Thoriated tungsten
Voltage
Current
Capacitances (Grounded Filament):
Grid-Filament
Grid-Plate
30.0 to 38.0 pf
Plate-Filament
1.2 to 1.5 pf

Base Socket Maximum Seal Temp. Maximum Height Maximum Diameter Net Weight Coaxial Eimac SK-1300 250°C 11.4 inches 4.7 inches 12 pounds

			Maximur	n Ratings		Typical Operation				
Class of Operation	Type of Service	Plate Voltage (volts)	Plate Current (amps.)	Plate Diss. (watts)	Grid. Diss. (watts)	Plate Voltage (volts)	Plate Current (amps)	Drive Power (watts)	Output Power (watts)	
Os	Radio-Frequency cillator or Amplifier	10,000	6.0	25,000	500	10,000	6.0	365	42,000	
	requency Linear Power Amplifier	10,000	6.0	25,000	500	10,000	6.0	250	41,000	
	ate-Modulated RF Power Amplifier	7000	6.0	16,500	500	7000	5.0	750	27,500	



## 3CW30,000H3

The 3CW30,000H3 is a water-cooled ceramic-metal power triode designed primarily for use in industrial radio-frequency heating service. Its water-cooled anode is conservatively rated at 30,000 watts plate dissipation with low water flow and pressure drop. Input of 60,000 watts is permissible up to 90 MHz. The grid structure is rated at 500 watts.

PLATE DISSIPATION 30,000 watts FREQUENCY FOR MAXIMUM RATINGS 90 MHz COOLING Water and Forced Air

## **CHARACTERISTICS**

 Filament: Thoriated tungsten
 6.3 volts

 Voltage
 6.3 volts

 Current
 172 amperes (max)

 Capacitances:
 48 pf

 Grid-Filament
 38 pf

 Plate-Filament
 1.5 pf

Base Flexible Leads
Maximum Seal Temp. 250 °C
Maximum Height 17.750 inches
Net Weight 5.090 inches
12 pounds

•			Maximu	n Rating:	3		Typical	Operatio	n
Class of Ty Operation	Type of Service	Plate Voltage (volts)			Grid Diss. (watts)	Plate Voltage (volts)	Piate Current (amps)	Drive Power (watts)	Output Power (watts)
C RF Ind	ustrial Oscillator							(	(,
		12,000	6.0	30,000	500	10,000	6.0	365	42,000



## 3CW40,000H3

The 3C40,000H3 is a water-cooled ceramic-metal power triode designed primarily for use in industrial radio-frequency heating service. Its water-cooled anode is conservatively rated at 40,000 watts plate dissipation with low water flow and pressure drop. The grid structure is rated at 750 watts making this tube an excellent choice for severe applications.

 PLATE DISSIPATION
 40,000 watts

 FREQUENCY FOR MAXIMUM COOLING
 RATINGS
 90 MHz

 Water and Forced Air

## **CHARACTERISTICS**

10 volts 168 amperes (max) 75 pf

Base Maximum Seal Temp. Maximum Height Maximum Diameter Net Weight Flexible Leads 250 °C 19.050 inches 5.090 inches 14 pounds

	0.00		Maximu	n Rating	s	Typical Operation				
	Class of Type of Service Operation	Plate Voltage (volts)	Plate Current (amps)	Plate Diss. (watts)	Grid Diss. (watts)	Plate Voltage (volts)	Plate Current (amps)	Drive Power (watts)	Output Power (watts)	
1	C RF Industrial Oscillator								,,,,,,,	
Ĺ		12,000	9.0	40,000	750	10,000	9.0	1040	70.000	



## 6696A

A rugged, all ceramic-metal, water-cooled triode, the 6696A is rated at 120 kilowatts input and 60 kilowatts plate dissipation to 30MHz. It is attractive for general broadcast or industrial service where a high-power, medium mu triode is required. Accessories such as water jackets and terminal connectors are available from Eimac.

 PLATE DISSIPATION
 60,000 watts

 GRID DISSIPATION
 750 watts

 FREQUENCY FOR MAXIMUM COOLING
 RATINGS AND MIZE

 Water and Forced Air

## **CHARACTERISTICS**

Filament: Thoriated tungsten Voltage Current Capacitances (Grounded Filament): Grid-Filament Grid-Plate Plate-Filament 13 volts
205 amperes
Maximum Seal Temp.
Maximum Height
Maximum Diameter
Net Weight

Coaxial 250°C 19.75 inches 4.8 inches 20 pounds

				Maximur	n Ratings		Typical Operation				
0	lass of peration	Type of Service	Plate Voltage (volts)	Plate Current (amps.)	Plate Diss. (watts)	Grid. Diss. (watts)	Plate Voltage (volts)	Plate Current (amps)	Drive Power (watts)	Dutput Power (watts)	
В	Audio-Frequency Power Amplifier or Modulator		16,000	11.0	60,000	750	12,000	20.0*	600*	150,000 *	
С	Radio-Fre	equency Power Amplifier or Oscillator	16,000	11.0	60.000	750	15,000	7.0	600	80,000	
С	Pla	te-Modulated RF Power Amplifier	10,000	8.5	40,000	750	10,000	8.2	2080	60,000	

#### EXTERNAL ANODE & VAPOR COOLED



## 3CV30,000A1

The 3CV30,000A1 is a vapor-cooled triode with characteristics similar to the 3CX10,000A1. It has low mu value and is recommended for Class AB1. audio, or regulator service.

COOLING

30,000 watts Vapor Phase and Air

#### **CHARACTERISTICS**

Filament: Thoriated tungsten Voltage

Socket

7.5 volts 100 amperes Coaxial SK-1310

Maximum Envelope Temp. Maximum Height Maximum Diameter

250 °C 8.750 inches 7.750 inches 18 pounds

			Maximur	Typical Operation					
Class of Operation	Type of Service	Plate Voltage (volts)	Plate Current (amps)	Plate Diss. (watts)	Grid Diss. (watts)	Plate Voltage (volts)	Plate Current (amps)	Drive Power (watts)	Output Power (watts)
	Audio Frequency Power Implifier and Modulator	7000	5.0	30,000	100	7000	7.0*	_	29,000

\*Two tubes

## 3CV30,000A3



A vapor-cooled triode with a heavy, one kilowatt filament and 30 kW anode dissipation capability. It is highly recommended for heavy duty applications such as industrial, rf heating service. A complete line of accessories is available including boiler, condenser, etc. for simplified systems installation.

PLATE DISSIPATION 30,000 watts FREQUENCY FOR MAXIMUM RATINGS 100 MHz Vapor and Forced Air COOLING

#### CHARACTERISTICS

6.3 volts 158 amperes

Filament: Thoriated tungsten Voltage Current

Current
Capacitances (Grounded Filament):
Grid-Filament 44
Grid-Plate 30
Plate-Filament 48.0 to 58.0 pf 30.0 to 38.0 pf 1.2 to 1.5 pf

Base Base Socket Maximum Seal Temp. Maximum Height Maximum Diameter Net Weight Coaxial Eimac SK-1310 250 °C 8.75 inches 7.75 inches

			Maximun	n Ratings			Typical C	peration	
Class of Operation	Type of Service	Plate Voltage (volts)	Plate Current (amps)	Plate Diss. (watts)	Grid Current (amps)	Plate Voltage (volts)	Plate Current (amps)	Plate Diss. (watts)	Output Power (watts)
С	Radio-Frequency Industrial Oscillator	10,000	6.0	30,000	1.0	10,000	6.0	18,000	42,000



## 3CV30,000H3

The 3CV30,000H3 is a ceramic-metal power triode designed primarily for use in industrial radio-frequency heating service. Its vapor-cooled anode is conservatively rated at 30,000 watts plate dissipation when mounted in an Eimac BR-200 boiler.

30,000 watts PLATE DISSIPATION FREQUENCY FOR MAXIMUM RATINGS 100 MHz Vapor and Forced Air COOLING

#### CHARACTERISTICS

Plate

6.0

6.3 volts 172 amperes (max)

Plate

(volts)

10.000

Filament: Thoriated tungsten

Class of Operation

C

Voltage Current Capacitances (Grounded Cathode): Grid-Filament Grid-Plate

48 to 58 pf 30 to 38 pf 1.2 to 1.5 pf Plate-Filament

Type of Service

RF Industrial Oscillator

SK-1310 250 °C 8.75 inches 7.75 inches 18 pounds Socket Maximum Seal Temp. Maximum Height Maximum Diameter Net Weight

Typical Operation **Maximum Ratings** Drive Output Plate Plate Grid Plate Diss. Diss. (watts) (watts) Voltage (volts) Current (amps) (amps)

6.0

365

10,000



## 7480

This triode is rated at 140 kilowatts input and 80 kilowatts of plate dissipation at frequencies to 30 Mc. Boilers and other accessories are available for the 7480 from Eimac.

80,000 watts PLATE DISSIPATION GRID DISSIPATION 750 watts FREQUENCY FOR MAXIMUM RATINGS 30 MHz Vapor and Forced Air COOLING

#### **CHARACTERISTICS**

30.000

Filament: Thoriated tungsten Voltage Current Capacitances (Grounded Filament): Grid-Filament Grid-Plate

Plate-Filament

13 0 volts 205 amperes 76 pf 55 pf 2.7 pf

Terminals Maximum Seal Temp. Maximum Height Maximum Diameter Net Weight

500

250% 20.2 inche 7.1 inch

				Maximu	m Ratings	i	Typical Operation					
	lass of peration	Type of Service	Plate Voltage (volts)	Plate Current (amps)	Plate Diss. (watts)	Grid Diss. (watts)	Plate Voltage (volts)	Plate Current (amps)	Drive Power (watts)	Outpu Power (watts		
В	Audio-F	equency Power Amplifier or Modulator	16,000	11.0	80,000	750	12,000	20.0*	600*	150,000		
С	Radio-Fr	equency Power Amplifier or Oscillator	16,000	11.0	80,000	750	15,000	7.0	600	80,000		
С	P	late-Modulated RF Power Amplifier	10,000	8.5	53,000	750	10,000	8.2	2080	60,000		

#### INTERNAL ANODE



## 8165/4-65A

A general-purpose radial-beam power tetrode, the 4-65A is cooled by radiation and convection and may be used without forced air in most installations. Maximum ratings extend to 150 MHz

PLATE DISSIPATION FREQUENCY FOR MAXIMUM RATINGS COOLING

150 MHz Convection and Radiation

#### **CHARACTERISTICS**

Filament: Thoriated tungsten
Voltage 6.0 volts
Current 3.2 to 3.8 amperes
Capacitances (Grounded Filament):
Input 6.0 to 8.3 pt
Output 1.9 to 2.6 pf
Feed-Through 0.12 pf

Sace 5-pin Socket National HX29 or Johnson 122-101 Max. Base-Seal Temp. 170 °C. Max. Envelope Temp. 225 °C. Max. Height 4.38 inches Max. Diameter 2.38 inches Net Weight 3 ounces

				Maxin	num Ra	tings			Typic	al Opera	tion	
Class Opera		Type of Service	Plate Voltage (volts)	Plate Current (amp)	Plate Diss, (watts)	Screen Diss. (watts)	Grid Diss. (watts)	Plate Voitage (voits)	Screen Voltage (volts)	Plate Current (amp)	Drive Power (watts)	Output Power (watts)
ABı		requency Power er and Modulator	3000	0.150	65	10	_	1750	500	0.170*	0	175*
AB <sub>1</sub>	Radio-F Power A	requency Linear Amplifier—SSB	3000	0.150	65	10	_	3000	360	0.065	0	130
AB <sub>2</sub>		requency Power er and Modulator	3000	0.150	65	10	5	1800	250	0.220*	1.3*	270*
С		requency Power er and Oscillator	3000	0.150	65	10	5	3000	250	0.115	1.7	280
С		odulated R-F Amplifier	2500	0.120	45	10	5	2500	250	0.110	2.6	230

\*Two Tubes



## 4D21/4-125A

This 125-watt general-purpose power tetrode is usable at maximum ratings to 120 MHz. Its low interelectrode capacitances make it ideal for r-f amplifier service but it is equally useful in audio applications.

PLATE DISSIPATION FREQUENCY FOR MAXIMUM RATINGS COOLING

120 MHz Radiation and Forced Air

#### CHARACTERISTICS

Filament: Thoriated tungsten
Voltage 5.0 volts
Current 6.0 to 7.0 amperes Capacitances (Grounded Filament):
Input 9.2 to 12.4 pf
Output 2.5 to 3.5 pf
Feed-Through 0.07 pf Base Socket National HX100 or Johnson 122-275
Max. Base-Seal Temp. 170 °C. Max. Envelope Temp. 225 °C. Max. Height 5.69 inches Net Weight 6.5 ounces

			Maxin	num Rat	ings			Typic	el Operat	ion	
Class Opera		Plate Voltage (volts)	Plate Current (amp)	Plate Diss. (watts)	Screen Diss. (watts)	Grid Diss. (watts)	Plate Voltage (volts)	Screen Voltage (volts)	Plate Current (amp)	Drive Power (watts)	Output Power (watts)
ABı	Audio-Frequency Power Amplifier and Modulator	3000	0.225	125	20	_	2500	600	0.232*	0	330*
ABı	Radio-Frequency Linear Power Amplifier—SSB	3000	0.225	125	20	_	3000	510	0.105	0	200
AB <sub>2</sub>	Audio-Frequency Power Amplifier and Modulator		0.225	125	20	5	2500	350	0.260*	1*	400*
С	Radio-Frequency Power Amplifier and Oscillator		0.225	125	20	5	3000	350	0.167	2.5	375
С	Plate-Modulated R-F Power Amplifier	2500	0.200	85	20	5	2500	350	0.152	3.3	300

\*Two Tubes



## 6155

This 125-watt general-purpose power tetrode is usable at maximum ratings to 120 MHz. Its low interelectrode capacitances make it ideal for r.f amplifier service but it is equally useful in audio applications.

PLATE DISSIPATION FREQUENCY FOR MAXIMUM RATINGS Forced Air

#### **CHARACTERISTICS**

Filament: Thoriated tungsten
Voltage 5.0 volts
Current 6.0 to 7.0 amperes Capacitances (Grounded Filament): Input 9.2 to 12.4 pf Output 2.5 to 3.5 pf Feed-Through 0.07 pf Base 5-pin
Socket National HX100 or
Johnson 122-275
Max. Base-Seal Temp. 170 °C.
Max. Envelope Temp. 225 °C.
Max. Height 5.59 inches
Max. Diameter 2.81 inches
Net Weight 6.5 ounces

			Maxin	num Rat	ings			Typic	al Operat	ion	
Class Opera		Plate Voltage (volts)	Plate Current (amp)	Plate Diss. (watts)	Screen Diss. (watts)	Grid Diss. (watts)	Plate Voltage (volts)	Screen Voltage (volts)	Plate Current (amp)	Drive Power (watts)	Output Power (watts)
ABı	Audio-Frequency Power Amplifier and Modulator	3000	0.225	125	20	_	2500	600	0.232*	0	330*
AB <sub>1</sub>	Radio-Frequency Linear Power Amplifier — SSB	3000	0.225	125	20	_	3000	510	0.105	0	200
AB <sub>2</sub>	Audio-Frequency Power Amplifier and Modulator	3000	0.225	125	20	5	2500	350	0.260*	1*	400*
С	Radio-Frequency Power Amplifier and Oscillator	3000	0.225	125	20	5	3000	350	0.167	2.5	375
С	Plate-Modulated R-F Power Amplifier	2500	0.200	85	20	5	2500	350	0.152	3.3	300

\*Two Tubes



## 5D22/4-250A

The Eimac 4-250A enjoys a 250-watt plate dissipation rating and is usable at maximum ratings through the FM broadcast band. Its low interelectrode capacitances make it an ideal choice for high-frequency applications but it is often used in audio-amplifier work as well.

PLATE DISSIPATION
FREQUENCY FOR MAXIMUM RATINGS
110 megacycles
COOLING
Radiation and Forced Air

## CHARACTERISTICS

Filament: Thoriated tungsten
Voltage 5.0 volts
5.0 volts
Current 13.5 to 14.7 ampress
Capacitances (Grounded Filament):
Input 10.7 to 14.5 pf
Output 3.7 to 5.1 pf
Feed-Through 0.14 pf

Base 5-pin metal shell Socket Eimac SK-400 Max. Base-Seal Temp. 170 °C. Max. Envelope Temp. 225 °C. Max. Height 6.38 inches Max. Diameter 3.56 inches Net Weight 8 ounces

			Maxi	mum Ra	tings			Typic	al Opera	tion	
Class Opera		Plate Voltage (volts)			Screen Diss. (watts)	Grid Diss. (watts)	Plate Voltage (volts)	Screen Voltage (volts)	Plate Current (amp)	Drive Power (watts)	
AB <sub>1</sub>	Audio-Frequency P Amplifier and Modu		0.350	250	35	_	3000	600	0.417*	0	750*
A B <sub>1</sub>	Radio-Frequency L Power Amplifier—	inear SSB 4000	0.350	250	35		4000	510	0.165	0	450
AB <sub>2</sub>	Audio-Frequency P Amplifier and Modu		0.350	250	35	10	3000	300	0.473*	1.9*	1040*
С	Radio-Frequency P Amplifier and Osci	ower lator 4000	0.350	250	35	10	4000	500	0.312	2.46	1000
С	Plate-Modulated R Power Amplifier	-F 3200	0.275	165	35	10	3000	400	0.225	3.2	510

#### INTERNAL ANODE



## 6156

The Eimac 6156 is a compact, ruggedly constructed power tetrode having a maximum plate dissipation rating of 250 watts. It is intended for use as an amplifier, oscillator or modulator.

PLATE DISSIPATION 250 watts
FREQUENCY FOR MAXIMUM RATINGS 110 MHz
COOLING Radiation and Forced Air

#### CHARACTERISTICS

Filament: Thorisated tungsten
Voltage
5.0 volts
Current
13.5 to 14.7 amperes
Capacitances (Grounded Filament)
Input
10.7 to 14.5 pf
Output
3.7 to 5.1 pf
Feed-Through
0.14 pf

Base 5 pin metal shell Socket Eimac SK-400 Max. Base-Seal Tamp. 170 C Max. Envelope Temp. 225 C Max. Height 6.38 inches Max. Diameter 55 inches Net Weight 8 ounces

				Maxin	num Rat	ings			Typic	ai Opera	tlen	
Ctass Opera		Type of Service	Plate Voltage (volts)	Plate Current (amp)	Plate Diss. (watts)	Screen Diss. (watts)	Grid Diss. (watts)	Plate Voltage (volts)	Screen Voltage (volts)	Plate Current (amp)	Drive Power (watts)	Outpu Powe (watts
AB <sub>1</sub>		Frequency Power ier and Modulator	4000	0.350	250	35		3000	600	0.417*	0	750*
ABı	Radio- Power	Frequency Linear Amphilier SSB	4000	0.350	250	35	_	4000	510	0.165	0	450
AB <sub>2</sub>	Audio- Amplit	Frequency Power lier and Modulator	4000	0.350	250	35	10	3000	300	0.473*	1.9*	1040*
С		Frequency Power fier and Oscillator	4000	0 350	250	35	10	4000	500	0.312	2.46	1000
C		Modulated R-F Amplifier	3200	0.275	165	35	10	3000	400	0 225	3.2	510

\*Twa Tubes.



## 8438/4-400A

A 400-watt general purpose radial-beam tetrode, the 4-400A is ideal for any r-f application below 110 MHz. Its ratings allow an input power of up to 1400 watts in such service or in others where lower radio frequencies or audio frequencies are to be amplified.

PLATE DISSIPATION FREQUENCY FOR MAXIMUM RATINGS Radiation and Forced Air COOLING CHARACTERISTICS

Filament: Thoriated tungsten
Voltage 5 0 volts
Current 13.5 to 14.7 amperes
Capacitances (Grounded Filament):
Input 10.7 to 14.5 pt
Output 4.2 to 6.6 pt
Feed Through 0.17 pt

Base 5-pin metal shell Socket Eimac SK-400 Max Base Seal Temp. 170 °C. Max Envelope Temp. 225 °C. Max Height 6.38 inches Max, Diameter 3.56 inches Net Weight 9 ounces

			Maxin	num Rai	tings			Typic	al Operat	lon	
Class Opera		Plate Voltage (volts)	Plate Current (amp)	Plate Diss (watts)	Screen Diss. (watts)	Grid Diss. (watts)	Plate Voltage (volts)	Screen Voltage (volts)	Plate Current (amp)	Drive Power (watts)	Outpu Power watts
ABı	Audio-Frequency Power Amplifier and Modulator	4000	0.350	400	35		4000	750	0.585*	0	1540*
ABı	Radio Frequency Linear Power Amplifier SSB	4000	0.350	400	35		4000	705	0.250	0	650
AB <sub>2</sub>	Audio-Frequency Power Amplifier and Modulator	4000	0.350	400	35	10	4000	500	0.638*	3.5*	1750*
С	Radio-Frequency Power Amplifier and Oscillator	4000	0.350	400	35	10	4000	500	0 350	5.8	1100
C	Plate-Modulated R-F Power Amplifier	3200	0.275	270	35	10	3000	500	0.275	3.5	630

\*Two Tubes.



The 7527 is an all glass power tetrode designed for amplifier, oscillator or modulator service. This tube is capable of operation at full ratings up to 110 MHz.

PLATE DISSIPATION FREQUENCY FOR MAXIMUM RATINGS 110 MHz Radiation and Forced Air CHARACTERISTICS

Filament: Thoriated tungsten
Voltage 5 0 volts
Current 14.5 amperes
Capacitances (Grounded Filament):
Input 12.5 pf
Output 4.7 pf
Feed-Through 0.12 pf

Base 5-pin special Socket Johnson 122-275 Max Base-Seai Temp. 170 °C. Max Envelope 225 °C Max Height 5,962 inches Max. Diameter 3.422 inches Net Weight 6.7 ounces

			Maxim	um Rat	ings		Typical Operation					
	ss of Type of eration Service	Plate Voltage (volts)	Plate Current (amps)	Diss.	Diss.	Grid Diss (watts)	Plate Voltage (volts)	Screen Voltage (volts)	Plate Current (amps)	Drive Power (watts)	Output Power (watts	
Ç	Radio Frequency Po Amplifier and Oscil	lator 4000	0.350	400	35	10	3000	500	0.350	6.0	800	
C	Plate Modulated Ra Frequency Amplifie		0.275	400	35	10	3000	500	0.275	3 5	630	
AB	Audio Frequency Pr Amplifier and Modulator®	ower 4000	0.350	400	35	10	4000	750	0.885		1500	



#### 6775

The 6775 is a ruggedized version of the 4-400A power tetrode which can be used as a direct replacement.

PLATE DISSIPATION 400 watts 110 MHz FREQUENCY FOR MAXIMUM RATINGS Radiation and Forced Air COOLING

#### CHARACTERISTICS

Filament: Thoriated tungsten
Voltage 5.0 volts
Current 14.5 amperes
Capacitances (Grounded Filament):
Input 12.5 pf
Output 4 5 pf
Feed-Through 0 12 pf Base EIA A5-97
Socket Eimac SK-400
Max. Base-Seal Temp 170 °C.
Max. Envelope
Temp 225 °C
Max. Height 6.375 inches
Max. Diameter 3.562 inches
Net Weight 9 ounces

_				Maxim	um Rat	ings		Typical Operation					
	ss of eration	Type of Service	Plate Voltage (volts)	Plate Current (amps)	Diss.	Screen Diss. (watts)	Grid Diss (watts)	Plate Voltage (volts)		Plate Current (amps)		Outpu Power (watts	
С		Frequency Power ier and Oscillator FM)	4000	0.350	400	35	10	3000	500	0.350	5.9	800	
С		Modulated Radio	3200	0.275	270	35	10	3000	500	0 275	3.5	630	
AB	Audio Amplif (Two t	Frequency Power fier and Modulator ubes)	4000	0.350	400	35	10	4000	750	0.585	_	1550	

#### INTERNAL ANODE



## 8166/4-1000A

This high-power general-purpose tetrode is capable of dissipating 1000 walts from its radiation-cooled anode. Maximum ratings apply through the FM broadcast band but its low drive-power requirements make it an ideal choice for audio and low-frequency applications as well.

FREQUENCY FOR MAXIMUM RATINGS	<b>00 τ</b> 110	MHz
CHARACTERISTICS	orcec	l Air

Filament: Thoria	ted tungste	en
Voltage	7.5	volts
Current 2	0.0 to 22.7	amperes
Capacitances (Gr	ounded Fil:	ament):
	3.8 to 32.4	
Output	6.8 to 9.4	
Feed-Through	0.35	pf

Base 5-pin metal shell Socket Eimac SK-500 Max. Base-Seal Temp.

ITIAA.	Daze Jes	i i emp.	
		15	50 °C.
	Envelope	Temp. 22	25 °C.
Max.	Height	9.63 i	nches
Max.	Diameter	5.25	
Net V	Veight		ounds

			Maximum Ratings					Typical Operation			
Class Opera		Plate Voltage (volts)	Plate Current (amp)	Plate Diss. (watts)	Screen Diss. (watts)	Grid Diss. (watts)	Plate Voltage (volts)	Screen Voltage (volts)	Plate Current (amp)	Drive Power (watts)	Output Power (watts)
ABı	Audio-Frequency Power Amplifier and Modulator	6000	0.700	1000	75		6000	1000	0.950*	0	3840*
ABı	Radio-Frequency Linear Power Amplifier—SSB	6000	0.700	1000	75	_	6000	1000	0.475	0	1920
AB <sub>2</sub>	Audio-Frequency Power Amplifier and Modulator	6000	0.700	1000	75	25	6000	500	0.950*	4.7*	3900*
С	Radio-Frequency Power Amplifier and Oscillator	6000	0.700	1000	75	25	6000	500	0.700	15	3400
С	Plate-Modulated R-F Power Amplifier	5000	0.600	670	75	25	5500**	500	0.600	9	2630

\*\*Below 30 mc. \*Two Tubes.

## EXTERNAL ANODE . CONDUCTION COOLED



## **4CN15A**

A special version of the popular 4CX300A intended for use in low-duty pulse applications or where size and weight are important. The 4CN15A carries a nominal plate-dissipation rating of 15 watts but this may be extended by employing liquid immersion or another suitable heat sink. Its rugged design makes it ideal for applications where shock and/or vibration are encountered.

PLATE DISSIPATION	15 watts					
FREQUENCY FOR MAXIMUM RATINGS	500 MHz					
COOLING Convection or	Conduction					
CHARACTERISTICS						

Cathode: Oxide-o	coated, unipotential
Heater:	
Voltage	6.0 volts
Current	2.6 to 3.1 amperes
Capacitances (Gro	ounded Cathode):
Input	25 to 33 pf
Output	3.5 to 4.5 of
Feed-Through	0.06 of

Base Special, breechblock Socket Eimac SK-700 series Maximum Seal Temp. 250 °C Max. Anode-Core Temp.

	250 °C
Max. Height	2.5 inches
Max. Diameter	0.894 inches
Net Weight	2.5 ounces

				Typical Operation				
Clas Oper	s of ration	Type of Service	Plate Voltage (volts)	Plate Current (amp)	Plate Diss. (watts)	Screen Diss. (watts)	Grid Diss. (watts)	
С	Radio Amp	Frequency Power lifier or Oscillator	2000	0.250	15*	12	2	Values dependent
С	C Plate-Modulated Radio Frequency Amplifier		1500	0.200	9.5*	12	2	upon allowable plate dissipation
AB <sub>1</sub>	Radio	-Frequency Linear er Amplifier—SSB	** 2500	0.250	15*	12	2	(determined by heat sink).

\*\*Below 250 Mc

\*May be increased by conduction cooling.



## 7843

The 7843 is a small coaxial power tetrode designed for UHF power amplifier and oscillator service up to 1200 MHz. The coaxial construction makes this tube suitable for cavity circuits.

The state of the s	
PLATE. DISSIPATION	115 watts
FREQUENCY FOR MAXIMUM RATINGS	1200 MHz
COOLING	Conduction
CHARACTERISTICS	

Cathode: Oxide-coated, unipotential

Heater:
Voltage 26.5 volts
Current 0.45 to 0.57 amperes
Capacitances (Grounded Cathode):
Input 28.7 to 36.2 pf
Output 4.0 to 5.0 pf
Feed-Through 0.065 pf

Base Coaxial 250 °C Base Coaxial
Max, Seal Temp. 250 °C
Max. Anode Core
Temp. 250 °C
Max. Height 1.805 inches
Max. Diameter 1.085 inches

	Maximum Ratings					Typical Operation				
Class of Type of Operation Service	Plate Voltage (volts)	Current	Diss.	Screen Diss. (watts)	Diss.	Plate Voltage (volts)	Screen Voltage (volts)	Current	Power	Power
C RF Power Amplifier and Oscillator	1000	0.180*	115	4.5	_	900	300	0.170	5.0	40

\*With suitable cooler or heat sink



## 8560A

The 8560A is a conduction cooled, general purpose tetrode. This compact power tube can be used at maximum ratings at frequencies up to 500 MHz. It is recommended for use in equipments of new design.

PLATE DISSIPATION	See Note
FREQUENCY FOR MAXIMUM RATINGS	500 MHz
COOLING	Conduction

#### CHARACTERISTICS

athode: Oxide-coated, unipotential leater: Voltage 6.0 volts Current 2.6 amperes apacitances (Grounded Cathode): Input 16.5 pf Output 5.0 pf Feed-Through 0.04 pf	Base Special Special Special Socket Eimac SK-600 Series Max. Envelope Temp. 250 °C Max. Anode Core Temp. 250 °C Max. Height 2.445 inches Max. Diameter 1.630 inches Net Weight 8.5 ounces
---	---

		Maximum Ratings					Typical Operation					
		Type of Service	Plate Voltage (volts)	Plate Current (amps)	Diss.		Diss.	Plate Voltage (volts)	Screen Voltage (volts)		Power	Output Power (watts)
С	Radio-Fr Amplifie	equency Power r or Oscillator	2000	250	250	12	2.0	900 2000	200 250	0.195 0.250	5.0 2.9	112 390
AB <sub>1</sub>	Radio-Fr Linear A		2000	250	250	12	2.0	1500	350	0.250	_	215

This tube has a flat surface on the edge of the anode for contact to a suitable thermal conductor, usually a wafer of berylium oxide. The dimension of the flat surface is  $11/6e^n \times 1/4e^n$ . Thermal design should insure that for maximum expected anode dissipation, heat flow through the berylium oxide wafer will be high enough to dissipate that power with no more than 225°C temperature at the interface between anode and berylium oxide wafer.

#### EXTERNAL ANODE . CONDUCTION COOLED



## 4CS250H and 4CS250HA

The 4CS250H and 4CS250HA are conduction-cooled tetrodes having the basic electrical characteristics of the 4CX350A. These tubes are intended primarily for class AB, linear service. They have high transconductance and produce full output with extremely low drive power.

PLATE DISSIPATION

250 watts

#### CHADACTEDISTICS

	CHARACTER	1131163	
Cathode: Oxide-coa Heater:	ted, unipotential	Base S Socket	pecial 9-pin SK-600
Voltage	6.0 volts	Max. Seal Temp	. 250 °C
Current	3.6 amps (max)	Max. Height	2.4 inches
Capacitances (Grou	nded Cathode):	Net Weight	4 ounces
Input	26.2 pf(max)	-	
Output	6.0 pf(max)		
Feed-Through	0.05 pf		

		Maxin	tum Rat	ings			Typic	al Opera	ition	
Class of Type of Operation Service	Plate Voltage (volts)	Plate Current (amps)	Diss.	Screen Diss. (watts)	Diss.	Plate Voltage (volts)	Voltage	Plate Current (amps)	Power	Pow
AB <sub>1</sub> AF Power Amplifier and Modulator	2500	0.300	250	8.0	2.0	2200	400	0.580	=	770
AB <sub>1</sub> RF Linear Amplifier	2500	0.300	250	8.0	2.0	1500	400	0.265		200

\*Two tube

#### EXTERNAL ANODE # FORCED-AIR COOLED



## 4CX125C and 4CX125F

The 4CX12SC is a norizontally-finned version of the 4CX300A and is intended for use where transverse air cooling is desired. It is also useful where anode power is dissipated by liquid immersion. Its electrical characteristics are identical to those of the 4CX300A with the exception of plate dissipation which is established at 125 watts with air cooling. It is ideally suited for applications where shock and/or vibration are experienced. The 4CX125F is an identical tube with a 26.5 volt heater.

PLATE DISSIPATION

FREQUENCY FOR MAXIMUM RATINGS COOLING

500 MHz Forced Air

#### **CHARACTERISTICS**

Cathode: Oxide-coated, unipotential Heater: 46x126C 46x126F Voltage 6.0 2.65 volts Current 2.6 to 3.1 .59 to .70 amps Capacitances (Grounded Cathode): Input 25 to 33 pf Output 3.5 to 4.5 pf Feed-Through 0.06 pf Net Weight 3.5 ounces

			Maxir	num Ra	tings			Typic	al Opera	tion	
	ass of Type of peration Service	Plate Voltage (volts)	Plate Current (amp)	Plate Diss. (watts)	Screen Diss. (watts)	Grid Diss. (watts)	Plate Voltage (volts)	Screen Voltage (volts)	Plate Current (amp)	Drive Power (watts)	Pov
С	Radio-Frequency Power Amplifier and Oscillator	2000	0.250	125	12	2	2000	250	0.250	2.9	39
С	Plate-Modulated RF Power Amplifier	1500	0.200	80	12	2	1500	250	0.200	1.7	23



#### 6816

The 6816 is a small coaxial power tetrode designed for UHF power amplifier and oscillator service up to 1200 MHz. Coaxial construction makes this tube suifable for cavity circuits.

PLATE DISSIPATION FREQUENCY FOR MAXIMUM RATINGS COOLING

115 watts Forced Air

#### **CHARACTERISTICS**

Cathode: Oxide-co	ated, unipotential	Base	Coaxia
Heater:		Socket Er	ie 2948-00
Voltage	6.3 volts	Max. Seal Temp	. 250°
Current	2.26 amps (max)	Max. Height	1.95 inche
Capacitances:		Max. Diameter	1.31 inche
Input	36.2 pf(max)	Net Weight	2.2 ounce
Output	5.0 pf(max)	_	
Feed-Through	0.065 pf		

			Maxim	um Rat	ings			Typic	al Opera	ition	
	ype of Service		Plate Current (amps)	Diss.		Diss.	Plate Voltage (volts)		Current		
C RF Power and Oscil	Amplifier llator	1000	0.180	115	4.5	_	900	300	0.170	5.0	40



## 6884

The 6884 is a small coaxial tetrode designed for UHF power amplifier and oscillator service up to 1200 MHz. The coaxial construction makes this tube suitable for cavity circuits. This tube is identical to the 6816 except for heater voltage.

PLATE DISSIPATION FREQUENCY FOR MAXIMUM RATINGS

115 watts 1200 MHz Forced Air

#### **CHARACTERISTICS**

Cathode: Oxide-coated, unipotential Heater: Voltage Current 26.5 volts 0.45 to 0.57 amperes Capacitances:
Input 28.7 to 36.2 pf
Output 4.0 to 5.0 pf
Feed-Through .065 pf

Base Coaxial Socket Erie 2948-000 Max. Seal Temp. 250 °C Max. Height 1.95 inches Max. Diameter 1.31 inches Net Weight 2.2 ounces

				Maxim	um Rat	ings			Туріс	al Opera	tion	_
	ss of eration	Type of Service	Plate Voltage (volts)	Plate Current (amps)	Diss.		Diss.	Plate Voltage (volts)		Current		Pow
С		Frequency Power	1000	0.190	115	15		900	300	0 170	5.0	An.

## EXTERNAL ANODE # FORCED-AIR COOLED



7034/4X150A and 7035/4X150D

The veteran of external-anode tetrodes, and an Eimac original, continues to enjoy its deserved popularity. Recent tube improvements have made possible increases in maximum plate-voltage and plate-dissipation ratings. In Class-AB or Class-C service an input power of 500 watts is now allowed at frequencies up to 150 MHz, The 4X150D is a 25.5 volt heater version of the 4X150A.

PLATE DISSIPATION FREQUENCY FOR MAXIMUM RATINGS COOLING

150 MHz Forced Air

#### CHARACTERISTICS

Cathode: Oxide-coated, unipotential Heater: 4X150A 4X150D Voltage 6.0 26.5 volts Current 2.3 to 2.9 0.50 to 0.62 amps Capacitances (Grounded Cathode): Input 14.5 to 17.0 pf Output 4.0 to 4.8 pf Feed-Through 0.05 pf

Sase 9-pin, special Socket Eimac SK-600 series Max. Base-Seal Temp. 175 °C Max. Anode-Core Temp. 250 °C Max. Height Max. Diameter Net Weight 2.404 inches Net Weight 4 ounces

				Maxie	num Ra	tings			Typic	al Opera	tion	
	eration	Type of Service	Plate Voltage (volts)	Plate Current (amp)	Plate Diss. (watts)	Screen Diss. (watts)	Diss.	Plate Voltage (volts)	Screen Voltage (volts)	Plate Current (amp)	Drive Power (watts)	Power
AB <sub>1</sub>	Audio- Amplifi	Frequency Power er and Modulator	2000	0.250	250	12	_	2000	350	0.500*	0	600*
AB <sub>1</sub>		requency Linear Amplifier—SSB	2000	0.250	250	12	_	2000	350	0.250	0	300
С	Radio-F Amplifi	requency Power er and Oscillator	2000	0.250	250	12	2	2000	250	0.250	2.9	390
С	Plate-N Power	lodulated RF Amplifier	1600	0.200	165	12	2	1500	250	0.200	1.7	235

\*Two tubes.



## 8172/4X150G

One of the forerunners in external-anode coaxial-based tetrodes, the 4X150G continues to deliver long life and high reliability in VHF and UHF applications. It is intended for use in CW service at frequencies up to 1200 MHz and is useful in pulse service at frequencies up to 1500 MHz.

PLATE DISSIPATION FREQUENCY FOR MAXIMUM RATINGS

500 MHz CW 1500 MHz Puised Forced Air

COOLING

#### **CHARACTERISTICS**

Cathode: Oxide-coated, unipotential Cathode: UNIDE COURSE, Heater: Voltage 2.5 volls Current 6.2 to 7.3 amperes Capacitances (Grounded Cathode): Input 25,0 to 29,0 pf Output 4.0 to 4.9 pf Output 0.05 pf Base Coaxial
Max. Seal & AnodeCore Temp. 175 °C
Max. Height 2.750 inches
Max. Diameter
Net Weight 6 ounces

					Maxic	num Ra	tings			Typic	al Opera	tion	
		Type of Service		Plate Voltage (volts)	Plate Current (amps)	Diss.	Screen Diss. (watts)	Grid Diss. (watts)	Plate Voltage (volts)	Screen Voltage (volts)	Plate Current (amps)	Drive Power (watts)	
Вту	Radio-Fro Amplifier Service	equency L — TV \	inear Isual	1250	0.250	250	12	2	1250	300	0.305*	9	250*
С	Plate-Put Power An and Oscil	nplifier		7000 pulse	**	250	12	2	7000 pulse	1000	6.0	1200 MHz Osc.	17,000

\*\*Maximum pulse cathode current, 7 amperes; maximum pulse duration, 5 microseconds.



## 8296/4X150R and 8297/4X150S

This Eimac tetrode is a ruggedized version of the famous 4X150A. It incorporates construction features found in the 4CX300A and 4CX250R resulting in a tube capable of operating at full voltages in environments where moderate shock and vibration are present. The 4X150R will replace the 4X150A in nearly all applications since it is electrically identical except for a small (1.75 pf) increase in input-capacitance (inits, in feed-through capacitance (0.01 pf) and in heater current (0.1 ampere). The 4X150S is identical but incorporates a 26.5 volt heater for mobile or airborne applications.

PLATE DISSIPATION FREQUENCY FOR MAXIMUM RATINGS COOLING

250 watts 150 MHz Forced Air

#### **CHARACTERISTICS**

Cathode: Oxide-coated, unipotential Heater: 4X150R 4X150S Voltage 6.0 26.5 volts Current 2.4 to 3.0 0.56 to 0.68 amps Capacitances (Grounded Cathode): Input 16.25 to 18.75 pf Output 4.0 to 4.8 pf Feed-Through 0.06 pf

Base 9-pin, special
Socket Eimac SK-600 series
Max. Base Seal Temp. 175 °C
Max. Anode Core Temp.
250 °C
Max. Height
Max. Height
Net Weight
4 ounces

			Maxir	num Ra	tin gs			Турк	al Opera	tion	
	eration Service	Plate Voltage (volts)	Plate Current (amp)		Screen Diss. (watts)	Diss.	Plate Voltage (volts)	Screen Voltage (volts)	Plate Current (amp)	Power	Output Power (watts)
ABı	Audio-Frequency Power Amplifier and Modulator	2000	0.250	250	12	_	2000	350	0.500*	0	600*
A B <sub>1</sub>	Radio-Frequency Linear Power Amplifier—SSB	2000	0.250	250	12	_	2000	350	0.250	0	300
С	Radio-Frequency Power Amplifier and Oscillator	2000	0.250	250	12	2	2000	250	0.250	2.9	390
С	Plate-Modulated RF Power Amplifier	1600	0.200	165	12	2	1500	250	0.200	1.7	235

\*Two tubes.



## 7203/4CX250B and 7204/4CX250F

A 250-watt general purpose external-anode tetrode featuring cer-amic-metal construction. This compact power tube can be used at maximum ratings at frequencies up to 500 MHz. It is recommended for use in equipments of new design. The 4CX250F is identical in all respects except for a heater rated at 26.5 volts.

PLATE DISSIPATION FREQUENCY FOR MAXIMUM RATINGS

250 watts 500 MHz Forced Air

**CHARACTERISTICS** 

Cathode: Oxide-coated, unipotential Heater: 4CX250B 4CX250F Voltage 6.0 26.5 volts Current 2.3 to 2.9 0.5 to 0.62 amps: Capacitances (Grounded Cathode): Input 14.2 to 17.2 pf Output 4.0 to 5.0 pf Feed-Through 0.06 pf

			Maxie	num Ra	tings			Typic	al Opera	tlen	
	nss of Type of eration Service	Plate Voltage (volts)	Plate Current (amp)		Screen Diss. (watts)	Diss.	Plate Voltage (volts)	Screen Voltage (volts)	Plate Current (amp)	Drive Power	Output Power (watts)
AB <sub>1</sub>	Audio-Frequency Power Amplifier and Modulator	2000	0.250	250	12	_	2000	350	0.500*	0	600*
AB <sub>1</sub>	Radio-Frequency Linear Power Amplifier—SSB	2000	0.250	250	12	_	2000	350	0.250	0	300
С	Radio-Frequency Power Amplifier and Oscillator	2000	0.250	250	12	2	2000	250	0.250	2.9	390
С	Plate-Modulated RF Power Amplifier	1500	0.200	165	12	2	1500	250	0.200	1.7	235

## EXTERNAL ANODE | FORCED-AIR COOLED



## 8621/4CX250FG

The 4CX250F/G is essentially a 4CX250F manufactured for extra stability in airborne linear amplifier service.

PLATE DISSIPATION FREQUENCY FOR MAXIMUM RATINGS COOLING

500 MHz

#### **CHARACTERISTICS**

Cathode: Oxide-coated, unipotential Cathode: Oxide: coated, unipotential Heater:
Voltage 26.5 volts
Current 0.62 ampress
Capacitances (Grounded Cathode):
Input 17.2 pf
Output 5.0 pf
Fecd-Through 0.06 pf

Base 9-pin special Socket Eimac SK-600 Series Max. Seal Temp. 250 °C Max. Anode Core Temp. 250 °C Max. Height 2.464 inches Max. Diameter 1.640 inches Net Weight 4 ounces

			Maxim	um Rat	ings			Typic	al Opera	tion	
Class of Operation	Type of Service	Plate Voltage (volts)	Plate Current (amps)	Diss.	Screen Diss. (watts)	Diss	Voltage	Screen Voltage (voits)	Current	Drive Power (watte)	D.
AB <sub>1</sub> Radio-I Power	requency Linear Amplifier SSB	2000	0.250	250	12		2000	350	0.250	· · · · · · · · · · · · · · · · · · ·	300



## 7580W / 4CX250R

4CX250R is a ruggedized version of the 7580. It is intended for use in environments where shock and vibration levels preclude the use of such at tube as the 4CX250B, and where the use of a higher-perveance tetrode is indicated. The 4CX250R is designed to operate with maximum rated plate and screen voltages applied in equipment where shock and/or vibration is experienced.

PLATE DISSIPATION FREQUENCY FOR MAXIMUM RATINGS COOLING

500 MHz

#### **CHARACTERISTICS**

Cathode: Oxide-coated, unipotential Heater: Voltage 6.0 volts Current 2.3 to 2.9 amperes Capacitances (Grounded Cathode): Base 9-pin, special Socket Eimac SK-600 series Max. Seal Temp. 250 °C Max. Anode-Core Temp. 250 °C Carnoge: Oxige-coates, amportant.
Heater: Voltage 2 6.0 volts
Current 2.3 to 2.9 amperes
Capacitances (Grounded Cathode):
Input 16.0 to 18.5 pf
Output 4.2 to 5.2 pf
Feed-Through 0.06 pf

Max. Height 2.464 inches 1.640 inches 4 ounces

			Maxir	num Ra	tings			Typic	al Opera	tion	_
	eration Service	Plate Voltage (volts)	Plate Current (amp)	Plate Diss (watts)	Screen Diss. (watts)	Grid Diss. (watts)	Plate Voltage (volts)	Screen Voltage volts)	Plate Current (amp)	Drive Power (watts)	Output Power (watts)
ABı	Audio Frequency Power Amplifier and Modulator	2000	0.250	250	12		2000	350	0.500*	0	625*
ABı	Radio Frequency Linear Power Amplifier SSB	2000	0.250	250	12		2000	400	0.365	0	495
€	Radio-Frequency Power Amplifier and Oscillator	2000	0.250	250	12	2	2000	250	0.250	2.9	390
С	Plate-Modulated R-F Power Amplifier	1500	0.200	165	12	2	1500	250	0.200	1.7	235

\*Two tubes.



## 7609

The 7609 is a power tetrode intended for use as an amplifier or oscillator at full ratings up to 150 MHz. Useful power can be obtained at reduced ratings up to 500 MHz.

PLATE DISSIPATION FREQUENCY FOR MAXIMUM RATINGS COOLING

250 watts 150 MHz

## **CHARACTERISTICS**

| Cathode: Oxide-coated, unipotential Heater: | Base | 9-pin special Sv. 600 series | Voltage | 26.5 volts | Max. Seal Temp. | 175 °C | Current | 0.62 amps (max) | Max. Height | 2.40 inches | Capacitances: | 17.0 pf (max) | Net Weight | 4 ounces | 4.3 of (max) | Net Weight | 4 ounces | 4.3 of (max) | Net Weight | 4 ounces | 4.3 of (max) | Net Weight | 4 ounces | 4.3 of (max) | Net Weight | 4 ounces | 4.3 of (max) | Net Weight | 4 ounces | 4.3 of (max) | Net Weight | 4 ounces | 4.3 of (max) | Net Weight | 4 ounces | 4.3 of (max) | 4.3 of (ma Cathode: Oxide-oxide-oxidage
Voitage
Current
Capacitances:
Input
Output
Feed-Through 4.3 pf (max) 0.05 pf

		Maxim	um Rai	tings			Туріє	al Opera	tion	
Class of Type of Operation Service		Plate Current (amps)	Diss.		Diss.	Plate Voltage (volts)	Screen Voitage (volts)		Power	Output
C RF Power Amplifier or Oscillator	1600	0.250	250	12	2.0	1500	250	0.250	3.2	280
C RF Power Amplifier or Oscillator 150 to 500 MHz	1250	0.250	250	12	2.0	1250	250	0.200	10	140



## 8245 / 4CX250K and 8246 / 4CX250M

These coaxial base tetrodes are particularly useful as a CW rf amplifier between 500 and 1200 MHz, in pulse applications, the useful frequency is above 1500 MHz. The 4CX250K employs a 6.0 volt heater while the 4CX250M uses a 26.5 volt heater.

PLATE DISSIPATION FREQUENCY FOR MAXIMUM RATINGS COOLING

500 MHz Forced Air

#### **CHARACTERISTICS**

Base Special, coaxial
Max. Seal Temp. 250 °C
Max. Anode-Core Temp.
250 °C
Max. Height 2.813 inches
Max. Diameter 1.640 inches
Net Weight 4 ounces

			Maxid	mum Aa	tings			Typic	al Opera	tion	_
	eration Service	Plate Voltage (volts)	Plate Current (amp)		Screen Diss. (watts)	Grid Diss. (watts)	Plate Voltage (volts)	Screen Voltage (volts)	Plate Current (amp)	Drive Power (watts)	Outpu
AB.	Radio-Frequency Linear						(10112)	(10110)	(emp)	(watts)	(watts
	Power Amplifier -SSB	2000	0.250	250	12	_	2000	350	0.250	n	200
C	Radio-Frequency Power						2000	330	0.230	V	300
	Amplifier and Oscillator	2000	0.250	250	12	2	2000	250	0.250	2.9	390
C	Plate-Modulated RF					_			4.230	2.3	330
_	Power Amplifier	1500	0.200	165	12	2	1500	250	0.200	1.7	235

## EXTERNAL ANODE & FORCED-AIR COOLED



## **4CPX250K**

This tube is a pulse rated version of the coaxial 4CX250K. New cathode techniques permit pulse currents of over three amperes at pulse lengths up to 250 microseconds. Peak power output of 10kW is available at 0.005 duty.

PLATE DISSIPATION FREQUENCY FOR MAXIMUM RATINGS COOLING

500 MHz Forced Air

#### CHARACTERISTICS

Cathode: Oxide-	coated, unipotentia
Heater:	
Voltage	6.0 volts
Current	2.3 to 3.0 amperes
Capacitances (G	rounded Grid):
Input 1	4.5 to 19.0 of
Output	3.9 to 4.1 nf
Feed-Through	0.01 of
-0	0.01

Base Special, coaxial
Max. Seal Temp. 250 °C
Max. Anode-Core Temp. 250 °C
Max. Height 2.813 inches
Net Weight 4 ounces

		Maximum Ratings						Typical Operation					
Class of Typ Operation Serv		Plate Voltage (volts)	Plate Current (amps)	Diss.	Screen Diss. (watts)	Diss	Plate Voltage (volts)	Screen Voltage (volts)	Plate Current (amps)	Duty	Output		
C Grid-Pulsed Ama 450 MHz - 250 Jul	olifier sec nuises		0.250	250	10		5.500	1,000	0.250		(watts)		



## 8167/4CX300A

This rugged ceramic-metal tetrode with unique breechblock basing has electrical characteristics similar to other tubes in the 4X150 and 4X250 families but is especially suited for service in severe environments. Its unusual internal construction assures reliable operation at acceleration levels up to 20 g's. Suitable for service from dc to 500 MHz. the 4CX300A is first choice for use in new equipment where shock and/or vibration are expected.

PLATE DISSIPATION FREQUENCY FOR MAXIMUM RATINGS

300 watts 500 MHz Forced Air

#### CHARACTERISTICS

Cathode: Oxide-coated, unipotential Cathode: Uxiue-cuated, Coult Heater: 6.0 volts Current 2.6 to 3.1 amperes Capacitances (Grounded Cathode): Input 25 to 33 pf Output 3.5 to 4.5 pf Feed-Through 0.06 pf

Base Special breechblock
Bocket Eimac SK-700 series
Max. Seal Temp. 225 °C
Max. Anode Core Temp. 250 °C
Max. Height 2.5 inches
Max. Diameter 165 inches
Net Weight 4 ounces

Type of	Plate					Typical Operation					
n Service	Voltage (volts)	Plate Current (amp)	Plate Diss. (watts)	Screen Diss. (watts)	Diss.	Plate Voltage (volts)	Screen Voltage (volts)	Plate Current (amp)	Drive Power	Outpu	
o-Frequency Power lifier and Modulator	2500	0.250	300	12		2500				800*	
o-Frequency Linear er Amplifier—SSB	2500	0.250	300	12	_	2500**				400	
Frequency Power lifter and Oscillator	2500	0.250	300	12	2	2500**				500	
-Modulated R-F r Amplifier	1500	0.200	200	12	2	1500	250	0.200		235	
	lifier and Modulator o-Frequency Linear er Amplifier—SSB	o-Frequency Power lifer and Modulator 2500 o-Frequency Linear 2500 o-Frequency Power lifer and Oscillator 2500 o-Modulated R-F	o-Frequency Power lifer and Modulator 2500 0.250   o-Frequency Linear 2500 0.250   o-Frequency Power lifer and Oscillator 2500 0.250   o-Modulated R-F	o-Frequency Power lifer and Modulator 2500 0.250 300 0-Frequency Linear 2500 0.250 300 0-Frequency Power lifer and Oscillator 2500 0.250 300 0-Modulated R-F	o-Frequency Power lifer and Modulator 2500 0.250 300 12 0-Frequency Linear Amplifier—SSB 2500 0.250 300 12 0-Frequency Power lifer and Oscillator 2500 0.250 300 12 0-Modulated R-F	o-Frequency Power lifer and Modulator 2500 0.250 300 12 — O-Frequency Linear Amplifier—SSB 2500 0.250 300 12 — O-Frequency Power lifer and Oscillator 2500 0.250 300 12 2 — Modulated R-F	0-Frequency Power Infer and Modulator 2500 0.250 300 12 — 2500 250 250 250 300 12 — 2500 250 250 300 12 — 2500 250 250 300 12 — 2500**  0-Frequency Linear or Amplitier—SSB 2500 0.250 300 12 — 2500**  0-Frequency Power Office and Oscillator 2500 0.250 300 12 2 2500**	0-Frequency Power lifter and Modulator 2500 0.250 300 12 — 2500 350 0-Frequency Linear r Amplifier — SSB 2500 0.250 300 12 — 2500** 350 0-Frequency Power lifter and Oscillator 2500 0.250 300 12 — 2500** 250 0.250 300 12 2 2500** 250 0.250 300 12 2 2500** 250 0.250 300 12 2 2500** 250 0.250 300 12 2 2500** 250 0.250 300 12 2 2500** 250 0.250 300 12 2 2500** 250 0.250 300 300 300 300 300 300 300 300 300 3	0-Frequency Power lifter and Modulator 2500 0.250 300 12 — 2500 ** 350 0.500* 0	0-Frequency Power lifter and Modulator 2500 0.250 300 12 — 2500 350 0.500* 0 0-Frequency Linear r Amplifier — SSB 2500 0.250 300 12 — 2500** 350 0.250 0 0-Frequency Power lifter and Modulator 2500 0.250 300 12 — 2500** 350 0.250 0 0-Frequency Power lifter and Oscillator 2500 0.250 300 12 2 2500** 250 0.250 2.8	



## 4CX300Y

This special version of the 4CX300A has a higher plate current rating which allows 60 per cent more input power. Physically identical to the 4CX300A the Eimac 4CX300Y is attractive for general use wherever a compact high-power tetrode is indicated.

PLATE DISSIPATION 400 watts FREQUENCY FOR MAXIMUM RATINGS 110 MHz Forced Air

CHARACTERISTICS

Cathode. Oxide-coated, unipotential Heater
Voltage
Current 3.00 to 3.85 amperes
Capacitances (Grounded Cathode);
Input 30.0 to 38.0 pf
Output 39.0 to 5.0 pf
Feed-Through 0.07 pf

Base Special breechblock
Socket Eimac SK-700 series
Max. Seal Temp. 250 C
Max. Anode Core Temp.
250 C
Max. Height 2.5 inches
Max. Diameter 1.65 inches
Net Weight 4 ounces

			Maxie	num Ra	tings			Typi	al Opera	tion	
	lass of Type of peration Service	Plate Voltage (volts)		Plate Diss. (watts)	Screen Diss. (watts)	Diss.	Plate Voltage (volts)	Screen Voltage (volts)		Drive Power	
ABı	Audio-Frequency Power Amplifier and Modulator	2,000	0.4	400	8	-	2.000	400	0.75*	(watts)	(watts)
AB,	Radio-Frequency Linear Power Amplifier — SSB	2,000	0.4	400	8	_	2,000	400	0.375	0	
С	Radio-Frequency Power Amplifier and Oscillator	2,000	0.4	400	8	1	2.000	250	0.373	3.8	450
С	Plate-Modulated R-F Power Amplifier	1,500	0.3	250	8		1.500	250	0.3	1.7	300

\*Two tubes.



## 8072

The 8072 is a conduction cooled ceramic and metal power tetrode designed for use in radio frequency power amplifier, oscillator and linear RF power amplifier service.

PLATE DISSIPATION FREQUENCY FOR MAXIMUM RATINGS 500 MHz COOLING Conduction

#### CHARACTERISTICS

Base Nycalex CP464-2
Max. Seal Temp. 250 °C
Max. Anode Core
Temp. 250 °C
Max. Height 2.26 inches
Max. Diameter 1.436 inches
Net Weight 2 ounces Cathode: Oxide-coated, unipotential Heater: Heater:
Voltage 13.5 volts
Current 1.3 amperes
Capacitances (Grounded Cathode):
Input 16.0 pf
Output 7.0 pf
Feed-Through 0.01 pf

			Maxim	ium Rai	ings			Typical Operation				
	ss of Type of eration Service	Plate Voltage (volts)	Plate Current (amps)	Diss.	Screen Diss. (watts)	Diss	Plate Voltage (volts)	Screen Voltage (volts)	C	D .		
С	RF Power Amplifier and Oscillator	2200	0.300	See Note	8.0		700	175	0.30	1.2	110	
AB	Linear Radio-Frequency Amplifier	2200	0.300	See Note	8.0	_	700	250	0.205		80	

#### NOTE:

NOTE:

Maximum plate dissipation is limited by maximum anode core temperature which is dependent on the type of conduction cooling employed. With a suitable thermal conductor, such as berylium oxide, the thermal design should insure that for maximum expected anode dissipation, heat flow through the berylium oxide thermal conductor will be sufficient to dissipate that power with no more than 225°C at the interface between anode and berylium oxide.

#### EXTERNAL ANODE # FORCED-AIR COOLED

## 8121 and 8122



The 8121 and 8122 are ceramic and metal air-cooled power tetrodes intended for use in radio-frequency power amplifier, oscillator and linear RF power amplifier service.

PLATE DISSIPATION 8121 - 150 watts, 8122 - 400 watts FREQUENCY FOR MAXIMUM RATINGS 500 MHz COOLING Forced Air

	CHARACTE	RISTICS	
Cathode: Oxide-coa Heater: Voltage Current	13.5 volts 1.3 amperes	Base Socket M Max. Seal Te Max. Anode (	
Capacitances:	16.0 pf	Temp. Max. Height	250 °C
Output Feed-Through	7.0 pf 0.01 pf	8121 8122	2.196 inches 2.260 inches
		Max. Diamete 8121 8122 Net Weight	1.75 inches 1.640 inches 3 ounces

			Maxim	um Raf	ings		Typical Operation					
	ss of Type of eration Service	Plate Voltage (volts)	Plate Current (amps)	Diss.			Plate Voltage (volts)		Current		Output Power (watts)	
C	Radio-Frequency Power Amplifier and Oscillat		0.250	105	5.0	_	1000*	200	0.30	5.0	165	
AB	Linear Radio-Frequen Amplifier	2200	0.300	150	8.0	_	1500*	* 250	0.210	0.3	170	

\*In grid circuit at 470 MHz

\*\*30 MHz

# 4CX350A

## 8321/4CX350A and 8322/4CX350F

These tubes are externally identical to the 4CX250B but contain more rugged internal construction. These compact radial beam tetrodes have plate dissipation ratings of 350 watts. These tubes are intended primarily for Class-AB, linear service having high transconductance and allowing full output with extremely low drive requirements. The 4CX350A and 4CX350F differ only in heater voltages.

PLATE DISSIPATION FREQUENCY FOR MAXIMUM RATINGS 500 MHz COOLING Forced Air

#### CHARACTERISTICS

Cathode: Oxide-coated, unipotential Heater: 4CX350A 4CX350F Voltage 6.0 26.5 volts Current 2.9 to 3.6 0.66 to 0.81 amps Capacitances (Grounded Cathode): Input 2.2.2 to 26.2 pf Output 5.0 to 6.0 pf Feed-Through 0.05 pf

Base Special, breechblock Socket Eimac SK-600 Series Max. Seal Temp. 250 °C Max. Anode-Core Temp. 250 °C Max. Height 2.46 inches Max. Diameter 1.64 inches

Max. Height Max. Diameter Net Weight

				Maxir	num Rai	tings		Typical Operation					
Class Oper		Type of Service	Plate Voltage volts)	Plate Current (amp)	Plate Diss. (watts)	Screen Diss. (watts)		Plate Voltage (volts)	Screen Voltage (volts)	Plate Current (amps)	Drive Power (watts)	Power	
		Frequency Power er and Modulator	2000	0.4	350	8	_	2000	400	0.54*	0	600*	
		requency Linear Amplifier SSB	2000	0.4	350	8		2000	400	0.27	0	300	

\*Two tubes.



4CX600B/F
The 4CX600B/F is a ceramic and metal, air-cooled radial-beam tetrode designed for use in wideband amplifiers, particularly, distributed amplifiers.
The mechanical and electrical features of this tube are compatible with wideband amplifier circuit requirements.

PLATE DISSIPATION

FREQUENCY FOR MAXIMUM RATINGS 800 MHz COOLING Forced Air

#### **CHARACTERISTICS**

Cathode: Oxide-coated, unipotential Heater: 4CX600B 4CX600F Voltage 6.0 26.5 volts Current 4.3 0.32 amperes Capacitar.ces (Grounded Filament): Input 42 to 48 pf Output 5.0 to 6.0 pf Feed-Through 0.20 pf

Base Special 250 °C Max. Height 2.5 inches Max. Diameter Net Weight 7 ounces

				Maxim	um Rat	ings		Typical Operation					
	ss of eration	Type of Service	Plate Voltage (volts)	Plate Current (amps)	Diss.	Diss.	Diss.	Plate Voltage (volts)	Voltage	Current	Power	Power	
AB	Broadt Amplif	and Linear ier	3000	0.600	600	15	3.0	2500	275	0.585	1.0	1000	

## 4CX600J



A highly linear beam tetrode for amplifier service. Low input capacitance and high voltage gain provide an ideal amplifier for use with a solid state driver. 3rd and 5th order IMD products -31DB or better when operated as below.

PLATE DISSIPATION COOLING

600 watts (max.) Forced Air

#### CHARACTERISTICS

Base Special 9-pin-B8-236
Socket Special
Max. Seal Temp. 250 °C
Max. Anode Core
Temp. 250 °C
Max. Height 2.70 inches
Net Weight 7.7 ounces Cathode: Oxide-coated, unipotential Heater: Voltage
Current
Capacitances:
Input
Outpput
Feed-Through 6.0 volts 5.4 amperes 50.0 pf 6.3 pf 0.2 pf(max)

			Maxim	um Rat	ings		Typical Operation					
Class of Operation	Type of Service	Plate Voltage (volts)	Plate Current (amps)	Diss.	Diss.	Grid Diss. (watts)	Plate Voltage (volts)	Screen Voltage (volts)	Current	Drive Power (watts)	Power	
	Frequency Amplifier	3000	0.6	600	15	1.0	2000	350	.487	_	550	

\*In grid driven circuit at 470 MHz \*\*30 MHz

Note: Use a bypassed cathode resistor of approximately 11 ohms.



## 8168/4CX1000A

This high-power ceramic-metal tetrode is an excellent choice for applications where class-AB<sub>1</sub> operation is desired. It is capable of delivering more than 1500 watts plate output power per tube in audio or r-f service without requiring grid driving power. It is recommended for use in new equipments.

PLATE DISSIPATION FREQUENCY FOR MAXIMUM RATINGS COOLING

#### CHARACTERISTICS

Cathode: Oxide-coated, unipotential Heater: Voltage Current 6.0 volts voitage 6.0 volts
Current 8.1 to 9.9 amperes
Capacitances (Grounded Cathode):
Input 77 to 90 pf
Dutput 11 to 13 pf
Feed-Through 0.02 pf

Base Special, oreechblock Socket Eimac SK-800 series Max, Seal Temp. 250 °C Max, Anode-Core Temp.

4.8 inches 3.37 inches 27 ounces Max. Height Max. Diameter Net Weight

		500		Maxir	num Ra	tings		Typical Operation					
	ss of eration	Type of Service	Plate Voltage (volts)	Plate Current (amp)	Plate Diss. (watts)	Screen Diss. (watts)	Diss.	Plate Voltage (volts)	Screen		Drive	Dutput Power	
AB,	Audio-l Amplifi	Frequency Power er and Modulator	3000	1.0	1000	12	0	3000	325	1.75*	0		
ABı	Radin-I	Frequency Linear					-	5000	323	1./3"	U	3260 *	
	Power	Amplifier—SSB	3000	1.0	1000	12	0	3000	325	.875	0	1630	



## 8352/4CX1000K

This high-power ceramic-metal tetrode is electrically identical to the 4CX1000A, but gives improved performance at UHF due to its solid-ring screen terminal. This terminal surface improves isolation between input and output circuits to a marked degree and insures stable UHF operation as a class-AB<sub>1</sub> amplifier.

PLATE DISSIPATION COOLING

Forced Air

#### CHARACTERISTICS

Cathode: Dxide-coated, unipotential Voltage 6.0 volts Current 8.1 to 9.9 amperes Capacitances (Grounded Cathode): Input 84 pf Output 12 pf Feed-Through 0.02 pf

Socket
Max. Seal Temp, 250
Max. Anode Core Temp, 250 °C
Max. Height 4.75 inches
Diameter 3.36 inches
28 ounces Base Special, ring and breechblock SK-820 1 Temp. 250 °C

Class of		_		Maxir	num Ra	Maximum Ratings						Typical Operation				
0	peration		(volts)	Plate Current (amps)	Diss.	Screen Diss. (watts)	Diss	Plate Voltage (volts)	Screen Voltage	Plate	Drive Power	Output				
AB		requency Linear Amplifier—SSB	3000	1.0	1000	12	0	2500	325	0.885	0	1300				



## 4CX1500A

The 4CX1500A is a compact, high power ceramic and metal tetrode. It incorporates rugged internal construction features. A feature of this tube is the sturdy mesh cathode which allows it to meet demanding vibration and shock requirements. The 4CX1500A is useful up to 110 MHz and is recommended for use as a RF linear amplifier, a Class AB audio amplifier, a Class C power amplifier, particularly amplifier or a pulse modulated amplifier or a pulse modulator.

PLATE DISSIPATION FREQUENCY FOR MAXIMUM RATINGS

1500 watts 110 MHz Forced Air

#### CHARACTERISTICS

Filament: Thoriated tungsten
Voltage 5.0 volts
Current 38 to 43 amperes
Capacitances (Grounded Filament):
Input 68.0 to 78.0 pf
Output 10.5 to 14.5 pf
Feed-Through 0.4 pf (max)

Base Breechlock
Socket SK-831
Max. Seal Temp, 250 °C
Max. Envelope
Temp. 250 °C
Max. Anode Temp. 250 °C
Max. Anode Core
Temp., 250 °C
Max. Height 4.825 inches
Max. Diameter 3.370 inches

			Maxim	um Rat	ings		Typical Operation					
Cla Ope	eration Service	Plate Voltage (volts)	Plate Current (amps)	Diss.	Screen Diss. (watts)	Grid Diss. (watts)	Plate Voltage (volts)	Screen Voltage		Drive Power	Output	
C	Telegraphy		-				(11110)	(10110)	(emps)	(matts)	(watts)	
		5000	1.0	1500	75	25	4500	500	0.9	9.0	3200	
C	Telephony										02.00	
		3500	0.8	1000	75	25	3200	500	0.8	10	1900	
Bor	Linear Amplifier										1000	
AB		4000	1.0	1500	75	25	3800	500	1.33*	_	3200*	
_	Pulse Modulator, Pulse Length 100m sec. max.	5000	6.0 pk	1500	75	25	5000	1500	6.0 pk		24,000 pk	

\*Two tubes



8660/4CX1500B

The 4CX1500B is a ceramic-metal, forced.air.cooled, radial-beam tetrode with a rated plate dissipation of 1500 watts. It is a low-voltage, high-current tube specifically designed for exceptionally low intermodulation distortion and low grid interception. The low distortion characteristics make the tube especially suitable for RF and AF linear amplifier service.

PLATE DISSIPATION COOLING

1500 watts

## CHARACTERISTICS

Cathode: Oxide-coated, unipotential Base Special
Socket SD-800 Series
Max. Seal Temp.
Temp. 250 °C
Max. Height 4.8 inches
Max. Diameter
Net Weight 27 ounces Heater: Voltage 6.U vorts
Current 11 amperes
Capacitances (Grounded Cathode):
Input 88 pf (max)
Output 12.8 pf (max)
Feed-Through 0.3 pf (max) Voltage

		Maxim	ium Rai	ings		Typical Operation					
Class of Type of Operation Service	Plate Voltage (volts)	Plate Current (amps)	Diss	Screen Diss. (watts)	Dice	Plate Voltage (volts)	Screen	Plate	Drive	Output Power	
AB <sub>2</sub> RF Linear Amplifier					(	(10113)	(401(3)	(anih2)	(watts)	(watts)	
40 45 4	3000	0.900	1500	12	1.0	2500	225	0.720	1.5	900	
AB <sub>1</sub> AF Amplifier or Modulator	3000	0.900	1500	12	1.0	2500	325	1.69*	_	2258*	

## EXTERNAL ANODE # FORCED-AIR COOLED



## 8169/4CX3000A

The 4CX3000A is a new ceramic-metal tetrode designed especially for class-AB, linear amplifier service. In such service, the intermodulation distortion products produced by the 4CX3000A are of very low level, typically 32 to 44 db below PEP level, depending on operating conditions. The ample grid and screen dissipation ratings also make the 4CX3000A attractive for use as a class-C amplifier. The 4CX3000A is first choice for modern, new equipment design.

PLATE DISSIPATION FREQUENCY FOR MAXIMUM RATINGS COOLING

3000 watts Forced Air

## CHARACTERISTICS

	CHAILACIL
Filament: Thoriated	d tungsten
Voltage	9.0 volts
Current	43 5 amperes
Capacitances (Grou	nded Filament)
Input	140 pf
Dutput	14.5 pf 1
Feed-Through	1.4 pf (max)

Special, ring and breechblock Eimac SK-1400 (emp. 250°C Base Socket Einne Zou Max. Seal Temp. Zou Max. Anode Core Temp. 250 °C Max. Height 7.90 inches 4.63 inches 5.5 pounds

			Maxir	num Rat	tings		Typical Operation					
	ass of Type of peration Service	Plate Voltage (volts)	Plate Current (amps)	Plate Diss. (watts)	Screen Diss. (watts)	Diss.	Plate Voltage (volts)	Screen Voltage (volts)	Plate Current (amps)	Drive Power		
ABı	Audio-Frequency Power Amplifier and Modulator	6000	2.0	3500	175	50	5000	850	3.6*		11.400*	
A B <sub>1</sub>	Radio-Frequency Linear Power Amplifier—SSB	6000	2.0	3500	175	50	5000	850	1.65	0	5300	
С	Radio-Frequency Power Amplifier and Dscillator	7000	2.0	3000	175	50	7000	500	1.9	41	11.000	
С	Plate-Modulated R-F Power Amplifier	5000	1.4	2000	175	50	5000	500	1.4	31	5750	

\*Two tubes.



## 8170/4CX5000A

This high-power ceramic and metal tetrode features high class-AB; output power at audio and radio frequencies. It is also an excellent choice for AM or FM commercial service where high-efficiency class-C operation is desired. Its modern and straight-forward design makes it preferred for use in new equipments.

PLATE DISSIPATION FREQUENCY FOR MAXIMUM RATINGS COOLING

30 MHz Forced Air

#### **CHARACTERISTICS**

Filament: Thoriated tungsten
Voltage
Current
73 to 78 amperes
Capacitances (Grounded Filament):
Input
108 to 122
Output
18.0 to 23.0
pf
Feed-Through
1.0
pf

Base Special, concentric
Socket Eimac SK-300A
Max. Seal Temp. 250 °C
Max. Anode-Core Temp.
250 °C
Max. Height
Max. Diameter
Net Weight
9.5 pounds

		Type of Service		Maxin	num Ra	tings		Typical Operation					
			Plate Voltage (volts)	Plate Current (amps)	Plate Diss. (watts)	Screen Diss. (watts)	Grid Diss. (watts)	Plate Voltage (volts)	Screen Voltage (volts)	Plate Current (amps)	Drive Power (watts)	Output Power (watts)	
A B <sub>1</sub>	Audio-Fr Amplifier	equency Power and Modulator	7500	4.0	6000	250	75	7000	1250	3.65*	0	17,500*	
ABı		equency Linear nplifier—SSB	7500	4.0	6000	250	75	7500	1250	1.9	0	10.000	
C	Radio-Fre Amplifier	equency Power and Dscillator	7500	3.0	5000	250	75	7500	500	2.8	150	16,000	
С	Plate-Mor Power An	dulated R-F nplifier	5 500	2.5	3500	250	75	5000	500	1.4	25	5800	

\*Two tubes.



## 4CX5000J

The 4CX500DJ is recommended for use in linear amplifier service where low levels of intermodulation distortion are required, and where the mechanical environment includes shock and vibration as in transportable equipment.

PLATE DISSIPATION COOLING

5000 watts

#### **CHARACTERISTICS**

Filament: Thoriated tungsten mesh Voltage 7.5 volts Current 100 amperes

Socket Eimac SK 300 or SK 300A Max. Envelope Temp. Max

Max. Envelope
Temp. 250 °C
Max, Anode Core
Temp. 250 °C
Max. Height 9.125 inches
Max. Diameter 4.938 inches
Net Weight 9.5 pounds

		Maximum Ratings			Typic	Typical Operation					
Class of Operation	Type of Service	Plate Voltage (volts)	Plate Current (amps)	Diss.	Screen Diss. (watts)	Dies	Valtage	Screen Voltage (volts)	O	0	
AB, Radio	Frequency						(	(10113)	(unipa)	(Matts)	(Matts)
Linear	Amplifier	7500	4.0	5000	250	75	4050	800	1.61	_	3750



8170W / 4CX500OR

A ruggedized version of the 4CX500DA power tetrode, the 4CX500DR incorporates a sturdy mesh cathode construction. Electrically identical to the "A" version, it is an excellent choice for high power applications in severe environments.

PLATE DISSIPATION FREQUENCY FOR MAXIMUM RATINGS COOLING

5000 watts 30 MHz Forced Air

## CHARACTERISTICS

Filament: Thoriated tungsten
Voltage
7.5 volts
Current
7.3 to 78 amperes
Capacitances (Grounded Filament):
Input
108 to 122
109 pt
18.0 to 23.0
pf
Feed-Through
1.0
pf

Base Special, concentric Socket Eimac SK-300A Max. Seal Temp. 250 °C Max. Anode-Core Temp. 250 °C Max. Height 9,125 inches Max. Diameter 4,938 inches Net Weight 9,5 pounds

			Maxir	num Ra	tings		Typical Operation					
	eration Service	Plate Voltage (volts)	Plate Current (amps)	Plate Diss. (watts)	Screen Diss. (watts)	Grid Diss. (watts)	Plate Voltage (volts)	Screen Voltage (volts)	Plate Current (amps)	Drive	Dutput Power (watts)	
AB <sub>1</sub>	Audio-Frequency Power Amplifier and Modulator	7500	4.0	6000	250	75	7000	1250	3.65*	0	17.5004	
AB <sub>1</sub>	Radio-Frequency Linear Power Amplifier—SSB	7500	4.0	6000	250	75	7500	1250	1.9	0	10,000	
С	Radio-Frequency Power Amplifier and Oscillator	7500	3.0	5000	250	75	7500	500	2.8	150	16,000	
С	Plate-Modulated RF Power Amplifier	5000	2,5	3500	250	75	5000	500	1.4	25	5800	

## EXTERNAL ANODE # FORCED-AIR COOLED



## 8171/4CX10,000D

This Eimac tetrode is electrically identical to the 4CX5000A except for its plate dissipation rating and is intended for use where the extra plate dissipation is a necessity. It may be used at maximum ratings through 30 MHz and at slightly reduced ratings through the FM broadcast band.

PLATE DISSIPATION 10,000 watts FREQUENCY FOR MAXIMUM RATINGS COOLING

CHARACTERISTICS

Filament: Thoriat Voltage Current Capacitances (Gro	7.5 voits 73 to 78 amperounded Filament):	Socket E	cial, concentric imac SK-300A p. 250 °C re Temp
Input Output Feed-through	115 pf 21 pf 1.0 pf	Max. Height Max. Drameter Net Weight	250 °C 9.13 inches 7.05 inches 12.2 pounds

1			Maxis	num Ra	tings		Typical Operation					
	eration Service	Plate Voltage (volts)	Plate Current (amp)	Plate Diss. (watts)	Screen Diss. (watts)	Grid Diss. (watts)	Plate Voltage (volts)	Screen Voltage (volts)	Plate Current (amp)	Drive		
AB <sub>1</sub>	Audio-Frequency Power Amplifier and Modulator	7500	4.00	12,000	250	75	7500				(watts)	
ABı	Radio-Frequency Linear Power Amplifier	7500	4.00					1500	6.66*	0	31,900	
C	Plate-Modulated r-1	7300	4.00	12,000	250	75	7500	1500	3.33	0	15,950	
	Power Amplifier	5000	2.5	6650	250	75	5000	500	1.4	25	5800	
С	Radio-Frequency Power Amplifier and Oscillator	7500	3.0	10,000	250	75	7500	500	2.8	150	16,000	

\*Two tubes.



## 8281/4CX15,000A

A versalile addition to the Eimac line of ceramic metal power tetrodes, the 4CX15,000A is similar to the 4CX10,000D but features higher plate voltage and current and greater plate dissipation. These increased capabilities allow it to operate at full ratings through the FM broadcast band. The 4CX15,000A is recommended for use in new equipment design.

PLATE DISSIPATION FREQUENCY FOR MAXIMUM RATINGS COOLING Forced Air

CHARACTERISTICS

Filament: T	horiated tungsten
voltage	6.3 volts
Current	152 to 168 amperes
Input	Grounded Filament
Output	148.5 to 161.5 pf
Feed-Thr	22.0 to 27.0 pf
1000-1111	ough 2.0 pf

Base Special, concentric Socket Eimac SK-300A Max. Seal Temp. 250 °C Max. Ande Core Temp. 250 °C Max. Height 7.58 inches Max. Diameter 7.58 inches Net Weight 12.8 pounds

			Maxi	mum Ra	tings		Typical Operation					
Ор	eration Service	Plate Voltage (volts)	Plate Current (amps)	Plate Diss. (watts)	Screen Diss. (watts)	Grid Diss. (watts)	Plate Voltage (volts)	Screen Voltage (volts)	Plate Current (amps)	Drive Power (watts)	Output	
C	Radio-Frequency Power Amplifier and Oscillator	10,000	5.0	15.000	450	200	10.000	750			1	
С	Plate-Modulated rf Power Amplifier	8,000	4.0	10.000	450	200	8,000	750	4.55	220	36,500	
AB <sub>1</sub>	Audio-Frequency Power Amplifier or Modulator	10,000	6.0	15,000	450	200	10.000	1500	3.65 8.5*	150	23,500 57,000*	

\*Two tubes.



4CX15,000J
The 4CX15,000J is recommended for use in linear amplifier service where low levels of intermodulation distortion are required, and where the mechanical environment includes shock and vibration as in transportable equipment.

LATE DISSIPATION	15.000
OOLING	15,000 watts
oozing	Forced Air

CHARACTERISTICS

llament: Thoria Voltage Current	ted tungsten mesh 7.5 volts 153 amperes	Base Socket Max. Enve	Coaxial Eimac SK-300, or SK-300A
		Temp. Max. Anod	250 °C
		Temp. Max. Heigi	250 °C ht 9.375 inches eter 7.580 inches

Class of Operation			Typical Operation									
	Type of Service	Plate Voltage (volts)	Current	Diss	Screen Diss. (watts)	Diee	Piate Voltage	Screen	Plate	Drive	Output Power	
AB I	Radio-f Linear	requency Amplifier	10,000		15,000		200	7500			(watts)	
							200	7300	1250	2.83	_	13,000



## 8349/4CX35,000C

Eimac's largest, forced-air cooled power tetrode has a plate dissipation rating of 35 kilowatts and is usable to 20,000 plate volts in Class-C and Class-AB amplifier service.

A single 4CX35,000C will deliver over 100 kilowatts of CW power as a Class-C power amplifier or oscillator.

PLATE DISSIPATION

35,000 watts

35,000 watts Forced Air

CHARACTERISTICS

manifelit. Inoriated	i tungsten
Voltage	10.0 voits
Current	300 amperes
Capacitances (Grou	nded Filamenti:
Input	465 pf
Output	55 pf
Feed-Through	2.45 pf

Base Special, con Socket Err Max. Seal Temp.	nac SK-1500
max. Seal Temp.	250 °C
Max. Anode Core	Temp.
	250 °C
Man M	
Max. Height	17.0 inches
Adam Disease	ario incales
Max. Diameter	9.75 inches
Net Weight	S.FO Inches
net weight	50 pounds

			Maxi	mum Ra	tings		Typical Operation					
Op	eration Service	Plate Voltage (volts)	Plate Current (amps)	Plate Diss. (watts)	Screen Diss. (watts)	Grid Diss. (watts)	Plate Voltage (volts)	Screen Voltage (volts)	Plate Current (amps)	Drive	Power	
ABı	Audio-Frequency Power Amplifier and Modulator	20,000	15.0	35,000	1750	500	12,000	1500				
AB:	Radio-Frequency Linear Power Amplifier SSB	20,000	15.0	35,000	1750	500			9.2*	0	70,000*	
C	Radio-Frequency Power Amplifier and Oscillator	20,000	15.0	35,000	1750		15,000	1500	5.7	0	55,000	
С	Plate-Modulated rf	20,000	13.0	33,000	1/50	500	19,000	750	6.97	258	110,000	
_	Power Amplifier	14,000	15.0	23,000	1750	500	12,000	750	5.40	125	55,000	

## EXTERNAL ANODE # FORCED-AIR COOLED



## 4X500A

This medium-power external-anode tetrode finds wide acceptance in FM broadcast service. The instant-heating filament of thoristed tungsten and the overall compactness are but two of the 4X500A's bonus features. Maximum ratings apply to 120 MHz.

PLATE DISSIPATION FREQUENCY FOR MAXIMUM RATINGS 120 MHz — class-C CW 220 MHz - class-B TV Forced Air

CHARACTERISTICS

Filament: Thoriated tungsten
Voltage 5.0 volls
Current 12 2 to 13.7 amperes
Capacitances (Grounded Cathode):
Input 10.6 to 14.4 pt
Output 4.9 to 6.9 pf
Feed-Through 0.1 pf Base 4-pin special
Socket Eimac SK-900
Max. Anode-Core Temp.
175 °C
Max. Seal Temp. 175 °C
Max. Height 4.750 inches
Max. Diameter 2.625 inches
Net Weight 1.7 pounds

Class of Operation		Type of Service		Maxi	mum Ra	tings		Typical Operation					
			(volts)	Plate Current (amp)		Screen Diss. (watts)	Diss.	Plate Voltage (volts)	aze Voltage	Plate Current (amp)	Drive Power (watts)		
Вту	Radio-l Amplifi Service	requency Linear er — TV Visual	3000	0.350	500	30	10	2400	500	0.400*	25*	(watts	
C	Radio-I Amplifi	requency Power er and Oscillator	4000	0.350	500	30	10	4000	500	0.315	-	835	

\*Peak synchronizing level.

## EXTERNAL ANODE . WATER COOLED



## 4CW800B and 4CW800F

The 4CW800B/F is a ceramic-metal, liquid-cooled radial-beam tetrode. Its low lead-inductance, low input and output capacitance and small size make it ideal for use in distributed amplifiers for which it was especially designed. Rugged construction, unfitzed electrode structure and direct mounting to the chassis make the tube suitable for severe shock and vibration environments.

PLATE DISSIPATION FREQUENCY FOR MAXIMUM RATINGS 800 MHz COOLING Liquid

CHARACTERISTICS

Cathode: Oxide-coa Heater: 4CW800 Voltage 6.0 Current 4.7 Capacitances (Grou Input Output Feed-Through	26.5 volts	Base Socket Max. Seal Temp Max. Base Temp Max. Height Max. Diameter Net Weight	Specia Specia 250 °C 150 °C 3.0 inches 7.0 ounces
---	------------	--	--

_	Type of Service		Typical Operation								
Class of Operation		Plate Voltage (volts)	Current	Diss	Screen Diss. (watts)	Diec	Mallana	Screen	Plate	Drive	
AB, Broadh	and Linear				,	(1101(3)	(*0113)	(40112)	(amps)	(watts)	(watts
Amplifi	ier	3000	0.600	800	15	3.0	1500	275	0.590	0.10	500



8244 / 4CW2000A

This recent addition to the Eimac line is electrically identical to the popular 4CX1000A except for its plate-dissipation rating which is 2000 watts. It is intended for use where water cooling is preferred or where higher anode-dissipation capability is required.

PLATE DISSIPATION FREQUENCY FOR MAXIMUM RATINGS 110 MHz COOLING Water and Forced Air

CHARACTERISTICS

Cathode: Oxide-coated, unipotential

Heater: 6.0 volts
Current 8.1 to 9.9 amperes
Capacitances (Grounded Cathode):
Input 77 to 90 pt
Output 11 to 13 pt
Feed-Through 0.02 pt

Base Special, breechblock Socket Eimar SK-800 series Max. Seal Temp. 250 °C Max. Height 5.540 inches Max. Diameter 2.660 inches Net Weight 1.7 pounds

		Type of Service		Maxie	num Ra	tings		Typical Operation					
				Plate Current (amp)		Screen Diss. (watts)		Plate Voltage (volts)	late Screen Itage Voltage	Plate	Drive Power		
ABı	Audio-F Amplifi	requency Power er and Modulator	3000	1.0	2000	12	0	3000	325	1.75*	(watts)	(watts)	
A Bı	Radio-F	requency Linear					- 0	3000	323	1./5*	0	3360*	
	Power	Amplifier SSB	3000	1.0	2000	12	0	3000	325	0.875	0	1630	

\*Two tubes.



## 4CW10,000A

Electrically identical to the 4CX5000A except for its plate dissipation rating, the 4CW10,000A is intended for use where water cooling is preferred or where the extra plate dissipation is a necessity. It may be used at maximum ratings through 30 MHz and at slightly reduced ratings through the FM broadcast band.

PLATE DISSIPATION 12,000 watts FREQUENCY FOR MAXIMUM RATINGS 30 MHz COOLING Water and Forced Air

CHARACTERISTICS

Filament: Thoriated tungsten
Voltage 7.5 volts
Current 73 to 78 amperes
Capacitances (Grounded Filament):
Input 108 to 122 pf
Output 18 to 23 pf
Feed-Through 1.0 pf Base Special, concentric Socket Eimac SK-300A Max. Seal Temp. 250 °C Max. Height 11.44 inches Max. Diameter 4.66 inches Net Weight 7.5 pounds

			Maxir	num Ra	tings		Typical Operation					
	eration Service	Plate Voltage (volts)	Plate Current (amps)	Plate Diss. (watts)	Screen Diss. (watts)	Diss.	Plate Voltage (volts)	oltage Voltage	Plate	Drive Power		
ABı	Audio-Frequency Power Amplifier and Modulator	7500	4.00	12.000	250					(watts)	(watts)	
AB:	Padia E		7.00	12,000	230	75	7500	1500	6.66*	0	31,900	
	Radio-Frequency Linear Power Amplifier	7500	4.00	12,000	250	75	7500	1500	3.33		15.000	
C	Plate-Modulated r-1						7300	1300	3.33	0	15,950	
	Power Amplifier	5000	2.5	6650	250	75	5000	500	2.4	120	8500	
C	Radio-Frequency Power							-00	2.4	120	6300	
	Amplifier and Oscillator	7500	3.0	10,000	250	75	7500	500	2.8	150	16.000	



# 4CW25,000A

The 4CW25,000A is a liquid-cooled, general purpose tetrode with the same basic characteristics as the air-cooled 4CX15,000A. It is recommended for regulator, and pulse modulator service.

PLATE DISSIPATION 25,000 watts FREQUENCY FOR MAXIMUM RATINGS 110 MHz COOL ING Water and Forced Air

CHARACTERISTICS

Filament: Thoriat Voltage Current Capacitances (Gro Input Output Feed-Through Less than	6.3 volts	Base Socket E Max. Envelope Temp. Max. Height Max. Diameter Net Weight	250 °C

P1	iss of Type of		Maxin	num Rai	tings		Typical Operation					
Op	eration Service	Plate Voltage (volts)	Plate Current (amps)	Diss.	Diss.		Plate Voltage (volts)		Plate Current	Drive	Power	
С	Radio-Frequency Powe Amplifier	10,000	1	25,000		200	9000		(amps)			
AB <sub>1</sub>	Audio-Frequency					200	3000	750	4.55	220	32,000	
	Amplifier or Modulator	10,000	6.0	25,000	450	200	7500	1500	8.8		41 600	
_	Regulator, or Puise Modulator	20,000	55.0	25.000	450	200			0.0		41,600	
AB <sub>1</sub>	Radio-Frequency					200				_		
_	Linear Amplifier	10.000	6.0	25,000	450	200	7500	1500	4.4	_	20,800	

\*Two tubes



4CW50,000E \*

The 4CW50,000E is a ceramic-metal, liquid-cooled power tetrode intended for use at the 50 to 100 kW output power level. It is recommended for use as a Class C RF amplifier or oscillator. a Class AB RF linear amplifier, or a Class AB push-pull AF amplifier or modulator. The tube is also useful as a plate and screen modulated Class C RF amplifier.

PLATE DISSIPATION 50,000 watts FREQUENCY FOR MAXIMUM RATINGS COOLING Liquid

### **CHARACTERISTICS**

Filament: Thoristed Voltage Current Capacitances (Groun input Output Feed-Through	12 volts 220 amperes ided Filament): 340 pf 53 pf 0.7 pf	Base Socket Coolant Jacket SK Max. Seal Temp Max. Height Max. Diameter Net Weight	13 O inches

<sup>\*</sup>Shown with SK-2050 water jacket.

01				Maxim	ium Rai	ings	Typical Operation					
Class of Operation			Plate Voltage (volts)	Plate Current (amps)	Diss.	Screen Diss. (watts)	Niss	Plate Voltage (volts)	Screen Voltage		Orive	Power
С	RF Power A or Oscillato	mplifier r	17,500	12	50,00		400	15.000				
С	Piate-Modul Power Ampi	ated RF	15,000	12	33,300		400		1500	12		140,000
AB <sub>1</sub>	AF Amplifie Modulator	t OI	17,500	12		1500	400	14,000	750	9.9	700	110,000
AB <sub>1</sub>	RF Linear A	mplifier	17,500	12	50.00	1500	400					



4CW100,000D

The 4CW100,000D is a ceramic-metal, liquid-cooled power tetrode intended for use at the 100 to 200 kW output power level. It is recommended for use as a Class C RF amplifier or oscillator, a Class AB push-pull AF amplifier or modulator. The 4CW100,000D is also useful as a plate and regulator service.

PLATE DISSIPATION 100,000 watts 30 MHz FREQUENCY FOR MAXIMUM RATINGS COOLING Liquid

### **CHARACTERISTICS**

Filament: Thoriated tungsten Base Voltage 10.0 volts Socket SK-1500 Current 310 american
--

			Maxi	mum Rat	ings		Typical Operation					
Ор	ss of Type of eration Service	Plate Voltage (volts)		Plate t Diss. (watts)	Screen Diss. (watts)	Diss	Plate Voltage (volts)	Screen Voltage		Drive	Output	
с 	RF Power Amplifier or Oscillator	20,000	15.0	100,000	1750	500	17.000	750	9.8		(kW)	
С	Plate-Modulated RF Power Amplifier Grid Driven	17,500	15.0	66.500	1750	500	16.000			1020	137.5	
AB	AF Amplifier or Modulator	20,000		100,000	1750	500	18.000	750	20*	870	138.5	
4B	RF Linear Amplifier	20,000			1750	500	18,000	1500			246.4*	
_	Pulse Modulator	40,000			1750				10.0		123.2	
		10,000		100,000	1/50	500	38,000	1500	112	_	3600	

\*Two tubes.



# 4CW100,000E\*

The 4CW100,000E is a ceramic-metal, liquid-cooled power tetrode intended for use at the 100 to 250 kW CW, and 300 to 500 kW pulse output power level. Its low grid-to-plate capacitance and high transconductance makes the tube ideal for broadband grid drive operation. The 4CW100,000E is also useful in pulse modulator-regulator service.

PLATE DISSIPATION COOLING

100,000 watts Liquid and Forced Air

### CHARACTERISTICS

	OHANACIE	110 1105	
Filament: Thoriate Voltage Current Capacitances: input Output Feed-Through	I 6 volts 230 amps (max) 400 pf 60 pf 0.9 pf	Base Socket Jacket Max. Seal Te Max. Height Max. Diamete Net Weight	14.5 inches
* Chown with CV 2			

<sup>\*</sup> Shown with SK-2100 water jacket.

Class of Type of		Maxim	ium Raf		Typical Operation					
Operation Service		Current	Dies	Screen Diss. (watts)	Dies	Plate Voltage (volts)	Screen Voltage	_		Output
<ul> <li>Radio-Frequency Pulse Power Amplifier or Oscillator</li> </ul>	30,000			0 1700		25,000*		68	(watts)	(watts)

Typical operation in distributed amplifier service. \*\*RF power into load per tube.

### EXTERNAL ANODE . WATER COOLED



# 4CW250,000A and 4CW250,000V \*

The 4CW250,000A and 4CW250,000V are identical ceramic-metal, water-cooled power tetrodes except that the 4CW250,000V contains an integral ion vacuum pump which may be used to check the tube's vacuum condition during storage or to restore the vacuum of a tube which has been damaged by overheating in service. The tubes are intended for use in the 250 to 500 kW output power range

PLATE DISSIPATION 250,000 watts FREQUENCY FOR M COOLING

MAXIMUM RATINGS	50
	1
CHARACTERISTICS	

	0		
Filament: Thoriate	d tungsten	Base	Special
Voltage	12.0 volts	Socket	Special
Current	640 amperes	Max. Seal Temp	200 °C
Capacitances (Grou	inded Filament):	Max. Height	29.5 inches
Input	775 pf	Max. Diameter	13 inches
Output	130 pf	Net Weight	100 pounds
Feed Through	6.0 nf		1 1 1 1 1 1 1 1 1 1 1 1 1 1 1 1 1 1 1

<sup>\*</sup>Shown with SK-1720 water jacket.

			Typical Operation								
	ss of Type of eration Service	Plate Voltage (volts)	Plate Current (amps)	Plate Diss. (watts)	Screen Diss. (watts)	Diss.			Plate Current (amps)	Power	Power
C	RF Power Amplifier or Oscillator	20,000	40	250,000	3500	1500	19,000	800	32.5	3000	460,00
С	Plate-Modulated RF Power Amplifier	17,500	30	167,000	3500	1500	14,000	800	29.0	2320	285,00
AB	AF Amplifier or Modulator	20,000	40	250,000	3500	1500	20,000	1800	46 .	_	660,00
AB	RF Linear Amplifier	20,000	40	250,000	3500	1500	20,000	1800	23 .	-	330.00

\*Corresponds to 250,000 watts at 100 per cent sine wave modulation



# 8249/4W300B

A general-purpose radial-beam tetrode with electrical characteristics similar to those of the Eimac 4X250B, this water-cooled version is intended for use where reserve anode dissipation is desired or where the use of water is a convenience. Maximum ratings apply to frequencies as high as 500 MHz,

PLATE DISSIPATION FREQUENCY FOR MAXIMUM RATINGS COOLING

500 MHz Water and Forced Air

300 watts

#### CHARACTERISTICS

Cathode: Dxide-coated, unipotential Heater:
Voltage 6.0 volts
Current 2.3 to 2.9 amperes Heater: Voltage 6.0 volts Current 2.3 to 2.9 amperes Capacitances (Grounded Cathode): Input 14.2 to 17.2 pf Dutput 4.0 to 5.0 pf Feed-Through 0.06 pf

Base 9-pin, special Socket Eimac SK-600 series Max, Seal Temp. 175 °C Max. Height 3.407 inches Max. Diameter 2.126 inches Net Weight 6 ounces

	Class of Type of Dperation Service		Maxin	num Ra	tings			Typic	al Dpera	tion	
			Plate Current (amp)	Plate Diss. (watts)	Screen Diss. (watts)	Grid Diss. (watts)	Plate Voltage (voits)	Screen Voltage (volts)	Plate Current (amp)	Drive Power (watts)	
AB <sub>1</sub>	Audio-Frequency Power Amplifier and Modulator	2000	0.250	300	12	-	2000	350	0.500*	0	600
AB <sub>1</sub>	Radio-Frequency Linear Power Amplifier—SSB	2000	0.250	300	12	-	2000	350	0.250	0	300
С	Radio-Frequency Power Amplifier and Oscillator	2000	0.250	300	12	2	2000	250	0.250	2.9	390
С	Plate-Modulated R-F Power Amplifier	1500	0.200	200	12	2	1500	250	0.200	1.7	235
							•				A . C



**8173/4W20,000A**The 8173/4W20,000A is a high-power, water-cooled, power tetrode which will operate efficiently as a power amplifier at frequencies up to 250 MHz. A single 8173/4W20,000A operating as a television visual RF amplifier will deliver a synchronizing power output of 26 kW at 216 MHz with 5 MHz bandwidth. The coaxial construction of the tube is ideal for cavity circuits.

PLATE DISSIPATION FREQUENCY FOR MAXIMUM RATINGS COOLING

20,000 watts 220 MHz Water and Forced Air

### **CHARACTERISTICS**

Cathode: Unipotential thoriated tungsten heated by electron bombardment. bombardment.
DC Voltage 1500 volts
DC Current 1.9 amperes
Filament: Thoriated tungsten
Voltage 10 volts
Current 25 amperes

Capacitaces (Grounded Grid):
Input 87 pf (max)
Output 25.5 pf (max)
Feed-Through 0.6 pf (max)
Base Special, concentric
Max Seai Temp. 150 °C
Max. Height 15 inches
Max. Diameter 5.03 inches
Net Weight 7.6 pounds

				Maxim	um Rat	ings			Typic	al Opera	tion	
	lass of peration	Type of Service	Plate Voltage (volts)		Diss.			Plate Voltage (volts)			Power	Power
C	RF Pow	er Amplifier	8000	15	20,000	200	60	7000	1200	3.4	830	13,00
В		Amplifier on Visual	8000	15	20,000	200	60	7000	1200	6.0	500	26,00

Peak Synchronizing Level

### EXTERNAL ANODE I VAPOR COOLED



# 4CV1500B

The 4CV1500B is a ceramic-metal, vapor and forced air cooled radial beam tetrode with a rated maximum plate dissipation of 1500 watts. It is a low-voltage, high-current tube specifically designed for exceptionally low intermodulation distortion and low grid interception. The low distortion characteristics make the 4CV1500B especially suitable for RF and AF linear amplifier service.

PLATE DISSIPATION 1500 watts FREQUENCY FOR MAXIMUM RATINGS 30 MHz COOLING Vapor and Forced Air

### CHARACTERISTICS

	oated, unipotential	Base	Special
Heater:		Socket :	SK-800 Series
Voltage	6.0 voits	Max. Seal Tem	
Current	11.0 amps (max)	Max. Height	5.35 inches
Capacitances (Gr	ounded Cathode):	Max. Diamete	
Input	88 pf	Net Weight	27 ounces
Output	12.8 pf		
Feed-Through	0.03 of		

		Maxim	num Rat	ings	,		Typic	al Opera	ition	
Class of Type of Operation Service		Plate Current (amps)	Diss.		Grid Diss. (watts)	Plate Voltage (volts)	Voltage			Power
AB RF Linear Amplifier	3000	0.900	1500	12	1.0	2900	225	0.710	1.5	1100
AB <sub>1</sub> AF Amplifier or Modulator	3000	0.900	1500	12	1.0	2900	325	1.69	_	2774

# EXTERNAL ANODE # VAPOR COOLED



# 4CV8000A

This vapor-cooled version of Eimac's 4CX3000A offers a conservative plate dissipation rating of 8000 watts. It is recommended for Class-AB audio and radio-frequency applications as well as Class-C rf amplifier service.

A pair of these tubes will deliver over 14 kilowatts of audio frequency.

service. A pair of these tubes will deliver over 14 kilowatts of audio frequency output with low distortion in Class-AB1 service.

PLATE DISSIPATION FREQUENCY FOR MAXIMUM RATINGS COOLING

8000 watts 150 MHz Vapor and Forced Air

# CHARACTERISTICS

S

Base Special, ring and breechblock Socket Eimac SK-1490 Max. Seal Temp. 250 °C Max. Height 7,983 inches Net Weight 7,00 pounds Base

				Maximum Ratings					Typical Operation					
	Class of Type of Operation Service		Plate Voltage (volts)	Plate Current (amps)	Plate Diss. (watts)	Screen Diss. (watts)	Grid Diss. (watts)	Plate Voltage (volts)	Screen Voltage (volts)	Plate Current (amps)	Drive Power	Output Power (watts)		
ABı		Frequency Power er and Modulator	6000	2.0	8000	175	50	6000	850	4.0*	0	14,500*		
AB <sub>1</sub>	Radio-F Power	requency Linear Amplifier—SSB	6000	2.0	8000	175	50	6000	850	2.0	0	7.250		
С	Radio-F Amplific	requency Power er and Oscillator	7000	2.0	8000	175	50	7000	500	1.9	47	11.000		
С	Plate-M Power A	odulated rf Amplifier	5000	1.4	5500	175	50	5000	400	1.35	42	5,500		

\*Two tubes.



### 4CV20,000A

COOLING

A vapor-cooled version of the popular 4CX5000A, the 4CV20,000A has a plate dissipation rating of 20 kilowatts. Two of these tubes in a push-pull, Class-Ab, amplifier will produce 35 kilowatts output. A full complement of vapor cooling accessories is available for this and all other Firmac vapor-cooled tube types.

PLATE DISSIPATION FREQUENCY FOR MAXIMUM RATINGS

20,000 watts 30 MHz Vapor and Forced Air

### CHARACTERISTICS

Filament: The	riated tungsten
Voltage	7.5 volts
Current	73 to 78 amperes
Capacitances	Grounded Filament):
Input	108 to 122 pf
Output	18.0 to 23.0 pf
Feed-Throu	gh 1.0 pf
	-

Base Special, concentric Socket Eimac SK-310 Max, Seal Temp. 250 °C Max. Height 9,125 inches Max. Diameter 7,75 inches Net Weight 21 pounds

			Maxir	num Ra	tings			Typic	al Opera	tion	
	Class of Type of Operation Service		Plate Current (amps)	Plate Diss. (watts)	Screen Diss. (watts)	Grid Diss, (watts)	Plate Voltage (volts)	Screen Voltage (volts)	Plate Current (amps)	Drive Power (watts)	Output Power (watts)
AB <sub>1</sub>	Audio-Frequency Power Amplifier and Modulator	7500	4.0	20,000	250	_	7500	1500	8.0*		35,000*
ABı	Radio-Frequency Linear Power Amplifier—SSB	7500	4.0	20,000	250	_	7500	1500	4.0	0	17,500
С	Radio-Frequency Power Amplifier and Oscillator	7500	3.0	20,000	250	75	7500	500	3.0		17,000
С	Plate-Modulated rf Power Amplifier	5000	2.5	13,500	250	75	5000	500	2.2	77	7.750



# 4CV35,000A

Recommended for use as a modulator, oscillator or amplifier, the 4CV35,000A is usable to 110 megacycles. With a plate voltage of 10 kV in Class-C service, the tube is capable of over 35 kilowatts output power. The plate dissipation of 35 kilowatts allows use of the 4CV35,000A in low efficiency Class-AB $_{\rm L}$  circuits.

PLATE DISSIPATION FREQUENCY FOR MAXIMUM RATINGS COOLING

35.000 watts 110 MHz Vapor and Forced Air

### CHARACTERISTICS

	TIMINOT
Filament: Thor	
Voltage	6.3 volts
Current	152 to 168 amperes
Capacitances ((	Frounded Filament):
Input	158 to 172 pf
Output	22.0 to 27.0 pf
Feed Throug	h 2.0 pf

Base Special, concentric Socket Eimac SK-310 Max. Seal Temp. 250 °C Max. Height 9,125 inches Max. Diameter 7,88 inches Net Weight 24 pounds

				Maxin	num Ra	lings			Typic	al Opera	tion	
	eration	Type of Service	Plate Voltage (volts)	Plate Current (amps)	Plate Diss. (watts)	Screen Diss. (watts)	Diss.	Piate Voltage (volts)	Screen Voltage (volts)	Plate Current (amps)	Drive Power (watts)	
С	Radio-F Amplifi	requency Power er and Oscillator	10,000	5.0	35,000	450	200	10,000	750	4.8	225	38,000
С	Plate-M Power /	odulated rf Amplifier	7500	4.0	23,000	450	200	7500	750	3.65	150	23,500
AB <sub>1</sub>	Audio-f Amplific	requency Power er or Modulator	10,000	6.0	35,000	450	200	10,000	1500	10.7*		66.000*

\*Two tubes.



# 4CV50,000E \*

The 4CV50,000E is a ceramic-metal, vapor-cooled tetrode intended for use at the 50 to 100 kW output power level. It is recommended for use as a Class C RF amplifier or oscillator, a Class AB RF linear amplifier or a Class AB push-pull AF amplifier or modulator. The 4CV50,000E can also be used as a plate and screen modulated Class C RF amplifier.

PLATE DISSIPATION COOLING

50,000 watts

#### Vapor and Forced Air CHADACTEDICTION

,	PHARACIE	RISTICS	
Filament: Thoriated Voltage Current Capacitances: Input Output Feed-Through	12 volts 220 amperes 340 pf 53 pf 0.7 pf	Boiler Max. Seal Te Max. Anode F Temp. Max. Height	Special SK-2000 Series BR-700 mp. 250 °C Tange 200 °C 13.0 inches r 7.75 inches 35 pounds

<sup>\*</sup> Shown with BR-700 boiler.

		Maximum Ratings					Typical Operation					
	ss of Type of eration Service	Plate Voltage (volts)	Plate Current (amps)		Screen Diss. (watts)	Grid Diss. (watts)	Plate Voitage (voits)	Screen Voltage (volts)		Drive Power (watts)	Output Power (watts)	
С	RF Power Amplifier or Oscillator	17,500	12	50,000	1500	400	15,000	1500	12		140.000	
С	Plate-Modulated RF Power Amplifier	15,000	12	33,300	1500	400	14,000	750	9.9		110.000	
AB <sub>1</sub>	AF Amplifier or Modulator	17,500	12	50,000	1500	400						
AB,	RF Linear Amplifier	17,500	12	50,000	1500	400	_		_	_	_	

# EXTERNAL ANODE . VAPOR COOLED



# 4CV75,000A \*

The 4CV75,000A is a vapor phase cooled tetrode with basic characteristics the same as the 4CV100,000C. It is intended for use with the compact, upright, boiler, Eimac BR-320. This combination results in low capacitance of anode and boiler to ground.

PLATE DISSIPATION FREQUENCY FOR MAXIMUM RATINGS 30 MHz COOLING Vapor Phase and Forced Air

### CHARACTERISTICS

Filament: Thoriated	tungsten
Voltage	10.0 volts
Current	300 amperes
Capacitances (Groun	ded Filament):
Input	440 pf
Output	55 pf
Feed Through	2.3 pf

Socket Eimac SK-1500 or SK-1510 Max. Envelope

Max. Envelope
Temp. 250 °C
Max. Height (In BR-320
Boiler) 19.3 inches
Max. Diameter (Of BR-320
Boiler) 9.4 inches
Net Weight 60 pounds

				Maxim	um Rat	ings			Typic	al Opera	I Operation				
	ss of eration		Plate Voltage (volts)	Plate Current (amps)	Diss.	Screen Diss. (watts)	Grid Diss. (watts)		Screen Voltage (volts)			Output Power (watts)			
(CW)		Amplifier Frequency	15,000	15.0	75,000	1750	500	15.000	1500	11.8	120	140,000			
С	Power A	requency Amplifier Modulated)	12,500	15.0	50,000			11.000 Condition	750	9.1	1000	82,000			
AB <sub>1</sub>	Audio F Amplifi	requency er or Modulator	15,000	15.0	75,000	1750	500 (Two	11.000 Tubes)	1500	18.8	-	129,000			



# 8351/4CV100,000C

The largest of Eimac's power grid tubes, the 4CV100,000C is finding wide acceptance in application where a very high power rugged tetrode is desired. Vapor cooling allows a conservative plate dissipation rating of 100 kilowatts.

PLATE DISSIPATION 100,000 watts FREQUENCY FOR MAXIMUM RATINGS 30 MHz Vapor and Forced Air

### CHARACTERISTICS

Filament: Thoriate	d tungsten
Voltage	10.0 volts
Current	300 amperes
Capacitances (Grou	nded Filament :
Input	430 uufd
Output	45 uufd
Feed-Through	2.3 uufd

Base Special concentric rings Socket Eimac SK-1510 Max. Seal Temp. 250 °C Max. Height 17.0 inches Max. Diameter 10.0 inches Net Weight 95 pounds

			Maxin	um Rat	ings		Typical Operation					
	ss of Type of eration Service	Plate Voltage (volts)			Screen Diss. (watts)	Grid Diss. (watts)	Plate Voltage (volts)	Screen Voltage (volts)	Current	Drive Power (watts		
AB <sub>1</sub>	Audio-Frequency Power Amplifier and Modulator	20,000	15.0	100,000	1750	500	18.000	1500	20.0	0	246,400	
AB,	Radio-Frequency Linear Power Amplifier—SSB	20,000	15.0	100,000	1750	500	18,000	1500	10.0	0	123,200	
С	Radio-Frequency Power Amplifier and Oscillator	20,000	15.0	100,000	1750	500	17,500	1500	11.8	125	168,000	
С	Plate-Modulated rf Power Amplifier	17,500	15.0	66,500	1750	500	16,000	750	12.0	1260	138,500	

Two Tubes



4CV100,000E \*

The 4CV100,000E is a ceramic-metal, vapor-cooled power tetrode intended for use at the 100 to 250 kW CW, and 300 to 500 kW pulse output power level. Its low grid-to-plate capacitance and high transconductance make the tube ideal for broadband grid drive operation. The 4CV100,000E is also useful in pulse modulator and regulator service.

PLATE DISSIPATION COOLING

### Vapor and Forced Air CHARACTERISTICS

	O
Filament: Thoriate	ed tungsten
Voltage	16 volts
Current	230 amperes
Capacitances (Gro	unded Cathode):
Input	400 pf
Output	60 pf
Feed-Through	0.9 nf

\* Shown with BR-800 boiler.

Base Special Socket SK-2000 Series BR-800 Max, Seal Temp. 250 °C Max. Height 14.5 inches Net Weight 38 pounds

100,000 watts

		Maximum Ratings Typical Operation								
Class of Type of Operation Service	Plate Voltage (volts)	Plate Current (amps)	Diss.		Diss.	Plate Voltage (volts)	Screen Voltage (volts)	Current	Power	Output Power (watts)
<ul> <li>Radio-Frequency Pulse Power Amplifier or Oscillator</li> </ul>	30,000	_	100,00	0 1700	500	25,000°	2500	68	_	180.00

\*Typical operation in distributed amplifier service. \*\*RF power into load per tube.



# 4CV250,000A and 4CV250,000V

The 4CV250,000A and V are ceramic-metal, vapor-cooled power tetrodes. The tubes are recommended for use as a Class C RF amplifier or oscillator, a Class AB RF linear amplifier or Class AB push-pull AF amplifier or modulator.

PLATE DISSIPATION 250,000 watts FREQUENCY FOR MAXIMUM RATINGS 30 MHz COOLING

### **CHARACTERISTICS**

Filament: Thoriate	d tungsten	Base	Special
Voltage	12 volts	Socket	BR-605 Boiler
Current	660 amperes	Max. Seal Te	
Capacitances (Grou	nded Cathode);	Max. Anode f	
Input	800 pf(max)	Temp.	130 °C
Output	136 pf (max)	Max. Height	28.02 inches
Feed-Through	8.0 pf	Max. Dia.	15.062 inches
		Net Weight	180 pounds

4CV250,000V is supplied with a VacIon pump.

			Maxin	num Rat	ings		Typical Operation						
	ss of Type of eration Service	Plate Voltage (volts)			Screen Diss. (watts)	Diss.		Screen Voitage (volts)	Plate Current (amps)		Output Power (watts)		
С	RF Power Amplifier or Oscillator	20,000	40	250,000	3500	1500	19,000	800	32.5	3000	460,000		
С	Plate-Modulated RF Power Amplifier	17,500	30	167,000	3500	1500	14,000	800	29.0	2320	285,000		
AB	AF Amplifier or Modulator	20.000	40	250,000	3500	1500	20,000	1800	46	_	660,000		
AB	RF Linear Amplifier	20,000	40	250,000	3500	1500	20,000	1800	23	_	330,000		
_	Pulse Modulator or Regulator	40,000	_	250,000	3500	1500	_	2500	_	_			

\*\* Two tubes.

\*Corresponds to 250,000 watts at 100 per cent sine wave modulation.

<sup>\*</sup> Shown with BR-320 boiler.

# **PENTODES**



# 4E27A/5-125B

A general-purpose compact pentode cooled by radiation and convection and with maximum ratings applicable to 75 MHz. No forced air cooling is required in most installations.

PLATE DISSIPATION FREQUENCY FOR MAXIMUM RATINGS COOLING

Radiation and Forced Air

CHARACTERISTICS

Filament: Thoriated tungsten
Voltage
Current
7.0 to 8.0 amperes
Capacitances (Grounded Filament):
Input
8.7 to 12.3 pt
Output
3.5 to 5.9 pf
Feed-Through
0.1 pf

Base 7-pin, metal shell Socket Johnson 122-237 Max. Seal Temp. 225 °C Max. Height 6.188 inches Max. Diameter 2.750 inches Net Weight 6 ounces

-			N	taximu.	m Ratin	96			Typic	al Oper	ation	
Op	es of Type of eration Service	Plate Voltage (volts)	Plate Current (amp)	Plate Diss. (watts)	Supp. Diss. (watts)	Screen Diss. (watts)	Grid Diss. (watts)	Voltage	Screen Voltage	Plate Current	Drive Power	Outpu
ABı	Audio-Freq. Power Amp. and Modulator	4000	0,200	125	20	20	- Watta		- 10 10 10 11	(amp)		
AB:					20	20	_	2500	500	0.220*	0	300*
	Amp. and Modulator	4000	0.200	125	20	20	5	2500	500	0.250*	0.2*	400+
С	Radio-Freq. Power Amp. and Oscillator Zero Suppressor Volts	4000	0.200	125	20	20	5	3000	500	0.167	1.9	400* 375
С	Plate-Mod. Radio- Freq. Amp.—Zero Suppressor Volts	2500	0.160	85	20	20	5	2500	500	0.152	2	295
С	Suppressor-Mod. Radio-Freq. Amp.	4000	0.200	125	20	20	5	3000	400	0.060	1.2	75

\*Two tubes.



# 175A

The 175A is a beam pentode which incorporates a unique vane-type suppressor grid. The suppressor grid terminates in the tube shell and is designed to operate at zero voltage. The base shell must be grounded to the chassis by means of suitable spring clips.

PLATE DISSIPATION COOLING

**CHARACTERISTICS** Filament: Thoriated tungsten Voltage 5.0 volts Current 14.5 amperes Base 5-pin metal shell Socket Johnson 122-275 Max. Height 6.63 inches Max. Diameter 3.56 inches Voltage 5.0 vol Current 14.5 am Capacitances: Input 15.1 pf Output 9.8 pf Feed-Through 0.06 pf

		Maximum Ratings Typical Operation									
Class of Type of Operation Service	Plate Voltage (volts)	Plate Current (amps)	Plate Diss. (watts)	Supp. Diss. (watts)	Screen Diss. (watts)	Grid Diss.	Plate Voltage	Screen	Plate	Plate Drive Ou	Outpu
C RF Amplifier or Oscillator	4000	0.350		_	25		3000				(watts
AB, Linear RF Amplifi	Pr				- 23		3000	600	0.350	1.3	715
	4000	0.350	400	_	25	_	3000	750	0.350	_	680



# 177WA

The 177WA beam pentode is a ruggedized version of the 177A with which it is directly interchangeable. The 177WA may be mounted in any position and will withstand high levels of shock and vibration. The tube incorporates a unique vane-type suppressor grid which permits high power output at relatively low plate voltages and provides excellent characteristics for use as a linear RF or audio amplifier.

PLATE DISSIPATION

COOLING

75 watts

Forced Air

**CHARACTERISTICS** Base 7-pin Socket Johnson 122-101 Max. Height 4.38 inches Max. Diameter 2.38 inches

Filament: Thoriated tungsten
Voltage 6.0 volts
Current 3.2 amperes Voltage Current Capacitances:

Input 7.5 pf Output 4.2 pf Feed-Through 0.06 pf

CI	Class of Type of				Rating			Typical Operation					
Op	eration Service		Plate Current (amps)					Plate Voltage (volts)	Screen	Plate	Drive	Output Power	
С	RF Amplifier or Oscillator	2000	0.150	75		,	()			(amps)	(watts)	(watts)	
AB	Linear RF Amplifier	-						1500	400	0.150	0.75	160	
		2000	0.175	75				1500	600	0.175		140	



### 5-500A

The 5.500A is a compact, ruggedly constructed radial-beam power pentode with a maximum plate dissipation rating of 500 watts. It is intended for use as an amplifier, oscillator or modulator. The high plate-current rating, low grid-plate capacitance and low driving power requirements permit maximum power capability to be combined with circuit simplicity and economic driver requirements.

PLATE DISSIPATION COOLING Radiation and Forced Air

CHARACTERISTICS

Output 12.0 of (max)	Max. Height Max. Diameter Net Weight	7.00 inches 3.56 inches 11 ounces
	Net Weight	

•			Ma	eximum	Ratin	ZS.		Typical Operation					
Ор	eration Service	Plate Voltage (volts)	Plate Current (amps)	Dies	Supp. Diss. (watts)	Screen Diss. (watts)		Plate Voltage	Screen	Plate	Drive	Output	
С	RF Power Amplifier or Oscillator	4000	0.450	500						(amps)	(watts)	(watts)	
AB <sub>1</sub>	RF Linear Amplifier	-		300		35	12	3000	500	432	12	805	
		4000	0.450	500	_	35	12	3000	750	0.320		612	
с —	Plate-Modulated RF Amplifier	4000	0.340	330	_	35	12	3100	470				
AB	AF Power Amplifier							3100	4/0	0.260	6.0	580	
	or Modulator	4000	0.450	500		35	12	3000	750	0.640*	_	1224	

# **PENTODES**



# 8295/172

This tube is an air-cooled, glass and metal beam pentode capable of high power gain and excellent efficiency at relatively low plate voltages. The tube is especially suited for low-distortion Class AB, linear RF amplifier service.

PLATE DISSIPATION COOLING

	CHA	ARA	CT	ER	IST	ICS
--	-----	-----	----	----	-----	-----

	ated, unipotential	Base	7-pin
eater:		Socket	Eimac 184
Voltage	6.0 volts	Max. Seal Temp.	175 °C
Current	8.2 amperes	Max. Height	5.125 inches
apacitances:		Max. Diameter	4.032 inches
Input	42 pf	Net Weight	3.0 pounds
Output	21 pf		
Feed-Through	0.09 pf		

Class of Operation		Type of Service	Maximum Ratings Typica						al Operation				
			Plate Voltage (volts)	Current	Diss.	Diss.	Diss.	Diss.	Plate Voltage (volts)	Voltage	Current	Power	Power
C	RF Am Oscilla	iplifier or ator	3000	1.0	1000	_	30	5	2500	500	0.840	2.1	1440
AB <sub>1</sub>	Linear	RF Amplifier	3000	0.800	1000	_	30	5	2500	500	0.800	-	1260



### 8295A

The 8295A is an air-cooled, ceramic metal beam pentode capable of high power gain and excellent efficiency at relatively low plate voltages. The tube is especially suited for low-distortion Class AB<sub>1</sub> linear RF amplifier service.

PLATE	DISSIPATION
COOLII	NG.

1000 watts

### CHARACTERISTICS

athode: Oxide-co	ated,	unipotential	Base	7-pin
eater:			Socket	Eimac 184
Voltage	6.0	volts	Max. Seal Temp.	250 °C
Current	8.2	amperes	Max. Height	5.125 inches
apacitances:			Max. Diameter	4.032 inches
Input	42	pf	Net Weight	3.0 pounds
Output	21	pf		
Feed-Through	0.09	pf		

			Maximum Ratings						Typical Operation					
		Type of Service		Current	Diss.	Diss.	Diss.	Diss.	Plate Voltage (volts)	Voltage	Current	Power	Power	
С	RF Am Oscilla	iplifier or ator	3000	1.0	1000	_	30	5	2500	500	0.840	2.1	1440	
AB,	Linear	RF Amplifier	3000	0.800	1000	_	30	5	2500	500	0.800	_	1260	



### 8432

The 8432 is a ceramic-metal beam pentode featuring compact construction. The tube is especially suited for low-distortion Class AB<sub>1</sub> linear RF amplifier use where a single tube will deliver over 1500 watts of useful power output. The tube also provides outstanding performance in Class AB<sub>2</sub> and Class B service.

PLATE DISSIPATION

1000 watts COOLING Forced Air

### CHARACTERISTICS

	CHARACIE	nisiics	
cathode: Oxide-co leater: Voltage Current capacitances: Input Output Feed-Through	6.0 volts 8.2 amperes 42 pf 20 pf 0.09 pf	Base Socket Max. Seal Temp. Max. Height Max. Diameter Net Weight	7-pin Eimac 209A 250 °C 4.75 inches 3.53 inches 2.5 pounds

				Maximum Ratings						Typical Operation					
	ss of ration	Type of Service	Voltage	Current	Diss.	Diss.	Diss.	Diss.	Plate Voltage (volts)	Voltage	Current	Power	Power		
AB <sub>1</sub>	Linear	RF Amplifier	3000	0.800	1000	_	30	5	2500	500	0.780	_	1280		
С	RF Am Oscilla	plifier or tor	3000	1.0	1000	_	30	5	_	_	_	_	_		



### 5CX1500A

The 5CX1500A is a ceramic-metal power pentode designed to be used as a Class AB<sub>3</sub> linear amplifier in audio or radio-frequency applications. Its low intermodulation distortion characteristics make it especially suitable for single-sideband service.

PLATE DISSIPATION FREQUENCY FOR MAXIMUM RATINGS COOLING

1500 watts 110 MHz Forced Air

### **CHARACTERISTICS**

| Comparison | Com

				Typic	cal Oper	ation						
	ss of Type of eration Service		Plate Current (amps)		Diss.		Diss.	Voltage	Voltage	Plate Current (amps)	Power	Power
С	RF Power Amplifier or Oscillator	5000	1.0	1500	25	75	25	4000	500	0.800	6.5	2350
С	Plate-Modulated RF Power Amplifier	3500	0.8	1000	25	75	25	3200	500	0.800	10	1958
AB	AF Amplifier or Modulator	4000	1.0	1500	25	75	25	3800	500	1.33*	_	3220*
AB	RF Linear Amplifier	4000	1.0	1500	25	75	25	3000	500	0.690	_	1785

\*Two tubes.

# **PENTODES**



# 5CX3000A

The 5CX3000A is a ceramic-metal power pentode designed for Class AB linear amplifier AF and RF applications. Its low intermodulation distortion characteristics make it especially suitable for single sideband service.

PLATE DISSIP	PATION FOR MAXIMUM	Dames .	3000 watts
COOLING	THE THIRD IN	KATINGS	150 MHz

# CHARACTERISTICS

Capacitances (Grounded Filament):	Base Socket SK- Max. Seal Temp Max. Height	6.8 inches
Output 145 pf	Max. Diameter	4.6 inches 5.5 pounds

Class of				Maximum Ratings							Typical Operation						
Op	eration	on Service	Plate Voltage (voits)		Plate Diss. (watts)		Screen Diss. (watts)			Screen	Plate	Daine	Output				
С	RF Pov	ver Amplifier Ilator	7000	2.0				(Hatts)	(ADIT2)	(volts)	(amps)	(watts)	(watts				
AB	AF Am	olifier or	7000	2.0	4000	100	175	50	6800	500	1.64	52	8500				
_	Modula		7000	2.0	4000	100	175	50	6000	850							
С	RF Line	ar Amplifier						-	0000	830	2.9*	1	1,000				
-			7000	2.0	4000	100	175	50	6000	850	1.4	_	5500				

\*Two tubes.



8576/264

The 8576/264 is a ceramic-metal beam pentode with exceptionally low input capacitance for its power-handling capability. The tube is especially suited for use in broadband linear amplifiers, but amplifier applications.

mpiliter applications.	Olass MD
LATE DISSIPATION	
COOLING	3000 watts
011.	Forced Air

CH	ARACTE	RISTICS	TOTOG AND
Heater: Voltage 6.0	volts amperes Cathode): pf	Base	Special Eimac 265A 250 °C 5.7 inches 4.4 inches 4.8 pounds

Class of Type of	-	Maximum Ratings					Typical Operation				
O	Plate Voltage (volts)	Plate Current (amps)	Plate Diss. (watts)	Supp. Diss. (watts)	Screen Diss. (watts)	Grid Diss. (watts)	Plate Voltage (volts)	Screen	Plate	Drive	Outpu
ADI Linear Rr Amplifier	5000	2.0	3000	_	50	_	5000	750	1.06	(watts)	5300



### 290

The 290 is a ceramic metal beam pentode with exceptionally low input capacitance for its power-handling capability. The tube is especially suited for use in broadband linear amplifiers, but will applications.

PLATE DISSIPA	ATION	5000 watts
	CHARACTERISTICS	Forced Air

Cathodia	HISTICS	
Heater: Voltage 6.0 volts Current 17 amperes Capacitances (Grounded Cathode):		Special 291A 250 °C 7.2 inches 5.5 inches 4.8 pounds

Class 4 m	Maximum Ratings						Tvo	inal O-	-			
Class of Operation	Type of Service RF Amplifier	(401(2)	Plate Current (amps)	Plate Diss. (watts)	Supp. Diss. (watts)	Screen Diss. (watts)	Grid Diss. (watts)	Plate Voltage (volts)	Screen	Plate Current	Drive	Outpu
,D1 Linear	nr Amplitier	6000	2.0	5000	_	50		5000	750	1.06	(114113)	5300



# POWER GRID TUBE HANDBOOK

A comprehensive book providing information on design, construction and operation of power grid tubes has been published by EIMAC, Division of Varian.

The 158-page book, "THE CARE AND FEEDING OF POWER GRID TUBES," discusses the types and uses of high power vacuum tubes from diodes to pentodes and includes special tubes such as zero-bias triodes and super power tetrodes.

In addition, cooling, emission, secondary emission, high frequency operation, limiting factors in tube design and operation

are discussed in the book. Electron tube materials used in cathodes, grids, filaments, anodes and envelopes as well as construction methods are also explained.

Primarily written as a guide to the tube specifier and circuit designer, it is also useful to amateur radio enthusiasts and teachers.

The \$3.95 book is being distributed by Stacey's Scientific Book Center, 2575 Hanover Avenue, Palo Alto, California, and is available through your nearest Eimac Distributor.

# **PULSE MODULATORS**



### 6C21

A high-vacuum triode designed for pulse-modulator service and incorporating a pyrovac plate and a non-emitting grid. It is recommended for use where long-pulse requirements rule out the use of tubes employing oxide-coated cathodes.

MAXIMUM PLATE VOLTAGE 30 kilovolts MAXIMUM PULSE PLATE CURRENT 15 amperes COOLING Radiation and Forced Air

#### **CHARACTERISTICS**

Filament: Thoriated tungsten
Voltage 8.2 volts
Current 15.9 to 17.7 amperes

Capacitances Grid-Plate Grid-Filament Plate-Filament 7.0 to 12.0 pf 2.0 pf

50-watt jumbo 4-pin E. F. Johnson Co. No. 123-211 or National Co. XM-50 Socket Maximum Seal Temp.

225 °C 12.625 inches 5.125 inches Maximum Length Maximum Diameter Net Weight

### **MAXIMUM RATINGS**

DC PLATE VOLTAGE PEAK PLATE CURRENT PLATE DISSIPATION GRID DISSIPATION 30 kilovolts 15 amperes 300 watts 50 watts

### TYPICAL OPERATION

DC Plate Voltage Pulse Plate Voltage Pulse Plate Current 28 kilovolts 25 kilovolts 15 amperes 7.5 kilowatts 375 kilowatts 0.2 percent Peak Drive Power Peak Output Power Duty



# 8252/4PR60B

The Eimac 4PR60B is a high-vacuum, radial-beam tetrode intended for pulse modulator service in circuits employing resistive loads. The 4PR60B supersedes the 4PR60A and unilaterally replaces the 715C and 5D21. It is recommended for use in equipment of new design

MAXIMUM PLATE VOLTAGE 20 kilovolts MAXIMUM PULSE PLATE CURRENT 18 amperes COOLING **Radiation and Convection** 

### **CHARACTERISTICS**

Cathode: Oxide-coated, unipotential

Heater: Voltage

26.0 volts 1.95 to 2.35 amperes Current

Capacitances (Grounded Cathode): Input Output Feed-through 35.0 to 50.0 pf 6.0 to 11.0 pf 2.0 pf

Socket E. F. Johnson Co. No. 122-234
Maximum Seal Temp. 200 °C
Maximum Envelope Temp. 200 °C
Maximum Length 6.0 inches
Maximum Diameter 3.063 inches Net Weight 12 ounces

#### **MAXIMUM RATINGS**

DC PLATE VOLTAGE DC SCREEN VOLTAGE PEAK PLATE CURRENT PLATE DISSIPATION 20 kilovolts 1.5 kilovolts 18 amperes 60 watts 8 watts 1 watt SCREEN DISSIPATION
GRID DISSIPATION

### TYPICAL OPERATION

DC Plate Voltage DC Screen Voltage 20 kilovolts .25 kilovolts 18.75 kilovolts 18 amperes 552 watts 337 kilowatts Pulse Plate Voltage Pulse Plate Current Peak Drive Power Peak Output Power Duty Pulse Duration 0.1 percent 2 microseconds



# 8252W/4PR60C

The Eimac 4PR60C is a ruggedized version of the 4PR60B. It is a high-vacuum, radial-beam tetrode intended for pulse modulator service in circuits employing resistive loads. The 4PR60C supersedes the 4PR60A and unilaterally replaces the 715C and 5D21. It is recommended for use in equipment of new design.

MAXIMUM PLATE VOLTAGE 20 kilovolts MAXIMUM PULSE PLATE CURRENT 18 amperes COOLING Radiation and Convection

### **CHARACTERISTICS**

Cathode: Oxide-coated, unipotential

Heater Voltage

26.0 volts 1.95 to 2.35 amperes

Current Capacitances (Grounded Cathode) 35.0 to 50.0 pf 6.0 to 11.0 pf Input Output 2.0 pf Feed-through

Socket E. F. Johnson Co. No. 122-234
Maximum Seal Temp. 200 °C
Maximum Envelope Temp. 200 °C
Maximum Length 6.0 inches
Maximum Diameter 3.063 inches Net Weight 12 ounces

### MAXIMUM RATINGS 20 kilovolts 1.5 kilovolts

DC PLATE VOLTAGE DC SCREEN VOLTAGE PEAK PLATE CURRENT PLATE DISSIPATION SCREEN DISSIPATION GRID DISSIPATION

### 8 watts 1 watt TYPICAL OPERATION

18 amperes 60 watts

1 ampere 11 watts 14 kilowatts

5.0 percent

20 kilovolts .25 kilovolts .75 kilovolts DC Plate Voltage DC Screen Voltage Pulse Plate Voltage Pulse Plate Current 18 amperes Peak Drive Power 552 watts Peak Output Power 337 kilowatts 0.1 percent 2 microseconds Duty Pulse Duration



# 8187 / 4PR65A

A compact, high-vacuum, radial-beam tetrode incorporating a pyrovac plate and non-emitting grids, intended for pulsemodulator service.

It is recommended for use in new equipments whenever long pulse durations, high duty factors, or high voltages preclude the use of tubes employing oxide-coated cathodes.

MAXIMUM PLATE VOLTAGE 15 kilovolts MAXIMUM PULSE PLATE CURRENT 1 ampere COOLING Radiation and Convection

### CHARACTERISTICS

Filament: Thoriated tungsten
6.0 volts Voltage Current 3.2 to 3.8 amperes

Capacitances (Grounded Cathode): 6.0 to 8.3 pf 1.9 to 2.6 pf Input Output Feed-through 0.12 pf

5-pin metal shell Base Socket National HX-29 or Johnson 122-101
Maximum Base-Seal Temp. 200 °C
Max. Plate-Seal Temp. 225 °C

Max. Plate-Seal Temp. Maximum Length Maximum Diameter 4.38 inches 2.38 inches Net Weight 3 ounces

# **MAXIMUM RATINGS** 15 kilovolts 2 kilovolts 1 ampere

DC PLATE VOLTAGE
DC SCREEN VOLTAGE
PEAK PLATE CURRENT
PLATE DISSIPATION
SCREEN DISSIPATION
GRID DISSIPATION 65 watts 10 watts 5 watts TYPICAL OPERATION DC Plate Voltage DC Screen Voltage 15 kilovolts kilovolt 1 kilovolt 14 kilovolts

Pulse Plate Voltage Pulse Plate Current Peak Drive Power

Peak Output Power



# 8247 / 4PR125A

A compact, high-vacuum, radial-beam tetrode incorporating a pyrovac plate and non-emitting grids, intended for pulsemodulator service.

It is recommended for use in new equipments whenever long pulse durations, high duty factors, or high voltages preclude the use of tubes employing oxide-coated cathodes.

MAXIMUM PLATE VOLTAGE MAXIMUM PULSE PLATE CURRENT 1,8 amperes COOLING Radiation and Forced Air

### **CHARACTERISTICS**

Filament: Thoriated tungsten
Voltage 5.0 volts
Current 6.0 to 7.0 amperes

Capacitances (Grounded Cathode): 9.2 to 12.4 pf 2.5 to 3.5 pf 0.07 pf Input Output Feed-through

5-pin metal shell Base Socket National HX-100 or Johnson 122-275 Maximum Base-Seal Temp. 200 °C Maximum Plate-Seal Temp.

170 °C

5.69 inches Maximum Length 2.81 inches 6.5 ounces Maximum Diameter

# MAXIMUM RATINGS

DC PLATE VOLTAGE
DC SCREEN VOLTAGE
PEAK PLATE CURRENT
PLATE DISSIPATION
SCREEN DISSIPATION 18 kilovolts 2 kilovolts 1.8 amperes 125 watts 20 watts GRID DISSIPATION

### TYPICAL OPERATION

DC Plate Voltage DC Screen Voltage Pulse Plate Voltage Pulse Plate Current 18 kilovolts 1 kilovolt 17 kilovolts 1.8 amperes 30 watts 30.6 kilowatts 4.0 percent Peak Drive Power Peak Output Power Duty

# **PULSE MODULATORS**



# 8248/4PR250C

A 50-kilovolt tetrode for use in pulse-modulator and switchtube applications. The 4PR250C has a 250-watt plate dissipation rating and is capable of supplying pulses of four amperes and nearly 50 kilovolts to a resistive load. It is recommended for use in new equipments.

MAXIMUM PLATE VOLTAGE 50 kilovolts MAXIMUM PULSE PLATE CURRENT 4 amperes Radiation and Forced Air

### CHARACTERISTICS

Filament: Thoriated tungsten
Voltage 5.0 volts
Current 13.5 to 14.7 amperes Capacitances

Input Output Feed-Through 11 to 15 uufd 2.7 to 3.7 uufd 0.15 uufd Socket Eimac SK-400 Max. Plate-Seal Temp. 200 °C Max. Envelope Temp. 200 °C

Max. Length 7.5 inches Max. Diameter 3.5 inches Net Weight 12.5 ounces

### MAXIMUM RATINGS

DC PLATE VOLTAGE DC SCREEN VOLTAGE PEAK PLATE CURRENT PLATE DISSIPATION SCREEN DISSIPATION 50 kilovolts 2 kilovolts 4 amperes 250 watts 25 watts 5 watts GRID DISSIPATION

# TYPICAL OPERATION

DC Plate Voltage DC Screen Voltage Pulse Plate Voltage 49.7 kilovolts 1 kilovolt 48 kilovolts Pulse Plate Current Peak Drive Power Peak Output Power 4 amperes 415 watts 192 kilowatts



# 8188/4PR400A

A compact, high-vacuum, radial-beam tetrode incorporating a pyrovac plate and non-emitting grids, intended for pulsemodulator service

It is recommended for use in new equipments whenever long pulse lengths, high duty factors, or high voltages preclude the use of tubes employing oxide-coated cathodes.

**MAXIMUM PLATE VOLTAGE** 20 kilovolts MAXIMUM PULSE PLATE CURRENT 4 amperes COOLING Radiation and Forced Air

### CHARACTERISTICS

Filament: Thoriated tungsten Voltage Current 5.0 volts 13.5 to 14.7 amperes

Capacitances (Grounded Cathode): Input Output 10.7 to 14.5 uufd 4.2 to 5.6 uufd 0.17 uufd Feed-through

Base
Socket
Max. Base-Seal Temp.
Max. Plate-Seal Temp.
Maximum Length
Maximum Diameter
Maximum Diameter
Maximum Diameter 5-pin metal shell Eimac SK-400 200 °C 225 °C 8.0 inches 5.5 inches Net Weight

## **MAXIMUM RATINGS**

DC PLATE VOLTAGE
DC SCREEN VOLTAGE
PEAK PLATE CURRENT
PLATE DISSIPATION
SCREEN DISSIPATION 20 kilovolts 2.5 kilovolts 4 amperes 35 watts 10 watts GRID DISSIPATION

# TYPICAL OPERATION

DC Plate Voltage 20 kilovolts 1.5 kilovolts DC Screen Voltage
Pulse Plate Voltage
Pulse Plate Current
Peak Drive Power 19 kilovolts 4 amperes 40 watts 76 kilowatts Peak Output Power



# 8189/4PR1000A

A compact, high-vacuum, radial-beam tetrode incorporating a pyrovac plate and non-emitting grids, intended for pulsemodulator service. This heavy duty pulse modulator is recommended for use in new equipments where high voltage. high current, or high duty preclude the use of tubes employing oxide-coated cathodes.

MAXIMUM PLATE VOLTAGE 30 kilovolts MAXIMUM PULSE PLATE CURRENT 8 amperes COOLING Radiation and Forced Air

### CHARACTERISTICS

Filament: Thoriated tungsten
Voltage 7.5 volts
Current 20.0 to 22.7 amperes

Capacitances (Grounded Cathode): Input 23.8 to 32.4 uufd Input Output Feed-through 6.8 to 9.4 uufd 0.35 uufd

Base Socket Max. Base-Seal Temp. Max. Plate-Seal Temp. Maximum Length Maximum Diameter 5-pin metal shell Eimac SK-500 150 °C 200 °C 9.63 inches 5.25 inches 1.5 pounds Net Weight

### MAXIMUM RATINGS

DC PLATE VOLTAGE
DC SCREEN VOLTAGE
PEAK PLATE CURRENT
PLATE DISSIPATION
SCREEN DISSIPATION 30 kilovolts 2.5 kilovolts 8 amperes 1000 watts 75 watts 25 watts GRID DISSIPATION

### TYPICAL OPERATION

DC Plate Voltage DC Screen Voltage Pulse Plate Voltage Pulse Plate Current Peak Drive Power Peak Output Power 30 kilovolts 1.5 kilovolts 29.4 kilovolts 8 amperes 900 watts 235 kilowatts 1.0 percent



# 8189/4PR1000B

The Eimac 4PR1000B is a ruggedized version of the 4PR1000A. A compact, high-vacuum, radial-beam tetrode incorporating a pyrovac plate and non-emitting grids, intended for pulse-modulator service. This heavy-duty pulse modulator is recommended for use in new equipments where high voltage, high current, or high duty preclude the use of tubes employing oxide-coated cathodes.

MAXIMUM PLATE VOLTAGE 30 kilovolts MAXIMUM PULSE PLATE CURRENT 8 amperes COOLING Radiation and Forced Air

### **CHARACTERISTICS**

Filament: Thoriated tungsten Voltage Current 7.5 volts 20.0 to 22.7 amperes

Capacitances (Grounded Cathode) Input Output 23.8 to 32.4 uufd 6.8 to 9.4 uufd 0.35 uufd Feed-through

Base Socket Max. Base-Seal Temp. Max. Plate-Seal Temp. Maximum Length Maximum Diameter 5-pin metal shell Eimac SK-500 150 °C 200 °C 9.63 inches 5.25 inches Net Weight 1.5 pounds

### MAXIMUM RATINGS

DC PLATE VOLTAGE DC SCREEN VOLTAGE PEAK PLATE CURRENT PLATE DISSIPATION SCREEN DISSIPATION 30 kilovolts 2.5 kilovolts 8 amperes 1000 watts 75 watts GRID DISSIPATION

### TYPICAL OPERATION

DC Plate Voltage DC Screen Voltage Pulse Plate Voltage Pulse Plate Current 30 kilovolts 1.5 kilovolts 29.4 kilovolts 8 amperes 900 watts 235 kilowatts 1.0 percent Peak Drive Power Peak Output Power



# 284

This tube is a premium quality pulse tetrode intended for use in pulse-modulator, pulsed-amplifier, and pulsed-oscillator service. This compact, high-vacuum, radial-beam tetrode is recommended for use in new equipments where high voltage, high current or high duty factor is encountered.

PLATE DISSIPATION 1000 watts FREQUENCY FOR MAXIMUM RATINGS 30 MHz COOLING Radiation and Forced Air

### CHARACTERISTICS

Filament: Thoriated tungsten
Voltage 7.5 volts
Current 20 to 22.7 amperes
Capacitances (Grounded Cathode):
Input 23.8 to 32.4 pf
Output 5.5 to 7.2 pf
Feed-through 0.35 pf max. Filament: Thoriated tungsten

Feed-through
Base 5-pin special
Socket SK-500
Maximum Operating Temperatures:
Envelope Temperature 225 °C max.
Seal Temperature 200 °C max.
Maximum Height 9-625 inches
Maximum Height 9-625 inches
Net Weight 1.5 pounds
Class of Operation Class 'C'
Type of Service Pulse Modulator

### MAXIMUM RATINGS

PLATE VOLTAGE
PEAK PLATE CURRENT
PLATE DISSIPATION
SCREEN DISSIPATION
GRID DISSIPATION 45 kilovolts 8 amperes 1000 watts 75 watts 25 watts

# TYPICAL OPERATIONS

Capacitive Load
Plate Voltage
Peak Plate Current
Screen Voltage
Peak Drive Power 5 amperes 1000 voits 220 watts 4.2 kilowatts Peak Output Power Resistive Load Plate Voltage Peak Plate Current Screen Voltage Peak Drive Power Peak Output Power

17 kilovolts

37 kilovolts

# SOCKETS AND ACCESSORIES

These sockets and accessories are specifically designed for use with Eimac tubes. Choice of the proper socket insures longer tube life and better performance. All sockets incorporate low loss insulating materials. All metal parts are plated for corrosion protection. Tube contact surfaces are nonferrous spring alloy, silver plated for good rf conductivity and heat treated for positive contact and long life. Open construction permits adequate air flow



SK-300A





SK-1306 SK-306





SK-400

SK-406





SK-410

SK-416





SK-500

SK-506





SK-510

SK-516





SK-600

SK-606

		В	PASS CAPA	CITOR		
AIR-SYSTEM SOCKET	TUBE	CAP.	VOLTAGE DCWV	ELEMENT BYPASSED	GROUNDED CONTACTS	CHIMNEY
SK-184	8295 8295A	2000 2500	1000 500	screen supp.	none	C-184
SK-184A	8295 8295A	2000	1000	screen	supp.	C-184
SK-209B	8432	2000	1000	screen	попе	C-209
SK-265A	264	2000	1000	screen	none	C-265
SK-291A	290	2000	1000	screen	попе	C-290
SK-300 4	4CX5000A 4CX5000J 4CX5000R	none †				SK-306
	4CW10,000A 4CW25,000A		10		none	none
	4CX10,000D					SK-1306
	4CX15,000A 4CX15,000J					SK-316
	low pressure drop en bypass cap, ava					and SK-300/
SK-310	4CV20,000A 4CV35,000A	none			none	none
	4-125A 4D21A 4PR125A					попе
SK-400	4-250A 4-400A 4PR400A 175A 6775	none			попе	SK-406
		-			-	

SK-310	4CV20,000A 4CV35,000A	none			none	none		
	4-125A 4D21A 4PR125A					попе		
<b>SK-4</b> 00	4-250A 4-400A 4PR400A 175A 6775	none			попе	SK-406		
	4PR250C					попе		
	5-500A					SK-426		
	6155					SK-406		
	3-400Z					SK-416		
3-500Z 6156 7527 4-125A 4D21A 4PR125A 4-250A 4-400A 4PR400A 175A 6775 4PR250C 5-500A	6156					SK-406		
	4D21A	none			none	none		
	4-400A 4PR400A 175A					SK-406		
	4PR250C					none		
	5-500A	- 4				SK-426		
SK-500	4-1000A 4PR1000A 4PR1000B 279 284 294	nonė			none	SK-506		
<b>SK</b> -510	3-1000Z 4-1000A 4PR1000A 4PR1000B 279 284 294	none			попе	SK-506		
SK-600 SK-602 SK-611*	K-600 4X150A K-602 4X150D K-611 4X150R 4X150S	2 4X150D 4X150R				попе		
SK-610		2700	400	screen	cath.	SK-606		
SK-612†	4CX250FG 4CX250R 4CX350A 4CX350F 7609	2700	400	3510011	cath, gl, & 1 htr	3.00		
	4W300B					none		

<sup>\*</sup> Body, contacts, & retainer supplied separately; no bypass capacitor.

# SOCKETS AND ACCESSORIES



SK-604

This tube puller is designed for use in removing coaxial-base and 9-pin-base tubes from their sockets without damage. The 4X150 series and 4CX250 series tubes may be removed with this puller. SK-604A has a bonderize finish, SK-604B is nickel-plated.



SK-605

These special pliers are designed for use in removing breechblock base tubes from their sockets without damage. The 4CX300 series and 4CX1000 series tubes may be removed with these pliers.







SK-620

SK-626 SK-636B





SK-640

SK-606





SK-650

SK-655

SK-626





SK-700

SK-606





SK-740

SK-760

7			BYPASS CA	PACITOR				
AIR-SYSTI SOCKET		CAP	. VOLTAG				CHIMA	
SK-600A° SK-602A°	4X150A 4X150D 4X150R 4X150S 4CX250B 4CX250B 4CX250F 4CX250G 4CX350A 4CX350A 7609	2700	1000	screen	none cath.	1013	SK-606	
	4W300B					-	попе	
* Bypass car	pacitor is encaps	ulated for mo	isture resista	nce.				
SK-620A*	4X150A 4X150D	1100	1000	screen	none			
SK-621	4X150R 4X150S	525	500	cathode	none	-		
SK-630 SK-630A*	4CX250B 4CX250F 4CX250F 4CX250R 4CX350A 4CX350F 7609	1100	1000	screen	cath.		SK-626 SK-636B	
* Bypass cap	4W300B acitor is encapsu	lated for moi	sturo rocieta-	1.01	iney includes		none	
SK-640	4X150A 4X150D 4X150R 4X150S 4CX250B 4CX250F 4CX250F 4CX250F 4CX250A 4CX350A 4CX350F 7609	none			none		K-606	
	4W300B						опе	
SK-650 SK-655*	4X150A 4X150D 4X150R 4X150S 4CX250B 4CX250F 4CX250F 4CX250F 4CX250A 4CX350A 4CX350A 7609	1100	1000	screen	none	SI	≺-626	
SK CEO :-	4W300B					no	пе	
can also be t	simple, light-wei used with coaxial	ight socket; S -based tubes	K-655 is mat in family (e.,	ching bypas g. 4CX250K)	s unit,			
K-660°† K-660A°‡ K-661°+ K-661A°∆		none			none	по	ne	
For conduction Ceramic body SK-660 with BeO body on, SK-661 with BeO block at K-700	on-cooled tube ty with threaded in threaded mounting ly, no mounting clamp assembly; tached to its ano	nounting inser ng inserts del bracket.	eted.	OHA with SP	(-1910			
K-710 K-710A*	4CN15A 4CX125C 4CX125F	1100	100			1		
(-711† (-711 <b>A*</b> † (-712 <b>A*</b> †	4CX300A 4CX300Y	1100	400	screen	1 htr & cath.	SK-	606	
	tor has long exte	rnal arc path.			1 htr			
Dody moutatio	4CN15A	T	-					
(-740	4CX125C 4CX125F 4CX300A 4CX300Y	попе			none	non	e	
-760 -761°	4CN15A 4CX125C	none			none	inte	gral	
	4CX125F 4CX300A					1		

# SOCKETS AND ACCESSORIES

747		В	YPASS CAPA	CITOR			
AIR-SYSTEM SOCKET	TUBE	CAP.	VOLTAGE DCWV	ELEMENT BYPASSED	GROUNDED CONTACTS	CHIMNEY	
SK-800B	4CX1000A				none		
SK-810B SK-890B*	4CX1500B 4CW2000A†	-0100	1500	400	screen	I htr & cath.	
SK-820	4CX1000K	500	400	cathode	screen	1	
SK-830A	4CX1000K	2500	1000	screen	cath.	SK-806	
SK-831	4CX1000K 4CX1500A	2500	1000	screen	none		
SK-840	5CX1500A	2500	1000	supp.	screen		
SK-860 SK-870	3CX1000A7	none none			none g!	SK-816	

\* Screen bypass capacitor isolated from screen contacts. † No chimney required.

			_		COLUMN TO SERVICE STATE OF THE	
SK-900	4X500A	*650	700	screen	none	SK-906†

\* Screen bypass capacitor is detachable. † Chimney includes anode clamp.

	3CW10,000A3 3CW20,000A1 3CW20,000A3 3CW20,000A7					none req'd	
SK-1300	3CX5000A3	none			none	Y-463	
311300	3CW25,000A3 3CX10,000A1 3CX10,000A3 3CX10,000A7 3CX15,000A3					SK-1306	
	3CX20,000A3					none available	
SK-1310	3CV30,000A1 3CV30,000A3	none			none	none req'd	
SK-1400A	40720004	1800	1000	screen	none		
SK-1470	4CX3000A	none			screen	SK-1406	
SK-1420*	5CX3000A	1800	1000	screen	supp.	SK-1426	
SK-1490†	4CV8000A	none			none	none req'd	

\* Low-inductance base arrangement. † No mounting flange included.

SK-1500° SK-1510†	4CX35,000C 4CW100,000D	none	none	none
SK-1511‡	4CV100,000C			

- Special assembly, to allow for stem cooling of tube.
   † SK-1510 is an SK-1500 with tube seating device added.
   † Tube lifting & seating device for tubes shown.

SK-1606A	6697A	Air distributor
SK-1606B	6697A	Tube support for air distributor
SK-1610	6696A 6697A 7480	Filament connector, small
SK-1611	6696A 6697A 7480	Filament connector, large
SK-1612		Grid connector
SK-1620	6696A	Anode water jacket
SK-1625	POAPY	Mounting clamp for water jacket
SK-1626		Mounting plate for water jacket
SK-1710	4CV250,000A	Filament connector (two required)
SK-1712	4CV250,000V 4CW250,000A 4CW250,000V	Control grid connector
SK-1720	4CW250,000A/V	Water jacket
SK-1900	Y-398 Y-401	BeO insulator disc, attaches to anode of tube for conduction cooling applications.
SK-1910	4CS250HA	BeO block, attaches to anode of tube for conduction cooling applications.
SK-2000 series	4CV50,000E 4CW50,000E 4CW100,000E	



SK-800B





SK-900



SK-906



SK-1300



SK-1306



SK-1400A



SK-1406



SK-1500

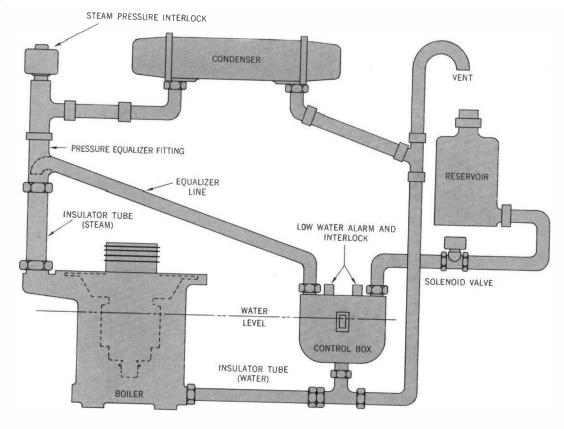
### CUSTOM SOCKET DESIGN

For special applications which require features different from these standard sockets, custom designed sockets are offered. These may be modifications of the standard sockets or completely new designs, manufactured to customer drawings or Eimac design. Common modifications include: contact spacing, mounting features, encapsulation of components, grounded contacts, by-pass capacitors, insulating materials, contact materials, and plating.

# VAPOR-PHASE COOLING ACCESSORIES

In order to take the guess work out of using vapor cooling, Eimac has developed a complete line of accessories to complement its series of vapor-cooled tubes. All the components labeled in the system at right are available from Eimac. For more information on how this cooling technique can improve the performance of your equipment, write for a free copy of Application Bulletin Number 11, "The Care and Feeding of Vapor-Phase Cooling." Also available from Eimac is application engineering assistance in planning vapor-cooled systems. Eimac representatives can put you in touch with the same people who produced the first completely integrated vapor-phase cooling packages.

# SCHEMATIC OF TYPICAL EIMAC VAPOR COOLING INSTALLATION



Tube Type	Tube	Maximum Plate Dissipation			Cantani		Steam	Line4	Water	Line4	Pressur
Number	Туре	(kW)	Socket	Boiler1	Control Box <sup>2</sup>	Reservoir <sup>3</sup>	Pyrex Line	Pyrex-Cu Adapter	Pyrex Line	Pyrex-Cu Adapter	Equaliz Fitting
4CV8,000A	Tetrode	8	SK-1490	BR-101	CB-102	RE-100	043028N	AF-100	043067N	AF-102	AD-10
4CV20,000A	Tetrode	20	SK-310	BR-200	CB-202	RE-200	043060N	AF-200	043068N	AF-202	
3CV30,000A3	Triode	30	SK-1310	BR-200	CB-202	DE acc		-	04300814	AF-202	AD-200
40V25 0004				511 200	CB-202	RE-200	043060N	AF-200	043068N	AF-202	AD-200
4CV35,000A	Tetrode	35	SK-310	BR-200	CB-202	RE-200	043060N	AF-200	043068N	AF-202	AD-200
4CV50,000E	Tetrode	50	SK-2000	BR-700	_	-	_	_	_:		
4CV75,000	Tetrode	75	SK-1500	BR-320	CB-202	RE-200					
7480			SK-1600					-			AD-300
7480	Triode	80	Series <sup>5</sup>	BR-400	CB-202	RE-200	043033N	AF-300	043069N	AF-302	AD-300
4CV100,000C	Tetrode	100	SK-1510	BR-300 BR-310 BR-500	CB-202 CB-202	RE-200 RE-200	043033N 043033N 120mm OD	AF-300 AF-300	043069N 043068N 35mm OD	AF-302 AF-302	AD-300
4CV100,000E	Tetrode	100	SK-2000	BR-800							
4CV250,000V 4CV250,000A	Tetrode	250	SK-1700 Series <sup>5</sup>	BR-605	CB-202	_	5½ " OD		1 3/8 " OD		

1. One boiler per tube except BR-500 which accommodates two tubes.

1. One botter per tupe except the output accommodates two tubes.
2. Solenoid Operated Valve #124281 and Pressure Interlock #124434 may be used in all system combinations.
3. Capacities of the reservoirs are: RE-100 = 1 qt., RE-200 = 2 qt., RE-300 = 1 gal.
4. For multiple tube systems, these components are multiplied by the number of tubes used.
5. Includes water-cooled filament and grid connections.

Eimac will recommend condensers for specific system cooling requirements.

# **OTHER PRODUCTS**

# HEAT DISSIPATING CONNECTORS

Eimac HR Heat-Dissipating Connectors are used to make electrical connections to the plate and grid terminals of Eimac Tubes, and at the same time, provide efficient heat transfer from the tube element and glass seal to the air. These connectors are machined from solid dural rod and are supplied with the necessary set screws.




TYPE *	Length	Dia.	Dia.
HR-1	11/16"	1/2"	.052"
HR-2	11/16"	1/2"	.062"
HR-3	11/16"	1/2"	.072"
HR-4	7/8"	3/4"	.102"
HR-5	7/8"	3/4"	.127"
HR-6	7/8"	3/4"	.367"
HR-7	1-11/32"	1-3/8"	.127"
HR-8	1-11/32"	1-3/8"	.575"
HR-9	4-11/32"	1-3/8"	.569"
HR-10	1-11/32"	1-3/8"	.510"

# RECOMMENDED CONNECTORS FOR USE WITH EACH EIMAC TUBE TYPE

TUBE	Plate Connector	Grid Connector	TUBE	Plate Connector	Grid Connector
2-25A	HR-I		25T	HR-1	
2-50A	HR-3		35T	HR-3	
2-150D	HR-6		35TG	HR-3	HR-3
2-240A	HR-6		75TH-TL	HR-3	HR-2
2-450A	HR-8	1000	100TH-TL	HR-6	HR-2
2-2000A	HR-8		VT127A	HR-3	HR-3
3-1000Z	HR-8		250TH-TL	HR-6	HR-3
3C24	HR-1	HR-1	250R	HR-6	
4-65A	HR-6		304TH-TL	HR-7	HR-6
4D21/4-125A	HR-6		450TH-TL	HR-8	HR-8
5D22 4-250A	HR-6		592/3-200A3	HR-10	HR-5
4-400A	HR-6		750TL	HR-8	HR-8
4-1000A	HR-8		866 A	HR-8	
4E27A/5-125B	HR-5		872A	HR-8	
4PR60A	HR-8		1000T	HR-9	HR-9
6C21	HR-8	HR-8	1500T	HR-8	HR-8
KY21A	HR-3		2000T	HR-8	HR-8
RX21A	HR-3		8020(100R)	HR-8	

<sup>\*</sup>For marking per MIL-STD-130B add prefix letter "M" to the part number for connectors HR-4 through HR-10. Note HR-1 through HR-3 are too small to permit marking.

# PREFORMED CONTACT FINGER STOCK



Eimac Preformed Finger Stock is a prepared strip of spring material slotted and formed into a series of fingers designed to make a sliding contact. It is especially suitable for making connections to tubes with coaxial terminals or to moving parts, such as long-line and cavity circuits or screen-room doors. Eimac finger stock is available in 9 different shapes and sizes, three of which incorporate "spooned" contact fingers. All sizes come in standard 36 inch lengths. Standard stock is heat treated and silver plated. Also available without heat treating or plating.

Туре	Finger Radius Linches)	Finger Width (inches)	Slot Width (inches)	Slot Depth (inches)	Comments
CF-100	1/16	1/8	0.040	9/32	spooned
CF-200	1/16	1/8	0.040	9/32	double-edged
CF-300	13/64	1/8	0.040	19/32	finger tip has reverse radius
CF-400	13/64	1/8	0.040	35/64	double-edged
CF-500	15/32	1/8	0.040	7/8	finger tip has reverse radius
CF-600	15/32	1/8	0.040	29/32	double-edged with reverse tip radii
CF-700	1/16	1/8	0.040	9/32	spooned
CF-800	1/16	1/8	0.040	15/32	spooned and bent
CF-900	0.030	1/16	0.020	15/64	smallest fingers
on spec	Contact Finger Stock ial factory order in this ished states:		Slotted, fo	d formed (Not heat rmed, and heat trea rmed, and plated (N	ted (Not plated)



# **VACUUM SWITCHES**

Eimac Vacuum Switches are offered for pulse service or rf switching. For details inquire of Eimac Power Grid Division.

Туре	Intended Service	Insulation	Current	Peak Test Voltage	DC Coil
VS-2	RF	Glass	5a (30 MHz)	20 KV	12 V 24 V
VS-6	Pulse	Glass	150a (Pulse)	22 KV	12 V 24 V
VS-8	Medical Defibrillator	Glass	-	15 KV	30 V
VS-9	RF General	Ceramic	4a (16 MHz)	4 KV	26.5 V

Eimac will be glad to furnish additional information on the products listed in this catalog. Simply note your product interest on a reply card and mail. Prompt response is assured.

Please send me further information on the following Eimac produ	cts:
	7
My application is	
Special requirements	
Name	
Title or Position	
Company	
Address	Enio
EIMAC division of varian 301 INDUSTRIAL WAY . SA	111 11-01-01-11 11 11 11 11 11 11 11 11 11 11 11 11
lease send me further information on the following Eimac product	s:
y application is	
pecial requirements	
ame	
tle or Position	
ompany	
	Eimac
Idress	
MAC division of varian 301 INDUSTRIAL WAY SAN	
MAC division of varian 301 INDUSTRIAL WAY SAN	CARLOS, CALIFORNI
MAC division of varian 301 INDUSTRIAL WAY SAN	CARLOS, CALIFORNI
MAC division of varian 301 INDUSTRIAL WAY SAN  Date  ase send me further information on the following Eimac products:	CARLOS, CALIFORNI
MAC division of varian 301 INDUSTRIAL WAY SAN  Date  ase send me further information on the following Eimac products:  application is	CARLOS, CALIFORNI
MAC division of varian 301 INDUSTRIAL WAY SAN  Date ase send me further information on the following Eimac products:  application is  cial requirements	CARLOS, CALIFORNI
MAC division of varian 301 INDUSTRIAL WAY SAN  Date ase send me further information on the following Eimac products:  application is cial requirements	CARLOS, CALIFORNI
MAC division of varian 301 INDUSTRIAL WAY SAN  Date ase send me further information on the following Eimac products:  application is cial requirements e or Position	CARLOS, CALIFORNI
MAC division of varian 301 INDUSTRIAL WAY SAN  Date ase send me further information on the following Eimac products:  application is cial requirements	CARLOS, CALIFORNI



### BUSINESS REPLY MAIL

No postage stomp necessary if mailed in the United States

POSTAGE WILL BE PAID BY-

EIMAC division of varian 301 INDUSTRIAL WAY SAN CARLOS, CALIFORNIA 94070 FIRST CLASS PERMIT No. 103 San Carlos, Calif.



## **BUSINESS REPLY MAIL**

No postage stamp necessary if mailed in the United States

POSTAGE WILL BE PAID BY-

EIMAC division of varian 301 INDUSTRIAL WAY SAN CARLOS, CALIFORNIA 94070 FIRST CLASS PERMIT No. 103 San Carlos, Calif.



# BUSINESS REPLY MAIL

No postage stamp necessary if mailed in the United States

POSTAGE WILL BE PAID BY-

EIMAC division of varian
301 INDUSTRIAL WAY
SAN CARLOS, CALIFORNIA 94070

FIRST CLASS PERMIT No. 103 San Carlos, Calif.



### **FACTORY LOCATIONS**

EIMAC division of Varian 301 Industrial Way San Carlos, California 94070

Telephone: (415) 592-1221 TWX: 910-376-4893

### EIMAC division of Varian

1678 South Pioneer Road Salt Lake City, Utah 84104 Telephone: (801) 487-7561

### FIELD SALES OFFICES

#### **ATLANTA**

3110 Maple Drive N.E. Suite 203 Atlanta, Georgia 30305 Telephone: (404) 261-4574 TWX: 810-751-8369

### **ALBUOUEROUE**

9000 Menual Boulevard NE Albuquerque, New Mexico 87112 Telephone: (505) 296-1248

### **BOSTON**

400 Wyman Street Waltham, Massachusetts 02154 Telephone: (617) 891-4560 TWX: 710-324-0688

#### **CHICAGO**

Executive Plaza Office Bidg. 205 West Touhy Avenue Park Ridge, Illinois 60068 Telephone: (312) 825-6686 TWX: 910-253-1824

### **DALLAS**

First Bank & Trust Building P.O. Box 689 811 South Central Expressway Richardson, Texas 75081 Telephone: (214) 235-2385 TWX: 910-867-4712

#### DAYTON

Southmoor Building 10 Southmoor Circle Dayton, Ohio 45429 Telephone: (513) 298-7318 TWX: 810-459-1924

### LONG ISLAND

Forte Suffolk Office Center 900 Walt Whitman Road Melville, Long Island, New York 11746 Telephone: (516) 549-5422 TWX: 510-226-6987

### LOS ANGELES

2901 Wilshire Boulevard Santa Monica, California 90403 Telephone: (213) 828-5588 TWX: 910-343-6868

### **NEW YORK**

25 Route 22 Springfield, New Jersey 07081 Telephone: (201) 376-6600 TWX: 710-983-4373

### **PHILADELPHIA**

P.O. Box 256 1500 Kings Highway Cherry Hill, New Jersey 08034 Telephone: (609) 428-6800 TWX: 710-896-0640

#### PHOENIX

77 West Third Avenue Scottsdale, Arizona 85251 Telephone: (602) 947-5461 TWX: 910-950-1298

#### SAN FRANCISCO

4940 El Camino Real Los Altos, California 94022 Telephone: (415) 968-7630 TWX: 910-379-6446

### SYRACUSE

113 Twin Oaks Drive Syracuse, New York 13206 Telephone: (315) 437-2568 TWX: 710-541-1524

### **TAMPA**

314 South Missouri Suite 205 Clearwater, Florida 33516 Telephone: (813) 446-8513 TWX: 810-866-0434

### WASHINGTON

714 Church Street Alexandria, Virginia 22314 Telephone: (703) 549-8205 TWX: 710-832-9823

### INTERNATIONAL SALES OFFICES

### AUSTRALIA Varian Pty. Ltd.

38 Oxley Street Crows Nest Sydney, Australia Telephone: 430-673 Telex: 790-20096 Varian Pty. Ltd. 541 St. Kilda Road Melbourne, Australia Telephone: 511-361

### BENELUX

Varian Associates Holland N.V. Maassluisstraat 100 P.O. Box 9158 Amsterdam, Holland Telephone: (020) 15 94 10 Telex: 14 099

### BRAZiL

Varian Industria e Comercio Ltda. Av. Paulista, 2073·18°·conj. 1824 Sao Paulo · ZP 3, Brazil Telephone: 80 99 27 Cable: Varian Sao Paulo

### CANADA

Varian Associates of Canada, Ltd. 45 River Road Georgetown, Ontario, Canada Telephone: (416) 877-6901 Telex: 022-95628

### FRANCE

MICROWAVE Thomson-Varian S.A. 6 rue Mario Nikis 75 Paris 15e France Telephone: 783.91.00 Telex: 25 873

POWER GRID Varian S.A. Quartier de Courtaboeuf Boite Postale No. 12 91 Orsay France Telephone: 920-8312 Telex: 27 642

### GERMANY

Varian GmbH Breitwiesenstrasse 9 7 Stuttgart-Vaihingen Germany Telephone: (0711) 73 20 28 Telex: 7-255614

### ITALY

Varian SpA Via Varian 10040 Leini (Torino) Italy Telephone: (02) 26 80 86 Telex: 21 228

### JAPAN

Marubun Co., Ltd.
1, 2-Chome, Odemmacho
Nihombashi, Chuo-Ku
Tokyo, Japan
Telephone: 662-8151
Telex: 22-957
Cable: Marubun, Tokyo

### **SCANDINAVIA**

Varian AB Skytteholmsvagen 7D P.O. Box 1099 Solna 1, Sweden Telephone: (08) 82 00 30 Telex: 10 403

### SWITZERLAND

Varian AG Baarerstrasse 77 6300 Zug, Switzerland Telephone: (042) 21 45 55 Telex: 78 841

### UNITED KINGDOM AND IRELAND

Varian Associates Ltd.
Russell House
Molesey Road
Walton-on-Thames
Surrey, England
Telephone: Walton-on-Thames 2 87 66
Telex: 261 351



# **EIMAC** division of varian

301 Industrial Way, San Carlos, California 94070 1678 South Pioneer Road, Salt Lake City, Utah 84104