

■ Earth Station Testing ■ Acoustic Analysis

#### PRODUCTION – PERFORMANCE – PERFECTION



## There can be no compromise!

Tour the premier recording studios of the world — from London to New York to L.A. — and you'll find they have one thing in common: "no compromise" recorders from Studer of Switzerland.

Sure, their Studer multitrack mastering decks are a big investment, but you can make an equally sound choice for your production needs for a whole lot less. You can own a two-track production recorder with the same Studer heritage — a machine that has many of the same production features, the same uncompromising audio performance and the same level of manufacturing perfection that has made Studer Revox recorders the world standard — THE REVOX PR99 MKII is the machine!

Like its "big brothers" in the top studios, the PR99 MKII is a professional machine built for long-term performance. From the solid diecast aluminum transport chassis and head block to the servo capstan motor and the modular electronics, everything is milled, drilled and mounted

with Swiss precision. The parts fit together right — and stay there.

The PR99's professional features are perfect for efficient, accurate tape production: • Real-Time counter that reads both plus and minus hours, minutes and seconds; • True Auto Locator allows precise, automatic searchand-cue to any preselected address point; • Zero Locate to return the tape to the zero counter location — EXACTLY! • Auto Repeat to continuously replay a tape segment of any length.

Plus: • Built-in, front-panel varispeed; • Self-Sync; • Input and output mode switching; • Edit mode switch; • Tape dump; • Calibrated and Uncali-



PR99 MKII Real Time Counter and Autolocator.

brated "+4" balanced and floating inputs and outputs:  $\bullet 10\frac{1}{2}$ " reel capacity.

As for sound quality, the Studer heritage again allows no compromise. We think you'll find the Revox PR99 MKII to be sonically superior to anything in its price range. Audition the Revox PR99 MKII at your Studer Revox Professional Products Dealer, or contact: Studer Revox America, Inc., 1425 Elm Hill Pike, Nashville, TN 37210; (615)254-5651.





DYNAMAX CTR12 and CTR14 shown

## The DYNAMAX<sup>®</sup> CTR10 Series

#### Why it's number one

Our competitively priced CTR10 Series comes complete with features that cost extra in other machines. Like automatic fast forward, three cue tones, built-in audio switcher and multiple machine mixing capability.

In the last 15 months of production, Fidelipac delivered over 2000 CTR10 Series cartridge machines, making the CTR10 Series the most popular cartridge machines in the world today.

Operators work faster and smarter with the CTR10's rapid audio search, programmable repeat play lockouts, flashing "played"

indicators, front panel 1 kHz defeat and audio status monitors.

Engineers love the CTR10's easy-to-service straightforward design. Gold-plated, fully removable solder-masked circuit boards. Built-in diagnostics. 15-volt RF-immune simple CMOS logic. Full function remote control. They also love our 2-year warranty and our super service.

And your listeners will love the sound.

There are many more reasons why the CTR10 Series is number one. Get them all. Call Fidelipac or your authorized DYNAMAX distributor.



Fidelipac Corporation 🗆 P.O. Box 808 🗆 Moorestown, NJ 68057 U.S.A. 🗆 FAX: 609-235-7779 🗆 TELEX: 710-897-0254 🗆 609-235-3900 🗆 Toll Free 800-HOT TAPE

DYNAMAX products are designed and manufactured in the U.S.A.



11

11

FILTER

# The hardest soft

13%

MANUAL

You're looking at an EFP camera with a split personality: the new, top-of-the-line Sony BVP-350.

It's the first portable with true "Hard" camera performance. Because it has F1.2 optics, a 60dB S/N ratio, and digital zonal registration. Yet it's so light, so balanced, so thoughtfully designed, that it's a superb "Soft" camera too.

The viewfinder rotates 360 degrees and adjusts up, down and sideways—so you don't have to. And its unique "peekaboo" handle means that no matter how you shoulder it, there's no blind side.

# camera ever.

SONY

But what makes it even more remarkable is that it's a perfectly matched companion to the Sony BVP-360. Using the same breakthrough FET and Mixed-Field tube technology. Even the same circuit boards. And that shows up as the best picture performance in history.

For a good, hard look at the world's most advanced "Soft" camera, contact your Sony Broadcast representative. Or call Sony at 1-800-635-SONY.

SONY. Broadcast Products

## A Telex headset has always been a good buy. This coupon makes it a great buy.

Choose any of these popular Sportscaster Headsets and receive a valuable gift. Free.





PH-93

300 ohm

Binaural

Cond. Mic



**PH-91** 300 ohm Binaural Dyn. Mic

PH-92 6000 ohm Binaural Dyn. Mic

**PH-24** 150 ohm Monaural NC Cond. Mic

PH-25 300 ohm Binaural Cond. Mic

For a limited time only, (thru October 31, 1987) when you purchase any Telex sportscaster headset from an authorized Pro Sound or Broadcast Distributor, you become eligible for a free gift. Just send us the completed coupon and a proof-of-purchase for any of the above products and you'll receive your choice of gifts (see coupon) direct from Telex.

FREE MONITOR EARSET SYSTEM	
Please send me a free Earsot	
Please send me a free Earset system with  ET-2 (coiled) or  ET-3 (straight) acoustic interface tube.  MAME  COMPANY/STATION CALL LETTERS  Please send me a proof-of-purchase.  Please Sportscaster headset and Left or X	i
ADDRESS	
Send this coupon to: Telex Communications, Inc., 9600 Aldrich Ave. So., Mpls., MN 55420	
Circle 102 on Beader Service Card	





#### GROUP PUBLISHER Kevin J. Condon

#### FDITOR

#### Tim Wetmore

TELEVISION EDITOR

Brian McKernan RADIO/AUDIO EDITOR

Steven Schwartz COPY EDITOR

Michael D. Espindle

FCC COUNSEL

**Bechtel & Cole** BROADCAST FINANCIAL CONSULTANT Mark E. Battersby

ART DIRECTOR

Andra Douglas ASSOCIATE ART DIRECTOR

Raymond Wong PRODUCTION DIRECTOR Nick Tartaglia

PRODUCTION ASSISTANT Barbara Mendelsohn

MARKETING SERVICES DIRECTOR Ariene M. Peters

CONTROLLER John Alinoví ASSISTANT TO CONTROLLER

Jessi Milora

EXECUTIVE ASSISTANT

Sharon Porges

OFFICE MANAGER Donald Cooke

7

#### Broadband Publications

CHAIRMAN Paul David Schaeffer PRESIDENT Charles C. Lenz, Jr. EXECUTIVE VICE PRESIDENT Kevin J. Condon SENIOR VICE PRESIDENT CORPORATE DEVELOPMENT & PLANNING Martha Lorini VICE PRESIDENT, FINANCE & ADMINISTRATION **Bronna A. Butler** 

**Broadband Publications** 295 Madison Ave., New York, NY 10017 (212) 685-5320, Telex 64-4001 Also publishers of: BM/E's World Broadcast News E-ITV Educational-Industrial Television

BM/E BROADCAST MANAGEMENT ENGI-NEERING (ISSN 0005-3201) is published monthly by NBB Acquisitions, Inc. BM/E is circulated without charge to those responsible for station operation and for specifying and authorizing the purchase of equipment used in broadcast facilities in the U.S. and Canada. These facilities include AM, FM and TV broadcast stations. CATV systems, ETV sta-tions, networks and studios, audio and video recording studios, teleproduction facilities, consultants, etc. Subscription prices to others \$36.00 one year, \$50.00 two years. Foreign \$50.00 one year, \$75.00 two years. Air Mail rates on request. Copyright 1987 by NBB Acquisitions, Inc., New York City. Second class postage paid New York, N.Y. and additional mailing offices.

POSTMASTER: send address changes to BM/E Broadcast Management/Engineering, P.O. Box 6056, Duluth, MN 55806

## ON THE HEELS OF THE CURRENT BUDGET CRUNCH, JVC VALUE HELPS POLISH YOUR IMAGE WITHOUT SELLING YOUR SOLE.








Circle 103 on Reader Service Card

## Introducing the Model 200.

# A powerful production switcher that won't wipe you out.



The new Model 200 Production Switcher. <u>Two mix-effects, 20 inputs, five powerful keyers, an incredibly innovative wipe system,</u> <u>nine color matte generators and an E-MEM® Effects Memory System.</u> More power than you ever thought possible for <u>less than \$40,000.</u> See the Model 200 at NAB. Booth 3112.

## **Grass Valley Group**<sup>®</sup>

THE GRASS VALLEY GROUP, INC<sup>8</sup> — P.O. Box 1114 - Grass Valley, CA 95945 USA - Telephone (916) 478-3000 - TRT: 160432 OFFICES: New York (201) 845-7988; District of Columbia (301) 622-6313: Atlanta (404) 493-1255: Chicago (219) 264-0931; Minneapolis (612) 483-2594; Dallas Fort Worth (817) 483-7447: Los Angeles (818) 999-2303; San Francisco (415) 968-6680.

A TEKTRONIX COMPANY Circle 104 on Reader Service Ca



OCTOBER 1987 VOLUME 23/NUMBER 10

eatures





Artist David Kervinen designed this month's cover on a Pinnacle Systems Video Workstation at Penrose Productions.







#### **25 TV Engineering & Production** Dealing with Differential Nonlinearity in Digital Video

With digital processing of video signals on the increase, distortions unique to digital video have become a significant concern. Proper test procedures help to eliminate distortion . . . by John Edwards

#### 37 Audio Engineering & Production

Acoustic Analysis for Broadcast Production 37 Creating a balanced acoustic environment is essential for quality sound in TV and radio. Thus, the room itself is commanding center stage in many facilities' audio upgrades . . . by Steven Schwartz, Radio/Audio Editor

#### AM Stereo Equipment Performance Measurements and Procedures

47

In the world of radio today, AM stereo remains one of the most popular topics. Checking system performance is critical to a successful transmit plant ... by Thomas Wright, Chris Wilk, and John Bisset

#### **55 Transmission/Distribution Engineering** Testing the Earth Station

For broadcasters, satellite earth stations have become indispensable. Keeping them up to spec is essential, and the work involved depends on how they're used ... by Brian McKernan, Television Editor

#### 65 Broadcast Management

#### SMPTE '87—Imaging and Sound: Today and Tomorrow

The accent at the 129th technical conference is on examination and discussion of the essential issues of new and evolving television technology . . . Staff Report

- 10 Editorial
   92 New Equipment

   Maintaining the Rules
- 14 Industry News Radio '87 highlights
- 97 Business Briefs
- 89 FCC Rules & Regulations Minority Ownership Update

98 Advertisers Index

# MI. ONE SIZE FITS ALL.



At JVC, we know what it's like to be in your shoes. Every day you have to tap dance between a barrage of equipment and format changes.

#### FINALLY! THE UNIVERSAL FORMAT THAT TAKES YOU FROM ACTION, TO EDITING, TO OVER-THE-AIR

Fortunately, MII can make your job a whole lot easier. It's the first truly universal format that answers the needs of people in the field, in the studio and in production while delivering broadcast quality results. And MII delivers these results in half the space and with less than half the weight of 1" C systems.

As you might expect, our new MII component video recording systems more than live up to the JVC reputation for value. In fact, to pack any more value or features into our economical MII units would probably take a shoehorn.

For example, you'll find features to choose from like four audio tracks, a time base corrector, an integral longitudinal and vertical time code, time/date generator with presettable user bits, automatic backspace editing and Dolby-C noise reduction...to name just a few. Plus, by combining the CTCM (Chrome Time-Compressed Multiplex) recording system with high-density metal particle tape, JVC's MII format can

deliver up to 90 minutes of broadcast quality recording/playback time in VHS-sized ½" cassettes. All without worrying about format switches or losing quality during editing even several generations down the line.

Most importantly, only JVC gives you

a choice. This means you can select a less sophisticated MII system, say for ENG/ EFP, and a more advanced MII system for studio work. Also, since each unit is completely compatible with each other, you can virtually build your own system, feature for feature. And upgrade at any time.



JVC's MII. The affordable, universal format you've been waiting for.

For literature or demonstration, call

toll free: 1-800-JVC-5825. JVC Professional Products Company, 41 Slater Drive, Elmwood Park, NJ 07407.



ALWAYS A STEP AHEAD... TO KEEP YOU A STEP AHEAD.

Circle 105 on Reader Service Card

"The current fervor over editorial rules and personal attack seems off the mark."

## Maintaining the Rules

Recently, a coalition of media groups has asked the FCC to repeal its personal attack and political editorial rules on grounds that they are unconstitutional. The NAB was among the groups and released a document stating its position urging the FCC to repeal the rules or to, in effect, place the rules under its existing repeal of the Fairness Doctrine.

Congress, supposedly composed of constitutional scholars, decided that the Fairness Doctrine was constitutional and tried to pass it into law. It was later vetoed by President Reagan. Broadcasters rejoiced.

In a previous editorial, I stated my opposition to the Fairness Doctrine based on a certain clause, which states that the broadcaster must air controversial issues and not only provide opposing viewpoints, but find the opposition if one does not materialize. This seems patently absurd to me and certainly an infringement on First Amendment rights. The current fervor over editorial rules and personal attack, however, seems off the mark.

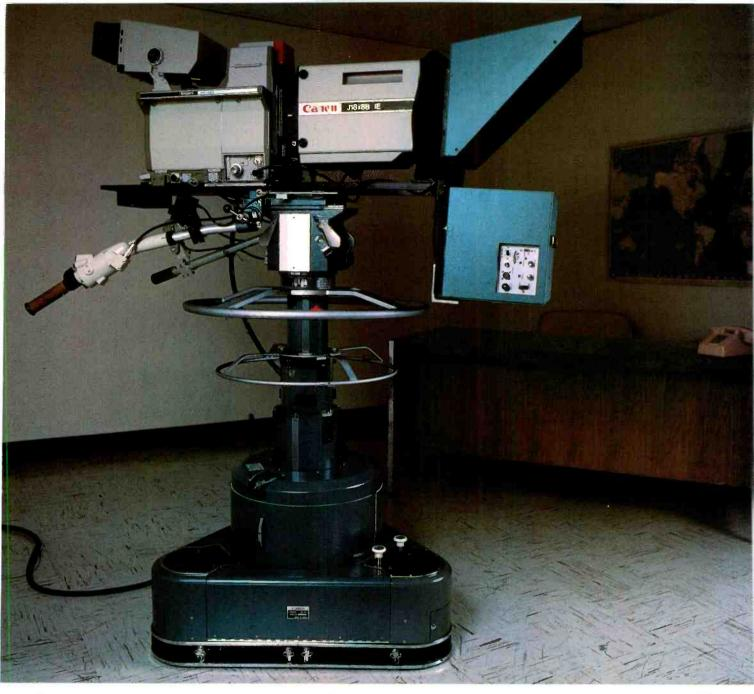
It is now the fashionable thing for any organization that wants the sympathy of the public, or that lacks a more clearly defined reason for its actions, to hide behind the very broad skirt of the First Amendment. That seems to be the case here. I do not see the personal attack rule as precluding a broadcaster from airing certain programming, nor is it intended to force a broadcaster artificially to broadcast a type of programming. It merely requires a broadcaster to notify, after the fact, a person who has been attacked on the air within 24 hours. The editorial rule requires the broadcaster to air opposing points of view if, and when, it endorses a candidate for office.

I contend that the editorial rules and personal attack rules fall outside the broad stroke of the Fairness Doctrine. I also maintain that the two former dicta are an integral part of the responsibility a broadcaster inherits along with the prestige and power of the media. We must admit that the broadcast media hold a unique influence over society and therefore require unique principals within which to execute the power and responsibility. It is too often convenient for broadcasters to hide behind the rhetoric of "First Amendment Rights" while conveniently forgetting the Public Trust part of their responsibility as licensees.

Eliminate the Fairness Doctrine, keep the personal attack and political editorial rules as separate guidelines (it can be done), and let's proceed in a fair manner executing the responsibilities and reaping the benefits of that Public Trust.

I in Welmores

Tim Wetmore Editor



## Canon Puts You on a Pedestal

Canon professional support equipment is right at home in the world's most sophisticated studios. Finely finished, rugged and sturdy, yet designed for fluidity of movement, the Canon MC-200 and MC-300 pedestals can handle any camera/lens combination—teleprompters, too!

Canon pedestals are counterbalanced with unique energy cassettes that make set-up a breeze and eliminate the frequent adjustments and servicing necessary with systems dependent on compressed gas. Their very short mounting height enhances lowangle shooting, and they offer the flexibility of 23-60 inch elevations.

Find out more about the quality and value in the entire line of Canon support equipment, including tripods and cam heads. All are sold, backed and serviced by the same people that made Canon the number one name in broadcast lenses. When we offer to put you on a pedestal, it's not a lot of hot air!

Optics Division

Canon USA, Inc., Head Office: One Jericho Plaza, Jericho, NY 11753 (516) 933-6300. Dailas Office: 3200 Regent Blvd., Irving, TX 75063 (214) 830-9600 Chicago Office: 100 Park Blvd., Itasca, IL 60143 (312) 250-6200. West Coast Office: 123 Paularino Avenue East, Costa Mesa, CA 92626 (714) 979-6000 Canon Canada, Inc., 6390 Dixie Road, Mississauga, Ontario L5T1PZ, Canada (416) 678-2730 Circle 106 on Reader Service Card



Enjoy easy extended payments with the Caron Credit Card Ask for details at participating Caron dealers and retailers Available only in US

See Us At SMPTE Booth #1116

## AT JVC, YOU HAVE A CHOICE OF STEPPING INTO THE 3 HOTTEST FORMATS IN TOWN....



At JVC, we know what it's like to be in your shoes. Just when you're about to plant your feet firmly into a format and

commit yourself — those nagging questions start popping up. So where do you turn to for answers?

The same place you've always turned to for value and performance, JVC, of course. Today, when budgets are decreasing

and demands on broadcasters are increasing — JVC gives you the most important option of all — freedom of choice.

Only JVC can give you total system support in all three formats. Which means when you come to us we can give

you straight answers not a tap dance. In short, we don't have to "sell" you on a particular format just the one that's right for you.

#### <sup>3</sup>/4", S-VHS, MII. WHATEVER THE BUDGET, WHATEVER THE NEED, JVC CAN HELP YOU GET A LEG UP ON YOUR COMPETITION.

BBB

For example, while some manufacturers are starting to walk away from <sup>3</sup>/<sub>4</sub>" technology, we keep bringing out

new products to support our 3/4" customers.

Then, of course, there's MII. It's truly a universal format that allows you to hancle a variety of assignments from the field, to editing, to over-theair — without having to switch equipment or formats.

> Last but not least is S-VHS — the very affordable high resolution format that makes sure customers with smaller budgets can still have bigger-than-life picture quality.

> Add it all up and you'll see the first step to take when you're choosing a format is to call JVC.

For literature or a demonstration, call toll-free: 1-800-JVC-5825. JVC Professional Products Company, 41 Slater Drive, Elmwood Park, New Jersey 07407.



Circle 107 on Reader Service Card

#### **Industry News**

#### **CBS Black for Six Minutes**

More than half of the 204 CBS affiliated television stations had to cope with six minutes of dead air on the evening of September 11, when the network went black following the conclusion of CBS Sports coverage of the U.S. Open tennis tournament.

The affected stations were those that broadcast the network's 6:30 p.m. (EDT) feed of the news, which was originating in Miami as part of CBS's coverage of the visit of Pope John Paul II.

The problem occurred after the tennis game ran into the time slot of the *Evening News* by two minutes. During that time, anchor Dan Rather left the set to phone CBS News president Howard Stringer. Rather called to protest the decision to shorten the newscast.

The anchor was still absent from the set when tennis coverage ended at approximately 6:32, and did not return until 6:39 after being urged to do so by executive producer Tom Bettag. According to a *New York Times* report, the anchor believed that CBS Sports would fill the gap between programs.

Affiliates, meanwhile, had to cope with the dead air. Some stations broadcast local news, and Miami's WTVJ-TV put on a game show. KCTV, in Kansas City, MO, filled the time with a PLEASE STAND BY slide.

"We thought it was a switching problem at first," said KCTV VP/GM Phil Jones, who is also chairman of the CBS affiliate advisory board. "We've had a history of things going remarkably well with the network. It's a peculiar situation that is unlikely to happen again. But anchors in such a position should stay anchored. Rather was standing up for news, but it was a case of bad judgment. He blew it."

As for Rather himself, he was quoted as saying: "I would never ... even think of deliberately allowing the network to go black." On Monday, September 14, the 6:30 feed of the CBS Evening News was totally pre-empted by



**Crystal Radio Awards** for excellence in local achievement were presented to 10 stations at the NAB's Radio '87 Convention, held last month in Anaheim, CA. Earlier this year, NAB Radio mailed forms to all stations, calling for entries in the Crystal Awards competition. The contest sought stations with a record of long-term community commitment, both in programming and active involvement in civic affairs. A total of 185 entries were received. Fifty finalists were chosen by NAB Radio, with the 10 winners selected by a panel of public-relations professionals. Runners-up received honorable mentions and certificates of achievement.

The winners are (front row, I-r): NAB Radio Senior VP David Parnigoni; former Miss California Seelchen Fiebush; Dirk Christensen, KGFW-AM, Kearney, NE; Tom Busch, KNOM, Nome, AK; Dave Robbins, KMOX-AM, St. Louis, MO; George Hyde, WQBA, Miami, FL; Jim Kokesh, KHAS, Hastings, NE; and emcee Gary Owens.

Second row (I-r): John Fieseler, WFMD-AM, Frederick, MD; Eileen McCarthy Griffin, WMAL-AM, Washington, DC; Frank Newell, KJMO/KWOS, Jefferson City, MO; Steve Shulman, WVMT, Colchester, VT; and Tish Henslee, KPAL-AM, Little Rock, AR.

The Crystal Awards are named after the old-time crystal set radios.

tennis, and Rather anchored a slightly shortened 7 p.m. version without incident.

#### AM Improvement Continues

Audio and bandwidth standards set forth by The National Radio Systems Committee (NRSC) to improve the sound quality of AM radio are working even better than anticipated, recent tests have disclosed.

This fact was announced at Radio '87, in Anaheim, CA, last month. The NRSC standards are designed for use both in AM stations and in new AM receivers. The standard was meant to improve AM sound on new radios, while leaving the audio quality of existing receivers unchanged. But listeners to NRSC-compliant stations reported that they heard improved sound even on older radios.

Circuit Research Labs of Tempe, AZ, confirmed the listener claims. The NRSC also proposed additional voluntary standards at Radio '87, specifically the socalled RF mask technology to reduce splatter. These new standards would complement the current NRSC recommendations

# Cross-Country Communication





With the antenna that works! In Brownsville, In Seattle, In Miami, *Everywhere*!

SI8

Midwest combines its mobile production unit experience with the latest antenna technology to bring you the S-23, a mobile satellite communications system that enables you to uplink a story from virtually anywhere

The S-23 incorporates a Vertex 2.6M antenna with 50db gain into a unit that is spacious enough for full production capability, yet has excellent weight distribution and a wide GVW safety margin.

An integral deployment and positioning system ensures antenna accuracy, even in heavy weather. You can choose from a variety of equipment configurations and several domestic and foreign chassis models.

Call for specifications and antenna patterns on the S-23, S-18, S-1 Flyaway or any of our mobile satellite communications systems.

The Midwest S-23. The mobile satellite communications system that works. Everywhere.

- 2.6M Vertex Antenna
- >50db Gain at 14.25 GHz
- >35db Cross Polar Isolation
- Meets 29-25 log  $\Theta$  FCC 2° Spacing Curves



Communications Corp. One Sperti Drive Edgewood, KY 41017 606-331-8990

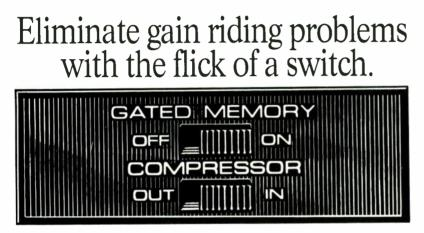
**Circle 108 on Reader Service Card** 

of a 75 millisecond preemphasis curve and 10 kHz "brick wall" filter now being implemented by more than 700 radio stations.

"Together with the NRSC audio standard adopted earlier this year, adoption of the new emission limitation standard will virtually eliminate AM splatter interference, resulting in a significant technical improvement in the AM band as a whole," said NAB radio board chairman Jerry R. Lyman, president of RKO Radio. The NRSC is a joint committee sponsored by the NAB and the EIA.

#### Other Radio '87 Developments

In addition to presentation of Crystal Awards and developments in NRSC standards for AM improvement (see above), there



The new FP51 gated compressor/mixer rides gain automatically. Once you set the compression level, the FP51 adjusts automatically to changing signal levels in critical remote-to-studio feeds to maximize signal output. As a result, your broadcast is quieter, smoother, better balanced and more natural sounding.

Eliminates background noise problems and "pumping." A gated memory "remembers" the compression level during pauses. This eliminates disruptive background noise build-up and the annoying "pumping" effect common to many compressors.

In addition to better sound, the FP51's automatic operation eliminates the need for constant readjustment by the audio engineer thereby freeing him to attend to other problems.

Loaded with features you've come to expect from Shure. The FP51 features switchable mic/line inputs and outputs, headphone jacks, tone oscillator, headphone cuing and low noise, distortion and RF susceptibility. It supplies phantom power and is AC or battery operable. And it's built with Shure's legendary emphasis on ruggedness and reliability. Shure Brothers Inc., 222 Hartrey Avenue, Evanston, IL 60202-3696. (312) 866-2553. Call for G.S.A. pricing.



were numerous other significant events at Radio '87. The three-day convention, September 9 to 12, drew an estimated six thousand participants to the Anaheim Convention Center. The equipment exhibit covered more than 27,000 square feet of space.

In his opening address, NAB president Eddie Fritts spoke of radio's responsibility to the public and also noted, "to look at radio as just another enterprise or tax write-off is contrary to the very principles that have built our industry."

Fritts also urged the radio industry to rally with a unified voice on such issues as codification of the fairness doctrine, ad tax deductibility, and campaign reform.

Individuals receiving awards at this year's convention included veteran CBS broadcaster Douglas Edwards, who was presented with the 1987 Radio Award, and NAB president Fritts, who was awarded the Health and Human Services (HHS) distinguished public service award. Given by HHS assistant secretary Stephanie Lee-Miller, the award recognizes the NAB's and the broadcast industry's "outstanding contribution in serving the needs of the public" with regard to the nation's health issues.

Digital technology continued to be a popular show subject, highlighted by the debut of a professional CD player from Shure Brothers and new syndicated material on both CD and DAT.

#### Florida Broadcasters Push Hard to Ax Tax

The intensive campaign waged by the NAB, FAB (Florida Association of Broadcasters), RTNDA, advertisers, the print media, and others against the state of Florida's five percent service tax on advertising is meeting with success.

Since the July 1 introduction of the tax law, over 60 media groups have canceled meetings scheduled for the state. Action has included everything from cancellation of an NBC affiliates meeting and Arbitron's annual sales management conference, to a resolution

Circle 109 on Reader Service Card


Videotek's new combo monitor gives you more inputs, more output and more memory for less money.

> Only Videotek's TVM-620 waveform monitor/vectorscope gives you three selectable inputs for multiple viewing combinations, a roster of other winning features and the economy of a two-in-one unit.

Parade or overlay modes let you view any combination of up to three nputs simultaneously with one touch of our new membrane control panel. And ours is the only combo monitor that currently offers user-defined, one-button memory recall.

For these who need absolute 5CH phase monitoring, our new VPH-360 can be added to provide that capability inexpensively. This unit nterfaces with any vectorscope.

Engineers look to Videotek for -houghtfully-designed equipment that's built to be reliable and priced to be in your ballpark. See your videotek dealer today about the TVM-620 plus our full line-up of test equipment.



ARIABLE GAIN

PHASE

Triple Filter Parade-1 H each of Flat, Low Pass and Chroma Filters



Triple Vector Overlay-SMPTE Bars on A, B and C inputs delayed by 6° and 12° to demonstrate phase error

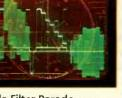


**Combination Display**-Simultaneous waveform and vector displays of a single input



243 Shoemaker Road. Pottstown, Pennsylvania 19464 (215) 327-2292 TWX 710-653-0125 FAX (215) 327-9295





by the New York State Broadcasters Association that its members avoid all business activities that will benefit the state of Florida until such time as the tax is rescinded.

That time may be close at hand as this issue goes to press. Responding to intense antitax pressure, Florida Governor Robert Martinez, author of the unpopular law, has called for a special session of the state legislature on September 21-23 to review the tax. "The tax has been disastrous to broadcasters in Florida," said William J. Brooks, president of the FAB and VP/GM of WPTV, West Palm Beach. "National advertisers have boycotted the state, and this has left stations with open inventory, so the tension in the market to sell decreases, and cost per thousand rates are



## We made the rules with the TEF<sup>®</sup> System. But we also break them.

Since 1983, TEF Systems have set the standard for acoustic analyzers. Determining areas of reflection with pinpoint accuracy while virtually ignoring ambient interference. Reducing analysis time to mere seconds. Providing a full range of bench and field instruments in easy-to-use software. And arming you with printed reports.

You'd expect a machine like that to be expensive. But we've broken tradition and made it affordable. With our leasing program, you can have the power of TEF for as low as \$199.00 a month. The kind of power that helps you land the big jobs and do them right.

So get the standard. And get a good deal. For more information, call or write.



1718 W. Mishawaka Road, Elkhart, Indiana 46517 • (219) 294-8300

depressed."

It is estimated that the law has cost the state additional tens of millions of dollars from cancelled conventions and meetings. Observers agree that some type of change in the tax is likely soon, whether it be referendum, revision, or outright repeal.

#### NATAS Scientific and Engineering Awards Announced

The recipients of this year's Emmys for outstanding achievement in engineering development were presented with their statuettes on September 16, at the tenth annual NATAS (National Academy of Television Arts and Sciences) engineering and scientific awards ceremony, held at the Sheraton Centre Hotel, in New York.

Dubner Computer Systems, Color Systems Technology, and Colorization, Inc., each won an Emmy for video colorization technology. SMPTE and the EBU (European Broadcasting Union) both received awards for their roles in developing the CCIR 601 component digital video recording standard. NASA and the Communications Research Centre of the Department of Communications of Canada were both honored for pioneering research on the application of Ku-band satellites. And the Public Broadcasting Service also was awarded an Emmy, for contributions made in the development of more efficient UHF transmitter technology.

#### **Fiber Forum Held**

Efforts to advance the use of fiber optics in broadcast television were furthered last month when Bellcore, the Bell Communications Research organization, hosted a technology requirements industry forum on the subject, in Los Angeles.

The forum, held September 16 and 17, brought together representatives of the broadcast and telecommunications industries for the purpose of discussing equipment requirements for new land-based customer-controllable multipoint digital fiber optic networks for television. Bellcore ar-

You know better than anyone how much it really takes to produce one quality video signal. And when it comes to planning your move to Component Analog Video, you understand the importance of having all the right pieces in all the right places.

Piecing it togeth

MAGNI

MAGNI knows that big needs don't always go along with big budgets, the kind that allow you to duplicate every piece of composite-standard equipment you own. That's why our 1515 Signal Generator and 500 Series Waveform Monitors and Vectorscopes are designed to do double duty. 500 Series units offer up to six inputs — two full sets of component channels, six composite channels, or any combination you need. The MAGNI 1515 gives you CAV signals in Betacam<sup>™</sup>, M-II<sup>™</sup>, Industrial M-II<sup>™</sup>, S-VHS or SMPTE formats, plus GBR signals, plus composite NTSC signals.

Isn't there room in your CAV blueprints for equipment that can do the job now, as well as tomorrow? Discover MAGNI. And save yourself a little time at the drawing board.

#### MAGNI

MAGNI SYSTEMS, INC. 9500 SW Gemini Drive Beaverton, OR 97005 USA (503) 626-84(0) (800) 237-5964 FAX (503) 626-6225 TLX 650-2769743MCI

Betacam is a trademark of Sony Corporation. M-II is a trademark of Matsushita Industrial Electric Ltd.

Circle 112 on Reader Service Card

#### **Industry News**

gues that fiber is a practical, costefficient, digital "alternative or companion" to the analog satellite systems now used for distribution of most television programming.

In attendance at the forum were representatives of ABC, CBS, Fox, and PBS to voice their concerns on technical standards, such as the need for fiber switching controls to provide specialized or regional programming. ABC is currently evaluating an AT&T fiber optic link between its Washington, DC, news bureau and New York master control facility. Howard Meiseles, manager of ABC technical quality control for broadcast operations and engineering, delivered a paper on the network's experiences with the fiber link.

Representatives from local, regional, and long-distance telephone companies were also in attendance at the forum, a primary focus of which was cross-compatibility among fiber optic equipment manufacturers.

Bellcore engineers presented and discussed several technical advisories, known as TAs, outlining proposed fiber standards and equipment requirements. The TAs are meant to assist manufacturers in developing fiber optics hardware and avoiding future incompatibility problems.

An announcement was made at the forum that extensive regional trials of broadcast video on fiber will be conducted in late 1988 or early 1989, and that they will involve broadcasters, manufacturers, and phone companies.

#### Aussies to Air on APR

American Public Radio (APR) has been named as the exclusive North American distributor of programming for the Australian Broadcasting Corporation, an agreement that will offer American listeners a wide range of Australian programming, produced expressly for them. APR serves 323 affiliate stations nationwide, and currently distributes over 210 hours of programming each week.

"We find that there is enormous interest in North America about Australia," observes Roger Grant, Australian Broadcasting Corporation GM for North America.

"There is an awareness and a curiosity about who we are, where we come from, what we think, why we are different, and where we are going," Grant says. "We are very keen for Australian artistic, dramatic, and cultural expression to be heard throughout North America. We are delighted that our old friends at APR have joined us in this agreement."

Australian programs to be broadcast on APR include an Australia Week special set for January 1988, to coincide with Australia's Bicentennial celebration. Other broadcasts will be drawn from news and current affairs programs, and cultural events.



## Announcing the Pro Series S-VHS video production system-by any standard of measurement in a class by itself.

## **Panasonic**

## The Panasonic Pro Series 400-line high-resolution video production system.

ů mu m

In this S-VHS System, dot interference has been completely

eliminated. The luminance and chrominance signals are output separately. This gives S-VHS video signals extremely clear color gradations and truly brilliant colors.

All this—without sacrificing upward compatibility with standard VHS.



## Improved Cost/Performance.

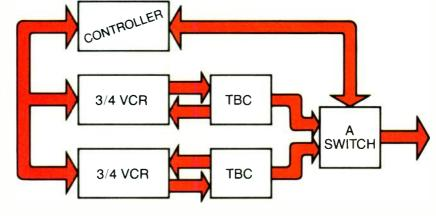
#### Equipment:

Upgrade your system even as you cut your costs: lower equipment/operating costs. Higher 400-line resolution.

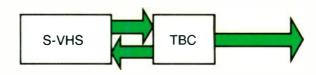
VCR FORMAT COMPARISON*				
Edit VCR	VHS	3/4	Pro Series	
List Price \$	4,400	8,000	5,900	
Max Rec Time (Min)	120	60	120	
ENG Rec Time (Min)	120	20	120	
Tape Cost \$	9	40 Studio 30 ENG	20	
Resolution In Color Mode	240+	260+	400+	
S/N (In color mode)	45dB +	46dB+	47dB+	

#### System Simplification:

Typical 3⁄4" 2-hour playback system—costly, complicated components.

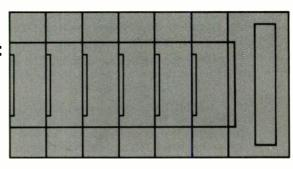


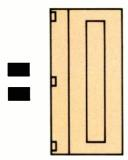
Panasonic Pro-Series S-VHS 2-hour playback system requires no controller, only 1 TBC, only 1 VCR.



Lower Tape Running Costs:

It takes six 3⁄4" 20-minute cassettes to equal the ENG recording time of one S-VHS cassette.







\*Based on Panasonic Edit Machines

Call Panasonic Industrial Company at 1-800-553-7222 for more information and the name of your nearest Panasonic Professional/Industrial Video Dealer.

## **Paintbox**<sup>™</sup>



## Moneybox

Money isn't everything, of course.

There are other reasons for buying a Quantel Paintbox. Not just because it is almost certainly the biggest earner of all the capital equipment in the post production suite. Not just because it actually saves clients money, by giving them what they want faster and more easily – with lots of options to choose from. Not even because it is so quick that you get a vast throughput of work.

Yes, there are other reasons. For example, it is transparent to the artist's style, so it produces what *you* want, always fresh and new. For broadcasters that means a new look whenever they want it. And the quality of its retouching, animation and graphics is superb. It also happens to be one of the world's greatest fixers of botched jobs. Of course, it is only incidental that these are pretty good for the bottom line, too.

The really important thing is, it's fun to use. So Quantel just keeps supplying more and more superb software for it.

We appreciate that money means little to you. It's the quality of the work the Paintbox produces which is the important thing. Your banker, on the other hand, could be fairly impressed.

#### **QUANTEL PAINTBOX**

A great little earner



Quantel Inc. 655 Washington Blvd., Stamford, CT 06901 Tel: (203) 348-4104 Fax: (203) 356-9021


Circle 116 on Reader Service Card

#### **TV Engineering & Production**



With digital processing of video signals on the increase, distortions unique to digital video have become a significant concern. Proper test procedures help to eliminate distortion.

By John Edwards



Edwards demonstrates "shallow ramp" testing on a Tektronix 1485R waveform monitor.

ew technologies bring with them new capabilities, but also new problems. In the case of digital video, distortions can occur in such areas as memory errors, aliasing, and differential nonlinearities. This

last area is the focus of this article. Differential nonlinearities can cause visible distortion, especially in scenes with subtle luminance or chrominance and gradation. You can test for differential nonlinearities with conventional methods or with a new test signal called "shallow ramp." We'll take a look at these tests and their relative advantages, but first, a quick review of differential nonlinearities and how they distort the signal is in order.

#### **TV Engineering & Production**

Nonlinearity Testing

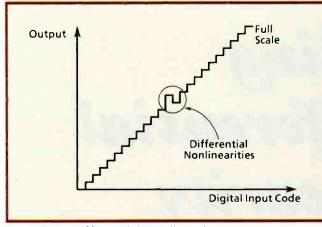


Figure 1: Differential nonlinearity.

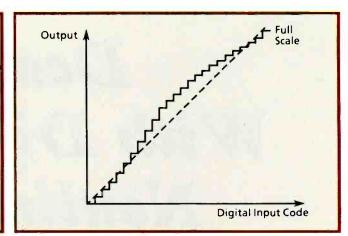
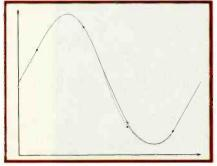


Figure 2: Absolute linearity error.

#### Differential nonlinearities defined

Although a bad data word from any digital device can cause a differential nonlinearity, ADCs and DACs are probably the most common offenders. These converters represent an analog voltage with a finite number of steps or LSBs. In theory, each LSB is equal in amplitude to all the others. But in reality they can vary, sometimes quite dramatically. Differential linearity tells you how much these LSB sizes vary and in which direction. Differential linearity is quite different from absolute (or integral) linearity. Whereas differential linearity measures individual step variation, absolute linearity measures the overall



**Figure 3:** Differential nonlinearity causes shift in third sample of subcarrier.

converter output (See Figures 1 and 2).

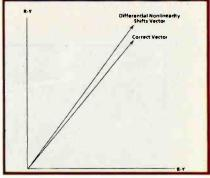
The effect of differential nonlinearity on composite systems is different from that in component systems. These differences can be summarized as follows: Differential nonlinearities in a composite system can shift subcarrier phase and gain, causing a shift in hue and saturation. Figure 3 shows an example of this. Looking at the subcarrier, you can see a nonlinearity has offset the signal level at the third sample. As a result, reconstructed subcarrier is shifted in phase and amplitude at this sample point. The error becomes more significant as subcarrier is reduced in amplitude.

The effect of this offset is the same as changing the value of the R-Y or B-Y signals that modulate the subcarrier: the resultant chrominance vector is shifted in phase and amplitude thus shifting hue and saturation (see Figure 4). You'll see later that this gives the familiar differential gain and phase errors.

Differential nonlinearities also affect component signals. But since phase in component signals isn't decoded into color information (as it is with subcarrier in composite systems), phase errors are less critical. On the other hand, gain distortion is more critical. It can directly affect color information, and the extent of the effect varies from format to format.

For component signals in GBR format, the effect of differential nonlinearity is straightforward. If, for example, the blue channel has a positive-going nonlinearity, the blue component of the signal dominates and casts a blue hue on the picture for the duration of the nonlinearity.

For component signals in Y, B-Y, R-Y or YQI format, however, the effect of differential nonlinearity depends on which channel has the error. An error in the Y channel, when decoded to GBR, affects all channels by the same



**Figure 4:** Differential nonlinearity error shifts phase and amplitude of chrominance sine wave. Result: hue and saturation error.

amount. So it simply changes color saturation in the picture without affecting hue. But a nonlinearity error in a color difference channel is spread unevenly over the channels. For example, say a red field signal is fed to a multiformat system with a positive-going nonlinearity in the R-Y channel. The signal, when decoded to GBR format, will have an increase in the value of red and decrease in green.

#### Testing

Two conventional signals for testing differential nonlinearities are the familiar modulated ramp

# ecups

Unretouched monitor shots illustrate Eclipse curved effects in two planes with perspective, picture twist, and cube builder with curved surfaces.

# curved effects plus new Page Turn and Page Scroll.

The DSC revolution continues... Eclipse dynamic 3-dimensional and curved effects with automatic cube builder, perspective, rotation and trajectory are creating a whole new world of video art. at an unbelievably affordable price. Discrete function buttons, menu driven CRT terminal and removable micro floppy stimulate creativity

and extend operational flexibility. When you see what Eclipse comes with ....

you'll be surprised at what it goes for. Call or write for details and a demo tape.

Watch for DiSE. at SMPTE Booth 1538



Digital Services Corporation, 3622 NE 4th St., Gainesville, FL 32609 904-377-8013. New York: 914-761-7928 Mid West: 217-738-2219 Minnearoutic: 417-758-2024 West Coast: 419-06-11E Digital Services Corporation, 3622 NE 4th St., Gainesville, FL 32607 904-377-8013. New York: 914-761-7928. MidWest: 317-738-3219. Minneapolis: 612-758-3036. West Coast: 619-485-1156. Texas: 214-894-6303. Southeast: 912-888-2142. Canada: 416-475-7575.

Circle 117 on Reader Service Card

#### **TV Engineering & Production**

Nonlinearity Testing

(Figure 5) and luminance ramp (Figure 6) most commonly used in composite systems. A third option is a signal called shallow ramp (Figure 7). This signal tests differential nonlinearity in both composite and component systems.

As mentioned earlier, differential nonlinearities in a composite system cause differential phase and gain errors on a subcarrier. This makes the modulated ramp ideal for checking differential nonlinearity. The procedure is




Figure 5: Modulated ramp.

simple. Just send the ramp through your system and look at the resulting differential phase and gain on a vectorscope. Looking at Figures 8 and 9, you can see a differential phase and gain display of a nonlinear DAC. In composite systems, the differential phase display is especially useful since phase errors on subcarrier translate to objectionable hue error on the picture.

(By the way, for analog sys-




Figure 6: Luminance ramp.

tems, differential phase is commonly measured by noting the phase at the beginning and end of the active line and calling the difference between these points the differential phase error. But for a digital system, you get a more meaningful measurement by checking differential phase at all points on the line. Look again at Figure 8. At the center of the line you can see a one-degree error, whereas a start-of-line to end-ofline measurement indicated essentially zero error.)

While the modulated ramp provides a good quick check of the differential linearity performance of a converter, it doesn't characterize the nonlinearities well. It won't tell you what the error looks like, or which bit has the wrong amplitude. And since it also doesn't tell you how large the error is, it doesn't indicate whether or not your converter meets the usual manufacturer spec of a half-LSB differential linearity. In contrast, a luminance ramp does a better job of characterizing nonlinearities, as long as the linearities extend for several samples.

The linear shape of the luminance ramp makes nonlinearities stand out clearly. This, and the fact that it spans the full range of video, makes the luminance ramp a good test for differential nonlinearities. To test for differential nonlinearities with a luminance ramp, simply feed the ramp through your system and display it on a waveform monitor. Nonlinearities show up as a brief distortion in the ramp. With luminance ramp, you can see which bit is causing the error and what the error looks like. However, the luminance ramp fails at displaying a nonlinearity when the nonlinearity is caused by, say, a single data



Figure 7: Shallow ramp.

word instead of several consecutive data words.

The problem is, the luminance ramp is so steep that a nonlinearity caused by a single data word distorts the ramp for only a very

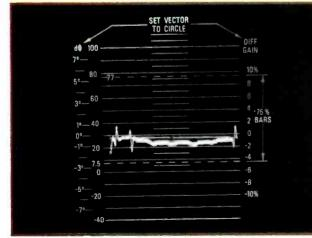


Figure 8: Differential phase.

/	SET VECTOR	DIFF	
de 100		GAIN	
7°			
80		10%	
5°			
3°—60 —			
		4 75 %	
1=40		2 BARS	
0•			
-1° 20	a		
-30 7.5 -1-			
0	Louise anno 1	6	
-50			
-20			

Figure 9: Differential gain.

#### Once-in-a-lifetime events don't happen twice!

#### **This 8-lb EFP/ENG Monitor** confirms your field productions are perfect, first time, every time!

The LVM-5863A Color/ Audio/Waveform Monitor confidence tests camera and VCR performance anywhere. Shows you the overall production quality immediately...with full color (NTSC) and sound. LVM-5863A lets you be

sure all your productions are technically and artistically correct before you leave the location. The LVM-5863A confirms white balance. sync and burst levels. Its 2H and 2V waveforms show both line and field rate signals. A switchable IRE filter makes it easy to check peak video. And for

accurate verification of setup and black balance, switch on the 4x magnifier. With all this, the LVM-5863A is easy to use



LVM-5863A

since controls are kept to a minimum.



Lightweight and small, the LVM-5863A is easy to hand carry or to mount in trucks, vans or helicopters. Requiring only 12 Vdc, it can use a readily available, selfcontained battery (Sony

NP-1 or equivalent) or external power sources such as vehicles and EFP battery belts.

#### Quickly pays for itself.

The LVM-5863A eliminates the risk of time-wasting, cost-increasing, missed or poor-quality shots

Circle 165 on Reader Service Card for demonstration Circle 166 on Reader Service Card for Information

#### (800) 645-5104 (516) 231-6900

Request an evaluation sample, our latest Test Instrument Catalog with over 100 outstanding products, the name and address of your nearest "Select" Leader Distributor, or additional information.

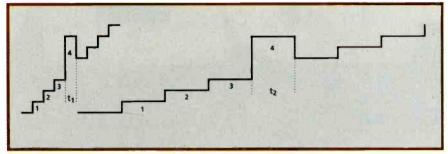


380 Oser Avenue, Hauppauge, New York 11788 **Regional Offices** 

Chicago, Dallas, Los Angeles, Boston, Atlanta In Canada call Omnitronix Ltd. (514) 337-9500

#### **TV Engineering & Production**

Nonlinearity Testing



**Figure 10:** Differential nonlinearity at fourth step distorts the step ramp for only a short duration  $(t_1)$  but distorts the shallow ramp for much longer  $(t_2)$ .

short duration. Figure 10 illustrates this. Spectral energy in the nonlinearity of the steep ramp in Figure 10 is located mostly in the higher frequencies. Since output antialiasing filters (which almost always follow DAC outputs) reject higher frequencies, they tend to hide such short nonlinearities. Of course, if the nonlinearity is extreme, some of it will get through an output filter and show up on the ramp. But clearly, the steep slope of the luminance ramp limits its ability to show short-duration nonlinearities.

Generated with 10-bit data and a high-accuracy DAC, the shallow ramp can display differential nonlinearities of both long and short duration. You can test differential nonlinearity with the shallow ramp in the same way as with a conventional luminance ramp. The only difference is that you move the shallow ramp up and down on a variable pedestal to test the full dynamic range of




Figure 11: Luminance ramp.

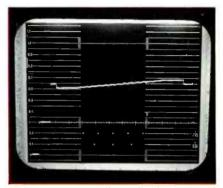


Figure 12: Nonlinearity in second LSB.



Performance and reliability throughout the studio or headend with a single, space-saving rack unit. The DPS-165's 525-line buffered memory allows synchronous or nonsynchronous switching of monochrome or direct color video feeds.

An internally generated test signal with wraparound capability permits economical testing of system performance. Two RS-170A video outputs are standard, and remote control capability is optionally available.

120 Middlefield Road, Scarborough, Ontario Canada M1S 4M6 (416) 299-6888 Telex 065-25344

- Synchronous of non-synchronous switching
   Auto diagnostic memory
- Frame hysteresis
- Two true RS-170A outputs



Digital Video Systems Division

## Now get the same service and equipment

on this coast...



#### as you do on this coast.



East Coast or West Coast. Now the same complete selection of sophisticated video equipment you've come to expect from Camera Mart/New York is yours to rent or buy from CMTV/Burbank.

The same great service, too. So now, you can have the best of both coasts.

We've been big in video since it was small.

The **Camera Mart**, Inc. <u>SALESSERVICERNTAL</u> 456 West 55th St, NY 10019 (212) 757-8977 Telex: 275619/FAX (212) 582-2498 1900 W. Burbank Blud., Burbank, CA 91506 (848) 843-65644 Circle 119 on Reader Service Card

Circle 120 on Reader Service Card

## WE PUT SOMETHING VERY SPECIAL INTO OUR NEW TV-80 ZOOM....

## **A LOT OF THOUGHT.**

NEIDER 17

We got inside the heads of professionals like you betore we designed a single component inside the new Schneider TV-80,

The result is a 17X studio zoom that's picture perfect. Cne that's easy to use. Easy to service. And one that oelivers uncompromising image quality. Truly, the ideal mate for the new generation of 2/3-inch studio/OB cameras.

Our advanced servo module with digital feedback and built-in microprocessor typifies the innovative thinking that's gone into this lens. The servos align themselves automatically whenever you power up, and the easily removable module is interchangeable with flexible cable drives for control flexibility.

The built-in pattern projector employs a unique color mixing system that insures ccrrect color temperature and illumination. Full servo zoom is under one second, and when used with its built-in 2X range extender, the servo iris automatically compensates for light loss, producing constant video level at all times.

The TV-80 is rugged and compact. All adjustment points are grouped together for easy access. An optional d agnostic digital test unit is available for quick analysis of all electronic functions via one simple connector. And plug-in electronic components make service a snap.

The new Schneider TV-80 Zoom. We put a lot of thought into it, so you'll never think twice before buying it. For more information or a demo, contact: Schneider Corporation of America, 400 Crossways Park Drive, Woodbury, NY 11797, (516) 496-8500.

Westerr U.S.A. Service: 861 Production Place, Newport Beach, CA 92663, (714) 631-7430.



#### **TV Engineering & Production**

Nonlinearity Testing




Figure 13: Luminance ramp.




Figure 14: Data word nonline-arity.

your system.

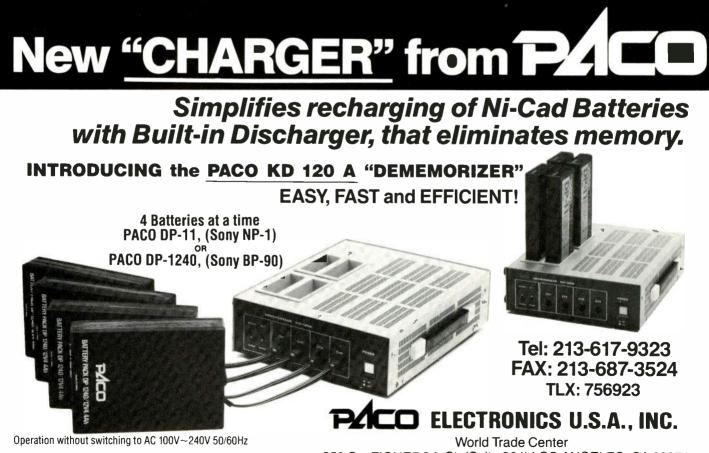
To compare the conventional ramp and shallow ramp, look at the two examples in Figures 11 and 12. In the first, you see a conventional ramp fed through a system having a differential nonlinearity in its second LSB. Comparing this with a shallow ramp fed through the same system (Figure 12), you can see the shallow ramp indicates the nonlinearity while the conventional ramp indicates your system is just fine.

In the second example, a conventional ramp is fed through a system with a serious differential nonlinearity caused by a bad data word. Again, the conventional ramp shows no error (Figure 13), while the shallow ramp indicates a nonlinearity (Figure 14). The reason the shallow ramp works so well is quite simple. Its gentle slope effectively extends the duration of the nonlinearity error (see Figure 10), placing the spectral energy of the error mostly in the lower frequencies. This allows the error to pass through the output filter unattenuated.

Differential nonlinearities are an increasing problem. Modulated ramp and luminance ramp are both useful tests for differential nonlinearities. Luminance ramp characterizes the signal nonlinearities better, making it more useful for interpreting errors. But it only displays nonlinearities that have a relatively long duration, (i.e., for several samples.) With shallow ramp, you can detect nonlinearities of both long and short duration, which makes it a more versatile differential linearity test signal. BM/E

#### About the author:

John Edwards is a member of Tektronix's Television Signal Processing Engineering Group.



350 So. FIGUEROA St. (Suite 364) LOS ANGELES, CA 90071 Circle 122 on Reader Service Card

32 BM/E OCTOBER 1987

# STILLS AT VIIII

## **MANAGEMENT AT YOUR FINGERTIPS**



LEITCH

#### Discover the marvels of Leitch Video's new STILL FILE

Capable of storing up to 10,000 stills, retrievable in a FLASH, this flexible video still store delivers powerful still management at your fingertips. Ease of operation is ensured with a compact control panel, single key functions and on-line help. Stills can be individually compressed, repositioned and bordered. Furthermore, multiple STILL FILE systems can exchange stills over a data network, and a complete tape backup and restore system allows stills and their descriptions to be archived conveniently.

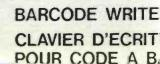
All this with Leitch high quality video specifications. For a versatile production tool that gets the picture every time – look into a STILL FILE today!



Leitch Video International Inc., 10 Dyas Rd., Don Mills, Ont., Canada M3B 1V5 – Tel: (800) 387-0233 Fax: (416) 445-0595 Telex: 06-986241 Leitch Video of America, Inc., 825K Greenbrier Circle, Chesapeake, VA 23320 – Tel: (804) 424-7920 or (800) 231-9673 Fax: (804) 424-0639

# "...so I looked competition bo

SONY, BVC-E10



#### Sany Broadcast Products Campany, 1600 Queen Anne Rd., Teaneck, NJ 07666. © 1987 Sony Corporation of America. Sony is a registered trademark and Betacart a trademark of Sony Corporation

## at what the ught: Betacart, Betacart, Betacart."

Over one hundred and fifty Betacart<sup>™</sup> systems have been delivered throughout the United States.

For names of stations in your area enjoying impeccable spot and news automation, contact your Sony Broadcast representative. Or call Sony Broadcast at 800-635-SONY.

### SONY

**Broadcast Products** 

ONTROL BOX

15

sumber of ds. operation. A fit its ting the beopheck ratel: indefinitely: is envelope nal sound: and ople.

Vare of 18

nd length of a bita in each andlog-to-disital col available. The byselst be at least twice that band is sampled at 20 1 be recorded. In





© AK© 1987 ®Akustische und Kino-Geräte GimbH. Austria Product design subject to change.

### HE HEAVYWEIGHT LIGHTWEIGHT.

Avecess

The AKG Q 15 is the perfect headset for monitor work, cue pick-ups, and two-way intercom communications. Feather-light and adjustable, comfortable enough to wear all day but snug enough not to slip, you'll hardly know it's there — and yet it's so rugged you can tie it in a knot and it snaps right back.

More important, the Q 15 doesn't buy comfort at the cost of quality. Its pre-polarized condenser mic offers fullfrequency response and its monaural earpiece — the one that rests gently on the ear instead of clamping down on it is distortion free. There are even models designed to meet

specialized needs, with additions like carbon equivalent pre-amps and squelch controls.

AKG . . . when you need a heavyweight lightweight.



77 Selleck Street Stamford, CT 06902

### **Audio Engineering & Production**



The audio editing/sweetening room at Dallas's TeleImage video production facility features an acoustic treatment by Russ Berger.

## Acoustic Analysis for Broadcast Production

he impact of MTS, an audioconscious public, and quality standards set by digital equipment has brought about some dramatic changes in the broadcast environment. In addition to equipment upgrades and new miking and mixing techniques, studio acoustics are now acknowledged as having an equally important role in determining the audio quality of stereo-and even nonstereo-TV programming. Consequently, more stations and video production studios are relying on the services of acoustical consultants in the design of new rooms and for retrofitting existing facilities.

The study of acoustic analysis is

#### **By Steven Schwartz**

Creating a balanced acoustic environment is essential for quality sound in TV and radio. Thus, the room itself is commanding center stage in many facilities' audio upgrades.

firmly grounded in the laws of physics, based on the precise measurement of soundwaves and their actions and interactions within a contained space. One of the most

far-reaching concepts in the field today is a technology called Time Delay Spectrometry (TDS), which was first described in a 1967 Audio Engineering Society Journal paper by its discoverer, the late Richard C. Hevser of the Jet Propulsion Labs in California. Simply put, TDS is a time-sensitive measuring technique that allows on-location transfer function analysis of acoustic signals in a two-port testing system. Its ability to measure time as well as frequency permits each signal to be studied independently (ranging in time from the direct sound to the reverberations) and to ignore all ambient interference.

Two companies, Bruel and

#### **Audio Engineering & Production**

#### Acoustic Analysis

Kjaer and Techron Industrial Products (a division of Crown International), are currently licensed to manufacture testing instruments utilizing TDS technology. Because of its "luggable," self-contained design, Techron's computer-based TEF (Time, Energy, Frequency) system, has become especially popular with many acoustical consultants. The instrument introduces a calibrated sweep signal into a "device- (or environment-) undertest" (DUT), which is then projected to a receiving transducer coupled to the DUT through a transmitting medium. The TEF signal can also be repeated with a slightly increased time offset for each sweep; the resulting graphs are displayed on the device's built-in CRT and can be stored on disk for future reference.

Furthermore, the system's software-driven architecture allows it to be continually updated for new applications (software is compatible with both the original TEF System 10 and the newer System 12). It also enables the device to perform a multitude of crucial. time-based calculations for acoustic measurement, including ETC (energy time curve), an energy (amplitude) vs. time display that identifies signal amplitude and the distance of reflections: EFC (energy vs. frequency display); PFC (phase-angle vs. frequency display); and a 3D or TEF display that combines three axes of information (time, energy, and frequency) consisting of 32 individual measurements, each taken at a slightly altered time in relation to the reference signal.

#### Sound designs

An industry leader currently using TEF analysis as an integral part of his work is acoustical consultant Chips Davis. Davis, who is widely known for pioneering the live-end-dead-end (LEDE) principle of acoustical design in several world-class recording studios, has similarly become a pivotal figure in the success of MTS. He has been working closely with NBC for the last two years on the network's extensive audio upgrades at its Brooklyn and Burbank facilities (see "Redesigning TV Sound: From Burbank to Brooklyn", BM/E, January 1985, p. 39), and is currently in the process of constructing a new control room for *The Tonight Show Starring Johnny Carson*. The association is likely to continue through additional upgrades at the Burbank studios anticipated in the near future.

The LEDE concept figures



Manager of studio operations Joseph Kolb (left) and Rich Jacob, audio mixer for ''The Cosby Show,'' in the Chips Davis-designed control room at NBC's Brooklyn 2 facility.

prominently in all of Davis's control room designs. This consists of a set of criteria for controlling early reflections and adding energy back into the mix position far enough back in time so they don't convolute the direct response. It is achieved via precise diffusion in the "hard" rear end and a "soft," front end with a anechoic path between the speakers and the mixing position. Davis points out that although he constructs LEDEtype rooms, the LEDE trademark is held by Don Davis at Synergetic Audio Concepts (Syn-Aud-Con) in Bedford, IN, and only certified studios can be deemed as "true" LEDE designs.

The classic LEDE room must meet a range of stringent requirements, including a symmetrical inner shell, a hard-surfaced rear wall, rear ceiling, and rear side walls temporally spaced to provide interwoven comb filter patterns, phase-coherent or timealigned speakers driven by amps of sufficient power to ensure efficient voice coil control, cone damping, and adequate headroom; consistent polarity throughout the audio chain, and the elimination of reflections off the console into the mixing position—to name but a few.

Another important element in Davis' design scheme is the effective elimination of the perception of the first reflection coming off of the hard back wall. This is accomplished by use of the Haas effect, which states that the brain masks reflections arriving within approximately 10ms to 25ms after the direct sound. In large LEDEtype rooms, Davis extends the "Haas zone" by placing reflectors at an intermediate distance between the speakers and the rear wall. Room ambiance is provided by careful control of the overall energy reflecting from the rear walls, which involves temporal spacing and "appropriate" use of diffusion.

The aim is to create an effective reference listening zone for consistent mixing and accurate quality judgements. Still, assuming that a room meets all of the LEDE requirements, what would happen when additional equipment is introduced into the environment? Davis explains: "That's the importance of keeping the front of the room soft and eliminating the early reflections so that they're not causing major frequency changes. After the wave has past you, you want to diffuse the rear area so that anything that's coming back—and back into the Haas zone-has very little effect on what you're hearing.

#### A change of perspective

About the only thing that Davis and all other acoustical consultants agree on is that acoustic treatment today represents a radical departure from the way audio was traditionally handled in the TV studio. "There used to be this attitude of: 'Absorb everything; keep the room totally dead.' But you can't do that because it sounds completely unnatural and the reflections off the equipment can really cause serious problems," says Davis. "There has to

## Today's tougher audio requirements demand a new choice



## A new duplicator with 8X speed and tougher specs.

Improved frequency response plus less distortion and crosstalk are just a few of the technical gains achieved in the new Telex Pro Series duplicator. This means that you'll make duplicates that are **truer to the master** than with any comparable tape duplicator on the market today.

Yes, here's a system with all the advantages of the famous 6120 high speed duplicator plus enhanced specifications. Features that made the 6120 popular such as compact size, unlimited expandability, track select, audio

level monitors and easy one-button operation remain distinct Telex advantages. But, by developing the 6120XLP with 8X speed, Telex gives you the advantage of improvements in many **important professional specifications** such as distortion, frequency response, speed accuracy and crosstalk. And, the new cassette transport speed allows you to duplicate directly from 15 ips open reel masters for the ultimate in quality and convenience.

The Pro Series 6120 uses a newly developed, highly effi-



New XL LIFE cassette head.

cient XL LIFE<sup>\*\*</sup> cassette head featuring ultra-hard physical characteristics for extra long life (10X normal) plus a satin smooth surface that resists excessive oxide build-up preventing the need for frequent maintenance. Its advanced engineering, precision design and painstaking manufacturing techniques contribute immensely to the Pro Series improved specs including an unmatched frequency range of 50 to 13KHz. For further technical details and the name of your nearest 6120 dealer, call or write Telex Communica-

tions, Inc , 9600 Aldrich Ave. So., Minneapolis, MN 55420.

Up to 12 months to pay with no interest! The entire Talex 6120 duplicator series is available with special NO INTEREST financing through participating Telex dealers. Yes, with only 10% down and up to 12 months to pay, you could be eligible for special NO IN-TEREST financing. Think of it! You could pay for your 6120 out of the savings or income generated.



Call Toll Free in U.S. 800-828-6107 . In Minnesota Call (612) 887-5531

#### **Audio Engineering & Production**

#### Acoustic Analysis

be a balance of diffusion and absorption. What people don't understand is that what happens in a control room is the same thing that happens to microphones on the other end. It's essentially the same principle turned around."

"The temptation has been to throw hardware at it, because that's all you really need for upgrading video," adds Russ Berger of the Dallas-based acoustic consulting firm, The Joiner-Rose Group. "Most stations have traditionally been able to apply hardware to solve any video problems in the facility, rather than take a facility solution to solve them. But audio is an aural experience, and the room has to be figured in whenever any changes are considered."

Berger sees several areas where acoustic measurement is vital to studio design. He states that in building a new facility, one must first examine the environmental noise impact on the site. Tests are taken to determine what kind of noise levels are appropriate for the internal spaces and to dictate what kind of construction is required. These measurements produce a frequency spectral representation of the ambient noise in the space and are reduced down to a single number: the NC or noise criteria. For a studio space, it's a common goal to have a measurement of NC 15 or NC 20 (perhaps as high as NC 25). In control spaces levels between NC 20 and NC 25 are acceptable.

Vibration is another important part in the environmental noise chain. Instruments such as accelerometers are placed on the ground to gauge the amount of acceleration, displacement, and velocity occurring at the site from cars. trucks. trains. or nearby industrial noise. These measurements are used to determine how the floor is to be constructed. Sometimes the situation calls for a floating floor, which can range in price from a few dollars per square foot to as much as \$60 a square foot. Thus, it's important to know what the vibration level is before initiating construction and to determine what is acceptable in the way of transmitted noise into the space.

Another essential measurement is transmission loss of walls, which is taken by generating noise in one space, measuring the ambient noise there and then measuring the sound energy that is coming through the wall on the other side. It is measured over a broad band of frequencies using ASTM (American Society for Testing and Materials) standards, which take into account the wall area and the reverberation time of the space being measured. Once again, the measurements are reduced to a single number known as the STC or Sound Transmission Class.

"Though that's a number that's very common in the industry, and most people can relate to an STC number for a degree of quality of a wall, it's somewhat inappropriate for broadcast facilities, because the STC number is really more appropriate for giving the quality of a speech transmission," says Berger. "It was originally developed to evaluate the quality of an



Techron's TEF System 12 provides time-based measurements for acoustic analysis.

office partition, meaning that it's primarily weighted in the midrange area—which is primarily speech—while in broadcast facilities you have a much broader range of frequency content."

Reverb or decay time in the room is also an important consideration, although in "acoustically small" rooms (i.e., a control room), the lack of a statistical reverberant field may make it difficult to take accurate measurements. Often the readings may be so low that you wind up measuring the filters on the analyzer rather than the reverberant field. A more crucial measurement relating to decay is the temporal distribution, or the reflection patterns in a room, which can combine with the direct source to create spectral aberrations at the microphone position in the studio or at the listening position in the control room.


Some of Berger's recent designs include video production houses such as Spectrum Studios in Portland, OR, and Limelight Studios in Miami—as well as the largest independent TV affiliate in the U.S., KRON-TV in San Francisco. He points out that virtually all of the TV and video facilities that he has worked on for the last several years have been gearing up for stereo production.

"MTS has brought on radical changes. Just the nature of stereo requires that you have a lower noise acoustical floor-which involves better design, more care in construction, and usually more dollars, too. An improved noise floor is needed in both the control room and the studio, because you're usually a little bit further away from the source in stereo miking where you're allowing a bit more ambient sound into the mix to create a sense of air and image. And you've got to be very careful of what you let in to that. In addition to the lower noise floor, the monitoring end in the acoustic environment is much more critical; symmetry in the room is extremely important or your stereo imaging is lost."

#### Music in real time

Although Berger is also a major proponent of TDS technology, he points out that a wide variety of testing gear is often required for a thorough analysis of the studio environment. Real-time analyzers, for instance, are commonly used for measuring frequency response from speakers and other devices. A new product introduction in this category is dbx's RTA-1. a PC-interfaceable, <sup>1</sup>/<sub>3</sub>-octave spectral analyzer, which is capable of using either pink noise or nontest signals for analysis of system frequency response.





### **MAGNA-TECH** THE SOUND HEARD AROUND THE WORLD

Magnetic Film Recorders and Reproducers for Television and Film Sound Post-Production

## HIGH SPEED

Telecine Magnetic Followers Video Tape-Film Interlock Electronic Looping Dubbing Systems 16 and 35mm Electronic Projectors Total Facility Engineering

#### WORLDWIDE SALES OFFICES

#### Paris

Hi-Fidelity Services 4 Rue Semard 75009 Paris, France

Sydney Magna-Techtronics (Aust.) PO Box 150 Crows Nest NSW 2064 Australia — Telex 24655

Johannesburg Magna-Tech Satty Ltd. Private Bag #5 Melville 2109 South Africa Tel: 011-726-4266

#### Rome Studio Sound System S.N.C. Via Teano 305 00171 Roma Italy Tel: 257-9458

Brussels A.R.C. Rue de Boisde Linthout 45 1200 Brussels Belgium

Hong Kong Paul Yang and Associates 901 Star House 3 Salisbury Road Kowloon, Hong Kong

Bombay Capt. P.K. Vishwanath 234/4 Rama Baug, Deodhar Road Bombay 400 019, India

Willstatt West Germany Zenon GMBH Carl-Benc Str. 6 Willstatt 7601 Tel: 07852/7025 Telex: 753537 London Branch & Appleby Stonefield Way Ruislip Middlesex HA40YL England

Kuala Lumpur Kinematronika Sdn. Bhd. 2852, Jalan Selangor/ Persekutan, Federal Hill Kuala Lumpur, Malaysia

Caracas Cine Materiales srl Apartado Postal 61.098 Caracas 106 Venezuela


#### MAGNA-TECH ELECTRONIC CO., INC. 630 Ninth Avenue, New York, N.Y. 10036

Telephone (212) 586-7240

Telex 126191

Cables "Magtech"

Circle 126 on Reader Service Card



One, two, three o'clock, four o'clock log. The Dictaphone 5600 Veritrac® logger lets you log . . . log . . . log around the clock.

It's a complete broadcast recording retrieval system that lets your radio station keep its entire broadcast day on the record. In one dependable unit you get around-the-clock verification that you're running your advertisers' spots on schedule and meeting all your FCC requirements. Should you require proof, just play back your log around the clock. And it's all there on tape.

The 5600 Veritrac logger. A classic from Dictaphone.

For more information, fill in the coupon, or call toll-free: QBME 107 1-800-342-8439 Mail to: Dictaphone Corporation, 120 Old Post Road, Rye, NY 10580-0648
Name
Company
CityStateZip DICTAPHONE® and Veritrac® are registered trade- marks of Dictaphone Corporation, Rye, N.Y. ©1987 Dictaphone Corporation



Circle 127 on Reader Service Card

#### **Audio Engineering & Production**

Acoustic Analysis

"There are many advantages to this approach," explains dbx research engineer and creator of the RTA-1, Don Boettger. "In a broadcast studio, it allows you to determine frequency response without having to shut down part of the system and run test signals through it. The RTA-1 can even operate with music by using a differential measurement from a reference signal—just about any broadband signal—and that would also be the input to the system that you want to test."

Berger, however, adds that there are substantial differences between real-time analysis and TDS: "RTA is time blind-it knows how much, at what frequency, but it doesn't know when in time it comes. It's very appropriate when you have a periodic or single-ended source; it's the only way you can measure some things. For instance, if you have something like degenerating noise in a room, or an air conditioning noise, it's very appropriate to use RTA to measure those types of signals-and, indeed, that's what we and others use. But the TEF machine shows you the temporal distribution, that is, where in time these reflections are coming from, and it will also indicate their relative energy levels."

At the same time, Davis notes that engineers can build their own TEF machine (one that only displays ray theory) by getting a one-foot square mirror and laying it down on top of the console. If you can see a speaker in the mirror when you're sitting in the mixing position, that's a major reflection. It will also work if you've got a set of small speakers on the meter bridge and big speakers back behind them. Put the mirror on the top or side surface of the little speaker, if you can see the big speaker, you're getting an early reflection from the large speakers.

#### **Reflections in radio**

Although much of the drama in acoustic analysis these days is focused on MTS production, the radio environment also requires an accurate acoustic balance. A leading specialist in the field of broadcast acoustics, Robert Hansen of Robert Hansen and Associates in New York, has more than 20 years experience designing facilities for such clients as the ABC Radio Network, RKO General, Westinghouse, and, NBC (in their Rockefeller Center studios).

Hansen acknowledges that economics plays a bigger role in radio assignments than in TV, and thus feels that the station (or network) needs to be more involved. "The first thing that I look for is good communication with my client," he explains. "We don't even get into quantification, first comes qualification-what are the acoustical design goals. I don't want to give them a Mercedes Benz, when really they can live with a nice Buick or something like that-but certainly not a cheap Volkswagen. We look for quality, but one that will fit the client and his format. If he plans on changing his format, we try to become aware of that, too. If he goes from a talk show to a rock show, then what was designed for the first format may not work for the second. If he goes from a rock show to a talk show, he's usually in good shape."

Acoustic separation is a high priority in radio studio design, especially at stations with rock formats where there are often two studios back-to-back and sound levels reaching 100 dB. Hansen often finds himself measuring the acoustic separation by generating random noise (generally low frequencies about 25 Hz) in the onair studio, averaging out the sound pressure levels for the onethird octave band, and then going into the production room next door and repeating the process. The difference between the two provides him with the level of noise reduction. "We don't use STCs," he adds. "If you can manage to satisfy the requirements for the low frequencies, you'll be able to do it at 1000 and 4000 Hz. You can be up at 80 dB at 4000 Hz. which basically means you won't hear a thing.'

He then examines the HVAC (heating, ventilation, and air con-

ditioning) system to make sure that it not delivering any noise into the studio. After that comes frequency response and speaker placement. He points out, however, that frequency response is much more of a concern in the production suite than in the on-air studio, and notes that the correct amount of absorption is critical to obtaining good results. Hansen also believes that speakers should be at ear level and placed on pedestals wherever possible.

#### Hearing and believing

It should be obvious by now that there are some rather sophisticated scientific principles at work here—as well as a high level of expertise and experience. Simply stated, there are no acoustic panaceas that will work in every room. It is also worth noting that correcting mistakes in acoustic design can be more costly than the original work—a situation that arises all too frequently according to Russ Berger. Consequently, unless you're extremely well versed in the laws of acoustics, it is advisable to use a qualified acoustical consultant. A good place to start is with the National Council of Acoustical Consultants, a nonprofit organization located in Springfield, New Jersey.

Before selecting a consultant, a station or studio manager should determine the technical and financial needs of his or her facility. For instance, what is the technical quality of the hardware you intend to use in the room? Does it really pay to build a state-of-theart studio from scratch or can you modify an existing structure to meet your requirements? Will the market support the level of quality you desire? What kind of return can you expect from the investment?

The answers to these questions will provide you with some direction in acoustically treating your facility. Whatever your ultimate goals may be, bear in mind that acoustic awareness is an essential component of quality audio in broadcasting today. Or, to put it bluntly, what you can't hear *can* hurt you. BM/E

### BROADCAST THE NEWS WITHOUT THE NOISE.

#### The new SM84 Lavalier Mic.



The microphone's tailored frequency response provides professional sound that's unusual in chest-mount applications. The 730 Hz filter compensates for chest resonance, while the high-frequency boost provides flatter, more natural response. The 12dB/octave low-end rolloff (below 100Hz) reduces room noise

and other low-frequency signals. In addition, excellent shielding yields low RF interference and hum pickup. Easy to use.

The mic runs on phantom power or a standard 9-volt battery. The unique side-exit cable minimizes "cable hiding" problems. And universal mour ting clips are included to handle virtually all attachment requirements.

Plus, it's built with Shure's legendary emphasis on ruggedness, reliability and performance.

Shure Brothers Inc., 222 Hartrey Ave., Evanston IL 60202-3696 (312) 866-2553.



When hackground noise isn't a factor, consider the SM83 Omnidirectional Lavalier Microphone.

> Note: mics shown actual size.

Circle 128 on Reader Service Card

THE SOUND OF THE PROFESSIONALS<sup>®</sup>...WORLDWIDE

SHUR

## BY EXPANDING WE'VE NARROWED

Whether you're choosing a monitor for its technological advantage, unique features or low price, you can own the monitor of choice: an Ikegami.

Now Ikegami has expanded its monitor line to include a state-of-the-art Auto Setup

Color Monitor. Ikegami monitors are available in 3-Series Monochrome, 5-Series Low Cost Monochrome, 9-Series Color (In-line Gun), 10-

ASP-15 Auto Setup Probe

Series Color (Delta Gun), 15-Series Color (Auto Setup) and 16-Series Color (Low Cost Professional) Models. What distinguishes Ikegami monitors from others is a commitment to research and development, and continued market analysis to meet the broadcasters' needs. The results speak for themselves. Today, Ikegami is proud of its reputation not only for the finest cameras, but the finest monitors. It's a reputation that we strive to maintain.

Consider the latest advancement in monitor technology: Auto Setup. Originally pioneered for Ikegami cameras and now available in the Ikegami 15-Series Broadcast Color Monitors.

With an optional Auto Setup Probe, the 15-Series is menu driven with data shown

on the CRT. An optional Remocon Box provides for remote control operation. The CRT features a Fine Dot Pitch Shadow Mask for superior resolution, an In-line Self Converging Electron Gun, Controlled Phosphors and a Black Matrix. The 15-Series is available in 14" and 20" and uses a Digital Control System (DCS) to simplify monitor set up. When using the Auto Setup Probe, the following functions can be automatically set, at a reference level, and stored in less than 50 seconds: contrast, brightness, chrome, hue, RGB background and GB gain. Auto Setup is another Ikegami breakthrough.

The Ikegami 16-Series Low Cost Monitors feature an In-line Self Converging Electron Gun, a Black Matrix CRT, a Comb Filter/Trap, and front panel selectable A/B video and RGB video outputs.



TM 20-15RH Auto Setup Monitor with Probe.

Specifically designed for a wide range of production and broadcast applications, the 16-Series is available in 14" and 20" at surprisingly low costs, making the series extremely competitive. The introduction of the 15-Series and 16-Series monitor comes as the 9-Series and





## OUR MONITOR LINE YOUR CHOICE.

.0-Series continue to enjoy enormous popularity.

The 9-Series Broadcast Color Monitors incorporate In-line Gun technology, High Resolution Shadow Mask CRTs and American Standard Matched Phosphors. In a word, the 9-Series provides superb resolution (700 TV Lines), excellent stability, easy maintenance and low power consumption. Standard features include pulse cross; keyed back porch clamp video amplifier; preset contrast, hue, chroma, and brightness controls; on-demand degaussing; aperture correction; remote control capability and more. A 14", 20" and a 10" portable model is available.

The 10-Series Broadcast Color Monitors feature a high resolution (800 TV Lines) Delta Gun CRT, specifically developed for image quality, with nine-sector convergence controls and Feedback System (BFS) that detects and greatly reduces brightness changes due to current deviation in CRT emission. Available in 14" and 20" models, the 10-Series is remarkable for its picture quality. And this quality is equally evident in our 3H-Series Monochrome Monitors.

The 3H-Series of Professional Monochrome Monitors provides the high performance necessary for technical evaluations. 9-inch configurations are available as: bare chassis, cabinet with handle; and for 19inch rack mounting in an 8<sup>3</sup>/<sub>4</sub>-inch height for



single, single with WFM, single with Vectorscope space, and dual unit uses. 14inch configurations are for cabinet use or for

19-inch rack mounting in a 10<sup>1</sup>/<sub>2</sub>-inch height.

Our monochrome monitor, the PM 9-5, is a low cost product that combines high reliability and superior picture quality. Features include: dual video inputs, pulse cross, keyed back porch clamp amplifier, and tally light. It's available for various rack-mount configurations.

Ikegami monitors fullfill your most demanding expectations, while narrowing your choice for the very best. For further information, call your Regional Ikegami Office for the dealer near you.




Ikegami Electronics (USA), Inc. 37 Brook Avenue, Maywood, NJ 07607 East Coast: (201) 368-9171 West Coast: (213) 534-0050 Southeast: (813) 884-2046 Southwest: (214) 869-2363 Midwest: (312) 834-9774 Hawaii: (808) 946-5955 Circle 129 on Reader Service Card




Our World Of Audio DAs Is Growing...

## **Now TWO Stereo Audio DAs Available From Datatek!**







#### **D-525 DUAL CHANNEL/STEREO** AUDIO DA

ADA

- Two isolated channels for use in stereo or dual distribution amplifier applications
- Used for one stereo input and 6 balanced stereo outputs, one monaural input with 12 outputs, or 2 monaural inputs with 6 balanced outputs each

brochure and

call or write:

0.05% max. distortion at +27 dBm

#### D-531 STEREO AUDIO DA WITH REMOTE GAIN

- Local and/or remote control of gain and balance, with accurate tracking over the gain range
- Six balanced stereo outputs with 0.05% max. distortion at +27 dBm
- Two balanced mono sum (L + R) outputs at up to +28BV available simultaneously with stereo outputs



1121 Bristol Road, Mountainside, N.J. 07092 • 1-800-882-9100 • 2C1-654-8100 • TELEX 833-541 Circle 130 on Reader Service Card

808

## AM Stereo Equipment Performance Measurements And Procedures

By Thomas Wright, Chris Wilk, and John Bisset

In the world of radio today, AM stereo remains one of the most popular topics. Checking system performance, above and beyond FCC requirements, is critical to a successful transmit plant.

A sk most engineers about audio equipment performance measurements or proofs and they'll tell you they are no longer necessary. For FM and monaural AM stations, it may be true that the FCC rules no longer require the extensive testing of a few years ago, however the rules still exist with respect to AM stereophonic stations. Section

73.40, AM Transmission System Performance Requirements, details the measurements required by the FCC of every AM station operating in stereo.

Although these proofs are not federally required of FM and monaural AM stations, station management would be advised to encourage routine measurement of these parameters by their engineering staff. This is particularly true for the struggling AM station. The last thing you want is to sound bad, while trying to survive the competition with the other stations in your market. Furthermore, it doesn't do any good to implement things like AM stereo or the NRSC equalization and bandwidth standards if the station transmits a noisy and distorted

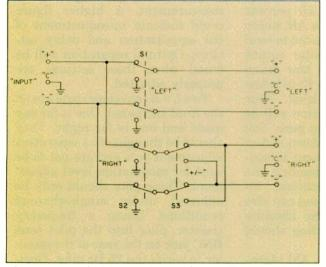


Figure 1: Switchbox schematic: oscillator switching unit.

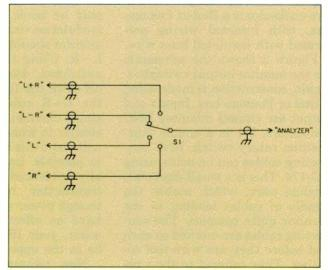


Figure 2: Monitor output select switch.

#### **Audio Engineering & Production**

AM Stereo T & M

#### signal.

A yearly proof of an AM transmitter is much like the yearly physical for humans. A battery of tests are conducted that will determine whether the station is operating properly. For AM stereo stations, many of these tests involve procedures that are new for the engineer-especially if the AM is not co-owned with an FM. There are guidelines for the station engineer, logical step-by-step procedures for conducting these tests. The procedure detailed here has been developed after years of practical field experience by Delta Electronics as we've installed Motorola C-QUAM AM stereo systems.

#### Switchbox construction

The tests described may be facilitated through the construction of two switchboxes. The first, the oscillator switchbox, takes a monaural signal and provides separate left and right outputs. It facilitates left only and right only measurements, in addition to providing a means of reversing the phase to the right input for L-R signal injection. The second switchbox connects your 'scope or audio analyzer to the AM stereo modulation monitor. This box eliminates BNC cable changing.

Figure 1 shows the schematic for the audio oscillator switchbox. S-1, S-2, and S-3 are simple double-pole, double-throw toggle switches. The input and output appear on barrier strips. The entire enclosure is a Bud or Pomona box, with internal wiring performed with insulated buss wire.

Figure 2 shows the schematic for the monitor output switchbox. Again, construction is made using a Bud or Pomona box. Inputs and output are chassis mounted BNC connectors. S-1 is a simple fourposition rotary switch. BNC connecting cables can be made using RG-174. This is a small diameter, flexible coax, which makes the bundle of cables leading to the monitor quite compact. The connecting cables are marked on each end before they are wire-tied together. They connect to their respective L, R, L-R, and L+R ports on the AM stereo modulation monitor. The audio analyzer is attached to the wiper of the selector switch, also via BNC jack.

With switchboxes in hand, the proof commences. Since the outcome of these measurements depends so much on the "health" of the transmitter, now is a good time to install new transmitter tubes. While inside, a cleaning of the rig may also be in order. Clean cotton rags and 97 percent alcohol can be used to remove the grime and residue that have found their way inside. Whenever working inside a transmitter, remember to contact all high-voltage points with a grounding stick, and ensure that the transmitter power supply circuit breakers are off. Disabling the remote control to the "local" or "maintenance" position is also advised.

A full mono proof of just the transmitter may now be conducted. This test should be performed using the transmitter's internal oscillator and feeding the audio signal directly into the transmitter. In this manner, any potential problems within the transmitter itself may be isolated. Although a complete mono proof may be overkill, a cursory check of hum and noise levels, frequency response, distortion, IPM, and carrier regulation will provide you with a firm foundation.

#### **IPM** checking

While operating the transmitter in this mode, a check of IPM may be made. With 50 percent modulation (mono), the AM stereo monitor should be selected to read L-R. Using the monitor output switchbox, determine how many dB down the IPM (L-R) is below the L+R reference level. Your single channel separation will be similar to what is read here. You will want this figure down as low as possible. Improvement is usually evidenced by trimming the transmitter neutralization, although power supply sag can also have an effect. At the absolute worst, your IPM reading should be in the upper 20s.

Now, reconnect the AM stereo exciter. Drive the exciter with 50

percent L + R (exciter L + R meter reads 50 percent) and check that the monitor shows a 50 percent L + R modulation reading. At this point, the front panel "balance" pot should be adjusted for a null on the exciter's L-R meter. Measure the IPM (L-R) level in dB using the analyzer and monitor output switch box referencing to the L+R level. The value should be approximately where it was during the "mono" test. If this figure changes significantly, a problem with the exciter is suspect. Should the IPM figure increase, try turning the stereo on/off switch off, and see if the IPM figure improves. If it does, the exciter must be adjusted.

The next step is to check for proper audio phasing to the transmitter. Set the switch box for a left only 1 kHz signal reading 50 percent modulation on the exciter meter. Set the modulation monitor to read right only to verify there is no signal on the right channel. This verifies that your phasing is all right. Should the phasing not be correct, the left and right monitor outputs should be observed with a scope in the x-y mode. Improperly phased audio will show a characteristic banana shaped display.

Proper exciter setup may now be verified by measuring the relative dB level of right channel referenced to left channel using the monitor output switch box and analyzer. The value read should be very close to the original IPM measurement. A higher figure could indicate misadjustment of the equalization and delay settings. Optimal separation will be found when these settings are properly adjusted.

Two L + R (envelope) pots are on the front sub panel. One is for day mode and one is for night. They should be thought of as separation adjustment pots and are not to be used for modulation level adjustment. These pots should only be adjusted under single-channel conditions. Using a frequency counter, plug into the pilot tone BNC jack on the rear of the monitor to verify the 25 Hz pilot. Deviation must be  $\pm 0.05$  Hz. Pilot

#### ATTENTION USERS OF TEST & MEASUREMENT EQUIPMENT

### Please take a moment to fill out the form below so we can plan even better coverage of T & M in the future.

1. Please indicate your status on the following types of test and measurement equipment. Use the boxes to indicate which equipment type you now own or plan to buy:

a. VIDEO TEST EQUIPMENT Automatic video test system Studio NTSC monitors Studio RGB monitors Portable monitors TV test signal generators CAV-capable equipment Waveform monitors	Have now/ on order	within 6 mos.	within	
Automatic video test system Studio NTSC monitors Studio RGB monitors Portable monitors TV test signal generators CAV-capable equipment			12 mos.	
Vectorscopes				
b. AUDIO TEST EQUIPMENT Spectrum analyzer Automatic audio test system Stereo image meter Stereo phase meters				
c. GENERAL /RF Portable oscilloscopes RF sweep generators TV demodulators				
Have you considered replacing existinunits?	ng waveform	monitors	and vectorsco	opes with combination
<ul> <li>RGB signals?</li> <li>Will self-diagnostics come to replace and the self-diagnostot and the self-diagnostics come to replace and the self-diagn</li></ul>		procedure		
programming%				tic
programming%	ent in 1988?	\$51,000-\$1		
programming% What is your budget for T & M equipm Under \$25,000 \$26,000-\$50 a. About yourself: Do you work at a: TV station	ent in 1988?	\$51,000-\$1 company	00,000	
programming%         What is your budget for T & M equipm         Under \$25,000       \$26,000-\$50         a. About yourself: Do you work at a:         TV station       Radio station         TV network       Radio network         b. Are you a:       Chief engineer       Engin	ent in 1988? 0,000	\$51,000-\$1 company iction facility	00,000	Over \$100,000 (specify)
programming%         What is your budget for T & M equipm         Under \$25,000       \$26,000-\$50         a. About yourself: Do you work at a:         TV station       Radio station         TV network       Radio network         b. Are you a:       Chief engineer       Engin         Production manager       Operation	ent in 1988? ,000	\$51,000-\$1 company action facility	00,000 🗍 Other General man: Other (specify	Over \$100,000 (specify)
programming%         What is your budget for T & M equipm         Under \$25,000       \$26,000-\$50         a. About yourself: Do you work at a:         TV station       Radio station         TV network       Radio network         b. Are you a:       Engin         Production manager       Operation         Do you:       use the equipment         make buying decisions	ent in 1988? ,000  Production Post-produ eer tions manage make buying	\$51,000-\$1 company action facility er	00,000 Other General mana Other (specify s speci	Over \$100,000 (specify) ager /) fy equipment
programming%         What is your budget for T & M equipm         Under \$25,000       \$26,000-\$50         a. About yourself: Do you work at a:         TV station       Radio station         TV network       Radio network         b. Are you a:       Engin         Production manager       Operation         . Do you:       use the equipment         make buying decisions       AME	ent in 1988? 0,000  Production Post-produ eer ations manage make buying	\$51,000-\$1 company action facility er	00,000 Other General man: Other (specify s speci	Over \$100,000 (specify) ager /) fy equipment
<ul> <li>programming%</li> <li>What is your budget for T &amp; M equipm <ul> <li>Under \$25,000</li> <li>\$26,000-\$50</li> </ul> </li> <li>a. About yourself: Do you work at a: <ul> <li>TV station</li> <li>Radio station</li> <li>TV network</li> <li>Radio network</li> </ul> </li> <li>b. Are you a: <ul> <li>Chief engineer</li> <li>Engin</li> <li>Production manager</li> <li>Operation</li> </ul> </li> <li>Do you: <ul> <li>use the equipment</li> <li>make buying decisions</li> </ul> </li> </ul>	ent in 1988? ,000  Production Post-produ eer tions manage make buying	\$51,000-\$1 company action facility er	00,000 Other General man: Other (specify sspecify	Over \$100,000 (specify) ager /) fy equipment



## **TEST & MEASUREMENT**

## **EQUIPMENT SURVEY**

MAIL BEFORE NOV. 16, 1987

Fold here and staple bottom.

**BUSINESS REPLY MAIL** 

FIRST CLASS PERMIT NO. 6377 NEW YORK, N.Y.



BROADCAST MANAGEMENT ENGINEERING 295 Madison Avenue New York, New York 10164-0008

hallhanddhladalladadhalladadhad



level may be checked using the front panel carrier/pilot meter. With the meter switch in the pilot position, the meter should read in the black band. As a secondary check of pilot level, remove all external modulation and verify that the monitor L-R meter reads just below -26dB. The sync output jack on the exciter will allow measurement of the operating frequency.

#### **Test verification**

Having made all these tests, you have verified that the exciter is adjusted properly, and the actual stereo proof measurements may begin. The stereo proof should be conducted with the pilot switched out.

Although the FCC requirements are for left only and right only for 75 percent, 50 percent and, 25 percent modulation, blanks are provided for L + R and L - R measurements as well. Measured distortion figures are tabulated above the diagonal line in each of these blocks; separation figures are recorded below the line. Distortion figures in excess of 3 percent are not acceptable for stereo. Higher figures may point to the modulator tubes, or misadjusted processing.

The single-channel separation figures will be limited by the IPM of the transmitter. To measure separation such as left 50 percent, drive the left only input (using the switch box) with a level to produce 50 percent modulation. Using the monitor switchbox, read the signal level in dB on your analyzer. This value can also be read off the monitor selecting the right channel and depressing the range buttons to obtain a reading. Note, however, that the monitor employs quasi-peak detectors, which will show typically worse separation numbers than external RMS detectors.

Since this figure is limited by IPM, figures of from the mid 20s to low 30s will not be uncommon. Under ideal circumstances, 40 dB may be measured.

The same procedure is then followed for the right channel. When measuring the separation at 75 percent modulation, the results will deteriorate somewhat. This is due to the fact that at this higher level of single-channel modulation, you are reaching a higher angle. The feedback circuits of C-Quam decoders, including the modulation monitor, are not as accurate under high angles.

After measuring the distortion and separation on your transmitter, frequency response may be checked. Again, the switch box is helpful in efficiently obtaining these figures. Depending on the transmitter, the response may deviate  $\pm 2$  dB. These measurements are conducted using 1 kHz as the reference.

Crosstalk is measured by feeding 95 percent modulated L+Rsignal at all the frequencies listed. As this is done, the L-Rmeter on the AM stereo monitor is selected, and using the range switch, a reading is obtained. Crosstalk figures are generally in the mid to high 20s. L-Rcrosstalk is measured the same way, feeding 95 percent modulated L-R signal at the frequencies listed. This figure is always better than the L+R crosstalk, typically running from the high 30s to low 40s. The earlier measured IPM value and pilot and carrier frequency value can be transferred onto the proof form.

Carrier regulation (carrier shift) is measured by feeding 400 Hz at 95 percent L+R into the transmitter. Prior to injecting this tone, the carrier meter should be adjusted to zero (center scale) with no modulation. The percentage of carrier shift is then read from this meter when the tone is applied. The FCC rules require that the carrier shift be maintained within 5 percent.

Additional information may be obtained from the FCC rules, section 73.40. Through properly maintained AM stereo transmission equipment, quality on a par with that of FM may be maintained. BM/E

#### About the authors:

Wright, Wilk, and Bisset are employees of Delta Electronics, Inc., Alexandria, VA.

### NEW CONCEPT FULL AUTOMATIC SANX BULK TAPE ERASERS



Circle 118 on Reader Service Card

# **Canon BroadCast**Designed to meet all your



PV40x13.5BIE for 30mm and 25mm cameras. The Olympian—proven at the 1984 Olympic Games, its 40X reach is perfect for sports and all outdoor broadcast operations. Focal length: 13.5-540mm (27-1080mm w/built-in

extender) Max. Relative Aperture\*: 1:1.7 through 270mm '25mm format 1:2.8 at 540mm



P18x15BIE for 30mm and 25mm cameras. The Widest—a very wide 60° angle of view plus incredible edge-to-edge sharpness, fidelity and sensitivity. Supplied with 1.5X and 2X built-in extenders plus pattern projector. Focal length: 15-270mm (30-540mm w/2X extender) Max. Relative Aperture: 1:2.1 through 218mm \*25mm format 1:2.7 at 270mm



PV14x12.5BIE High Resolution Lens for 30mm and 25mm cameras.

A Unique Design— featuring extensive use of Fluorite lens elements, this lightweight, compact 14X studio lens provides high sensitivity and critical sharpness at all focal lengths.

Focal length: 12.5-175mm (1.5X and 2X extenders built-in): Max. Relative Aperture\*: 1:1.6 at all focal lengths



J15x8.5BIE for 2/3" cameras. 2/3" Economy—full utility for all studio situations, combining a 15X zoom ratio with an M.O.D. of under two feet, a 54° angle of view and high sensitivity throughout the range. Focal length: 8.5-128mm (17-256mm w/built-in extender)

Max. Relative Aperture: 1:1.6 at all focal lengths



J18x9BIE for 2/3" cameras. Greater Reach, Lighter Weight—nothing matches the 18X zoom power of this lens—and it weighs less than 4 lbs.! It increases the flexibility of any portable camera. Focal length: 9-162mm (18-324mm w/2X extender) Max. Relative Aperture: 1:1.7 through 116mm 1:2.4 at 162mm



J14x8 BIE High Resolution Lens for 2/3" cameras Super wide (60°) and super sharp from corner-tocorner. This compact lens also provides a 14X zoom ratio and built-in 2X extender. Focal length: 8-112mm (16-224mm w/built-in extender) Max. Relative Aperture: 1:1.7 through 91mm 1:2.2 at 112mm

See Us At SMPTE Booth #1116

## Television Lenses. needs. Now and in the future.



J45x9.5 BIE for 2/3" cameras. Incredible 45X reach with your 2/3" cameras! Perfect for sports and all outdoor E.F.P. applications.

Focal length: 9.5-430mm (19-860mm w/built-in extender) Max. Relative Aperture: 1:1.7 through 201mm 1:3.0 at 430mm



J25x11.5BIE for 2/3" cameras. Greater Feach—a 25X zoom lens cesigned specifically for 2/3" cameras. The power and scope of 1" systems, the economy and efficiency of your 2/3" cameras. Focal length: 11.5-288mm (23-576mm w/2X extender) Max. Relative Aperture: 11.6 through :220mm 1:2.1 at 288mm



J20x8.5BIE for 2/3" cameras. Two Assignments—use a 13X zoom for ENG, use the J20x8.5BIE for studio or outdoor broadcast assignments—with the same 2/3" camera!

Focal length: 8.5-170mm (17-340mm w/2X extender) Max. Relative Aperture: 1:1.6 through 130mm 1:2.1 at 170mm



J13x3BIE for 2/3" cameras. The Portable Standard—used by cameramen around the world under all conditions, the J13x9BIE is a proven performer with superior sharpness and sensitivity. Focal length: 9-118mm (18-236mm w/2X extender) Max. Relative Aperture: 1:1.6 through 99mm 1:1.9 at 118mm

153

J15x9.5 for 2/3" cameras.

Quality plus Economy—you can't buy more lens for less money. Lightweight and sensitive, it meets the needs of both cameramen and accountants yet lives up to its Canon name. Focal length: 9.5-143mm

Max. Relative Aperture: 1:1.8 through 112mm 1:2.3 at 143mm



J8x6 B Ultra Wide-Angle Lens for 2/3" cameras.

The widest of the ultra-wide zooms at 72.5° this incredible 8X lens also has a M.O.D. on only 11"—it's great for interviews! Focal length: 6-48mm

Max. Relative Aperture: 1:1.7 through 33mm 1:1.9 at 48mm



Canon USA, Inc., Head Office: One Jericho Plaza, Jericho, NY 11753 (516) 933-6300 Dallas Office: 3200 Regent Blvd., Irving, TX 75063 (214) 830-9600. Chicago Office: 100 Park Blvd., Itasca, IL 60143 (312) 250-6200 West Coast Office: 123 Paularino Avenue East, Costa Mesa, CA 92626 (714) 979-6000 Canon Canada, Inc., 6390 Dixie Road, Mississauga, Ontario L5T1P7, Canada (416) 678-2730

## AM stereo and C-QUAM: Superior performance is the Delta difference

ike more than 40 dB of channel separation for a purer, cleaner sound your listeners can hear. But we didn't stop there. We engineered our improved C-QUAM<sup>®</sup> system for all around excellence:

#### The Delta Difference is applied technology:

- More than 45 dB\* channel separation for a purer stereo sound, guaranteed 43 dB\* at 1 kHz and 40 dB\* at 5 kHz.
- Transformer-less, active balanced input/output circuits for excellent frequency response, distortion, and modulation peak control characteristics.
- Dual high level RF adjustable and dual logic level (TTL) circuits and dual L + R audio circuits for faster installation and versatility in transmitter interfacing.
- Day/night and stereo/mono capability remotely controllable.
- Dual transmitter interlock protection circuits.

#### C-QUAM is a registered trademark of Motorola, Inc. Manufactured under license from Motorola, Inc.

\* 50% single channel, closed loop exciter monitor

### The Delta Difference is longer life:

- Chassis mounted heat sinks at critical points.
- Improved high-efficiency power transformer for cooler operation.
- Multi-board construction for simplified maintenance and trouble-shooting.
- Zero insertion force card edge connectors assure longer contact life.

### The Delta Difference is economy:


• Day/night or main/ auxiliary audio equalization is a no-cost option.

#### The Delta Difference is experience and commitment to your industry:

- More than 23 years serving the broadcast industry.
- More than 60 operating installations of Delta C-QUAM AM stereo systems in the U.S., Canada, Australia and Africa. (And the number continues to grow.)

• A highly experienced installation team ready to serve your needs.

When you're ready to bring AM stereo to your listeners, check on the Delta Difference.



For complete information on ASE-1 AM Stereo Exciters and ASM-1 AM Stereo Modulation Monitors, contact Delta at (703) 354-3350.

Delta Electronics, Inc. 5730 General Washington Drive P.O. Box 11268 Alexandria, Virginia 22312 (703) 354-3350 Telex: 90-1963



### **Transmission/Distribution Engineering**

## TESTING THE EARTH STATION

For broadcasters, satellite earth stations have become indispensable. Keeping them up to spec is essential, and the amount of work involved depends on how they're used.


#### By Brian McKernan

s there any television station in the United States that doesn't have a satellite earth station? The answer, according to a recent NAB survey, is probably not. Furthermore, the survey found that the average television station owns a total of 3.73 satellite antennas, and that doesn't even include dishes carried aboard SNVs. Receiving program and other material via satellite has long since become widespread in the television—and radio—industry, and today an increasing number of stations are getting into video uplinking as well, using both nonmobile antennas and SNVs.

Earth stations are a vital part of the modern broadcast plant, an environment in which test and measurement serves as the first defense against failure for all equipment. But despite the sophistication of the technology involved in satellite communications, operating an earth station can be a fairly simple thing from a test and measurement point of view, especially if it's a receiveonly installation. After all, even the consumer today can operate an effective TVRO with little technical knowledge.

#### Typical testing

"We really don't do much testing of our downlink, most of that



Satellite antennas sprouting up outside television stations have become a familiar sight. Stately WAGA-TV, in Atlanta, owns four dishes, including the Scientific-Atlanta seven-meter C-band antenna seen here.

#### Transmission/Distribution Engineering

#### Earth Station Testing

equipment today either works right or not at all," explains Lothar Merker, broadcast engineer at KOB-TV, in Albuquerque, NM. An NBC affiliate, KOB is outfitted with 11 satellite antennas for reception of wire services, Kavouras weather data, syndicated programming, and their network feed. "There's really very little to go wrong with receiveonly earth stations, and as long as the picture and sound are okay, you're fine. Also, the relatively few adjustments there are on satellite receivers eliminates a problem common to many other station areas: tweaking by different operators." Merker explains that a signal-to-noise check of the blanking with a waveform monitor prior to each feed is usually all the testing that's needed.

Terry Jones, technician at WAGA-TV, in Atlanta, agrees with Merker, and explains that his station—a CBS affiliate—tests its two seven-meter C-band network dishes with a monthly testing procedure similar to what was formerly used with land lines. "It's a straightforward procedure, and it keeps the network satisfied and maintains our own confidence in our equipment. No extra testing is really needed. CBS sends us the forms to fill out, we run the tests, and mail the forms back to them."

These basic tests are done using the CBS feed's always-present vertical interval test signals, which include a line bar to test for insertion gain, or length of time needed for a signal to go from zero IRE to 100 percent video. The signal also carries a 2T pulse for checking short-time distortion, and a modulated 12.5 T pulse for measuring chrominance and luminance gain inequality and delay inequality. Video noise level is also checked by running the network's video output through highand low-pass filters and a CCIR weighting filter, and by examining blanking level. A waveform monitor is used in these tests.

Audio level and signal-to-noise is also checked monthly. The level is tested using tones sent down by the network weekdays between noon and 12:30 PM (EST). A McCurdy SA 14023 extendedrange audio level meter is used to see that the signal is at the prescribed +4 dB. The noise level check is done, of course, when no audio is present.

One additional audio test—not required by the network, but more important to stations every year—is a check of stereo phase,



M/A-Com satellite receivers mounted adjacent to waveform monitors in the transmitter control area at KOB-TV, in Albuquerque, NM.

performed using the tones and a Ram PS 1000 phase scope. Perhaps the easiest measurement of the downlinked CBS signal, Jones points out, is provided by the station's Scientific-Atlanta receivers dedicated to that feed; the receivers provide an instant carrier-tonoise reading at the touch of a button.

#### A look ahead

The test and measurement involved in network-to-affiliate satellite communication can be relatively simple on the receive end, but perhaps the future of this form of program delivery will be simpler still. An indication of what tomorrow may hold is thought by many to be seen today in the satellite distribution system devised by NBC and Harris Corporation's Satellite Communications Division.


In this TI-free Ku-band system, affiliate TVROs have been de-

signed with a one-watt digital status channel uplink capability to relay information back to NBC Skypath control, in New York or Burbank, via an SCPC relay on Satcom K-2. Test and measurement of TVROs and the network's eight regional uplinks is performed on-site automatically by redundant Intel controllers, which uplink status in a highspeed burst of bits for a brief period. Time-division multiple access (TDMA) enables each station to transmit its digital stream so that no two bursts overlap. Control of this TDMA system is performed by the Skypath maintenance controller, an Intel computer that logs technical problems and switches individual earth stations to backup components, if necessary.

To receive its NBC feeds, station KOB is outfitted with two Harris Ku-band antennas, a 6.1 meter and a 3.6 meter for backup. NBC's satellite distribution plans, however, also call for turning most affiliate TVROs into uplinks as well, to increase the number of locations that can transmit material to the NBC Skycom satellite newsgathering system. Member station SNVs play a major role in Skycom, but so do those TVROs outfitted with Harris PUPs, portable uplink package systems. A PUP is contained in two 125pound transport cases that attach to the antenna's king post to minimize waveguide loss. One case contains the HPA and 160-watt power supply, the other case holds an exciter and the local Intel control module for interfacing with Skypath/Skycom computers.

Station KOB's PUP is attached to its 6.2-meter dish. "Our PUP uplinks news materials to NBC Skypath in Burbank, and they're the ones who turn it on and off," explains Lothar Merker. "Any time the network wants to get anything from us they just push a button, turn on the PUP, and we feed it to them. It's a very well designed system with a lot of backups, and naturally it's not inexpensive. From a test and measurement standpoint, the PUP is totally transparent to the station.





Video/audio interface unit with hot-standby switching.

For 23 GHz STL/ICR applications Nurad offers complete systems that meet or exceed EIA RS-250-B short haul standards. Modular in design, the systems can be configured in a variety of versions from single channel simplex to hot-standby, dual channel simplex.

Nurad's 230-Series 23 GHz systems feature weatherproof enclosures (housing up to 4 RF modules each), high performance antennas and rack-mounted (or desk top) audio/video interface units.

Fault-alarm detection and system diagnostic circuits are included with each system. These circuits can be used for hot-standby protection systems, remote alarm systems and local diagnostics for troubleshooting. A 3 segment LED signal strength readout, calibrated in dBm, is included with each receiver.

For more information call us at (301) 462-1700.



2165 Druid Park Drive

Baltimore, MD 21211

Telephone (301)462-17C0 Circle 133 on Reader Service Card TWX (710)234-1071 FAX

FAX (301)462-1742

#### Transmission/Distribution Engineering

Earth Station Testing

Harris sends people every three months to perform preventive maintenance, sooner if there's a problem somewhere."

"Harris brings their computer and exercises the whole unit, just as Skypath would by remote control. They fire up the PUP, do all the receiver changeovers, check all the backups to see that they're working, and they test and measure to see that everything meets spec. We like the NBC system."

#### New uplinkers

KOB-TV's uplinking activities aren't limited to its PUP, as the station also owns an SNV. The growth of SNV usage and the proliferation of satellite news cooperatives have been cited by industry experts as contributing factors in the increasing number of stations that are no longer only downlinking, but getting into uplinking as well from their nonmobile earth stations.

"I wouldn't call it a booming market, but many stations that have become familiar with uplinking from their trucks are now buying fixed Ku-band uplinks to complement them," states Dan Landreth, marketing manager at Scientific-Atlanta, a major supplier of turnkey earth stations.

"These are larger-market television stations, and often members of Conus, CNN, INN, or regional news networks. Fixed uplinks offer added convenience, and their wider antennas give better gain, are able to punch through more losses, such as in a rainstorm. After the cost of an SNV, a fixed uplink may not seem that expensive, and getting an uplink automatically gets you a downlink at the same time."

Landreth explains that although many stations install their own downlinks, they are reluctant to do so with a transmit earth station because of the greater complexity involved. The consequences of mistakes on an uplink are far more serious than those associated with downlinks, because of the potential of interference with other parties. With an uplink, not only is earth station construction more crucial, but so is the test and measurement involved.

"We supply our turnkey customers recommended test procedures and a list of test equipment to have available for both the operation and maintenance of their earth stations," explains Landreth. "The equipment includes a spectrum analyzer, waveform monitor, and in some cases a vector scope, RF voltmeter, or frequency counter, depending on the complexity of the station.

"When we do a turnkey system, including installation, we supply



NBC's Skypath facilities include a Satellite Network Management System for control of 356 antennas, 794 receivers, and 378 computers at the earth stations of 175 NBC-TV affiliated stations.

a statement of work referring to test parameters of EIA RS 250-B and antenna pattern test parameters. The statement shows the figures Scientific-Atlanta has provided in acceptance testing for qualification of the earth station as part of our installation practice.

"We normally request that the customer participates in the final acceptance test and sign-off, and he signs documents that show he witnessed that test. This enables him to see how to run the tests himself, so he could repeatedly perform those tests again for operation verification, or just a portion of the tests if he suspects some problem later."

#### **Options**

Larger earth station complexes—teleports—can, by their nature, afford the manpower and equipment to do more extensive testing than can the average television station.

Whether or not elaborate test and measurement equipment may be on hand, television stations with turnkey earth station installations can usually rely on original equipment vendors for 24-hour customer service information and consultation in the event of problems. Television stations and other uplinkers also work closely with satellite transponder management entities, such as AT&T's Skynet transponder service, in Hawley, PA, and RCA American Communications' Vernon Valley, NJ, network monitoring center. There, 30-meter antennas and sophisticated tracking, telemetry, and control computers provide detailed and constant measurement of transmissions to and from spacecraft.

"If you're an uplinker, you deal with the satellite owners on a pretty regular basis, and usually they will spot any serious problems," says Everett Helm, assistant chief engineer at KATU-TV, in Portland, OR. "During the cross-pole check prior to a transmission the transponder management people can spot if the carrier deviation isn't normal or if you're off frequency, and, of course, if your cross-pole is incorrect. We can get an evaluation from them immediately."

KATU-TV operates two C-band video uplinks at its antenna farm and transmitter site two and a half miles from its main studio. The antennas, a 10-meter Scientific-Atlanta and a 9.1- meter Andrew, sit in a TI-protecting natural depression on a mountainside 1,000 feet above the city. Five full-time microwave links serve as STL/TSLs. The station is also an ABC affiliate, and downlinks the C-band network on 7.3-meter and 4.5-meter Andrew antennas at the site, which also includes three more antennas for syndicated programming, and Group W's Newsfeed Network.

"Our receiving stations are in so much use on such a regular basis that there really isn't much reason to go through any very involved testing," Helm explains. "The biggest problem we've had is

## The real story here









"Reporting live on the scene," is your news team's all powerful lead-in with NEWS EXPRESS<sup>SM</sup> satellite news gathering service from GTE Spacenet.

Experience has made us America's leading provider of Ku band capacity. Customers like ABC, CBS, and CNN encourage our leadership position.

#### **Our Voice Connection Is Unheard Of Elsewhere.**

Only NEWS EXPRESS features voice communication independent of video. Which means your people can talk to the station... or to any location worldwide.

#### We Have More SNG-Dedicated Transponders than All The Competition...Combined.

In fact, a specially developed scheduling program guarantees against double booking. And five minute increment feeds assure cost effective access.

#### News Express Leads; Your Audience Follows.

Don't leave the potential for increasing your audience share up in the air. Contact our Broadcast Services Marketing Office at (703) 848-1300.

### **GIE** Spacenet

1700 Old Meadow Road, McLean, Virginia 22102

Circle 134 on Reader Service Card

## WE BUILD STRONG TOWERS

While Express Tower Co. (EXCO) specializes in the design, engineering and construction of guyed towers in the 1,000-foot and above range, they have to be built right and stand up to the toughest conditions.

For example, we're building a 995-ft. tower that will support a 46-ft., high-power UHF television antenna for KLTJ-TV, Channel 57, near Houston, Texas. It will also support a 12-bay FM antenna. And the tower is designed to withstand wind velocities in excess of 160 mph and to meet EIA-222-D specifications.

For complete tower services, including maintenance, repair, painting and replacement of antenna and transmission lines, contact Dyke Dean, our marketing director. Tell him your construction requirements and we'll build you a tower strong enough to meet or exceed your needs!



Transmission/Distribution Engineering

Earth Station Testing

with the lack of standards in space. We take in feeds all day long from various syndicated sources and news vendors, and everybody pops up just a little bit different in terms of video levels. audio levels, and deviation standards. It's not a problem in most cases because our proc amps on the microwave feeds all have automatic gain control, so we can level everything out. The only thing it has to do with measurement is that it's difficult to check at any particular time of day and say, for example, that the video level is 3 IRE units low, because you never know who you're getting it from."

Helm states that the ABC network currently operates at a deviation standard of plus or minus 13.5 MHz, which improves the network's signal-to-noise ratio, but which is different from the 10.75 MHz deviation used by approximately 80 percent of the industry. The ABC standard, Helm explains, is not a problem because the network is essentially a closed loop, transmitting to dedicated dishes. But Helm would like to eventually see the industry agree on a voluntary deviation standard for the sake of simplicity.

"If we determine we have a problem in a receive system, we can do whatever testing we need to do either with existing signals on the satellite, or we can look at our own signal coming back from the bird on either one of our two regular newsfeed times, or we can buy satellite time and have Scientific-Atlanta or Andrew put up a standard test signal," Helm says. "All that's needed is pretty much normal video and audio test equipment: spectrum analyzer, waveform monitor, and audio distortion analyzer."

#### **Uplink** testing

Transmission problems, as mentioned earlier, are of course more critical than those encountered in downlinking video. KATU, like many television stations that have gotten into the uplinking business, operates a single-thread system with one transmitter and exciter going to one dish.

"It's more economical that way." Helm explains. "We primarily do occasional use business: half-hour news feeds, two-and-a-half-hour basketball games twice a week. We have the second earth station to back ourselves up with on most occasions, giving us two whole systems in parallel with each other. Frequently, we'll sell both of them at the same time, but our reliability factor is such that it's hard to make a case for real redundancy. If we can't do a halfhour newsfeed or something, there's usually another way to rout it to get it out for the customer. We can microwave it to our sister station, KOMO, in Seattle, which also has uplinks.'

Checking the transmission chain prior to an uplink is crucial for stations such as KATU, and the testing tool they rely upon for this is the loop-test translator. The translator performs the same frequency change on the exciter's output that a satellite would, without actually transmitting to the satellite. The translator's RF connection can be inserted at several test points along the transmission chain to allow for testing of one or all of its components. Looped back into the receiver, the signal is evaluated with standard test equipment, which can include spectrum analyzer, frequency counter, waveform monitor, and vector scope.

"Both of our transmit earth stations are capable of running full power into a dummy load, with the signal sent through loop-test translators," says Helm. "These rack-mounted versions of the satellite enable us to look at our own signal coming back on our own receivers without even putting it through the antenna. So unless we have an antenna-related problem or a problem related to the high-power output stage of the transmitter, we can do a lot of testing right there in that closedloop situation. Often the thing will be up there running several hours at a time, evaluating a glitch someone thought they saw.

"We use the loop-test translator before each feed. It's the one surefire way of guaranteeing that the

D BM/E OCTOBER 1987

frequency that we're going to transmit on is the frequency we want. When the levels on the looped signal to your receiver look normal, you know you're all set to go. You just hit that button, and take a look at it, and then release it and it drops out, it goes back to snow. Now you're ready to call Western Union or whoever, get your cross-pole check, and switch to the antenna. The translator tests more than just the earth station transmitter, it also checks the microwave path from the studio to the earth station site. If necessary, we can switch different STL/TSLs to detect problems on that part of the chain."

#### Audio T&M

Besides video, audio for radio and other purposes is also distributed heavily via satellite. Capitol Broadcasting's Capitol Satellite dedicates one of its ten antennasa seven-meter Satcom Technologies-to uplinking a half-dozen audio services at its Raleigh, NC, teleport. Among the single-channel per carrier audio services transmitted by Capitol are the North Carolina News Network and Seabury Music, and, according to chief engineer Charlie Bratton, these uplinks require more testing than video transmissions do.

"Because these narrow SCPC carrier levels tend to drift, you've got to balance each one individually," says Bratton. "We're working with six, sometimes seven different carriers through one HPA, and when you change the level of one it tends to affect the level of the other carriers. We check them on a weekly basis by looking at the 4 GHz downlinked SCPC signal on our spectrum analyzer, and measuring that power relative to a standard. Western Union is very good about supplying a standard signal from which to reference your measurements on; it's a clear, unmodulated carrier as narrow as they can possibly make it, perhaps 20 kc wide.

"We also check twice a year for audio distortion, frequency response, and audio signal-to-noise, using a distortion analyzer, Amber audio generator, and McCurdy audio meters. None of this test and measurement takes a great deal of time, and it provides the backbone of preventive maintenance. It's a lot easier to take up a couple of hours once a week—or even twice a year—making measurements than it is to wait until a failure occurs and then be trying to trace the problem," Bratton concludes.

Test and measurement of satellite earth stations provides downto-earth confidence in the highflying technology broadcasters have grown to depend upon, but the industry may see more testing of uplinks if a recent FCC proposal becomes law.

A notice of proposed rulemaking in Part 25 of the commission's rules and regulations on satellite communications includes the proposal that earth station operators perform test verification upon installation and at frequent intervals and that those results be filed with the FCC, which has not been the case previously. This requirement would affect both regular and transportable earth stations, and would include an annual verification of antenna pattern performance, a particular concern where mobile antennas subject to the bumps and bruises of travel—are involved.

As this issue goes to press, comments and second comments have been filed, with some segments of the industry proposing modifications to the wording of the new rules, citing undue hampering of the industry if the law is passed. The FCC may reach a decision by the end of the year. In the meantime, test and measurement of earth stations operated by broadcasters continues to be performed diligently, and in the tradition that has made American television technology the model for the world. BM/E



#### "Our Specialty Vehicles ENG van gives us maximum versatility for the best price around. Reliability has been great. I guess that's all you can ask for in a truck."

Frank Lilley, Operations Manager WICS-TV, Springfield, IL

With 60 years combined experience in designing and building custom vehicles, it's no wonder WICS-TV and a host of others are satisfied customers.

All Specialty Vehicles vans are built from the ground up to our customer's

specification. No outside contractors. No delays. No costly rework. No mid-

dleman. Call Specialty Vehicles for your next ENG, EFP, or satellite truck. Circle number 138 to receive our free vehicle

#### SPECIALTY VEHICLES, INC.

brochure.


450 N. SOMERSET AVE. INDIANAPOLIS, IN 46222 TELEPHONE 317 638-5037

Circle 136 on Reader Service Card





© 1987 Fuji Photo Film U.S.A. Inc.



When ABC-TV broadcasts the 1988 Winter Games, they'll need a videotape that's a tough competitor. That's why ABC chose Fuji H621E 1-inch videotape and H521EBR <sup>3</sup>/4-inch videocassettes.

Fuji tape is tough enough to survive extreme weather conditions. It's also reliable, pass after pass.

And with Fuji, ABC will not only get a reliable tape, they'll get a team of service professionals who will be right there when they need them.


It's the same kind of service you can expect when you select Fuji as your videotape.

Because we know that to win in this business, you've got to be on top of your game.

Northeast Region: 800-526-9030 In NJ: 201-507-2500 Southeast Region: 800-241-6005 In GA: 404-441-2222 Midwest Region: 800-323-4826 In IL: 312-569-3500 Southwest Region: 800-527-0804 In TX: 214-242-0662 Western Region: 800-241-7695 In CA: 213-636-0101



Circle 137 on Reader Service Card



### The Intrigue of "Dallas" Sizzles on Ampex Video Tape

When you have a hot show like "Dallas," you want to keep it hot. That's why Lorimar specifies Ampex 196 and 197 Professional Video Tape for film-to-tape transfer and distribution.


Ampex 196 and 197 Video Tape lets Lorimar maintain all the flavor and fantasy that was originally captured on film. The kind of fantasy you can appreciate only through superb video clarity and quality. Plus the kind of exceptional audio performance that has made Ampex studio mastering tape number one in the music industry.

Find out more about Ampex 196 and 197 Broadcast Quality Video Tape by calling (415) 367-3809, or by writing Ampex Corporation, Magnetic Tape Division,

401 Broadway, Redwood City, CA 94063-3199.



Circle 138 on Reader Service Card



## Imaging and Sound: Today and Tomorrow

Ithough it commences on Halloween, a day known for its tradition of tricking and treating, this year's SMPTE fall conference is aimed at eliminating the trickiness and pitfalls stemming from industry uncertainty over new technologies. Instead the show is intended to treat everyone to the positive effects to be gained from an active interchange of experience and ideas on new hardware and standards in television, teleproduction, and film.

"We want to present all the issues," explains Frank J. Haney, director of television facilities for Capital Cities/ABC and this year's SMPTE program chairman. "In line with that, papers will be presented on today's technologies, and on those that can have a big impact on the television, teleproThe accent at the 129th technical conference is on examination and discussion of the essential issues of new and evolving television technology.

#### Program Highlights Page 66

Product Review Page 70

Exhibitor Listings Page 86 duction, and movie industries tomorrow. This includes items that are in early stages of development and those that are just around the corner."

As always, SMPTE's role as a means of setting standards necessary for progress is complemented by the organization's yearly fall conference, which provides an essential forum for information exchange. Equipment exhibits and technical sessions and papers will offer a wealth of data on hardware, standards, and methods that promise to have an effect on the future. Standards have an impact on technology, and technology in turn has an impact on the marketplace, but standards won't be stressed at the conference this vear.

"We have no intention to push standards, the intent is to let

#### 129th SMPTE

standards issues evolve unto themselves," Haney says. "We're putting forth a broad enough spectrum of topics so that we can appeal to a wide gamut of interests. We want to get into the forefront of the issues and present all sides. For instance, there will be a panel discussion on computer-aided design (CAD) of television systems through the use of PCs and minis. This is having an impact on the kinds of people that make up the designs group for systems. Today the industry is seeing more computer people and fewer draftsmen.

"With fiber optics, the telephone companies are proceeding with development of a scheme for handling video over fiber that broadcasters might not be aware of. We want to get that out onto the table before the phone companies get too far along and forget something essential in fiber for broadcast."

Fiber optics is among the topics that will occupy full technical sessions at SMPTE; other subjects inSaturday, Oct. 31 2:30 p.m. to 6:00 p.m. Sunday, Nov. 1 10:00 a.m. to 6:00 p.m. Monday, Nov. 2 9:00 a.m. to 7:00 p.m. clude the ES bus, and HDTV (see accompanying sidebar on session topics). These are just some of the hot topics that this year attracted a record number of papers, despite an early (June 15) cutoff date. As a result, triple sessions will be held at the SMPTE conference for the first time ever. Haney explains that every attempt has been made to organize the sessions for minimum conflict of subject-matter interest.

Once again the Los Angeles Convention Center will be the site of the SMPTE fall conference. The Saturday, October 31 opening session keynote speaker will be Daniel E. Slusser, of Universal City Studios. As of this writing, a total of 247 exhibitors are slated to appear (see accompanying exhibitor list), and there will also be a full schedule of SMPTE engineering and administrative committee meetings, the society's honors and awards luncheon, and other activities. The conference will conclude on November 4.

### **Technical Program Highlights**

Saturday, Oct. 31 Morning

> Opening Session Afternoon Archival

CAD Panel 1988 Olympics

#### Sunday, Nov. 1

Morning

Film & Lab Technology I 35mm HDTV Tranfers Image Processing

#### Afternoon

Film & Electronic Production I 35mm HDTV Transfers Fiber Optics

#### Monday, Nov. 2 Morning

Film & Lab Technology II HDTV I Digital Signal Distribution

#### Afternoon

Film Laboratory Practice HDTV II Post-Production I

#### Tuesday, Nov. 3 Morning

Film & Electronic Production II 35mm HDTV Transfers Enhanced NTSC/Compatible HDTV

#### Afternoon

Audio, Film 35mm HDTV Transfers Beyond the Cathode Ray

#### Wednesday, Nov. 4

Morning Audio, TV Post-Production II Video Recording

Afternoon ES Bus and Panel Discussion Post-Production III

- Fastest 14x lens made f1.6 (T1.8)
  Exclusive variable zoom potentiometer knob.
  Exclusive variable zoom gotentiometer knob.
  Super-wide angles-7mm, 8mm, 9mm.
  - Weather resistant servo housing
- Weighs as little as 1.4 kg. (3.1 lbs)
- Non-rotating front focusing element on 14x8.

Built-in 2x extender—easiest

 Super sharp, crisp images–unique fluo-phosphate glass for optimum registration.

## HERE'S WHY THE NEW ANGENIEUX 14X ENG/EFP LENSES ARE THE BEST AVAILABLE TODAY:

The features go on and on. Simply put, no other lens can match the new Angenieux generation. Complete range of accessories available. Immediate national and international service.


Angenieux lenses available in  $14 \times 9$ ,  $14 \times 8$  and  $14 \times 7$  for Ikegami, Sony, JVC, Ampex, Hitachi, Thomson, Philips, Panasonic and NEC cameras.



See a demonstration at your Angenieux dealer or write:

Corp. of America 7700 No. Kendall Dr., Miami, FL 33156 • Tel: (305) 595-1144 • New York (516) 735-2454

Opticam SA, Case postale 91, 1211-Geneva-17, Switzerland • Tel: 22-36-22-66 • Telex: 27670 Optic CH • FAX: 22-86-12-49 Circle 139 on Reader Service Card See Us At SMPTE Booth #1518



### You may be 1,000 miles from civilization. 800 miles from mass transportation. And 3 days from the nearest watering hole.

### But you're never more than 24 hours away from an MII Service Engineer.

When you call the MI service hot-line, several things happen that may surprise you. For one thing, someone answers 24 hours a day, 7 days a week, 365 days a year. If it's a board that needs replacing it will be sent out and will be in your hands within a day. If it requires a service call, a Panasonic MI Service Engineer will be on your premises within 24 hours to repair your equipment on the spot.

And with 6 service locations across the country, replacement parts are never far away.

It's a remarkable service program to


For more information, call 1-201-348-7671.

support a remarkable system, the Panasonic MI. The first half-inch broadcast system to offer singlesystem capability. So you get overall reductions on everything from man and equipment hours to lower training costs. Tape consumption alone may be reduced by as much as 70%.

If you're looking for a system that offers high broadcast quality, overall cost reductions and the finest support programs in the industry, look into MI

from Panasonic. The broadcast system that makes business sense.





### The Video Viewpoint

#### Cameras

Heading into the last quarter of the year, it's apparent that two separate threads of development have come into general industry acceptance in the camera area. One is the CCD camera, and the other is the tremendously positive response to the  $\frac{1}{3}$ -inch studio camera. Though these two trends are being met with parallel changes in the lens manufacturing sector, the acceptance of the cameras must come first.

On the subject of industry acceptance of the CCD camera, manufacturers have begun to throw their hats into the CCD ring, and camera brands and models are proliferating. Over the last year or so the number of production model CCDs has more than doubled, creating both confusion and opportunity.

Unlike past SMPTE conferences, this year will see significant new introductions, especially in the realm of CCDs. Sony will surprise attendees with the introduction of its new BVP-50, a technological departure from its current BVP-5. The well-known BVP-5 (a model that will continue to be available) is an interline-

## SMPTE's 129th Technical Conference and Exhibit

Previews of Product and Market Categories

transfer design, but the new BVP-50 is based on frame-interline technology. This is the same technology used in NEC's SP-3A. Unlike the SP-3A, Sony's new BVP-50 has a standard RGB configuration. The BVP-50, more expensive than the BVP-5, features a six-position electronic shutter speed control switch, offering advantages in still-frame and high-speed work.

Three more new products will also be offered by Sony. The first is a camera control unit for the BVP-350, which is Sony's <sup>2</sup>/<sub>3</sub>-inch high-end production camera, now being delivered to the marketplace. The new CCU provides system flexibility because it will also work with the new CCD camera. Also new from Sony is the CA-50 adaptor for cabling between the BVP-50 and the new CCU, which will give full remote-control capability. Last but not least, Sony will unveil a prototype CCD camera with switchable infrared mode. This feature will exploit the low-light characteristics inherent in CCDs, and should be suitable for ENG night work.

Well known for its own interline-frame transfer CCD technology (ideal for eliminating vertical smear) is NEC, and they will bring their popular SP-3A to SMPTE. The SP-3A can marry directly to a Betacam recorder or, with the new MII adaptor, can take Panasonic's AU-400. In addition to established products, NEC is expected also to introduce a production version of the new EP-3 electronic field prod camera.

Of course, Panasonic makes its own camera for the AU-400, and that's the AK-400. It doesn't require an adaptor for the MII camera recorder, and the entire camera weighs little more than seven pounds. The AK-400's variable electronic shutter minimizes lag of moving objects and permits creation of "stop action" effects.

Sony, NEC, and Panasonic aren't the only manufacturers providing CCD cameras. BTS supports the Betacam line with its own CCD product, the LDK-90 camera. Employing frame-transfer chip design, the LDK-90 features an optical shutter for elimination of vertical streaking.

Ikegami will introduce a new version of the HL-379 CCD camera, the HL-379A, which features an improved chip over the one shown at NAB. Also showing at Ikegami is the model 770 camera, which offers CCD technology at an affordable price.

Ampex will, of course, bring its CVC-5 CCD camera to SMPTE's equipment exhibit. The CVC-5 is designed for perfect integration

# WE'RE RELIABLE. YOU'VE GOT THEIR WORD ON IT.

his transmitter has stood the test time (nearly 9 years). We're very tisfied with its reliability?' Joe Alvin, Chief Engineer WNNE-TV White River Junction, VT

"NEC has bent over backwards to help us with any questions about the transmitter. We've had a wonderful association with them. We're very impressed with NEC quality."

> Karl E. Paulsen, Chief Engineer KTZZ-TV Sæattle, WA

"We were impressed with its 'turn key' performance. It's easy to operate and doesn't require any 'tender loving care'. It's reliable." Bob Hollinger, Assistant Chief Engineer WQEX-TV Pittsburgh, PA

Their technical support is always here. You can just call Chicago ind get the information you need. And the transmitter's good. We're ery satisfied with its performance.'' Phil DeLorme, Dir. of Engineering WTKK-TY Manassas, VA

> If you want a clear picture of just how good an NEC UHF transmitter is, take a look at what people who use them are saying. They're talking about reliability. Stability. Excellence in design. Low cost operation. And there's no comparison when it comes to maintenance. They require very little attention.

They're also saying that NEC people are always there when needed. With suggestions. Ideas. Answers to questions. Replacement parts. Or whatever it takes to keep a transmitter running smoothly.

What they're telling us is what we'd like to tell you. If you need a transmitter that's built to be reliable year after year, that's known for stability, and that's not power hungry, take a look at what NEC is offering. Better yet, take a user's word for it.

Here's why there's no comparison: • 100% solid state construction

- Highly efficient Amperex, EEV, or Thorn EMI klystrons
- Power ranges from 10 kW to 240 kW
  (parallel running)
- 30% reduction in exciter parts for 50% increase in MTBF (to 30,000 hours)
- Diagnostics throughout transmitter
- Water or vapor-cooled as you choose



PCN-1400 Series VHF Transmitters also available. Power sizes 1 kW to 100 kW (parallel running).


- External (oil) or dry, internal power supply — as you choose
- ATS ready
- · Ready for stereo without modification
- Ion pump to increase klystron life


Emergency parts are available 24 hours a day, 365 days a year in Wood Dale, IL, 30 minutes from O'Hare Airport. Simply call 1-800-323-6656.

For more information about NEC transmitters, contact NEC America, Inc., Broadcast Equipment Division, 1255 Michael Drive, Wood Dale, IL 60191. Phone: 312/860-7600.



Circle 141 on Reader Service Card





# The new LDK 90 CCD camera takes the fear out of even the most difficult situations

Lags, burn-in, smears – everyday horrors a cameraman had to face. Until now. The new BTS LDK 90 camera with high resolution frame transfer CCD's sets new standards for ENG cameras. With not just superior picture quality, but the best obtainable. Negligible registration error, perfect geometry, corner-to-corner sharpness, no comettailing, no microphonics. Quick-fit adaptors allow the camera to be used for on-camera recording (Betacam and other professional systems) and for EFP and studio use. There is microprocessor control, a new operational menu system and a very wide range of viewfinder indicators. For the cameraman an excellent view over the camera, low profile, low weight, a flat base, control protection, rugged construction, – all add to easeof-use.

These facts combine to put an end to the everyday horrors of television production.

Broadcast Television Systems Inc.,

USA Corporate Headquarters 2300 South 2300 West, Salt Lake City, Utah 84119 Mailing Address: P.O. Box 30816, Salt Lake City, Utah 84130-0816 USA Phone: (801) 972-8000

BTS Broadcast Television Systems Inc.

A joint company of Bosch and Philips Circle 142 on Reader Service Card with the CVR-5 camcorder VTR, which features Beta SP. Hitachi will show the FPC-1 CCD camera and also the new FPC-2, a dockable CCD with 650 lines of resolution.

Given all the excitement over CCDs, it would appear that chip cameras are the only things going for ENG, but that's definitely not true. Tube cameras still hold a dominant position for this type of application and will continue to do so into the foreseeable future.

Ikegami's HL-79 is a wellknown example of this, and the company will show a brand-new addition in that camera series, one that offers a direct-docking feature for both Beta and MII camera recorders. It can also be used in a standalone configuration. The ITC-735 industrial tube camera will be introduced by Ikegami as well. It's the successor to their ITC 730, and features new Saticon IV tubes for lower noise performance.


Sony's BVP-350, meanwhile, is a portable tube camera intended for high-end field production, as opposed to ENG applications. Hitachi's offering in ENG-style tube cameras is the SK-97. The company also offers the 97D, a portable version of the 970D, a <sup>2</sup>/<sub>3</sub>inch tube camera.

#### Lenses

As previously mentioned, lenses will follow the direction the cameras take. That direction most clearly is toward lighter, more efficient ENG cameras (including the CCD) and toward lighter, more efficient studio cameras (most notably the  $\frac{3}{2}$ -inch tube innovations).

Attendees can expect Fujinon to continue its thrust in this area with developments for both types of cameras, and also to continue its call for standardization of the optical block in CCD cameras, allowing lens manufacturers to make more efficient and higher quality lenses for that application. The importance for standardization of the optical block in regard to CCD is that, unlike tube cameras, there is no adjustment for each individual color channel since the chips are cemented directly to the glass of the beamsplitting prism. Tubes, of course, can be carefully positioned and have tracking adjustments to correct for longitudinal chromatic aberration. All lens manufacturers serving the CCD market, including Fujinon, Canon, Angenieux, and Schneider, must address these obstacles.

Also related to recent camera



Manufacturers continue to expand the versatility of their digital video effects systems, which are always a favorite of SMPTE participants.

development (actually more of a market development than a camera innovation) is the need for lenses suitable for use with upgraded <sup>2</sup>/<sub>3</sub>-inch tube studio cameras. No longer relegated only to EFP, the smaller tube is now widely accepted in the studio, where lighting places different demands on both lenses and tubes. Changes in the type of glass used in the optics will most likely be the innovations shown in this area at SMPTE, as low-dispersion glass and artificial flourite are used to achieve higher performance. Canon has been a leader in glass innovations and indicates that it will continue to pursue this research.

Another area where Canon has excelled is in wide angle lenses, an area that in recent years has increased in demand. This is due to a broader range of applications as opposed to new camera innovations. Both Canon and Fujinon have addressed the market demand for ultra-wide angle lenses.

Both Angenieux and Schneider are leading the way in another area that is not directly related to camera matters, and that is in microprocessor-controlled lenses. Angenieux's new microprocessorcontrolled lens is a 40x9.5 f1.3 for  $\aleph_3$ -inch tube or CCD cameras. The unit eliminates limitations pertaining to minimum object distance because of the precision of the microprocessor control focusing. Expect other microprocessor models from Angenieux at the show.

Schneider's microprocessor lens is a 16-bit design for control of optical element movement for both zoom and focus. The microprocessor also controls a floating element for optimum image formation during focusing. Schneider's technical development in this area is intended to eliminate mechanical cams and followers.

Schwem Technology will demonstrate its gyro zoom lenses, including the most recently introduced FP1, which allows the operator to pan faster than was previously possible.

### Video recording

The 1987 NAB convention witnessed both a resurgence in interest for one-inch Type C recording and half-inch technologies, and there is no doubt these developments will continue to garner attention at the fall SMPTE show. More prominent, perhaps, will be the Sony display of its digital video recorder, the DVR 1000. With the larger motion picture and post house population at the SMPTE show, the all-digital studio, based on 4:2:2 technology, should receive plenty of notice.

As the technology of digital recording develops, of course, prices will change, and, along with them, features and capabilities will expand. Impacting such developments are the standards and formats, composite and component approaches to digital recording. In addition, market considerations are at work. Demand for the DVR 1000 is largely represented by production facilities, high-end computer graphics users, and producers needing the DVR for multilayer effects use. Sony allows that it is heavily back ordered on the DVR 1000, so the high price apparently has not curtailed the digital mania.

That notwithstanding, only Sony's D-1 machine is expected to appear as a representative of available component digital product. Ampex, with its ACR-25, (which will not be at the show) demonstrates multiple machine composite digital capability, but as yet has not announced a component machine. Ampex will have a technology showing of a preliminary studio composite digital system, which with its expected savings over component digital. should command much attention. Sony has agreed to build a composite digital machine as well, adhering to the agreed-upon 4fsc composite digital format exhibited by Ampex. The Sony machine, however, will not be at the

show.

Other sophisticated technology will be shown in the form of the HDTV recorder. Hitachi's international trade show schedule will preclude it from showing its prototype digital HDTV recorder, but information is available from the company. Sony, of course, continues to market its product line of HDTV equipment, including its HDVR.

The activity in the digital and high-definition arenas should not, however, overshadow heightened interest in one-inch Type C. It is widely acknowledged that the format is still the workhorse for the video industry, and it has a large installed user base. Due to the fine tuning of the technology over so many years and within so many different types of applications, it is expected that Type C will witness changes mostly in price/performance characteristics rather than in undergoing any radical innovation. This certainly



Get fast relief with Eastman professional video tape. Call your Kodak representative or phone I 800 445-6325, Ext 80I. © Eastman Kodak Company, 1987 holds true for this year's SMPTE convention. The innovations by Ampex in this category as represented at the show this year will be exemplified by, most notably, the Zeus video processor and software updates for the VPR line, including the popular status-at-aglance menu.

Another area of technology advancement, besides sophisticated software, comes in VLSI development. This has manifested itself clearly in Sony's new BVH-3000. The nonsync version is the BVH-3100, with both models benefiting from the integrated circuit research efforts. Making the system better and more convenient, a built-in TBC is standard with the unit, while another aspect of simplicity includes the menu-driven software.

It is often easy to get infatuated with the onslaught of new technologies and forget the importance of existing product that continues to have a niche in the market. Hitachi maintains such a position with its one-inch Type C VTR, the HR 230, which will be on display at this year's Los Angeles SMPTE.

No less in evidence at the show will be the continuation of the half-inch wars. It currently shows no signs of abating as the Betacam group and MII camps jockey for market position. Each side, of course, has its success stories. Accordingly, new product can be expected in the half-inch area. Sony plans three new product introductions with a playback adapter permitting color playback for the BVV 5. Also new will be the component color corrector geared toward ENG/EFP applications. Many of the units in the Betacam line are intended to add quality production dimensions for the field, including quick editing features.

On the MII side, Panasonic Broadcast plans to center its display around the AK-400 CCD camera as it grows in popularity. Of particular note will be the field editing products including the AU-550 field edit recorder and the AU-A50 field edit controller. Rounding out the field editing

# <u>A message to other SNV manufacturers:</u>

# Eat Our Stardust.

AS a

The Roscor "Star Fleet" Satellite News Vehicles are fast making a name for themselves. We're leaving the others behind and it's no accident.

The "Star Fleet" vehicles are backed by Roscor's long-standing commitment to quality and by real performance claims. Important engineering considerations like a smaller and lighter vehicle; an SNV with lots of space for storage and seating for four in a functional beautiful interior: a vehicle which meets the stringent specifications of Ku band transmission yet they're still a pleasure to work and drive in.

<sup>1</sup>Totally engineered and fabricated by Roscor Corporation, a leader in the design and construction of fixed and mobile teleproduction systems, the 'Star Fleet" vehicles feature a revolutionary computer-designed "Rigid Rak" system. Roscor's unique system combines the equipment racks with the antenna support allowing the satellite dish to be mounted directly over the equipment racks. This eliminates the need for additional, cumbersome support frames necessitating a heavy or highly modified vehicle with a tag axle or custom parts. In addition, the strategic antenna location eliminates unnecessary transmission line loss. So, if you're in the market for an SNV, grab onto the tails of a shooting "Star Fleet" and, like Roscor, you'll shoot right

to the top.



ROSCOR CORPORATION 1061 Feehanville Drive • Mount Prospect, IL 60056 Phone (312) 539-7700

### 129th SMPTE



Automation is another area that the industry will be looking at with a keen eye at this year's exhibits.


system is the AU-MX50 audio mixer and optional AU-TB50 time base corrector.

Turning to the "other" format, 3/4-inch U-matic refuses to die as evidenced by the continuing introduction of product from both Sony and JVC. There are those who think that the format may be relegated to a shoot-out with S/VHS for the industrial market. Further complicating matters is the Pana-

sonic/JVC intention of marketing the upgraded VHS to local television stations. This may be a formidable task since the installed base for U-matic in television stations is huge, perhaps close to 100 percent penetration. Still, the future for broadcaster recording applications as represented at the show should see less activity in these areas than in half-inch and Type C.

### Production switchers

Along with the familiar full-size production switchers from the major manufacturers, the show will also see the new small, but fullfeatured, switchers drawing attention. The small-switcher trend came about for good reasons of economy and space, and also because sophisticated switching power is no longer the sole domain of big post-production houses. SNVs and other mobile units are increasingly being outfitted with these mighty minis to provide stu-



Get fast relief with Eastman professional video tape. Call your Kodak representative or phone | 800 445-6325, Ext 801. © Eastman Kodak Company, 1987



dio switching sophistication on the road.

Some of these new small switchers were designed from the ground up, and as a result feature some innovative design elements users haven't seen before. Ampex's AVC Vista switcher is a good example. Its graphics-oriented display of memory setups, transition timing, and other information offers simplified control of complex functions. An 18-input version will be introduced at SMPTE.

The 20-input Grass Valley Group Model 200 packs powerful keying capabilities into its small size, with downstream, linear, luminance, and chromakeyers provided for each M/E. Central Dynamics, Intergroup, Ross, and BTS are just some of the other companies with their own versions of small-but-powerful production switchers. Abekas has also recently entered the small switcher arena with their T8, a 10-input unit that offers over 80 wipe patterns accessed through dual pattern generators.

All of this is not to say that the larger switchers we're all used to are a thing of the past, it's just that not every user may need or be able to afford one. Expect to see the big switchers on hand, and the accent will continue to be preprogrammability, interfacing with editing systems, and increased effects capability. There seems to be few limits on what switchers can accomplish today, especially when operated along with today's digital effects units: the NEC DVE System 10, the Ampex ADO, Grass Valley Group's Kaleidoscope, DSC's Eclipse and Illusion, the Abekas A53-D, Quantel's Encore, and Microtime's RP-1 and Genesis 1 Act 1. This listing gets us into yet another product area that never fails to draw interest or make news. The roster of tricks digital video effects equipment can perform is ever-growing; don't be surprised if you see some new ones at SMPTE.

### Video graphics

Computer graphics for television is, as it has been for several years,





CM44A 14"RACK MOUNTABLE MODEL

CM43A Flat Square 15" TABLE TOP MODEL

# "TRUE MEASURE OF PERFORMANCE" **NEW HIGH RESOLUTION COLOR MONITORS**

- 3 composite color video inputs
- RGB inputs
- Y/C input
- TTL digital input
- Pulse cross
- 600 lines horizontal resolution
- High quality comb filter (NTSC ONLY)
- Aperture correction
- Underscan
- Matched phosphors
- Available in NTSC or PAL

Shibasoku Co., L†d. Head office: P.O.Box.6010. Shinjuku NS Bldg. 4-1. Nishi Shinjuku 2-chome. Shinjuku-ku. Tokyo. 163Japan. Tel:(03)349-1511 Fax.(03)349-1522 Singapore : Tel.2746316/Seoul: Tel. 784-7020/Shanghai: Tel. 531164

Asaca / Shibasoku Corporation of America

12509 Beatrice Street. Los Angeles CA. 90066. U.S.A. Tel.(213)827-7144 Fax.(213)306-1382

Circle 146 on Reader Service Card

# Pinnacle's Digital Studio.



Paint, Effects, Transitions, Still Store, 3-D Modeling and Animation. All in a single Video WorkStation."

Pinnacle Systems, Inc. • Phone (408) 970-9787 • Telex 362364 • Fax (408) 970-9798

# 129th SMPTE

Circle 147 on Reader Service Card

a hot product area. Interest in three-dimensional modeling and animation, electronic paint, weather graphics, and sophisticated character generation remains keen as stations and teleproduction facilities strive to stay competitive and produce novel computer-generated images. Capabilities and prices of such equipment vary widely, but certain trends are evident.

One trend is increased processing speed. Obviously, faster is always better in a business where time is money and deadlines are inexorably tied to the clock. Greater processing sophistication is also tied to performance, and each year the lower-end products are capable of more magic, thanks also to continued software updates. No doubt at least one or two of these will be introduced for various video computer graphics products at SMPTE. Trends also include networking capability, to allow multiple users to access the same software programs.

Three breeds of graphics animal

have evolved in recent years, and representatives of each of these species will be on hand at the show: powerful hardware-based units for 3D animation that also offer optional paint or still storage; products designed from scratch as integrated workstations, offering some combination of 3D and 2D animation, paint, or still storage; and standalone units dedicated to one function, such as electronic paint for station news and weather data presentation.

It remains to be seen which breed is fittest to survive, but the systems drawing the most attention may give a clue, and it's always interesting to compare what's at the current show with what was seen a year ago.

### Editing and post production

Of all product categories, this is the one in which the needs of broadcast television, teleproduction, and motion picture come closest to merging. SMPTE conventions always showcase editing technologies, especially when the displays are practically in Hollywood's back yard. We'll likely see the entire spectrum of editing and post equipment at SMPTE, from high-end systems based on expensive proprietary computers to A/B roll operations driven by PC/XTs.

For the broadcaster there's a wealth of choices available, from low end to high. The modular approach is popular now, as it allows the user to choose his desired level of sophistication, and it is seen in such products as the CMX 6000, Sony BVE-9000, Ampex ACE 200, and Paltex's E series editors.

Whatever the choice, factors such as memory and software upgradeability for increased speed and system control capability weigh heavily. The faster that commands can be executed the better, and the more equipment that can be interfaced with the system—VTRs, ATRs, switchers, and digital video effects—the greater the level of creativity possible. Expect enhancements in these areas. Edit list size and sophistication, time code compatibility, and the ease of operation are also driving forces behind product development and refinement.

Trends in system design will continue to be in evidence: editors that incorporate videodiscs for fast, random access (disc cost remains problematical); computer keyboards versus dedicated keyboards; systems that are compact.

A major trend in post-production seen at last year's fall SMPTE and at this year's NAB is the development of the all-digital studio in which signals are recorded, processed, manipulated, rerecorded, etc., without ever leaving the CCIR 601 component digital domain.

Along these lines, Ampex will demonstrate a digital interface between their AVA-3 video art system and their ADO digital effects system and ESS-3 graphic composition/storage system. Manufacturers at past shows have cooperated to demonstrate the alldigital environment, which maximizes the capabilities of many state-of-the-art products, such as the Abekas A64 and Microtime Vision 4 disk recorders, and of Quantel's Harry. Expect to see the emphasis on the all-digital studio to continue at SMPTE.


#### Video processing

Among the many things proven by each year's NAB and SMPTE shows is that there's always something new in the area of video processing products. Improvement in the versatility and number of features in this area has come to be expected as vendors continually improve their product lines.

Time base correctors have always been essential to video editing, but special effects are increasingly being included as well, a feature especially appealing to the lower-end user who may not be able to afford the more costly digital video effects systems. Frame and field freeze are popular, too. Improvements in the error-correction capacity—the window—and memory of TBCs and frame synchronizers are also ongoing among vendors, the end result being products that offer greater versatility and transparency.

Also among the trends are combination TBC/frame synchronizers, which can be switched between correcting video from VTRs to synchronizing video from remote feeds, or even doing both simultaneously. An example of this are the smart TBC/syncs that can sense when a satellite or other remote feed is originating from a time base incorrect source, andif so-automatically switch in the TBC function. Another feature found in smart TBC/syncs is automatic noise reduction. TBCs that can handle multiple video formats are also becoming more common, as are such features as velocity compensation and tape drop-out compensation.

# Production Power on Demand.



Order It Now. Or Add It Later.

The notion that you need to buy another expensive system every time you want to increase the PRODUC production capabilities of your facility is history.



PRODUCTION SERIES

With Pinnacle's new 2000 Series Video Work-Station", you can harness the digital video power you need, when you're ready for it.

Move from effects, to still-store, to paint, to 3-D, then animation—all in one box. And as future software options or updates are released, you can expand even further.

TM Pinnacle Systems, Inc

The beauty of it all is that, because of the extraordinary versatility and attractive pricing of Pinnacle's Video Work-Station, the quality of your productions becomes a function of the creative

abilities of your people, not the size of your annual equipment budget. Which is the way it should be. It's just one box. Ours. And yours. Call us at (408) 970-9787.

PINNACLE

SYSIEMS Pinnacle Systems, Inc. • Phone (408) 970-9787 Telex 362364 • Fax (408) 970-9798

# The good news is.

NEW YOR

LOS ANCELES

See us at SMIPTE Booth 1342

SYDNEY

OSAKA

DADIO

### Studio camera automation has arrived...the HS-110P.

The HS-110P automated pan/tilt head provides more effective utilization and distribution of production talent...and at a surprisingly affordable price.

Our highly repeatable servos and stiff mechanical design provide the same feel and responsiveness of a manned camera... absolutely essential for camera automation.

Four HS-110Ps, using our software driven Multi-Controller, provide a quality production with one operator. As an alternative, the HS-110P Heads can be controlled directly by a News Room computer via MultiController's serial input.

These features coupled with our Multi-Controller's "shot storage" and "motion learn" capability provide the director with complete and repeatable camera moves... with less staff and improved communications... resulting in a more efficient production and a lower operating budget.

> Automate for your future...now Call us for a demo. 914-358-8820

HS-110P features:

- Load capacity of 250 its
   Max. velocity of 90°/Sec
- Preset return accuracy of 18 arc seconds (0.03141" from 30 ft)
- Highly responsive servo design.

TOTAL SPECIRUM MANUFACTURING INC. a Avenue, West Nyack, NY 10994 er Service Card

SH CHOCH

Color correctors are also increasing in sophistication, with products that offer the flexibility of being able to color- correct parts of a picture without changing any other parts. Creative flexibility is another trend; control of hue, saturation, and luma for each of six color-bar vectors is a feature of Fortel's CC-1 color corrector.

Definitely worth noting in the area of video processing at the 129th SMPTE is the planned presentation of the David Sarnoff Gold Medal to Yves Faroudja, founder and president of Faroujda Laboratories. The company's development of its proprietary bi-dimensional comb filtering techniques, which have been licensed by many major manufacturers, is a significant video processing technology for the improvement of NTSC.

Another significant video processing technology to be seen at the show is the Ampex Zeus advanced video processor, which has recently won Emmy and Monitor awards for its improvement of the multigenerational capabilities of the one-inch Type C videotape format.

### Routing and master control

The move toward automation at many stations has refocused industry attention on routing, distribution, and master control equipment, which plays a vital part in automatic systems. In this regard, there's been disagreement over the data speed of the SMPTE/EBU "ES-bus" versus that of the Utah Scientific Dynabus communication systems, although this issue has calmed with the general realization that the two standards can be interfaced. This is not to say the controversy is dead, and it remains to be seen which system the marketplace will favor. An entire technical session will be devoted to lectures and discussions on the ES-bus.

New video signal standards such as component, digital, and HDTV have their own special routing and distribution requirements, and manufacturers have responded with new products designed for these formats. Dynair's new Dynasty 100 series routers offer up to 100 MHz in bandwidth, and both Dynair and Grass Valley Group offer fiber optic routing products, which continue to grow in popularity as broadcasters gradually discover the advantages of fiber. This discovery process should be aided by a full SMPTE technical session on fiber, which has been included to get broadcasters familiar with the technology.

Users' needs have also been addressed with routing products offering compactness, economy, easy expansion, security, and—as stated earlier—computer control. Automation has also had an impact on master control, leading to speculation that these switchers may someday require little if any human attention. In the meantime, provisions for MTS and SAP are also appearing as stations get into stereo and look ahead to simulcasting additional audio.

### Vehicles

Today's broadcast parking lot may hold separate vehicles for ENG, satellite newsgathering, remote sports production, or C-band uplinking. There are hybrids in each category, and you can, for instance, get a lively debate going in some quarters on the wisdom of using your SNV for ENG duties. Despite this, a combo ENG/SNG truck can be economically appealing, and an emphasis on vehicles capable of both functions has lately been made by some vendors.


Whatever wheels a station may choose, there's plenty of equipment—audio consoles, production switchers, TBCs—being designed with mobility in mind so a crew on the road need not go underequipped. This is the age of production mobility, and there's a vehicle for every purpose, though not all of them will be represented at the show.

SNVs are the most active vehicle area today, for reasons of popularity, newness, and the ongoing technical innovations needed to meet changing transmission and communication specs. For these reasons, SNVs will be in the vehiCtari's compact EC-201 SMPTE/EBU timecode reader is a natural for field or studio operation, and it costs only \$495. It offers 1/20 to 60X playspeed reading, 40 hour continuous use on battery power, and reshaping circuitry on the loop output.

This advanced reader features a full hexidecimal user bits display (with a holdbutton for edit logging), a -10 to +10 dBV input range, balanced XLR inputs/outputs, and includes an AC adapter, belt clip and batteries. It measures  $1.5" \times 4.2" \times 5"$  and weighs 18 oz.

Contact Otari at (415) 592-8311 for your nearest dealer. From Otari: Technology You Can Trust. Otari Corporation, 2 Davis Drive, Belmont, CA 94002.





Circle 150 on Reader Service Card

cle "limelight" at SMPTE, and will be displayed—in one form or another—at the show.

### Audio Synchs In Fueled by the popularity of MTS

Fueled by the popularity of MTS technology and the booming video post-production and audio sweetening markets, audio equipment is expected to play a major role at this year's SMPTE show.

MTS has had a particularly strong influence on new product designs. With all of the major networks engaged in stereo broadcasting to some degree (and, in the case of NBC, to a very large degree), the emphasis on improving the quality of broadcast audio is found in virtually every product line from consoles to microphones. At the same time, new consumer awareness about audio has resulted in better stereo mixes on film and video productions, which, in turn, has led to a dramatic increase of post-production assignments.

Such trends are likely to have a lasting impact on the broadcast and motion picture industries, especially as audio and video move together toward the digital domain. In the meantime, there will more audio equipment at SMPTE than ever before, with many new products specifically designed with audio-for-video applications in mind.

### Audio production

The ongoing demand for highquality film and video soundtracks continues to be the motivating force behind audio upgrades in television production studios and post-production facilities. At TV stations, the decision to implement stereo broadcasts often involves revamping the entire audio chain in order to accommodate the improved signal output. At the same time, more post-production suites are using digital audio recorders to meet both qual-



(BP-5 also available with 3 switchable high level inputs)

### In the United States:

RFD #4, Berlin, Montpelier, Vermont 05602 (802) 223-6159

### In Canada:

57 Westmore Dr., Rexdale, Ontario, Canada M9V 3Y6 (416) 746-0300

Circle 151 on Reader Service Card

ity and competitive standards.

A new development here is the recent arrival in some state-ofthe-art post-production houses of so-called "tapeless" digital production systems, such as New England Digital's Synclavier with its Direct-to-Disk option, which allows users to record digital audio soundtracks (along with SMPTE time code) on Winchester disks. Although such systems are significantly more expensive than analog-and even most digitalrecorders, they do eliminate the hassles associated with tape (e.g., sound degradation, splicing, and tracking problems) while adding advanced editing capabilities and instantaneous access to any recorded segment.

# A/V editing & synchronization

Expect to find a wide selection of audio synchronizers and editors at this year's SMPTE show, with many new players into the field, including such well-known manufacturers as Tascam and Fostex. The convergence of audio and video technologies in the studio has led to greater product integration and more user-programmable functions in the latest generation of these products, while software-based systems and competitive pricing policies have contributed to making the hardware more affordable.

Pricing still remains a priority issue with regard to digital audio editors-as illustrated by the demise earlier this year of Droid Works, whose Sound Droid was one of the most sophisticated and expensive digital editors on the market. Thus, manufacturers have sought to bring down hardware costs with the introduction of new modular packages and interfaces that increase product flexibility while reducing obsolescence. Advancements in digital control continue to be made as seen in products such as Image Video's modular AES-1000 system, which digitizes an analog signal and stores it while providing real-time editing and output. Also of note is the recent debut of interface boxes from Nagra and

others that allow video editors to manipulate audio signals as if they were video.

### Recording technology

With more TV and film facilities getting involved in audio production, the audio tape recorder (ATR) has become as much a studio essential as the routing switcher. Not surprisingly, the latest generation of analog ATRs integrate a multitude of features that make them especially well suited for such applications. For instance, user-programmable functions that significantly reduce the number of needed keystrokes are found on many new machines, as is 14-inch reel capability. Expanded interface modules, center-track time code, and user-selectable tape speed pairs also distinguish various new recording decks.

Perhaps the biggest news in analog recording technology is still last year's introduction of Dolby's Spectral Recording (SR) process, which is expected to have a dramatic influence on the future success of analog recording in view of the rising popularity of digital audio recorders. Dolby SR utilizes a unique algorithm that responds to variations and level changes throughout the signal spectrum to provide analog recordings and transmissions with a dynamic range and S/N ratio that rivals the quality of digital recordings (but at a fraction of the cost).

While both digital recording formats (i.e., the Sony-developed DASH and Mitsubishi's PD) have been received with considerable acclaim in the music recording industry, it would appear that, for the time being at least, the expense of digital tape recorders is still inhibiting their use at most film and video studios. However, one digital audio medium that is already arousing interest for portable audio-for-video assignments is the RDAT (Rotary Digital Audio Tape) format, which features three selectable sampling rates and cassettes approximately twothirds the size of their analog counterparts (providing up to two hours of recording time). Al-



Graham-Patten's new compact 608 edit suite audio mixer houses audio signals in a separate electronics frame and interfaces with most video editors.



Circle 152 on Reader Service Card

though Sony has announced its plans to market a portable DAT recorder with time code record and playback capability in the first quarter of next year, the future of professional DAT applications in the U.S. and elsewhere is still contingent upon the outcome of the current legislative battles.

### Consoles

Advancements in automation and modular design schemes continue to dominate audio console technology. The ability to store and recall board setups on floppy or hard disk has made computerized automation a much-sought-after console feature for MTS and video post-production applications.

This past year has seen several new and innovative approaches to automating the mixing process. For instance, Solid State Logic, which has received wide acclaim for its floppy-disk-based Studio Computer with Total Recall automation, introduced the G Series Studio Computer for use with all of its E Series consoles. The new system uses portable, compact 20megabyte data cartridges that can store up to 80 floppy disks' worth of information. At the same time. Harrison updated its Series X console with the company's VGA Ten interactive graphics subsystem for on-screen display and mouse manipulation of console functions. The Series X console also employs a dual automation system with mix data stored on Winchester hard disk and archival storage on floppy or optional cassette.

Modular designs that permit studios to configure their consoles to meet their specific needs are prevalent in most companies' lines. Sony's new MPX-2036, for example, is built on a 40-module frame that allows any module to function in any slot, permitting virtually any possible physical arrangement of console features. It also has facilities for an optional video interface that enables each of the console's VCA groups or selected inputs to be remote controlled by many of Sony's video editors.

Keep an eye out for a new breed of mixing console, specifically designed for TV post-production work, in which the audio signals are isolated from the mixing controls in a video switcher-type architecture. One such system, Graham-Patten's 608 edit suite audio mixer, is designed to be operated by a video editor with an an edit controller. Its edit system control provides manipulation of audio signals directly from the edit decision list or from manual operation, while the audio level is controlled by VCAs housed in a separate electronics chassis.

### **Microphones**

The rise in stereo TV production has had a dramatic impact on current microphone design. In addition to creating the market for matrix boxes, the two stereo miking techniques used for most MTS work—x-y and mid-side (ms)-are now being addressed by new microphone introductions. Expect to see many boom and hand-held mics with capsule assemblies accommodating one or both recording methods. At the same time, the influence of ENG/EFP has led to a slew of new wireless mic introductions. Judging from this year's NAB show, there will be several new FM diversity models shown with some manufacturers offering multitransmitter/receiver packages.

### Intercoms

Wireless intercoms are also in plentiful supply this year. Still, it's not enough for these units to be compact and rugged; audio quality is equally important. Thus, manufacturers have concentrated on improving signal control, with some units—such as Clear-Com's new Series 500 intercom beltpacks—incorporating digital logic control for all audio and signaling circuits. Flexibility is also an important issue here, as evidenced by Cetec Vega's "Q" Plus wireless intercom system,

The Telex LM-100 miniature lapel mic system			
TIN Ybut			
The LM-100 is an omni- directional condenser mike system which includes the tiny LM-101 microphone and Telex PS-10 in-line phantom power supply. This mike was designed for day-in and day- out professional use under the most adverse conditions. In environmental testing, the LM-100 performed perfectly in extremes such as below zero temperatures, snowy television interviews and on location in the boiling heat of a desert Hollywood movie set.	and quiet to prevent irritating clothing noise. A foam wind screen is available as an accessory for extra windy, outdoor use. For detailed information write Telex Communications, Inc., 9600 Aldrich Avenue South, Minneapolis, Minnesota 55420.		
The Telex lapel mike has a non-glare black finish and is supplied with three styles of mounting clips. The mike has a three foot cord terminated in a TA4F plug. This specially designed cord is extra supple	10 20 50 100 200 500 1k 2k 5k 10k 20k Frequency in Hertz Wide, flat, studio quality frequency response TELEX COMMUNICATIONS, INC		

Circle 153 on Reader Service Card

which accepts all types of headphones and dynamic or electret mics with a S/N ratio of 80 dB. Telex will also be on hand with a full line of studio and wireless intercom systems.

# Test & Measurement

Among the battles to be waged at this year's SMPTE will be a debate over what the industry really needs in the way measuring instruments. Some say downward pressure on prices will be the main consideration in new equipment, while others maintain that size and features will be the dominant concerns among broadcasters. Obviously the ideal piece of gear would be an inexpensive, high-quality instrument that is small and light and interfaces easily into the plant or remote vehicle. Stress on the word, ideal.

Attendees won't see the ideal

instrument but they will see a continuation of the very positive demonstrations witnessed at the 1987 NAB. One of the most active booths in that Dallas convention was the Videotek stand, showing its new combination waveform/ vector unit that offers other features as well. The model TVM 620, in addition to being a combo unit, has the ability to look at three filters simultaneously: flat, low-pass, and chroma. Further, addressing the size issue, this innovative device is housed in a half-rack width frame made possible by its microprocessor-based design. Also, tactile membrane control panels allow individual or combined viewing of parameters.

The TVM 620 is indicative of the trend toward smaller, and lighter, combined units. The obvious advantages include saving rack space and portability. Beyond price, because everyone wants things to be cheaper, space and features seem to attract a lot of attention. Quality and practicality are two additional considerations that manufacturers pay attention to when addressing the market. Microprocessor design and digital circuitry are contributing factors to the size/quality/feature parameters and contribute as well, in the long run, to more cost effective instruments. Then, of course, there is practicality.

Things are practical when they deal efficiently with the actual daily obstacles encountered in a facility. This means building instruments that will measure the other new technologies in the plant as they come into use. Here we see an intelligent approach by the people at Magni Systems. Their recently introduced model 1515 component and composite test signal generator seems to have accurately targeted a void in the industry as facilities operating around hybrid component/composite recording technol-



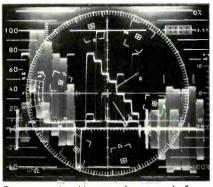
Circle 154 on Reader Service Card

### 129th SMPTE

ogies have scrambled for accurate and, perhaps just as important, easy-to-use instruments.

Once again this capability is due to the influence of the microprocessor and the abilities of sophisticated companies to take advantage of its strengths, optimized by carefully prepared software. Magni recognizes this and the company's approach to this technology market will be in evidence at SMPTE.

As the plant becomes more complex and the needs of monitoring and measuring become more diverse, combining features and capabilities may become more common. As software and hardware develop further, various technologies, such as the component/composite issue and digital circuitry will influence the test and measurement sector of the industry. In keeping with this, Rohde & Schwarz is expected to show its first digital TV oscilloscope with a high-speed 10-bit analog/digital



Demonstrating advanced features, the Videotek TVM 620 screen here displays its triple filter parade: 1H each of flat, low-pass, and chroma filter.

converter permitting resolution of 1/1024 of display height. Also possible, because of the digital circuitry, are features like electronically inserted graticules and tolerance masks.

Further advancing the cause of digital circuits in the checking field is Tektronix, bringing its VM 700. Shown in prototype at

the NAB, the unit should be in the advanced stages of user input and refinement, allowing the company to produce a product fairly close to its production form. For those not familiar with it, the VM 700 is an automated video measurement set geared toward automated transmitter checking. The design concept draws from the platform approach, allowing the company to take user concerns and incorporate them into the final product. Not only is the instrument slated for transmission checking, but full studio measurements are also possible, automatically. Manual determinations are available and the touch screen capability is a big plus for the test and measurement unit.

Whether it's digital circuitry, price, or performance this year's SMPTE showing will demonstrate the evolution of market concerns as engineers attempt to get the most out of the available features for the best price. BM/E



(215) 327-2292 TWX 710-653-0125 FAX (215) 327-9295 Circle 155 on Reader Service Card



SMPTE Exhibitor Listings

The following is a list of SMPTE exhibitors and their booth numbers

> Abekas Video Systems, Inc. 138 Adams-Smith 304 Adriene Electronics Corp. 2020 A.F. Associates, Inc. 312 Agfa-Gevaert, Inc. 816 AKG Acoustics, Inc 1940 Alamar Electronics USA, Inc. 1644 Allen Production Co. 2034 Alpha Audio 1146 ALTA Group, Inc. 1707 Amek Consoles, Inc. 1647 American Studio Equipment 1932 American Video Factory 2030 Ampex Corporation 130 Amtel Systems, Inc. 1742 Angenieux Corp. of American 1518 Anton/Bauer, Inc. 812 Anvil Coses Inc. 950 Aphex Systems Ltd. 350 Arriflex Corp. 1523 Asaca/ShibaSoku Corp. of Amer. 212 Aston Electronics, Inc. 2022 Audio Precision Inc 1816 Audio Services Corporation 650 Aurora Systems 938 Barco-Industries, Inc 1204 B & B Systems, Inc. 1910

#### DCS 2021

Belden Communications, Inc. 946 Bencher Inc 752 BHP loc 1726 Birns & Sawyer, Inc. 1516 Bremson Data Systems, Inc. 352 Broadcast Video Systems Ltd. 1713 Bruel & Kjoer 1453 BTS, Broadcast Television Systems 120 Cam-Lok Inc. 801 Conon USA 1116 Dwight Cavendish Company 201 CEI Technology 1818 Century Precision Optics 705 Cetec Vega 452 Christie Electric Corp. 1920 Christy's Editorial Film Supply, Inc. 552 A Chrosziel & Optex Ltd. 1253 Chyron Corporation 1434 Cine 60 Inc. 348 Cine Video Tech, Inc 1547 Cinema Products 148 Cinematography Electronics Inc. 1718 CineMills Corp. 907 Cipher Digital, Inc. 1417 Clear Com Intercom Systems 1724 CMX Corporation 930 Coherent Communications, Inc. 749 ColorGraphics Systems, Inc. 1007 Comprehensive Video Supply Corporation 109 Compu = Prompt 1102 Computer Prompting Corp. 848 Corporate Communications Consultants, Inc. 1316 Crosspoint Latch Coro 849 Cubicomp Corporation 1305 DeSisti Lighting/Desmar Corporation 1709 Digital Audio Research, Ltd. 1931 Digital F/X, Inc. 1400 Digital Services Corporation 1538 Di-Tech Inc. 1924 Dolby Laboratories, Inc. 118 Dorrough Electronics, Inc. 748 Dubner Computer Systems, Inc. 520 Dynair Electronics, Inc. 1201 Eastman Kodok Compony 530 ECHOlab, Inc. 1546 Editron USA, Inc. 1502 E-mu Systems 1812 Evertz Microsystems Ltd. 1349 Faroudja Laboratories, Inc. 1610 FGV Panthet 852 Film Processing Corporation 1232 FOR A Corporation of America 116 Forrel Inc. 920 Fostex Corp. of America 746 Frezzolini Electronics Inc. 418 Fries Engineering, Inc. 948 Fuji Photo Film of U.S.A., Inc. 312 Fujion, Inc. 309 Fumeo SPA 1447 Future Productions Inc. 1814 General Electric Co. 1324 Geocam Corp. 1643 G&M Power Products 2023 GMI America loc 1712 Alan Gordon Enterprises 909, 912 Graham-Patten Systems, Inc. 1730 The Grass Valley Group, Inc. 525 Gray Engineering Laboratories, Inc. 1616 James L. Grunder & Associates, Inc. 1142 Harris Sound, Inc. 1922

Harris Video Systems, Bdcst. Div., Horris Corp 1130 Harrison Systems, Inc. 914 HEDCO 707 Karl Heitz, Inc. 152 Hitachi Dersh American 538 Hollywood Film Company 406 Horronic Inc 1646 Ikegami Electronics (USA), Inc. 518 ILC Technology, Inc. 1407 Image Video Ltd. 502 Innovative Television Equipment 1301 Innovision, Inc 1714 Interactive Motion Control 1915 Jem-Fob Corp (formerly Franklyn R Beemish) 1942 The Hob Co 1906 J&R Film Cc /Goldberg/Moviola 507 NC/Paltex 542 Kem Elektronik Mechanik GmbH 900 K & H Products Ltd. Porta-Brace 505 Kintelk, Inc. 1642 Klieal Bros. Universal Stage Lighting Co., Inc 1447 Laird Telemedia 1049 Lake Systems Corporation 1309 LCI/Sync 2015 LEE Colorran 942 Leitch Video of America Inc. 709 Lenco, Inc., Electronic Division 445 Leonardo 2016 Lexicon Inc 1138, 1338 Listec Video Corp. 904 Lites Inc. 2024 LMC Peterson 1346 Lowel-Light Mfg., Inc. 442 LTM Corporation of America 546 Mogno-Tech Electronic Co., Inc. 112 Magni Systems, Inc. 1838 Marthews Studio Equipment, Inc. 1109 Merlin Engineering Works, Inc. 509 Micron Audio Products, Ltd. 402 Microtime Inc. 106 Microwave Radio Corporation 1507 Mideost Communications Corporation 302 Miller Fluid Heads (USA) Inc. 1550 Mitchell Camero Corporation 1542 Mitsubishi Pro Audio Group 142 Mole-Richardson Co. 535 Montage Group Ltd. 1945 Motorola Communications and Electronics, Inc. 2046 Moviecam F.G. Bauer GmbH 1150 Ernest F. Moy, Limited 1103 Multi Trock Magnetics 604 NAC Incorporated 1504 Nogra Mognetic Recorders, Inc. 612 NEC America, Inc. 316 LE Nelson Sales Corp./Thorn-EMI 100 Rupert Neve Incorporated 934 New England Digital 1412 Norris Film Products 653 North American Philips Lighting Corp. 602 Nova System, Inc. 1740 Nurad, Inc. 1409 O'Connor Engineering Laboratories 735 Oderics Inc. -Broadcast Division 1720 Omicron Video 800 Opticol Disc Corporation 550 Osram Corporation 1438 Otari Corporation 702 Pocific Radio Electronic. Inc. 1347 Paco Electronics USA, Inc 601

Panasonic Broadcast System Corp. 924 Pannania International Imports 1936 Perrott Engineering Labs. Inc. 1340 Photo Micro Systems Ltd 1604 Pinnocle Systems, Inc. 1004 Plastic Reel Corp. of America 416 Preston Cinema Systems, Inc. 1733 Q-TV 504 Quanta Corporation 248 Quantel 1125 Ronk Cintel Inc. 1134 Rank Precision Industries Inc. 512 Research Technology International 922 R.F. Technology, Inc. 548 Riviera Broadcast Leasing 1405 Rohde & Schwarz/Polarad 2012 Rosco aboratories loc 1510 Ross Video Limited 1921 Sachtler Corporation of America 1320 Schneider Corporation of America 1449 Schwern Technology 450 Scientific-Atlonta, Inc. 306 Sescom, Inc. 1706 Shure Brothers Incorporated 1745 Sigma Electronics, Inc. 1104 Skorel Corp. 1930 Solid State Logic Inc. 1123 Sony Communications Co., Sony Corp. of America 124 Sound Ideas 300 Sound Technology, Inc. 1408 Soundmaster International Inc 1047 Soundtracs plc 1938 Spectro Cine Inc 1252 Spectra Image, Inc. 1836 Steadi-Film Corp. 1202 Sreenbeck, Inc. 1326 Strand Lighting 102 Superedit, Ltd. 2013 Sylvania Lighting 1020 34 438 TASCAWTEAC Corporation of America 1525 Teccon Enterprises Ltd. 947 Technical Film Systems, Inc. 1050 Techniform 2014 Tektronix, Inc. 1330 Telemetrics, Inc. 400 Telepak San Diego 253 Telescript Inc 1716 Telex Communications, Inc. 600 Tentel 1152 Tiffen Manufacturing 1738 Triconcper 1100 Trompeter Electronics, Inc. 1307 TSM (Total Spectrum Manufacturing, Inc) 1342 Ultimotre Corporation 1806 United Ad Label Co. Inc. 500 Ushio America Inc 252 Utah Scientific Inc. 1112 Vertigo Systems International Inc. 1736 Video Design Pro 1908 Video Services Unlimited 1808 Videomedia SED Inc. 700 Videotape Products, Inc. 1912 Videotek, Inc. 1317 Vinten Equipment Inc. 902 WaveFrame Corporation 1552 Wide Range Electronics Corp. 2036 The Winsted Corporation 805 Zexcom Corp. 648 ZONAL By Mog-Zon Inc. 1608



# Action video with film clarity from the CCD camera with electronic shutter

When the action heats up and the sun beams down, put your finger on the electronic shutter of the SP-3A. It stops the action at speeds up to 1/2000 second fast enough to give you stunning slow motion or freeze frames with the clarity of 35mm slides.

The SP-3A incorporates an electronic shutter function in its CCD chip design. Five shutter speeds give you the flexibility to record any action with outstanding results. The CCD chip works wonders with dynamic resolution.

Don't worry about burn-in, comet-tailing or smear. Shoot into the sun with impunity. Kick in the black stretch function and get all the detail in backlit scenes. Indoors or out, good light or bad, the SP-3A performs to the most exacting professional requirements.

### THE NEW ENG/EFP STANDARD

The compact, lightweight SP-3A stands up to tough onlocation assignments. It's the CCD camera of choice for one of the largest network news organizations in the USA.

As a camcorder, the SP-3A accepts either Betacam or M-II 1/2" format integral VTRs. You can also configure it for standard NTSC output or remote control via multi-core or triax cable. Betacam is a registered trademark of Sony Corp.

Make sure you're equipped to take your best shot on every assignment. Use the SP-3A CCD broadcast camera with fivespeed electronic shutter. For more information, call NEC today.

NEC America, Inc. Broadcast Equipment Division, 1255 Michael Drive, Wood Dale, Illinois 60191 Tel: 312-860-7600





# FCC Rules & Regulations Minority Ownership Updates

### By Harry Cole, Bechtel & Cole, FCC Counsel

Several months ago, all broadcasters received a surprise package from the FCC—a "Minority Ownership Report" seeking information about the ethnic, racial, and gender characteristics of station owners. Although the deadline for completing and filing the form was April 30, 1987, various circumstances occurring after the preparation of this article may have postponed that deadline or, possibly, caused the Commission to withdraw the form. Nevertheless, the issuance of the report form in the first place, together with a recent Supreme Court case on affirmative action, suggests that an update on the Commission's minority ownership policies may be in order.

As you will probably recall, the FCC has not always warmly embraced the concept of considering race or gender in connection with broadcast licensing. Fifteen years or so ago, in fact, it specifically declined to do so. However, the U.S. Court of Appeals for the District of Columbia Circuit told the Commission in 1973 that the FCC should treat an applicant's minority ownership as a "plus factor" in the overall comparative process. The Court of Appeals was acting under the assumption that minority ownership would in and of itself lead to program diversity; in the Court's view, such diversity was a goal toward which the Commission should strive.

The Commission thereupon gradually developed a number of policies intended to expand the incidence of minority ownership. Pursuant to the Court's instruction, the FCC formulated a method for assessing "merit" or "plus factors" for minority ownership as part of its comparative evaluation of competing applicants. In 1978, perhaps as a result of its political (*i.e.*, Democratic-controlled) composition at the time, the Commission went further, creating the "minority distress sale" and the tax certificate policies. While neither of those policies had been suggested by the Court in 1973, the Commission simply extended the Court's reasoning.


### Getting the edge

In effect, the FCC treated the assumed minority ownership/program diversity nexus as justifying further efforts to increase minority ownership efforts separate and apart from the comparative process. Moreover, at approximately the same time the Commission expanded the comparative element by including female ownership among the categories of "minority ownership," which would be entitled to "merit" or preference of some degree. While the female preference was clearly stated to be of less significance than the preference to be awarded racial or ethnic minorities, it was still sufficient to give, in most instances, a female-controlled applicant an edge over a nonminority, male-controlled applicant.

These minority ownership policies were in place for a period of years. The Commission did make efforts, in occasional individual cases, to discourage "sham" minority or female applications-that is, applications in which the owners are claimed to be minority or female individuals, even though it turns out, upon closer scrutiny, that those individuals are merely serving as "fronts" or "puppets" for nonminority males attempting to take advantage of the preferences available to minorities. However, at no time did the Commission ever challenge the validity of the assumption that started off the whole minority preference notionthat minority ownership leads to program diversity. And indeed, as recently as 1984 the Commission successfully argued to the Court of Appeals that its comparative preference policy was fully valid for that reason.

Times change, though, as do courts and Commissions. In 1985 a nonminority male lost a comparative proceeding to a nonminority female solely as a result of the female preference. In his appeal of that decision (entitled Steele v. FCC), the male challenged the constitutionality of the female preference in court, and, to the surprise of many, a three-judge panel of the U.S. Court of Appeals for the District of Columbia Circuit concluded that the female preference was unconstitutional. Over a strong dissent from Chief Judge Wald, Judges Tamm and Scalia (yes, the same Judge Scalia who was subsequently elevated to the U.S. Supreme Court) found that there was absolutely no basis for the assumed connection between female ownership and program diversity. In his majority opinion, Judge Tamm struggled to distinguish the female preference from the minority preference, probably because he recognized that that preference had been forced on an unwilling Commission by the Court itself in 1973, and had been reaffirmed by the Court in 1984. As Judge Wald noted in her dissent, however, it really is impossible satisfactorily to distinguish the female preference from the minority preference.

Although the Commission had initially defended the female preference policy before the Court, it seemed willing to accept Judge Tamm's opinion without a fight. This is probably because the Fowler Commission, motivated by the Reagan



### SONEX kills Tom Hannaford, Dixieland Productions, Atlanta, GA background noise beautifully.

SONEX is a special acoustic foam that absorbs noise four times better than acoustic tile or carpeting. It makes you sound like a pro — inexpensively — because your voice comes across clear, clean, and intelligible. Use SONEX for video, remote conferencing, voice-overs, radio communications, audio production, or anywhere else you need to sound crystal clear. Kill background noise beautifully — and save the true sound — with SONEX. Send for all the facts. SONEX is manufactured by Illbruck and distributed exclusively to the pro sound market by Alpha Audio.



Acoustic Products for the Audio Industry

Circle 158 on Reader Service Card

# Winsted





SUPER DENSITY SYSTEM



PULL-OUT SYSTEM
For Free Full-color FULL LINE CATALOG
Write or call toll-free

## space-saving tape or film MOVABLE STORAGE SYSTEMS

Organized, efficient storage for all types of film and videotape. Sliding cabinets move effortlessly on lowprofile tracks for easy access and maximum storage capacity in limited space. Available in a variety of designs and sizes, with 5" to 36" depths, to suit your special storage needs. All steel construction.

800-447-2257

### FCC Rules & Regulations

administration's general antipathy toward affirmative action programs, viewed Judge Tamm's opinion as consistent with the current FCC's position. In other words, while the Commission under Chairman Fowler had continued to apply the minority ownership policies, its heart may not necessarily have been in that effort. When Judges Tamm and Scalia threw out the female preference policy, they were thus very likely doing the Fowler Commission a favor by eliminating a policy which the FCC may not have approved but which it probably felt itself politically incapable of abandoning on its own.

### Decision en the banc

The Commission could not, however, get itself taken off the hook quite so easily. The female applicant asked the entire U.S. Court of Appeals to review the case *en banc*, and it agreed.

In September, 1986, the FCC finally filed its brief in the en banc aspect of the Steele case. In that brief the Commission took the position that both the female preference and the minority preference were unconstitutional to the extent that no actual connection had ever been established between minority/female ownership and program diversity. The Commission attempted to avoid arguing that such preferences would in any event be unconstitutional: rather, it took the position that it had never compiled an adequate supporting record to assure the policy's constitutionality and that, as a result, the policy must be deemed unconstitutional unless and until such a record is compiled. The Commission asked the Court to send the case back so that it could attempt to compile such a record. The Court agreed and last December the Commission initiated a proceeding with the goal of determining whether the minority ownership/program diversity concept exists.

In connection with that proceeding, the Commission developed the "Minority Ownership Report" form that was mailed out to licensees in March and April. Reports around Washington indicate that the form as the FCC originally drafted it simply requested information about the minority characteristics and/or gender of each licensee, without reference to the type of programming provided.

In any event, shortly after the form was mailed to licensees, the Office of Management and Budget (OMB) got into the act. OMB must approve all FCC forms, and it did initially give its approval. However, it turns out that its approval was based on assertions made by the FCC to OMB that completion and submission of the form would be strictly voluntary. If you have seen the form as it was actually sent out, you realize that its submission is (according to the form) required. NAB called this to OMB's attention, and OMB decided to take another look at the form. The upshot was a letter, sent by OMB to the Commission in early April, in which OMB specifically advised the Commission that the form would be approved only

Circle 159 on Reader Service Card

THE WINSTED CORPORATION

10901 Hampshire Ave. So. • Minneapolis, MN 55438

TELEX: 510-601-0887

if its submission was voluntary and if all forms submitted would remain confidential.

### **Other affirmative actions**

Meanwhile, elsewhere on the affirmative action front, the Supreme Court issued a decision (Johnson v. Transportation Agency, Santa Clara County) in late March with respect to an affirmative action program adopted by the transportation agency of Santa Clara County in California. That program had been applied to give a woman a job over an equally qualified man. The man challenged the validity of that affirmative action program under Federal civil rights legislation, and the Supreme Court affirmed the validity of the program. Upon its release this decision was hailed as a major step for affirmative action, and it probably is just that. However, the decision does not provide any solid indication of the validity of the FCC's minority and female ownership policies. The Johnson case was brought solely under Title VII of the Civil Rights Act. For reasons that are not at all clear, the plaintiff in Johnson never challenged the affirmative action program's constitutionality, and thus the Supreme Court did not have that issue before it.

This is an important aspect of the Johnson decision that some observers (particularly nonlawyers) fail to appreciate. As the Court makes clear, Title VII of the Civil Rights Act was intended to encourage private employers to take affirmative steps to increase minority and female employment in areas where, historically, such employment had been minimal or nonexistent.

That is, the Civil Rights Act was intended, as the Court sees it, to serve a remedial purpose by encouraging private, as opposed to governmentally-mandated, actions. The Court reasoned that it should be reluctant to take any steps that might undermine that Congressional intent. Since the affirmative action program in question appeared to the Court to be reasonable, and since the successful applicant's gender was only one of a number of factors taken into account, the Court decided the program was consistent with Title VII.

The bottomline on all this is that the real bottomline—whether the FCC's minority/female ownership policies will survive—is still far from clear. While the Commission continues to indicate its desire to conclude the *Steele* inquiry in short order, the complexity of the questions at issue there may frustrate the FCC's wishes in that regard.

For the time being, then, the situation is likely to remain in its present, unresolved state. One case concerning the constitutionality of the FCC's "minority distress sale policy" is awaiting decision before the U.S. Court of Appeals for the D.C. Circuit as of this writing. If the Court there chooses to reach the constitutional issue, we all might have a better idea of where things are likely to be going on the FCC's affirmative action front. BM/E



# Precision Transfer

LAIRD optical multiplexers provide high quality, maximum reliability telecine operation in a variaty of configurations.

The model 5300 offers up to 3 selective film image inputs for televising by a single pamera. Uniplexer and diplexer models for single and dual input operation, and a complete selection of peripheral telecine ecuipment are also available.

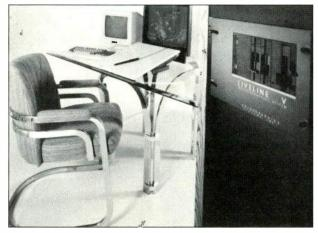
LAIRD telecine systems provide an "instant' vertical wipe image transfer. Precision optics insure excellence in all color TV applications.

Call us today for more information or for assistance in configuring your telecine system requirements.

Circle 160 on Feader Service Card

THE TELEMECIA COMPANY Laird Telerredia, Inc. • 2424 South 2570 West Salt Lake City, Utah 84119 • (801) \$72-5500

# **New Equipment**



# ColorGraphics Intros LiveLine V

ColorGraphics has announced the introduction of the LiveLine V, a 32-bit weather graphics system that offers upgrades for users of the LiveLine III and IV systems. New system features include 24bit per pixel image generation; 32-bit overlay animated graphics; two-plane, color cycling, and event recording animation techniques, with realtime animation as an add-on option; expanded satellite looping; and automatic base map generation of five views of any geographical area from the system's database.

List price for the system is \$69,900. For upgrade information, contact ColorGraphics at (800) 248-1050

Circle #200 on Reader Service Card



# Gotham Audio Has Port-A-Flex System

Available from Gotham Audio is an integrated system of rugged portable audio troubleshooting units, called the Port-A-Flex system. Currently composed of seven field units, the system features internal or external power sources, balanced inputs and outputs, and XLR and GPO jacks and connectors.

Pictured here is the compressor/limiter; other units include a one-to-four DA, monitoring unit, one-to-four headphone splitter, hi-fi to XLR interface, low/high-pass filter, and stereo distribution splitter.

Circle #201 on Reader Service Card

# Evertz Debuts Emulator/ Chaser

Evertz Microsystems, Ltd., has announced the new Emulator/Chaser devices for audio-for-video applications. The Emulator is an audio transport interface that allows ATR control from a video editing system. Using the Emulator, multitrack audio edits are automatically performed in sync with video. The unit is currently available in Sony BVU/BVH/BVW and CMX I<sup>2</sup> formats.

The Chaser is a time-code based chase synchronizer, developed principally for post-production. The unit continually reads edit code from the two tape machines during editing and maintains a constant time relationship, between the two by servoing the slave machines transport functions. In addition, three different sync modes—framelock, phase-lock—and auto-lock, provide extra flexibility.

Circle #202 on Reader Service Card



# TBC/EFX Unit from Prime Image

Prime Image, Inc., announces the Dub•TBC+, a component dub time base corrector with digital effects, including posterization, sepia tone, and mosaic. The unit is compatible with component Y/C-688 type, R-Y/B-Y, and NTSC composite video signals, and, in addition, can transcode between these formats.

List price is \$6200; \$5200 without effects. Circle #203 on Reader Service Card

# Microdyne Sat Receiver Bows

New from Microdyne is the 1100-BKR compact satellite video receiver, which meets or exceeds EIA RS-250B specs. The unit, which receives broadcast signals from any C- or Ku-Band satel-

# Doing it right Doing it now



# Odetics delivers cart machines not empty promises



Call toll free 800-243-2001 or 714-774-2200 Circle 161 on Reader Service Card lite transponder, features two tunable audio subcarrier demodulators with 10 kHz step tuning and automatic audio subcarrier deviation compensation for elimination of distortion due to overdeviation.

Other features include four selectable IF bandwidths, front panel tuning in 1 MHz steps, and compatibility with VideoCipher and BMAC scrambling systems.

Circle #204 on Reader Service Card

# NTSC Decoder from Innovative Tech Works

A new low-cost decoder unit, which allows users of computer graphics cards with RGB "frame grab" inputs to capture NTSC composite video signals from a tape or other NTSC source, has been announced by Innovative Tech Works. The primary use for the decoder, according to the compony, will be in conjunction with the Targa and Vista series of graphics controllers.

The external unit accepts NTSC signals and converts them to RGB and SYNC signals. With full 4.5 MHz bandwidth, the picture quality produced by the decoder is high—controls are pro-



camera operators who need to carry accessories and need hands free for camera work. Shown above is the basic pack. Additional side pockets are available to customize to your needs. Call for more information.



Circle 163 on Reader Service Card

vided to adjust hue, brightness, contrast, and color saturation, much like a home video receiver List price is \$695.

Circle #207 on Reader Service Card



# SP-6 Console from Wheatstone

New from Wheatstone Corp. is the SP-6 stereo production console. The SP-6's line input channels feature full machine control and remote module status ports. In addition, mic channels include tally and remote on/off ports as well as full control of multiple stereo and control room mutes, interrupts, tally, and talkback.

Other features include automatic and manual timer modes, clocks, and full function tape remotes. The SP-6 is available in either eightbuss multitrack radio format of four-stereo subgroup television format.

Circle #205 on Reader Service Card


# Telemetrics with Beta/M-II Adapter

Telemetrics, Inc., has unveiled a new adapter device that automatically allows M-II format portable VTRs to be plugged into the existing recorder position on professional Betacam cameras, including the Sony BVP series.

With no modifications or interconnect cables the Model TM-8615 adapter can be bolted right to the camera unit. A quick disconnection restores the original all-Beta combination.

The unit comes with a standard battery bracket the accepts a battery or AC adapter. List price is \$1900.

Circle #206 on Reader Service Card



# psssssst! . . . . dirty pictures?

Get the new Harris 642 or 634 Frame Synchronizer for high quality freeze frames, exceptional digital noise reduction, and clean, stable synchronization...even from dirty inputs!

When it comes to TV, dirty pictures are a turn-off. Especially to your viewers. But with the all-new, economical **Harris 642** Frame Synchronizer/TBC, you can launder even the dingiest source material. And that's not all...

The 642 lets you easily take non-synchronous signals from networks, microwave links, satellites and VTRs and use them as though they were locally originated. A dual input system with separate modes for frame synchronization and time base correction combines all the flexibility you'll ever need—in *one unit*. It can switch cleanly from a satellite feed to a ¾-inch VTR. It time base corrects at 25 times shuttle speed, and it's even designed to interface for audio synchronization!

Add special options for even more creative control. If you select *Smart Noise Reduction*, you can automatically apply up to 12 dB of noise reduction to incoming video that needs special attention. The precision *Freeze Frame* works in either the synchronization or time base correction mode.



FOR YOUR INFORMATION.

The **Harris 634** will synchronize and time base correct both Component RGB and Composite NTSC video sources.

Harris' exceptional digital noise reducer allows up to 10 dB of independent luma and chroma noise reduction.

Full-bandwidth picture freeze increases production versatility by providing front panel selectable field or frame freeze.

The RGB output of the 634 can be used as an input to a down-line color corrector or NTSC encoder.

All this!...Plus the capability of accepting either 3-cable or 4-cable RGB inputs, makes the Harris 634 ideal for Telecine and other production applications.

For more information on either the Harris 642 or 634 Frame Synchronizer, contact Harris Video Systems, 960 Linda Vista Ave., Mountain View, CA 94043 415/969-9100.

Circle 162 on Reader Service Card



# THE FURTHER WE GO, **THE FURTHER YOU GO.**

At Thomson-CSF we've been pioneers in developing the use of high-power tetrodes in transmitters for more than 70 years.

Over the years we've stayed ahead with such developments as Pyrobloc<sup>®</sup> grids and the Hypervapotron<sup>®</sup> cooling system.

We offer: A complete line of tubes for radio broadcasting applications from FM to

the most powerful SW and LW transmitters the quality of our 500-600 kW tubes has been amply demonstrated in 15 years of service in over forty transmitters worldwide.

High power radio broad- ( casting tetrodes up to	
1.2 MW.	

A complete line of power grid tubes and their associated cavities for UHF/VHF TV transmitters. Thanks to their efficiency, reliability and tight tolerances, systems makers can offer their customers substantially more cost-effective products.





Canada: MONTREAL-DUEBEC Tx 5560 248 TESAEL MTL



United-Kingdom : BASINGSTOKE Tel (44 256) 29155 Tx 858 865 TESAFt G

Deutschland: MUNCHEN

AND DEVICES CORPORATION 550 Mount Pleasant Avenue P.O. Box 6500 DOVER, NEW JERSEY 07801. Tel. : (201) 328-1400. TWX : 710987 7901.

THOMSON ELECTRON TUBES

France : BOULOGNE-BILLANCOURT T# THOMTUR 200 772 F

High efficiency space TWTs (including 50 W and 100 W Ku-band for next genera-

tion DBS Satellites)

A complete line of klystrons and TWTs

And we also produce high-resolution

In radio and television, telecommunica-

for ground stations and space TWTs for

direct broadcasting satellites (DBS) designed

image pick-up tubes and devices (CCDs),

and high-luminosity CRTs for top range

tions, military and civil aviation, as well as

in a wide range of scientific and medical

applications, Thomson-CSF know-how gets

The world's most powerful tubes for radio

Earth station tunes up to 18 GHz (1.5 kW) or to 3.35 kW (6 GHz).

to last for at least a decade.

professional applications.

your systems moving. Fast.

THOMSON-CSF

ELECTRON TUBES

and TV broadcasting.

España : MAORIO Tel (34:1) 405 16 15 Tx 46 033 TCCE E U.S.A. : DOVER 1400 rei (1-201) 3281 TWX 710967 79(

Belgique : BRUXELLES Tel (32-2) 648 64 85 Tx 23 113 THBXL B



Brazil : SAD PAULD Tel. (55-11) 542 47 22 Tx (011) 24 226 TCSF BR

Japan : TOKYO lel (81-3) 264 63 46 Tx 2 324 241 THCSF Circle 156 on Reader Service Card

OLARIS 5576

# **Business Briefs**


In the news at **Ampex** is the recent equipping of the Brooklyn College Television Center of the City University of New York (CUNY) with \$1.2 million worth of Ampex post-production equipment. The Center purchased a full "Creative Command Center" package: five VPR-3 Type C VTRs, an AVC Century switcher, an ACE editor, ADO 2000 efx, and AVA-3 video art system. According to the Center's CE and director, Gordon Fiat, the CUNY's 800 + production students will "train on the best equipment in the industry. And because it is the same equipment used in the industry, our students graduate with a tremendous advantage."

**ZBS Production**, of Fort Edward, NY, producer of innovative radio dramas for 15 years, has recently debuted *Dreams of Rio*, a 13-part fantasy/comedy. Producer/writer Tom Lopez and composer Tim Clark spent one month recording ambient sounds for the series on location in Brazil using a **Sony PCM-F1** recorder and **Sennheiser** 416 and Tram microphones.

Expectations are running high at Panasonic Broadcast Systems that shipments of MII VTRs. which ran at about 1000 units in the first quarter of 1987, will top 2000 by the third quarter of this year. And a good deal of the sales will be to corporate/ industrial users. "Our MII sales have been exceptional," said President and CEO Stan Basara. "We are now seeing an upsurge of MII sales to the corporate industrial area ... our sales are almost fifty/fifty between broadcasters and business production."

VTE Television, a locationproduction company in Hollywood, has taken delivery of six Sony BVP-360 studio/field cameras. The company has incorporated the new cameras into its four mobile units, used primarily for sports and concert coverage. According to Mary Roney, director of marketing for VTE, the camera's flexibility of design and operation figured heavily into the selection.

Two AM stations, KKLQ in



**Planning to expand** its tape producing capabilities by 40 percent starting next year, Sony currently makes video and audio tape in its 750,000 square foot facility in Dothan, AL. Sony Magnetic Products, Inc., has invested \$140 million in its plant, allowing the company to coat, cure, slit, and package audio and video tape as well as 5.25-inch computer floppy disks.

The yearly production volumes are running at 60 million video-cassettes and 65 million audio cassettes. Tape for <sup>3</sup>/<sub>4</sub>-inch U-matic as well as VHS and Beta consumer markets is currently being manufactured at the plant. Cassette shell moulding and assembly are also performed on-site.

Currently, one-inch and Betacam tape is being manufactured in Japan, and it is undecided how much if any, of these products will move to Dothan, the world's largest tape producing facility.

San Diego and WSSH in Boston, have recently begun broadcasting in stereo with the addition of Kahn/Hazeltine AM stereo transmission equipment. KKLQ, formerly a C-Quam station, has reported quality reception as far away as the northern suburbs of Los Angeles ... The latest product acquisition at Editel/Chicago is an Abekas A53-D video effects system. Editel editor Tom Pyers says the unit will assist in quicker effects generation for the facility's many broadcast and corporate clients ... Varitel Video in Los Angeles has opened a new digital graphics studio centered around its new Quantel Harry recorder/controller. The Harry, in conjunction with one of Varitel's electronic paint systems, an Encore 3D efx system, and an onthe-way Sony DVR-1000 digital

videotape recorder will form the heart of a state-of-the-art component digital studio.

In sat news, Wold Communications has just announced its first major expansion since a recent corporate recapitalization. The company has acquired the New York videotape duplication facilities of Reeves Teletape at Kaufman Astoria Studios. The new facility, renamed Wold Teletape, will help beef up the company's tape bicycling distribution system. In addition, Wold Communications has signed a threeyear agreement with LBS Communications, Inc., whereby Wold will exclusively coordinate the satellite and videotape distribution of all LBS programming. LBS syndicates Tales from the Darkside and The New American Bandstand.

### ertisers Index 4

	ige Ci Io.	rcie No.
AKG Acoustics Alpha Audio Ampex Corp./MTD Angenieux Corp. of America Audio Technologies	90 64 67	158 138 139 154
Belar Electronics Bryston Vermont Ltd BTS Broadcast Television Systems	82	152 151 142
Camera Mart, Inc., The Canon USA, Inc. Canon USA, Inc	. 11	119 106 131
Datatek Corp Delta Flectronics Dictaphone Corp Digital Services Corp Digital Video Systems	54 42 27	130 132 127 117 120
Eastman Kodak Co Eastman Kodak Co Express Tower Co	76	143 145 135
Fidelipac Corp Fuji Photo Film USA6	2-63	101 137
Grass Valley Group, Inc., The Grunder & Assocs., James GTE Spacenet Corp.	. 20	104 113 134
Harris Video Systems	. 95	162
Ikegami Electronics (U.S.A.), Inc 4	4-45	129
JVC Company of America JVC Company of America		103 105

Page C Manufacturer No.	Circle No.	
JVC Company of America	107	(
K & K Products Ltd94	163	F
Laird Telemedia	160 165- 166 123	
Magna-Tech Electronics Co., Inc	126 112 108	
NEC America, Inc	141 157 133	
Odetics	161 150	
Paco Electronics U.S.A.,Inc.32Panasonic BroadcastSystems21Panasonic BroadcastSystems22-23Panasonic IndustrialCo.68-69Pinnacle Systems78Pinnacle Systems79		
SAI	LES	OF
Eastern States 295 Madison Avenue New York, New York 10017 212-685-5320 Telex: 64-4001 Michael Dahle Denise Lalonde	Avenue New Yo Central 33 East Cer Suite 12F Chicago, IL (312) 664-0 Gene Kins	<b>State</b> dar St. . 60611 1572
Europe/United King	gdom	

33A Station Road North Harrow Middlesex HA2 7SU England (01) 427 9000 Telex: 21289 **Ric Bessford** 

Page C Manufacturer No.	ircle No.
Quantel	116
Roscor Corp	144
Sanix Corp.51Schneider Corp. ofAmerica31Shibasoku77Shure Brothers Inc.16Shure Brothers Inc.43Sony BroadcastProducts Inc.Products Inc.2-3Sony Broadcast ProductsInc.Inc.34-35Sony Pro VideoCov. 3Specialty Vehicles Inc.61Struder Revox America,Inc.Inc.Cov. 2	118 121 146 109 128 — 164 136 100
Techron IndustrialProductsTelex Communications4Telex Communications39Telex Communications84Thomson-CSF96Total Spectrum Mfg80	111 102 125 153 156 149
Videotek	110 155
Ward-Beck Systems Cov.4 Winsted Corp	 159

# OFFICES

fork, NY 10017 Telex: 64-4001

States

#### Western States

12333 South Saratoga-Sunnyvale Rd. Suite C Saratoga, CA 95070 (408) 996-7300 William H. Sleight

#### Japan/Far East

2-14-20, Minami-Aoyama, Minato-Ku, Tokyo 107 Japan (03) 405 5118 Telex: 2427388 Fax: (03) 401-5864 K. Yamamoto Y. Yozaki



When it's time to move up from U-matic, move up to U-matic.

Some video experts would have you believe that the only way to upgrade your video equipment is to throw it out and start over.

At Sony, we see it differently. And you will too when you see the new TYPE VII and TYPE IX series of U-matic players and recorders.

Not only are they compatible with your existing U-matic equipment, they offer performance that until now you could only get at twice the price. For starters, you get SP technology on the TYPE IX models, which means superior picture quality on both originals and copies. You also get a new form of absolute address called Frame Code. As well as a computer interface which lets you preset players and recorders to start and stop at certain times.

More impressive, however, is the price. We've designed these U-matics to fit into your budget as easily as they fit into your facility. To learn more about TYPE VII and IX. or to attend a Sony video workshop, please write to Sony, P.O. Box 6185, Department U-4, Union, NJ 07083.

With U-matic, moving up to a new standard in video could be as simple as opening a box and plugging it in.



**Professional Video** 

© 1987 Sony Communications Products Co., a division of Sony Corp. of America, 1600 Queen Anne, Teaneck, NJ 07666.

# Made to Measure!

Ward-Beck extended range meters are tailor-made specifically for the broadcast industry. These instruments measure audio levels over a sensitivity range of 80 dB with one continuous detented control.

The self-powered, 3<sup>1</sup>/2" rack mounting units include LED status readouts and offer the choice of VU only (M405F), or dual VU/PPM (M405D) scales. The unique portable M405, with rechargeable ni-cad batteries, gives additional convenience and flexibility for measuring systems levels on a totally floating basis in those hard-to-get-at places.

seelen and

RANCI

"(ilililitit, 7)

 $\bigcirc$ 

WES

WBS

405F

The M405 Series . . . traditional Ward-Beck quality, carefully made-to-measure!



First by Design. Ward-Beck Systems Ltd. 841 Progress Avenue, Scarborough, Ontario, Canada M1H 2X4. Tel: (416)438-6550. Tlx: 065-25399.

H ANS