

Get the professional look from helical-scan Ampex **VPR-7950** It's that good!

A super-sharp teleproducer can see the superior quality of a VPR-7950 picture compared to one from any other 1" recorder.

What is a VPR-7950?

The world's highest performance 1" color/monochrome, helical-scan videotape recorder. It incorporates the same advanced design features of the Ampex VPR-7900 and the TBC-790 time base corrector in a handsome, highly functional console.

Video waveform and picture monitor selector switches may be used together or independently. An eye-level panel includes both monitors as standard equipment and an optional vector display scope.

The VPR-7950 is a complete recorder/reproducer which features: Very high carrier mode (7-10 MHz) for exceptional quality in color dubs even down to 3rd and 4th generations; 5th, in black and white.

□ Precision, fast, *total*, electronic insert and assemble editing from any signal source.

□ Internal digital reference system that includes a horizontal lock servo, frame lock and vertical interval switching.

□ Three independent tracks (single video – dual audio), each of which can be used, altered, edited or replaced at any time.

□ High efficiency ferrite video head with 500 hour warranty and the fastest, simplest replacement system ever devised.

□ Capstan controlled high speed tape cycling modes, velocity loop tension servo, direct coupled drum servo, minutes and seconds coun-



ter, monitor amplifier and cue microphone.

In developing the time base corrector, Ampex engineers discarded current technology and took a new



AmpexVPR-7900 recorder/reproducer with TBC-790

Circle 100 on Reader Service Card

digital approach to time base correction that affords the most stable video signal ever produced by a helical-scan recorder. It produces clean fades, lap dissolves and special effects as well as dubs of edited material of outstanding quality to 1" and $\frac{1}{2}$ " videotape recorders, quadruplex recorders and transfers to film.

Like the VPR-7950, the combination of the VPR-7900 and TBC-790 produces recording capabilities that meet all standard broadcast requirements. The TBC-790 may be purchased with the VPR-7900 you may now own. The VPR-7900/TBC combination is portable enough for use as a mobile unit for location work. Tapes made on the VPR-7900 are completely interchangeable with those made on the VPR-7950.


Round out your teleproduction system with the Ampex CC-500 color camera system, which incorporates professional features, is simple to operate and low in price.

CC-500 Camera



Call your Ampex Dealer or write: Audio-Video Sales, Ampex Corporation, 401 Broadway, Redwood City, CA 94603.





(Patch Cable Eliminator)

Now you can forget about messy patch cables and te tedious task of re-patching to change distribution. YNAIR's Series-X Switchers provide pushbutton distriation of either 6 or 12 inputs to as many as 12 outits. A high degree of input-to-output isolation allows ly input to be switched to any or all outputs without ading the source.

Series-X Switchers are also available for simultaneous vitching of video and audio, further simplifying distrition. All isolation amplifiers are silicon solid-state and Il-broadcast quality. The audio and video amplifiers Id the power supply are all plug-in modules which may easily removed from the switcher for maintenance. 12-MHz bandwidth and excellent differential gain and hase characteristics assure quality color performance.



Wouldn't a Series-X Switcher solve some of your distribution problems? Write today for full details. Circle 101 on Reader Service Card

TYPICAL BASE PRICES			
Capacity	Video Only (Base Price)	Video and Audio	Panel Height
6 in, 3 out	840.00	1,575.00	6.0
12 in, 3 out	955.00	1,690.00	6.0
6 in, 6 out	1,455.00	2,625.00	12.25
12 in, 6 out	1,645.00	2,815.00	12.25
6 in, 9 out	2,070.00	3,675.00	15.75
12 in, 9 out	2,335.00	3,940.00	15.75
6 in, 12 out	2,685.00	4,725.00	21.0
12 in, 12 out	3,025.00	5,065.00	21.0

Other input/output configurations available. Options include lighted pushbuttons, bridging inputs, and sync-mixing.

DYNAIR	6360 Federa	Electronics , Blvd., San Diego, Calif (14) 582-9211	
,	ideo Transmissio	Techniques''? 📋 Yes n Techniques'' 📋 Yes ing Series-X Switchers	No
NAME		TITLE	
COMPANY			
ADDRESS			
CITY	STATE	ZIP	

EPTEMBER, 1972-BM/E

www.americanradiohistory.com

No

No





This month's cover implies that a monitor for every input won't be necessarythe computer will take over. That's obviously an exaggeration, but the computer will permit hands-off operation.

BROADBAND **INFORMATION SERVICES, INC.** 274 Madison Ave New York, N. Y. 10016 212-685-5320

Editor

James A. Lippke

Associate Editor **Robin Lanier**

Contributing Editor Thomas R. Haskett

Assistant Editor A. E. Gehlhaar

Art Director **Gus Sauter**

Production Manager Arline G. jacobs

FCC Counsel Pittman Lovett Ford Hennessey and White

Advertising Director Charles C. Lenz Jr.

SEPTEMBER 1972/VOLUME 8/NUMBER 9

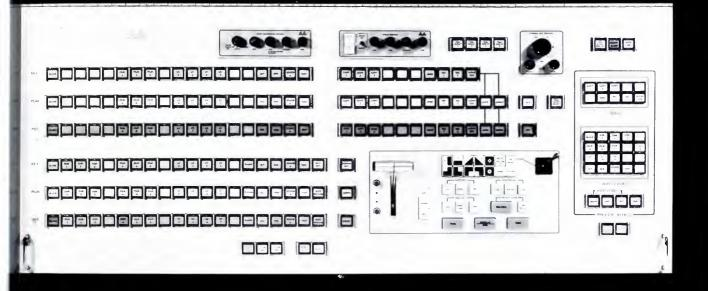
- **Broadcast Industry News** 6 MOR is most popular FM format
- 16 Charge Dissipation Gives, For The First Time, Lightning Prevention Installation cost may be less than trouble-shooting a damaged transmission line
- 18 Video Delay Lines Eliminate Costly Coax Precision, inexpensive delays, knock out coax
- 23 Fitting A Transmitter Into The John Hancock It pays to hire an architect
- 24 Filling the "Fill" Gap in Studio Lighting-Hard-Glass Halogen Lamps Halogens can replace incandescents for fill
- 30 TV Automation Systems—Now On Their Way Most stations are doing it in stages
- 40 Compact Video's Compact Trucks Take Product Afield Not a van, but a platform truck with built-ins
- 43 A Lot of Station Operators Don't Realize They Have a Stereo Phase Problem! Vigilance is the only way to get a good mono signal
- 49 **Broadcast Equipment** New and significant products for broadcasters
- 56 New Literature Useful reading materials
- 60 Crosstalk Feedback on videotape editing report

CM/E MAGAZINE: For those with cable interests/Following page 48

BM/E, BROADCAST MANAGEMENT/ENGINEERING, is published monthly by Broad-band Information Services, Inc. All notices pertaining to undeliverable mail or sub-scriptions should be addressed to 274 Madison Ave., New York, N.Y. 10016. BM/E is circulated without charge to those responsible for station operation and for specifying and authorizing the purchase of equipment used in broadcast facilities. These facilities include AM, FM, and TV broadcast stations; CATV systems; ETV stations; networks and studios; audio and video recording studios; consultants, etc. Subscription prices to others: \$15.00 one year, \$25.00 two. Copyright © 1972 by Broadband Information Services, Inc., New York City. Controlled Circulation postage paid at East Stroudsburg, Penna.

MODEL 1400-24 SWITCHING SYSTEM

THE INDUSTRYS' MOST VERSATILE EQUIPMENT FOR MCR AND AUTOMATION APPLICATIONS



FEATURES

VIDEO •20 Inputs, including black and color background •11 Wipe patterns, including "special" pattern •Output buses: PGM, PST, KEY, and PVW* • Operational modes: PGM and PGM w/INSERT •Transition modes: Take, Dissolve, Fade, and Wipe • Pattern positioner • Manual and programmed dissolves, fades, and wipes •Automatic black burst system •Automatic non-sync inhibit •Automatic sync add for non-composite inputs •Processing amplifier (optional) • Color insert generator (optional) • Chroma Key (optional) • AUDIO • 29 Inputs (19 follow, 10 non-follow) • Output buses: PGM, PST, MIX, and PVW* • Operational modes: Direct (PGM) and MIX bus "over" or "under" PGM • Transition modes: Take, Dissolve, and Fade • Choice of manual or follow modes for PGM and PST buses • Remote control audio line amplifiers • Audio cartridge tape start relays (optional) • AUTO-MATION • Complete interface provided • No down-time for automation installation • SPECIAL FEATURE* • Audio and video PVW bus can be used as on-air bus (bypass mode), thus freeing balance of switcher for production use

PRICE \$ 35,000

THE GRASS VALLEY GROUP, INC. A

SOLD EXCLUSIVELY BY GRAVCO SALES, INC.

6515 Sunset Blvd. LOS ANGELES, CALIF. (213) 462-6618 Station Plaza East GREAT NECK, N.Y. (516) 487-1311 125 South Wilke Road ARLINGTON HEIGHTS, ILL. (312) 394-1344 Redbird Airport DALLAS, TEXAS (214) 330-1245 1644 Tullie Circle, N.E. ATLANTA, GEORGIA (404) 634-0521

Circle 102 on Reader Service Card



MOR Is Top FM Format Country-Wide Survey Shows

A survey of programming at FM stations across the country, released by the National Association of FM Broadcasters, shows that "middleof-the-road" music is the most popular program format for FM broadcasters, with 21 percent of respondents reporting that they use it. "Beautiful music" was a close second with 19 percent. country-andwestern third at 10 percent. Top 40 hard rock was reported by about 6 percent; classical by about 3 percent; jazz by 1.7 percent. The report lists individual stations in each category.

Of the 1016 stations responding (out of 2257 licensed commercial FM stations), 70 percent reported stereo operation. (This figure would be high, the survey notes, if stereo operators tended to respond more than monophonic.) The survey also determined the average commercial "load" at seven minutes/hour and ten spots/hour, still "unclutter" compared with most AM stations. The survey is available at \$5.00 each from NAFMB, 420 Madison Avenue, New York 10017.

Rooney Urges Broadcasters To Defend Their Freedom

Addressing the Pennsylvania Broadcasters Association, U. S. Representative Fred Rooney (Dem., N.Y.) said that broadcasters must fight effectively and together to prevent either citizen pressure groups or government from eating away their freedom. He predicted that Congress would pass a bill putting license renewals on a more stable basis (he himself, together with others, is currently sponsoring such a bill). Rep. Rooney also deplored what he saw as the efforts of the executive department to intimidate broadcast news personnel. He said to the broadcasters: "Fight back. Tell your story to the public ... you have an honest and honorable story to tell . . . the time to begin is now.'



How a minicomputer could eventually monitor, control, and log a TV transmitter was demonstrated by RCA at the 1972 NAB Convention. How a minicomputer is being used for TV switching applications today is covered in the feature article section of this issue.

Report Says Loss of Children's Ads Would Be Serious Blow

A study made for the FCC by Dr. Alan Pearce, communications economist, shows that elimination of commercials from children's programs would cost the networks about \$56 million in revenue. The loss would be all the more serious. Dr Pearce said, because the networks could not replace the lost advertising without eliminating children's programming entirely. He suggested as an alternative the underwriting of production costs by large corporations, as is done with some public programs. The report will be considered along with comments from other parties in a current FCC inquiry into children's programs (Docket 19142). The FCC said that Dr. Pearce's report does not represent official FCC findings or conclusions, but presents his views only.

FCC To Consider Pleas Against Cable Importation of Sports

The opposition of the Commissioner of Baseball, the National Hockey League, and the National Basketball Association to the importation by cable firms of distant signals covering live sports events will be considered in a current rule making on this topic (Docket 19417), and not on a case-by-case basis, the FCC recently announced. Under the new cable rules adopted in February, cable firms in a number of circumstances can import distant signals. The sports groups have objected to importation when the distant station is carrying a live sports event, as this obviously reduces the potential advertising revenue from the event.

Harris Electronic Editors Prepare Convention News

A complement of Harris Electronic editing terminals aided United Press International in preparing spot news at the Democratic National Con-

1212 Spectrum Analyzer Facts TEKTRONIX

Decifications like this:


DC coupled front end Maximum frequency span 1800 MHz

nean

that signals *below* the specified tuning range of 100 kHz to 1.8 GHz can be accurately displayed. In the display at right a *FM stereo multiplex subcarrier* is shown. The subcarrier (center screen) is at a level of -70 dBm. Subcarrier frequency is 67.005 kHz, determined by a 7D14 Plug-in Counter and displayed by CRT READOUT* in the upper left readout slot. Display reference level, dB/div, resolution and frequency span are also indicated by CRT READOUT.

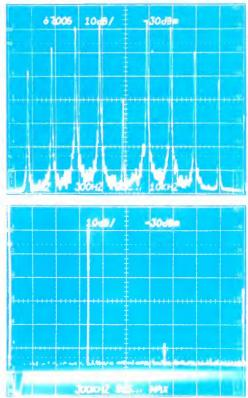
ad also Mean

that you can see more of your signal. In the example at right, the fundamental and the second and third harmonic of a 600 MHz signal are displayed. The zero marker is at the extreme left with the 600 MHz fundamental and the second harmonic at left and right center. The third harmonic (1800 MHz) is at the extreme right. Measurement of the second harmonic level of -88 dBm falls well within the capability of the 7L12 which has better than 70 dB dynamic range.





U.S. Sales Prices FOB Beaverton, Ore. Tektronix, Inc., P.O. Box 500, Beaverton, Ore. 97005



TEKTRONIX 7L12 Spectrum Analyzer Features

• 0 Hz to 1800 MHz in one display (swept front end) • Fully calibrated displays • 70 dB dynamic range • Intermodulation distortion 70 dB below full screen • Spurious free operation • 300 Hz to 3 MHz resolution • 4:1 resolution bandwidth shape factor • -115 dBm sensitivity • Automatic phase lock • Front panel and CRT READOUT* of display factors

fact

Any 7000-Series Oscilloscope with a 7L12 Spectrum Analyzer Plug-in is an excellent 100 kHz to 1.8 GHz spectrum analyzer. There are 7000-Series mainframes for all your applications including variable persistance and bistable storage.

fact

For \$5806 the 100 kHz to 1.8 GHz spectrum analyzer at left is an excellent value. It consists of a 7L12 Spectrum Analyzer Plug-in (\$4850) in a 7403N mainframe (\$950) and a blank panel (\$6) to cover the reserved-forfuture-use compartment. Of course you can use the compartment now, if you choose, with one of many 7000-Series Plug-ins.

Note — The 7403N does not feature CRT readout.

*CRT READOUT is a feature of many 7000-Series mainframes.

Circle 103 on Reader Service Card (for Demonstration)

www.americanradiohistory.com

NEWS

vention in July. Newsmen "wrote" their copy onto the video screen, using the input keyboard of the electronic editors. When copy had been edited and approved, it was transmitted automatically to UPI's central computer in Manhattan, where it could be held in memory or sent by wire around the world.

Big Growth Seen For Medical Electronics

A forecast by a leading technological market research firm puts medical spending for electronic communications at a total of \$462 million during 1970-75, and at \$1.2 billion in the five years 1976-1980. Frost and Sullivan, Inc. of New York has recently issued a study titled "Medical Communications," which pres-ents these estimates, and also predicts that a number of systems now in development or introductory stages will be widely used, such as telemetric patient monitoring; dial access medical data retrieval systems; computer-aided diagnosis; and others.

Audio and video equipment designed to be on the air longer

Reliability, fewer service calls, and easier tuning were the "buy-words" among television receiver and AM/FM radio manufacturers as they unveiled their new 1973 lines this spring. Broadcasters, as a consequence, can expect larger audiences—equipment sales are booming—with fewer interruptions for breakdowns.

In virtually every TV line, the key words are modular and solid state. The modular concept is intended to make the receiver easier to service in the home or in the shop. And the day of throw-away modules, circuit boards performing a specific function such as IF audio input or automatic fine tuning, has arrived. All solid-state sets are predicted to achieve a 50 percent cut in service calls over previous hybrid and tube sets.

In addition, TV manufacturers are now gearing up to bring out new picture tubes designed to improve picture quality. Since Sony Corp. achieved success with its Trinitron tube, other advances have been made in the U.S. Sylvania, RCA and GE have all developed tubes that either eliminate or reduce con-



Cable TV services were topic of recent Urban Technology Conference. Gov. Schafer, head of TelePrompTer, gets rundown on Theta-Com equipment by A. H. Sonnenschein.

vergence steps and cause brighter pictures. By next year the only tube left in television receivers will be the picture tube.

On the radio tuner front, reliability is also the main theme. For example. Fisher Radio, Long Island City, N.Y., is now using a phase lock loop circuit to improve tuner reception. H. H. Scott, Maynard, Mass., has adapted an aerospace technique for circuit boards that eliminates 95 percent of discrete wiring. Individual modules plug into a "master board" using plugs rather than soldered wires. This promotes mechanization, reduces assembly costs, and increases performance, says Scott. Hi-fi manufacturers have decided that even if fourchannel broadcasting is still years away, audio equipment will sell on its own merits while the consumer waits for competing quadraphonic systems to iron out a broadcast system to be approved by the FCC.

"VidExpo 72" and "Video Expo III" To Hit New York

Apparently what we will have the most of in the 70's is expositions devoted to directed video programand delivery systemsming cassette, closed-circuit, or whatever. Before this issue of BM/E is distributed, there will be VidExpo 72 (August 21 to 24th, Hotel Roosevelt, New York City), sponsored by the Billboard Publications Group and Vid-News, with distinguished speakers and forums on Corporate Video, Educational Video, Consumer Video ("When do we tap the multi-billion market?"), and In-House Video, as well as an exhibit of equipment. Then, September 19th through 21st, there will be Video Expo III at the Commodore Hotel, New York City, also with authoritative speakers on hot topics plus equipment exhibition. Show will cover CCTV, film projection, and pay TV, as well as videocasettes. A similar show will be held on the west coast, also in September (see BM/E, July 1972). Video cassette makers: you can waltz on stage a half-dozen times this year!

Philips Forms Company To Market Test Gear

North American Philips announced the formation of a subsidiary, Test and Measuring Instruments, Inc., to market the Philips line of oscilloscopes, pulse generators, counters/ times, and other test gear for TV set makers, laboratories, broadcasters, and servicing. Address of the new firm is 224 Duffy Avenue, Hicksville, N. Y.

Warner and Cypress Join to Make Second-Largest Cable Firm

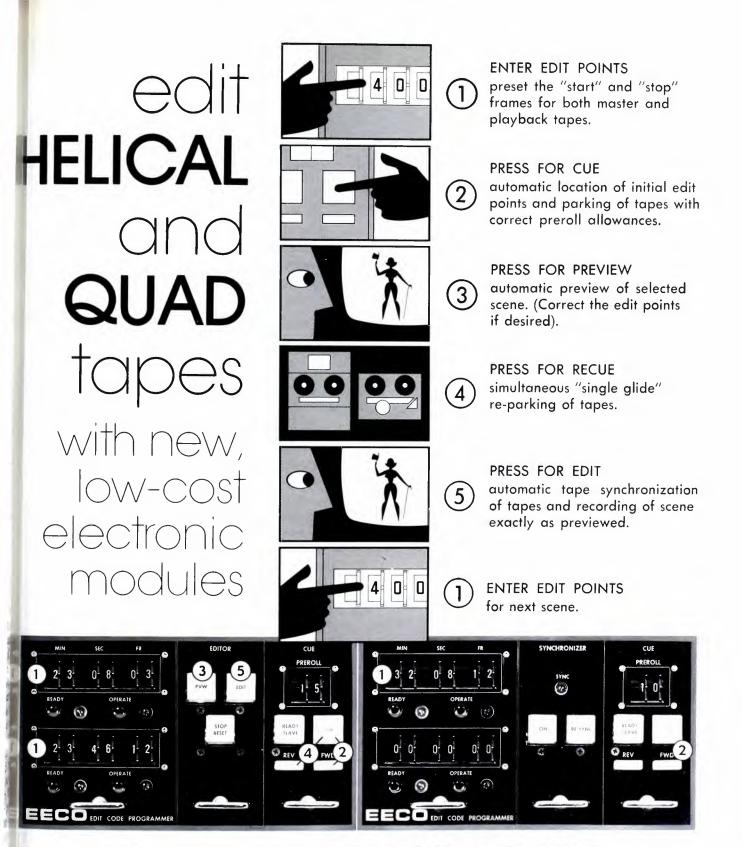
Warner Communications Inc. and Cypress Communications Corporation announced a merger. It will be the nation's second-largest cable firm with more than 360,000 subscribers in 30 states. Cypress would be absorbed into Warner's subsidiary, Television Communications Corporation of New York. The agreement was still subject to stockholder and FCC approval as this issue went to press.

WAGO First With Strobe

The article, "Strobe Lights Get First Installation." BM/E, June 1972, drew the following message from Bob Daly, engineer, wAGO Radio, Oshkosh, Wisconsin: "We installed similar strobe lights on each of our three towers when our station was built in the spring of 1969. We believe we were the first commercial AM broadcast station to use this type of tower lighting, in addition to regular red beacons. Our lights were designed to turn on at sunset and off at sunrise, along with the red beacons. The only problem we have experienced is short life of the flash tubes. We are currently in the process of correcting this, but at the present time our strobes are inoperative. Otherwise, the lighting was very effective and clearly visible for many miles at night."

BM/E's article should have qualified wSMW-TV's "first" as using the new FAA type approved strobes, Spec L-856. First CATV system to use these strobes was Gerity Broadcasting, Bay City, Michigan. L-856 calls for a minimum life of one year continuous operation without replacement. continued on page 10

SEPTEMBER, 1972-BM/E



NEW BE 430 SERIES PROGRAMMING MODULES

BE 430 series Edit Programming modules bring preset and automatic Cue, Preview, Sync and Edit to EECO's low cost series of electronic indexing and editing "mini-modules".

With EECO's building block concept, you can start with a minimum investment and add more modules as production requirements increase. Adaptability of the building blocks gives total flexibility to meet tomorrow's needs. Send for literature describing the BE 430 series Edit Programming modules today!



ELECTRONIC ENGINEERING COMPANY OF CALIFORNIA 1441 East Chestnut Avenue • Santa Ana, California 92701 Phone: (714) 547-5651 TWX: 910-595-1550 Telex: 67-8420

Circle 104 on Reader Service Card

CCA miniautomation



STEREO \$6300

Now broadcasters can automate on a partial or full time basis for a modest initial investment. Can be expanded to meet majority of applications.

CCA ELECTRONICS CORPORATION 716 JERSEY AVE., GLOUCESTER CITY, N. J. 08030 • Phone: (609) 456-1716

Circle 105 on Reader Service Card

SOLID STATE Am Monitors Accurate @ 125%



- Positive and Negative Peaks Read Simultaneously
- Digital Frequency Display Unaffected by Modulation
- Flashers and Meters "Remoteable"
- Both Monitors Can Mount In One 5¼ "Space



VHF, UHF, PBC, cable: everybody's got a network

Television manufacturers and their dealers attending the recent Consumer Electronics Show (CES) in Chicago got unanimous agreement in words, if not actual performance —that television programming will become more varied and exciting than today and thus promote the sale of more TV sets.

Wallace E. Johnson, chief, broadcast bureau of the FCC, assured the group that the Commission has a solid means of determining public tastes through its ascertainment program and through the new ground rules for license renewal. He also added that communications satellites will extend television broadcasting.

Three spokesmen for broadcasting's also-rans-UHF, public broadcasting, and cable TVpredicted that their respective segments of the industry are expanding at such a rate that they can be considered national networks in the making. Richard Block, vice president and general manager for Kaiser Broadcasting, stated there are some five million people in cities presently watching UHF channels. And now programming to be shown nationally on these channels is being prepared, including prime time sports events, to draw even more viewers. He added parenthetically that summer reruns on the VHF networks actually increase UHF audiences.

David Foster, president of the National Cable Television Assn., suggested that the future of cable cannot be cemented by simply picking up network signals, but will move to more and more program origination. "Local origination, public access, and expansion of educational TV will be invaluable in making cable networks for the cities," he predicted.

Outlining the rapid growth and acceptance of public broadcasting, Philip Rubin of PBC suggested that the 220 stations linked to public broadcasting already form a fourth major network and, with superior drama as well as children's shows, often outdraw the larger networks. He added that programming from Great Britain and France shown in this country can be obtained for one-quarter the cost of U.S. productions and that their critical acclaim attests to the quality. And William Carlisle of the National Assn. of Broadcasters contributed to the unity of the day among the erstwhile competitors by suggesting to the makers and sellers of TV sets that there are many forces behind getting more receivers in use. Better programming, one of those forces, depends a great deal on getting the government regulators out of the way. Too much regulation, he warned, will work against free broadcasting and thus reduce one of the encouragements to buy television sets.

There were sources of conflict between the receiver producers and the program producers, however. complained The programmers about the quality of TV sets and the manufacturers complained that broadcasters have not united on transmission standards. Johnson stated that the FCC can set standards on transmission; however, the programmers in turn insisted that receiver manufacturers set their own standards on tuning performance and picture tube quality.

Cablecom Using Home Theatre's Pay TV System


Pay TV will get another opening on cable when Cablecom, multiplesystem operator headquartered in Denver, installs in one of its systems the service developed by Home. Theatre Network, Inc. of Los Angeles. Planned for November 1972, the installation will allow the subscriber to make a coded phone call to headquarters, which will be followed by automatic activation of a down-converter on the subscriber's receiver. Material, which will include first-run movies, concerts, sports, etc., will originate in a few points, be delivered to the CATV system headend by microwave. Home Theatre Network envisions an eventual nationwide network.

Two-Way System of VIS Gets U.S. Patent

Two-way cable communications system developed by Video Information Systems Inc. has been granted a U.S. patent, according to a company announcement. The system, which got a trial in New York in 1971, uses a converter box on the receiver to link the subscriber to a central computer. Subscriber can make choices by pushing buttons on the converter for such services as at-home shopping, voting, pay TV, fire and burglary reports, and many others. System is currently being in-

GET THE VIAL EDGE with the VIX 100-4 production powerhouse

(]-, - - + + + + + + + + + + +	
· [- [- [- [- [- [- [- [- [- [- [- [- [-	
[[- [- [- [- [- [- [- [- [- [- [-	
── ↓── ↓ ─ ↓ ─ ↓ ─ ↓ ─ ↓ ─ ↓ ─ ↓ ─ ↓ ─	



Drift-free circuitry makes it possible to enjoy three mix-effects system with quad-split in a control panel no larger than most single mix-effects switchers. Discover the advantages of a switching system that satisfies ad agencies and insures dominance in production capabilities.

VIX-100-4

SALIENT FEATURES:

- 3 presettable mix-effects systems
- No coaxial delay lines in all re-entries
- Quad split with external drives
- Edger on all keys
- Up to 3 chroma keys. Composite and RGB type
- Ultra stable system
- Easy to install. Only one sync pulse is required
- All the extras used in today's production techniques

10 years of specialization. Designed, manufactured and delivered some of the world's largest and most complex integrated telecommunication systems.



MAIN OFFICE: 3614 S.W. Archer Road, Gainesville, Fla. 32601-Phone 904/378-1581

404/233-9459

812/466-3212

Circle 107 on Reader Service Card


www.americanradiohistory.com

Dear Gabby:

"How can a wife compete with a \$10,000 Video **Tape Editing System** featuring Jam-Sync?"

DEAR GABBY: My husband frame! This saves hours of time, returned from the NAB show and head wear on expensive video singing the praises of a \$10,000 recorders too. features something called Jam- band's Datatron Model 5050 is in-Video Tape Editing System which Sync'. Since he seldom praises my homemade jams, or notices the hours I slave over the kitchen sink, I need help in winning him NEGLECTED back.

DEAR NEGLECTED: Many NAB visitors fell in love with Datatron's Model 5050 – a Video Tape Editing System with keyboard entry which works with helical or quadruplex VTRs, yet is priced at \$10,000, thousands under competition. In fact, a number of TV stations placed orders right at the show.



The jam-sync feature is important since it eliminates the need to pre-record the SMPTE time code on tapes for add-on editing from masters or live sources.

built-in time code generator is set & sync'd so that time picks up exactly where it left off - to the



Datatron's Girl Gabby

But don't fret. Once your husto sing the praises of your jams GABBY and jellies.

EAR GABBY: How can Datatron sell a SMPTE edit code reader for \$1500 and a generator for \$1750 when competitive models go for over \$2500?


AFRAID OF BARGAINS



EAR AFRAID: Don't be afraid of these bargains. Datatron's edit code reader & generator are fallouts from their Video Tape Editing System project. The low prices reflect simple construction and dedicated design. Actually, they cost less than capstan revolution counters which aren't nearly **GABBY** as accurate.

* * \star

Send your questions - either Instead, during pre-roll, the straight or humorous - to Gabby. We'll mail a Flair pen for all received and pay \$100 if we use question in future ad.



Circle 108 on Reader Service Card

NEWS

stalled in a cable plant in Sout Orange, New Jersey.

Pre-Testing Of TV Ads Will Go On Cable

The pre-testing of TV commercial by putting them on cable program that compete directly with majo network programs is the plan ad vanced by Television Testing Com pany of New York. Effectiveness of ads will be determined by inter viewing separate, non-recruited respondents both before and after th cablecasts. Paul Murphy, presiden of TTC, gave this rationale: "Thi system combines on-air realism witl the high degree of control obtained by theatre and trailer methods."

Unique Four-Way Split Screer

If you were watching CBS-TV during the Dem/Rep Conventions or Moon flight of Apollo 16, you may have noticed an occasional four-way split screen. Perhaps you merely passed it off as a rathe simple gimmick-four local cam eras, each using only a corner of its frame on the air.

Well, you were wrong. The Qua Monitor, as CBS calls its creation accepts any video source-local o remote, composite or non-com posite. And it puts the entire frame from each camera into one cornel of the transmitted four-way spli screen.

So what super-sophisticated elec tronic magic was used to compres each frame into one-fourth its origi nal size? Think about it a minute how would you go about reducing frame size while maintaining linearity, gray scale, and color rendition.

Actually, CBS does it with mir rors-almost. Four World Video color monitors using 12-inch Trinitron picture tubes, are arranged next to each other in a rectangle. It front of each monitor faceplate is a plastic lens approximately the same size. The entire assembly sits in CBS Studio 41, a dozen feet or s(from Walter Cronkite's ancho desk, and a single Norelco PC-70 studio camera picks up the image from the four monitors and lenses. When the camera is precisely it position, the four images fit into the final transmitted frame, with blacl formed by bordering between, masking between the lenses.


Obviously by wiping with special effects, you can do one or more in continued on page 58

Sensitivity 10 mV Stabilities to ±5 parts in 10½4 hrs. Battery option \$770 up, delivery 30 days

All models frequency expandable Resolution to 9 digits or 0.1 Hz Small size, 3¹/₂" H, ¹/₂ rack W BCD output for systems use Remote programming



\$770



\$1,050



\$1,395

323:462 \$2,295


Now choose from the industry's widest selection of frequency counters! For details or a demo, contact your Scientific Devices office or Concord Instrument Division, 10 Systron Dr., Concord, CA 94520. Phone (415) 682-6161. In Europe: Systron-Donner GmbH Munich W-Germany; Systron-Donner Ltd., Leamington Spa UK



The Systron-Donner Instruments Group: Alpha Scientific
Computer Systems
Concord Instruments
Datapulse
Kruse Electronics
Microwave
Trygon Electronics Circle 109 on Reader Service Card

SEPTEMBER, 1972-BM/E

look who's goin



You may have heard it already—or you may not have —but more and more recording artists, more and more recording labels, and more and more engineers and producers are using Sansui's QS fourchannel technique to encode their records in the four-channel mode. The list, growing from week to week, is quite impressive. But more important than the list itself is the fact that all these independent artists and companies have conducted extensive testing and actual use procedures before they made up their minds. What speaks for Sansui's QS System is not the pressure of a major software company nor exaggerated statements and promises; it's simply the performance.


Whether it is such an outstanding artist as Carole King or Joan Baez; or perhaps eminent musicians and producers like Enoch Light or Dick Schory add to the list such a beloved figure as B. B. King they all are going Sansui's QS way because they think it is the best way. Some of these artists have actually produced with other matrix four-channel encoding methods, but have found that the most satisfactory results, in terms of the freedom of the producer and the artistic results, are in the one and only balanced and symmetrical system—that is, Sansui's QS method.

he QS way -and why (Report on the Sansui QS Coding System)

There are now almost three hundred - yes, three hundred - Sansui-type matrixed four-channel record albums available all over the world, most of them encoded with Sansui QS encoders. In this country alone, almost 30 albums are already on the market. And we hate to hold anything back from you, but there are a number of artists who will, in the very near future, be on the market with their QS fourchannel recordings. Also, major labels.

While we do not know the particular reasons each of these artists and producers selected Sansui's QS System, we know that it could be any or all of those enumerated here. These are the qualifications that make Sansui's QS matrix system uniquely efficient and effective and musically satisfying. In fact, we believe Sansui's QS System is the only matrix system that can claim that it has no known major drawbacks, that are not subject to refinement. These are the features of Sansui's QS system:

TOTAL, ACCURATE SOUND-SOURCE LOCALIZA-TION in every direction and at any point inside the sound field. No dropouts, cancellations or irritating shifts in position. The "overhead" effect, with a per-



122

N

IFF

ΠĒ

9/1

(32)

BC

iff:

former in the dead center, is readily achieved. This means there are no problems about having to place performers in some positions and avoiding other areas. It means that the total acoustic perspective is the same as that for discrete tape.

TOTAL COMPATIBILITY. Sansui's QS Coding System is compatible with two-channel stereo playback of encoded recordings. With four-channel playback (ambience synthesis) of conventional twochannel recordings. With other matrix decoders. With all existing home hardware and with all existing

New York

Tokyo

U.K.

Belgium

Los Angeles

Germany, W

Location of Various Sound Components in Left and Right Channels Each musical instrument is clearly positioned between left and right smakers Musical instruments are scattered components between two speaker systems with randomly arying phase

professional equipment. With present broadcast standards and equipment.

There are many important implications in this comprehensive situation. For

example, when QS-encoded material is played back in conventional two-channel stereo, it produces an entirely correct stereo perspective. The rear-channel information serves to produce a broadened and enhanced stereo perspective instead of jamming rear-channel information unnaturally into the wrong places to confuse directionality and obscure the stereo effect.

We believe that it is in the interest of the entire industry that the very best system be selected, regardless of politics, regardless of cross-currents and undercurrents, regardless of alliances and pride or even some dent in someone's reputation.

We have no other ax to grind than to play the fiddle that will make the best music for the industry. If you care to know more about Sansui's QS System, please contact our New York office for a demonstration and materials. It may interest you that the RIAJ (Record Industry Association of Japan) has adopted the Sansui system under the name of Regular Matrix to be the standard for recordings in Japan. An application for acceptance of our standards is now with the Recording Industry Association of America.

It's no wonder, then, that everybody who is anybody in the four-channel medium is going the QS way. Why not join the trend? The QS encoder is very simple to adjust, easy to use and reliable. Try it. Check out our claims with your own material, in your own way. Learn for yourself what the present members of the Sansui QS bandwagon have already discovered.

Labels Using Sansui QS Encoding

A&M • Audio Treasury/ABC • Black Jazz • Command • Impulse • Ode • Ovation • Project 3

Artists Encoded with Sansui QS

The Awakening • Count Basie • Doug Carn • Ray Charles Singers • Alice Coltrane • Henry Franklin • Free Design • Urbie Green John Lee Hooker • Sammy Kaye • B. B. King • Carole King • Bonnie Koloc • Enoch Light • Tony Mottola • Doc Severinsen • Beverly Sills



For full details. contact your nearest Sansui office now.

SANSUI ELECTRONICS CORP.

32-17, 61st Street, Woodside, N.Y. 11377. Tel.: (212) 721-4408. Cable: SANSUILEC NEW YORK. Telex: 422633 SEC UI. 333 West Alondra Blvd Gardena, Calif 90247 Tel (213) 532-7670 14-1, 2-chome, Izumi Suginami-ku, Tokyo 168, Japan Tel. (03) 323 1111. Cable SANSUIELEC. Telex 232-2076 Diacom Building Vestingstraat 53-55 2000 Antwerp Tel 315663-5 Cable SANSUIEURO ANTWERP Telox ANTWERP 33538 6 Frankfurt am Main, Reuterweg 93 Tel 33538 Thornhill Southampton S09 5OF Southampton 44811 Cable VERNITRON SOTON. Telex 47138 Circle 110 on Reader Service Card

Vernitron Ltd.

Sansul Electronics Corp.

Sansul Electric Co., Ltd.

Sansul Audio Europe S.A.

Charge Dissipation Gives, For The First Time, Lightning Prevention

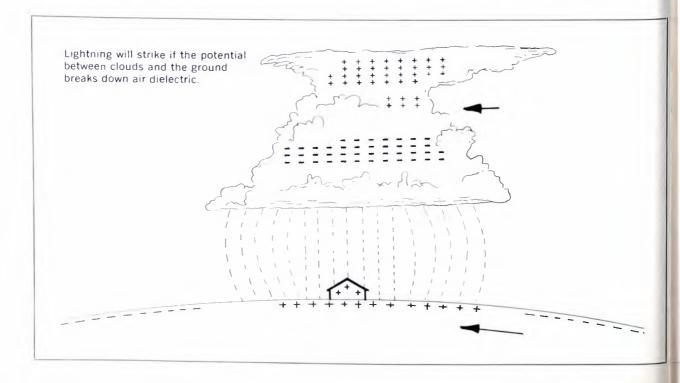
Protecting exposed structures from lightning has always been a partial and chancy enterprise; and broadcast installations have often suffered lightning damage. But now comes a California outfit claiming, apparently with justification, that they can **prevent** lightning in a protected area by charge dissipation.

To THE BROADCAST INDUSTRY, as to many others, lightning has always been an unpredictable and uncontrollable force, the dangers of which could be lessened by careful design and prudent procedures. But lightning could not be prevented from breaking through human defenses from time to time, especially at high-altitude installations. As is well known, a direct hit is not at all necessary to the production of plenty of damage. The induced current from a nearby lightning bolt can destroy any current-carrying device, the power line, the antenna transmission line, etc.

A startling development by a firm calling itself Lightning Elimination Associates of Downey, California, has apparently opened the era of *lightning prevention* in a protected area. The station operator who has had repeated lightning trouble can look forward to total relief, at small cost, if the new technique lives up to its promise. Such a development obviously represents, for *every* kind of human installation and enterprise, an historic shift away from the purely defensive response to lightning.

The basic idea is most simple. The lower part of a thunder cloud becomes highly charged, usually negatively. As the cloud moves, it carries beneath it along the earth's surface an area of induced opposite charge (below). If the potential between cloud and earth gets higher than the breakdown point of the air between, there is a lightning stroke. High structures make lightning more likely by shortening the air path from cloud to earth.

If the difference in potential could be substantially reduced by a dissipation of charge across the air gap, the chance of lightning occurring should be



ubstantially reduced. This is just what the LEA ystem sets out to do, with an array of very many harp metal points, connected to the ground and pointing upward. The ability of a sharp point in a trong voltage gradient in air to start a current across he gradient has been known since Ben Franklin lew his kite. The LEA dissipation array "leaks" the charge across the air gap.

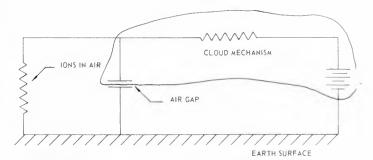
The number of points in a given installation can be many thousands. The array in which they are nounted may have a variety of shapes, the particuar configuration being chosen to suit the structures being protected. The antenna in the photograph supports a series of radial dissipation wires (barely *isible*).

Is a device of these comparatively modest dimensions up to the job of preventing lightning, one of Nature's truly outsize phenomena? Apparently so. LEA cites, among others, the case of the transmitter of station KHOF-TV, on a peak 5500 feet high near Los Angeles. The station and the incoming power line had been knocked out repeatedly by lightning. The station engineer had even been knocked off the roof, with only one small black cloud in the area. One of LEA's dissipation arrays, installed last year, got KHOF through the lightning season without a single hit.


It seems a terrible loss that this relief from lightning's ancient danger has been stuck on the back burner for more than 40 years. The idea occurred about 1926 to Willard Starr, a young California engineer, after he saw lightning start a fire in an oil-refinery tank (the oil industry is one of the heaviest losers to lightning). After some experiments, he convinced himself that the idea was sound. A trial installation at an oil refinery was virtually forgotten when the executive who sponsored Starr died. No one else could be interested until the 1960s, when another engineer finally noticed that the tanks protected by Starr's arrays had never been hit by lightning. Starr was called back into lightning prevention after a long career as a consultant to the movie sound studios. He is now a principal in LEA, along with R. B. Carpenter, an engineering executive with much experience.

Broadcast engineers will be interested in the parameters of the array operation. LEA reports tests and calculations that indicate sustained currents through a typical array ranging up to more than 200 amperes. Lightning bolts, of course, often exhibit hundreds of thousands—or millions—of amperes of current, but over very short time intervals, measured in milliseconds. Evidently the system works by spreading the discharge between cloud and earth over a very longer, safe interval.

LEA says that operation is critically dependent on size, shape, material, and distribution of the points, and on many other factors, all of which they have thoroughly investigated. Each installation must be custom-made to fit the requirements of the structure to be protected. Prices have ranged from about \$3800 to about \$6800 for a complete installation. LEA looks forward to cost reductions that would put many broadcast installations in the neighborhood of \$3000. BM/E



The equivalent electrical diagram. The LEA dissipation wires start a current flowing through ions to reduce the cloud-to-ground potential.



Antenna of station KHOF-TV supports a series of radial dissipation wires (almost invisible in photo).

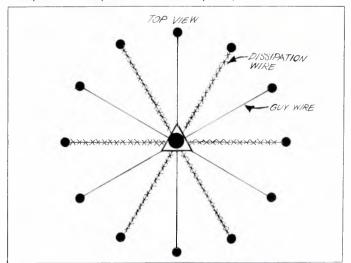


Diagram shows six dissipation wire radials strung from antenna (held up by guy wires). Antenna height is 225 feet. Dissipation wires are insulated from the tower and form angle of 35 degrees with respect to the ground.

Video Delay Lines Eliminate Costly Coax

Phase and timing errors are cleared up in nothing flat by these new equalized delay lines from Great Britain. ABC Television has a rackful of them, and finds them great for long-distance remotes.

IT'S A MAJOR PROBLEM in all TV stations—video delay to compensate for line phase changes. Coaxial cable coils have been the traditional answer, but this technique is loaded with problems.

For one thing, the cable coils take up too much space for the small amount of delay they produce. Also, when installing cable delays, the cable must be trimmed a few inches at a time and tested each time to produce a precise length to correct a particular timing error. Cables need equalizers; cable expands and contracts with changes in temperature and humidity introducing new errors of its own.

An easy answer to the phase and timing error problem has come out of Great Britain. It's the Matthey equalized video delay line no. M200/47001. It consists of five sections and, depending on which leads are used, the basic unit can provide delays variable from 5 to 155 nanosec. The 155 ns. figure is approximately equivalent to 100 feet of coax.

These modular delay lines have an insertion loss of 0.5 dB maximum at 5.5 MHz and comp in neat little metal boxes with BNC connectors.

ABC Television uses delay lines

A major user of these delay lines is ABC-TV in New York. With its far-flung sports coverage, the ABC network is constantly plagued by phase and timing errors, and these units have solved what had been a major problem.

In addition to the 5-155 ns. devices, the product line also includes values of 50, 100, 200, 500, and 1000 nanosec. Combinations can be cascaded for a maximum delay of 4000 ns. An optional unit provides switch-selectable delays with a vernier adjustment over the range of 10 to 165 ns for an infinitely variable delay.

Immediate use of the delay lines at ABC has been for the network's convention coverage from Miami and the Summer Olympics relayed from Munich. Matthey repackaged the variable delay box per ABC's specifications, and produced units for the network with equalized delays variable from 10-165, 50-215, 110-265, 210-365, 510-665 and 1010-1175 nanosee. The modules have front panel mounted switches and a vernier adjustment and are rack-mounted in the ABC installation.

Several equipment manufacturers are now incorporating the delays into equipment: Marconi, Fernsch, and Vital Industries are typical. **BM/E**




Delay lines in use at ABC network facilities, New York.




Fixed and variable versions. Other packages are available for incorporation into equipment.

INPUT







Input and output waveform characteristics for 2T luminance and 10T chrominance pulses.



Today's transmitter systems. Which one is right for you?

• At one time, selecting a TV transmiter was relatively simple.

It was a matter of choosing one ransmitter with a specified output that delivered a signal to one anmenna.

Today, however, there are any number of transmitter system options available. Making the *right* selection can save your station money -and also make life a lot easier for you and your engineering staff. The pest system for you will depend on whether or not you plan to operate your transmitter by remote control, how easy it is to reach the transmitter site, and other factors. The trend is toward various types of "backup" facilities that protect against lost air time.

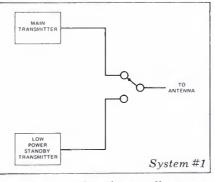
Four different transmitter systems are illustrated here to indicate the range of options now being offered.

Four TV Transmitter Systems

System #1

Low-Power Standby Transmitter

The primary transmitter in this system delivers full licensed power output with a lower-power transmitter serving as "backup". If the primary transmitter falls, the operator brings the backup unit into service and transfers the aural and visual output connections—either manually or by remote control. The advantage of this system is the availability of emergency standby protection with minimum investment in the standby transmitter. (In many cases the standby can be an earlier model transmitter capable of remote control.) The disadvantage is the reduction of signal strength while operating in the emergency standby mode. To meet FCC requirements for once-



a-week inspection, the standby transmitter must be capable of delivering at least 20 percent of the station's licensed power.

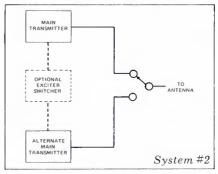
System #2

Alternate Main Transmitter

This configuration employs two identical transmitters, capable of operating at the full licensed power output of the station. Only one transmitter is operated at a time, but either can be operated on the "main" unit with the other available for 100% backup. One transmitter may be serviced while the other is on the air. Maintenance can be scheduled at your convenience.

If desired, automatic circuits can be employed to detect failure of either the aural or visual output of the "on-air" transmitter and to switch the other transmitter on automatically. Exciter switching permits either of the two exciters to drive both transmitters, with automatic switchover to the spare exciter.

"Alternate-main" transmitter operation provides a high degree of protection against loss of air time, with only a momentary interruption to activate the alternate transmitter in the event of failure of the "on-air"



unit. Also, the availability of two identical transmitters simplifies servicing by providing a cross-reference for testing and evaluation of performance.

System #3

Parallel Transmitter

This system also employs two identical transmitters. The difference is that both transmitters are operated simultaneously into a combining system, each contributing half of the visual power and half of the aural power. If either transmitter fails, there is no interruption of program transmission, since the other trans-*Continued on page 3*

How well informed are you about the Cart

You probably already know about some of the advantages of the RCA TCR-100 Cartridge Tape Recorder.

But maybe there are important capabilities you've overlooked.

Try this quick quiz and find out for sure.

1. How long does it take an operator to load, optimize and cue a tape commercial on the Cart? □ A. 3 sec. □ B. 30 sec. □ C. 3 min.

2. How many passes is a cartridge message good for before it starts to deteriorate? \square A. 25 \square B. 50 \square C. 100 \square D. 200 or more.

3. How many cartridges can be loaded into the TCR-100 at one time? \Box A. 12 \Box B. 22 \Box C. 100

4. If you schedule 4 tape commercials during a break, how many Cart machines would be needed to play them back? \square A. 4 \square B. 2 \square C. 1

5. What's the typical life expectancy of the Cart's Alfecon II headwheels? □ A. Less than 200 hours □ B. About 300 hours □ C. More than 500 hours

6. What about tape costs, compared to a reel-to-reel VTR. \square A. about twice as much \square B. about half as much \square C. about the same

7. From what source can the TCR-100 record cartridges?
A. The line
B. Other cartridges in the machine
C. Both

8. The Cart can free up your reel VTR's for which of the following tasks? □ A. Teleproduction □ B. Promos □ C. Previews

9. What can the Cart do about tape rebates? \square A. Virtually eliminate them \square B. Cut down on them drastically \square C. Nothing much

10. How much more storage space do reels take as compared to cartridges? \Box A. About 75% more \Box B. About 100% more \Box C. About 200% more.

When you check for the right answers (upside down, below), you'll probably realize more than ever how much the Cart offers in cost-performance advantages.

If you got more than five answers wrong, the chances are you need a TCR-100 right now. If you got them all right, you probably just ordered one.

And if you haven't already ordered one, ask yourself why not.

I) A 2) D 3) B 4) C 5) C 6) B 7) C 8) A, B & C 9) A 10) B

TCR-100 Box Score

Number delivered Number of commercials broadcast Present rate (commercials/day) Man hours saved 34 648,000* 3,500* 26,800*

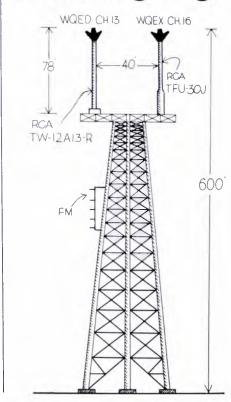
*Estimate

TCR-100's Delivered

KHQ-TV, Spokane, Wash. KIRO-TV, Seattle, Wash. KNTV, San Jose, Calif. KPLR-TV, St. Louis, Mo. KSLA-TV, Shreveport, La. KTSM-TV, El Paso, Texas NBC, Network, N.Y.C. (4) WAFB-TV, Baton Rouge, La. WAPA-TV, San Juan, P. R. WBAL-TV, Baltimore, Md. WBAY-TV, Green Bay, Wisc. WBNS-TV, Columbus, O. (2) WBRE-TV, Wilkes Barre, Pa. WDCA-TV, Washington, D. C. WECT-TV, Wilmington, N. C. WFMY-TV, Greensboro, N. C. WGR-TV, Buffalo, N. Y. WISN-TV, Milwaukee, Wisc. WJAR-TV, Providence, R. I. WKBW-TV, Buffalo, N. Y. WMAQ-TV, Chicago, III. WPTV, West Palm Beach, Fla. WSB-TV, Atlanta, Ga. WTAE-TV, Pittsburgh, Pa. WTAF-TV, Philadelphia, Pa. WTVC, Chattanooga, Tenn. WUTV, Buffalo, N. Y. WWL-TV, New Orleans, La.

London Weekend TV, London, United Kingdom Venevision, Caracas, Venezuela Austarama TV, Melbourne, Australia

World's first "T-bar" TV antenna going up in Pittsburgh.



A self-supporting tower and antenna system with a unique "T-bar" structure is now under construction for Pittsburgh's two educational TV stations—WQED and WQEX.

Both stations will have their antennas mounted atop a 518-foot tower at either end of a 40-foot crossbar. Each antenna is 78 feet in height.

WQED, a VHF station on Channel 13, will use RCA's Traveling Wave antenna. WQEX, operating on UHF Channel 16, will use an RCA Pylon.

Innovations like the "T-bar" keep our antenna experts where they want to be. On top.

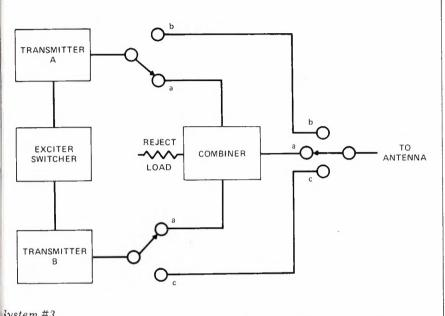
RCA PRIME TIME

wontinued from page 1

itter continues to operate indendently. An inherent advantage of nrallel transmitters is the natural aility of the combiner to absorb rections from the transmission line d antenna system, resulting in betr picture performance from the ombined transmitters than from ther transmitter alone. Also, since on the particular configuration.

With remote control of the main and standby transmitter, only oncea-week inspection and calibration is required by the FCC. The result is considerable savings in manpowerespecially when the transmitter and the studio are some distance apart.

The backup transmitter protects against outages. And lost air time



System #3

oth transmitters are normally in se, the chance of total loss of signal extremely unlikely for any cause kcept total power failure.

vstem #4

Parallel Transmitter with Ilternate Main Capability

n this parallel system, either transnitter independently is capable of elivering the full station licensed ower. Normally, the two transmiters are operated parallel with each init delivering half of the licensed ower load. However, in case of failire of one transmitter, the power utput of the remaining transmitter nay be doubled-by push-button control-to restore full licensed ower output. No change in setup idjustments is needed when the ower increase is made. This system configuration combines the advanages of "parallel" with those of "alernate main" operation. Failure of ither transmitter will not interrupt program transmission, and either ransmitter may be serviced while the other is delivering full visual and aural power.

Advantages

Standby transmitter systems provide a variety of advantages, depending

SEPTEMBER, 1972-BM/E

can cause expensive make goods.

With parallel or alternate main systems, maintenance is simpler, too. Direct comparisons-meter readings. tests and the like-can be performed while servicing. Direct module substitution can be made and spare parts inventories simplified.

With alternate main transmitters.

24-hour-a-day transmission is practical and economical because maintenance can be performed during normal program transmission.

Operation of parallel systems at one-half power provides full reserve power for emergencies and tends to extend tube operating life.

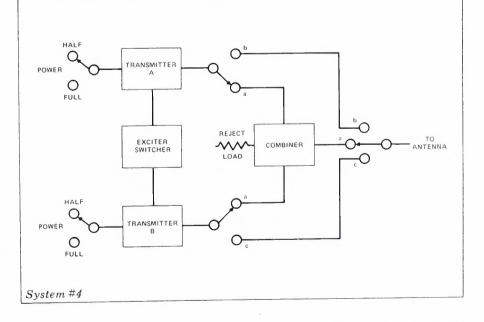
Which RCA TV transmitter system is right for you?

The versatile RCA TV transmitter line offers features and options to handle the needs of a variety of systems-future needs as well as present ones. The circuitry is the most completely solid state of any TV transmitter ever made. So you can expect long-term stability with few operating adjustments and simpler maintenance. Plus more reliability, cleaner color signals, and lower operating costs.

They're capable of remote control, remote logging and unattended operation. And their design includes built-in automation for such functions as exciter switchover, turn-on sequencing, power output control, pedestal level control and status logging.

Which means you can benefit today from transmitters that are right for tomorrow.

Why not talk to your RCA representative? He'll help you explore the many options now available in VHF transmitters and help you decide which system is best for your station ... both now and for many years ahead. And he'll help save money, too



RCA PRIME TIME

The surprising new TK-630-it's alone in the middle.

The cost-effective TK-630 color studio camera is in a class by itself. Right in the middle, between the deluxe, premium quality cameras and the marginal performance economy models.

What's really surprising about the TK-630 is the superb quality pictures it delivers—quality that you'd expect only from cameras in the higher price bracket.

Which means the TK-630 is an ideal primary camera for the studio or on remotes. For studios already equipped with color, it's a welcome addition for handling special assignments like news and weather.

Feature for feature, the TK-630

offers outstanding performance/cost value. It uses a sealed prism optical system like the highest quality broadcast cameras. And for stability, the entire optical system is mounted on a sturdy bedplate for extra rigid support of lead oxide pickup tubes, lens and the prism.

The totally solid state design includes extensive use of integrated circuits for compactness and extended reliability.

The list goes on and on. But, to give you a better picture of what the TK-630 is and what it can do, we put it on video tape. Ask your RCA Representative to bring along this demonstration tape on his next visit. It's a real eye-opener.




Easy-to-carry TK-630 color camera with plug-in detachable viewfinder becomes a portable at moment's notice.

Products in the news.

The **RT-21D** is a fourth generation model of long-popular RCA reel type recorders. It meets rigid broadcast standards for monaural or stereo operation. Variable cue speed permits one hand cueing. Other key features include solid state design: push-button operation: rack, console or portable mounting: and choice of tape speeds: $7\frac{1}{2}$ and 15 or $3\frac{3}{4}$ and $7\frac{1}{2}$ IPS. A new playback-only version, RT-20, is now available. The Type **RT-22B** automatic tape recorder is a reel-to-reel machine with the electronics and cueing versatility of cartridge equipment. Playback only, or record/playback models are offered for both monaural and stereo operation. The RT-22B has a fourhead transport and the same quality features as the **RT-21D**. It utilizes the same head configuration and cue tones as standard NAB cartridge tape equipment.

The **RT-16** and **RT-26** multicartridge playback systems permit sequential or random accessing up to 12 size, 1200 cartridge decks (30 min.). Monaural and stereo versions more than meet NAB specifications. Both systems include heavy duty synchronous motors and solid state circuitry for added reliability of operation.



Future-compatible broadcast equipment...Tomorrow Systems Today

RCA PRIME TIME

Fitting A Transmitter Into The John Hancock

VDHF JUST WASN'T GETTING THE COVERAGE it needed for the Chicago market from its suburban intenna tower (230 feet). So, when it became posible to move to the John Hancock Center, it did. There it shares a crossed-dipole, circularly-polarized intenna system with eight other stations. The antenna system, designed by Alford Manufacturing Co., will soon serve 12 FM broadcasters.

Fitting the station to the market was less of a problem than fitting the transmitter into the mamnoth John Hancock Center. The licensce, National Science Network, was leasing bare real estate on the 3rd floor. It needed walls put up and electrical-, air conditioning-, and plumbing-work done. Eric Small, who was technical director for NSN at that time (1970), decided he'd better have an architect, so he etained Justing Henshell, 461 Eighth Avenue, New York, to specify details. This turned out to be a wise nove. A skyscraper is a peculiar environment.

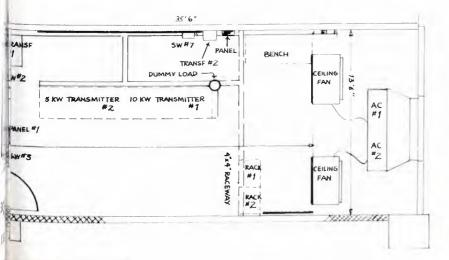
There are extreme variations in wind and temperiture which can mightily affect the transmitter coolng system. And less artificial cooling is needed if /ou have the right exposure. The WDHF facility has :wo three-ton air-conditioning condensing units, each rates at 5920 watts—which means the mains for the a-c units are as large as that feeding transmitter No. 2, a 10 kW unit. (Transmitter No. 1 is 20 kW.)

In addition to the condensers are two air-handling units. An air exchanger is used so that inside and outside air do not mix. This calls for a plenum chamber, louvres, baffles, motorized air dampers, and controls (run by thermostats in the transmitter rack). These requirements were beyond the expertise of even experienced transmitter salesmen and an architect did more than pay for his fee in coming up with smart dollar-saving solutions.

The antenna structure is by far more photogenic than a transmitter room as several views of the latter show. The transmitter control rack, incidentally, was built and tested in New York City before being shipped to the John Hancock. **BM/E**



Photos by Eric Small



Floor plan (left) and photo (below) show general layout.



SEPTEMBER, 1972-BM/E

Filling The "Fill" Gap In Studio Lighting — Hard-Glass Halogen Lamps

By Robert M. Griffin and John J. Gutta


The long life and constant light output of quartz halogen lamps have caused them to be widely used as "hard" keylights in studios, but shorter-lived, less constant incandescents had to be used for diffuse "fill" lighting. Now long-lived halogens are available for fill lighting, too.

SINCE THE ADVENT of tungsten-halogen lamps in the late 1950's, applications in many fields have been developed. One of the largest is color television and theatre lighting, where constant light level and color temperature are of prime importance. Quartz-halogen lamps are now widely used in compact spotlights that render a specular or so-called "hard light" output and are most effectively used as keylights to establish the character of the subject.

Soft "fill" lights must be used to control the harsh shadows produced by the quartz halogen keylights. The workhorse of fill lighting has been the scoop

Authors Griffin and Gutta are engineers at GTE Sylvania, Salem, Mass.

Fig. 2. Halogen fill lamp, left, is much smaller than incandescent.



fixture in conjunction with the PS52 incandescent lamp. This combination of open-type fixture and large frosted bulb produces soft, diffuse lighting qualities. Unfortunately, the PS52 studio lamp is a nonhalogen source and, as such, its lumen output and color temperature both decrease throughout life as the lamp is operated. Attempts have been made to design a scoop fixture around a small quartz halogen lamp to eliminate this light loss over life but, because of the very compactness of the quartzhalogen source, the light is still more "hard" and in some cases less desirable than that of the original PS52 scoop. A void therefore existed which represented the last barrier to complete upgrading of studio lighting to tungsten-halogen quality, with its long life and constant color temperature.

The obvious solution here would seem to be to use a tungsten-halogen lamp with a larger quartz envelope that would produce the necessary diffusion for this application. Unfortunately, the cost of material and manufacturing would raise the price of such a lamp to the point where it would be unacceptable on the studio market.

A large hard glass envelope would greatly reduce material costs while providing the needed diffusion. Also, it would lend itself to high speed manufacturing techniques normally restricted to conventional incandescent lamps, thereby providing additional cost reductions.

Despite many inherent problems including the incompatability of halogens with materials and processes formerly associated with glass lamps, a new family of hard glass tungsten-halogen studio lamps has now emerged to fill the critical void in studio lighting.

Called the 1500 Watt DSF and 1000 Watt DSD, they are directly interchangeable with the old-style PS52 incandescent studio lamps. They have been in production for over a year and are readily available from stock.

www.americanradiohistorv.com

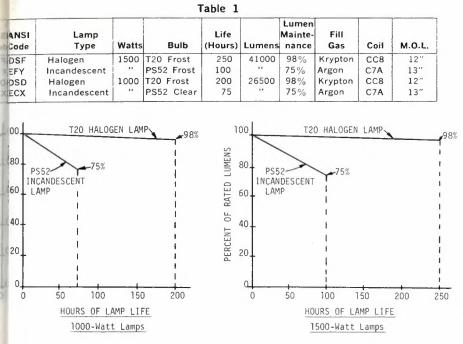


Fig. 1. Halogen lamps have longer life than incandescent counterparts.

Table 1 gives a general description of the new pumps and a comparison with the PS52 lamp that dach replaces. All lamps have a 9½ L.C.L., a mogul crew base, a voltage rating of 120, and a color perperature rating of 3200° Kelvin.

It can be seen from Table 1 that the electrical nd photometric parameters of the lamps are idential, but longer lamp life and high lumen mainteance reveal the outstanding advantages of the haloren lamps. They have two-and-one-half times the fe of their incandescent predecessors and maintain imen and color temperature levels virtually 100 perent throughout this long life. This is the result of sing krypton fill gas in conjunction with a highly fficient coil design and a gaseous halogen additive.

Figure 1 is a graphic display of the advantages nese halogen lamps have over their incandescent ounterparts.

A point to be made here is that though the 000-watt and 1500-watt incandescent lamps are ated at 75-hours and 100-hours respectively, their seful lives are considerably shorter due to the drastic reduction in light output which is caused by tungten blackening of the bulb wall. The useful life of ach type is more realistically placed at 70 percent f rated life, but may vary from this according to the equirements of each particular application. Such is of the case with the halogen lamps whose useful ves are the same as their rated lives, due to the resence of the halogen regenerative cycle, which liminates bulb blackening.

Figure 2 compares the physical size and shape of he new halogen lamp with those of the old style 'S52. Extensive on camera tests in major studios lave shown that, despite the smaller size of the talogen lamp, its light is just as "soft" and diffuse as he incandescent light. There were no discernible lifferences between the optical qualities of the two n typical scoops. The T20 bulb of the halogen lamp epresents the optimum size that would produce the maximum possible diffusion while maintaining those bulb wall temperatures required by the halogen cycle and hard glass.

Ahead on economics, too

An economic comparison between the new and old lamps reveals a decided advantage to using the T20 Halogen sources. Referring back to Table 1, the area under the particular curve for each lamp represents the total average lumen-hours that it will deliver over its entire rated life. This is a direct measure of lamp performance.

A) 1000 Watt Comparison

Assumptions:

- 1) Installation cost per lamp: \$3.00
- *2) Lamps are replaced at end of rated life

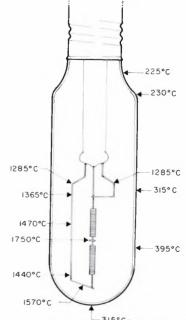
T20 Halogen List Price \$17.95 Lumen-Hours 5.25 × 10 ⁶ Life 200 Hours Lumen-Hour Ratio: 1000T20		PS52 Incande List Price Lumen-Hours Life $5.25 \times 10^{\circ} =$	\$5.60 1.74 × 10⁵ 75 Hours
	1000PS52	$1.74 \times 10^{\circ}$	
Life Ratio:	1000T20 1000PS52	200 =	2.7
Lamp Cost: (Per 200 Hours) $1 \times $17.95 = 17.95 Installation Cost: (Per 200 Hours) $1 \times $3.00 = 3.00		Lamp Cost: (Per 200 Hours) $3.0 \times $5.60 = 16.80 Installation Cost: (Per 200 Hours) $2.7 \times $3.00 = 8.10	
Total Cost/200 Hr. \$20.95		Total Cost/200) Hr. \$24.90

*It is understood that it is common practice to replace both standard incandescents and halogen studio lamps, in critical locations, prior to the end of rated life in order to avoid lamp burnouts during programs or taping sessions. In addition, incandescent lamps are often replaced when lumen output starts to drop seriously or color temperature shifts. Although this was not taken into account in

Halogen lamp principles

Though the term tungsten-halogen is familiar to most, it might be of interest to briefly describe its principles as applied to the hydrogen bromide used in these lamps. In all incandescent lamps the coil releases tungsten atoms which move to the bulb wall and condense, thus forming a black film which reduces light output. But the addition of hydrogen bromide gas reduces this because tungsten atoms, upon reaching the bulb wall, chemically combine with the bromine instead of condensing on the wall. The resulting tungsten-bromide compound then moves back toward the coil, where it is thermally decomposed into free bromine and free tungsten. The free tungsten atom will generally redeposit on some relatively cool portion of the coil, while the free bromine atom will move back toward the bulb wall to combine again with another tungsten atom. This regenerative process is repeated time and again by the vast multitude of tungsten and bromine atoms in the lamp atmosphere, thereby keeping the bulb wall clean.

The temperature at which a halogen compound changes from the gaseous to the liquid or solid state is the temperature below which the halogen cycle ceases to operate. For tungsten bromide, operating in a fill gas of krypton and nitrogen, this temperature is in the vicinity of 200°C. This temperature is quite compatible with all of the requirements imposed by lamp burning positions and glass operating temperatures. Also, the temperatures of the various internal tungsten parts which come in contact with the bromine are just as critical as the bulb wall temperatures. It has been found that successful lamp



operation can be achieved by maintaining all tungsten parts close to or above 1400°C. The problem here lay in the difficulty of operating the long tungsten internal lead wires at this temperature, since they were not in close proximity to the coil and therefore could not be adequately heated by radiation or conduction. It was decided to make these wires of a much smaller diameter than those normally used in ordinary incandescent lamps of similar power. This was done to increase their electrical resistance to the point where they became incandescent during lamp operation.

the foregoing comparison, it would appear that the relative percent of life rating at which changes would be made would tend to further favor the halogen lamp over the standard incandescent.

B) 1500 Watt Comparison

(Same assumptions as 1000 Watt)

T20 Halogen List Price \$17.95 Lumen-Hours 10.2 × 10 ⁶ Life 250 Hours Lumen-Hour Ratio: 1500T20		PS52 Incandescent List Price \$6.70 Lumen-Hours 3.6 × Life 100 Ho 10.2 × 10 ⁶ 100 Ho	
	1500PS52	$3.6 \times 10^{6} = 2.8$	
Life Ratio:	1500T20	250	
$\begin{array}{r} 1500PS52\\ \text{Lamp Cost: (Per 250 Hours)}\\ 1\times\$17.95=\$17.95\\ \text{Installation Cost:}\\ (Per 250 Hours)\\ 1\times\$ 3.00=\$ 3.00\\ \end{array}$		$\begin{array}{rcl} &=& 2.5\\ \hline 100 &=& 2.5\\ Lamp Cost: (Per 250 Hours)\\ 2.8 \times \$6.70 &=& \$18.95\\ \hline Installation Cost: \\ (Per 250 Hours)\\ 2.5 \times \$3.00 &=& \$7.50\\ \end{array}$	250 Hours) \$18.95
Total Cost/250 Hr. \$20.95		Total Cost/250 Hr.	\$26.45

Additional benefits

There are many more benefits in addition to economic savings obtained through a constant light level maintained over a longer life.

1) Excellent dimmer performance is realized with these lamps because the bulb wall remains clean throughout life at any voltage setting. In addition the very irritating problem of audio noise is almost non-existent with this lamp. The internal parts have been designed and clamped so as to inhibit oscillations in the audio frequency range. Nonmagnetic materials were used throughout to avoid the magnetostrictive phenomenon which gives rise to these audio vibrations. The result is that this is the quietest lamp available today for dimmer application in studio scoop lighting.

2) The shape and compact size of the T20 lamp allows for very easy storage and handling when continued on page 28



Full time...air time with Gates dual TV transmitters

In St. Louis, Des Moines,

Philadelphia, Jacksonville and soon New York City, Chicago, San Francisco and Tampa, Gates dual VHF television transmitters, operating in parallel, provide complete redundancy for maximum on-air time.

Because, only Gates provides switchable modulators, switchable low-level VSB and switchable color correction for 100% redundancy.

If one transmitter should fail, its duplicating twin keeps you on the air. And full time - air time is just one of the advantages of parallel operation. For full time - air time there's really no parallel to paralleling.

For full details, write Gates Division, Harris-Intertype Corporation, Quincy, Illinois 62301.



RF switcher and diplexer for Gates dual TV transmitter



Filling the Fill Gap

compared with the bulky PS52, but the lamp still has the diffusion of the incandescent. This is the only tungsten-halogen lamp available today with desirable diffusion properties that does not use double construction: i.e., a bulb within a bulb, so it avoids the light loss of double construction.

3) The hard glass envelope provides high resistance to thermal shock, giving the T20 halogen lamp a decided safety advantage over the soft glass PS52. For instance, normal end-of-life failures can result in extremely hot particles from the tungsten filament dropping onto the bulb. No problem is experienced with the hard glass T20 bulb.

4) Safe operating characteristics are obtained with krypton fill gas at low pressure. Most quartzhalogen lamps obtain their life increase over equivalent incandescents by an increase in the gas fill pressure, to reduce evaporation of tungsten from the coil, but pressurized lamps of any type pose a potential hazard whenever they are used in open type fixtures where no facing such as a fresnel lens is present to protect against violent failures.

For this reason, it was decided to avoid such pressurization techniques to gain additional life. Longer life was gained by: (a) a coil redesign from the C7A single coil of the PS52 to a more efficient CC8 vertical coiled coil; (b) a change in fill gas from an argon-nitrogen mixture as used in the PS52 to ; krypton-nitrogen mixture. The thermal conductivity of krypton, being slightly greater than one-half o argon, reduces filament energy losses due to gas conduction and convection. And the atomic weight o krypton (and thus the size) being slightly more than twice that of argon, increases the collision rate be tween atoms, which retards the evaporation rate o the filament. But the krypton fill pressure in the T20 lamp is such that, when the lamp is operating, it internal pressure rises to only one atmosphere there by reducing the hazards of violent failures.

5) Direct interchangeability with the PS52 mean that it is now possible to raise studio lighting com pletely to tungsten-halogen quality without adapting present PS52 scoops, or scrapping them altogether

6) A unique base-extension design is coupled to the T20 bulb to provide the required $9\frac{1}{2}$ L.C.L. The mogul screw base is nickel plated brass which resists corrosion and thermal oxidation, thus insuring good socket maintenance and easy lamp removal at the end of life.

The addition of a hard glass halogen lamp as a direct replacement of the PS52 fills a void in studic lighting. Longer life and constant light output are now available without sacrificing the necessary diffusion. Now, for the first time, it is possible to up grade studio lighting completely to tungsten-haloger quality. **BM/F**



Canon offers the perfect zoom lens for the camera of your choice



PV10 x 16B



More and more people are discovering how significantly superior Canon Zoom Lenses are for TV broadcasting purposes. Their outstanding color characteristics, even in dim light, is one of the many reasons why Canon was chosen for telecasting the Munich Olympics.

Canon's wide range of excellent zoom lenses encompass three types of operation controlall-servorized, via flexible cables and by effortless manual control. And it can be attached to fit and P17 x 30B1

PV17 x 24



operate with any make of TV camera.


Shown on this page are only a few examples of the quality lenses Canon has available to more than meet your particular demands. Specify Canon to stay ahead.

The following are Canon TV Zoom Lenses for the Plumbicon () color cameras currently available on the market

covered

Size of Image tube 1¼* Plumbicon @ color camera	Lens P10 x 20B4 P17 x 30B1 P17 x 30B2	Image format cove 17,1 x 12.8mm (21,4mm¢)
1* Plumbicon⊕ color camera	PV10 x 16B1 PV10 x 15B2 PV17 x 24B1 PV 6 x 18B1	12.8 x 9.6mm (16mmø)
() Dec TM NV Phil	uns of Netherla	inds.










The Canon TV Lenses Naming System P10 x 20





CANON U.S.A., INC.: 10 Nevada Drive, Lake Success, Long Island, New York 11040, U.S.A., (Phone) 516:488 6700 ● CANON U.S.A., INC.: 457 Fullerton Ave., Elminurst, Illinois 60126, U.S.A. (Phone) 312:833:3070 ● CANON OPTICS & BUSINESS MACHINES CO., INC.: 3113 Wilshire Blvd., Los Angeles, California 90005, U.S.A. ● CANON AMSTERDAM N.V.: Gebouw 70, Schiphol Oost, Holland ● CANON LATIN AMERICA, INC.: Apartado 7022, Panama ● CANON INC.: 9-9, Ginza 5-chome, Chuo ku, Tokyo 104, Japan

TV Automation Systems —Now On Their Way

The industry has gone through several generations of pre-event switchers using card, tape, or limitedelectronic memories that simplified operations. Now we are witnessing new equipment that uses the mini-computer, incorporates more sophisticated software, and interfaces with large memory business computers.

THERE ARE A NUMBER OF major TV automation systems on the market today—each one with its own constellation of features and capabilities. Some systems go the easy and short-program route; others provide an incredible array of features. In between these extremes lie no happy medium, since every station manager has his own ideas about what he wants.

The usual course of events is to install some kind of data processing hardware in the station's management end, to handle billing and other mundane day-to-day paperwork details. The next step is to install automated TV switching. And somewhere along the line, managers opt to tie the two systems together forming an integrated package of automated station operations.

This approach is summed up nicely by Robert Wehrman, the chief engineer at Pittsburgh's WIC-TV: "We bought the master video control switcher, which could be interfaced to future automation. We got that going; it is running manually, and is working quite well. The next step is to add the computer and the computer interface to this switcher; then we'll operate the master control switcher with the mini-computer. Then, if everything's working the way we want it to, we'll tie into Cox Data Systems.

"The first two steps—the acquisition of a master control switcher with automation capability—have already been implemented. With the Grass Valley system that we have on order, we're going to start with a 250-event pre-programming capability, and will probably expand to use its 2000-event capacity eventually."

Up to 2000 events

The Grass Valley system selected by WIIC-TV the APC-2000—provides storage for 2000 switching events, along with automatic printout of station logs. For the user who wants to start small and build, the system can be supplied with a 15-event station break for starters, and then expanded by the addition of more hardware and software. GVC points out that expansion of this system never requires the discard of previous equipment in the total package; the pieces are designed to be building blocks. The APC-2000, as a total system, can provid on-air continuity switching, control of machin sources, modification of switching data, preparation of FCC station log, bulk data entry, printing o modern program schedules and interfacing with oth er computers.

The basic job of any automation equipment i on-air continuity switching; this is basic to every thing else that follows and involves the automati control of film and slide projectors, videotape record ers, videotape cassettes, video-audio switchers, and all related equipment.

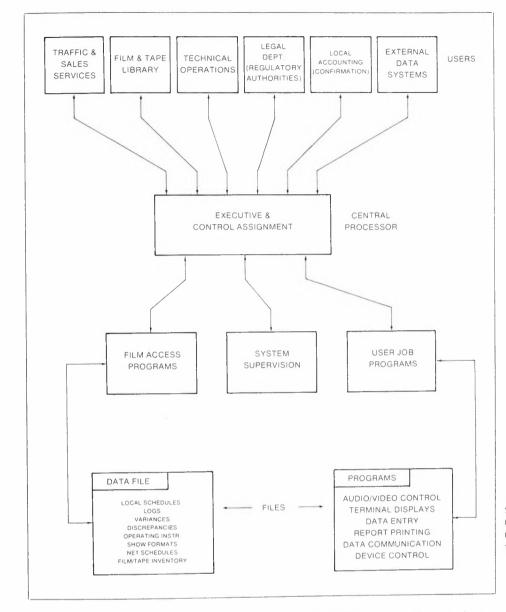
All these functions are controlled by the compute via a program schedule stored in a core or dis memory. A digital clock provides timing reference for these operations, and this can be synchronized with the station's master clock system. Grass Valley ha worked hard at developing a software program tha can be easily modified to meet individual needs.

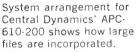
Different station, different system

WCVB-TV in Boston (the successor station t WHDH which lost its license) went on the air with Central Dynamics master control switcher which will accept a total automation system when the station is ready for it. In the present setup, the switcheis configured as a standard preset/take switchewith automatic machine control and a solid-stat 17-event memory. This memory automatically refreshes the preset bus on a "take."

Complicated station breaks and commercials can now be aired smoothly with this semi-automatic sys tem. The switcher is also equipped with a keying bus, automatic video, and audio mixing amplifiers, a color background generator for matte keys, and sid unmarried audio sources that are assigned to car tridge tape machines and announce booths. Spli audio, split video, dissolves, fade-to-black, keys matte keys, and inserts can be preset.

Station management expects to interface a computer-controlled CDL station automation system—specifically the APC-610—which will work with the present switcher. A mini-computer will be the focapoint of the system, and it will also handle the sales/service/traffic departments and technica





operations.

Central Dynamics' engineers actually dissuaded wcvB's management from automating from the start. "They wanted to automate right away," said Central Dynamics' vice president Bob Hueffed, "but we talked them out of it. At that point, because of their tight schedule and lack of key management personnel in their early days, they didn't have a complete station. Automation comes after a station has been operating for a while and management can decide how they want it to operate."

On-line with automation

The APC-610, which wCvB will eventually buy, has been in regular use for over a year by the CBC at Vancouver, British Columbia, and Sidney. Nova Scotia. These installations use a mini-computer, but the software is limited to controlling technical operations.

Several completely-integrated station automation systems, encompassing both traffic and technical operations, are being installed in the United States at this time—KYW-Philadelphia, and KDFW, Dallas. Both of these stations have selected the CDL APC- 610-200 system that performs real-time tasks and also interfaces with larger data processing systems for handling invoices, payrolls, etc. The accompanying diagrams show that the central processor is the heart of the system. The system can stand alone and operate separately, or it can be linked to a host computer. Three categories of tasks that can be assisted with automatic control are 1) real-time technical operations; 2) on-line tasks such as order entry and scheduling; and 3) batch tasks related to routine business operations.

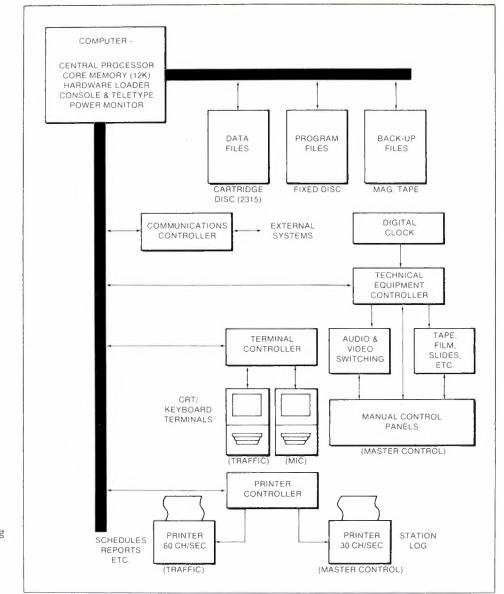
Some real-time tasks that the system can perform:

• Maintenance of an up-to-date real-time clock and

program duration counter.

• Operation of on-air and video production equipment, including selection of crosspoints, audio and video transitions, pre-assignment of machines, and automatic operation of associated reproduction and recording equipment.

- Automatic printout of FCC log.
- Updating operational displays to the current state of the system.
- Internal self-checking of equipment.
 - Typical of the on-line tasks that can be handled



Simplified diagram by Central Dynamics of key elements of free-standing computer system.

by this system are these:

• Building, maintenance, and retrieval of daily program schedules and logs. This includes order entry, availabilities, and inventory.

• Variance reports.

• Maintenance of reference files that include repetitive program formats, look-up tables, and operational aids.

• Printing, on demand, of schedules, run-sheets, summaries, performance reports, and log files.

• Communications via telephone lines with other data systems.

Large batch tasks such as invoicing, bookkeeping, payroll, regulation reports, etc., are best handled on a larger data processing system, such as the Burroughs 3500 or the IBM 370, and the APC-610-200 can communicate effectively and securely with such computers located anywhere. The data processing computer can be owned and operated by a single group broadcaster (the route being taken by Westinghouse), or it can be managed by a service bureau and used on a time-sharing basis by the broadcaster.

The mini-computer in the APC-610-200 system is a 16-bit high-speed type, the PDP-11. Removable

disc packs store program schedules and log information. A disc has a capacity of about 9000 even records representing about two weeks of programming (depending on the station's event/day ratio) Disc packs may be interchanged to permit editing of the schedule in advance. The event coding structure allows file sorts of various events such as commercials, pre-emptables, program or political events All VTR events or film/slide events could be pullec out separately.

Event files are addressed and edited by means of CRT/Keyboard terminals, one of which is generally located in the traffic department and the other in the Master Control. The high-speed printer for generating hard copies of schedules, or run sheets, is located in Traffic. The log printer (a slower-speed unit) is located in Master Control.

Many stations, many systems...

Probably the most varigated system concept is the one being integrated by Cox Broadcasting for its far-flung station operations. Tying together its various TV stations is a communications network that ultimately connects to a host computer—a Honey-




Illustration from Grass Valley brochure shows typical coding used on CRT display.

well 1648A-located in Atlanta.

The computer service is currently installed and operating at two Cox stations—wsB-TV in Atlanta and wIIC-TV in Pittsburgh. Two non-Cox stations are also tied to the computer: KSD-TV in St. Louis owned by Pulitzer Publishing; and Oklahoma Publishing's wTVT in Tampa, Florida. These stations receive the same services as the Cox stations and are tied to the Atlanta computer via leased telephone lines.

While the particular equipment at each station can vary widely, they all have these elements in common: a Honeywell 316 mini-computer, Memorex printers, Hazeltine CRT displays, and standard teletypewriters.

All participating stations are serviced totally by the Cox Data Systems computer receiving:

• Computerized inventory of spots.

 Computerized availabilities search and automatically-produced availability submissions and suggested schedules.

• Automatic preparation of confirmations including modifications and changes of contracts.

• Sales analysis reports.

- Sales forecasts.
- Daily program schedules.
- Broadcast log processing.

• Film library inventory control—including feature films, syndicated programs, commercials, public service announcements, and promotional announcements.

Invoicing and accounts receivable.

Subscribing stations can reap immediate benefit in: improved sales, and traffic procedures with automated program schedules and invoicing, automated accounts receivable, reduction of overall costs, standardization of clerical procedures, and better overall control of the business of running a television station.

The Cox System is being developed to the point where it can be totally tied to and integrated with automated switching at each participating station no matter what type of switching is used. WIIC-TV, mentioned earlier, is a Cox station that will use the Grass Valley switcher. In Dayton, however, Cox station WHIO-TV has installed the Vimax-27 system (Vital Industries). The Vimax-27 is discussed later in this report.

BIAS real-time system

BIAS (Broadcast Industry Automation System) is a multi-station-service organization that is on-line. Operated by Data Communications Corporation, the BIAS network uses a Burroughs B3500 system located just outside Memphis, and is now linked by leased phone lines to 12 television broadcasters all over the country.

Early in 1971, WMC-TV, Memphis, installed a computer terminal in its traffic department and went on-line with the computer center located 20 miles away. The terminal is a Burroughs TC 500, and it maintains constant communication with the computer. It provides the station with availability information, spot confirmations, contracts, logs, sales analysis reports, invoices, statements, aged accounts receivable listings, FCC reports, and all other required operating documents.

To go on-line with the BIAS system, a station just installs the already programmed terminal, hooks up to a leased telephone line, and starts its own age of automation.

One of the computer system's features is the way it can rotate ads horizontally and vertically when requested to do so. Availability information is instantly accessible, with the computer providing all needed information within six seconds of being queried.

Any changes in the program scheduling, such as specials, presidential announcements, special news events, etc., can be entered into the terminal as soon as such information is available. New promotion information, deletions and corrections of old promos, PSAs and IDs can also be entered at any time.

In addition to WMC-TV, other stations now subscribing to the BIAS system are: KIRO-TV, Seattle; KPIX-TV, San Francisco; KOB-TV, Albuquerque; KSTP-TV, St. Paul/Minneapolis; KRNT-TV, Des Moines; WREC-TV, Memphis; WBRZ-TV, Baton Rouge; WWL-TV, New Orleans; WAVE-TV, Louisville; WESH-TV, Daytona Beach/Orlando; and WBRE-TV, Wilkes-Barre/Scranton.

All these additional subscribers for on-line service has meant that Data Communications has had to add another B3500 computer to its central facility. In addition to real-time servicing of these 13 TV stations, the computer center does batch processing for several furniture companies.

In a typical day's operations for any given station, the computer prints out a conflict list; enters times and deviations from previous day's log; makes entries to resolve conflicts; enters new promos, PSAs and IDs; enters facility information for tapes, files, etc.; enters promos, PSAs and IDs for next day's log; prints next day's log; enters changes in program schedule for any time for next year; enters orders with horizontal and vertical rotations; enters new accounts; continues entering orders as needed; prepares daily reports. The system also provides sales analyses, prepares invoices, and handles all other appropriate paperwork—all automatically.

The BIAS system now handles order entry and inquiry work from 33 terminals. According to the system operator, work is now completed for a system for radio stations and, in fact, one Memphis statio is already using the new system.

Starcom goes on-line

One of the newest systems to go on-line is the much-heralded Sarkes-Tarzian "Starcom" televisio data processor, which has just been installed at the company's station, WTTV, in Indianapolis/Bloom ington. The programs have been completed and the system is now being demonstrated at WTTV for prospective system customers.

Starcom makes the original document, contracts handling the sale of spot and program time, and performs such subsidiary functions as reporting sales backlog, commercial instructions, etc.

Its primary function is to expose the time avail able for sale, time oversold, and allow for rescheduling, since many subscribing stations would want to use rotating spots. The system provides for not only rotating spots within programs, but for rotating entire programs and handling changing demographic requirements.

The Starcom system can handle sales of blocks o time, preferred times within specified blocks, pre emptions, specified time slots.

As pointed out by Jim Moneyhun, manager o S-T's Computer Service Department, "The system puts absolutely zero restrictions on whatever will things the salesman wants to sell. The system i designed to operate functionally no matter how fluid the sales department wants to get." The time can b sold almost on a random basis, and the compute will put everything in order and chart availabilities

Audit functions of two kinds are also handled by the computer. It writes contracts and all derived paperwork, and indicates conflicts. Also, after the final log is printed out, it runs a complete audit o everything that has been reported, generating a daily billing discrepancy report, showing all problems that may have occurred—extras, misses, and other such items. It is also the only system that permits the entry of new contracts covering time that has all ready run—where spots have been requested beforthe contract can be completed for one reason o another.

Starcom will do standard and calendar billing with two invoice runs. It will also invoice on de mand, so customers who want to be invoiced on weekly basis can be serviced. To speed up receiv ables, it automatically invoices all expired contracts Thus, if a contract expires at the beginning of calendar month, the customer will be billed immedii ately instead of at the new billing cycle.

Other special features include log-generating facility that will prevent such things as a wine commercial running back-to-back with an aspirin spot

The basic computer consists of twin IBN 360/67s operating in dual configuation, and is lo cated in Boston. Station gear consists of mini computer terminals made by Sycor. Terminal capacity ranges from 30 characters/sec. up to 30 lines/min.—depending on station volume require ments.

The Starcom system includes the appropriate deign features for interfacing with automation equipment whenever a station wants to couple the systems.

Another new specialized automation service is being offered by Broadcast Computer Services. Based in Colorado Springs, this newly-formed combuter operation is programmed and structured enirely for the broadcast industry. The system's combuters will handle on-line as well as batch processing operations.

If you are not ready to go the whole way

Some stations automate paperwork first; others feel the programming must be automated ahead of everything else. For those in the latter category, a new system from Vital Industries—the VIMAX-27 may provide just the degree of automation they require.

The basic automation system consists of a computer, keyboard, character generator, monitor, realtime clock, hard-copy log printer, and interface to control the video-audio switcher and machines. Switched equipment includes VTRs, film islands, and cartridge tape equipment.

The basic system can store the Now On Air information and 27 full upcoming events—approximately one full hour of programming.

One event is defined as the information needed to place On Air one program segment. Such an event could be entered this way: "At 09:59:01 PM: Hold Network Video and Dissolve in 2 seconds to a title from Film Island 1, with the Slide Projector into the Network Video, Breakaway from Network Audio with an Audio Segue to Cartridge Tape under the Announce Booth, and change 3 slides from the Cue signal on the Cartridge Tape, and print out a hard copy of the event."

The system is organized to be programmed by exception. The most-used functions are assumed to be normal, such as audio following the video source, and the new event is to be a cut or an instant direct



A view of the master control room at WLWD, Dayton, Ohio (an Avco station). Note the Vital Industries' automation system on the extreme right of the switching console.



Close up of the Vital Vimax-27 console. The 27 events that this system handles are more than adequate for WLWD's chief engineer, Harold Thompson. take. With this system, the needed entry is a bare minimum. In the example just cited, Net and Time were all that were needed for the full event.

Information with the system is stored in a nondestructible core memory and an automatic memory-protect circuit is built in to preserve the program during turnon/turnoff and during power failures. It's possible to make program corrections at any time before actual On Air switching. Program changes can be as extensive as removing complete events or inserting new events in the middle of a pre-loaded program, or as minor as a source change—which alters only one character in the event.

The system is designed to be obsolescence-proof. Major modifications to the system can be made by simply changing the software. If a format change is needed, or the time of a machine preroll is needed, a punched tape can be fed into the terminal for reprogramming. A complete format change requires $2\frac{1}{2}$ minutes.

By adding the Edit system, the automation i expanded throughout the total TV plant to includ traffic and scheduling departments. Total capacity c direct on-line programming events to master contrc is more than 600, or greater than an entire day programming.

Complete days and weeks of programming sched ules can be prepared and stored in advance. At th time the schedule is prepared, a hard copy of th schedule is automatically typed for distribution. Th complete advance schedule is always available fo recall for any needed changes or corrections.

The Vital system can be interfaced with tota system automation such as in the Cox Data System setup, where several different technical automation at different subscribing stations are all tied into th same central host computer. This way, actual per formance data is made a part of the computer' memory as soon as a spot goes on the air, and appropriate paperwork can be produced.



Semi-automatic broadcasting of break material: The Ampex ACR-25 cassette broadcast videotape recorder/player holds up to 24 cassettes that can be player manually, semi-automatically, or automatically. The unit pictured is the first of its kind to be delivered. It's at KTEW, Tulsa, Oklahoma.

WJAR-TV Chief Engineer Philip B. Taylor demonstrates the operation of the station's RCA TCR-100 cartridge videotape machine to Robert Crohan, v-p and g.m. Taylor believes that a cartridge or cassette videotape machine is the wisest improvement that can be made in existing facilities.



/ideocassettes and videocartridges partial automation

31

A key element in some of the new technical autonation systems—or a substitute for full automation s the videocassette (Ampex) or videocartridge (RCA) machine.

Television station KTEW in Tulsa, Oklahoma, started semi-automatic broadcasting of its commerzials and promotional spots on June 28. The station was the first in the world to place in operation an Ampex ACR-25 cassette broadcast recorder/playyr.

The ACR-25 utilizes a permanent rotating carouiel that holds 24 tape cassettes, each of which stores up to six minutes of recorded material. When the cassettes have been loaded into the carousel, they may be selected individually or programmed as a group via a control panel which offers the flexibility of push-button selection. While one cassette is playing, the next is in the ready position in the ACR-25's second transport.

Operation may be completely automatic, semito automatic, or manual. The Ampex cassette recordte er/player may be interfaced with a computer for unattended operation.

At present, KTEW uses the ACR-25 in its semiautomatic mode. Incoming tape commercials and spots are transferred to cassettes, each of which is assigned an appropriate place in the carousel. As the first recorded cassette is playing, the next is ready to play, and a third is being selected by the operator.

One of the benefits of the ACR-25 is the elimination of many manhours previously required to record the break material for long program segments of the broadcasting day.

Wally Dunham, KTEW assistant general manager, said, "At present, we're just in the first phase of using the ACR-25. We don't intend to rush into certain areas without adequate experience, but our plans do call for eventual total utilization of the unit's capabilities.

"Even with our limited exposure, we can see the potential of the ACR-25 in two distinct areas. For airing commercials and other short duration material, we can now state that it's simpler, cuts down on programming time, and lends a versatility not possible with an ordinary videotape recorder. Second, we're looking forward to a day in the not too distant future when we can use the ACR-25 as a production tool. We're probably the busiest commercial production center in the Tulsa area, and we expect the cassette recorder/player to expand our capabilities," Dunham concluded.

Prior to acquiring the ACR-25, assembling break material for 90-minute videotape shows was a tremendous chore. It took one man eight hours each day just to record the material in proper sequence on videotape. During broadcast of a movie, all three of the station's Ampex VR-1200 videotape recorders were at work, leaving no available machine for backup and production. In effect, the ACR-25 frees one recorder for other use.

KTEW's engineering staff has also given the ACR-25 high marks. John Barth, chief engineer, said,

Software Problems Likely

We've tended to look at computer automation through rose-colored glasses in this report. Problems in software are likely to appear and a program will have to be debugged. R. A. Buhr, Carlton University, Ottawa, told users at the SMPTE 110th Technical Conference to specify precisely what the system should do or the software programmer is likely to trip up somewhere along the way.

"This part of our operation has substantially improved with addition of the ACR-25. Reliability of the unit impresses us. KTEW averages 120 commercials a day during the week and 150 on a weekend, so reliability is extremely important."


A station completely sold on the use of cartridge video players is WJAR-TV, Providence, Rhode Island. Phil Taylor, chief engineer, says videotape cartridge equipment offers "potentially more return on investment than any other improvement that can be applied to an *existing* facility."

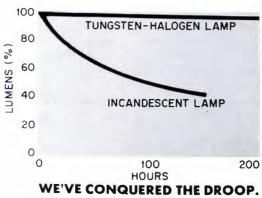
The station has an RCA-TSA-3 ten-event sequential machine and switcher control and, after the preroll is initiated, a timer will automatically "take" audio and video on air at the proper instant.

Since the timer for on-air switching of film projectors was set for three seconds after preroll, it was decided to handle videotape cartridge in the same way as far as preroll was concerned. This is easily accomplished with the RCA machine as it has an adjustable timer for starting the machine from the remote location which will roll the videotape cartridge at a predetermined interval after the remote start switch is closed. (At the machine, preroll is always two seconds.) This greatly simplifies production and accuracy of performance as there is only one preroll time for all elements that are to be aired and it is not necessary for the operator to consider differing preroll times.

Videotape cartridge equipment will interface well with nearly any imaginable existing control room facility, whether there is a manual, semi-automatic. or fully-automatic operation. Because it is unnecessary for an operator to "set up" each tape before it is played, the rendition is virtually as good as the original material for play after play after play. (The fact that the tape itself is not handled by personnel greatly adds to its life and to head wheel life. Scratched or otherwise damaged tape is truly a rarity.)

The use of videotape, especially for spot announcements of various lengths and types, is growing at an ever-increasing rate. Thus it has become necessary to spend increasing numbers of man hours (often in overtime) to dub material onto master reels in groups or clusters in order to keep videotape machines free for production of new material. Newscasts, with much of their story material on tape from network or other news services, have become virtual nightmares to produce. Labor can become a sizable cost under these conditions. Taylor feels one cartridge videotape machine can effectively replace four reel-to-reel videotape machines as far as spot load and most production problems are concerned. **BM/E**





www.americanradiohistory.com

If you've ever watched those b fat incandescents deteriorate, ye know what a big, fat pain-in-the-nei that is. Their lumen output sinks a their color temperature drops, as t graph shows.

Now Sylvania tungsten-halog¹ lamps have come to the rescue.

They don't blacken with age, light output and color temperate don't go into a slump.

That means you don't have to ke'





10 KW TUNGSTEN-HALOGEN LAMP.

idling with the studio lights or camet settings. You get constant color dition on color film and save mey on print correction.

Fungsten-halogen lamps outlast 1 incandescents 2-to-1. (Or even ³0-1, since you may have to throw ay the blackened lamps before they Cak out.)

Then there's size. Why should anye want big, heavy glass balloons Yen he can have nice, slim little

lamps that are easy to handle and store?

We've developed two complete lines of Sylvania tungsten-halogen lamps.

The first is a line of direct replacements. These lamps fit into the big, old sockets vacated by the big, fat incandescents.

The second is a line of even smaller tungsten-halogen lamps that you can use to replace our replacements once

> Circle 114 on Reader Service Card www.americanradiohistory.com

you've gotten rid of the old sockets and fixtures. They fit into entirely new, smaller, more efficient fixtures. Ask us about both our lines. Right

away.

Before another 70 hours go by.

We'll be glad to send you an illustrated brochure on each line. For your copies, write: Sylvania Lighting Center, Danvers, Mass. 01923



Compact Video's Compact Trucks Take Product Afield

With Compact Video's mobile studio small trucks, you can go just about anywhere and do a studio-grade video production job. The marker says they will save you 60 percent in production costs, and increase production 40 percent, as compared with the large mobile studios commonly used.

THE HEAVY DEMAND for easier, quicker "on location" production, with the "realism" it gives TV material, inspired the development of mobile TVstudios-on-wheels by Compact Video Trucks of Bur-



Camera-studio truck operating with camera on roof, another on open rear platform. Complete control studio is inside roofed part of truck. Power truck can be seen in background. bank, California. Aiming for very compact, easily operated units that get into action quickly, Compac built the studio into a van-type vehicle with a overall length of 20 ft 2 in., and the power suppl into another truck only 16 ft overall.

The studio van carries two Norelco PCP-7 cameras, either of which can be hand-held, or sho from a base on top of the van, or mounted on tripod for off-the-van use. Cameras feed an Ampe VR-3000 highband color VTR. Sound is recorded on two Nagra 4L sync recorders.


There is a generous complement of switching an signal processing equipment including: Grass Valle SE-2 special effects unit, chroma key, and sync gen erator; Tektronix 520 Vectorscope and two 52: Waveform scopes; Conrac monitors. On the audi side there is a CTV-6 six-input, two-channel mixed

The unit comes supplied with a large complemen of microphones, tripods, camera heads, camera ac cessories, about 3000 feet of mike cable in variou segments, several walkie-talkies, power megaphone and director-stage manager-audio-camera commun cations system.

The power van carries an Onan 5kw power plan and a Colortran electrical lighting system, "C through "L"; scrims, barn doors; 1000w 3200I quartz lamps; and much other gear for locatio lighting.

Compact Video claims that their miniaturizatio and rationalization of the production process hav resulted in a savings of up to 60 percent and outpuincreases of up to 40 percent, as compared with th much larger mobile studio rigs that have been com monly used. They say the cameras can be adjuste electronically on the way to the location, leaving set-up time, barring unusual circumstances, of n more than ten minutes. The trucks are rugged an comparatively light, can go on back-country road that the very large trucks can't negotiate.

All right, TV-men, where do you want to shoot BM/1



-ocation shoot with Compact Video's mobile studio and camera on tripod away from truck. Scene was for one of TV series, "Imagine That."

"When I suggested to the staff that we try out other cartridges, they were unanimously against it." - Ernie McDaniel. Director. Technical and

Technical and **Broadcast Operations** WCBS Newsradio 88

0.0000

"We're an all-news station. Cartridges are one of our basic tools. A substantial portion of our programing is on carts.

> "We've got to be able to depend on them.

"We use Audiopaks exclusively. Our people prefer them.

> "A few years ago, we had a problem with cartridges. We talked to the Audio engineers. We worked with them to come up with the present Audiopak. We're happy with it.

"With a weekly audience of 2,305,800 (according to the latest ARB), we'd better have dependable cartridges."

Audio Devices, Inc. A Capitol Industries Company 100 Research Drive Glenbrook, Conn., 06906

New Audiopak A-2 **Broadcast** Cartridges

www.americanradiohisto

A Lot Of Station Operators Don't Realize They Have A Stereo Phase Problem!

Dy George E. Riggins

Are on the stereo phase problem from a ape equipment supplier and rebuilder who has had lenty of experience on the firing line.

EVERAL RECENT ARTICLES in BM/E on the phase problem in stereo tape cartridges hit an area in which I have had plenty of experience. In working with and talking to many engineers and program irectors, I've discovered that a lot of them are not ware what the phase problem is in stereo carts, what really causes it to happen, or what the results re.

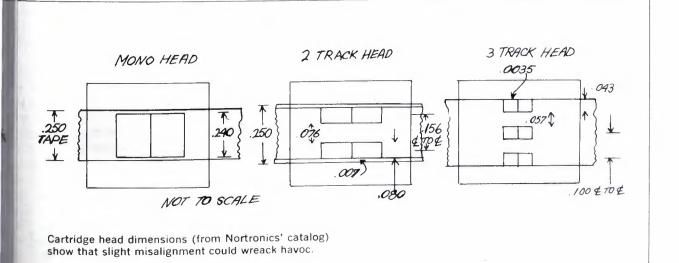
I can recap it this way: If the tape skew in playback is different from the skew in recording, here will be a phase shift between the two channels hat in small amounts can mess up the mono summed) signal and in very large amounts may lso degrade the stereo signal. Many operators know that their mono signal often doesn't sound good when derived from a stereo cart, but they don't now why or what to do about it; they simply stop naking commercials or IDs, etc., in stereo.

One way it often happens is that the cart is

Ar. Riggins operates Riggins Electronic Sales, Long Beach, California, a supplier and repairer of sound quipment for broadcasters. recorded on a machine with two heads, record and play, but is played back on a machine with one head. Very slight differences between the two machines in tape tension, tracking, and azimuth alignment can make a damaging phase shift. Very careful maintenance would be required to keep both machines lined up on the nose, and many station operators don't know they need it. This problem is likely to come up whenever a cart is recorded on one machine and played on another.

The equipment manufacturers, generally speaking, have not made it easy for us. They all go to great lengths to make the head assembly rigid and adjustable. All use tape guides to try to compensate for slight differences among the carts. But, except in a few cases in which the guides are integral with the heads, none of the guides is adjustable. We can adjust the head for elevation, but not the guide.

What is the engineer supposed to do if, as has often happened to me, a guide is too high, too low, or out of tolerance—say .240 inch instead of .248 to .250? An expert rebuilding job has to be done in many cases. Station personnel may or may not be equipped to do this, but at least they should know





New low cost digital multimeter \$299


● 26 ranges to measure ac/dc voltages from 100 microvolts to 1200 V, ac/dc currents from 100 nanoamperes to 2 amperes and resistance from 100 milliohms to 20 megohms.
● Guaranteed to stay within specifications for one full year. Fluke gives you the best specs and strongest warranty on the market today for the lowest cost of ownership ever.
● Wide choice of options including rechargeable battery pack, digital printer output, deluxe test leads, high-voltage probe, RF probe, 200-amp ac current probe, carrying case, dust cover and rack mounts.
● Unique self-zero feature eliminates off-set errors.
● Rugged high-impact case with securely mounted internal electronics.
● Service centers throughout U.S., Canada, Europe and Far East for 48-hour turnaround repairs.



P. O. Box 7428, Seattle, Washington 98133.

Get all the details from your nearest Fluke sales office. Dial toll-free 800-426-0361 for address of office nearest you.







Circle 117 on Reader Service Card

that the problem exists.

Beyond that, the manufacturers give little in formation on guide adjustment. Even for the crucia azimuth adjustment, which is basic to proper phase performance, there isn't enough information. Some engineers tell me they have been instructed to use ; mono alignment tape to set the stereo heads. Referring to Figure 1, we see that a *full-track* alignmen tape, loaded into the cartridge, will allow the engi neer to find the best compromise between track A and track B adjustment, which is basically what he is after. But most engineers reach for a mono car alignment tape, which is a half-track tape. We cat observe that the alignment signal doesn't quite reach the middle (cue) track on a stereo cart, much les: track B. So we are aligning only for track A! haven't seen any manufacturer maintenance information on this problem, and need real standardization of alignment tapes, which we certainly haven't got now.

How do you best read out the alignment signals.' You can use a meter or scope; the most accurate method is a scope with identical horizontal and vertical amplifiers. This way you can quickly check the phase angle between the two tracks at several frequencies.

Here are some results I got which will give ar idea of the magnitude of the phase shift problem:

1. A 10-degree shift at 7000 Hz brought no appreciable loss in a summed signal until past 16,000 Hz.

2. A 90-degree shift at 7000 Hz brought a loss of 10 dB at 10,000 Hz and 20 dB at 14,000 Hz.

3. A 150-degree shift at 7000 put the 10 dB loss at 6000 Hz and the 20 dB loss at 10,000 Hz.

4. A 180-degree shift at 7000 Hz gave significant audio loss starting at 4000 Hz and a 35-dB loss at 7500 Hz.

Items 2, 3, and 4 are very serious results because a large part of the FM audience is using monc equipment, and there are increasing numbers of mono FM receivers in automobiles; and also because very small azimuth errors or skew can produce phase differences of this order.

Some cart makers have given us the adjustable corner post, which is a big forward step. It takes a load from my shoulders when I am rebuilding carts. I have seen every conceivable kind of cart gremlin. There are no magic tricks in my tool box. I simply try to treat each misalignment as it comes.

That is essentially what the station engineer has to do, once he understands the problem. He may be hampered by old equipment, no repair or replacement budget, no time, etc., but it has been my experience that if he does his absolute best with what he has, he is in a strong position when he asks management for more repair money or a new cart machine.

On behalf of the manufacturers, I want to say that most of them are trying to do a good job within the price station operators are willing to pay for carts. I hope, though, that this article helps to stir up discussion of the phase-error problem; it won't get solved until all of us learn more about it. **BM/E**

Now, for the first time, commercial equipment can produce video-to-film transfers of a quality

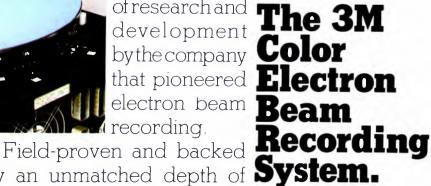


System – the result of 12 years

formerly obtainable only in the laboratory. That's the 3M Color EBR



of research and The 3M development electron beam Beam recording.



by an unmatched depth of System. expertise, the 3M Color EBR System brings

new picture fidelity to the motion picture and television industries. Contact 3M for the full story.



Tape-to-Film Transfer at Its Finest.

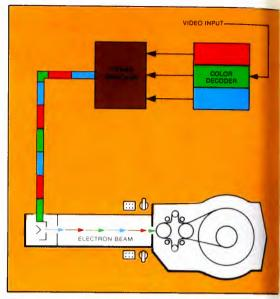
Superior Film Transfers.

The 3M Color EBR System utilizes direct electron exposure to produce video-to-film transfers that are superior to those made with CRT/Optical recorders

Working in real-time, our EBR System provides black-and-white film separation masters directly from the live or taped NTSC video signal in a single pass. There are no optics, phosphors or CRT faceplates to degrade image quality.

The resulting positive color prints or internegatives consistently exhibit true color saturation and freedom from "color crosstalk", have accurate image registration, high resolution and low noise, and are free from mid-field splice, shutter bar and other frame rate conversion anomalies

The 3M Color EBR System provides you with video-to-film transfers as close to perfect as is possible today



Electron Beam Recording.

3M's electron beam recording technology ha. been field-proven in many commercial and space imaging applications. It now brings true colo fidelity to video-to-film transfers.

Color prints are produced by the three-colo separation process, with the separation master recorded on high-resolution black-and-white 16mm film

The NTSC video signal — live or taped — is electronically decoded into its red, green and blu, components. These are stored parallel on a video disc, then played back sequentially for recording

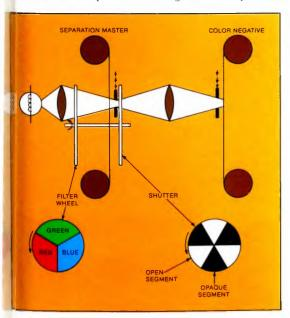
The interlaced fields that make up a televisio frame are recorded du ing a single raster scanb deflecting the electro beam between two adj cent line positions at a 1! MHz rate and synchri nously switching the video signal between th two interlaced fields. The image corresponding t each color signal is r corded on a separat frame of film by the su cessive frame color pro ess, a process known fo its superb color qualit A television monitor and

...

weform monitor permit the operator to elecmically make all necessary video adjustments an calibrations prior to recording.

leal-time operation is achieved in the 3M Color ZR System by recording on film moving continusly, rather than intermittently. A servo film drive the registration accuracies of the separation ages consistently better than 0.0001 inch (a fractia of a TV line on the 16mm format used). The fil drive is designed to be the simplest and most rable ever to be used for television recording. Color registration is inherent in the EBR recordim process because all images are recorded by the image position, whether due to the recordim process or film shrinkage, affects all colors sually; it does not disturb their registration.

After the separation film is recorded, it is develbed by normal black-and-white processing, then icded into the step printer. A great deal of versaty is possible, because the separation film may brecorded as a positive or negative. The printer



camera may be loaded with any standard 16mm internegative or positive color stock (35mm optional)

The printer automatically exposes each frame of the color film to the red, green and blue separation images


through a rotating color filter. The three colors may be individually controlled, permitting optimum color balance in the final print.

For sound recording, a signal is available from the Color EBR System for synchronization of an external sound recorder. An electronic "sync mark" is recorded on the separation master film and on the sound negative.

The final film produced by the 3M Color EBR System has the color quality of the separation process plus the control and image excellence of electron beam recording.

System Features.

- True saturated colors, no color crosstalk, no color fringing
- Superior image quality.
- One-pass, real-time recording
- Inherent color registration
- Independent control of color balance
- Precise operator control of separation exposures, focus, size and linearity without test films
 Low cost film and processing
- Archival separation master not subject to color dye fading
- Perfect interlace assured by simultaneous even/ odd field recording



General Specifications

EBR Recorder.

Film Transport: Film magazine, film chamber and mechanism operated in vacuum Continuous motion film drive locked to incoming TV sync 72 frames/second

Film Magazine: 3300' coaxial magazine contains both supply and take-up reels Recording time 30 min (47 mil base) Vacuum System: Fully interlocked for

loss of power and film runout



Tungsten filament replaceablein approximately 10 min (warranted life 300 hours)

> Electromagnetic, monitored by secondary emission direct

pattern surface

Beam Current Control (Exposure): Servo-

controlled at TV line rate and monitored by waveform monitor

Spot Wobble: 15 MHz sampling rate Input: NTSC composite video or separate sync 06 to 14 volts peak-to-peak Dual Gamma Amplifier: Independent setup for positive or negative recordings Adjustable break points for proper gray scale in the developed film

EBR Printer.

Projector Lamp Type CTT, 1000 watts Printing Speed 42 frames color film/ second

Projector film capacity. 3300 ft. 16mm film (47 mil base thickness)

Camera film capacity. 1200 ft 16mm film. Optional interchangeable 35mm camera with 1200 foot capacity available.

Support.

Ideally, the operator of a Color EBR System should be familiar with television recording techniques, experienced in operating sophisticated electronic equipment and in photographic processing. If

this combination of experience is not readily available. Mincom offers various training programs Further information is available through any of our branch offices

A planned maintenance program is available through the Mincom field service organization Theinitial installation of the Color EBR System is made



with a factory engineer and a field service engineer present Informal training of the customer operators is given during the installation

The Color EBR System is available on direct sale, lease or a conditional sale basis Forfurthertechnical and sales information contact one of our branch offices Demonstration films are available

Sales/Service Facilities:

ELECTRON BEAM PRODUCTS MINCOM DIVISION, 3M COMPANY 300 South Lewis Road Camarillo, California 93010 Telephone (805) 482-1911

MINCOM DIVISION, 3M COMPANY 4701 Lydell Avenue Cheverly Industrial Center Cheverly, Maryland 20681 Telephone (301) 773-9033



BROADCAST

icissors work platforms allow work at reights up to 25 ft above the floor. IS Model hydraulic platforms have



+2-in. railing, operate on 115/1/60
bower, and have duplex receptacle at the platform for power tools. ECON-DMY ENGINEERING. 275

Modulation meter covers AM and FM carrier frequencies from 6 to 1001 MHz. Model AFM3 is especially intended for AM and FM on narrowband VHF/UHF mobile transmitters. Five measurement scales range from 1 to 100 kHz for modulation of 30Hz to 15 kHz. Automatic level control keeps output within 0.5 percent for input variations to 40 dB. FHE LONDON COMPANY. 276

Cassette maintenance kit has six items for care of cassette recorders and players. QM-1 Kit includes a degausser, spray cleaner, head cleaner, splicer, splicing tape, cotton wipers. Nortronics. 279

Programmable tracking filter covers 20-to-1 frequency range, can be phase-locked to input signal or external reference. Models MBF-724 and SBF-721 have bandwidths and ranges programmable with DTL/TTL logic, zero phase error at center frequency, 0.1 dB amplitude error, bandwidths to .01 Hz, skirts 10 Hz wide at 40 dB down with 1 Hz bandwidth. UFAD CORP. 280

Frequency synthesizer has 80-dB signal-to-spurious ratio, 100-microsec switching speed. Model 1061 ranges from 400 kHz to 160 mHz, with levelled output from 0 dBm to +20 dBm, and 10 kHz (5-digit) resolution. A search-sweep mode takes resolution to 100 Hz, can be remotely controlled by a DC signal. There are no front panel controls, though they are available as an option, as are ten-digit resolution, internal frequency standard, and phase-modulation capability. \$4700 up. GENERAL RADIO. 277

Video terminal controller provides alphanumeric display at asynchronous data rates to 1200 characters/second, plus full graphics, monochrome or



color. Model 206 comes with serial or parallel RO33- or KSR33-equivalent interface with RS232C. TTL, or current-loop capability. Format is 80character, 16-line, with page or roll mode switch selectable; built-in memory conserves computer space. Delivered plug-compatible. \$945. ANN ARBOR TERMINALS, INC. **282**

Audible VU meter provides audible tones which indicate that program is below, within, or above a 4 dB range set by pushbutton. AVU-11 is primarily intended for the blind, but also allows recording, broadcasting, and sound system technicians to adjust or monitor without watching meter. BPH RECORDINGS, INC. 281

Trencher digs to six feet, up to 18 inches wide. Model R30 has 30 horse-



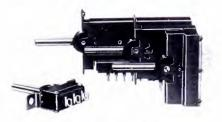
power, hydraulic control of all working functions, 64-inch backfill blade. DITCH WITCH DIV. OF CHARLES MACHINE WORKS. 283

TV color monitor uses Trinitron tube, Unimedia models have added direct video conversion circuitry, power line isolation, new mountings. UNIMEDIA. 284

Universal DC line termination panel facilitates remote control of two-way radio base stations. Model LT-7 provides all interconnect circuitary for DC control, plus monitor and transmit relays. Input and output impedances are 620 ohms, ALPHA ELEC-TRONICS SERVICES. 285

Low-light-level TV camera uses a wafer of silicon and vidicon electron optic structure for a broad spectral range. Model VCS-3000 operates at as little as 0.001 foot-candle, has electronically-controlled f/1.4, 25mm iris lens for extreme light variations. SANYO ELECTRIC, INC, **286**

Lever switches have two or three active positions, two to eight poles. Baton Lever series has new straight



lever arm for good sense of grasp, and a positive "feel" at contact position. ALCO ELECTRONIC PRODUCTS. 288

Dual-pin plug for matrix-board programmers is available for shorting

Replace Mercury Vapor **Tubes** Directly with M **Silicon Rectifier**

Stacks! Because...

- Only non-encapsulated WILKIN-SON Silicon Rectifiers can be repaired in seconds with low-cost replacement diodes!
- Exclusive "GO, NO GO" indicator automatically warns when the reverse leakage of any diode is in excess of 50 microamps.
- Only WILKINSON Silicon Rectifiers are available in a complete tube replacement range of from 866 to 857B.
- WILKINSON Silicon Rectifiers function in ambient temperatures of from - 85 F to +158 F.
- No more filament heat and consequent filament burnout . . . lower power cost and reduced hum, too.
- □ No warm up time is necessary ... instantaneous operation!
- Just plug in WILKINSON Silicon Rectifiers... no re-wiring is necessary.
- Only WILKINSON Silicon Rectifiers are tully guaranteed and have a safety margin well in excess of tube rating.

For complete details write today to:



TELEPHONE (215) 874-5236 874-5237

Circle 119 on Reader Service Card

PRODUCTS

type and skip type pins. Pins are silver plated (gold on order). SEALEC-293 TRO CORP.

Car player for eight-track cartridges is 2 in. high by $4^{3}/_{4}$ in. wide by $6^{1}/_{2}$ in. deep, one of smallest available. Model TP-222 mini eight-track car stereo has automatic and manual track change. 3.8 watts per channel output, power by 12-volt battery. PIONEER ELECTRONICS. 295

New broadcast tape cartridge has special braking to hold cue positions in place, "guide by angle" system for



accurate tape motion over heads, precision molded tape guides. Model A-2 meets all NAB spees and is available in 12 different playing times from 20 seconds to 10.5 minutes. CAPITOL/ AUDIO DEVICES. 296

Telephone coupling transformers connect voice/data modem equipment to voice-grade telephone lines. Series meets telephone company requirements for data and voice access, includes models for isolation, coupling, hybrid, bridging, and holding. Distortion is 0.5% maximum over range 45 dBm to +7 dBm, longitudinal balance 45 dB minimum. MICROTRAN. 300

Two-way AM base station provides up to 6 channels in 118-136 MHz range. Model APSB-330 has 30 watts output, can be used on desk or table top, or remotely operated from desk microphone. Power can be 120/240 VAC or 24 VDC. HALLICRAFTERS. 301

Ceramic power SCR's have high I2t rating of 420,000 A2sec., and maximum on-state current of 785 amperes. Series 500PA "Hockey-Puk" SCR's have repetitive peak inverse ratings from 50 to 600 volts, one-cycle ratings of 10,000 amps surge current. Similar 550PA series rates I2t of 500,000 A²sec. and maximum on-state current of 865 amperes. INTERNA-TIONAL RECTIFIER. 302

Channel amplifier/equalizer for use in audio consoles has HF and LF cut and boost, HF and LF presence, all with high Q/low Q switching, plus high-pass and low-pass filters, in a 12 in. \times 1.8 in. unit. Rupert Neve Inc. 303

Computerized mixing system is designed to be added to existing console or mixer to provide completely automated mix-down. "Compumix," with ordinary multi-track audio recorder connected, records in real-time all fader and switch positions. These are converted to control voltages that automatically reperform all mixing and switching functions. Correction

品質問題 田田特

of any error can be made at any time without affecting the rest of the mix. Preceding mix is always retained. System also has six submixing or grouping faders, and a master fader. Standard 24 inputs; expandable. QUAD EIGHT ELECTRONICS.

Solid-state circuit tester has 12 current ranges starting at 1 microamp,

Matthey Video Delay Lines Infinitely variable range of 10-165 ns. in 5 ns. steps, selectable by switches, with fine trim of \pm 4 ns. by screw adjustment. Cascade with fixed delay boxes of 50, 200, 500 and 1,000 ns. 75 Ω —fully-equalized—insertion loss .1 dB. In service at all three netables of the selected screw of the selected s Silver Star works, numerous stations. VIDEO DELAY UNIT UN14/511 Price \$75.00 qty. 1-3. Try one at no obligation. 80 40 20 θ

Complete literature and prices on video de-lays (boxed and PCB modules)—pulse delays —pulse cleaners for under- and over-shoot— low-pass video filters from Bill Pegler

'phone (516) 628-8068

Television Equipment Associates BAYVILLE, N. Y. 11709 BOX 1391

Circle 120 on Reader Service Card

10

FINE

Remote broadcasts, simplified.



The Bell System's new Voice Connecting Arrangement, known as a Voice Coupler, may not be the only way to send a remote broadcast back to the studio, but it is by far the simplest.

Take that high school game everyone's interested in:

When your announcer arrives, the broadcast equipment is plugged into a Voice Coupler provided by the local Bell Company.

establish the call to the studio and begin the play-by-play.

It's all very quick and easy, and it's remarkably inexpensive (the only charge is for that *one* phone call).

Your local Bell System Communications Consultant can give you the details. So why not call before your next remote broadcast? AT&T and your local Bell Company.



PRODUCTS

18 voltage ranges, 100 mV to 1000 volts, and 14 resistance ranges. Model 666 has "drop-proof" construction, FET input circuit with 10 megohms impedance, diode meter protection, temperature and frequency compensation, \$132.50, WESTON. **298**

Dual-channel electronic switcher allows rapid comparison of two signals in 5 to 1000 MHz range, for testing of active and passive devices. Model 255E uses pin-diode switch, can select either channel or mix for dual-trace oscilloscope measurements. External



switching rates are 0.2 to 200 Hz; internal sync, 5 to 100 Hz. 75 or 50 ohm input; BNC, TNC or F connectors. \$260.00. KAY ELEMETRICS CORP. 299

Tone generator produces groups of up to four tones for testing tone-selective systems. Gertsch Model TG-1 can be set anywhere in range from 0 to 10

"8" CHANNEL CONSOLE

B-800 series the B-801 monaural \$2350 the B-802 stereo \$3200 B-803 dual channel \$2650 for complete information please contact: the Director of Sales Dept. B-80



MCMARTIN INDUSTRIES INC. 605 NORTH THIRTEENTH STREET OMAHA. NEBRASKA. 68102 TELEPHONE (402) 342-2753 Circle 121 on Reader Service Card



TREPAC MODEL 553 A/V AUDIO/VIDEO AUTOMATIC LINE PROGRAM ALARM senses variations of signal level, and provides automatic control of alarm or other associated equipment. It eliminates the need for continuous personal attention. The unit is activated whenever the audio or video line program level deteriorates below a preset threshold.

The output power "switches" either off or on as desired when level drops for a predetermined (adjustable) length of time. In the absence of a signal, the unit will "switch" off after a fixed duration. Whenever programming returns to its nominal level, the output control instantly "switches" on. All "switching" is done automatically. Accurate time control predetermines wide range of timing intervals available. The time duration (or delay) is adjustable from 0.1 seconds to as long as 30 minutes, depending on your application. There are many more features that make the compact 553 A/V AUDIO/VIDEO AUTOMATIC LINE PROGRAM ALARM valuable in audio/ video monitoring and control applications. Write today for more information about the 553 A/V and how you may obtain a unit for free evaluation on your program lines. WITHOUT OBLIGATION.



SOLID STATE ELECTRONICS FOR TELECOMMUNICATIONS

30 W. Hamilton Ave., Englewood, N.J. 07631 • Phone: 201/567-3810 Circle 122 on Reader Service Card kHz, with each frequency selectable to 0.1 Hz with thumbwheel control. Durations are calibrated; continuous, burst, sequential, simultaneous, etc. modes are available. Tone sequences can be repeated indefinitely at precise intervals. Frequency accuracy is .005%. SINGER INSTRUMENTATION.

Dual-trace oscilloscope has simplified operator's panel, with only four signal controls. Model PM3110 has automatic internal circuits for DC balance; level and stability for triggering. Selection of A, B, or both is



by input control switch; chopped or alternate presentation is automatic, depending on time base. Bandwidth is 10 MHz, sensitivity 50 mV/cm. Tentimes sensitivity magnification, and five-times sweep magnification are available. 500 volts peak input can be accepted indefinitely. PHILIPS. 290

Subcarrier multiplex system adds up to 24 voice channels or a 250 kilobit data channel in the space above video portion of a microwave or cable TV



channel. Model SBC-400 Voice-over-Video Subcarrier Multiplex has modularized units for different configurations, works with any microwave or cable TV link. COASTCOM. 297

Switchlights have rolled silver contacts rated at 250,000 operations for logic levels or 100,000 at 2 amps resistive (30 VDC or 125 VAC). Monoform series have wiping action and rotating cam alternate action, single or dual light, seven cap colors. \$2.00. CLAIRE-PENDAR Co. 291

continued on page 54

FASTEST HANDLING SINGLE SYSTEM SOUND CAMERA IN THE WORLD.

unon Sound Scoopic 200. A single system sound-on magnetic news documentary camera. bsigned for the TV news cameraman. Without compromise. And with features long demanded . . .

EFLEX VIEWING through a 135° rotating mirror tutter. No beam splitter. **No loss of light at the film pane.**

ULLY AUTOMATIC THRU-THE-LENS ETERING with manual override control. F stops visible ithe viewfinder. Instant open and return diaphragm tr fast focusing.

ILTER SLOTTED 12.5-75mm Canon zoom lens. Iter changeable in seconds.

EGISTRATION PIN MOVEMENT.

LECTRONICALLY GOVERNED MOTOR. Isures accurate sound speed.

IODULAR TWIN SOUND HEADS. Snap in ad out in seconds.

LIGHT WEIGHT. 12 lbs. 6 oz. Including body with film chamber, lens, exposure system, sound heads and take-up spools.

LOW PROFILE bottom load design for 200 feet daylight spools. Shoot from cars, doorways...anywhere.

AND MORE. A 6 lb. 14 oz. over-the-shoulder amplifier/camera power pack in a single unit. With advanced automatic gain control with manual override. VU meter. Dual mike input. And a fast rechargeable battery that powers the camera, meter and amplifier through 4000 feet of film. Recharges in under 5 hours. Batteries interchange in seconds.

Feature for feature, Canon Sound Scoopic 200 adds up to getting the news faster than ever. See it in action at your Canon dealer. Or write us for more information.



Canon USA, Inc. 10 Nevada Drive Lake Success, New York 11040

ircle 123 on Reader Service Card

www.americanradiohistori.com

MINI CONSOLE

ACCU-FIVE \$495

the compact rack mount console ideal for CATV/CCTV audio for complete information please contact the Director of Sales Dept B-5R



MCMARTIN INDUSTRIES INC 605 NORTH THIRTEENTH STREET OMAHA NEBRASKA 68102 TELEPHONE (402) 342-2753 Circle 125 on Reader Service Card

WANT ACCESS TO THE LATEST WORD ON . . .

- CABLE TV
- INFORMATION SYSTEMS
- BROADBAND COMMUNICATIONS NETWORK?

Subscribe to BROADBAND COMMUNICATIONS REPORT!

Covers systems planned or being built, local franchising, state and federal regulations, and financing. Twenty-four issues a year for \$48. Send for sample copy!

> Broadband Information Services Inc. 274 Madison Avenue, New York 10016 212-685-5320

> > Circle 124 on Reader Service Card

This Little Beauty Fills Your Needs for a really low-cost waveform monitor and a pulse-cross monitor why pay shocking prices for eLaborate UNITS WITH COSTLY UNNEEDED FEATURES? INVESTIGATE THE VW-0 AND THE PC-95.



PRODUCTS

Color video monitors consist of modified Sony Trinitron color receivers. Models are available with 9-, 12-, 15-, and 17 in. screens with



BNC looping input connectors, power-line isolation. VIDEO AIDS CORP. OF COLORADO. 278

Open-reel tape deck has three motors, $7\frac{1}{2}$ and $3\frac{3}{4}$ -ips speeds, pushbutton controls. Model 407A provides automatic reverse (with sensing strips), sound with sound, sound on sound, line and mike mixing. \$459.95. As-TROCOM. 292

Large "scoop lamp" is tungstenhalogen design for TV and movie lighting. Model Q1000/PS52/4 is $13 \times 6\frac{1}{2}$ inches, has 1000-watt rating, is frosted, produces diffuse shadows. It fits standard 16- or 18-inch scoop reflectors and can be burned in any position. Under \$20. GENERAL ELECTRIC. **310**

CATV drop cables have 97% braid shielding of copper-clad aluminum. Braid-shield cables have copper-clad steel center conductors, and are available with solid or foam polyethylene dielectrics, PVC or polyethylene jackets, with or without integral steel messengers; also in single or dual construction, in RG-59, RG-6, and RG-11 sizes. CERRO WIRE AND CABLE. **311**

Bias tap allows introduction of DC voltage on RF signal line with maintenance of well-disciplined 50-ohm impedance. Model FTP-07 mates with BNC connectors, has 1.25/1 VSWR, and maximum insertion loss of 0.5 dB. AMERICAN ELECTRONIC LABORATORIES. 312

Zippertubing material shields cable over full 360 degrees from RFI and electrostatic interference. Type ZRP-SH is constructed flat; it is placed around cables and zipped closed; it can be unzipped at any time for access. Material is 3-mil aluminum foil laminated to 8-mil vinyl. ZIPPER-TUBING CO. 313



Yes, the APC-610 TELEVISION MASTER CONTROL SYSTEM is fully automatic. Its memory never fails, it never presses a wrong button. So no more panic, no more mixups.

The APC-610 family of automation systems by Central Dynamics is a group of compatible, modular systems to meet your current and future operating requirements economically, profitably, efficiently, reliably.

APC-610 modules handle:---

• Sales' service Up-to-date schedule and commercial details — on terminals or printout

 Traffic Schedule assembly, editing, maintenance, printing — on terminals or high-speed printout

Technical
OperationsAudio/Video switching, projector and
tape control, assignment, logging

 Communications Reliable data communications with Management Information Systems on-line, tape or hard-copy

 Data Storage Event storage (fully accessible) from 17 events to 365 days APC-610 systems are designed to give you the best possible ease of operation, reliability and flexibility.


No matter what your plans are for automation, from the smallest multi-preset to full closed-loop, multi-station control, the APC-610 family can provide the total package, tested and ready-to-go, at a price that makes it profitable from the first day.

In TV station Automation, Central Dynamics is the unchallenged leader — more installations — really working every day.

Why don't you give us a call to see how the APC-610 system can be tailored to your specific requirements?



www.americanradiohistory.com



Typical measured Pattern #21 Peak hor. power gain 3.38

CCA patented TV antennas can provide you with the exact pattern you require normally at no extra cost and at a minimum of tower loading! We can prove its pattern at our mile long test site!





For copies of these literature offerings, circle number for appropriate items on Reader Service Card.

Short-form **potentiometer catalog** lists trimming, precision, conductive plastic, and other potentiometers, switches and multidials. Spectrol Electronics. **200**

Oscilloscope accessories, including probes, camera systems, trolleys, cables, plugs, etc., are described in full technical detail, with charts, application notes. Phillips. **201**

Product bulletin shows **automatic dialing devices**, from single address dialers to units capable of 66 eight-digit or 44 fourteen-digit addresses. G-V Controls. **202**

Catalog gives full technical data on function generators, waveform synthesizers, digitally synthesized generators. Exact Electronics. 203

VR-420 videotape recorder, a halfinch closed-circuit model, is covered in new data sheet. Ampex. 204

A 30-page catalog shows RFI shielding materials, including conductive gaskets, adhesives, and compounds, and a conductive heatshrinkable cable shield. Chomerics. 205

How to lay out an airlink CATV system gets full explanation in booklet, including criteria for site selection, antenna siting, power, and other technical aspects, as well as frequency requirements, cost factors. Laser Link. 206

A 16-page catalog covers custom van interiors and equipment for use in customizing vans. Crown Steel Products. 207

Miniature phone jack coupler is subject of data sheet. Switchcraft. 208


Push-to-print recorder which makes hard copies of voice-band-television, with a maximum frame rate of eight seconds, is described in new technical data sheet. Alden Electronic and Impulse. 209

Application bulletin for telephone coupling transformers includes gen-

eral background on telephone line characteristics, as well as on connecting modem equipment or other types through coupling transformers. Microtran. **210**

Electronic editing systems for video quadraplex recorders are described in 12-page brochure, which includes extensive general background on electronic editing. Electronic Engineering of California. 211

Audio/video receivers for feeding TV monitors, CATV headends, VTRs, etc., are the subject of a new data sheet giving full technical information. Conrac. 212



Yes, quality, service and price on CATV systems are the reasons for Fort Worth Tower's position as the industry's leading supplier. Experience gained as a pioneer supplier of CATV enables Fort Worth Tower to provide you with a quality product at a price that is reasonable and attractive.

Take advantage of our experience. For assistance in systems planning, engineering and complete systems quotations . . .

CALL OR WRITE TODAY Fort Worth ' Tower COMPANY, INCORPORATED

Circle 130 on Reader Service Card SEPTEMBER, 1972—BM/E

This is the signal for better performance at a lower price*

DEM 911 Demodulator in metal cabinet

The Setchell Carlson Model DEM 911 UHF/VHF television demodulator is a modstly priced, all solid-state

unit with many features and capabilities usually found in much more expensive models, and is the only one in its price range with Automatic Fine Tuning (AFT). It produces outstanding monochrome and color bicture quality due to the excellence of its bandwidth characteristics. Internal switching for an external video/audio signal is standard and makes it an ideal source for broadcasting, CATV, and CCTV systems. Every feature of the DEM 911 is engineered in the Setchell Carlson tradition of quality:



DEM 911 RT Demodulator in dual rackmount configuration Four IF stages • High RF sensitivity • Low noise • Low chrominance/luminance delay difference • Full chro-

minance signal level • Regulated power supply • Exclusive Setchell Carlson UNIT-IZED[®] construction for easy maintenance. Available in several rackmount configurations or attractive metal cabinet.

BEST OF ALL...the DEM 911 is priced under \$280.00*.

Write or call today. We will send you complete information.



SCELECTRONICS, INC. A SUBSIDIARY OF AUDIOTRONICS CORPORATION 530 5th AVE. N.W ST. PAUL, MINNESOTA 55112 PHONE (612) 633-3131

NEWS continued from page 12

serts between local, i.e., non-composite camera or VTR signals driven from a common sync generator. But the big advantage of the Quad Monitor system is that it can handle four video signals being driven by four different sync generators at four different sync generators at four different locations. For example, the four segments might include anchorman Cronkite in New York City, live video from the Moon, a guest expert in Washington, and video from Mission Control in Houston. As you probably noticed during Apollo 16, the fourway split is useful for such situations where several people are discussing action occurring elsewhereeven at more than one location.

Just prior to the 1970 elections, CBS production people asked Hy Badler of the Studio Shows Division if a four-way split screen could be developed. The result was an array of four Sony monitors which had been physically modified so the pixtube faceplates were as close together as possible. While that arrangement worked, it wasn't satisfactory. For one thing, there were video level shifts from one screen to another. The World Video monitors and the plastic lenses have solved the problems, and de clamp circuits hold video levels so the final transmitted picture is amplitude and black-level constant across the entire frame.

In practice, one studio camera is assigned to the Quad Monitor, whose inputs are crossbar-switched in the control room. It's possible to "take" the Quad Monitor camera, putting all four pictures on the screen instantaneously. It's also possible for the cameraman to zoom in any one of the four monitors, as a production technique for getting back to a single picture. Furthermore, he can zoom in still farther on a single monitor, thereby achieving a blowup of a remote picture. That is, suppose CBS is carrying pool video and cannot order the pool camera to zoom in. By using the Quad monitor, the CBS director can get a closer shot. Of course, resolution is degraded due to the monitor-to-camera conversion, but this can be tolerated briefly for a special effect.

News In Brief

Eastman Kodak Co. is sponsor of a five-part TV series, "The Life of Leonardo Da Vinci." which began on the CBS Network August 13 ... SC Electronics of St. Paul has expanded into the Canadian market by appointing Advance Industrial Electronics distributor in Western Canada, Whittaker Electronics in Eastern Canada . . . EIA reported color sales to dealers up 21.1 percent in first half of 1972 over same period in 1971 . . . and TVB says that June advertiser investment in network television was \$121 million, up 7.9 percent over June 1971.

Zenith Radio Corp. sold its assets, inventory and technology in the night-vision business to a group of former employees who set up as Night Technology Corporation with headquarters in Niles, Illinois . . . Dyma Engineering, Taos, New Mexico, announced sales of its second-generation automated consoles to KTRH, Houston; KFDI, Wichita, and WBEN, Buffalo . . . Jerrold Electronics obtained contracts from TM Communications for turnkey construction of five Florida cable systems.



Circle 132 on Reader Service Card

Office of Communication, United Church of Christ and a number of filiated groups in Boston withdrew n objection they had filed with the FCC to license renewal for WBZ-TV; riginal objection had been to aleged discrimination in station's hirng, but groups were satisfied by tation's showing of "improvement"

. Hewlett-Packard will offer bout 300,000 shares of its common tock, proceeds to go to certain eneficiaries of gifts made by David 'ackard.

SMPTE will have a Technical Conference at the Century Plaza Iotel, Los Angeles, October 22-27. vith five-day technical program and 2-booth exhibit area; info from 9 East 41st Street, New York 10017. ... CCA Electronics shipped four 1 W AM transmitters and related btudio equipment to stations damged in floods: KKLS, Rapid City, outh Dakota; WYPR, Danville, Virinia; WLMD, Laurel, Maryland; and VENY; Elmira, New York . . . Wonetco Enterprises, Inc. reported alf-year earnings up 21 percent to 2,795,538 on sales of \$49,824,803, p from \$45,370,410 a year ago.

Ampex Corporation announced he beginning of deliveries of the /PR-7900 closed-circuit VTR with ime base corrector, against an order backlog of about \$1 million ... Trans-World Communications, hotel tele-movie outfit, will install its system in Rodeway Inns, a motor inn chain with more than 100 locations; and also in nine Loews Hotels in New York, Florida, and Washington, D.C. ... AEL Communications Corp. appointed Southern Telephone Supply Co., Atlanta, as southeastern distributor.

Precise Power Co. of Bradenton, Florida, manufacturer of frequencyprecise rotating generators, bought all the stock of **Lampkin Laboratories**, maker of frequency and modulation meters . . . Office of Education, HEW, announced that more than \$4 million had been granted to help establish or improve 33 noncommercial radio and TV stations, bringing the total grants for the current fiscal year to \$13 million, with 69 grantees.

People

Del Vaughn, news anchorman on the CBS radio network, died June 26 when the helicopter in which he was inspecting the flood areas in Pennsylvania fell near Harrisburg. Also killed were **Sid Brenner** and **Lew Clark**, of station WCAU in Philadelphia, and the pilot, Sam Sedia ... Marshall Henderson has been appointed midwest regional manager and Robert L. Black manager of the Robinson, Illinois, cable system of Cox Cable Communications, Atlanta-based MSO ... James Hawley joins ADC Products, Inc. as product manager for communications test systems; he was formerly industrial marketing manager at Honeywell ... Peter Odell will be manager of the new Cherry Electrical Products subsidiary being set up in St. Albans, England.

Murray Cunningham has joined L-W Photo, Inc. of Van Nuys, California, as director of marketing; he was formerly regional sales manager for Bell & Howell . . . Bob Inman is the new assistant news and information manager of WBTV, Charlotte, North Carolina.

John Hokin was promoted to sales manager of the Chicago office of RKO Radio Representatives . . . Steed Richards will be associate producer-director for Starr's Professional Programming studios in Miami, Florida.

James G. Babb Jr., has been named vice president for television of the Jefferson Standard Broadcasting Company, and general manager of that firm's Charlotte, N.C., station, WBTV. BM/E



in an operating environment. No one can touch Sarkes Tarzian, Inc., competence and experience in television automation by computer. We invite you to pick our brains. Call Jim Moneyhun, collect, to arrange a date. AC 812/332-7251. hour.

Sarkes Tarzian, Inc. Bloomington, Indiana



CROSSTALK

Feedback on Videotape Editing Report

The July issue of BM/E featured four articles on videotape editing: an overview; KTEA's use of the Datatron system; a description of the SMPTE 80bit code, and the EECO system; the role of the computer as represented in the CDL system.

This issue has drawn comment from both readers and manufacturers, and we present some of the reaction. Michael Fisher of ABC comments on a problem not covered: the need for standards on interface equipment (see letter). W. O. Fordiani of EECO is perturbed over what he views as excessive commercialism in the KTLA article and a possible misleading impression that might be gained (see letter).

Another manufacturer, Dynasciences Corp., was disappointed that the issue did not discuss another class of equipment which does not use time code generators but which does contain a memory and control circuitry to enter "starts" and "ends" for material to be inserted into the record tape.

This editor-programmer made by Dynasciences also controls the start transfer point on the playback tape. Both record and playback tape edit points can be previewed before record takes place. This equipment, priced at \$3000, may be all that an educational or industrial tape producer needs. The equipment works with one-half-inch helical scan or quad machines. Another source for a low-cost editor that produces a transfer pulse is Video Aids of Colorado.

Fisher on need for interface standards

"I have read with interest the various excellent articles on videotape time-code editing in the July issue of BM/E. I am writing you this letter to point up a very real problem that exists in time-code editing. A production house or TV station performs many types of editing from simple inserts to complicated program editing. It will not be unusual to see one or more types of editors in the same plant.

"As you know, all of the editing systems control the videotape machine. Each of the manufacturers of editing equipments have what they call a "VTR Interface." These interfaces range in price from several hundred dollars to a few thousand dollars, and each one is different. Just as our industry has standardized on the SMPTE videotape timecode, there is a need for a videotape recorder standard interface. Some of the reasons for this standardization are: 1) The manufacturer could install the interface in the tape recorder while it is being built; 2) videotape recorders may be interchanged in a plant without rewiring; 3) the interface could be used on helical or cassette machines; 4) with two or more types of electronic editors, in order to use any of the tape machines with different editors, each machine will require two or more types of interface which is expensive and probably unreliable.

"I would like you to publish this letter to bring this problem to light and to get the opinion of other electronic editing users as to how and when we can adopt a standard interface common to the whole industry."—M.T.F.

Fordiani on possible misleading impression

"As happy as we are to see BM/E's July issue feature electronic editing of videotapes, and the kind mention of EECO's special commendation, we are deeply distressed by certain general aspects and specific inclusions that can be very misleading to your readers.

"EECO's article was submitted on the premise that the issue would feature the basics of electronic editing without undue commercialization. Our article is not only obviously eclipsed by the adjoining heavy product-selling copy, but our product image is degraded by advertising-testimonial type copy.

"Most disturbing to us was the boxed article on page 10 attributed to Mr. Silva. These comments seem to negate EECO's capabilities with about 175 words. The EECO equipment that compares to the Datatron unit is not just "early." it is three generations removed from current EECO units.

"A normal reader's impression can too easily be that EECO pioneered electronic editing, but dropped the ball to "progressive" companies with new stateof-the-art capabilities. Actually nothing could be farther from the truth. In electronic editing equipment built for OEM as well as EECO systems, our company has: . . . produced more electronic editing systems that are now in successful operation than all other electronic editing system developers combined; . produced the first units to use the SMPTE Edit Code, and includes keyboard entry, arithmetic-free, automatic single-glide preroll parking (with "sitdown convenience" if desired). TTL/MSI and many other state-of-the-arts improvements; . . . now offers the widest selection of electronic editing equipment on the market-including units that reliably synchronize two or more tapes with either "drop frame" or "non-drop frame" edit code formats which assure edit scenes exactly as previewed, with accuracy to a single frame, and with easy automatic sequencing.


"The editing of almost all major network shows, as well as significant commercials, now use EECO-produced editing electronics.

"We hope that helpful, unbiased analysis, that obviously won't appear in brand advertisements, will appear in future editorial pages. For example one of the basic choices that future users must make is between modular systems, computer-centralized systems, and building-block systems that can use either computer input, tape entry, memory storage, or simple hand-set entry. There are specific advantages in favor of each type of system and readers should appreciate a clear, unbiased view of these.

"We've also found that many broadcast people are not familiar with the basics of the digital electronics used in electronic editing. We are preparing literature about the SMPTE edit code itself as well as its applications in synchronizing audio and videotapes.

"We'd certainly appreciate some contra-action to what we feel is an unfair, misleading, and harmful impression of EECO and its electronic editing products."—W.O.F.

Editor's note: We obviously didn't assume, as does Mr. Fordiani, that the normal reader will conclude EECO makes obsolete equipment. We thought Mr. Silva's reference to an early model clearly implied that there were later models using state-of-the-art integrated circuits. Mr. Silva intended no testimonial of Datatron, nor any knock of EECO—the material was written as historical perspective. The Datatron model became available in 1969 and was the first "second generation" equipment available. BM/E



A production consolet for \$312!



Eureka! A complete remote and studio production console for a fraction of what you'd expect to pay for a console with comparable features and performance! Simply purchase a new Shure M675 Broadcast Master and the extremely popular Shure M67 Professional Microphone Mixer. By combining these two units*, you get inputs to handle microphones, turntables, phone lines and tape machines — with cuing provision on line and magnetic phono inputs. Result? A versatile low-noise, low-distortion broadcast production console for in-studio, remote, and standby assignments; a complete CATV console; a studio production console. All for \$312! For complete technical data, write:

Shure Brothers Inc., 222 Hartrey Ave., Evanston, III. 60204.



*Each model is also available separately: M67 - \$162 net; M675 - \$150 net.

www.americanradiohistorv.com

MAZE CORPORATION IS HAVING A CAREFORE AUGUCIUS


Maze Corporation keeps on making history as a recording and broadcast equipment broker.

In late September, Maze will be moving into brand new offices and warehouses. To reduce the high cost of moving a warehouse jammed full of equipment, Maze will conduct a history making Warehouse Auction. Over \$100,000.00 of used equipment such as Ampex VR-1000B VTR, Ampex Tape Recorders, TV Mobile Van, Microphones, Transmitters, Cameras and many more items will all go on the block on September 23rd. Write now for your bid sheet and if for some reason you can't attend in person, you can mail in your bids. Need a motel reservation or transportation from the airport ... Maze will make all the arrangements ... just let us know! Remember ... September 23.

HAVE EQUIUPMENT YOU WOULD LIKE TO HAVE AUC-TIONED OFF?... MAZE WILL PUT THAT ON THE BLOCK TOO! COME AND TAKE ADVANTAGE OF OUR GIGANTIC MOVING PROBLEM . . . OR MAIL IN YOUR BIDS!



Circle 134 on Reader Service Card



Need Timely Election Returns?

You can have them, this campaign—with Datavision's Model D-2400 Character Generator, at a fraction of the price you'd expect to pay.

All the instant information features you want:

- 32 immediate title inserts
- Simultaneous 2-channel display
- Four-page memory
- Audio tape storage
- "Flashing" or "blinking" capability
- Two-speed horizontal crawl
- Large, readable characters

Model D-2400—From \$4,500 AVAILABLE IMMEDIATELY! For demonstration, write or call:

> DATAVISION, INC. 2351 Shady Grove Road Rockville, Maryland 20850 301/948-0460

potmaster ape Cartridges All lengths and sizes stocked -- fast service --- highest quality Series Unit Time at 71/2 ips Type Price 300 20 sec. (13') \$ 2.00 300 40 sec. (25') 2.05 300 70 sec. (44') 2 10 sec. (63') 2.25 300 100 300 140 sec. (88' 2.35 31/2 min. (132') 300 2 50 300 51/2 min. (207') 2.90 300 81/2 min. (320') 3.70 300 101/2 min. (394') 3.90 300 empty cart. 1.60 600 16 min. (600') 6.25 600 empty cart. 2.80 1200 31 min. (1163') 10.45 Also: DL cartridges (for Spotmaster delay machines), bulk tape, tape-tags and other accessories. ANY ASSORTMENT---- NO MINIMUM ORDER **BROADCAST ELECTRONICS, INC. A Filmways Company** 8810 Brookville Rd., Silver Spring, Md. 20910

Circle 136 on Reader Service Card

BM/E CLASSIFIED MARKETPLACE CLASSIFIED ADVERTISING RATES

DISPLAY CLASSIFIED ADVERTISING: \$22.50 per inch 1x; \$22.00 per inch 3x; \$21.00 per inch 6x; \$20.00 per inch 12x. ALL OTHER CLASSIFIED ADVERTISING 25¢ per word; minimum \$3.00. BLIND BOX NUMBER; No extra charge. Replies sent to address below will be forwarded to you. PAYABLE IN ADVANCE; send check with order. CLOSING DATE: 5th of 2nd month preceding issue date.

HELP WANTED

VIDEO ENGINEERS International positions One of the world's leading manufacturers of V equipment is offering excellent overseas positions. Must be completely familiar with color TV, digital control is optional. Should be willing to re-locate overseas in some of Europe's most exciting cities. Multi-language capability preferred. All replies strictly con-fidential. Send resume and salary req. to Box 972-1, BM/E, Blue Ridge Summit, Pa. 7214. 17214

CHIEF TECHNICIAN

CHIEF TECHNICIAN ,000 subscriber eastern Cable TV system, eds chief technician to head an 8 man staller/technician crew. Also, to be respon-ble for headend, distribution system, and w construction. Studio engineering knowledge lpful but not necessary. Reply Box 972-5, W/E, Blue Ridge Summit, Pa. 17214, EQUAL OPPORTUNITY EMPLOYER

ajor West Coast independent cable TV gineering firm needs ambitious engineer who n handle people as well as hardware. Engi-ering degree highly desirable. Motivation sential. Send resume to Box 972-6, BM/E, ue Ridge Summit, Pa. 17214

oung working engineer, heavy experience in tomation, FM antenna systems, especially ollins transmitters. Box 972-2, BM/E, Blue dge Summit, Pa. 17214.

crowave technician. Rocky Mountain area. ust have first class license. P.O. Box 2358, rand Junction, Colo. 81501. 303-242-7744.

EQUIPMENT FOR SALE

PT Sale: UHF translator. EMCEE Model HTU-100-D. Less than four years old, no nger neede because of parent station power crease. Input on Channel 50, output 100 watts t channel 75. Can be retuned. Mint condition. arry Garba, WCAE-TV, St. John, Indiana 373 (219) 365-5150.

 373
 (219)
 365-5150.

 FOR SALE

 FOR SALE

 rec Splitter, TeleMation

 TSG-2000C (new)

 \$1150.

 amera, TeleMation TMC-2100 SM (new)
 \$95.

 TEE-100 (new)
 395.

 bultice, TeleMation TMV-650 (used) 1295.

 amera Cable, TeleMation 100' (new)
 125.

 Im Chain w/Bell & Howell 16mm Projector

 carousel, 35mm Projector, TeleMation

 ulli-lexer, remote control, pedestat for

 Jlor/B & W camera (new)
 1900.

 Pony Maples, Route 4, Warner Road,
 Brentwood, Tennessee 37027
 Ph. (615)

 Ph. (615)
 794-6556
 MOTORS FOR SPOTMASTERS

MOTORS FOR SPOTMASTERS EW Papst hysteresis synchronous motor HSZ 1,50-4-470D as used in series 400 and 500 ma-tines. Price \$39.00 cach prepaid while they st. 90 day wirranty. Terms check with rder only, no COD's. Not recommended for apecaster series 600 or 700. TAPECASTER TCM, INC., Box 662 Rockville, Maryland 20851 EC CUSTOM AUDIO CONSOLES at prices

Rockville, Maryland 20851 EC CUSTOM AUDIO CONSOLES at prices, pmparable to other manufacturers' standard nits. Modern styling with vertical slide potentio-eters and "soft" audio switching. Completely sembled or save even more on console kit. all or write for custom quotation. Also plug-audiomodules; distribution amplifiers, pre-mplifiers, active combining networks, monitor mplifiers. Write or call for brochure. VSTEMS ENGINEERING COMPANY, P. O. ox 49224, Atlanta, Georgia 30329, 404 631-1866. 186

Artania, Ocorgia 30329, 409 0315
 <u>86.</u>
 Omplete B&W portable production studio ith 3 vidicon cameras (2-Norelco #100 view-iders), 2-9" GE rack monitors, 8 channel vitcher/fader, Shure M-675 mike mixer, 2 1
 nc, cables, lens, intercom, mikes, in portable ck case in A-1 condition, 51800. With 12" T.R and tape, \$2150. Thomas Gitchrist, 10433 vindale, Wichita, Kans 67209 (316)-722-5116.
 CULLY TAPE RECORDERS: Mono, 2, 4, 8, 4, & 16 track models plus 270 automatic play-some models in stock now, W.A.L custom idio control console & console modules, alid state 120 Watt power Amps. We buy and build Scully lathes. WIEGAND AUDIO LAB-RATORIES, INC. R.D. 3, Middleburg, Pa. 1842, 717-837-1444.

EQUIPMENT FOR SALE (cont'd)

CARTRIDGE TAPE EQUIPMENT-Rebuilt. CARTRIDGE TAPE EQUIPMENT—Rebuilt. New paint, heads, flywheel, pressure roller, belts etc. Spotlessly clean and thoroughly tested, 30 day money-back guarantee, 90 day warranty. Also contact us for possible discounts on new equipment and accessories. AUTODYNE, Box 1004, Rockville, Maryland 20850 (301/762-7626). belts 1 30

Solid-state audio modules-console kits, power amplifier kits, power supplies. Octal plug-ins-mic, eq. line, disc, tape play, tape record, am-plifiers. Audio & tape bias oscillators. Over 50 audio products, Send for free catalog and ap-plicators. Opamp Labs. Inc., 172 So. Alta Vista Blvd., Los Angeles, Calif. 90036. (213) 934-3566 plicators. Vista Bl 934-3566.

FIELD STRENGTH METER. 540 KHz to 5MHz, Ten microvolts to 10 volts per meter. New solid state design, long battery life. Stable accurate calibration. Free literature. Solar Elec-tronics, 901 No. Highland Ave., Hollywood. tronics, 90 Cal. 90038.

AMERICA'S LARGEST STOCK AND CON-SIGNMENT LISTING of new and used broad-cast and recording equipment. We trade-sell and buy, THE MAZE CORPORATION, P.O. Box 6636. Birmingham, Ala, 35210.

Used Gates FMC-6 Six Bay FM Antenna. Excellent condition. Now tuned to 107.9 MHz. Gates Division. 123 Hampshire Street, Quincy. Illinois. 62301 Box 972-3, BM E, Blue Ridge Summit, Pa. 17214.

Summit, Pa. 17214. AMPEX 300, 350, 352, 400, 450 users, for great-er S/N ratio, replace first playback stage 125J7 with our plug-in transistor preamp. For speci-fication write VIF INTERNATIONAL, PO Box 1555, Mm. View, Ca. 94040. MICA AND VACUUM TRANSMITTING CAPACITORS—Large stock: Immediate Deliv-ery—Price lists on request. SURCOM ASSOCI-ATES, 1147 Venice Blvd., Los Angeles, Ca. 90015, (213) 382-6985. Used Gates FMC-6 Six Bay, circularly polarized dual—cycloid FM antenna. Excellent condition. Now tuned to 107.9 MHz. Price \$1750.00 Gates Division—123 Hampshire Street, Quincy, Illinois 62301 The complete and reliable source for new and

Ittinois 62301 The complete and reliable source for new and used broadcast equipment. Request our free listings. Broadcast Equipment and Supply Co., Box 3141, Bristol, Tennessee 37620. SPECIAL—NEW FIDELIPAC NAB CART-RIDGES 10 secs to 6 minutes. Only \$1,25 each, Minimum quantity 50 carts. Specify lengths when ordering. Gately Electronics, 57 West Hillerest Avenue, Havertown, Pa. 19083 19083

NEW 18-INPUT AUDIO CONSOLE. Every recording-studio feature. Compact. Ideal for mobile or studio mixing. 300 S. Mariposa. Burbank, Ca. 91506.

RCA TFE-10A: 2500 MHz transmitting anten-nas. Broadband, omnidirectional. New, in original packing. Bob Reynolds, 609-877-0881, 32 Mosshill Lane, Willingboro, N.J. 08046.

One stop for all your professional audio re-quirements, Bottom line oriented, F.T.C. Brew-er, Box 8057, Pensacola, Fla. 32505.

Surplus Audio Patch Panels, All Standard Configurations, Gulf Telephone & Electronics, Inc. 6325 Beverly Hill, Houston, Texas 77027. B&H Videotape, 12" x 2400' List \$39.95, 54° off, \$18,50 AGE, Inc. 5362 Cahuenga, No. Hollywood, Calif.

Any type tower erection finance. Bill Anele, fel. 919-752-3040. Box 55, Greenville, N.C. 27834.

We are scrapping a WE 407 A and a WE 407 BP-2 transmitter. Any interest? Reply Box 972-4, BM E, Blue Ridge Summit, Pa, 17214.

EQUIPMENT WANTED

Wanted: Used four or five bay horizontal FM antenna, Turntable to 100.1, KYFM, Bartlesville, Okla, 74003 (918)-336-1001

5kw AM Transmitter, Must be good. Call La Vern Garton (714) 885-6555.





Compiling information about your stations anniversary? Broadcast Profile can help you. Send for free catalogue listing the many profiled stations and ordering details. Airdate, original call, location, etc. Broadcastings most unusual service. Broadcast Profile, Box 982, Hollywood, California 90028.

"Free" Catalog . . Everything for the dee-jay! Comedy, books, airchecks, wild tracks, old radio shows, and more! Write: Command, Box 26:48-A, San Francisco 94126.

JUST FOR LAUGHS! Sullivan's Comedy To-night, 4301-7th. Avenue South, Birmingham, Alabama, 35222.

TECHNICAL SERVICES

CUSTOM CARTRIDGE RELOADING and recurbishing. Fidelipac replacement parts and cartridges. Write us today for prices. PROFES-SIONAL AUDIO SERVICES, BOX 1953. FT. WORTH, TEX. 76101.

CONSULTANTS

JANSKY & BAILEY

TeleCommunications Consulting Department

CATY & CCTY

Phone 703/354-3400-ext, 722 or 2400 Shirley Hiway at Edsall Road Alexandria, Virginia 22314 Atlantic Research Corporation

MCCLANATHAN & ASSOCIATES

Consulting Engineers APPLICATIONS & FIELD ENGINEERING TURNKEY INSTALLATIONS — RADIO & TY Domestic and Foreign

P. O. Box 750 PORTLAND, OREGON 97207 Phone: 503 246-8080

INSTRUCTIONS

FCC FIRST CLASS RADIOTELEPHONE LI-CENSE IN SIX WEEKS. Classes in El Paso, Dallas, Atlanta, Chicago, Cincinnati, Denver, Ft. Worth, Hartford, Houston, Memphis, Miami Beach, Mitwaukee, Minneapolis, Nashville, New Orleans, Oklahoma City, St. Louis, San Antonio, San Francisco, and Seattle, For infor-mation contact Elkins Institute, 2727 Inwood Rd, Dallas, Tex. 75235 214 357-4001.

First phone through tape recorded lessons at First phone through tape recorded lessons at home plus one week personal instruction in Washington, D.C., Atlanta, Boston, Detroit, New Orleans, Minneapolis, Seattle, Denver, Portland, Los Angeles, Proven results. Our 17th year teaching FCC license courses. Bob Johnson Broadcast License Training, 10601D Duncan, Manhattan Beach, Calif, 90266, 213-379-4461.

ATTENTION VETERANS! First class license in five weeks with complete theory and R.C.A.-equipped laboratory training. Approved for veterans Tuition \$333.00. Housing cost \$16.00 per week. American Institute of Radio, 2622 Old Lebanon Road, Nashville, Tenn. 37214, 615-889-0469.

continued on page 64



And for small volumes and budgets, the compact Little Max for 8, 16 and/or 35mm Ektachrome film (ME-4 or CR-100 processes.)

For further information on Advanced Colormasters or Little Max call or write; Marketing Department,



TECHNOLOGY INCORPORATED HF PHOTO SYSTEMS DIVISION mit. of HOUSTON FEARLESS Products 11801 West Olympic Blvd., Los Angeles, California 90064 Tel. (213) 272-4331

www.americanradiohistory.com

Circle 138 on Reader Service Card

Nippon Keisoku Inc. P.O. Box 410 Central Tokyo, Japan 536-6614

Art Mandell

Yoshi Yamamoto

JAPAN

BM/E READER SERVICE CARD/September, 1972 Issue

Use this FREE post-paid card for more information on the products described.

TELL US WHAT YOU LIKE OR DISLIKE ABOUT THIS ISSUE:

an

ŀ	NAM	IE									T	ITLE.																							
STATION OR COMPANY																						WHAT ARTICLES WOULD YOU LIKE TO SEE?													
	ADD	RESS		Y																															
6	STA	TE									7	IP																							
a	100-1	199: /	ADS /	/ 200	-274:	LIT	/ 27	5-440	ED	ITOR	IAL																	US	EU	TIL	NOV	/EME	IER	30, 1	1972
	101 137 173	138	139	140	141	142	143	144	145	146	147	148	149	150	151	152	153	154	155	156	157	158	159	160	161	162	163	128 164	129 165	130 166	131 167	132 168	133 169	134 170	135 171
	8 209 4 245	210 246	211 247	212 248	213 249	214 250	215 251	216 252	217 253	218 254	219 255	220 256	221 257	222 258	223 259	224 260	225 261	226 262	227 263	228 264	229 265	230 266	231 267	232 268	233 269	234 270	235 271	236	237	238	239	204 240	205 241	206 242	207 243
	201	202	202	204	295	296	207	200	280	200	201	202	202	204	205	206	207	209	200	200	201	202	202	204	205	206	207	200	200			276			

 282
 283
 284
 285
 286
 287
 288
 289
 290
 291
 292
 293
 294
 295
 296
 297
 298
 299
 300
 301
 302
 303
 304
 305
 306
 307
 308
 309
 310
 311
 312
 313
 314
 315

 318
 319
 320
 321
 322
 323
 324
 325
 326
 327
 328
 329
 330
 331
 332
 333
 334
 335
 336
 337
 338
 339
 340
 341
 342
 343
 344
 345
 346
 347
 348
 349
 350
 351

 354
 355
 356
 357
 358
 359
 360
 361
 362
 366
 366
 367
 368
 369
 370
 371
 372
 373
 374
 375
 376
 377
 378
 379
 380
 381
 382
 383
 384
 385
 386
 387

 390
 391
 392
 3

BM/E READER SERVICE CARD/ September. 1972 Issue

		Use this FREE post-paid card for more nformation on the products described.											TELL US WHAT YOU LIKE OR DISLIKE ABOUT THIS ISSUE:																						
1	MAM	AMPTITLE																																	
1	STATION OR COMPANY													WHAT ARTICLES WOULD YOU LIKE TO SEE?																					
	DD	RESS		Y																															
	STAT	E															-	-																	
ł	00-1	99: A	DS /	/ 200	-274:	LIT	/ 27	5-440	ED	ITOR	IAL																	บร	e ui	NTIL	NOV	EM	BER	30, 1	1972
8	137	138	139	140	141	142	143	144	145	110 146 182	147	148	149	150	151	152	153	154	155	156	157	158	159	160	161	162	163	128 164	129 165	130 166	131 167	132 168	133 169	1 34 170	135 171
	209	210	211	212	213	214	215	216	217		219	220	221	222	223	224	225	226	227	228	229	230	231	232	233	234	235	236	237	238	239	204 240	205 241	206 242	207 243
おいまま	281 317 353 389	282 318 354 390	283 319 355 391	284 320 356 392	285 321 357 393	286 322 358 394	287 323 359 395	288 324 360 396	289 325 361 397	290 326 362	291 327 363 399	292 328 364 400	293 329 365 401	294 330 366 402	295 331 367 403	296 332 368 404	297 333 369 405	298 334 370	299 335 371	300 336 372	301 337 373	302 338 374	303 339 375	304 340 376	305 341 377	306 342 378	307 343 379	308 344 380	309 345 381	310 346 382	275 311 347 383	312 348 384	277 313 349 385 421	314 350 386	315 351 387
1																																			

COMPLIMENTARY SUBSCRIPTION OUALIFICATION CARD

I would like to receive BM/E	Name Title
I would like my copies to include CM/E 📋 Yes 🔲 No	Station or Co.
	Street
My company is: (Please check ALL items which pertain to your firm.)	CityStateZip
MM Station(s) Program Sources or Recording Studios W Station(s) Government W Station(s) Consultant Distributor/Manufacturer dealer Distributor/Manufacturer dealer Program Sources or Recording Studios Government Station(s) Government V Station(s) Lawyer ATV Facilities Distributor/Manufacturer dealer Other (please specify) Are you responsible for more than one station or facility? Yes No	If this is an address change, affix label
	Is this your business address? 🔲 Yes 📋 No
My primary area of responsibility is: (Please check one) proporate Management program Management Program Management	If not, please give us your business address below so that we c avoid sending duplicate copies.
Anagement Other (please describe)	Name
	Station or Co.
Your signature	Street
www.americal	nracionistory com State Zip



CABLE MANAGEMENT ENGINEERING Broadband Information Services, Inc.

P.O. BOX 6058

Duluth, Minnesota 55806

BUSINESS REPLY MAIL

NO POSTAGE STAMP NECESSARY IF MAILED IN THE UNITED STATES

OSTAGE WILL BE PAID BY



Broadband Information Services, Inc.

P.O. BOX 6058

Duluth, Minnesota 55806

BUSINESS REPLY MAIL

NO POSTAGE STAMP NECESSARY IF MAILED IN THE UNITED STATES

OSTAGE WILL BE PAID BY




Broadband Information Services, Inc.

P.O. BOX 6056

Duluth, Minnesota 55806

www.americanradiohistorv.com






FIRST CLASS Permit No. 665

Duluth, Minnesota

"Collins 40-kW FM transmitter gives KOAX a great new sound

... and a new level of 'on-the-air' performance."



Miller R. Gardner, President of KOAX-FM, comments on the selection of Collins 40-kW FM transmitter for his station:

"We wanted the newest, most up-to-date system of its kind in the world . . . one that would provide superior performance and reliability. We found all these features in Collins 40-kW transmitter and a Collins circularly-polarized antenna system. Not only have we realized a tremendous improvement in our signal quality, but we also have the assurance of system redundancy and automatic switchover with minimum signal degradation."

Collins new 40-kW transmitter is specifically designed as a twin system with built-in redundancy, including dual exciters. If one of the 20-kW units should fail, automatic switchover occurs and the system picks up a dummy load and continues to operate with only a 3-dB signal loss.

The new transmitter uses solid-state on-off switching and is equipped with automatic power output control. Complete self-monitoring capability, flexible controls, and fault-alarm indicators afford ease of operation and maximum protection. The direct FM all-solid-state exciter offers such options as stereo multiplex and an SCA generator.

For more information, contact your Collins representative or write Collins Radio Company, Dept. 400, Dallas, Texas 75207. Phone: (214) 235-9511.



COMMUNICATION / COMPUTATION / CONTROL

Circle 139 on Reader Service Card

WHAT IS <u>YOUR</u> NEXT STEP TOWARDS AUTOMATION?

WHEN CONSIDERING REMOTELY CONTROLLED CAMERA SYSTEMS THEN COME TO POWER-OPTICS.

WE HAVE SUPPLIED OVER 20 SYSTEMS FOR PROFESSIONAL BROADCASTING IN THE USA AND CANADA . . . MORE THAN 60 SYSTEMS IN USE THROUGHOUT THE WORLD.

DESIGNS AVAILABLE FOR: TEN, TWENTY, FIFTY OR TWO HUNDRED SHOTS PER CAMERA.

PRECISE SHOTS WITH EXACT RECALL OF:

PEDESTAL HEIGHT ... PAN ... TILT ... ZOOM ... FOCUS ... IRIS.

THE SPEED OF SHOT-TO-SHOT TRANSITIONS MAY BE VARIED.

HAND CONTROLS FOR ZOOM, FOCUS, AND PEDESTAL HEIGHT ARE OPTIONAL.

MEMORY CORE STORE AND COMPUTER CONTROLS ARE AVAILABLE. WE INVITE YOUR INQUIRIES-CATALOG AVAILABLE ON REQUEST.

POWER OPTICS, INC.

FAIRVIEW VILLAGE, PA. 19409 • (215) 539-5300

SHOT-SETTING PANEL

00000000

0000000

CONTROL PANEL

POWER

Canadian Inquiries contact: M. S. C. Electronics Ltd., Willowdale, Ontario Circle 140 on Reader Service Card